NEW ENGLAND PATRIOTS 2019

MEDIA GUIDE

VINCE LOMBAR TROPHY



AFC vs NFC

NEW ENGLAND PATRIOTS IS

MERCEDES-BENZ STA ATLANTA, GEORGI

EBRUIR BUT SAY

MEDIA RELATIONS CONTACTS

Stacey James Vice President of Media Relations Aaron Salkin Director of Media Relations Michael Jurovaty Assistant Director of Media Relations Anne Noland Communications Strategist Mark Robbins Media Relations Coodinator

The 2019 New England Patriots media guide has been prepared to assist all members of the media in their coverage of the Patriots during the 2019 season. Should you require additional information, further assistance or wish to arrange an interview, please contact a member of the Patriots media relations staff.

CONTACT INFORMATION

MEDIA RELATIONS MAIN NUMBER: 508-384-4203 GILLETTE STADIUM • ONE PATRIOT PLACE • FOXBOROUGH, MA 02035 • FAX: 508-543-9053

	Title	Office Phone	E-mail Address
Stacey James	Vice President of Media Relations	508-384-9105	staceyj@patriots.com
Aaron Salkin	Director of Media Relations	508-384-9111	aarons@patriots.com
Michael Jurovaty	Assistant Director of Media Relations	508-384-9195	mjurovaty@patriots.com
Anne Noland	Communications Strategist	508-549-0252	annen@patriots.com
Mark Robbins	Media Relations Coordinator	508-384-4311	markr@patriots.com

MEDIA WEBSITE

http://media.patriots.com

The Patriots maintain a web site to further assist local and national media in covering the team. The site serves as the team's primary media credentialing system. In addition, the site contains all of the Patriots game press releases, statistics, transcripts and other reference material dating back to 2005.

2019 PATRIOTS SCHEDULE

		PRESEASON		
Date		Opponent	Time	Affiliate
Thursday, Aug. 8	at	Detroit	7:30 p.m. ET	Patriots Preseason TV Network
Saturday, Aug. 17	at	Tennessee	7:00 p.m. ET	Patriots Preseason TV Network
Thursday, Aug. 22		Carolina	7:30 p.m. ET	Patriots Preseason TV Network
Thursday, Aug. 29		N.Y. Giants	7:30 p.m. ET	Patriots Preseason TV Network

REGULAR SEASON

Date		Opponent	Time	Affiliate	Network
Sunday, Sept. 8		Pittsburgh	8:20 p.m. ET	NBC Boston	NBC
Sunday, Sept. 15	at	Miami	1:00 p.m. ET	WBZ	CBS
Sunday, Sept. 22		N.Y. Jets	1:00 p.m. ET	WBZ	CBS
Sunday, Sept. 29	at	Buffalo	1:00 p.m. ET	WBZ	CBS
Sunday, Oct. 6	at	Washington	1:00 p.m. ET	WBZ	CBS*
Thursday, Oct. 10		N.Y. Giants	8:20 p.m. ET	WFXT	FOX/NFL Network
Monday, Oct. 21	at	N.Y. Jets	8:15 p.m. ET	WCVB	ESPN
Sunday, Oct. 27		Cleveland	4:25 p.m. ET	WBZ	CBS*
Sunday, Nov. 3	at	Baltimore	8:20 p.m. ET	NBC Boston	NBC*
Sunday, Nov. 10		BYE WEEK			
Sunday, Nov. 17	at	Philadelphia	4:25 p.m. ET	WBZ	CBS*
Sunday, Nov. 24		Dallas	4:25 p.m. ET	WFXT	FOX*
Sunday, Dec. 1	at	Houston	8:20 p.m. ET	NBC Boston	NBC*
Sunday, Dec. 8		Kansas City	4:25 p.m. ET	WBZ	CBS*
Sunday, Dec. 15	at	Cincinnati	1:00 p.m. ET	WBZ	CBS*
TBD (Dec. 21 or 22)		Buffalo	TBD	TBD	TBD
Sunday, Dec. 29		Miami	1:00 p.m. ET	WBZ	CBS*

Bold indicates nationally televised games

^{*-}Game time and network subject to possible flexible scheduling adjustment.

NEW ENGLAND PATRIOTS

2019 MEDIA GUIDE

Gillette Stadium · One Patriot Place · Foxborough, Massachusetts

Super Bowl Championships (6): 2001, 2003, 2004, 2014, 2016, 2018

Conference Championships (11): 1985, 1996, 2001, 2003, 2004, 2007, 2011, 2014, 2016, 2017, 2018

Division Championships (22): 1963, 1978, 1986, 1996, 1997, 2001, 2003, 2004, 2005, 2006,

 $2007,\, 2009,\, 2010,\, 2011,\, 2012,\, 2013,\, 2014,\, 2015,\, 2016,\, 2017,\, 2018,\, 2019$

Playoff Seasons (27): 1963, 1976, 1978, 1982, 1985, 1986, 1994, 1996, 1997, 1998, 2001, 2003, 2004, 2005, 2006, 2007, 2009, 2010, 2011, 2012, 2013, 2014, 2015, 2016, 2017, 2018, 2019

2018 Season In Review 2018 Statistics Game-by-Game Statistics Honors and Awards Participation Chart 2018 Transactions	266 269 280 . 281	Pro Bowl Selections 303 All-Pro Selections 305 Associated Press & Player of the Week Awards 307 Player of the Month Awards 308 Roster (All-Time) 327 Trades (2000-19) 368
All-Time Results	. 375 F	Playoff History495
Preseason	376	Results
Regular Season	. 391	Records
Postseason		Championship Game Summaries 504
Overtime Games		
Prime-Time Games		Records
Series		All-Time Leaders
Attendance Figures		Year-by-Year Leaders
Offensive and Defensive Rankings	450	Consecutive Records 470
	_	Individual Records
Biographies		Longest Plays
Executive Bios		Playoff Records
Football Staff		Team Records
Players		Patriots NFL Records 493
Gillette Stadium		Deference F47
Evanshina History		Reference 517 Patriots Charitable Foundation 524
Anniversary Teams		Patriots Cheerleaders
Coaches All-Time Records		Patriots Football Network
Coaches All-Time Roster		Pool Reporters
All-Time Draft		Preseason Television Network
Hall of Fame		Radio Broadcast Network
Historical Timeline		Staff Directory
		J. J

2019 MEDIA GUIDE

The 2019 Patriots Media Guide was written and edited by the Patriots Media Relations Staff. This media guide includes a compilation of information that has been gathered and preserved by each of the team's previous media relations departments. Many thanks to everyone who has helped prepare and preserve this information.

Additionally, a digital version of this publication is updated in-season to reflect real-time statistics and includes additional capabilities such as feature video links located on individual player pages. That version can be found online at https://media.patriots.com.

Editors: Aaron Salkin, Michael Jurovaty
Editorial Assistance: Stacey James,
Eddie Marotta, Anne Noland, Julia Pagliarulo, Mark Robbins, Jeremie Smith

Design:Dwight Darian, Michelle Muise **Layout:**

Michael Jurovaty

Photography:

Tom Croke, David Silverman

Advertising Sales: Murray Kohl



www.GilletteStadium.com 🏏 @GilletteStadium

Gillette Stadium, home of the New England Patriots, is the region's premier sports and entertainment venue. Since opening in 2002, every Patriots home game has sold out and fans have enjoyed more regular season and postseason victories than any other team in the NFL.

In 17 seasons, the venue has hosted more than 10.5 million football fans attending Patriots games and has been the site of seven AFC Championship games – six of them being Patriots victories. During that span, the Patriots own the NFL's best record at home with an overall record of 134-24, including a 19-3 playoff record in Foxborough.

The Kraft family continually invests in Gillette Stadium with improvements designed to keep the venue on the cutting edge and enhance the fan experience. To that end, the stadium will be spending the next several years renovating and refreshing the main concourse with new concession concepts, including beer halls and grab-and-go food and beverage options and more communal gathering areas. Notable infrastructure updates for the 2019 season include installing the Super Bowl LIII championship banner; expanding and redesigning the UBid Gate; redesigning the Patriots four merchandise stands on the main concourse; refreshing the aesthetic of the concession stands in the upper concourse and expanding the Patriots Player Dining Room.

NOTABLE GILLETTE STADIUM IMPROVEMENTS

2010: Installed two Daktronics high-definition LED video scoreboards.

2011: Remodeled the Putnam Club to offer 120,000 square feet of comfort.

2012: Became one of the largest NFL venues to offer free WiFi with enough bandwidth to accommodate every fan.

2013: Installed more than 14,000 square feet of LED ribbon boards and four digital panels above the main concourse; Launched Patriots Gameday Live App to offer fans exclusive in-game content.

2014: Installed LED signage throughout the stadium; Upgraded the field surface; Expanded football operations facility by 30,000 square feett.

2015: Reconfigured Super Bowl Championship banner display; Opened the Optum Field Lounge, Cross Insurance Pavilion & Business Center, DraftKings Fantasy Sports Zone and two super suites; Expanded the CarMax pedestrian bridge in the north end of the stadium: Installed additional LED ribbon boards.

2016: Remodeled suites; Expanded administrative offices; Upgraded the venue's WiFi; Introduced new concessions featuring locally sourced ingredients from New England-based farms

2017: Reconfigured Super Bowl Championship banner display; Opened Union Point and the JetBlue Landings on the upper concourse; Installed a stainless steel food and drink rail encircling the entire 300-level.

2018: Renovated the Patriots Locker Room; Redesigned and expanded the Bank of America Gate; Converted stadium field lights to LED; Renovated the Putnam Clubs; Installed stainless steel food and drink rails in the north and sound ends of the main concourse; Constructed more enclosed gathering spaces throughout the upper concourse; Added more TVs throughout the upper concourse.

Gillette Stadium is also the home of Major League Soccer's New England Revolution and annually hosts an array of sports and entertainment events like international soccer matches, NCAA athletics, Feld motor sports and high school football state championships. In 2016, the stadium hosted the NHL Winter Classic. Gillette Stadium is also one of the world's top grossing concert venues, according to Billboard, and has hosted many of the biggest acts in music, including Taylor Swift, Kenny Chesney, the Rolling Stones, Bruce Springsteen, Billy Joel and Elton John, One Direction and Beyoncé, just to name a few.

The stadium's design celebrates New England's heritage with a stylized lighthouse and bridge that greets fans entering from Patriot Place Plaza and creates the stadium's signature view.

GILLETTE STADIUM QUICK HITS

Construction started 2000
Stadium Opened
Capacity
Club Seats
Luxury Suites
Width of concourses up to 70 feet
Concession Locations 500+
HD video boards 2 (41.5' x 164' and 45' x 100')
Stadium footprint
Stadium area 1.9 million square feet
Television monitors
Points of distributed sound2,000+

GILLETTE STADIUM FUN FACTS

The Height of Design

The stadium's signature lighthouse in the north end zone rises 10 stories above the playing field, but is dwarfed by the height of the stadium itself, which is 16 stories tall.

Worth the Weight

Approximately 6,300 pieces of blue steel form the structure of Gillette Stadium, weighing in at 16,000 tons.

Lap of Luxury

The Putnam Clubs on each side of Gillette Stadium are larger than a football field, with cathedral ceilings four stories high and a floor-to-ceiling glass wall providing an end zone to end zone view of the field.

The Suite Life

The stadium's 88 luxury suites each have granite-topped wet bars, marbled bathrooms and personal attendants.

Making Room

The construction of Gillette Stadium required the removal of 90,000 cubic yards of blasted bedrock, 310,000 cubic yards of total excavated material and the demolition of the old Foxboro Stadium and racetrack. All materials were repurposed into the construction of Gillette Stadium.

Concrete Example

The foundation of Gillette Stadium consists of 17,500 cubic yards of concrete, enough to build a sidewalk from here to Boston, on both sides of the street.

A Light Snack

On a typical game day, Patriots fans eat more than one ton of Italian sausage and warm up with 186 gallons of clam chowder.

Teamwork

Up to 5,000 staff are necessary to operate Gillette Stadium for a Patriots game, at a ratio of one worker for every 13.7 fans.



The Patriots Hall of Fame presented by Raytheon offers a cutting-edge, highly-interactive museum experience. It showcases New England Patriots history while providing a permanent home to the team's hall of fame. The facility features 20,000 square feet of exhibit space and utilizes the latest in design concepts and multimedia technology to bring the Patriots story to life. Its incredible Super Bowl Experience gallery has undergone renovations over the last five years and houses all six Vince Lombardi Super Bowl Championship. Trophies as well as the stories and highlights behind those championships. The Hall of Fame's integrated STEM (science, technology, engineering and math) program touches more than 20,000 school field trip visitors annually while also honoring a Massachusetts STEM Teacher of the Year. The Hall of Fame opened in 2008 and is a unique sports hall of fame and interactive experience as well as a must-visit attraction for Patriots and football fans alike.

"One of the greatest things about sports is the bond players and fans share. You feel like you've lived through the same experiences and share the same memories. That was one of our motivations in building The Hall. We wanted to create a place where our fans and alumni could visit and relive those moments together. We wanted to preserve the legacy of this franchise and give our greatest players the most prominent display of any hall of fame in the world."

- ROBERT KRAFT

The experience begins as visitors enter an elevator on the ground floor and hear a voice from Patriots history welcoming them to The Hall of Fame. The journey continues through 20,000 square feet and two stories until visitors reach one of The Hall of Fame's signature exhibits and its premier photo opportunity: the Patriots' six Lombardi trophies.

The Hall of Fame features interactive exhibits designed to educate and entertain. Visitors receive instruction from Patriots Head Coach Bill Belichick on how plays in the Patriots' playbook are designed. They also step inside a game-used replay booth and make the call on an instant replay review with instruction from former NFL Vice President of Officiating Mike Pereira. Additionally, fans can make Malcolm Butler's famous championship-clinching interception in The Hall of Fame's incredible Super Bowl Experience exhibit.

The Hall of Fame's 25 high-definition touch screen kiosks allow visitors to interact with the exhibits in unique ways. Exclusive video content is also displayed on 34 high-definition TV monitors, 11 projection screens and the 45-foot-wide panoramic movie screen in the Raytheon Theater where a 17-minute signature film plays every 20 minutes.

Raytheon Theater, where a 17-minute signature film plays every 20 minutes.

Each Patriots Hall of Famer is immortalized on 30-foot high, five-foot wide video pylons utilizing high-resolution LED displays. Fans can choose which Hall of Famer to highlight on one of four touch screen kiosks, causing the pylons to come alive with video and images of

on the screen below.



To complement the audiovisual experiences, there are thousands of football artifacts on display at The Hall of Fame, ranging from the priceless (a football from the 1876 Harvard-Yale game) to the quirky (the infamous snow plow that cleared the way for a Patriots win over the Dolphins in 1982) to the sublime (The Patriots' six Super Bowl rings).

each player while additional information is displayed

In partnership with the Raytheon Company, The Patriots Hall of Fame presents an integrated math and science education program featuring STEM modules that engage field trip students in real-life, football-related experiences using the engineering design process and other standards-based activities. The Hall of Fame added a new educational interactive in 2013 in conjunction with Raytheon — a passing and kicking game called, "By the Numbers," in which participants input information to complete a pass or kick a field goal. Additionally, all visitors can

experience the "In the Numbers" exhibit, presented by Raytheon, which uses football to teach math and science in a fun and interactive way. In 2015, Yankee magazine named The Patriots Hall of Fame "Best Sports Museum". In 2009, The Hall of Fame received a Gold MUSE Award from the American Association of Museums and The Hall's signature film, "Patriots Way," won a CINE Golden Eagle Award. The Hall of Fame was also named to Boston Globe Magazine's Best of the New and was a Yankee magazine Editor's Choice recommendation. For more information, please visit www.patriotshalloffame.com.

It's a winwin-win-win.

Ranked #1 in Network Quality across the Nation, with more awards than any other carrier—22x in a row.



Verizon Wireless received the highest scores in the J.D. Power 2017 (V1 & V2), 2018 (V1 & V2) & 2019 (V1), U.S. Wireless Network Quality Performance Studies of customers' satisfaction with their network performance with wireless carriers. Visit jdpower.com/awards





ROBERT KRAFT

💎 CHAIRMAN 8 CEO

INVISION TITLES: 96, 97, 01, 03, 04, 05, 06, 07, 09, 10, 11, 12, 13, 14, 15, 16, 17, 18, 19

CONFERENCE TITLES: 96, 01, 03, 04, 07, 11, 14, 16, 17, 18

SUPER BOWLS: 01, 03, 04, 14, 16, 18

obert Kraft is the founder, chairman and CEO of the Kraft Group, based in Foxborough, Mass. The Kraft Group is the holding company of the Kraft family's many businesses, including the New England Patriots, New England Revolution, Boston Uprising, Gillette Stadium, International Forest Products, Rand-Whitney Group, Rand-Whitney Containerboard and a portfolio of more than 100 private equity investments.

A lifelong football fan and 23-year New England Patriots season ticket holder before buying the team, Kraft became the chairman and CEO of the Patriots when he took ownership on Jan. 21, 1994, and pledged, "My objective in buying the Patriots is to help bring a championship to New England." That seemed to be a tall order considering the team's prior success rate. In the five years prior to Kraft's ownership, the team had won just 19 of 80 games (a. 238 winning percentage) with no playoff appearances. In fact, in the 34-year history of the franchise (1960-93) the Patriots had won just 229 games (including playoffs), averaging 6.6 wins per season.

The year Kraft bought the team (1994), the Patriots qualified for the playoffs for the first time in eight seasons. They also clinched a playoff berth four times in his first five seasons as owner. In the past 25 seasons (1994-2018), the Patriots won 312 games (including playoffs) for an average of 12.5 wins per season. The Patriots completed 2019 with 141 combined regular-season and playoff victories in this decade, the most in a

decade in NFL history with one season to play. Additionally, after New England earned three regular-season victories in 2019, the franchise surpassed the Indianapolis Colts record of 115 regular-season wins in a decade (2000-09).

Playoff games offer another stark contrast. Prior to 1994, Patriots fans had only been treated to one home playoff game, which the Patriots lost to the Houston Oilers in 1978. Since 1994, the Patriots have qualified for the playoffs 21 times — 19 as division champions — and hosted 27 home playoff games, in which they have gone 23-4 (.852).

The worst-to-first ascent of the New England Patriots since Kraft purchased the team may be the greatest in sports history. Under Kraft's leadership, the Patriots have incurred the fewest losing seasons (2) in the NFL since 1994, recorded at least nine wins in 23 of 26 seasons and won more division tiles (19) and conference crowns (10) than any other NFL team. In 2018, the Patriots claimed their sixth Super Bowl championship during Kraft's tenure. No other NFL team has more.

INSTALLING HIS VISION

It didn't take long for Kraft's vision to come into focus. His personal investment in the team restored the faith of Patriots fans and rejuvenated interest throughout New England. The year he bought the team, season ticket sales soared to new heights, eclipsing 40,000 for the first time in franchise history. By the start of his first season, every game was sold



Kraft and the Patriots organization have built a winning team in the community. Established in 1994, the New England Patriots Foundation was created to support charitable and philanthropic agencies throughout New England.

"MY OBJECTIVE IN BUYING THE PATRIOTS IS TO HELP BRING A CHAMPIONSHIP TO NEW ENGLAND."

- ROBERT KRAFT, JAN. 21, 1994

out, a feat that had never been accomplished in the franchise's previous 34 seasons. That achievement ensured that local broadcast blackouts would be lifted and every Patriots game, home and away, would be televised throughout New England for the first time in team history. Since then, every game has been sold out. Through 2019 season, the Patriots have sold out 283 consecutive home games, including all preseason and playoff games, dating back to the first regular-season home game in 1994.

ASCENSION

The transformation of the Patriots under Kraft's leadership constitutes one of the greatest franchise revivals in sports history. After winning back-to-back Super Bowls and three titles in four years, Forbes magazine named the Patriots "The Best Team in Sports" in 2005.

In 2007, the New England Patriots won a then franchise-record fifth consecutive division title. They also became the first NFL team to win 16 games during the regular season and the only team to ever win 18 consecutive games in one season. The undefeated regular season boosted the team's regular season record from 2003 to 2007 to 66-14 for a remarkable .825 winning percentage. The 66 regular-season wins in that span are the most by any team over any five-year stretch in NFL history. Additionally, from Oct. 5, 2003, to Nov. 8, 2008, the Patriots won 81 games with only 19 losses, matching the most successful 100-game stretch since the league was founded in 1920.

The Kraft-era Patriots also set three significant NFL records for consecutive wins. From 2003-04, the Patriots won 21 consecutive games, including playoffs. From 2006-08, the Patriots won 21 consecutive regular-season games. Additionally, the Patriots established an NFL record by winning 10 consecutive playoff games (2001-05). During that time, the Patriots also won 21 consecutive games at Gillette Stadium, the longest home win streak in franchise history.

The success the Patriots sustained during the first decade of the new millennium is unrivaled. The Patriots 126 total victories (including playoffs) were the most by any team in one decade in the history of the NFL. The decade of dominance featured more Super Bowl titles (3), conference titles (4), division titles (7), playoff wins (14), victories in a single season (18) and victories in a regular season (16) than any other team. In addition, no other NFL team hosted more playoff games (9) or played in more playoff games (18) than the New England Patriots. The sustained success earned the franchise "Team of the Decade" acclaim from many publications. New England finished the 2019 season with 125 regular-season wins and 16 postseason wins in the decade (2010-2019) for 141 total wins, the most ever in a single decade.

BEST IN SPORTS

After claiming their third Super Bowl in four years, Forbes selected the New England Patriots as the best team in sports. The accompanying article recognized how Robert Kraft built the Patriots organization into a winner on and off the field.



A WINNING TRADITION

Robert Kraft's winning percentage with the Patriots (.698) since taking over the team in 1994 is the highest among all owners/ownership groups with at least 200 wins (regular and postseason). He is one of just four owners with at least 200 wins and a winning percentage over .600.

0wner	Team	Years	Winning Pct.
Robert Kraft	Patriots	1994-present	.698
Eddie DeBartalo, Jr.	49ers	1977-99	.636
Clint Murchison, Jr.	Cowboys	1960-83	.634
Joe Robbie	Dolphins	1966-89	.609
Pat Bowlen	Broncos	1984-present	.596

THE KRAFT ERA

Prior to 1994, the Patriots qualified for the playoffs just six times during their first 34 seasons (1960-93). In the 25 seasons since Robert Kraft has taken ownership, the Patriots have qualified for the playoffs 20 times, 18 times as division champions, and have won 10 conference titles and six Super Bowl championships.

	Pre-Kraft		Kraft Era
	1960-93	1989-93	1994-2019
Overall Record	. 225-276-9	19-61	324-140
Winning Pct	450	238	698
Super Bowl Titles	0	0	6
Conference Titles	1	0	10
Division Titles	3	0	19
Playoff Seasons	6	0	22
Playoff Record	4-6	0-0	33-15
Home Playoff Games.	1	0	27
Home Playoff Record.	0-1	0-0	23-4

300 WINS

Robert Kraft reached 300 career wins overall on Sept 30, 2018, in the Patriots 38-7 win vs. Miami. He reached 300 career wins in 432 career games, the fastest an owner has reached the milestone. Kraft enters the 2019 season with 312 wins as an owner (including playoffs).

Owner Robert Kraft	Team Patriots	Games to 300 Wins 432 (25 seasons)
Al Davis	Raiders	495 (31 seasons)
Pat Bowlen	Broncos	501 (30 seasons)

SUCCESS STORY

Since Robert Kraft bought the team in 1994, the Patriots have become the most successful franchise in the NFL. For the past 26 seasons (1994-2019), the Patriots have won more Super Bowl Championships (6), more conference championships (10) and more division titles (19) than any other NFL team. In addition to championships, the Patriots have also won more, and more often, than any other NFL team, claiming 324 total victories and a .698 winning percentage, including 33 wins in the postseason.

SUPER BOWL CHAMPIONSHIPS SINCE 1994

New England Patriots	6
Denver Broncos	3
Baltimore Ravens	2
Green Bay Packers	2
New York Giants	2
Pittsburgh Steelers	2

CONFERENCE CHAMPIONSHIPS SINCE 1994

New England Patriots	10
Pittsburgh Steelers	4
Denver Broncos	4
Green Bay Packers	3
Los Angeles Rams	3
New York Giants	3
Seattle Seahawks	3
DIVISION CHAMPIONSHIPS SINC	E 1994

New England Patriots	19
Pittsburgh Steelers	13
Green Bay Packers	12
Indianapolis Colts	10

PLAYOFF VICTORIES SINCE 1994

New England Patriots	33
Pittsburgh Steelers	20
Green Bay Packers	20
Baltimore Ravens	15
Indianapolis Colts	15
Philadelphia Eagles	15
TOTAL VICTORIES SINCE 1994	

New England Patriots	324
Pittsburgh Steelers	
Green Bay Packers	282
Indianapolis Colts	257
Denver Broncos	256

OVERALL WINNING PERCENTAGE SINCE 1994 (INCLUDING POSTSEASON)

Team	W	L	Τ	Pct.
New England Patriots	324	140	0	.698
Pittsburgh Steelers	282	166	2	.629
Green Bay Packers	282	168	2	.626
Denver Broncos	256	183	0	.583
Indianapolis Colts	257	190	0	.575

PLAYOFF WINNING PERCENTAGE SINCE 1994

I LATOIT WINNING I LK	CLITIAOI	- Jiivo	L 1337
Team	W	L	Pct.
New England Patriots	33	15	.688
Baltimore Ravens	15	9	.625
Denver Broncos	14	9	.609
Pittsburgh Steelers	20	14	.588
New York Giants	10	7	.588
San Francisco 49ers	12	9	.571
New Orleans Saints	9	7	.563

SUSTAINED SUCCESS

The Patriots won more than half of their games for the 19th straight year in 2019. They are the first team to win more than half of their games in 19 straight seasons since the 1970 AFL-NFL merger.

MOST CONSECUTIVE WINNING SEASONS (since 1970 merger)

New England (2001-19)	19
San Francisco (1983-98)	16
Dallas (1970-85)	16
Oakland (1970-80)	11

The Patriots are the only team in the NFL to have recorded nine or more wins in each of the last 19 seasons.

MOST SEASONS OF 9+ WINS SINCE 2001

New England	19
Pittsburgh	14
Indianapolis	13
Seattle	13
Green Bay	12
Philadelphia	12

New England won at least 11 regular-season games for the 10th consecutive season in 2019. It marked the 21th time in team history that the team has won at least 11 games, most in the NFL since the 1970 merger.

CONSECUTIVE SEASONS OF 11+ WINS SINCE 1970 MERGER

Team	Years	Consec. 11+ Win Seasons
New England	.2010-19.	10
Indianapolis	.2003-09	7
Dallas	.1992-95.	4

GETTING HIS START

Kraft began his business career with the Rand-Whitney Group, Inc., of Worcester, Mass., a company that converts paper into packaging for various industries. He later acquired the company. In 1972, he founded International Forest Products, a trader of paper commodities that now does business annually in more than 100 countries. Together, Rand-Whitney and International Forest Products (IFP) comprise one of the largest privately-owned and fully integrated paper and packaging companies in the United States. In 2018, IFP was the top U.S. containerized exporter in New England and ranked fifth in North America.

Kraft founded the Kraft Group to serve as the holding company for the Kraft family's diverse business interests comprised of companies in sports and entertainment, the paper and packaging industry, real estate and private equity investing.

Throughout Kraft's professional career, many of his biggest risks have yielded the greatest rewards. That was true throughout his pursuit of Patriots ownership, beginning in 1985 when he first purchased an option on the land surrounding the old stadium in Foxborough, Mass. It was a large investment for an underdeveloped parcel of land, but proved to be an important first step in a long process toward buying the Patriots. In 1988, he took another step by purchasing the stadium out of bankruptcy court. With a binding lease through 2001, the acquisition of the old stadium proved to be an invaluable asset in Kraft's quest toward owning the team.

When the Patriots moved to then Schaefer Stadium in 1971, Kraft invested in season tickets for his family. He credits the memories and experiences shared with his family and

other Patriots fans during those years for his passionate pursuit of ownership of the franchise. When his opportunity came to buy the team in January of 1994, Kraft faced a difficult business dilemma. He had to decide between committing over \$172 million of family resources to purchase the Patriots or accept a lucrative \$75 million buyout offer to void the final years of the team's stadium lease and allow the team to move out of New England. On Jan. 21, 1994, Kraft passed on the buyout offer, choosing instead to make an 11th-hour bid to buy the team. On Feb. 26, 1994, a day after Kraft earned league approval, season tickets for the 1994 season went on sale and Patriots fans showed their support for Kraft's decision in record numbers. By the end of the first business day, amidst a winter Nor'easter, 5,958 season ticket orders were processed, shattering the previous single-day sales record of 979. The show of support validated Kraft's decision to buy the team and gave him the confidence to focus on another long-term project with great financial risk: the private-financing and construction of Gillette Stadium.

In his first year of ownership, the Patriots won their final seven regular-season games to qualify for the postseason, ending an eight-year playoff drought. By his fifth anniversary as owner, under the direction of two different head coaches, the Patriots had already established themselves as perennial playoff contenders, qualifying for the postseason four times, twice as division champions. In 1996, the Patriots claimed their first division title in 10 years. After defeating Pittsburgh in the playoffs that year, the Patriots hosted their first conference championship game in franchise history and defeated Jacksonville, 20-6, to advance to Super Bowl XXXI.

BUILDING GILLETTE

From 2000 to 2002, the Kraft Group's construction and real estate development team oversaw the on-time and on-budget construction of Gillette Stadium, a privately-financed facility and the only one of its kind to be financed without the burden of personal seat license fees charged to season ticket members. The financial commitment from Kraft provided a solid foundation on which to build for the first time in the franchise's nomadic history. Moving from Foxboro Stadium into the majestic Gillette Stadium marked another worst-to-first transformation for the Krafts, who now operate New England's premier entertainment venue. After opening Gillette Stadium, Kraft was recognized as the Sports Executive of the Year by one national publication and he and Jonathan Kraft were named Sports Industrialists of the Year by another.

The construction of Gillette Stadium was the first project of the Kraft Group's development team. In 2007, the Kraft Group expanded the development of the site with the construction of Patriot Place, a mixed-use lifestyle center and entertainment destination.

LOVE OF SPORTS

Kraft is widely recognized as one of the most successful owners in professional sports. His long-standing support of soccer in the United States dates back to his efforts in the early 1990s to secure Foxborough as one of the nine host venues for the 1994 FIFA World Cup and become one of three founders of Major League Soccer when he founded the New England Revolution in 1995. In 2017, Kraft was named Honorary Chairman of the Board of the United Bid Committee of Canada, Mexico and the United States and helped secure the 2026 FIFA World Cup for North America.

As Chairman and CEO of the New England Patriots, Investor/Operator of the New England Revolution and owner of Gillette Stadium and Patriot Place, Kraft has turned the underdeveloped parcel of land he purchased in 1985 in Fox-

2019 NFL OWNER COMMITTEES

While Kraft gets credit for resurrecting the once wayward Patriots franchise, he's also often cited as a key contributor in many of the league's major contract negotiations. He is the chairman of the NFL's broadcast committee and an active member of four other committees

- · Broadcast Committee Chairman
- · Management Council Executive Committee
- · NFL Network Committee
- · Finance Committee
- Compensation Committee

The Boston Globe

TUESDAY, JULY 26, 201

Kraft, his heart heavy, lifts NFL

Patriots owner helped bring accord during his wife's final days

The National Foodball League was read to be converted before Kraft is gettling mush of the crodit.

I was a support of the crodit of the crodi

age of phenomy as presence or specific properties of the control of the second of the control of the control of the control of the control of the second of the control of the Kraft was at the press conference at the invitation of NPL commissioner Roger Goddel and Players Association executive di-

Looking ahead
Team facilities open to players
today, while fans come away
unscathed by the lockout. c1.
Joy in Foxborough
The settlement gives a lift to
businesses that cater to Gillette



Indianapolis Colts center Jeff Saturday embraced Robert Kraft in Washin after lauding the Patriots owner and his wife, Myra, who died last week.

"WITHOUT HIM, THIS DEAL DOES NOT GET DONE. HE IS A MAN WHO HELPED US SAVE FOOTBALL AND WE'RE SO [GRATEFUL] FOR THAT. WE'RE [GRATEFUL] FOR HIS FAMILY AND FOR THE OPPORTUNITY HE PRESENTED TO GET THIS DEAL DONE"

— INDIANAPOLIS COLTS C JEFF SATURDAY ON ROBERT KRAFT'S ROLE
IN THE NEGOTIATIONS OF THE NEW 10-YEAR NFL CBA

borough, Mass., into a world-class sports and entertainment destination in New England.

In 2017, The Kraft Group unveiled its newest sports property, the Boston Uprising, an esports team that competes in Blizzard Entertainment's global professional esports ecosystem known as the Overwatch League.

Under Kraft's leadership, the Patriots and the Revolution have delivered six league championships and 14 conference titles, as well as a U.S. Open Cup and a SuperLiga title, while his private-financing of Gillette Stadium has given fans a world-class facility in which to enjoy New England's championship tradition.

PERSONAL

A native of Brookline, Mass., Kraft attended local public schools before entering Columbia University on an academic scholarship. Upon graduation, he received a fellowship to attend Harvard Business School, where he earned a master's degree in business administration.

Kraft's love for football and the Patriots began decades ago. A Patriots fan since their AFL days in the 1960s, Kraft attended games at each of the team's Boston venues: Boston University Field, Fenway Park, Boston College Alumni Stadium and Harvard Stadium.

In addition to serving on several NFL owner committees, Kraft also serves on the board of directors for Apollo Global Management and the Apollo Theater as well as the board of trustees for Carnegie Hall. He is a distinguished trustee for the Dana-Farber Cancer Institute, where he established the Kraft Family Blood Donor Center. He is a member of the executive committee of the Massachusetts Competitive Partnership. Kraft is a trustee emeritus at Columbia, a trustee of Boston College and has received honorary degrees from several colleges and universities. He was awarded the NCAA's highest honor when he received the Theodore Roosevelt Award, "presented annually to a distinguished citizen of national reputation and outstanding accomplishments." In 2011, Kraft received the Harvard Business School Alumni Achievement Award as well as the prestigious honor of being inducted into the 231st class of American Academy of Arts and Sciences, one of the nation's oldest and most learned societies. In 2012, he became the first NFL owner in the then 44-year history of the George Halas Award to ever receive the honor, which is presented annually to the NFL player, coach or staff member who overcomes the most adversity

FEWEST WEEKS WITH A LOSING RECORD SINCE 2001

New England
Pittsburgh Steelers
Baltimore Ravens
Green Bay Packers70
Denver Broncos

DYNASTY VS. DYNASTY

Of all of the great teams throughout the Super Bowl era, the New England Patriots and the San Francisco 49ers have set a standard of extended excellence above all of the others. The 49ers run of success spanned two decades, while New England's streak is still in progress.

PATRIOTS (2001-PRESENT)
9
6
13 in 18 years
30-11 (.696)
17
17
232-72 (.763)
94
25 in 18 years
13 in 18 years
3 in 18 years
141 (2010-19)

to succeed. That year, he was also inducted into the Columbia Athletic Hall of Fame. In 2013, he received the Carnegie Hall Medal of Excellence. In 2016, Kraft was inducted into the Broadcasting & Cable Hall of Fame.

Over the past five decades, Robert Kraft has been one of New England's most philanthropic individuals, donating hundreds of millions of dollars in support of local charities, civic affairs and health care. In 2019, he received the Genesis Prize, which Time magazine once referred to as the Jewish Nobel. He recently announced a \$20 million and has raised over \$30 million to establish a foundation to combat antisemitism. In 2019, Kraft joined fellow sports and entertainment figures, including Jay-Z, Meek Mill and Michael Rubin, among others, to create a criminal justice reform organization called REFORM Alliance. Kraft donated \$25 million to Partners HealthCare and its affiliate, Massachusetts General Hospital, to establish the Kraft Center for Community Health. an initiative designed to develop solutions for the most difficult health problems. The Kraft Center services include a mobile health program with a CareZone mobile van, which offers opioid addiction treatments and other health care services in underserved communities throughout Boston. The Kraft family also committed \$20 million to Harvard Business School to establish the Kraft Precision Medicine Accelerator, an initiative to pursue programs to realize the potential of precision medicine in care of cancer and other serious diseases. In 2015, Kraft and the Patriots launched a high school anti-violence education initiative. To date, the Game Change program has provided training in violence prevention for more than 1,700 students, faculty and coaches in over 120 high and middle schools statewide.

PLAYOFF WINS BY AN OWNER

Robert Kraft has 33 career postseason wins, the third-most in NFL history, and has done so in just 26 seasons.

WINS	SEASONS	OWNERSHIP	YEARS
36	86	The Rooney Family, Pittsburgh	(1933-present)
34	100	Green Bay Packers	(1919-present)
33	26	ROBERT KRAFT, NEW ENGLAND	(1994-PRESENT)
24	94	The Mara Family, N.Y. Giants	(1925-present)
22	23	Eddie DeBartolo, Jr., San Francisco	(1977-1999)
21	40	Al Davis, Oakland/Los Angeles	(1972-2011)
		Pat Bowlen, Denver	



JONATHAN KRAFT

PRESIDENT

DIVISION TITLES: 96, 97, 01, 03, 04, 05, 06, 07, 09, 10, 11, 12, 13, 14, 15, 16, 17, 18, 19

CONFERENCE TITLES: 96, 01, 03, 04, 07, 11, 14, 16, 17, 18

SUPER BOWLS: 01, 03, 04, 14, 16, 18

onathan Kraft is the president of the Kraft Group, the holding company of the Kraft family's varied business interests. He is also the president of the six-time Super Bowl Champion New England Patriots. As president of the Patriots, Kraft oversees the management and strategic planning of each department within the organization. He also works closely with his father to represent the Patriots in all league matters and serves on multiple NFL owner committees.

Kraft's NFL obligations are only a small part of his day-today responsibilities, which are as diversified as the many different companies he oversees. The Kraft Group has a variety of interests concentrated in six specific areas: the distribution of forest products, paper and packaging manufacturing, sports and entertainment, real estate development as well as private equity and venture investing. As president, Kraft is responsible for overseeing the operations of each division.

Since his family purchased the team in 1994, Kraft has been the day-to-day driving force behind the rebuilding and rebranding of the franchise, bringing long-overdue stability to the once wayward organization.

Once tenants in the league's poorest venue, the Patriots now play in one of the NFL's premier stadiums.

In the first 26 years of the Kraft family's ownership, the Patriots have won more games and more often than any other NFL team, and Kraft has successfully implemented many initiatives that have accelerated the franchise's many worstto-first transitions.

From 2000-09, the Patriots set multiple NFL records and earned "Team of the Decade" acclaim from numerous publications. During the first decade of the new millennium, the Patriots established three NFL consecutive win streak records: a 10-game win streak in the postseason, a 21-game overall win streak (including playoff games) and a 21-game regular-season win streak. The Patriots won 126 regular-season games, the most by an NFL team in one decade in the history of the league. The Patriots also became just the second team in NFL history to win three Super Bowls in four years. New England had 125 regular-season wins and 16 postseason wins in the 2010's decade (2010-2019) for 141 total wins, the most ever in a single decade.

In the past 26 seasons (1994-2019), the Patriots won 324 games (including playoffs) for an average of 12.5 wins per season and captured more Super Bowl titles (6), conference titles (10), division titles (19), playoff wins (33), victories in a single season (18) and victories in a regular season (16) than any other team.

Of all the team's recent achievements, arguably the most significant contribution to the organization's future success

was securing financial approval for the construction of a new world-class stadium, the first of its kind in the franchise's history. Kraft developed the creative private-financing strategy for the \$325 million construction of Gillette Stadium. Many financial experts dismissed the viability of his plan, which relied on year-round club memberships for new clientele rather than the more conventional sale of private seat licenses to existing season ticket holders. Kraft's unprecedented plan was considered a financial risk, but proved to be universally successful.

Throughout the stadium initiative, no one was more involved in each phase of the project, including the planning, construction, opening and ongoing operation and development of Gillette Stadium. Kraft worked closely with stadium designers to create a world-class sports and entertainment facility that would highlight features indigenous to New England. His team not only delivered on the promise of a fan-friendly facility, but did so on time and under budget. Kraft feels strongly that Gillette Stadium needs to be continually evolving to meet the changing needs of fans. To that end, he was the creative force behind recent stadium enhancements including the Optum Field Lounge, the Draft-Kings Fantasy Sports Zone and the Cross Insurance Pavilion & Business Center.

Kraft and the project team also drew praise for innovative environmental practices. In June of 2001, the Environmental Business Council presented the Kraft Group with the Environmental Award for Corporate Leadership. In May of 2002, the Kraft Group received New England's Environmental Merit Award from the U.S. Environmental Protection Agency for the development and construction of Gillette Stadium.

In 2002, Jonathan and Robert Kraft received the Sports Industrialists of the Year award, presented annually by Sports Business Daily. That year, the Krafts celebrated New England's first Super Bowl championship. Just a few months later, they christened their new stadium, earning various awards and acclaim for the project. They negotiated a new maming rights partnership with Gillette and celebrated a spectacular grand opening by hosting the 2002 season premiere of Monday Night Football as Super Bowl champions, presenting both the stadium and their 2001 Super Bowl banner to the fans of New England. One month later, the Krafts' Major League Soccer franchise, the New England Revolution, won the Eastern Conference to qualify for the MLS Cup,

2019 NFL OWNER COMMITTEES

- · Digital Media Committee Co-Chairman
- · Business Ventures Committee

which drew over 61,000 fans to Gillette Stadium, the largest crowd in MLS history at that time.

Prior to the Kraft family's ownership, the Patriots fan base was limited in range and scope. As a lifelong Patriots fan, Kraft was committed to expanding the Patriots fan base through innovative multimedia outreach. Under his directive, the Patriots became the first professional sports team to launch an official web site in March of 1995. Just two years later, the team debuted the first use of streaming video, offering a nightly video update. The Patriots other Internet initiatives include a highly successful e-commerce division, providing Patriots fans around the world easy access to Patriots merchandise and apparel. In 2004, the team showed their commitment to globalizing the Patriots brand when they launched the NFL's first Chinese-language version of their website. Entering the 2019 season, the Patriots have 262 registered fan clubs in 42 countries. The Patriots are also among the top teams in the NFL in terms of social media presence, reaching more than 15 million followers across various platforms, with over seven million Facebook fans, four-plus million Twitter followers and nearly four million followers on Instagram. As chair of the league's digital committee, Kraft continues to seek innovative ways to enhance the day of game experience for all Patriots fans. Gillette Stadium features one of the league's only ubiquitous WiFi solutions, allowing fans to stay connected throughout the game on their mobile devices. The Patriots mobile app. which gives fans in-stadium access to live streaming of NFL RedZone, among other content, is one of the most advanced in the league.

Following the Super Bowl XXXVI championship, Kraft commissioned the production of a DVD entitled "3 Games to Glory," providing fans an opportunity to re-live three of the most memorable games in franchise history. Since then, he has overseen the production of five sequels, each featuring over five hours of behind-the-scenes content on a multi-disc DVD set. The Patriots are the only NFL team to produce and sell such extensive commemorative DVDs.

A graduate of Williams College (1986), Kraft is a Trustee Emeritus and former chair of the school's investments committee. He received his MBA from Harvard Business School (1990), where he currently serves on the Dean's Board of Advisors. Kraft serves as chairman of the board at Massa-



chusetts General Hospital and is on the board of trustees for the Belmont Hill School and Dexter Southfield. Additionally, Kraft is a member of the MIT School of Engineering Dean's Advisory Council, board member for Partners HealthCare and sits on the advisory board for the Billie Jean King Leadership Initiative.

Kraft is active in youth athletics and has coached Pop Warner Football, youth soccer and Little League baseball in the greater Boston area. He is also a member of the national Board of Directors for Pop Warner Little Scholars. Inc.

Jonathan and his wife, Patti, have three children.

A DECADE OF DOMINANCE (2000-09)

When Robert Kraft purchased the New England Patriots in 1994, few would have thought that just 18 years later the franchise would be the undisputed team of the decade in the first decade of the new millennium. Kraft brought a winning vision to the organization and dedicated his resources to building a consistent winner. On Jan. 27, 2000, Kraft hired Bill Belichick to coach the team, and three months later the team drafted then-unheralded quarterback Tom Brady, putting the final pieces in place for the Patriots to become the most successful NFL team of the 2000s. The tallies listed below represent totals during the 2000-09 seasons.

Super Bowl Titles

New England3
Pittsburgh 2
Baltimore
Indianapolis
New Orleans
N.Y. Giants
Tampa Bay

Conference Titles

New England4	
Indianapolis 2	
N.Y. Giants 2	
Pittsburgh 2	
10 Teams	

Division Titles

New England/
Indianapolis 6
Philadelphia5
Pittsburgh 5
San Diego 5
Note: The Patriots also finished tied
for the division lead twice during the
2000s but lost the division title on

tiebreakers in 2002 and 2008.

Playoff Wins

New England1	4
Philadelphia1	0
Pittsburgh1	0
Indianapolis	9
Baltimore	8

Playoff Winning Percentage

Team	W	L	Pct.
New England	14	4	.777
New Orleans	5	2	.714
Pittsburgh	10	4	.714
Arizona	4	2	.667
Carolina	5	3	.625
Baltimore	8	5	.615

Playoff Games Played

(Includes 2009 Wild Card Round)
New England18
Philadelphia18
Indianapolis
Pittsburgh14
Baltimore
N.Y. Giants

Overall Wins

(Includes Regular Season and Pla	ayoffs)
New England1	26
Indianapolis	24
Pittsburgh	113
Philadelphia	
Baltimore	

Overall Winning Percentage

(Includes Regular Season and Playoffs)				
Team	W	L	Т	Pct.
New England	126	52	0	.708
Indianapolis	124	53	0	.701
Pittsburgh	113	60	1	.652
Philadelphia	113	64	1	.638
Green Bay	98	71	0	.580

Most Victories in a Season

(Inc. Playoffs), 2000-09			
Team	Year	W	
New England	2007	18	
New England	2003	17	
New England	2004	17	
Baltimore	2000	16	
St. Louis	2001	16	
Pittsburgh	2004	16	

2006

2009

2009

16

16

16

Most Victories in a Single Regular Season, 2000-09

Indianapolis

Indianapolis

New Orleans

Team	Year	W
New England	2007	16
Pittsburgh	2004	15
New England	2003	14
New England	2004	14
Indianapolis	2005	14
Indianapolis	2009	14
St. Louis	2001	14

Most points scored in a game in the 2000s

Rk	Team	Date	Орр	PF	PA
1	NE	10/18/09	Ten	59	0
2	CIN	11/28/04	Cle	58	48
3	STL	10/01/00	SD	57	31
4	NE	11/18/07	Buf	56	10
4	KC	10/24/04	Atl	56	10
4	NYJ	09/28/08	Ari	56	35
4	PHI	09/23/07	Det	56	21

Total Point Differential 2000-09

Total I offic Differential, 2000-03			
Team	PF	PA	Diff.
New England	4003	2897	+1106
Indianapolis	4269	3286	+983
Philadelphia	3758	2883	+875
Pittsburgh	3585	2779	+806
Green Bay	3921	3282	+639

Playoff Games Hosted

New England9
Philadelphia9
Pittsburgh 8
Indianapolis 8

Major Sports League Titles, 2000-09

Los Angeles Lakers	NBA	4
New England Patriots	NFL	3
San Antonio Spurs	NBA	3
Boston Red Sox	MLB	2
Detroit Red Wings	NHL	2
Houston Dynamo	MLS	2
Los Angeles Galaxy	MLS	2
New Jersey Devils	NHL	2
New York Yankees	MLB	2
Pittsburgh Steelers	NFL	2
San Jose Earthquakes	MLS	2

Major Sports Conference Titles, 2000-09

Los Angeles Lakers	NBA	6
New England Patriots	NFL	4
New England Revolution	MLS	4
Los Angeles Galaxy	MLS	4
New York Yankees	MLB	4
Detroit Red Wings	NHL	3
New Jersey Devils	NHL	3
San Antonio Spurs	NBA	3

Seasons of NFL Playoff Advancement

Philadelphia/
New England6
Pittsburgh5
Baltimore
$In diana polis \dots \dots$
Green Bay
Oakland
Seattle
New Orleans

A DECADE OF DOMINANCE (2010-19)

The New England Patriots have earned more wins (141) in the past decade (2010-2019) than any other team in the NFL has over any 10-year span with 115 regular-season victories and 16 playoffs wins. They also own the highest winning percentage (.698) of any team in professional sports since 1994. The Patriots also won a league-leading three Super Bowls in the 2010s, increasing their total to six and tying them with the Pittsburgh Steelers for most all-time. The Patriots won more conference championships (5), appeared in more conference championship games (8) and won more division titles (9) than any other NFL team. This landmark decade comes on the heels of another dominant decade, as the Patriots also led the NFL in Super Bowl victories, conference championships, conference championship game appearances and division titles in the 2000s.

Super Bowl Titles

New England3
Seattle
Denver
Green Bay
N.Y. Giants
Baltimore
Philadelphia1

Overall Winning Percentage

(Includes Regular Season and Playoffs)				
Team	W	L	Τ	Pct.
New England	141	42	0	.771
Green Bay	112	63	2	.638
Pittsburgh	107	63	1	.629
Seattle	110	66	1	.624
New Orleans	104	66	0	.612

Playoff Games Hosted

New England17
Denver 9
Seattle 8
Green Bay
Kansas City7

Conference Titles

New England5
Seattle 2
Denver 2
10 Teams

Most Victories in a Season

(Inclunding Playoffs), 2010-19			
Team	Year	W	
New England	2016	17	
Carolina	2015	17	
Seattle	2013	16	
Philadelphia	2017	16	
New England	2011	15	
New England	2014	15	
New England	2017	15	
San Francisco	2019	15	
L.A. Rams	2018	15	
Denver	2013	15	
Green Ray	2011	15	

Major Sports League Titles, 2010-19

New England Patriots	NFL	3
Golden State Warriors	NBA	3
L.A. Galaxy	MLS	3
San Francisco Giants	MLB	3
Chicago Blackhawks	NHL	3
Boston Red Sox	MLB	2
Miami Heat	NBA	2
Pittsburgh Penguins	NHL	2
L.A. Kings	NHL	2

Division Titles

New England10)
Green Bay 6	ò
Houston6	ò
Kansas City 6	ò
Denver	5

Most Victories in a Single

Team	Year	W
Carolina	2015	15
Green Bay	2011	15
New England	2016	14
New England	2010	14
Baltimore	2019	14
New England	2017	13
New England	2013	13
16 Teams		13

Major Sports Conference Titles, 2010-19

New England Patriots	NFL	5
Golden State Warriors	NBA	5
Cleveland Cavaliers	NBA	4
Miami Heat	NBA	4
San Francisco Giants	MLB	3

Plavoff Wins New England

New England
Green Bay
Seattle
Baltimore
San Francisco

Regular Season, 2010-19

leam	rear	VV
Carolina	2015	15
Green Bay	2011	15
New England	2016	14
New England	2010	14
Baltimore	2019	14
New England	2017	13
New England	2013	13
6 Teams		13

Seasons of NFL Playoff Advancement

New England9
Green Bay8
Seattle
Kansas City7
Pittsburgh6

Playoff Winning Percentage

Team	W	L	Pct.
N.Y. Giants	4	1	.800
San Francisco	7	3	.700
New England	16	7	.696
Denver	6	3	.667
Green Bay	10	7	.588
Seattle	10	7	.588
Baltimore	7	5	.583

Most points scored in a game in the 2010s

DI.	T	Data	0	DE	PA
KK	ieam	Date	Opp	PF	<u>PA</u>
1	NO	10/23/11	Ind	62	7
2	NE	11/18/12	Ind	59	24
2	OAK	10/24/10	Den	59	14
2	PHI	11/15/10	Was	59	28
2	BAL	09/08/19	Mia	59	10
3	NYJ	12/09/12	Ari	58	0

7
7
•
ı
)

Playoff Games Played New England......23

Total Point Differential, 2010-19

Team	PF	PA	Diff.
New England	5392	3551	+1841
Seattle	4261	3463	+798
Baltimore	4156	3393	+763
New Orleans	4766	4051	+715
Green Bay	4616	3951	+665

Overall Wins

(Includes Regular Season and Playoffs)
New England 141
Green Bay
Seattle
Pittsburgh107
Baltimore

ALL-TIME DECADE DOMINANCE

All-Time Regular Season	Wins Decade Leaders
-------------------------	---------------------

Team Decade	Regular Season	Postseason	Total
New England 2010-2019	125-35 (.781)	16-7 (.696)	141-42 (.771)
New England2000-09	112-48 (.700)	14-3 (.824)	126-51 (.712)
Indianapolis 2000-09	115-45 (.719)	8-7 (.533)	123-52 (.703)
San Francisco 1990-99	113-47 (.706)	9-7 (.563)	122-54 (.693)

Most Playoff Victories in a Decade

most riayon victories in a De	cuue	
Team Decade	Playoff Wins	Championships
New England2010s	16	2014, 2016, 2018
New England2000s	14	2001, 2003, 2004
Dallas 1970s	14	1971, 1977
Pittsburgh1970s	14	1974, 1975, 1978, 1979
San Francisco 1980s	13	1981, 1984, 1988, 1989
Dallas	12	1992, 1993, 1995
Washington 1980s	11	1982, 1987
Buffalo 1990s	10	
Pittsburgh 2000s	10	2005, 2008
Philadelphia 2000s	10	
Green Bay2010s	10	2010
Seattle 2010s	10	2013
Green Bay 1960s	9	1961, 1962, 1965, 1966, 1967
Green Bay 1990s	9	1996

Regular Season Winning Percentage In A Decade


Team	Decade	Wins	Losses	Winning Percentage
New England	2010's	125	35	78.13%
Dallas		105	39	72.92%
Indianapolis	2000's	115	35	71.88%
Green Bay	1960's	96	37	71.38%
San Francisco	1990's	113	47	70.63%
San Francisco	1980's	104	47 (& 1 Tie)	68.75%

Regular Season Winning Percentage In Two Consecutive Decades

Team	Years	Wins	Losses	Ties	Winning Percentage
New England	2000-2019	237	84	0	73.83%
San Francisco	1920-1999	217	94	1	69.71

TOGETHER WE CAN TACKLE ANYTHING.

Because cheering for our favorite team has the power to connect us all.





What would you like the power to do?®

Official Bank of the New England Patriots

FOOTBALL STAFF





BILL **Belichick**

🤝 HEAD COACH

DIVISION TITLES: 75, 78, 86, 89, 90, 96, 98, 01, 03, 04, 05, 06, 07, 09, 10, 11, 12, 13, 14, 15, 16, 17, 18, 19

CONFERENCE TITLES: 86, 90 AS CONFERENCE TITLES: 96, 01, 03, 04, 07, 11, 14, 16, 17, 18

SUPER BOWLS: 86, 90, 01, 03, 04, 14, 16, 18

ill Belichick completed his 45th season as an NFL coach in 2019 and is in his 20th season as head coach of the New England Patriots, Belichick is the only head coach in NFL history to win six Super Bowl titles. In 2018, Belichick won his sixth Super Bowl, joining George Halas and Curly Lambeau as the only NFL coaches with six championships. In the process he also won a ninth conference championship. captured the AFC East crown for the 10th consecutive season and won at least 11 regular-season games for the 16th time in his head coaching career, extending his NFL record in all categories.

Through 2019, Belichick owns the most wins among all active coaches and is currently third all-time with 304 total victories as a head coach. Belichick's winning percentage of .686 ranks first in NFL history among coaches with 150 or more wins. He has led the Patriots to a winning record for 19 consecutive seasons (2001-19), trailing only Dallas' Tom Landry, who recorded 20 consecutive winning seasons from 1966-85. Belichick has also notched 31 postseason wins in his career, most by a head coach in NFL history. He completed his 45th consecutive year as an NFL coach, matching the NFL mark for most consecutive seasons as a NFL coach, Belichick shares the mark with Pro Football Hall of Famer Dick LeBeau. The only other NFL coach with at least 40 consecutive NFL coaching seasons is Tom Moore with 41.

Belichick, who was hired by Patriots Chairman and CEO Robert Kraft on Jan. 27, 2000, completed his 20th season with the Patriots in 2019. In 20 seasons, Belichick has so far delivered six Super Bowl championships, nine conference titles, 17 division crowns and 30 playoff victories, while posting an overall record of 267-93. In 2019, the Patriots won their 11th consecutive division championship, extending their NFL record previously held by the L.A. Rams (1973-79). Belichick directed the Patriots to victories in Super Bowls XXXVI (2001), XXXVIII (2003), XXXIX (2004), XLIX (2014), LI (2016) and LIII (2018), and in 2007 he became the only NFL head coach to guide his team to a 16-0 regular season. From 2003 to 2004, Belichick directed the Patriots to a winning streak of 21 consecutive games, including the postseason. In 2018, Belichick joined Mary Levy (4) and Don Shula (3) as the only NFL head coaches to lead their team to three consecutive Super Bowl appearances.

Despite an NFL system designed to ensure parity, Belichick's program has produced a remarkable run of sustained on-field success. From 2000-18, the Patriots won 74 percent of their regular-season games (237-83), among the highest winning percentages of any major American professional sports team over that span. Over a 100-game stretch from 2003-09, Belichick directed the team to 81 wins, the most in NFL history by a head coach. Additionally, the Patriots finished 2019 with 141 wins (regular and postseason) in this decade surpassing their previous NFL record for wins in a

BELICHICK BY THE NUMBERS

45th NFL Coaching Season 25th Head Coaching Season

20th Season as Patriots Head Coach

Career Record: 304-139 (.686) **Regular Season:** 273-127 (.683) Postseason: 31-12 (.721)

Patriots Record: 267-93 (.742)

AMONG THE GREATS

Coach Belichick has 304 career wins and a career winning percentage of .686, which is the highest in NFL history among all NFL coaches with at least 150 career victories.

TOP WINNING PERCENTAGE AMONG HEAD **COACHES WITH AT LEAST 150 WINS**

W I T Pct. Head Coach Team(s) Years Bill Belichick CLE/NE 1991-95.00-18 304 139 0 .686 George Halas CHI 1920-29,33-42, 324 151 31 .682 46-55.58-67 Don Shula RAI/MIA 1963-95 347 173 6 .666

NOTE: Winning percentages are calculated using official NFL rules. Ties are not included in winning percentage prior to 1972. Since 1972, a tie counts as a half-win, half-loss.

229 134 22 .631

Curly Lambeau GB/CHC/WAS 1921-53

decade with 126 victories from 2000-09. Belichick has led the Patriots to a winning record in each of the last 20 seasons. From 2011-19, Belichick's teams won the AFC East title and advanced in the playoffs, with the Patriots eight straight years of playoff advancement extending their NFL record previously held by Dallas with six (1991-96). Additionally, New England is the only franchise in the NFL to qualify for the playoffs in each of the last 11 seasons (2009-19).

Belichick's 31 career playoff wins are the most all-time among head coaches, while New England's 16 playoff victories from 2010-19 are the most in any decade in NFL history. He has compiled a career playoff record of 31-12, with his .721 playoff winning percentage placing him second in NFL history.

Belichick's Patriots have rarely been rattled, able to consistently maintain leads and bounce back following losses. Since the beginning of the 2003 season, New England is 50-9 (.848) in regular-season games following a loss, dropping back-to-back regular-season contests just nine times over that span.

"Let me tell you about someone I do admire. [Bill Belichick] of the New England Patriots has been in the prisons with me. He's met gang members in my home; he's met gang members in Cleveland. He's put up money. He's opened up areas of education for us very quietly and very strongly."

— JIM BROWN, HALL OF FAME RUNNING BACK

In addition, the Patriots have consistently maintained their focus throughout the year and have played their best football late in the season. Since 2001, the Patriots lead the league with a 114-35 (.765) overall record in games played on Thanksgiving or later in the NFL season, including playoffs. As the season wears on, the Patriots have only gotten better, posting an NFL-best 45-17 (.726) mark since 2001 in games played on Christmas or later in the NFL season and have gone an NFL-best 67-16 (.807) in the month of December.

MOVING ON UP

Belichick's 304 career wins as a head coach rank third all-time in NFL history.

MOST ALL-TIME WINS AMONG NFL HEAD COACHES

Head Coach	Team(s)	Years	W	L	Τ
Don Shula	BAL/MIA	1963-95	347	173	6
George Halas	CHI	1920-29,33-42, 46-55,58-67	324	151	31
Bill Belichick	CLE/NE	1991-95,00-19	304	139	0
Tom Landry	DAL	1960-88	270	178	6
Curly Lambeau	GB/CHC/WAS	1921-53	229	134	22

Since becoming Patriots head coach in 2000, Belichick is 69-18 (.793) in December, the second-best record in December among head coaches with one team in NFL history (min. 25 games), behind George Seifert (27-6, .818). Additionally, Belichick is the first head coach in NFL history to lead a team to three straight 500-point seasons (2010-12) and the Patriots are the first franchise in NFL history to score 500 or more points in four seasons (2007-589, 2010-518, 2011-513 and 2012-557).

2018 SEASON HIGHLIGHTS

Belichick guided New England to a 13-3 win against the Los Angeles Rams in Super Bowl LIII, his sixth Super Bowl win as a head coach, extending his NFL record for Super Bowl victories by a head coach. Belichick, who led New England to its eighth straight conference championship game, devised a game plan kept the high-flying Rams offense, who averaged 30 points per game, to just a field goal, tying the fewest points ever allowed in a Super Bowl.

Belichick coached the Patriots to an 11-5 regular-season record, earning his 18th straight winning season, which is now second-most behind Tom Landry's 20 with Dallas (1966-85). He also extended his NFL record by capturing his 16th division title. It was also the club's 10th straight, which is also an NFL record.

Belichick entered the 2018 season tied with Tom Landry

SUPER SUCCESS

Bill Belichick won his sixth Super Bowl in 2018 to give him the most Super Bowl wins by any head coach in NFL history.

MOST SUPER BOWL VICTORIES

Bill Walsh

Head Coach	Team	Titles	Seasons
Bill Belichick	NE	6	2001, 2003, 2004, 2014, 2016, 2018
Chuck Noll	PIT	4	1974, 1975, 1978, 1979
Joe Gibbs	WAS	3	1982, 1987, 1991

NOTE: Sorted by most recent championship. Super Bowls have determined NFL champion since 1966.

1981, 1984, 1988

HEAD COACHES WITH FOUR OR MORE NFL TITLES (Listed alphabetically)

	CHAMPIONSHIP TEAM(S)6- NE (SB XXXVI, XXXVIII, XXXIX,
	XLIX, LI, LIII)
George Halas	6- CHI (1921, 33, 40, 41, 46, 63)
Curly Lambeau	6- GB (1929, 30, 31, 36, 39, 44)
Vince Lombardi	5- GB (1961, 62, 65, SB I, II)
Chuck Noll	4- PIT (SB IX, X, XII, XIV)

PLAYOFF SUCCESS

Coach Belichick has won 31 career playoff games, the most by a head coach in NFL history.

MOST PLAYOFF WINS BY AN NFL HEAD COACH

Coach Bill Belichick	Team(s) Cleveland Browns, NE Patriots	
Tom Landry	Dallas Cowboys	20
Don Shula	Baltimore Colts, Miami Dolphins	19
Joe Gibbs	Washington Redskins	17
Chuck Noll	Pittsburgh Steelers	16

for third all-time in NFL history with 250 career regular-season wins behind Don Shula (328) and George Halas (318). The 27-20 opening-day win over Houston pushed him past Landry into sole possession of third place.

Belichick's recent accomplishments are the latest triumphs in an NFL coaching career that began in 1975, during which he has helped produce eight Super Bowl titles, 12 conference championships and 23 division titles. Now in his 45th season in the NFL, he has more years of NFL experience than any of the other 31 active head coaches. He won his first two Super Bowls as the defensive coordinator for the New York Giants in 1986 and again in 1990 before claiming six Super Bowl championships with the Patriots.

THE PATRIOT YEARS

Once he became Patriots head coach, Belichick needed just one season to successfully implement his plan for success. In 2001, his second season in charge, the Patriots rebounded from a 5-11 record in 2000 to improve to 11-5, tying what was then the franchise record for regular-season wins. With a 20-17 victory over the Rams in Super Bowl XXXVI, the Patriots tied the franchise's then-record of 14 overall wins. In 2003 and 2004, the Patriots eclipsed those marks in each season, posting identical 14-2 records in the regular season and notching 17 total wins and a Super Bowl title in each year.

From 2003-04, Belichick directed the Patriots through

EXTRA POINTS

- Belichick spent 20 years as an assistant coach in the NFL and 2019 marked his 25th season as a head coach. According to the Elias Sports Bureau, he is the only man in NFL history to serve 20 or more seasons as an assistant coach and at least 20 seasons as a head coach.
- Belichick's Patriots teams own the all-time NFL records for consecutive total victories, including postseason games (21 from 2003-04) and consecutive playoff victories (10 from 2001-05).
- Coach Belichick's career winning percentage of .686 (304-139) is the highest all-time among head coaches with 150 or more wins.
- In 2007, Coach Belichick led the Patriots to the NFL's first 16-0 regular season and joined Halas and Don Shula as the only coaches in NFL history to direct their teams to an undefeated regular season.
- Coach Belichick is the only head coach in NFL history to win three Super Bowls in four seasons (2001, 2003, 2004).
- With 45 years of NFL coaching experience, Belichick is the longest tenured coach among active NFL head coaches. His 45 consecutive years as an NFL coach are now tied for most in NFL history with Dick LeBeau, who coached through 2017.
- The 2018 AFC Championship victory was Belichick's ninth conference championship win as a head coach.
 His nine conference titles are the most in NFL history during the Super Bowl era, besting Don Shula's six.
- Six former assistants on Coach Belichick's staffs are head coaches in the NFL or college in 2019 (Kirk Ferentz, Iowa; Brian Flores, Miami Dolphins; Bill O'Brien, Houston Texans; Matt Patricia, Detroit Lions; Nick Saban, Alabama; Mike Vrabel, Tennessee Titans). Four of Coach Belichick's former assistants are NFL general managers in 2018 (Thomas Dimitroff, Atlanta; Jason Licht, Tampa Bay, Jon Robinson, Tennessee; Bob Quinn, Detroit).
- Belichick is the only head coach in NFL history to win at least 14 regular-season games in five separate seasons.
- Belichick is the first head coach in NFL history with 17 straight seasons with at least 10 victories. George Seifert is second with eight (1989-96).

the most prosperous two-year period for any team in NFL history, netting back-to-back Super Bowl victories and consecutive 17-2 campaigns. The team's 34 victories from 2003-04 mark the highest two-year win total in the NFL's 99-year history. An overall winning streak of 21 consecutive games, including the postseason – also unprecedented in NFL annals – spanned the two seasons. New England was undefeated at home in both 2003 and 2004, and set a franchise record by winning 21 straight home games from 2002-05.

During the 2004 season, the Patriots tied the regular-season record by a defending Super Bowl champion (14-2). New England capped the year with another memorable playoff run, culminating in a 24-21 victory over the Philadelphia Eagles in Super Bowl XXXIX.

In 2005, New England won 11 games despite being

DIVISION DOMINANCE

Belichick's 17 division titles as a head coach are the most in NFL history. Belichick's 17 are the most since the 1970 AFL-NFL merger, ahead of Don Shula's 11.

MOST DIVISION TITLES BY AN NFL HEAD COACH

Coach	Team(s)	Division Titles
Bill Belichick	New England Patriots	17
Tom Landry	Dallas Cowboys	13
Don Shula	Baltimore Colts, Miami Do	olphins 13

Belichick is the only head coach to win 11 consecutive division titles and the only coach to do so in the salary-cap era.

CONSECUTIVE DIVISION TITLES

Head Coach Bill Belichick	Team NE	Consec. Titles 11	Seasons (2009-19)
Paul Brown	CLE	6	(1950-55)
Tom Landry	DAL	6	(1966-71)
Bud Grant	MIN	6	(1973-78)
Chuck Noll	PIT	6	(1974-79)

CONTINUED ADVANCEMENT

TEAMS TO WIN AT LEAST ONE PLAYOFF GAME IN CONSECUTIVE SEASONS

<i>Team</i> NE DAL	Consec. Seasons 8 6	Years 2011-18 1991-96	Wins 16 12
NE	5	2003-07	11
BAL	5	2008-12	9
GB	5	1993-97	9
SEA	5	2012-16	8
PHI	5	2000-04	7
OAK	5	1973-77	7

forced to use 45 different starters, an NFL record for a division champion. After starting the season 4-4 and facing a rash of injuries, the Patriots won six of their next seven games to claim their third straight division title.

In 2006, Belichick directed the Patriots to a berth in the AFC Championship Game for the third time in four years and for the fourth time in six seasons. New England won the AFC East division for the fourth consecutive season and set a franchise record by allowing just 14.8 points per game. The Patriots 14 total victories tied what was then the second highest total in franchise history.

In 2007, Coach Belichick earned Associated Press NFL Coach of the Year honors as the Patriots became the fourth team in the league's history to complete an undefeated regular season and the first to achieve the feat since the NFL increased the number of regular-season games from 14 to 16 in 1978. Belichick joined Pro Football Hall of Famers George Halas and Don Shula as the only head coaches to complete "Bill is a great friend and has done a tremen-

dous job for a long time. He certainly taught me a lot and has been a real positive mentor to me."

- NICK SABAN. HEAD COACH AT THE UNIVERSITY OF ALABAMA

"I HAVE A GREAT DEAL OF RESPECT FOR HIM. HE'S THE BEST COACH THAT EVER COACHED THE GAME."

- RODNEY HARRISON, PATRIOTS HALL OF FAMER

undefeated regular seasons. New England's 18 overall victories in 2007 tied the 1985 Chicago Bears and the 1984 San Francisco 49ers for the most in league history. New England became the first team in NFL history and the first major American pro sports team since 1884 to open a season with 18 straight wins. The Patriots set the then-NFL records for points (589) and touchdowns (75), while their +315 point differential still stands as the best in NFL history.

In 2008, Belichick led the Patriots to an 11-5 record. Despite losing QB Tom Brady to a season-ending injury in Week 1, New England ranked among the NFL's top 10 teams in terms of yards gained (5th), points scored (8th), fewest yards allowed (10th) and fewest points allowed (8th), marking the fourth time the club finished in the top 10 in all of those categories since joining the NFL in 1970. The Patriots also finished in the top 10 in all those categories in 2015 and 2016. At the conclusion of the regular season, the Patriots were among the league's hottest teams, winning five of their last six games and going undefeated in December (4-0).

In 2009, the Patriots finished the season with a 10-6 record and claimed another AFC East title. They became the first team to win more than half of their games in nine straight seasons since free agency began in 1993.

In 2010, Belichick led a very young squad to an NFL-best 14-2 record, a division title and its eighth playoff appearance in his 11 seasons as New England's head coach, receiving several major awards in the process. Belichick was named Associated Press Coach of the Year for the third time, joining Don Shula (four-time winner) and Chuck Knox as the only three-time winners. In addition, Belichick earned Peter King's SI.com and Pro Football Weekly Coach of the Year.

Coach Belichick guided the Patriots to a league-best 518 points scored in 2010, third-most in franchise history behind the team's 589 points in 2007 and 557 in 2012. The club record +28 turnover differential was a contributing factor to New England eclipsing 500 points for just the second time in team history. Belichick's constant emphasis on protecting the football paid off with two NFL records. The Patriots went an NFL-record seven consecutive games without committing a turnover. No other NFL team had gone longer than four

"What he does, what [Bill] Belichick does with the team concept, it makes our jobs easier as other managers and coaches."

— JOE TORRE. FOUR-TIME WORLD SERIES WINNING MANAGER

SUPER BOWL SAVVY

Most Super Bowl appearances by a head coach or assistant coach in NFL History

Bill Belichick	12 (Nine as a head coach)
Dan Reeves	7 (Four as a head coach)
Don Shula	6 (Six as a head coach)
Chuck Noll	5 (Four as a head coach)
Tom Landry	5 (Five as a head coach)
Marv Levy	5 (Four as a head coach)

POSTSEASON PROWESS

Bill Belichick has the third-highest winning percentage in NFL playoff history, trailing only the legendary Vince Lombardi, whose name is emblazoned on the Super Bowl trophy, and Tom Flores.

BEST POSTSEASON RECORDS IN NFL HISTORY (Minimum 10 games)

Head Coach	Team(s)	W	L	Pct.
Vince Lombardi	GB/WAS	9	1	.900
Tom Flores	OAK/LA	8	3	.727
Bill Belichick	CLE/NE	31	12	.721
Bill Walsh	SF	10	4	.714
Joe Gibbs	WAS	17	7	.708
Jimmy Johnson	DAL/MIA	9	4	.692

In 2017, Belichick passed Tom Landry and Don Shula for most postseason appearances.

MOST POSTSEASON GAMES AS A HEAD COACH

Head Coach Bill Belichick (CLE/NE)	Games 43
Tom Landry (DAL)	
Don Shula (BAL/MIA)	
Andy Reid (PHI/KC)	
Chuck Noll (PIT)	
Mike Holmgren (GB/SEA)	24
Joe Gibbs (WAS)	24

MOST POSTSEASON WINS AS A HEAD COACH

Head Coach	Wins
Bill Belichick (CLE/NE)	31
Tom Landry (DAL)	20
Don Shula (BAL/MIA)	19
Joe Gibbs (WAS)	17
Chuck Noll (PIT)	16

straight games without turning the ball over. The Patriots had just 10 turnovers in 2010 (five interceptions and five fumbles), which tied an NFL record for fewest turnovers in a season.

In 2011, Belichick guided the Patriots to a 13-3 record, his fifth AFC Conference Championship and an appearance in Super Bowl XLVI. Under Belichick's guidance, the Patriots

CONF. CHAMP. APPEARANCES

Bill Belichick reached his 13th conference championship as a head coach in 2018.

HEAD COACH CONF. CHAMP. APPEARANCES

Bill Belichick	13
Tom Landry	10
Don Shula	7
Chuck Noll	7
John Madden	6
Rill Cowher	6

HONORS & AWARDS

Coach Belichick has been honored with numerous awards in recognition of his success with the Patriots. He has earned NFL Coach of the Year honors from the Associated Press three times (2003, 2007 and 2010) and has finished in the top five in AP voting for NFL Coach of the Year Award seven other times (1994, 2001, 02, 04, 05, 08, and 14). Below is a sampling of the recognition he has earned since 2001:

2014 NFL COACH OF THE YEAR HONORS

· Kansas City's 101 Football Awards - AFC Coach of the Year

2010 NFL COACH OF THE YEAR HONORS

- Associated Press
- · Peter King's SI.com
- · Pro Football Weekly

2007 NFL COACH OF THE YEAR HONORS

- Associated Press
- · Sporting News
- Pro Football Weekly/PFWA
- USA Today
- Sl.com
- · Dallas Morning News
- · Kansas City's 101 Football Awards AFC Coach of the Year

2004 NFL COACH OF THE YEAR HONORS

- Sports Illustrated
- Sl.com
- Fox TV/Terry Bradshaw

OTHER 2004 HONORS

- ESPY Award Best Coach/Manager
- · U.S. Sports Academy Amos Alonzo Stagg Coaching Award

2003 NFL COACH OF THE YEAR HONORS

- · Associated Press
- · The Sporting News
- · Pro Football Weekly/PFWA
- · Sports Illustrated
- Football Digest
- Sl.com
- · NFL.com
- Dallas Morning News
- · San Francisco Chronicle
- NFL Alumni
- · Fox TV/Terry Bradshaw
- Victor Awards
- · Kansas City's 101 Football Awards AFC Coach of the Year

OTHER 2003 HONORS

· Time Magazine's 100 most powerful and influential people in the world

2001 NFL COACH OF THE YEAR HONORS

- Sports Illustrated
- College & Pro Football Newsweekly
- · Dallas Morning News
- ESPN
- CNN/SI
- · Kansas City's 101 Football Awards AFC Coach of the Year
- · USA Today's All-Joe Team

HALL OF FAMERS

From 1981-88, Coach Belichick tutored the linebackers for the New York Giants. His unit featured Lawrence Taylor and Harry Carson, both of whom are enshrined in the Pro Football Hall of Fame.

THE BELICHICK LIBRARY

Coach Belichick is an avid collector of football-related books, and along with his late father, Steve, amassed a library of more than 800 volumes. The library is believed to be one of the largest collection of football books in the world, behind the Pro Football Hall of Fame and the Library of Congress. In 2006, Coach Belichick moved his entire library to the Naval Academy, where his father coached for 33 years. The books are housed in a display at Ricketts Hall in Annapolis for future generations of football players, coaches and fans to enjoy.

SUPER COMEBACK

Bill Belichick coached the Patriots back from a 25-point deficit to win Super Bowl LI. A comeback of that magnitude is extremely rare. There had been 2.656 games where a team led by 25 points or more in NFL history, including the postseason. Those teams were 2,689-7-2, a winning percentage of .997.

finished the 2011 season with 6,848 total net yards, setting a new franchise record for most total net yards in a season. That total is fifth all-time in NFL history.

In 2012, Belichick became the eighth head coach in NFL history to record 200 overall victories and in the process, guaranteed a .500 or better record for the Patriots for the 12th straight season with a 12-4 record. Additionally, the Patriots made their second consecutive AFC Championship Game appearance.

From 2003-12, Belichick won more regular-season games (126) and more games overall (140) over a 10-year stretch than any other head coach in NFL history. He repeated the same feat by winning 126 games from 2007-16.

In 2013, Belichick guided New England to a 12-4 record, a fifth consecutive AFC East crown and third straight appearance in the AFC Championship Game. With his fifth victory of the season in 2013, Belichick passed Chuck Noll for fifth place on the NFL wins list with his 210th win as a head coach.

In 2014, Belichick led the Patriots to a win in Super Bowl XLIX, his fourth Super Bowl win as a head coach, matching Noll for the most Super Bowl victories. In the process, he won three postseason games to set an NFL record for career playoff victories by a head coach.

Belichick earned his 21st career postseason victory in the

"He's really special. I've always been a Bill Belichick person. He's got great roots. He's got an aura about him. He's got the fire you want to see, but he always gives other people credit."

- ROGER STAUBACH, HALL OF FAME QUARTERBACK

DOMINANT DEFENSE

2019 marked the 13th season since 2001 that the team kept opponents under 20 points per game, tied for most in the NFL over that span.

SEASONS ALLOWING 20 POINTS PER GAME OR FEWER SINCE 2001

Team	Seasons	Years
New England	13	2001, 03-04, 06-10, 14-17, 19
Baltimore	13	2001, 03-06, 08-11, 14, 17-18, 19
Pittsburgh	12	2001, 04-08, 10-12, 15, 17, 19
Jacksonville	8	2001-02, 04-07, 17-18
Miami	8	2001-03, 05-06, 08, 11-12
Seattle	8	2005, 07, 11-16

AFC Championship Game vs. Indianapolis on Jan. 18, 2015, passing Tom Landry for the most playoff wins by a head coach in NFL history.

Belichick passed Curly Lambeau for sole possession of fourth place on the all-time wins list with his 230th career victory, a 17-16 win at N.Y. Jets on Dec. 21, 2014. He added to his record with his 12th straight season with 10 or more wins and won his 12th division title.

Belichick earned his 200th regular-season victory as a head coach after the Patriots 30-7 win at Minnesota on Sept. 14, 2014. He became just the sixth NFL head coach to reach that mark, joining Don Shula (328), George Halas (318), Tom Landry (250), Curly Lambeau (226) and Marty Schottenheimer (200).

In 2015, Belichick guided New England to a 12-4 record, a record seventh consecutive AFC East crown and fifth straight AFC Championship Game.

Belichick won 12 regular-season games for the 10th time in his head coaching career, most in NFL history, and appeared in his 10th AFC Championship Game. Belichick tied Tom Landry for most conference championship game appearances by a head coach.

In 2016, Belichick guided New England to a 34-28 overtime win against Atlanta in Super Bowl LI, his fifth Super Bowl win as a head coach, passing Chuck Noll for most Super Bowl victories by a head coach. In the process, he

"I get a big kick out of the perception publicly — all the media, and mostly the fans, because they don't see [and] he doesn't give vou much. He's not there to draw attention to himself. But if you get in a social situation around Bill, he's got so much personality. He's interesting. He's funny. He's a great friend. I can't respect our relationship more than I do. He's about as good a friend as you can expect to have. If you go to dinner, you're going to talk about a lot of subjects. It's real apparent that Bill has no ego. He's not there to impress you about his championships. He's just sharing and asking. He shares with guys he knows are interested. It's like going to graduate school times 100."

— TONY LARUSSA, WORLD-SERIES-WINNING BASEBALL MANAGER

TOP 10 OFFENSE & DEFENSE

2016 marked the ninth time in team history and the fifth time under Bill Belichick that both the offense and defense have finished in the top 10.

PATRIOTS SEASONS WITH A TOP 10 OFFENSE AND TOP 10 DEFENSE UNDER BELICHICK

(Since 1970 Merger)

Defense-8	Offense-4	2016
Defense-9	Offense-6	2015
Defense-10	Offense-5	2008
Defense-4	Offense-1	2007
Defense-9	Offense-7	2004

won his 26th career playoff game, adding to his NFL record and tying Tom Landry and Don Shula by coaching in his 36th postseason game in Super Bowl LI.

Belichick led the Patriots to a 14-2 regular-season record to become the first head coach to win at least 14 regular-season games in five separate seasons. He also captured his 14th AFC East title, passing Tom Landry and Don Shula with 13. It was the eighth consecutive division crown for New England, which is also an NFL record.

Belichick reached his 11th conference championship game as a head coach in 2016 to move out of a tie with Tom Landry for most by a head coach since the 1970 merger.

With a win vs. N.Y. Jets in Week 16, Belichick won his 200th regular-season game with the Patriots, becoming the fifth NFL coach to reach 200 regular-season wins with one team.

Belichick led New England to a 13-3 regular-season record in 2017, his eighth conference championship, an appearance in Super Bowl LII and the team's 15th division title since he became head coach in 2000. Additionally, Belichick coached his team to its 16th postseason berth under his tenure, third all-time behind Don Shula (19) and Tom Landry (18).

Belichick also passed Tom Landry and Don Shula by coaching in his 37th career playoff game in the Divisional Playoff win vs. Tennessee

With a win over the N.Y. Jets in the regular-season finale, Belichick secured his 250th career regular-season victory, tying Tom Landry for third-most wins by a head coach in NFL history behind Don Shula (328) and George Halas (318). With a 13-3 record in 2017, Belichick is the first coach in NFL history with 13 or more wins in seven different seasons.

A COACHING JOURNEY

Belichick began his coaching career after graduating from Wesleyan University and accepting a staff assistant position with the Baltimore Colts in 1975. At the age of 23, he was named special assistant to Head Coach Ted Marchi-

"I saw the way, in my mind, the best coach in professional sports - not basketball, not football, not baseball, but in all sports - handled his team.... we're talking about arguably one of the greatest coaches of all time."

[on his visit to the Patriots offseason program]

— URBAN MEYER. THREE-TIME NCAA NATIONAL CHAMPION HEAD COACH

BILL BELICHICK'S YEAR-BY-YEAR RESULTS Regular Season **Playoffs** Year Team Position WLΤ WLFinish 1975 **Baltimore Colts** Special Assistant 10 4 0 0 1 **AFC East Division Champions** 1976 Detroit Lions Asst. Special Teams 6 8 0 1977 Detroit Lions Asst. Special Teams/TEs/WRs 8 0 6 1978 Denver Broncos Asst. Special Teams/ Asst. to Defensive Coordinator 6 10 AFC West Division Champions 1979 **New York Giants** Special Teams 6 1980 **New York Giants** Special Teams 1981 **New York Giants** Special Teams/Linebackers 9 7 3rd Place NFC East - Wild Card 1982 New York Giants Special Teams/Linebackers 4 1983 New York Giants Linebackers 3 1984 New York Giants Linebackers 9 7 1 1 2nd Place NFC East - Wild Card 1985 New York Giants Defensive Coordinator 10 6 1 2nd Place NFC East - Wild Card 1986 New York Giants Defensive Coordinator 14 2 3 Division/Super Bowl Champions 1987 New York Giants 6 q Defensive Coordinator 1988 New York Giants 10 6 Defensive Coordinator 1989 12 4 0 New York Giants Def. Coordinator/Secondary 1 **NFC East Division Champions** 1990 New York Giants Def. Coordinator/Secondary 13 3 Division/Super Bowl Champions 1991 **Cleveland Browns** Head Coach 6 1992 **Cleveland Browns Head Coach** 7 1993 **Cleveland Browns Head Coach** 7 9 1994 **Cleveland Browns Head Coach** 5 2nd Place AFC Central - Wild Card Cleveland Browns **Head Coach** 11 1995 1996 New England Patriots Asst. Head Coach/Secondary 11 5 AFC East Division/ AFC Champions 1997 New York Jets Asst. Head Coach/Secondary 9 7 1998 New York Jets Asst. Head Coach/Secondary 12 4 Λ **AFC East Division Champions** 1999 New York Jets Asst. Head Coach/Secondary 8 8 2000 New England Patriots **Head Coach** 5 11 0 2001 New England Patriots **Head Coach** 11 5 **AFC East Division/Super Bowl Champions** 2002 New England Patriots **Head Coach** 9 7 2003 **Head Coach** 14 2 New England Patriots 3 **AFC East Division/Super Bowl Champions** 2004 New England Patriots **Head Coach** 14 2 3 0 AFC East Division/Super Bowl Champions 2005 New England Patriots **Head Coach** 10 6 1 1 **AFC East Division Champions** 2006 New England Patriots **Head Coach** 12 4 2 **AFC East Division Champions** 2007 New England Patriots **Head Coach** 16 0 AFC East Division/AFC Champions 2008 New England Patriots **Head Coach** 11 5 n 2009 New England Patriots **Head Coach** 10 6 0 0 **AFC East Division Champions** 14 2 0 2010 New England Patriots **Head Coach** 0 **AFC East Division Champions** 13 3 **Head Coach** n 2 1 AFC East Division/AFC Champions 2011 New England Patriots 2012 12 4 New England Patriots **Head Coach** n 1 1 **AFC East Division Champions** 12 4 2013 New England Patriots **Head Coach** 0 **AFC East Division Champions** 1 2014 New England Patriots **Head Coach** 12 4 n 3 0 AFC East Division/Super Bowl Champions 2015 12 4 **AFC East Division Champions** New England Patriots **Head Coach** n 1 1 2016 **Head Coach** 14 2 **AFC East Division/Super Bowl Champions** New England Patriots 0 3 2017 **New England Patriots Head Coach** 13 3 2 1 AFC East Division/AFC Champions 2018 **New England Patriots Head Coach** 11 5 3 AFC East Division/Super Bowl Champions 2019 New England Patriots **Head Coach** 12 4 0 0 **AFC East Division Champions** 45-Year NFL Totals 445 2601 43 20 25-Year NFL Head Coach Totals 273 127 0 31 12 20-Year Patriots Head Coach Totals 237 83 0 30 11 **Bold indicates head coaching seasons**

"I've always obviously looked up to him as a coach, even before he became a head coach. He's a guy that I admired. We've had the chance to talk about a lot of different things. We talk occasionally. Usually it's me calling with a question. I've got a lot of respect for him."

— JOHN HARBAUGH, HEAD COACH OF THE BALTIMORE RAVENS

"Bill Belichick. He is to this century what Paul Brown was to the previous century. With the way he has built teams, his strategic mind, the success he's had — he would be my easy choice."

— STEVE SABOL, FORMER PRESIDENT OF NFL FILMS ON HIS CHOICE For Best NFL coach of the past decade

BETTER THAN AVERAGE

Bill Belichick has led the Patriots to 18 straight winning seasons (2001-19), second all-time, behind 20 by Tom Landry.

Most Consecutive Seasons with a Winning Record

Head Coach	Team	Years
Tom Landry	. Dallas	. 20 - 1966-85
Bill Belichick	.New England	.19 - 2001-19
Curly Lambeau	. Green Bay	14 - 1934-47
Curly Lambeau	. Green Bay	12 - 1921-32
George Halas	. Chicago	10 - 1933-42
John Madden	. Oakland	10 - 1969-78

broda. In 1976, Belichick joined Rick Forzano's staff with the Detroit Lions as an assistant special teams coach. The following year, he was given his first positional coaching assignment as the Lions tight ends and receivers coach. In 1978, Denver Broncos Head Coach Red Miller hired Belichick as the assistant special teams coach and assistant to defensive coordinator Joe Collier.

Belichick then spent 12 seasons with the New York Giants (1979-90) before becoming head coach of the Cleveland Browns (1991-95). He later joined Bill Parcells for several seasons as assistant head coach/secondary with New England (1996) and assistant head coach/secondary with the N.Y. Jets (1997-99) before returning to Foxborough.

Belichick returned to the Patriots as head coach after three seasons with the New York Jets as the team's assistant head coach/secondary coach, holding the responsibility of calling the team's defensive plays. In 1998, the Jets surrendered just 266 points, propelling the team to its first division title. After finishing the regular season with a franchise-best 12-4 overall record, the Jets advanced to the AFC Championship Game. In his first season with the Jets in 1997, Belichick's defense surrendered just 287 points, an average of 17.9 points per game, marking a significant 10.5-point pergame improvement from 1996.

NEW YORK GIANTS (1979-90)

In 1979, Belichick joined Ray Perkins' staff with the New York Giants as a defensive assistant and special teams coach, launching a 12-year tenure with the Giants. After the 1980 campaign, he drew the added responsibility of coaching the Giants linebackers. In 1983, he began coordinating the defense on Bill Parcells' staff and continued coaching the linebackers, a unit that would become known as one of the most dominant groups of all-time, featuring Pro Football

"When I first got the job [in Denver], Bill left Cleveland and people asked me how I would rank the head coaches. I had Bill number one and Joe Collier and Jeff Fisher as two and three. They kind of laughed at me at that time and they said, 'What do you mean? Why would you rank him there? He didn't have a lot of success in Cleveland.' I said, 'You just wait and see'."

— MIKE SHANAHAN, TWO-TIME SUPER BOWL CHAMPION HEAD COACH

12-WIN SEASONS

Bill Belichick owns the NFL record among head coaches with 13 seasons of 12 or more wins.

Most 12-Win Seasons Among NFL Head Coaches

Head Coach	Team(s)	12-Win Seasons
Bill Belichick	New England	13
Don Shula	BAL, MIA	8
Tony Dungy	Indianapolis	6
Tom Landry	Dallas	6
Marty Schottenhein	nerCLE, KC, SD	5

Hall of Famers Lawrence Taylor and Harry Carson. He was officially appointed defensive coordinator in 1985, a position he held for the next six seasons. During his time as the Giants' defensive signal caller, his units were never ranked lower than 11th in the NFL and finished as high as second in the league three times, including the Super Bowl seasons of 1986 and 1990. Belichick's contributions with the Giants throughout the 1980s brought him national recognition as one of the best young assistant coaches in the NFL.

CLEVELAND BROWNS (1991-95)

Prior to joining the Patriots as an assistant, Belichick spent five seasons (1991-95) rebuilding the Cleveland Browns, whose 3-13 finish the year prior to his arrival was, up until that point, the worst in the history of the franchise. By 1994, the Browns were one of NFL's best teams, boasting the second-best record in the AFC.

Belichick's first head coaching opportunity came following the 1990 season, when his defensive efforts with the New York Giants helped claim a second Super Bowl title in five years. At the age of 38, he became the NFL's youngest head coach. In his first season, Belichick began the rebuilding process by restoring the foundation of the aging squad he inherited. In 1991, the Browns improved to 6-10 and played in 11 games that were decided by a touchdown or less.

Following back-to-back 7-9 campaigns in 1992 and 1993, the Browns improved to 11-5 in 1994, a mark that is still tied for the second-highest victory total in the history of the Browns franchise. The 1994 squad was defined by its defense, which allowed a league-low 204 points. In their return to the playoffs, the Browns defeated the Patriots, 20-13, in a first-round Wild Card game on New Year's Day 1995.

The 1995 season was disrupted by the mid-season announcement that the Cleveland Browns franchise would be moved to Baltimore at the conclusion of the campaign. The announcement caused an undeniable mid-season distraction contributing to a 5-11 finish. Belichick did not accompany the franchise's move to Baltimore after the 1995 season.

AN ASSISTANT WITH THE PATRIOTS

Patriots fans witnessed Belichick's impact on a team firsthand in 1996 when he joined the Patriots after five seasons as the head coach of the Cleveland Browns. That year, the Patriots claimed their first division title in 10 years with an 11-5 record and won their first two playoff games at Foxboro

FEWEST WEEKS WITH A LOSING RECORD SINCE 2001

New England	12
Pittsburgh Steelers	
Denver Broncos	57
Baltimore Ravens	67
Green Bay Packers	70

"(He) has meant so much to me, not only professionally but personally. He's really mentored me, taught me how to be a good coach, taught me how to identify a way to win each week, taught me how to evaluate players, taught me how to be a part of the draft. He was a mentor in other ways, a very big influence in my life, from off-the-field things, decisions you had to make, those kinds of things. There was nothing that he turned me away for. He would always be there to give me his advice. To me, that's the greatest thing I got from him — he was willing to help me in any way to become a good coach and a good person."

— JOSH McDANIELS, OFFENSIVE COORDINATOR/QUARTERBACKS Coach, on bill belichick's impact on him

Stadium to advance to Super Bowl XXXI. The 1996 Patriots defense allowed just 19.6 points per game and forced 34 turnovers, second in the AFC. In two playoff games, the defense allowed just nine points combined, propelling the Patriots to a berth in Super Bowl XXXI against Green Bay.

Eight former assistant coaches on Coach Belichick's staffs in Cleveland or New England have gone on to become head coaches at the NFL or collegiate level.

PHILANTHROPY

Throughout his career, Coach Belichick has been active in a wide array of charitable endeavors in New England, New York, Cleveland and beyond.

Coach Belichick has been involved in the establishment of scholarship programs in New England, Maryland and Ohio. In 2013, he launched the Bill Belichick Foundation, a nonprofit organization created to provide coaching, mentorship and financial assistance to individuals, communities and organizations with a focus on the sports of football and lacrosse. The foundation has seen results of its work all over the globe. The program "Fields of Growth" was awarded a grant in 2014 via the foundation to build a lacrosse field in Uganda, and the group decided to name it in honor of the coach. Belichick has also supported and participated in events to aid Wesleyan University, his alma mater, which established a full, fouryear scholarship for incoming students named the Belichick Scholarship. Additionally, he has presented the Steve Belichick Award in conjunction with the Annapolis Touchdown Club. The award, presented in the name of Coach Belichick's late father, a longtime Naval Academy assistant coach, hon-





In the spring of 2009, Bill Belichick and former Patriots offensive coordinator Charlie Weis joined Jon Bon Jovi on stage to help support Hannah and Friends, a foundation created by Weis to benefit individuals with special needs.

"Bill Belichick is the best coach I've ever competed against. I think it's safe to say he'll go down as the greatest NFL coach of all time."

- PEYTON MANNING. FORMER NFL QUARTERBACK

ors an Annapolis resident deeply involved in sports without seeking a spotlight for their achievements.

Upon returning to New England in 2000, Belichick established an annual scholarship recognizing an outstanding student athlete at Annapolis High School.

Coach Belichick has dedicated his time to sharing his vast experience and insight with high school coaches, many of whom are building their own coaching careers and are shaping the next generation of football players. In 2013, Belichick served as a guest speaker at the Notre Dame coaches clinic. In 2010, Belichick was the keynote speaker at Rutgers University's coaching clinic. In 2009, he addressed more than 500 Florida high school coaches at the Florida Gators Coaching Clinic. In previous years, Belichick has also addressed high school coaches at USA Football's New England Coaching Camp and has spoken with Alabama high school coaches at the Alabama Coaching Clinic. Coach Belichick was also a keynote speaker at the Frank McGuire Foundation's coaching seminar, addressing 600 New York-area high school coaches.

Coach Belichick has also lent his support to numerous foundations and fund raisers. He participated in the Samsung's Four Seasons of Hope annual fund raising gala, where he introduced longtime friend Jon Bon Jovi to a list of honorees that included Joe Torre, Arnold Palmer, Magic Johnson and Boomer Esiason. The star-studded affair raised over \$500,000 to aid children and families in need. He was honored by Roxbury Comprehensive Community Center (RoxComp) and presented with the "Healthy Living Award." He is also a supporter of Hall of Famer Jim Brown's Amer-I-Can Foundation and has made speeches and appearances for Brown's foundation. He also aids Hannah and Friends, a foundation founded by long-time colleague Charlie Weis to benefit individuals with special needs.

In 2010 Coach Belichick supported a charity called Friends of Jaclyn, an organization that helps children with cancerous brain tumors be "adopted" by teams of all levels. He served as co-chair of a gala event in Boston that raised awareness for this cause.

Since becoming Patriots head coach, Coach Belichick has participated in dozens of community events in New England, including the Best Buddies Challenge, the March of Dimes Walk America, the Rodman Ride for Kids, RoxComp's Reading is the Best Medicine Program and the Mayors Cup Regatta on the Charles River to benefit AccesSportAmerica,

"You're talking about a guy that'll be a first-ballot Hall of Fame coach when he gets in there... That's the biggest guy, and you like to go up against the very best, and that's who he is."

-FORMER NEL HEAD COACH REX RYAN



The Bill Belichick Foundation donated funds to a program to help build a lacrosse field in Uganda and the group decided to name the field after coach Belichick.

a charity dedicated to the fitness of children and adults with disabilities. He is a supporter of the Pawtucket Police Athletic League. He has also participated in several events benefiting the Lazarus House, a non-profit charity serving the homeless of Merrimack Valley.

While in Cleveland, the Belichick family launched a charitable foundation benefiting the Zelma George Home, a shelter for homeless women and children. The Belichicks also established an annual scholarship awarded to an Annapolis High School senior for academic and athletic achievement.

ACADEMICS

Coach Belichick has received prestigious awards from two alma maters: Wesleyan University and Phillips Academy in Andover, Mass. At Wesleyan's commencement in 2002, Coach Belichick received the prestigious Baldwin Medal, awarded annually by the Wesleyan University Alumni Association. It recognizes outstanding contributions to public interest and to the university. In 2005, he received a Doctor of Humane Letters degree from Wesleyan. He was inducted into the Weslevan University Athletic Hall of Fame in 2008. He is proud to remain close to his Phillips Academy roots. where he was bestowed the Distinguished Alumni Award in 1987 and the Distinguished Service Award in 2008. He was also honored at Phillips Academy when the school declared a day in his honor in 2002. Additionally, Belichick was among the 2011 inductees for Phillips Andover Academy's Athletics Hall of Honor

Coach Belichick has enjoyed several annual offseason visits to New England schools to interact with students. His speaking engagements included visits to Southern Connecticut State University, Boston College, Wesleyan, Brown University, Salem State College, Phillips Andover Academy and a panel discussion on sports at the Fenn School's Alumni Dinner. He was a guest speaker at the 2006 NCAA Lacrosse All-American banquet held at the Final Four in Philadelphia and at the 2008 NCAA Lacrosse Championship Banquet at Gillette Stadium. In 2004, he received honorary doctorates

"[The Kraft family] made one of the great moves in the history of the NFL by hiring Bill Belichick and all that he's done. They've done famous things together. It's been fun to watch that. I've enjoyed that a lot. I have a tremendous respect for Bill and the job that Robert [Kraft] has done."

— PETE CARROLL, HEAD COACH OF THE SEATTLE SEAHAWKS

"If you love football, you love working for him. I've never been around a better listener than Bill. I always thought he was very easy to communicate with – very honest, very direct and very open."

- KIRK FERENTZ, HEAD COACH AT THE UNIVERSITY OF IOWA

FOOTBALL FAMILY

Bill Belichick is one of only five head coaches in NFL history whose father played in the NFL. The others are Joe Walton, David Shula, Mike Nolan and Todd Haley. Belichick's father, Steve, played fullback for the Detroit Lions in 1941 and coached for 33 years at the Naval Academy.

at Boston University and the New England Institute of Technology, where he also delivered the commencement address to over 900 graduates. In 2008, he addressed a group of 100 Foxborough-area middle school students and hosted them at a screening of the movie "The Express." Coach Belichick also delivered the commencement address at Suffield Academy in 2011

PLAYING

Belichick lettered in football, lacrosse and squash while attending college at Wesleyan University in Middletown, Conn. He earned three letters in football while competing at center and tight end. As a senior, he was named captain of his lacrosse team. He was inducted into the Wesleyan University Athletics Hall of Fame as part of its inaugural class in 2008.

EDUCATION OF A COACH

In 2005, legendary author and historian David Halberstam wrote The Education of a Coach, a book which chronicled Bill Belichick's life and career in football.

PERSONAL

Bill Belichick was born April 16, 1952, in Nashville, Tenn., and raised in Annapolis, Md. His father, Steve, played full-back for the Detroit Lions in 1941 and coached for 33 years at the Naval Academy. Bill was a standout prep athlete at Annapolis High, where he has since been inducted into the school's Hall of Fame. He attended Phillips Academy in Andover, Mass., before enrolling at Wesleyan, where he earned his bachelor's degree in economics in 1975. In 2018, Belichick was one of six people appointed to the President's Council on Sports, Fitness and Nuttion, a committee that engages, educates and empowers all Americans to adopt a healthy lifestyle that includes regular physical activity and good nutrition.

"There's no hidden agenda here [in New England]. You're supposed to know what your job is and do your job. It's an easy set of circumstances to work with."

— SCOTT PIOLI. ASSISTANT GENERAL MANAGER OF THE ATLANTA FALCONS



CAM **ACHORD**



10TH COACHING SEASON 2ND NFL SEASON 2ND PATRIOTS SEASON

SUPER BOWLS: 18

PRONOUNCED AY-cord COACHING

Cameron Achord enters his second season as assistant special teams coach with the New England Patriots in 2019. Achord joined the Patriots after five seasons with Southwest Mississippi Community College, where he served in roles as offensive coordinator, special teams coordinator, quarterbacks, running backs and tight ends coach, as well as recruiting coordinator. In 2014, Achord's kickoff return unit ranked third and the punt return unit ranked second in the nation in return average. In 2016 under Achord's tutelage, tight end Ravian Pierce earned All-American honors.

Prior to his stint at Southwest, Achord spent the 2010-11 seasons as a special teams graduate assistant, and worked with the linebackers at the University of Southern Mississispi. He spent the 2012 season as an offensive graduate assistant with the Eagles, working with the quarterbacks.

PLAYING

A four-year starter at free safety at Belhaven University, Achord served as a team captain in 2008 and 2009. He was a two-time Academic All-American honoree and twice named a Mid-South Conference Player of the Week. In addition, he was an All-Conference back in 2009 and an Honorable Mention back in 2007. In 2010, he participated in the NAIA Senior Classic.

PERSONAL

Achord is a Brookhaven, Miss., native and 2005 graduate of Brookhaven Academy. He is also a 2009 graduate of Belhaven University with degrees in computer information science and sports administration. He received a master's degree in sports management from the University of Southern Mississippi in 2011.

ACHORD'S COACHING CAPSULE		
Years	Team	Position
2010-11	Southern Mississippi	Special Teams Graduate Assistant/Linebackers
2012	Southern Mississippi	Offensive Graduate Assistant/Quarterbacks
2013-14	Southwest Mississippi Community College	Special Teams Coordinator/Wide
		Receivers/Tight Ends/Recruiting Coordinator
2015	Southwest Mississippi Community College	Special Teams Coordinator/Pass Game
		Coordinator/Quarterbacks/Running Backs/ Tight Ends/Recruiting Coordinator
2016-17	Southwest Mississippi Community College	Offensive Coordinator/Special Teams
		Coordinator/Quarterbacks/Running
		Backs/Tight Ends/Recruiting Coordinator
2018-19	New England Patriots	Assistant Special Teams



STEVE **BELICHICK**

💎 SECONDARY, SAFETIES

8TH COACHING SEASON 8TH NFL SEASON 8TH PATRIOTS SEASON

SUPER BOWLS: 14, 16, 18

COACHING

Steve Belichick enters his first season season with the New England Patriots as secondary, safeties coach following three seasons as safeties coach and four years as a coaching assistant.

Under his guidance in 2018, the Patriots safeties were

part of a defense that held the L.A. Rams to a Super Bowl record-tying low three points en route to a victory in Super Bowl LIII. Duron Harmon also duplicated his performance from the previous season by leading the team and tying a career-high with four interceptions. In 2017, the Patriots safeties played a critical role within a unit that finished fifth in the

NFL by allowing 18.5 points per game. Devin McCourty was also selected to his fourth career Pro Bowl under Belichick's instruction.

PLAYING

After playing four years of lacrosse at Rutgers, Belichick walked on to the football team as a long snapper to help in preparations for a career in coaching. He was a three-year starter at linebacker, tight end and fullback as well as a long snapper at The Rivers School in Weston, Mass., before heading to Rutgers.

BELICHICK'S COACHING CAPSULE			
Years	Team	Position	
2012-15	New England Patriots	Coaching Assistant	
2016-18	New England Patriots	Safeties	
2019	New England Patriots	Secondary, Safeties	





2ND PATRIOTS SEASON

SUPER BOWLS: 18

PRONOUNCED BEEL-ma

Bret Bielema enters his second season with the New England Patriots and first as defensive line coach in 2019. Bielema joined the Patriots as consultant to the head coach last year. Prior to joining New England, Bielema was head coach at Arkansas from 2013-17 and head coach at Wisconsin from 2006-12. During his tenure as a head coach, Bielema coached his teams to three conference titles and coached future Patriots James White and Deatrich Wise and NFL stars including J.J. Watt, Russell Wilson and Joe Thomas. Before being promoted to the head coach position, Bielema spent the 2004-05 seasons at Wisconsin as a defensive coordinator. He joined the Badgers after spending the 2002-03 seasons at Kansas State as a co-defensive coordinator. Bielema got his start in coaching at his alma mater lowa, first as a

graduate assistant from 1994-95 before being promoted to linebackers coach for the 1996-2001 seasons.

PLAYING

Bielema walked on to lowa and earned a scholarship after his first year, lettering for the Hawkeyes as a defensive lineman from 1989-92. He was a member of lowa's 1990 Big Ten championship team and named a team captain for his senior season. Following his graduation, Bielema signed a free agent contract with the Seattle Seahawks and ended his playing career in 1994 as a member of the Milwaukee Mustangs in the Arena Football League.

PERSONAL

Bielema was born in Prophetstown, Ill. on Jan. 13, 1970. He graduated from lowa in 1992 with a bachelor's degree in marketing. Bret and his wife, Jen, have a daughter, Briella Nicole.

BIELEMA'S COACHING CAPSULE			
Years	Team	Position	
1994-95	Iowa	Graduate Assistant	
1996-2001	Iowa	Linebackers	
2002-03	Kansas State	Co-Defensive Coordinator	
2004-05	Wisconsin	Defensive Coordinator	
2006-12	Wisconsin	Head Coach	
2013-17	Arkansas	Head Coach	
2018	New England Patriots	Consultant to the Head Coach	
2019	New England Patriots	Defensive Line	



MOSES CABRERA

THEAD STRENGTH 8 CONDITIONING

22ND COACHING SEASON 9TH NFL SEASON 9TH PATRIOTS SEASON

SUPER BOWLS: 14. 16. 18

COACHING

Moses Cabrera enters his fourth season as the Patriots head strength and conditioning coach after five seasons as the Patriots assistant strength and conditioning coach. Cabrera took over for Harold Nash, who he assisted in the team's year-round conditioning program for five seasons. Cabrera joined the organization on March 31, 2011, after one season as an assistant strength coach at the University of Colorado. During his time in Boulder, Cabrera was responsible for the implementation of strength and conditioning programs for the school's football team.

Prior to his season at Colorado, Cabrera spent six years as an assistant strength coach at Fresno State where he was responsible for the design and implementation of strength

and conditioning programs for incoming football players, men's basketball, women's lacrosse and women's soccer.

Cabrera held graduate assistant strength coach positions from 2001-04 at Oral Roberts University, the University of Nebraska at Omaha and Fresno State. Cabrera began his coaching career at Oral Roberts, where he assisted with the design and implementation of strength and conditioning programs for 10 varsity sports from 1998-2000.

PERSONAL

Cabrera was born on Aug. 20, 1978, and raised in Deming, N.M. He graduated from Oral Roberts University in 2000 with a bachelor of science in kinesiology health and exercise science.

CABRERA'S COACHING CAPSULE Years Position Team 1998-2000 Oral Robers University Student Assistant 2000-01 Oral Roberts University Graduate Assistant 2001-02 University of Nebraska at Omaha Graduate Assistant 2002-03 Fresno State Graduate Assistant 2004 University of Nebraska at Omaha Graduate Assistant 2004-09 Fresno State Assistant Strength & Conditioning 2010 University of Colorado Assistant Strength & Conditioning 2011-15 **New England Patriots** Assistant Strength & Conditioning 2016-19 **New England Patriots** Head Strength & Conditioning





SUPER BOWLS: 16, 18

COACHING

Nick Caley enters his third season as tight ends coach in 2019 after two seasons as a coaching assistant.

In Caley's first season as tight ends coach in 2017, Rob Gronkowski earned his fifth career Pro Bowl invitation, was named to the Associated Press All-Pro: First Team and led all tight ends in receiving yards (1,084) and yards per reception (15.7).

Prior to joining the Patriots, Caley spent 10 years coaching in the college ranks. He entered the NFL having coached

mainly on the defensive side of the ball at seven different schools, with a focus on the secondary. In addition to his coaching experience, Caley earned his bachelor of arts in communications from John Carroll (2006), a master of science, sport science and coaching from Akron (2008) and a master of education in educational leadership and policy studies from lowa State (2011).

PERSONAL

Caley was born on Jan. 22, 1983, in Canton, Ohio. He and his wife Grace have two daughters, Caroline and Vivian.

CALEY'S COACHING CAPSULE Years Team Position 2005-06 John Carroll Student Assistant 2006-07 Akron Defensive Graduate Assistant 2008 Auburn Defensive Administrative Assistant 2009-11 Iowa State Defensive Graduate Assistant Fastern Illinois 2012 Secondary Coach 2013 Arkansas Defensive Graduate Assistant 2014 Florida Atlantic Secondary Coach 2015-16 **New England Patriots** Offensive Coaching Assistant 2017-19 **New England Patriots** Tight Ends



DEMARCUS COVINGTON



8TH COACHING SEASON 3RD NFL SEASON 3RD PATRIOTS SEASON

PLAYING

Covington played collegiately at wide receiver for Samford University where he registered 62 receptions for 586 yards and two touchdowns from 2007-10. He graduated from Samford in 2011 and is currently working toward his master's degree at both UAB and Ole Miss.

SUPER BOWLS: 18

PERSONAL

Off the field, Covington created Next Level in 2012, a non-profit football camp that serves as an outlet to the youth of his home town of Birmingham for a full day of football-related drills and activities. Covington and wife, Natasha have a son, Cassius.

COACHING

DeMarcus Covington enters his first season as outside linebackers coach with the New England Patriots in 2019 after two seasons as a coaching assistant. Covington joined the organization in 2017 after spending the 2016 season as co-defensive coordinator and defensive line coach at Eastern Illinois. Prior to his time with the Panthers, Covington coached the defensive line at UT Martin in 2015. From 2013-14, he spent two seasons as a defensive graduate assistant at Ole Miss and in 2012, was a defensive graduate assistant at the University of Alabama-Birmingham.

COVINGTON'S COACHING CAPSULE		
Years	Team	Position
2012	Alabama-Birmingham	Graduate Assistant
2013-14	Mississippi	Graduate Assistant
2015	UT Martin	Defensive Line
2016	Eastern Illinois	Co-Defensive Coordinator/Defensive Line
2017-18	New England Patriots	Coaching Assistant
2019	New England Patriots	Outside Linebackers



IVAN **FEARS**

RUNNING BACKS

44TH COACHING SEASON 29TH NFL SEASON 23RD PATRIOTS SEASON

SUPER BOWLS: 01, 03, 04, 14, 16, 18

COACHING

Ivan Fears, a 43-year coaching veteran, is in his 29th season in the NFL and his 23rd with the New England Patriots in 2019. He returned to New England in 1999 after beginning his NFL coaching career with the Patriots in 1991. Since returning, he has enjoyed 16 division championships, nine conference titles and six Super Bowl championships. He is in his 18th season as running backs coach, after having coached New England's wide receivers from 1999-2001 and previously from 1991-92.

Under Fears' guidance since 2002, the Patriots running backs have helped the team finish in the top 10 in offense 13 times in the last 17 seasons: 2018 (5), 2017 (1), 2016 (4), 2015 (6), 2013 (7), 2012 (1), 2011 (2), 2010 (8), 2009 (3), 2008 (5), 2007 (1), 2005 (7) and 2004 (7). Fears has also coached four different 1,000-yard rushers from his current post: Corey Dillon (franchise record of 1,625) in 2004, BenJarvus Green-Ellis (1,008) in 2010, Stevan Ridley (1,263) in 2012 and LeGarrette Blount (1,161) in 2016.

In 2018, Sony Michel set the NFL postseason record for most rushing touchdowns by a rookie in a single postseason with six. That mark tied for second-most rushing touchdowns in a single postseason run overall behind Terrell Davis' eight rushing scores during the 1997 playoffs.

Fears' other notable accomplishments with Patriots running backs include LeGarrette Blount setting a new franchise record with 18 rushing touchdowns in 2016 and Danny Woodhead setting a franchise mark with 5.6 yards per carry (minimum 90 attempts) in 2010, topping Don Calhoun's previous team mark of 5.59 set in 1976.

In 2008, the Patriots had their best rushing season in more than 20 years, averaging 4.4 yards per carry and totaling 2,278 yards and 21 rushing touchdowns. Fears' running backs also helped to consistently sustain drives, as the Patriots led the league in rushing first downs (145) and in drives of 10 plays or longer (38).

In 2004, the Patriots averaged 4.07 yards per carry, the most since 1985 (4.13-yard avg.). Dillon set the team's single-season rushing record with 1,635 yards and led the NFL with an average of 109.0 yards per game in which he appeared.

Fears took on running backs duties in 2002, and in his first season the position produced 1,508 yards rushing – the second highest total by the Patriots since 1996.

As receivers coach in 2001, Fears helped both Troy Brown and David Patten produce career years. Brown established a

franchise record with 101 receptions for a career-high 1,199 yards and earned his first trip to the Pro Bowl. It was Brown's first 1,000-yard season. Patten, who entered the season with just 71 career receptions in four seasons, claimed the starting role opposite Brown and was credited with 51 receptions for 749 yards and four touchdowns.

Fears originally joined the professional coaching ranks as the receivers coach on Dick MacPherson's staff with the Patriots in 1991. After two seasons in New England, he accepted a position with the Chicago Bears, where he coached the receivers for six seasons (1993-98) before returning to New England in 1999.

In 1991, his receiving corps featured Irving Fryar, Greg McMurtry and Michael Timpson. That year, Fryar turned in the first 1,000-yard season of his career, finishing with 1,014 yards on 68 receptions (14.9 avg.).

In 1993, Fears joined the Chicago Bears and inherited the team's first-round selection, Curtis Conway. In 1994, the Bears added Jeff Graham, a reserve receiver from the Steelers, and Fears helped develop the two into one of the premier receiving tandems in the league over a two-year span. In his first year with the Bears, Graham started 15 games and led the team with 68 receptions for 944 yards. In 1995, Conway and Graham became the first receiving tandem in franchise history to each record over 1,000 yards receiving in a single season. In 1996, Conway produced a career-high 81 receptions for 1,049 yards and became the first player in Bears history to record back-to-back 1,000-yard seasons.

Fears began his coaching career as a graduate assistant at William & Mary in 1976. In 1977, he drew his first positional responsibilities coaching receivers. His next two seasons (1978-79), he coached quarterbacks before accepting the role as receivers coach at Syracuse in 1980, a position he held for the next 10 seasons.

PLAYING

A three-year letterman as a running back at William & Mary (1973-75), his playing career was cut short after undergoing three knee operations during his collegiate career.

PERSONAL

Fears was born Nov. 15, 1954 in Portsmouth, Va. He grew up in Suffolk, Va., where he starred at John Yates High and was twice named the school's Outstanding Player of the Year. He also earned all-state honors as a senior. Fears and his wife, Beverly, have three children, Joshua, Aaron and Kimherly

FEARS' COACHING CAPSULE Years Team Position 1976 William & Mary Graduate Assistant 1977 William & Mary Receivers 1978-79 William & Marv Quarterbacks 1980-90 Syracuse Receivers 1991-92 **New England Patriots** Racaivars 1993-98 Chicago Bears Receivers 1999-01 **New England Patriots** Receivers 2002-19 **New England Patriots** Running Backs



JOE JUDGE SPECIAL TEAMS COORDINATOR/ WIDE RECEIVERS

15TH COACHING SEASON 8TH NFL SEASON 8TH PATRIOTS SEASON

COACHING

Joe Judge enters his eighth season with the New England Patriots in 2019 and first as special teams coordinator/wide receivers coach. Judge originally joined the organization as assistant special teams coach in 2012 and was promoted to special teams coach following Scott O'Brien's retirement in 2015.

Patriots special teams units have enjoyed successful seasons in Judge's first seven years with New England. Under Judge's guidance in 2018, Patriots special teams played a key role as part of the Super Bowl LIII Champion squad. In particular, the punt coverage team repeatedly pinned the L.A. Rams offense deep in their own territory throughout the game, forcing the Rams to start three of their drives inside their own 10-yard line. Special teams were also critical in a Week 7 win at Chicago, scoring touchdowns on a kickoff return and a blocked punt en route to a 38-31 victory.

In 2017, the kickoff and kickoff receiving teams each finished third in the NFL in average drive start position. Additionally, RB Dion Lewis led the AFC and finished fourth in the NFL with a 24.8 yards-per return average and earned AFC Special Teams Player of the Week honors after returning a kickoff 103 yards for a touchdown in a Week 10 game at Denver. P Ryan Allen also enjoyed a successful season under Judge, limiting opponents to just 23 punt returns for a 4.6 yard average, the lowest in team history. Special teamer Matthew Slater was selected to his seventh consecutive Pro Bowl, matching Steve Tasker for most special teams Pro Bowl honors in NFL history.

In 2016, Judge's kickoff team led the AFC in kickoff drive start position and finished third in the NFL, while finishing second in the league in drive start position in 2015. Additionally, the kickoff return team finished seventh in the NFL in kickoff return drive start and fourth in the AFC in 2016. Judge's punt teams have enjoyed similar success, finishing second in the NFL in punt coverage and second in opponents return average. As a punt returner, WR Danny Amendola led the entire NFL in punt return average in 2015 while averaging 12 yards-per-return. Having worked with Judge since 2012, WR Julian Edelman has become one of the most efficient

punt returners in the NFL. In 2012, Edelman averaged 15.5 yards-per-return while being limited by injury to only 17 punt returns that season. Edelman has become second all-time in Patriots history with a career punt return average of 11.7 yards, which also tied him for eighth all-time in the NFL for punt return average. Likewise, Judge has overseen some standout kickoff return performances. In 2016, RB Dion Lewis scored on the longest kickoff return touchdown in team postseason history with a 98-yard return for a touchdown vs. Houston in the AFC Divisional Playoff. In 2015, WR Keshawn Martin had the longest kickoff return in the AFC with his 75-yard return vs. Tennessee. In the 2016 postseason, DB Jonathan Jones finished tied for first in the NFL in postseason special teams tackles.

SUPER BOWLS: 14. 16. 18

In addition to K Stephen Gostkowski leading the NFL in scoring for four of the past seven seasons under Judge's tutelage, Gostkowski was also elected to the Pro Bowl in 2013, 2014 and 2015. With 156 points in 2017, Gostkowski became the first player in NFL history with five 150-point seasons. He is one of three players to lead the league in scoring for at least five seasons. Under Judge's guidance, Gostkowski has been named AFC Special Teams Player of the Week five times and AFC Special Teams Player of the Month three times, while Allen has earned AFC Special Teams Player of the Week twice while working with Judge. Additionally, under Judge's tutelage Allen has become the Patriots all-time leader in punt average with a 45.0 career average. As a rookie in 2013, Allen set a Patriots rookie record with his 39.9 net average on punts and in 2016, finished second in the AFC in net punt average. Additionally, Matthew Slater has been selected to seven straight Pro Bowls as a special teamer and earned Associated Press First Team: All-Pro honors for the first time in his career in 2016, while Nate Ebner tied for the NFL lead in special teams tackles. Slater and Ebner were also the only two special teams players in the entire NFL to be selected to the All-Pro team.

In Judge's first season in 2012, New England led the NFL in extra points and finished second in punt return yards and fewest punt return yards allowed. In 2013, the Patriots finished tied for most field goals made and field goal percentage. In 2016, the field goal unit led the league in field goals

made and was second in field goal percentage. In his first five years in New England, Judge's field goal blocking unit has the second-most blocked field goals across the entire NFL with seven blocked field goals.

Judge came to the Patriots after a three-year stint at the University of Alabama as a football analyst under coach Nick Saban. While on the Alabama staff, Judge was a member of two National Championship teams in 2009 and 2011 and assisted with the special teams units. At Alabama, Judge's special teams units boasted a First-Team All American kicker and Groza Award finalist (Leigh Tiffin, 2009), a First-Team All American return specialist (Javier Arenas, 2009), an SEC All-Freshman team punter (Cody Mandell, 2010) and a returner who finished his career ranked second all-time in NCAA return vards (Arenas).

Prior to going to Alabama, Judge spent one season at Birmingham-Southern where he served as special teams/ linebackers coach in 2008. He began his coaching career at Mississippi State as a graduate assistant under Sylvester Croom from 2005-07. While at Mississippi State, Judge tu-

tored a freshman All-SEC punter, five All-SEC linebackers and a returner who finished as the all-time SEC leader in career return yards and kickoff return yards.

PLAYING

Judge played for Mississippi State from 2000-04, earning three letters. He was also named to the SEC Academic Honor Roll and made the Dean's List.

PERSONAL

Judge played quarterback and strong safety during a four-year high school career at Landsdale (Pa.) Catholic High School under Jim Algeo. He was named All-Area as a junior and senior.

Judge was born Dec. 31, 1981, in Philadelphia, Pa. His father, Joseph, played football at Temple and professionally with the Hamilton Tigercats of the CFL. Judge is currently working on his PhD in education. Judge's wife, Amber, was an All-SEC soccer player at Mississippi State, and they have four children together - Sean, Michael, Emma Riley and Ella Grace.

JUDGE'S COACHING CAPSULE Position **Years** Team 2005-07 Mississippi State Graduate Assistant 2008 Birmingham-Southern Linebackers 2009-11 Alabama Football Analyst/Special Teams Assistant 2012-14 **New England Patriots** Assistant Special Teams 2015-18 New England Patriots Special Teams 2019 Special Teams Coordinator/Wide Receivers **New England Patriots**



JOE KIM



28TH COACHING SEASON 27TH NFL SEASON 2ND PATRIOTS SEASON

SUPER BOWLS: 18

Joe Kim enters his second season with the New England Patriots and first as director of skill development in 2019. Kim joined the Patriots as a defensive assistant/pass rush coach last year. Kim originally began coaching in the NFL with the Cleveland Browns under then head coach Bill Belichick as an assistant strength coach/pass rush specialist in 1992 and has since held positions with the Dallas Cowboys, Miami Dolphins, Green Bay Packers, Denver Broncos, New York Giants.

Buffalo Bills, Kansas City Chiefs, Chicago Bears, Washington Redskins and Penn State before in addition to the New England Patriots.

In 2017, Kim founded Football Combatives, a program that utilizes martial arts-driven techniques and applies them to the game of football. Kim and his wife, Jeana, of 27 years live in Canton, Mass. His daughters, Katie and Lexi, reside in his hometown of Lakewood, Ohio.



MICK **LOMBARDI**

💎 ASSISTANT QUARTERBACKS

11TH COACHING SEASON 9TH NFL SEASON 3RD PATRIOTS SEASON

COACHING

Mick Lombardi returns to New England, where he worked as a scouting assistant in 2011-12. He spent the last two seasons with the New York Jets as an offensive assistant and assistant quarterbacks coach. After his first stint with the Patriots, he spent three seasons as a member of the San Francisco 49ers from 2013 through the 2016 season, taking on a variety of roles including assistant to the head coach, offensive assistant, defensive assistant and quality control coach. Lombardi began his coaching career at his alma mater Fordham as a student assistant coach during the 2009-10

seasons, working on film breakdowns, scouting reports and with the scout team.

PERSONAL

Lombardi was born on October 1, 1988 in Ocean City, New Jersey. His father, Michael, worked as an assistant to the Patriots coaching staff during the 2014-16 seasons and spent time as an executive for the 49ers, Browns, Eagles and Raiders. Mick earned his bachelor's degree in communications from Fordham in 2011. Mick and his wife, Michelle, have two sons, Dominic and Michael.

	LOMBARDI'S COACHING CAPSULE						
Years	Team	Position					
2009-10	Fordham	Student Assistant					
2011-12	New England Patriots	Scouting Assistant					
2013-16	San Francisco 49ers	Assistant to the Head Coach/Offensive Assistant/					
		Defensive Assistant/Quality Control					
2017-18	New York Jets	Offensive Assistant/Assistant Quarterbacks					
2019	New England Patriots	Assistant Quarterbacks					



DERON MAYO



2ND COACHING SEASON 2ND NFL SEASON 2ND PATRIOTS SEASON

SUPER BOWLS: 18

PRONOUNCED DER-on COACHING

Deron Mayo enters his second season as assistant strength & conditioning coach with the New England Patriots in 2019. Mayo joined the organization in 2018 after playing linebacker for the Calgary Stampeders of the Canadian Football League for six seasons. He assists Moses Cabrera in the team's year-round strength and conditioning program.

PLAYING

Mayo played linebacker for six seasons in the CFL for the Calgary Stampeders. He appeared in 87 regular-season contests and five playoff games during his pro career and won a Grey Cup with the Stampeders in 2014. Mayo totaled 277 tackles on defense, 33 tackles on special teams, 14 sacks,

one interception and one fumble recovery over six seasons. Mayo played his final collegiate season with Old Dominion after spending his first three seasons at Hofstra University (2007-09). He was co-captain of the Old Dominion Monarchs in 2010 and became the first ODU grad to sign with an NFL team when he went to training camp with the Denver Broncos in 2011.

PERSONAL

Mayo is a Hampton, Va., native, and played four seasons at Kecoughtan High School. He was named to the All-Peninsula District First Team and All-Area Second Team as a senior. Deron's older brother, Jerod, was a first-round draft pick of the New England Patriots in 2008 and played eight seasons for the team before his retirement following the 2015 season.

MAYO'S COACHING CAPSULE

Years	Team	Position
2018-19	New England Patriots	Assistant Strength & Conditioning



JEROD **MAYO**

INSIDE LINEBACKERS

1ST COACHING SEASON 9TH NFL SEASON 9TH PATRIOTS SEASON

SUPER BOWLS: 14

COACHING

Jerod Mayo begins his coaching career as inside linebackers coach with the New England Patriots in 2019.

PLAYING

Mayo was drafted by the Patriots in the first round (10th overall) of the 2008 draft and spent his entire NFL career in New England, retiring following the 2015 season. Mayo played linebacker and appeared in 103 games during his career, racking up 905 total tackles. He was named captain for seven consecutive seasons (2009-15) and is a 2014 Super Bowl Champion. Mayo made the Pro Bowl after the 2012 and 2010 seasons where he led the league in tackles and made the 2010 Associated Press All-Pro First Team. He led the

Patriots in total tackles in each of his first five seasons and became just the second Patriots player to win the Associated Press Defensive Rookie of the Year. Mayo played collegiately at Tennessee from 2005-07 and played in 32 games, registering 236 total tackles.

PERSONAL

Jerod Mayo was born Feb. 23, 1986, in Hampton, Va. Mayo worked in finance for Optum prior to his return to the NFL. Jerod's brother, Deron, joined the Patriots organization in 2018 as an assistant strength & conditioning coach. Jerod and his wife, Chantel, have three daughters, Chya, Chyanne and Chylo, and a son, Jerod Jr.

MAYO'S COACHING CAPSULE						
Years	Team	Position				
2019	New England Patriots	Inside Linebackers				



JOSH MCDANIELS



20TH COACHING SEASON 19TH NFL SEASON 16TH PATRIOTS SEASON

SUPER BOWLS: 01, 03, 04, 14, 16, 18

COACHING

Josh McDaniels was named New England Patriots offensive coordinator/quarterbacks coach for the 2012 season after he re-joined the Patriots coaching staff in January 2012 as an offensive assistant. The 2019 season will be McDaniels' 16th season with the Patriots overall and his 11th as the team's offensive coordinator.

In 10 seasons as offensive coordinator, McDaniels has guided the offense to eight top-10 rankings, including the NFL's No. 1 ranked offense in 2007, 2012 and 2017. Additionally, Tom Brady has been elected to the Pro Bowl eight times and eclipsed 4,000 yards passing for the 10th time in 2018 en route to the team's sixth Super Bowl Championship.

In 2016 under McDaniels' guidance, Patriots quarterbacks set NFL records by starting the season with 258 pass attempts without an interception. They threw just two interceptions overall and notched the best touchdown to interception ratio (16.00) in a single season. McDaniels also earned his fifth Super Bowl ring as a coach in 2016, his second as the Patriots offensive coordinator.

McDaniels left the Patriots to become the head coach of Denver in 2009 and in 2011, McDaniels moved on to St. Louis to become the offensive coordinator for the St. Louis Rams. Under McDaniels' guidance that season, Rams RB Steven Jackson eclipsed the 1,000-yard mark for the seventh consecutive season despite running behind an offensive line that started eight different combinations over the course of the season.

McDaniels spent the 2009-10 seasons as the head coach of the Denver Broncos after serving as an assistant with the Patriots from 2001-08. In his first stint with New England, McDaniels played a key role on a staff that won three Super Bowl titles and four AFC championships.

He first joined the Patriots organization as a personnel assistant on the 2001 team that defeated the Rams in Super Bowl XXXVI, served as a defensive assistant on the 2003 club that won Super Bowl XXXVIII and was promoted to quarterbacks coach in 2004, a season that culminated with a

victory over the Eagles in Super Bowl XXXIX.

In addition to his role with Patriots quarterbacks, Mc-Daniels added the title of offensive coordinator in 2006. In his second season as New England's offensive play caller in 2007, McDaniels oversaw a unit that broke several NFL records, including points scored, touchdowns scored and most players scoring a touchdown.

Under McDaniels' tutelage, 2007 NFL MVP Tom Brady broke the NFL record for touchdown passes in a season (50) and led the league in both passing yards (4,806) and passer rating (117.2). Brady also set franchise marks in nearly every major passing category, while WR Wes Welker set the franchise record for receptions in a season (112) and WR Randy Moss broke the NFL record for touchdown receptions with 23. The Patriots offense also posted the franchise's highest average yards per rush in 22 seasons with 4.1 yards per carry, and the team's 17 rushing touchdowns were the second highest total in the previous 20 years.

During McDaniels' first season in Denver, QB Kyle Orton set career-highs for pass attempts, completions, passing yards, touchdown passes and passer rating while tying his career low for interceptions. Orton's 3,802 yards were the sixth-highest for a season in Broncos history. In 2010, the Broncos ranked seventh in the NFL in passing yards per game and finished 13th in total yards per game. WR Brandon Lloyd led the NFL in receiving yards with 1,448 and finished second in the AFC with 11 touchdown catches en route to his first Pro Rowl invitation

Entering 2019, Brady has been elected to 10 Pro Bowls during his 11 seasons with McDaniels serving as his position coach. After Brady suffered a season-ending knee injury in the 2008 regular-season opener, another McDaniels protégé, Matt Cassel, led the club to a 10-5 record as a starter. In his first season as an NFL starter, Cassel posted the fourth-best completion percentage in Patriots history (63.4) while passing for 3,693 yards with 21 touchdowns and 11 interceptions.

Prior to joining Bill Belichick's staff, McDaniels spent one season as a graduate assistant under Nick Saban at Michigan State

PLAYING

McDaniels attended John Carroll University, where he played quarterback and wide receiver for the Blue Streaks from 1995-98. McDaniels was a college teammate of former NFL linebacker London Fletcher, Patriots director of player personnel Nick Caserio, former assistant quarterbacks coach Jerry Schuplinski and director of pro personnel Dave Ziegler.

PERSONAL

A native of Canton, Ohio, McDaniels is the son of one of the most well-respected high school coaches in the country. The McDaniels was a finalist for the NFL High School Coach of the Year award in 2012, and Josh benefited from growing up in a football family.

Josh and his wife, Laura, have four children.

ears/	Team	Position
1999	Michigan State	Graduate Assistant
2001	New England Patriots	Personnel Assistant/Coaches Assistant
2002-03	New England Patriots	Coaching Assistant
2004-05	New England Patriots	Quarterbacks
2006-08	New England Patriots	Offensive Coordinator/Quarterbacks
2009-10	Denver Broncos	Head Coach
2011	St. Louis Rams	Offensive Coordinator/Quarterbacks
2012-19	New England Patriots	Offensive Coordinator/Quarterbacks



MIKE **PELLEGRINO**



5TH COACHING SEASON 5TH NFL SEASON 5TH PATRIOTS SEASON

SUPER BOWLS: 16, 18

COACHING

Mike Pellegrino enters his fifth season overall with the Patriots, and first as cornerbacks coach. Pellegrino originally joined the organization as a football operations intern in 2015 and spent four seasons as a coaching assistant. Pellegrino graduated from Johns Hopkins in 2015 where he majored in political science with a minor in entrepreneurship and management. He was a two-time All-American and team captain for the lacrosse team as a long stick midfielder. Pel-

legrino was selected by the New York Lizards in the second round of the Major League Lacrosse Collegiate Draft in 2015. He played one season with New York and spent the 2016-17 seasons with the Boston Cannons, all while working as a coaching assistant with the Patriots.

Mike was born on July 24, 1993, to Kerri-Ann and Joseph Pellegrino. The Long Island native's father is a retired NYPD officer and his older brother, Joseph Jr., currently serves in the NYPD.


PELLEGRINO'S COACHING CAPSULE

 Years
 Team
 Position

 2015-18
 New England Patriots
 Coaching Assistant

 2019
 New England Patriots
 Cornerbacks





COLE **POPOVICH**



9TH COACHING SEASON 5TH NFL SEASON 5TH PATRIOTS SEASON

SUPER BOWLS: 16, 18

Cole Popovich enters his fourth full season with the Patriots and first as assistant running backs coach in 2019 after joining the organization in 2015 as a coaching assistant. Popovich came to the team after serving as offensive line coach/co-offensive coordinator at Minot State from 2014-15. Prior to his stint at Minot State, Popovich was a graduate assistant at Utah State from 2013-14, and offensive line coach at Fresno City College (2012-13) and Los Angeles Valley College (2011).

Popovich earned his bachelor's degree in liberal studies and played collegiately at Fresno State from 2003-08, where he earned All-America honors for his play along the offensive line in 2004. Popovich was born in Monterey Park, Calif., and graduated from Yosemite High School in Oakhurst, Calif., in 2003.

Cole and his wife Jessica have two sons, Colton and Coen.

Years Team Position 2011 Los Angeles Valley College Offensive Line 2012-13 Fresno City College Offensive Line 2013-14 Utah State Graduate Assistant 2014-15 Minot State Offensive Line/Co-Offensive Coordinator

POPOVICH'S COACHING CAPSULE

2015-18 New England Patriots Coaching Assistant
2019 New England Patriots Assistant Running Backs



DANTE **SCARNECCHIA**



48TH COACHING SEASON 36TH NFL SEASON 34TH PATRIOTS SEASON

SUPER BOWLS: 01, 03, 04, 16, 18

COACHING

Dante Scarnecchia returned to coaching the New England Patriots offensive line in 2016 and is now in his 48th coaching season. He re-joined the coaching staff in 2016 after a two-year retirement. Scarnecchia is a 47-year coaching veteran who is enjoying his 36th season as an NFL assistant. He owns the longest coaching tenure in Patriots history, now entering his 34th season on the Patriots sidelines and is the longest current tenured NFL coach. The last NFL coach to garner at least 30 seasons with one team was Dick Hoak, who spent an NFL-record 35 seasons as an assistant with Pittsburgh. Since joining the NFL in 1982. he has spent all

but two of his coaching seasons (1989-90) with the Patriots. He has enjoyed 17 division championships, nine conference titles and five Super Bowl championships.

Scarnecchia has been on the Patriots coaching staff during 21 of the franchise's 26 playoff seasons and has coached in 48 of the 57 playoff games in team history.

In 2018, Scarnecchia coached an offensive line that finished fifth in the NFL in overall offense and fourth in scoring. For the 19th season in 2019, Scarnecchia's primary responsibility will be the offensive line, a position he has coached for 32 of his 48 seasons in the profession. Bill Belichick named Scarnecchia the Patriots assistant head coach/offensive line



coach on Feb. 1, 2000, a position he would hold until his retirement after the 2013 season.

Throughout Scarnecchia's tenure as offensive line coach, the offense has flourished, finishing near the top of the major statistical categories nearly every season.

One of Scarnecchia's major coaching accomplishments came in 2009, when the Patriots offensive line allowed just 18 sacks, the fewest in New England history since the NFL moved to a 16-game schedule in 1978.

In 2007, Scarnecchia was named SI.com's NFL Assistant Coach of the Year. Anchored by an offensive line that sent three players to the Pro Bowl (C Dan Koppen, T Matt Light and G Logan Mankins), the Patriots offense broke several NFL records, including total points and touchdowns. The offensive line powered a Patriots rushing attack that posted the franchise's highest average yards per rush in 22 years (4.10). Protected by the line, NFL MVP Tom Brady broke the NFL record for touchdown passes in a season (50) and led the league in both passing yards (4,806) and passer rating (117.2, also a franchise record).

New England's protection up front has been a significant contributor to the team's Super Bowl winning seasons. In 2016, Scarnecchia's offensive line paved the way for RB LeGarrette Blount to score a franchise record 18 rushing back Corey Dillon to set a single-season franchise record with 1,635 rushing yards and led the NFL with 109.0 yards per game played. In 2003, the offensive line did not allow a sack in any of the team's three postseason games despite 126 pass attempts. In 2001, Scarnecchia worked with a unit that featured three new starters, but still produced a powerful rushing attack and a balanced passing attack on the way to the franchise's first Super Bowl victory.

Prior to becoming offensive line coach, Scarnecchia coached the Patriots special teams units for two seasons (1997-98).

Scarnecchia originally joined the Patriots and made his NFL coaching debut in 1982 as a member of Ron Meyer's staff. He coached the tight ends and special teams for the Patriots for seven seasons (1982-88) before moving on to Indi-

anapolis with Meyer in 1989. He rejoined the Patriots in 1991 after spending two seasons (1989-90) as the Colts offensive line coach. From 1991 to 1992, he coached the tight ends and special teams on Dick MacPherson's staff. On Nov. 4, 1992, MacPherson fell ill and appointed Scarnecchia to serve as the team's spokesman in his absence. Scarnecchia fulfilled the obligation for seven of the Patriots final eight games and held the responsibilities of the head coach for both of the Patriots victories that season.

In 1993, Scarnecchia was the only Patriots assistant retained from the previous staff. He was appointed special assistant from 1993-94, which was re-defined as defensive assistant from 1995-96. During that time, he assisted defensive coordinator Al Groh with the development of the team's linebacking corps.

Scarnecchia's coaching career began in 1970 as the offensive line coach at California Western University. He moved to lowa State in 1973, where he served as the assistant offensive line and assistant defensive backfield coach. He spent the 1975 and 1976 campaigns at Southern Methodist University, before becoming the University of Pacific's offensive line coach and recruiting coordinator from 1977 through 1978. In 1979, Scarnecchia coached at Northern Arizona and then accepted an opportunity to return to Meyer's staff at SMU as the offensive line coach in 1980 and 1981. In 1982, Meyer was hired as the head coach of the New England Patriots and Scarnecchia was among a number of the SMU assistants who joined Meyer's staff in New England.

PLAYING

Scarnecchia played offensive guard and center at California Western University from 1968-70. He began his collegiate career at Taft Junior College in 1966 before transferring to California Western.

PERSONAL

Dante Scarnecchia was born Feb. 15, 1948, in Los Angeles, Calif. He holds a master's degree in physical education from U.S. International. Scarnecchia and his wife, Susan, have a daughter, Lisa, and a son, Steve. They also have two grandchildren, Brayden and Cameron Simmer.

'ears	Team	Position
1970-72	California Western	Offensive Line
1973	Iowa State	Offensive Line Assistant
1974	Iowa State	Defensive Backs Assistant
1975-76	Southern Methodist	Offensive Line Assistant
1977-78	Pacific	Offensive Line/Recruiting Coordinator
1979	Northern Arizona	Offensive Line
1980-81	Southern Methodist	Offensive Line
1982-88	New England Patriots	Tight Ends/Special Teams
1989-90	Indianapolis Colts	Offensive Line
1991-92	New England Patriots	Tight Ends/Special Teams
1993-94	New England Patriots	Special Assistant
1995-96	New England Patriots	Defensive Asst./Linebackers
1997-98	New England Patriots	Special Teams
1999	New England Patriots	Offensive Line
2000-13	New England Patriots	Asst. Head Coach/Offensive Line
2016-19	New England Patriots	Offensive Line

COACHING **ASSISTANTS**

OOTBALL Staff



BRIAN **BELICHICK**

COACHING ASSISTANT

3RD COACHING SEASON 4TH NFL SEASON 4TH PATRIOTS SEASON

SUPER BOWLS: 16, 18

Brian Belichick enters his third season as a coaching assistant with the New England Patriots after joining the organization as a scouting assistant in 2016. Belichick graduated from Trinity College in 2016 where he majored in anthropology and played midfield for the Bantam lacrosse team.

Belichick attended the Rivers School (Weston, Mass.) and Suffield Academy (Suffield, Conn.) and was an all-league selection in both football and lacrosse.



CARMEN BRICILLO

💎 COACHING ASSISTANT

15TH COACHING SEASON 1ST NFL SEASON 1ST PATRIOTS SEASON

Carmen Bricillo enters his first season with the New England Patriots and first NFL season in 2019. He joins the Patriots after spending the past nine years coaching the offensive line at Youngstown State. In his time with the program, Bricillo coached his players to 15 All-Missouri Valley Conference selections. Prior to his time at Youngstown, Bricillo spent the 2009 season as an offensive assistant coach at Illinois and worked at Akron as director of video services (2006) and a coaching assistant (2007-08). He began his college coaching career at his alma mater Duquesne as the offensive line coach in 2005. Before joining Duquesne, Bricillo spent two

seasons as an assistant coach at Indiana Area High School.

Bricillo played center at Duquesne, starting 32 games in his college career. He earned first-team all-conference honors in both 1995 and 1996 as the Dukes went 10-1 in consecutive seasons en route to two league championships.

Bricillo was born on June 14, 1976 in Shelocta, Pa. He earned his bachelor's degree in business administration from Duquesne in 1999 and earned a master's in sports science and coaching from Akron in 2009.



BOB FRASER

COACHING ASSISTANT

35TH COACHING SEASON 3RD NFL SEASON 1ST PATRIOTS SEASON

Bob Fraser enters his first season as a coach with the New England Patriots in 2019 and third NFL season. Fraser was on staff at Ohio State from 2016-18 (quality control coach), Tampa Bay from 2012-13 (linebackers) and Rutgers from 2006-11 (assistant coach). Prior to joining Rutgers, Fraser spent nine years coaching the linebackers at Colgate and coached a Patriot League Defensive Player of the Year three separate times. Fraser has New England ties as well, as he coached the defensive line at Holy Cross for four seasons before coaching the offensive tackles and tight ends at Northeastern for one season. He got his coaching start as a graduate assistant at his alma mater Allegheny College from 1987-88. He

earned his first full-time position as linebackers coach for Allegheny from 1989-91 and was a part of two undefeated teams and the 1990 Division III National Champions.

Fraser was a four-year letterman at Allegheny and was team captain during his junior and senior seasons. He earned All-America honors on the defensive line during his sophomore season. He was inducted into both the Allegheny College and East Allegheny High School Hall of Fames.

Fraser was born Jan. 18, 1963 in Pittsburgh, Pa. He graduated from Allegheny College in 1985 with a bachelor's degree in computer science. Bob and his wife, Cheryl, have two sons, Justin and Jason and a daughter, Jessica.



Coach			Regular Season	Win	Postseason	Career	Caree
	Seasons	Years	W-L-T	Pct.	W-L	W-L-T	Win Pct
Lou Saban*	1.5	1960-61	7-12-0	.368	0-0	7-12-0	.368
Mike Holovak	7.5	1961-68	52-46-9	.528	1-1	53-47-9	.528
Clive Rush**	1.5	1969-70	5-16-0	.238	0-0	5-16-0	.238
John Mazur***	2.0	1970-72	9-21-0	.300	0-0	9-21-0	.300
Phil Bengtson	0.5	1972	1-4-0	.200	0-0	1-4-0	.200
Chuck Fairbanks	6.0	1973-78	46-39-0	.541	0-2	46-41-0	.529
Bullough-Erhardt#		1978	0-1-0	.000	0-0	0-1-0	.000
Ron Erhardt#	3.0	1979-81	21-27-0	.438	0-0	21-27-0	.438
Ron Meyer##	2.5	1982-84	18-15-0	.545	0-1	18-16-0	.529
Raymond Berry	5.5	1984-89	48-39-0	.552	3-2	51-41-0	.554
Rod Rust	1.0	1990	1-15-0	.063	0-0	1-15-0	.063
Dick MacPherson	2.0	1991-92	8-24-0	.250	0-0	8-24-0	.250
Bill Parcells	4.0	1993-96	32-32-0	.500	2-2	34-34-0	.500
Pete Carroll	3.0	1997-99	27-21-0	.563	1-2	28-23-0	.549
Bill Belichick	19.0	2000-18	225-79-0	.740	30-10	255-89-0	.74
All-Time Totals	59.0	1960-2018	500-391-9	.561	37-20	537-411-9	.566

POSTSEASON GAMES							
Coach	Games	Years	W-L-T	Pct.			
Mike Holovak	2	1963	1-1-0	.500			
Chuck Fairbanks	2	1976, 1978	0-2-0	.000			
Ron Meyer	1	1982	0-1-0	.000			
Raymond Berry	5	1985, 1986	3-2-0	.600			
Bill Parcells	4	1994, 1996	2-2-0	.500			
Pete Carroll	3	1997, 1998	1-2-0	.333			
Bill Belichick	40	2001, 2003-07, 2009-18	30-10-0	.750			
Postseason Totals	57	26 Years	37-20-0	.649			

PRESEASON GAMES							
Coach	Games	Years	W-L-T	Pct.			
Lou Saban	9	1960-61	7-2-0	.778			
Mike Holovak	32	1962-68	5-27-0	.156			
Clive Rush	9	1969-70	2-7-0	.222			
John Mazur	12	1971-72	3-9-0	.250			
Chuck Fairbanks	34	1973-78	20-13-1	.603			
Ron Erhardt	12	1979-81	7-5-0	.583			
Ron Meyer	12	1982-84	3-9-0	.250			
Raymond Berry	21	1985-89	10-11-0	.476			
Rod Rust	4	1990	0-4-0	.000			
Dick MacPherson	8	1991-92	2-6-0	.250			
Bill Parcells	16	1993-96	8-8-0	.500			
Pete Carroll	13	1997-99	7-6-0	.538			
Bill Belichick	77	2000-18	42-35-0	.545			
Preseason Totals	259	1960-2018	116-142-1	.450			

OPENING DAY GAMES							
Coach	Games	Years	W-L-T	Pct.			
Lou Saban	2	1960-61	0-2-0	.000			
Mike Holovak	7	1962-68	3-4-0	.429			
Clive Rush	2	1969-70	1-1-0	.500			
John Mazur	2	1971-72	1-1-0	.500			
Chuck Fairbanks	6	1973-78	2-4-0	.333			
Ron Erhardt	3	1979-81	1-2-0	.333			
Ron Meyer	3	1982-84	2-1-0	.667			
Raymond Berry	5	1985-89	5-0-0	1.000			
Rod Rust	1	1990	0-1-0	.000			
Dick MacPherson	2	1991-92	1-1-0	.500			
Bill Parcells	4	1993-96	1-3-0	.250			
Pete Carroll	3	1997-99	2-1-0	.667			
Bill Belichick	19	2000-18	14-5-0	.737			
Opening Day Totals	59	1960-2018	33-26-0	.559			

ALL-TIME COACHING ROSTER									
	1	OTAL	YEARS OF			TOTAL	YEARS OF		
NAME	POSITION Y	'EARS	SERVICE	NAME	POSITION	YEARS			
Achord, Cam	Assistant Special Teams	2	2018-19	Elias, Bill	Defensive Backfield	2	1969-70		
Atkins, David	Offensive Backs	1	1993	Endicott, Steve	Receivers	2.5	1982-84		
Beatty, Bruce	Offensive Line	4	1969-72	Erber, Lew	Offensive Coordinator/QBs	3	1982-84		
Bielema, Bret	Defensive Line	1	2019	Erhardt, Ron	Offensive Backfield	6	1973-78		
Belichick, Bill	Asst. Head Coach/Secondary	/ 1	1996		Head Coach	3	1979-81		
	Head Coach	20	2000-19	Evans, Dick	Defensive Line	2	1971-72		
Belichick, Steve	Safeties	3	2016-18	Fairbanks, Chuck	Head Coach	6	1973-78		
	Secondary, Safeties	1	2019	Fears, Ivan	Wide Receivers	5 1	1991-92, 99-01		
Bengtson, Phil	Head Coach (Interim)	1/16	1972		Running Backs	18	2002-19		
Berry, Raymond	Receivers	4	1978-81	Ferentz, Brian	Offensive Assistant	1	2010		
	Head Coach	5.5	1984-89		Tight Ends	1	2011		
Blackmon, Don	Staff Assistant	1	1988	Fletcher, Tom	Defensive Backfield	2	1971-72		
	Linebackers	2	1989-90	Flores, Brian	Offensive Assistant/Special Tear	ns 1	2010		
Brittenham, Dean	Strength/Conditioning	3	1985-87		Defensive Assistant	1	2011		
Brasher, Tommy	Linebackers	3	1982-84		Safeties	4	2012-15		
Bruney, Fred	Defensive Backfield	2	1962-63		Linebackers	3	2016-18		
Bryant, Cleve	Offensive Backfield	3	1982-84	Gerber, Norm	Inside Linebackers	2	1991-92		
Boudreau, Paul	Offensive Line	1	1997-98	Godsey, George	Offensive Assistant	1	2011		
Boyer, Josh	Defensive Backs	3	2009-11		Tight Ends	2	2012-13		
	Cornerbacks	7	2012-18	Graham, Patrick	Defensive Assistant	1	2010		
Brown, Corwin	Defensive Backs	1	2010		Linebackers	3	2011, 14-15		
Bullough, Hank	Defensive Line	7	1973-79		Defensive Line	2	2012-13		
Cabrera, Moses	Asst. Strength & Conditioning	5	2011-15	Gibson, Claude	Defensive Backfield	1	1968		
	Head Strength & Conditioning	4	2016-19	Grier, Bobby	Offensive Backfield	9	1981, 85-92		
Caley, Nick	Tight Ends	3	2017-19	Groh, Al	Defensive Coordinator/LBs	4	1993-96		
Campbell, Marion	Defensive Line	2	1962-63	Hamilton, Ray	Asst. Defensive Line	5	1985-89		
Capers, Dom	Special Asst./Secondary	1	2008		Defensive Line	3	1997-99		
Cappelletti, Gino	Special Teams	3	1979-81	Hardy, James	Asst. Strength & Condidtionin	g 2	2016-17		
Carroll, Pete	Head Coach	3	1997-99	Hoaglin, Fred	Offensive Line	4	1993-96		
Carthon, Maurice	Offensive Assistant	2	1994-95	Holovak, Mike	Offensive Backfield	1.5	1960-61		
	Running Backs	1	1996		Head Coach	7.5	1961-68		
Carr, Jim	Defensive Backfield	5	1985-89	Hufnagel, John	Quarterbacks	1	2003		
	Strength & Conditioning	3	1982-84	Humenuik, Rod	Asst. Head Coach/O-Line	5	1985-88		
Caserio, Nick	Wide Receivers	1	2007		Offensive Line	3	1990-92		
Collier, Joe	Defensive Backfield	2	1960-61	Jackson, Harold	Receivers	5	1985-89		
	Defensive Coordinator	2	1991-92	Johnson, Pepper	Assistant Linebackers	1	2000		
Collier, Joel	Asst. Running Backs/WR	2	1991-92		Inside Linebackers	3	2001-03		
	Asst. Secondary	1	2005		Defensive Line	8	2004-11		
	Secondary	2	2006-07		Linebackers	2	2012-13		
	Outside Linebackers	1	2019	Judge, Joe	Assistant Special Teams	3	2012-14		
Coury, Dick	Offensive Coordinator	2	1991-92		Special Teams	4	2015-18		
Crennel, Romeo	Defensive Line	4	1993-96		Special Teams Coordinator/WF	Rs 1	2019		
	Defensive Coordinator	1	2001	Jones, Stan	Defensive Line	2	1991-92		
	Defensive Coordinator/DL	2	2002-03	Kennan, Larry	Offensive Coordinator	1	1997		
0 1 0	Defensive Coordinator	1	2004	Khayat, Eddie	Defensive Line	5	1985-89		
Crosby, Steve	Special Teams/Tight Ends	1	1990	Kim, Joe	Director of Skill Developmen	t 1	2019		
Daboll, Brian	Wide Receivers	5	2002-06	Kinard, Billy	Defensive Backfield	2	1979-80		
	Offensive Coaching Assistant	1	2013	Lantz, Rick	Linebackers	1	1981		
Dalu Brandan	Tight Ends	3	2014-16	Lindsey, Dale	Defensive Line	1	1990		
Daly, Brendan	Defensive Assistant	1	2014	Lombardi, Mick	Assistant Quarterbacks	1	2019		
Davidson Jeff	Defensive Line	4	2015-18	Loudd, Rommie	Linebackers	1	1966		
Davidson, Jeff	Tight Ends	1	1997	Lynn, Ron	Defensive Backs	3	1997-99		
	Asst. Offensive Line	4	1998-01	MacPherson, Dick		2	1991-92		
Davis D	Asst. Offensive Line/TEs	3	2002-04	Mangini, Eric	Defensive Backs	5	2000-04		
Davis, Don	Asst. Strength & Conditioning		2007	-	Defensive Coordinator	1	2005		
DeGuglielmo, Dave		2	2014-15	Mangurian, Pete	Tight Ends	4	2005-08		
Dotsch, Rollie	Outside Linebackers	2	1975-76	<u> </u>	=				

	ALL-	ПП	IE COA	CHING RO	STER		
	:	TOTAL	YEARS OF			TOTAL	YEARS OF
NAME	POSITION	YEARS	SERVICE	NAME	POSITION	YEARS	SERVICE
Mayo, Deron	Asst. Stength & Conditioning	2	2018-19	Rutigliano, Sam	Off. Backs/Receivers	3	1971-73
Mayo, Jerod	Inside Linebackers	1	2019	Ryan, Rob	Linebackers	1	2000
McDaniels, Josh	Quarterbacks	2	2004-05		Outside Linebackers	3	2001-03
	Offensive Coordinator/QBs	11	2006-08,	Saban, Lou	Head Coach	1.5	1960-61
			2012-19	Scarnecchia, Dante	Special Teams/TEs	7	1982-88
McLaughlin, Leon	Offensive Line	1	1977		Special Teams/TEs	2	1991-92
Mazur, John	Offensive Backfield	1.5	1969-70		Special Assistant	2	1993-94
	Head Coach	2.5	1970-72		Defensive Asst./LBs	2	1995-96
Melvin, Randy	Defensive Line	2	2000-01		Special Teams	2	1997-98
Meyer, John	Linebackers	4	1969-72		Offensive Line	5 19	99, 2016-19
Meyer, Ron	Head Coach	2.5	1982-84		Asst. Head Coach/Off. Line	14	2000-14
Miller, Burnie	Special Teams	1	1972	Schuplinski, Jerry	Assistant Quarterbacks	3	2016-18
Miller, Red	Offensive Line	6 1	1960-61, 73-76	Seely, Brad	Special Teams	10	1999-08
Moore, Myrel	Outside Linebackers	2	1991-92	Shinnick, Don	Linebackers	5	1985-89
Mora, Jim	Defensive Coordinator	1	1982	Shurmur, Fritz	Defensive Line	4	1978-81
Morriss, Guy	Asst. Offensive Line	2	1988-89	Sidwell, Steve	Linebackers	3	1982-84
Muir, Bill	Offensive Line	3	1982-84	Sidwell, Steve	Defensive Coordinator	3	1997-99
Nash, Harold	Asst. Strength & Conditionin	q 6	2005-10	Simmons, Jerry	Strength/Conditioning	3	1988-90
	Strength & Conditioning	5	2011-15	Smith, Carl	Asst. Head Coach/QBs	1	1997
Nelsen, Bill	Quarterbacks	2	1973-74	Sillitii, Cali		2	
Nelson, Steve	Linebackers	1	1990	C 111 1	Tight Ends		1998-99
O'Brien, Bill	Wide Receivers	1	2008	Smith, Jerry	Defensive Line	2	1960-6
O Briefi, Bill	Quarterbacks	2	2009-10	Spinney, Art	Offensive Line	7	1962-68
	Offensive Coordinator/QBs	1	2003-10	Steckel, Les	Quarterbacks/Receivers	4	1985-88
O'Brien, Scott	Special Teams	6	2009-14	Stoltz, Jerry	Receivers	4	1969-72
O'Shea, Chad	Receivers	10	2009-14	Sumner, Charlie	Linebackers/Secondary	6	1973-78
Palmer, Chris	Wide Receivers	4	1993-96		Defensive Coordinator/DBs		1990
Parcells, Bill		1		Sweatman, Mike	Special Teams	4	1993-96
Parceils, bill	Linebackers	4	1980	Taseff, Carl	Defensive Backs	1	1964
Davis Jahans	Head Coach	7	1993-96	Trott, Bob	Defensive Backs	3	1993-95
Parker, Johnny	Strength/Conditioning		1993-99	Uyrus, Dave	Asst. Special Teams/DL	2	1991-92
Parilli, Babe	Quarterbacks	1	1981	Valek, Jim	Special Teams	3	1973-75
Patricia, Matt	Asst. Offensive Line	1	2005	Ventrone, Ray	Assistant Special Teams	3	2015-17
	Linebackers	5	2006-10	Waldron, Shane	Tight Ends	1	2009
	Safeties	1	2011	Walker, DeWayne	Defensive Assistant/DBs	3	1998-00
	Defensive Coordinator	6	2012-17	Walker, Dick	Defensive Backs	1	1977
Patterson, Andre	Defensive Assistant	1	1997	Walters, Steve	Defensive Backs	3	1982-84
Paul, Markus	Asst. Strength & Conditioning	5	2000-04		Wide Receivers	2	1997-98
Pees, Dean	Linebackers	2	2004-05	Weaver, Larry	Defensive Backfield	4	1973-76
	Defensive Coordinator	4	2006-09	Weber, Chuck	Defensive Line/Backfield	4	1964-67
Pelini, Bo	Linebackers	3	1997-99	Weis, Charlie	Tight Ends	2	1993-94
Pellegrino, Mike	Cornerbacks	1	2019	rreis, ename	Running Backs	1	1995
Perkins, Ray	Receivers	4	1974-77		Wide Receivers	1	1996
	Offensive Coordinator	4	1993-96		Offensive Coordinator/RBs	1	2000
Polonchek, John	QBs/Special Asst. to Coach	12 1	975-80, 85-90		Offensive Coordinator/RBs/QB		2000
Pope, Mike	Running Backs	1	1994				2002
	Tight Ends	2	1995-96		Offensive Coordinator/QBs		
Popovich, Cole	Assistant Running Backs	1	2019	W . O	Offensive Coordinator	2	2003-04
Raye, Jimmy	Offensive Coordinator/QBs	1	1990	West, Charlie	Defensive Backs	2	1991-92
Rehbein, Dick	Quarterbacks	2	2000-01	Wilson, Kirby	Running Backs	3	1997-99
Reilly, Jack	Quarterbacks	2	1998-99	Woicik, Mike	Strength and Conditioning	11	2000-10
Richardson, Jesse		5	1965-69	Wood, Richard	Receivers	2	1989-90
Ringo, Jim	Offensive Line	4	1978-81	Yewcic, Tom	Offensive Backs/Sp Teams	3	1976-7
Roach, Dick	Defensive Backs	1	1981	Zampese, Ernie	Offensive Coordinator	2	1998-9
Rowan, Keith	Special Teams	1	1989				
Rush, Clive	Head Coach	1.5	1969-70	The coaches listed a	bove are the all-time, full-time	position	coaches onl
Rust, Rod	Defensive Coordinator	5	1983-87				
nast, nod	Head Coach	1	1990				



Patriots.

NICK **CASERIO**

DIRECTOR OF PLAYER PERSONNEL

SUPER BOWLS: 01, 03, 04, 14, 16, 18

Nick Caserio was named director of player personnel on Feb. 21, 2008, after serving in a number of roles for the Patriots personnel department and coaching staff. He enters his 19th season with the Patriots in 2019 and his 17th season in player personnel. In 2007, Caserio served as the Patriots wide receivers coach following a three-year stint as the team's director of pro personnel (2004-06). Caserio is also credited as one of the architects of the Super Bowl XLIX, Super Bowl LI and Super Bowl III Champion New England

In Caserio's 18 seasons with the club, the Patriots have qualified for the Super Bowl nine times with six wins, captured 16 AFC East crowns and made the playoffs every year except 2002 and 2008. Caserio has been instrumental in drafting, signing and developing players who have become cornerstones of one of the most successful NFL franchises of all time. In addition to his time in the player personnel department, Caserio returned to the field in 2007 to coach the wide receivers, a season in which the offense broke many NFL records en route to an undefeated regular season.

Caserio joined the Patriots in June of 2001 as a personnel assistant and celebrated the Patriots first Super Bowl title that season. During that year, his role was expanded to include film breakdown and scouting report preparation for the offensive staff. He became an offensive coaching assistant on Bill Belichick's staff in February 2002, and returned to player personnel in 2003 as an area scout prior to becoming director of pro personnel in 2004. In addition

to his duties in the personnel department, Caserio continues to handle coaching booth responsibilities for the coaching staff on game days.

Caserio entered the coaching ranks as a graduate assistant at Saginaw Valley State University in 1999 and spent two seasons with the program. Following a brief time with Central Michigan as a graduate assistant in the spring of 2001, he joined the Patriots scouting department.

Caserio was a standout player at John Carroll University, starting at quarterback in each of his four seasons, as the team compiled a 33-7-2 record. He was a two-time captain and three-time All-Conference performer. In 1997, he helped lead the Blue Streaks to a 10-2 record and the school's second appearance in the NCAA Division III Tournament, where it advanced to the national quarterfinals. He was college teammates at John Carroll with former NFL linebacker London Fletcher, Patriots offensive coordinator/quarterbacks coach Josh McDaniels, director of pro personnel Dave Ziegler and former Patriots assistant quarterbacks coach Jerry Schuplinski.

Caserio is a native of Lyndhurst, Ohio. He earned his degree in finance from John Carroll and later earned his master's of business administration from Saginaw Valley State. Caserio was a three-time Academic All-Conference selection at John Carroll. Caserio and his wife, Kathleen, were married in June 2009, and have three daughters, Whitley, Chatham and Charleston.



NANCY **MEIER**

DIRECTOR OF SCOUTING ADMINISTRATION

SUPER BOWLS: 01, 03, 04, 14, 16, 18

Nancy Meier is enjoying her 45th season with the Patriots and is the longest tenured full-time employee on staff. Meier joined the scouting department on Oct. 20, 1975, and has worked with nine different Patriots coaching staffs. She has been a part of each of the franchise's 11 Super Bowl appearances and has been with the organization for 25 of the team's 26 playoff seasons. In her current role, Meier's

responsibilities include coordinating logistics for all of the Patriots scouts, free agent signings, draft choices and tryouts. She also serves as the team's liaison to the league for all personnel communication, including the daily reporting of all transactions on the waiver wire. The Meier family resides in Bridgewater, Mass.





MONTI **OSSENFORT**



SUPER BOWLS: 03, 14, 16, 18

Monti Ossenfort is in his 18th season in the NFL and his 15th year with the Patriots. He is in his sixth season as director of college scouting after three seasons as the assistant director of college scouting and three seasons as a national scout. Ossenfort returned to the Patriots in 2006 as an area scout after previously serving as a personnel assistant for the team in 2003. He gained his first personnel experience in 2002 as an intern in the Houston Texans pro personnel department. After a season with the Patriots in 2003, Ossenfort returned to Houston as the Texans pro and college scouting assistant. In 2005, he served as a college scout for

the Texans. His first NFL experience came as a training camp intern for the Minnesota Vikings in 2001. Ossenfort was a four-year letterman and a two-year starter at quarterback for the University of Minnesota-Morris. He graduated from Minnesota-Morris in 2000 with a degree in economics and management. Ossenfort later earned a master's degree in business administration and a master's degree in sports management from Ohio University. He is a native of Luverne, Minn. Ossenfort and his wife, Shannon, have three daughters, Emery Kailyn, Finley Betti and Landry Margot.



BRIAN **SMITH**COLLEGE SCOUTING COORDINATOR

SUPER BOWLS: 01, 03, 04, 14, 16, 18

Brian Smith is in his eighth season as college scouting coordinator after two seasons as the assistant director of college scouting. He spent six seasons as a pro scout for the Patriots and has served in a number of roles for the team since 2000. In 2006, he served as a special assignment scout for the Patriots. From 2004-05, Smith served as the Patriots director of operations, handling the logistical coordination of the team's football operations, including team travel and training camp operations, as well as various day-to-day lo-

gistical needs of players and staff. He originally joined the Patriots in 2000 and assisted the coaching staff for four seasons from 2000 through 2003. The Marathon, Fla., native is a Providence College graduate and also attended Davidson (N.C.) College, where he played football. He is a graduate of Phillips Academy in Andover, Mass., where he lettered in football. Smith and his wife, Carrie, were married in 2009. They have two children - a son, Thomas and a daughter, Delia.



MATT **GROH**NATIONAL SCOUT

SUPER BOWLS: 14, 16, 18

Matt Groh enters his ninth season with the Patriots and his first year as a national scout after seven seasons as an area scout. He joined the organization in July 2011 as a scouting assistant and served in that role for two seasons. Groh was a quarterback at Princeton University, where he grad-

uated in 2003 with a psychology degree. He later earned a law degree from the University of Virginia in 2008. A native of Hingham, Mass., Groh graduated from Chaminade High School on Long Island. Groh and his wife, Courtney, have a daughter, Emma, who was born in 2015.





BRANDON **YEARGAN**

NATIONAL SCOUT

SUPER BOWLS: 14, 16, 18

Brandon Yeargan enters his seventh season with the Patriots and his first as a national scout after five seasons as an area scout. He joined the Patriots organization in April 2013 as a scouting assistant. Yeargan came to New England after spending 2011 and 2012 at the University of North Carolina, earning his master's in sport administration. In 2011, he worked for the football staff as a recruiting intern. In 2012, he served as a recruiting graduate assistant, in addition to

working with the offensive coaching staff in various roles.

Yeargan came to UNC following his graduation from Davidson College, where he was a three-year letterman as a linebacker. He received his bachelor's degree in sociology in May 2011. Yeargan is a native of Charlotte, N.C., and graduated from Charlotte Christian School. He and his wife, Stephanie, were married in the 2017 offseason.





SUPER BOWLS: 16, 18

D.J. Debick was promoted to area scout on May 14, 2018. He joined the organization in February 2016 and spent two seasons as a scouting assistant where he assisted both the college and pro personnel departments.

Prior to joining the Patriots, Debick entered the coaching ranks at John Carroll University as an assistant wide receivers coach and recruiting assistant in August 2013. He was promoted in February 2014 and spent the 2014 and 2015 seasons as a graduate assistant coach. He was responsible for coaching the tight ends and co-coordinating special teams. In his time coaching at John Carroll, he helped guide the team to finishes of fifth, ninth and 23rd in the Division III play-

offs and a quarterfinal appearance in 2014. His main duties included opponent film breakdown, opponent scouting reports, game planning and on field coaching responsibilities. Debick was a standout player at John Carroll University. He was a three-year letter-winner and a three-year starter at defensive back, leading the Blue Streaks in interceptions in two of his three seasons as a starter. He was elected captain his senior season.

Debick is a native of Lyndhurst, Ohio. He earned his bachelor of science in business administration with a concentration in management from John Carroll University in 2013. He and his wife, Jessica, were married in June 2018, and reside in Cleveland, Ohio.



TIM **HEFFELFINGER**AREA SCOUT

SUPER BOWLS: 14, 16, 18

Tim Heffelfinger is entering his 22nd season as an NFL scout and his 15th season as an area scout for the Patriots. He joined New England's personnel department prior to the 2005 season after a seven-year stint as an area scout for the New Orleans Saints (1998-2004). Heffelfinger entered the NFL scouting ranks in 1998 after spending two-and-ahalf years as a graduate assistant coach at UCLA (1996-98), where he worked with the offensive line and tight ends. He

also earned a master's degree from the UCLA Graduate School of Education. He was a defensive tackle at Northwestern before his playing career was cut short by an injury. He graduated from Northwestern in 1990 with a bachelor's degree in organizational studies and worked in the business sector as a sales representative for The Quaker Oats Company and Converse before returning to football. Heffelfinger and his wife, Amy, have two children, Kassidy and Ryan.





JONATHAN **HOWARD**

💎 AREA SCOUT

SUPER BOWLS: 14, 16, 18

Jonathan Howard is in his seventh season with the Patriots and his fifth as a scout. He joined the Patriots organization in May 2013 as a scouting assistant. Howard came to the Patriots from the University of Massachusetts where he spent the 2012 season as a volunteer defensive & recruiting assistant.

He played safety and linebacker at Washington University

in St. Louis, where he graduated in 2012 with a degree in economics & strategy and marketing. He earned his master's degree in sport management from the University of Massachusetts in August 2013.

A native of Cincinnati, Ohio, Howard graduated from St. Xavier High School where he was a member of the 2007 Division I state title team



TUCKER **ingraham** 💎 AREA SCOUT

SUPER BOWLS: 18

Tucker Ingraham enters his third season with the New England Patriots and his first as an area scout. Ingraham joined the organization in May of 2017 as a scouting assistant. He spent four summers as a football operations intern from 2013 to 2016 assisting with the team's training camp operations, team travel and day-to-day logistical needs of players and

staff. Ingraham joined the Patriots full-time after graduating from Wesleyan University in 2017, where he served as a student assistant on the coaching staff and graduated with a degree in American Government, A native of Northport, New York, Ingraham graduated from Northport High School in 2013, where he was a letterman in ice hockey.



CAMREN WILLIAMS 💎 AREA SCOUT

SUPER BOWLS: 16, 18

Camren Williams enters his fourth season with the New England Patriots and his second as an area scout, Williams originally joined the organization in February 2016 as a scouting assistant. He came to the Patriots following his graduation from Ohio State, where he was a four-year letterman for the Buckeyes from 2012-15. Coached by Urban Meyer and a member of the 2014 College Football Playoff National Championship team, Williams was a part of a senior class that held a 50-4 record over four seasons. He graduated from Ohio State in December 2015 with a degree in strategic communications and a minor in consumer science.

A native of Easton, Mass., Williams graduated from Catholic Memorial High School in 2012. Williams' father, Brent, was drafted by the New England Patriots in 1986 and played 11 seasons in the NFL, including eight seasons with New England through 1993. Williams finished his Patriots career with 431/2 sacks, which is 10th all-time in franchise history.





DAVE **ZIEGLER**

DIRECTOR OF PRO PERSONNEL

SUPER BOWLS: 14, 16, 18

Dave Ziegler enters his seventh season with the Patriots scouting department and fourth as the director of pro personnel, following three seasons as the assistant director of pro scouting. He joined the Patriots after three seasons with the Denver Broncos, serving in a variety of roles for the club in their scouting department. Before going to Denver, Ziegler was the special teams coordinator at Chaparral High School in Scottsdale, Ariz., where he also coached the running backs and tight ends. Previously, Ziegler coached the wide receivers and special teams at Iona College in New Rochelle, N.Y. and at John Carroll University in University Heights, Ohio. A

three-time all conference honoree as a wide receiver/punt returner/kick returner at John Carroll, Ziegler holds several Blue Streak records, including career return yards, return average and touchdowns. Ziegler was a college teammate of Patriots director of player personnel Nick Caserio, offensive coordinator/quarterbacks coach Josh McDaniels and former assistant quarterbacks coach Jerry Schuplinski.

Ziegler was born Sept. 7, 1977, in Tallmadge, Ohio, and currently resides in Foxborough, Mass. He and his wife, Carissa, have two sons, Asher and Camden and a daughter, Georgina.



STEVE **CARGILE**PRO SCOUT

SUPER BOWLS: 14, 16, 18

Steve Cargile is in his ninth season with the Patriots personnel department and his eighth as a pro scout. He joined the organization in February 2011 as a scouting assistant. Cargile also assisted with coaching special teams during the 2011 season. Prior to joining the Patriots, Cargile was an NFL safety with several different teams from 2004-09. He was originally signed by the Dallas Cowboys as a rookie free agent out of Columbia in 2004 and also had stints with Tampa Bay, Denver, Cleveland and the N.Y. Giants during his NFL career.

Cargile played wide receiver and safety during his time at Columbia, earning Second Team All-lvy League honors in 2003 for his efforts on defense. He graduated in 2004 with a bachelor's degree in economics.

Born and raised in Cleveland, Ohio, Cargile attended St. Peter Chanel High School in Bedford, Ohio, where he lettered in football, basketball, baseball and track. He was a member of the 1999 Division 5 State semifinal football team and the 1999 Division 3 State champion basketball team.





RONNIE **McGILL**



SUPER BOWLS: 14, 16, 18

Ronnie McGill is in his eighth season as a pro scout with the Patriots after two seasons as a scouting assistant. He originally joined the club in the summer of 2010 after spending the 2009 season with the Tennessee Titans as a seasonal intern in player personnel development.

The Clover, S.C., native became the first student athlete to enroll in the spring semester at the University of North Carolina at Chapel Hill in 2003 and eventually finished in the top-10 in school history in rushing yards and touchdowns. McGill's achievements garnered an invitation to the 2007 NFL Scouting Combine. He graduated from UNC in December 2007 with a degree in interpersonal communications.

McGill attended Clover High School where he was a three-sport letterman, an All-State high jumper as a sophomore and an All-State running back as a senior. He was also named MVP of the 2002 South Carolina North-South All-Star Game after setting an All-Star game record with 119 rushing yards and three touchdowns.

Following his playing career, McGill earned his first coaching assignment with his high school alma mater as a volunteer running backs coach and later as an assistant coach at South Pointe (S.C.). High School McGill and his wife, Brittany, have a daughter, Skyler.



MARSHALL **OIUM**PRO SCOUT

SUPER BOWLS: 18

PRONOUNCED OY-um

Marshall Oium enters his second season as a pro scout with the Patriots personnel department. Oium joined the Patriots after four seasons with the Cleveland Browns, most recently serving as a pro scout during the 2016 and 2017 seasons. Prior to his time with the Browns, Oium worked as a

futures trader with Marquette Partners from 2011-13.

Oium played four years of quarterback for the University of Chicago, while also playing baseball for the school as an outfielder and pitcher. A native of Temecula, Calif., Oium graduated from the University of Chicago in 2011 with a bachelor's degree in economics. Oium and his wife, Emely, reside in Norton. Mass.



RICHARD **MILLER**DIRECTOR OF RESEARCH

SUPER BOWLS: 01, 03, 04, 14, 16, 18

Richard Miller is in his 24th season with the Patriots. Miller joined the Patriots as Player Compensation Analyst in March 1996 and was promoted to Director of Research in 2001. Miller is responsible for managing the Patriots salary cap and player costs; player contract research and statistical trends; financial and strategic planning; and assisting the personnel department with draft, free agency and game ad-

vance analytics. A native of Hortonville, Wis., Miller graduated from Carroll University with bachelor's degree in finance and economics in 1993 and from Brandeis University with a master's degree in international economics in 1996. Miller also matriculated at Aberystwyth University in Wales and the National University of Singapore. Miller resides in Franklin, Mass., with his wife, Sharon, and two sons, Colin and Joshua.





DAN **FAMOSI**



INFORMATION TECHNOLOGY SPECIALIST

SUPER BOWLS: 01, 03, 04, 14, 16, 18

Dan Famosi originally joined the New England Patriots organization in 2000 as a senior developer and enters his 20th season with the organization as an information technology specialist, a role he has served in for the team since 2013.

Famosi's main responsibilities include handling the day-to-day information technology needs of the coaching, scouting and football operations staffs, supporting and maintaining the team's electronic playbooks, providing technical support for the team during road games and is the day of game sideline communications technician. Famosi has also maintained research databases for the New England Patriots scouting staff.

Famosi and his wife, Carol, reside in Brockton, where they raised three children - Brooklyn, Kelsey and D.J. They are proud grandparents to Carly and Ben.



MIKE **Aronian** SOFTWARE ENGINEER

Michael Aronian joins the New England Patriots for his first year as a software engineer. Michael joined the organization as an intern in November 2018 before joining the staff full time. Michael attended Salem State University earning a degree for Mathematics.

Prior to joining the Patriots, Michael worked with 5th grade in special education at Bedford Public Schools. Michael was born and raised in Chelmsford, Mass., and attended Chelmsford High School where he lettered in football, baseball and track.



MATT **LINDSAY** 💎 CHIEF DATA SCIENTIST

SUPER BOWLS: 18

Matt Lindsay is in his third season as a data analyst for the New England Patriots. Lindsay joined the organization as an intern in January 2017 before joining the staff full time in June of 2018.

Lindsay played wide receiver and tight end at the Massa-

chusetts Institute of Technology where he graduated in 2017 with a degree in math and physics.

Born and raised in Batavia, III., Lindsay graduated from Wheaton Academy where he played football.

SCOUTING ASSISTANTS









JORDON **HEIN**



TAYLOR **REDD**



BERJ NAJARIAN

DIRECTOR OF FOOTBALL/HEAD COACH ADMINISTRATION

SUPER BOWLS: 01, 03, 04, 14, 16, 18

Berj Najarian is in his 25th season in the NFL and his 20th season with the Patriots. He was named director of football/head coach administration in 2005 after five years as the Patriots executive administrator to the head coach. He originally joined the Patriots on Feb. 4, 2000. In his current position, he is the point person for day-to-day operations of the team and acts as a liaison across football and non-football departments. Najarian manages several elements of head coach Bill Belichick's off-field agenda, including football and stadium operations, player and staff communication, sched-

uling and personal requests. In addition, Najarian manages various special projects in coaching and player personnel. Entering the NFL in 1995, he joined the Patriots after five seasons in the public relations department of the New York Jets. A 1991 Boston University graduate, Najarian returned to New York after college to intern with the New York Knicks. Following his internship, he worked at The Rowland Company, a public relations firm in New York City. He is a native of Manhasset, N.Y. He and his wife, Regina, were married in 2000.



ERNIE **ADAMS**

💎 FOOTBALL RESEARCH DIRECTOR

SUPER BOWLS: 86, 90, 01, 03, 04, 14, 16, 18

Ernie Adams returned to the Patriots staff when he was appointed football research director by Bill Belichick on April 25, 2000. His responsibilities include researching special assignments for both the coaching staff and the personnel department. After coaching for four seasons at Northwestern (1972-75), Adams entered the NFL coaching ranks with the New England Patriots as the administrative assistant and assistant offensive coach on Chuck Fairbanks' staff in 1975. In addition to his on-field responsibilities, his duties included all aspects of football operations, including computer analysis,

statistical evaluations and film coordination. After four seasons with the Patriots, he accepted a position with the New York Giants in 1979. In 1982, he was promoted to director of pro personnel, a position he held for four seasons. In 1991, he joined Bill Belichick's staff in Cleveland as an offensive assistant, a position he held for five seasons. Adams is an alumnus of Northwestern University and attended Phillips Academy in Andover, Mass. Adams and his wife, Christine, live in Massachusetts.





BOBBY **Brown**

COORDINATOR, FOOTBALL OPERATIONS 8 TEAM TRAVEL

SUPER BOWLS: 16. 18

Bobby Brown enters his fourth season with the New England Patriots and his first as coordinator, football operations & team travel after three seasons as a football operations assistant. Brown initially joined the organization as an equipment intern in 2016. His duties include football operations and coordinating travel logistics.

The Malden, Mass., native majored in recreation sport and wellness as an undergrad at Gordon College before completing his master's degree in leadership and administration with a focus in sports leadership from Boston College. While earning his master's degree at B.C., Brown worked for the football team for two seasons.



RICHARD ARMAND ASSISTANT, PLAYER OPERATIONS & ENGAGEMENT

SUPER BOWLS: 18

Richard Armand enters his third season overall with the New England Patriots and first as a football operations assistant after two seasons as an equipment assistant. Armand attended Gordon College where he played basketball and tennis. He graduated in 2016 with a bachelor's degree in English and middle school education.

Armand was born on May 9, 1994. He grew up in Hempstead, N.Y., and graduated from the Stony Brook School in 2012.



CHRIS **MATTES**COORDINATOR, PLAYER OPERATIONS & ENGAGEMENT

SUPER BOWLS: 18

Chris Mattes enters his third season with the Patriots in 2019 in a player operations and engagement role.

Mattes' main focus in player development is to assist athletes with their transition into the NFL and provide support both during and following their careers. His other duties include coordinating various logistical aspects of football operations.

The Westfield, N.J., native joined the Patriots staff after two seasons as a coaching assistant with the Maryland men's lacrosse team and helped lead the Terrapins to back-to-back national championship appearances in 2016 and 2017 and a championship in 2017.

A USILA All-America faceoff specialist during his collegiate

career at Rutgers from 2007-11, Mattes won 160-of-252-faceoff draws (63.5%) and was named First Team All-Big East in addition to his All-American honors. Mattes spent eight seasons playing Major League Lacrosse (MLL) while also serving as an assistant coach at Westfield High School in 2014 and 2015.

Mattes played five seasons for MLL's Florida Launch and earned his first career All-Star bid in 2016. He was also a member of the 2011 MLL Champion Boston Cannons. He is currently a member on Atlas of the Premier Lacrosee League. The co-founder of "The Faceoff Academy" in 2013, Mattes ran camps and training sessions for faceoff men across the country from the youth to the college level.



JIM WHALEN HEAD ATHLETIC TRAINER

SUPER BOWLS: 03, 04, 14, 16, 18

Jim Whalen returned to the New England Patriots in 2002 as the team's head athletic trainer. He supervises the evaluation and care of injuries and the treatment and rehabilitation of all players. He began his professional career as an assistant athletic trainer for the Patriots in 1992 and 1993. In 1994, he accepted a position as the assistant athletic trainer at the University of Miami, a position he held for three years. In 1997, he was named the director of sports medicine at Kansas State. In 2000 and 2001, he served as the director of rehabilitation for the Tampa Bay Buccaneers.

In February 2019, the NFL Physicians Society honored

Whalen with the Fain Cain Memorial Award for Outstanding NFL Athletic Trainer of the Year.

In 2016, Whalen and his athletic training staff earned NFL Athletic Training Staff of the Year from the Professional Football Athletic Trainers' Society (PFATS). In 2017, Whalen and his staff were awarded the Athletic Trainers of the Year Award by the Athletic Trainers of Massachusetts (ATOM).

Whalen graduated from Bridgewater State College in 1993 with a degree in physical education and earned his master's degree in sports medicine from Miami in 1996. Jim and his wife, Rene, have three children, Courtney, Ryan and Jaclyn.



DARYL **NELSON**ASSISTANT ATHLETIC TRAINER

SUPER BOWLS: 16, 18

Daryl Nelson joined the New England Patriots athletic training staff as an assistant athletic trainer in the summer of 2016. The Peoria, Ariz., native holds a bachelor's degree from Texas Christian University in Fort Worth, Texas, and completed his master's degree at Ohio State University. He gained his first professional experience as a graduate assistant at Ohio State and went on to serve as an intern with the Patriots for the 2013-14 seasons. Nelson served as an assis-

tant athletic trainer at the University of Louisville before his return to the Patriots.

In 2016, Nelson and the rest of the athletic training staff earned NFL Athletic Training Staff of the Year from the Professional Football Athletic Trainers' Society (PFATS). In 2017, Nelson and the staff earned the Athletic Trainers of the Year Award by the Athletic Trainers of Massachusetts.





MICHAEL **AKINBOLA**

S ASSISTANT ATHLETIC TRAINER 8
PHYSICAL THERAPIST

SUPER BOWLS: 16, 18

Michael Akinbola joined the New England Patriots athletic training staff as a physical therapist in the summer of 2016. He assists with physical therapy and player rehabilitation, as well as working with the sports medicine, athletic training and strength & conditioning staff on various aspects of the club's training program.

Prior to joining the Patriots, Akinbola worked as an athletic training intern for the Indianapolis Colts. He received his bachelor's degree in Sports Medicine from DePauw University in Indiana before earning his doctor of physical therapy (DPT) degree from the University of Delaware. He then completed a 14-month intensive sports residency program at University of Delaware, acquiring his board certification as a sports clinical specialist (SCS) and earned his master's degree in Athletic Training from Bridgewater State University.

In 2016, Akinbola and the rest of the athletic training staff earned NFL Athletic Training Staff of the Year from the Professional Football Athletic Trainers' Society (PFATS). In 2017, Akinbola and the staff earned the Athletic Trainers of the Year Award by the Athletic Trainers of Massachusetts. Akinbola is also a certified strength & conditioning specialist (CSCS).



TED **HARPER**TEAM SPORTS DIETITIAN

SUPER BOWLS: 14. 16. 18

Ted Harper is in his eighth season as a registered and licensed sports dietitian/nutritionist with the New England Patriots. He joined the Patriots after working for a contracting company supporting Special Operations Command (SOCOM) by providing performance nutrition services. Before training special operations soldiers, he was strength training and nutritionally supporting Olympic speedskaters for the United States Olympic Speedskating Team in preparation for the 2010 Winter Olympic Games and nutritionally assisting collegiate athletes at the University of Utah.

Harper earned a dual bachelor's degree from Purdue University in dietetics and nutrition, fitness and health. He also earned a dual master's degree from the University of Utah in exercise sport science and sports nutrition. He is a Board Certified Specialist in Sports Dietetics (CSSD).



BRENDEN **MURPHY**HEAD EQUIPMENT MANAGER

SUPER BOWLS: 14, 16, 18

Brenden Murphy was named head equipment manager following the 2016 season. Murphy spent four seasons as a full-time equipment assistant from 2013-16. The 2019 season will be his 12th season associated with the Patriots. He be-

gan working with the team as a ball boy during training camp and on game days in 2008.

The Falmouth, Mass., native was born on Dec. 12, 1993, and graduated from Falmouth High School in 2012.





MICHAFI **REDMAN**

💎 EOUIPMENT ASSISTANT

SUPER BOWLS: 18

Michael Redman enters his third season as an equipment assistant with the New England Patriots. Redman was born on Sept. 24, 1992, and graduated from Conard High School in West Hartford, Conn., in 2011.

Redman graduated from the University of Connecticut in 2015 with a bachelor's degree in accounting. While at UConn. Redman worked as a student equipment manager for the football team for all four years.




SCOTT **WEEDEN** 💎 EOUIPMENT ASSISTANT

SUPER BOWLS: 18

Scott Weeden enters his second season as an equipment assistant with the New England Patriots. Weeden joined the Patriots equipment staff in 2018 after spending four years with the Atlanta Falcons staff (2014-18) and interning with the Baltimore Ravens in 2013.

Weeden, a certified member of the Athletic Equipment Managers Association, was born Nov. 5, 1989, and graduated from Walpole High School (Mass.) in 2008.

He enrolled at the University of Southern New Hampshire and worked as a student supervisor for the athletic department before graduating with a bachelor's degree in sport management in 2012.



JIMMY **DEE** VIDFO DIRFCTOR

SUPER BOWLS: 01, 03, 04, 14, 16, 18

Jimmy Dee is in his 26th season with the Patriots and the 23rd as the team's video director. He was appointed to his current position on April 28, 1997. He oversees all video operations for the Patriots, which includes filming, dubbing and editing all game and practice footage. Dee has overseen the transition from non-linear video to digital video and is responsible for keeping the team up-to-date in the ev-

er-changing world of digital coaching video. His department is responsible for maintaining the digital network of coaching video used by coaches, players and scouts. He originally joined the Patriots on March 31, 1994, as the assistant video director. Jimmy and his wife, Karen, have two sons, James and Jonathan. The Dee family resides in New Bedford, Mass.



FERNANDO **NETO**



SUPER BOWLS: 01, 03, 04, 14, 16, 18



Fernando Neto is in his 23rd year as the Patriots assistant video director under Jimmy Dee. His primary responsibilities include filming, compiling and editing all game and practice film for coaches' analysis, cataloging all NFL game film and producing "edits" and "cut-ups." Neto has overseen the transition from non-linear video to the current state-of-the-

art digital video system used by the coaching staff, scouts and players. In addition, he helps maintain the team's ever changing-camera equipment and the way practices are filmed. Neto became a father in April of 2018 to a son, Mason Robert.



JARED **RITA**VIDEO ASSISTANT

SUPER BOWLS: 14, 16, 18

After interning in 2007 and part of the 2008 season, Jared Rita was hired to a full-time position in 2009 as a video assistant for the Patriots. His main responsibilities include assisting in editing game and practice footage for use by the coaches, scouts and players, and maintaining players' meeting rooms. Rita graduated from the New England Institute of Technology in Warwick, R.I., in 2009, where he received his bachelor's degree in digital recording arts. Jared and wife, Hannah, were married in 2018 and reside in Walpole, Mass.



TEDDY **CIOPER**VIDEO ASSISTANT

SUPER BOWLS: 14, 16, 18

Teddy Cioper has been with the Patriots since the 2010 season. His main responsibilities include filming and editing practice and helping the scouting department with all NCAA film. A resident of New Bedford, Mass., Cioper graduated

from Emerson College in 2008, where he received his bachelor of arts degree in TV/Video. Teddy and wife, Jillian, were married in 2016 and have a son, Bennett.

ALWAYS BE CELEBRATING





OFFICIAL SOFT DRINK OF THE NEW ENGLAND PATRIOTS





DAVID **ANDREWS**

60 | CENTER

HT: 6-3 | WT: 300 | Born: 7/10/1992 | Exp. (NFL/Patriots): 5/5 GP/GS (Playoffs): 60/57 (11/9) | Acq: FA-15 College: Georgia | Hometown: Johns Creek, Ga.

SUPER BOWLS: 16, 18

CAREER TRANSACTIONS

David Andrews was signed by the New England Patriots as a rookie free agent on May 8, 2015.

CAREER HIGHLIGHTS

- Named captain three times (2017-19) after beginning his pro career as a rookie free agent.
- · Two-time Super Bowl Champion.
- Starting center for a top-10 offense in each of his first four seasons (2015- sixth, 2016-fourth, 2017-first & 2018-fifth).

SEASONAL REVIEWS

2019 (0/0)

- · Named a co-captain for the third consecutive season.
- · Placed on injured reserve on Aug. 31, 2019.

2018 (16/16, 3/3)

- · Named a co-captain for the second consecutive season.
- · Started at center in all 16 regular-season games.
- Started at center in all three postseason victories, including the Super Bowl LIII victory over L.A. Rams (2/3).

2017 (14/14, 3/3)

- · Named a co-captain for the first time in his career.
- · Started all 14 regular-season games he played in at center.
- Started at center in all three postseason contests, including Super Bowl LII vs. Philadelphia (2/4).
- Was inactive due to injury in the victory at Oakland (11/19) in Mexico City and vs. Miami (11/26).
- Returned to the starting lineup at center after missing two games due to injury in the win at Buffalo (12/3).

2016 (16/16, 3/3)

- Served as the Patriots starting center during all 16 games of the 2016 regular season.
- Started at center for all three postseason contests, including the Super Bowl LI victory vs. Atlanta (2/5).
- Made the start at center for the fifth consecutive game at Cleveland (10/9) as a part of an offensive line that helped the Patriots offense record 501 total net yards.

2015 (14/11, 2/0)

- Was one of three rookie free agents, along with Justin Coleman and Brandon King, to be a major contributor on the 53-man roster.
- Appeared in 14 regular-season games with 11 starts all at center. Also saw limited action at guard and as a fullback in short yardage situations. Became the third rookie free agent to start opening day under Bill Belichick (DL Jace Sayler - 2001, WR Kenbrell Thompkins - 2013).
- Started at center due to Bryan Stork starting the season on short-term injured reserve and played every offensive snap through the first 10 games of the season, helping the team to a 10-0 start.

EXTRA POINTS

 Andrews is the nephew of long-time NFL head coach and player Dan Reeves.

Andrews said the bond between the two is strong and he still seeks Reeves' advice.

"Not many people in my family know what it's like to play in the NFL," he told the *Boston Globe*. "So he's kind of the only one I can bounce things off or someone who might understand what it's like, so it's definitely cool."

VIDEO FEATURES

- Spend some time with David off the field in this episode of "Do Your Life" from Patriots.com.
- · Appeared as a reserve in both playoff games.
- Was active but did not play at Denver (11/29) and vs. Philadelphia (12/6).
- Made his NFL debut and his first career start at center in the win vs. Pittsburgh (9/10).
- Started at center and took one snap at right guard when Shaq Mason lined up at fullback in the win vs. Washington (11/8).
- Contributed on the kick return unit for the first time in his career and saw action at center when Bryan Stork moved to left quard in place of Shaq Mason at N.Y. Jets (12/27).
- Saw action at fullback, setting a key block on Steven Jackson's 1-yard touchdown run in the first quarter of the AFC Championship at Denver (1/24).

COLLEGE

- Appeared in 50 games with 40 starts over his four-year career at Georgia. Started every game for the Bulldogs over his final three seasons.
- Was voted team MVP as well as Associated Press Second Team All-SEC as a senior in 2014. Was also voted the team's permanent captain and won the squad's toughest player award.

PERSONAL

- Married wife Mackenzie in 2017 offseason.
- Was ranked the No. 9 center nationally and No. 37 prospect overall coming out of Wesleyan (Ga.) High School in 2011.



JAKE **BAILEY**

HT: 6-2 | WT: 205 | Born: 6/18/1997 Exp. (NFL/Patriots): Rookie |

GP/GS (Playoffs): 16/0 (1/0) | Acq: D5b-19 (163rd)
College: Stanford | Hometown: Solana Beach. Calif.

CAREER TRANSACTIONS

Jake Bailey was drafted by the New England Patriots in the fifth round (163rd overall) of the 2019 NFL Draft.

SEASONAL REVIEWS 2019 (16/0, 1/0)

- Made his NFL debut and punted three times for a total of 123 yards including a 53-yarder that went out of bounds deep in the Steelers territory during the win vs. Pittsburgh (9/8). Also held for all extra points and field goal attempts.
- Punted three times for 144 yards total with all three punts being downed inside the 20-yard line during the victory at Miami (9/15).
- Punted seven times for a total of 310 yards with five punts being down inside the 20-yard line in the win vs. N.Y. Jets (9/22). His five punts forced the Jets to start drives at their own 12, 10, 8, 8 and 1-yard line which in turn helped limit the Jets to just 105 total net yards of offense. He was named AFC Special Teams Player of the Week for his efforts.
- Was a key contributor by helping to control field position in a low-scoring game by punting nine times for 433 yards (48.1 avg.) with a long of 61 yards in the win at Buffalo (9/29).
- Punted six times for 286 yards with a long of 57, while also handling kickoff duties for the first time in his pro career during the win at Washington (10/6).
- Punted three times for 122 yards while handling kickoff duties in the win vs. N.Y. Giants (10/10).
- Punted seven times for 261 yards and landed four inside the 20-yard line while handling kickoff duties in the win at N.Y. Jets (10/21).
- Punted five times for 227 yards while handling kickoff duties in the win vs. Cleveland (10/27).
- Punted five times for 233 yards and landing three inside the 20-yard line while handling kickoff duties in the loss at Baltimore (11/3). Made one special teams tackle in the game.
- Punted eight times for 381 yards, landing six punts inside the 20-yard line and recording five punts longer than 50 yards in a low-scoring, field-position battle at Philadelphia (11/17). His final punt netted 54 yards and landed at the 12-yard line, pinning the Eagles back deep in their own territory with no timeouts and 34 seconds left in the game. Also handled kickoff duties in the win. He was named AFC Special Teams Player of the Week for his efforts.
- Punted six times for 263 yards, landing two inside the 20-yard line and setting a new career-long with a 65-yard punt in the third quarter in the win vs. Dallas (11/24).
- · Punted four times for 176 yards and landed two punts in-

HONORS & AWARDS

2019: AFC Special Teams Player of the Week (Week 3) **2019:** AFC Special Teams Player of the Week (Week 11)

side the 20-yard line while handling kickoff duties in the loss at Houston (12/1). Bailey's two punts inside the 20-yard line brought his season total to 31 punts inside the 20-yard line, tying a team mark. Ryan Allen had 31 punts inside the 20-yard line in 2015 and Lee Johnson also had 31 in 2000.

- Punted four times for 165 yards while handling kickoff duties in the loss vs. Kansas City (12/8). Bailey landed his first punt inside the 20-yard line, moving his season total to 32 punts inside the 20 and set a new franchise record. Extended his record with another punt inside the 20 in the fourth quarter.
- Punted five times for 241 yards and tied a season-long with a punt of 65-yards and one touchback while handling kickoff duties in the win at Cincinnati (12/15).
- Punted twice for a total of 93 yards with a long of 53 yards in the win vs. Buffalo (12/21).
- Punted four times for 178 yards with a long of 57 yards and three punts inside the 20-yard line, extending his inside-the-20 team record to 36 in the loss vs. Miami (12/29).
- Punted five times for 230 yards including a long of 61 yards with two punts inside the 20-yard line and two touchbacks in the AFC Wild Card loss vs. Tennessee (1/4).

COLLEGE

- Three-time All-Pac-12 honoree second team (2017, 2018) and honorable mention (2016).
- Two-time Pac-12 All-Academic honorable mention (2017, 2018)
- Finished as Stanford's all-time career leader in punting average (43.81).
- · Finished sixth in school history with 185 career punts.
- Finished sixth in school history with 8,105 career punt vards.
- Recorded the longest punt in school history (84 yards) at Cal (12/1/18).
- Totaled 185 punts for 8,105 yards (43.8), 17 touchbacks, 51 fair catches, 76 inside the 20, and 54 of 50+ yards in 52 career games.
- Registered 291 kickoffs for 18,428 yards (63.3) and 173 touchbacks.

PERSONAL

 Played at Santa Fe Christian HS (Calif.) and connected on 12-of-16 field goals – including 54-yarder – as a senior. Also made 26-of-27 extra points.

- Made three field goals of 50 or more yards and 40 touchbacks on 47 kickoffs as a senior
- Averaged 44.1 yards/punt as a senior, including 71-yarder
- Lettered in football, track and field, and soccer and is school record holder in long jump (21-4).
- · Full name is Jacob Richard Bailey.
- · Majored in science, technology and society (innovation

and organization).

NOTES

 Jake Bailey became the ninth punter to be drafted by the Patriots and the second under Bill Belichick, joining P Zoltan Mesko who was drafted in the fifth round out of Michigan in 2010. He is the second punter to be drafted out of Stanford by New England, joining Ken Naber, who was drafted in the eighth-round of the 1981 draft.

JAKE BAILEY **Statistics**

POS: P HT: 6-2 WT: 205 LBS YEAR: ROOKIE ACQ: D5a-19 (163RD) COLLEGE: STANFORD BORN: 6/18/97

REGULAR SEASON STATISTICS

Year				YDS				IN20		
	Patriots									
Totals:	1 Year	16	81	3,638	44.9	41.2	6	36	65	0

Additional Statistics: 1 Special Teams Tackle at Baltimore (11/3/19).

POSTSEASON DEFENSIVE STATISTICS -

Year	Team	GP	NO.	YDS	AVG	NET	TB	IN20	LG	BLK	
2019	Patriots	1	5	230	46.0	38.0	2	2	61	0	
Totals:	1 Year	1	5	230	46.0	38.0	2	2	61	0	



JA'WHAUN **BENTLEY**



HT: 6-2 | WT: 255 | Born: 8/24/1996 | Exp. (NFL/Patriots): 2/2 GP/GS (Playoffs): 19/4 (1/0) | Acq: D5-18 (143rd) College: Purdue | Hometown: Glenarden, Md.



PRONOUNCED ja-WAHN CAREER TRANSACTIONS

Ja'Whaun Bentley was drafted by the New England Patriots in the fifth round (143rd overall) of the 2018 NFL Draft.

SEASONAL REVIEWS

2019 (16/2, 1/0)

- Contributed in a reserve role at linebacker and finished with three tackles total in the season-opening win vs. Pittsburgh (9/8).
- Made two tackles in a reserve role on defense during the victory at Miami (9/15).
- Flnished with three total tackles in the victory vs. N.Y. Jets (9/22).
- Made his first start of the season and finished with three tackles at linebacker and a special teams tackle in the win at Buffalo (9/29).
- Contributed defensively with four total tackles in the victory at Washington (10/6).
- · Made one tackle in the win vs. N.Y. Giants (10/10).
- · Secured one tackle in the win at N.Y. Jets (10/21).
- · Made one tackle in the win vs. Cleveland (10/27).
- Finished with two tackles and one quarterback hit in the loss at Baltimore (11/3).
- Made the start at linebacker and contributed on special teams, recording one special teams tackle in the win at

EXTRA POINTS

- Ja'Whaun Bentley was the first three-time captain in Purdue history.
- Ja'Whaun and his family had been homeless since his freshman year of high school, living with one set of grandparents, then the other, then an aunt. Bentley and his brother slept on couches and floors for periods of time of several years until Ja'Whaun entered the NFL and was able to secure permanent housing for his family.

VIDEO FEATURES

 On this episode of "All Access," take a trip back home with Ja'Whaun and see why 'home' is not something he and his family take for granted.

Philadelphia (11/17).

- · Made five tackles in the win vs. Dallas (11/24).
- Recorded one tackle on defense and added another on special teams in the loss vs. Kansas City (12/8).
- Tied for the team lead with seven tackles in the win at Cincinnati (12/15). His second-quarter tackle on fourth-down was commended by inside linebackers coach Jerod Mayo

as a turning point and led to a Nick Folk field goal that tied the game. Also made one special teams tackle in the game.

- · Recorded one pass defensed in the win vs. Buffalo (12/21).
- Contributed on defense and special teams, making one defensive tackle in the loss vs. Miami (12/29).

2018 (3/2, 0/0)

- Played in the first three games of the season with two starts and posted 13 tackles, one interception, one pass defensed and one special teams tackle before being placed on injured reserve on Sept. 26, after suffering an injury at Detroit (9/23).
- Made the start at linebacker in his first career NFL game in the victory vs. Houston (9/9) and combined for seven total tackles.
- Contributed in a reserve role at linebacker and finished with one tackle, while also contributing on special teams with one special teams tackle at Jacksonville (9/16).
- Started at linebacker and finished with five tackles and a pass defensed, while also recording his first NFL interception when he picked off OB Matthew Stafford to end the Lions first drive of the third quarter in the game at Detroit (9/23). The turnover led to a touchdown for the Patriots on the ensuing drive.
- Registered three tackles on defense and one on special teams in the loss at Houston (12/1).
- Contributed as a key reserve on defense and special teams and made five defensive tackles in the AFC Wild Card loss vs. Tennessee (1/4).

COLLEGE

- Played in 38 games over his four-year career at Purdue and registered 272 tackles, one sack, two interceptions, one interception returned for a touchdown, seven passes defensed, two forced fumbles and three fumble recoveries
- · Was a three-time team captain at Purdue.

- Appeared in 12 games with 11 starts as a senior and totaled a career-high 97 tackles, one sack, one interception he returned for a touchdown, three passes defensed and two forced fumbles.
- Played in nine games as a junior with eight starts and finished fifth on the team with 50 tackles and one pass defensed.
- Started the first five games of the season as a sophomore before injuring his knee at practice. Finished fifth on the team with 49 tackles despite missing the final seven games of the season.
- Started all 12 games as a freshman and recorded 76 tackles, one interception returned for 44 yards, one pass defensed and three fumble recoveries.

PERSONAL

- · Four-year letterwinner in high school.
- Two-time first team all-metropolitan, all-conference and all-state as a junior and senior.
- Made 113 tackles, 26 tackles for loss, four sacks and one interception returned for a TD as a senior, helping lead his team to the WCAC championship.
- · Recorded 116 tackles and six sacks as a junior.
- Played in Offense-Defense 2014 All-American Bowl.
- · Recorded 10 sacks and one forced fumble as a freshman.
- · Majored in organizational leadership at Purdue.

JA'WHAUN BENTLEY **STATISTICS**

POS: LB HT: 6-4 WT: 255 LBS YEAR: 2ND ACQ: D5-18 (143RD) COLLEGE: PURDUE BORN: 8/24/96

REGULAR SEASON DEFENSIVE STATISTICS

				7	ACKL	ES			I٨	ITERC	EPTIC	NS		- 1	MISC	ELLAN	IEOU	S
Year	Team	G/S	TT	UT	Α	S	YDS	NO	YDS	AVG	LG	TD	PD	FF	FR	YDS	TD	SPT
2018	Patriots	3/2	13	8	5	0.0	0.0	1	0	0.0	0	0	1	0	0	0	0	1
2019	Patriots	16/2	37	24	13	0.0	0.0	0	0	0.0	0	0	1	0	0	0	0	5
Totals – 2 Years 19/4			47	32	18	0.0	0.0	1	0	0.0	0	0	2	0	0	0	0	6

POSTSEASON DEFENSIVE STATISTICS

				TA	4CKL	ES			11	ITERC	EPTIC	NS		- 1	MISC	ELLAN	IEOU:	S
Year	Team	G/S	TT	UT	Α	S	YDS	NO	YDS	AVG	LG	TD	PD	FF	FR	YDS	TD	SPT
2018	Patriots	0/0			Injured Reserve													
2019	Patriots	1/0	5	3	2	0.0	0.0	0	0	0.0	0	0	0	0	0	0	0	0
Totals -	- 2 Years	1/0	5	3	2	0.0	0.0	0	0	0.0	0	0	0	0	0	0	0	0

BENTLEY'S CAREER **GAME-BY-GAME**

2018	OPPONENT	P/S	П	UT	Α	5 1	rds i	NT Y	'DS	PD	FF	FR	SPT	09/23 at		Detroit	S	5	3	2	-	-	1	0	1	-	-	-
09/09	Houston	S	7	4	3	-	-	-	-	-	-	-	-	09/30		Miami	Place	d on	injur	ed re	serve	(9/2	6)					
09/16 at	Jacksonville	р	1	1	0		-	-	-	-	-	-	1	2018 Tota	als	5	3/2	13	8	5	0.0	0.0	1	0	1	0	0	1



JUSTIN **BETHEL**

🦈 **29** | DEFENSIVE BACK

HT: 6-0 | WT: 200 | Born: 6/17/1990 | Exp. (NFL/Patriots): 8/1 GP/GS (Playoffs): 126/14 (4/2) | Acq: FA-19

College: Presbyterian | Hometown: Blythewood, S.C.



CAREER TRANSACTIONS

Justin Bethel was signed by the New England Patriots a free agent on Oct. 23, 2019... Originally drafted by Arizona in the sixth round (117th overall) of the 2012 NFL Draft... Signed by Atlanta as an unrestricted free agent from Arizona (3/24/18)... Signed by Baltimore as an unrestricted free agent from Atlanta (3/19/19)... Released by Baltimore (10/21/19).

CAREER HIGHLIGHTS

- Named to three straight Pro Bowls as a special teamer 2013-15.
- Earned first team All-Pro honors from the Pro Football Writers Association in 2013 and 2015.
- · Has four career touchdowns:
 - Blocked field goal return 82 yards for TD vs. Chicago (12/23/12).
 - 21-yard interception return for TD vs. San Francisco (9/27/15).
 - 66-yard interception return for TD at L.A. Rams (1/1/17).
 - 82-yard interception return for TD at Detroit (9/10/17).
- Has blocked four kicks in his eight-year career:
 - 47-yard field goal attempt vs. Detroit (9/15/13)
 - · 40-yard field goal attempt vs. Houston (11/10/13)
 - · 35-yard field goal attempt at Dallas (11/2/14)
 - PAT block at Minnesota (11/20/16)

SEASONAL REVIEWS

2019 (9/0, 1/0 – NEW ENGLAND)

- Signed by the New England Patriots as a free agent on Oct.
 23
- Made his Patriots debut and contributed on special teams in the win vs. Cleveland (10/27).
- Finished with one special teams tackle and and recovered a muffed punt in the second quarter to set the Patriots offense up at the 20-yard line in the loss at Baltimore (11/3).
 His recovery led to a Patriots touchdown on the ensuing drive.
- Made one special teams tackle and recovered a fumble from a muffed punt, setting the Patriots offense up in Bengals territory and led to a field goal in the win at Cincinnati (12/15).
- Made one special teams tackle in the win vs. Buffalo (12/21).

2019 (7/0 - BALTIMORE)

 Saw action in seven games as a reserve for Baltimore as a core special teams player. Recorded three special teams tackles.

HONORS AND AWARDS

- PFWA first-team All-Pro special teamer (2013, 2015)
- Three Pro Bowl Selections (2013-15)

2014: NFC Special Teams Player of the Month (December)

2014: NFC Special Teams Player of the Week (Week 9)

2018 (14/0 – ATLANTA)

- Played in 14 games with the Falcons as a core special teamer. Made 12 special teams tackles on the season.
- Was inactive vs. Cincinnati (9/30) and at Pittsburgh (10/7).
- Notched a season-high three special teams tackles vs. Carolina (9/16).

2017 (16/6 - ARIZONA)

- Played in all 16 games with six starts for Arizona, making 30 defensive tackles and nine special teams tackles on the season. Also intercepted one pass he returned for a touchdown and defensed four passes.
- Recorded his only interception of the season and returned it for a career-long 82-yard touchdown at Detroit (9/10).
 Added four tackles in the game.
- Started and made a season-high six tackles on defense, defensed one pass and made one special teams tackle at Indianapolis (9/17).
- Matched a season-high with six tackles in a start at Philadelphia (10/17).

2016 (16/3 - ARIZONA)

- Played in all 16 games with three starts and recorded 26 tackles on defense, one forced fumble, one fumble recovery, one interception returned for a touchdown, six passes defensed and with 12 special teams tackles.
- Brought back his only interception on the season for a 66-yard touchdown at L.A. Rams (1/1). Also made a season-high six tackles on defense, recovered a fumble and one on special teams in the game.

2015 (16/5, 2/2 - ARIZONA)

- Played in all 16 regular-season games with five starts and recorded a career-best 33 tackles on defense, two forced fumbles, one fumble recovery, two interceptions, nine passes defensed and 13 special teams tackles on.
- Started both playoff contests and accrued 10 tackles and two passes defensed.
- Named to his third consecutive Pro Bowl as a special teamer.
- Voted first team All-Pro by the Pro Football Writers and as a special teamer.
- · Scored on his first career interception, returning the pick

for a touchdown on a 21-yard return vs. San Francisco (9/27). Also forced a fumble.

- Grabbed his second interception of the season and added seven tackles on defense and one special teams tackle vs. Green Bay (12/27).
- Started and made six tackles on defense in the NFC Divisional Round playoff victory vs. Green Bay (1/16).
- Started and made four tackles on defense in the NFC Championship loss at Carolina (1/24).

2014 (16/0, 1/0 - ARIZONA)

- Played in all 16 games and recorded seven tackles on defense, one forced fumble, one fumble recovery and 14 special teams tackles.
- Appeared as a reserve in the Wild Card Playoff loss at Carolina (1/3) and made one tackle and recovered a fumble
- Named to his second consecutive Pro Bowl for his efforts on special teams.
- Voted NFC Special Teams Player of the Month for December after posting eight special teams tackles, one forced fumble and one blocked field goal.
- Voted NFC Special Teams Player of the Week in Week 9 after blocking K Dan Bailey's field goal attempt on the final play of the first half at Dallas (11/2).
- Recorded a career-high four special teams tackles at St. Louis Rams (12/11).

2013 (16/0 – ARIZONA)

- Played in all 16 games and recorded a career-high 17 special teams tackles. Also recovered one fumble and blocked two field goals.
- · Named to his first career Pro Bowl as a special teamer.
- Voted first team All-Pro by the Pro Football Writers as a special teamer.
- Registered his first career blocked kick on a 47-yard field goal attempt vs. Detroit (9/15). Also made one special teams tackle.
- Recorded his second blocked field goal of the season on a 40-yard attempt vs. Houston (11/10).

2012 (16/0 - ARIZONA)

- Appeared in all 16 games as a reserve and recorded 11 special teams tackles as a rookie.
- · Recorded his first NFL tackle on defense at Seattle (12/9).
- Scored his first career NFL touchdown when he returned a blocked field goal 82 yards vs. Chicago (12/23).

COLLEGE

- Started 43-of-44 games at Presbyterian and was a threetime All-Big South selection. Recorded 279 tackles, seven interceptions, 16 passes defensed, 2½ sacks, four forced fumbles and one fumble recovery. Also scored three touchdowns, returning an interception and two blocked punts for scores.
- Earned the three All-Conference accolades and a Defensive Player-of-the-Year award for his performance as a senior. Became the all-time leader in the Big South in blocked kicks this season as well as the all-time leader in career solo blocks.
- Big South Second-Team Defensive All-Conference as a junior in 2010. Started 10 games, missing one with an injury and recorded a team-best 47 unassisted tackles
- Started all 11 games as a sophomore and earned second-team all-conference accolades. Recorded a team-best 79 tackles.
- Saw action in 12 games and totaled 54 tackles as a freshman

PERSONAL

- · Attended South Blythewood (S.C.) High School.
- Graduated from Presbyterian with a degree in business administration.

JUSTIN BETHEL **STATISTICS**

POS: DB HT: 6-0 WT: 200 LBS YEAR: 8TH ACQ: FA-19 COLLEGE: PRESBYTERIAN BORN: 6/17/90

REGULAR SEASON DEFENSIVE STATISTICS

				TA	CKL	ES			INTE	RCEPT	IONS				MISCE	LLAN	EOUS	
Year	Team	G/S	TT	UT	Α	S	YDS	NO	YDS	AVG	LG	TD	PD	FF	FR	YDS	TD	SPT
2012	Cardinals	16/0	1	1	0	0.0	0.0	0	0	0.0	0	0	0	0	0	0	0	12
2013	Cardinals	16/0	0	0	0	0.0	0.0	0	0	0.0	0	0	0	0	1	-3	0	21
2014	Cardinals	16/0	7	7	0	0.0	0.0	0	0	0.0	0	0	0	1	1	0	0	16
2015	Cardinals	16/5	33	31	2	0.0	0.0	2	21	10.5	21t	1	9	2	1	0	0	12
2016	Cardinals	16/3	26	25	1	0.0	0.0	1	66	66.0	66t	1	6	1	1	0	0	13
2017	Cardinals	16/6	30	20	10	0.0	0.0	1	82	82.0	82t	1	4	0	0	0	0	10
2018	Falcons	14/0	0	0	0	0.0	0.0	0	0	0.0	0	0	0	0	0	0	0	13
2019	Ravens	7/0	1	1	0	0.0	0.0	0	0	0.0	0	0	0	0	0	-3	0	3
2019	Patriots	9/0	0	0	0	0.0	0.0	0	0	0.0	0	0	0	0	2	0	0	5
Totals -	– 8 Years	126/14	98	85	13	0.0	0.0	4	169	42.3	82t	3	19	4	6	-3	0	107

Additional Statistics: 4 Blocked Kicks - 47-yd FG ATT vs. DET (9/15/13), 40-yd FG ATT vs. HOU (11/10/13), 35-yd FG ATT at DAL (11/2/14), PAT block at MIN (11/20/16); 1 Blocked FG return 82 yds for TD vs. CHI (12/23/12).

POSTSEASON DEFENSIVE STATISTICS -

				T/	ICKL	ES			INTE	RCEPT	IONS	;			MISC	ELLANI	EOU	S
Year	Team	G/S	TT	UT	Α	S	YDS	NO	YDS	AVG	LG	TD	PD	FF	FR	YDS	TD	SPT
2014	Cardinals	1/0	1	1	0	0.0	0.0	0	0	0.0	0	0	0	0	1	0	0	0
2015	Cardinals	2/2	10	10	0	0.0	0.0	0	0	0.0	0	0	2	0	0	0	0	0
2019	Patriots	1/0	0	0	0	0.0	0.0	0	0	0.0	0	0	0	0	0	0	0	0
Totals -	- 3 Years	4/2	11	11	0	0.0	0.0	0	0	0.0	0	0	2	0	1	0	0	0



BRANDON BOLDEN

🦈 **38** | RUNNING BACK

HT: 5-11 | WT: 220 | Born: 1/26/1990 | Exp. (NFL/Patriots): 8/7 GP/GS (Playoffs): 114/8 (16/2) | Acq: UFA (MIA)-19 College: Mississippi | Hometown: Baton Rouge, La.

SUPER BOWLS: 14, 16

CAREER TRANSACTIONS

Brandon Bolden was signed by the New England Patriots as an unrestricted free agent from Miami on March 14, 2019 ...Originally signed by New England as a rookie free agent (5/10/12) ... Re-signed by the New England Patriots as an unrestricted free agent on (4/5/17) ... Released by New England (9/2/17) ... Signed by New England as a free agent (9/4/17) ... Released by New England (9/1/18) ... Signed by Miami as a free agent (9/5/18).

CAREER HIGHLIGHTS

 2019 marked Bolden's seventh season with the Patriots. Bolden joined Lonie Paxton (9), Stephen Neal (8), Mike Wright (7) and Ryan Wendell (7) as the only players to play seven-plus seasons under Bill Belichick after originally entering the NFL as a rookie free agent.

SEASONAL REVIEWS

2019 (15/2, 1/0)

- Contributed on special teams with one tackle while also handling kickoff return duties for the first time in his career, totaling 35 return yards on two kickoff returns in the win vs. Pittsburgh (9/8).
- · Was inactive for the victory at Miami (9/15) due to injury.
- Made his first start since 2015 as part of a two running back set and finished with two catches for 21 yards while also contributing on special teams during the win vs. N.Y. Jets (9/22).
- Scored his first rushing touchdown with the Patriots since 2014 on a 4-yard score in the first quarter, his lone carry of the day, during the win at Buffalo (9/29). Also added a special teams tackle and returned two kicks for 43 yards.
- Scored for the second week in a row when he hauled in a 29-yard touchdown reception, while also rushing five times for 13 yards in the victory at Washington (10/6).
- Scored a touchdown for the third straight week when he scored on a 1-yard run in the second quarter of the win vs. N.Y. Giants (10/10), tying his career high for touchdowns in a season. Flnished with three carries for 23 yards and two catches for 22 yards, while also returning a kickoff 28 yards. Was also credited with a blocked punt in the first quarter that was recovered by DL Chase Winovich for a first quarter score.
- Rushed once for 2 yards and caught four passes for 39 yards with a 28-yard long in the win at N.Y. Jets (10/21).
- Contributed on offense and special teams, recorded one special teams tackle and fielded kickoffs in the win vs. Cleveland (10/27).
- Provided contributions on special teams, recording one tackle and returning two kicks for 57 yards in the loss at Baltimore (11/3).
- · Made the start at running back and contributed on spe-

EXTRA POINTS

 Bolden's grandfather, Frank Pitts, played 10 seasons in the NFL as a receiver for the Chiefs, Browns and Raiders. He was with Kansas City for two Super Bowls, Iosing Super Bowl I and winning Super Bowl IV. Bolden, quite proudly, has become familiar with these two games by watching with his grandfather.

"I remember being six years old, him popping in a highlight film of Super Bowl I and IV. I've seen that tape at least 500 times," Bolden said. "He's great, been pretty much my role model since forever. He'll call me at the end of the game and tell me everything I did wrong. He's my toughest critic, and I think that rubbed off on me."

VIDEO FEATURES

 Brandon sits down with his grandfather, Frank Pitts, in this Patriots.com feature to discuss how Frank's NFL career inspired him to pursue football at an early age.

cial teams, making one special teams tackle and forcing a fumble that was recovered by the Eagles in the win at Philadelphia (11/17). His forced fumble on a kickoff was his first since Sept. 23, 2016 vs. Houston and fourth in his career.

- Rushed once for 11 yards and contributed on special teams with one special teams tackle in the win vs. Dallas (11/24).
- Contributed on special teams and returned one kickoff for 15 yards in the loss at Houston (12/1).
- Carried the ball once on offense, scoring on a 10-yard touchdown rush in the loss vs. Kansas City (12/8). The touchdown run gave Bolden four total touchdowns (three rushing, one receiving) on the season and set a new career- high. Bolden matched his career-high (2013) with his third rushing touchdown on the season. Also returned four kicks for 76 yards.
- Contributed on special teams, returning two kicks for 42 yards in the win at Cincinnati (12/15).
- Provided contributions on offense and special teams, returning three kicks for 75 yards and making one special teams tackle in the win vs. Buffalo (12/21).
- Returned one kickoff for a career-long 38-yard runback to help set up the Patriots on a fourth quarter drive that resulted in a touchdown in the loss vs. Miami (12/29). Also recorded one special teams tackle in the game.
- Contributed on special teams in the AFC Wild Card loss vs. Tennessee (1/4).

BETTER THAN AVERAGE

Brandon Bolden finished with 16 carries for 137 yards and an 8.6-yard average at Buffalo (9/30/12). He also had runs of 20 and 27 yards. His 8.6-yard average is tied for the third highest ever in a single game for the Patriots among running backs with at least 15 rushing attempts.

HIGHEST RUSHING AVERAGE/SINGLE GAME

(Minimum 15 Attempts)

Curtis Martin 9.6 (17-164 vs. Washington, Oct. 13, 1996) Tony Collins 9.2 (23-212 vs. N.Y. Jets, Sept. 18, 1983)

Brandon Bolden 8.6 (16-137 at Buffalo, Sept. 30, 2012)

 Sammy Morris
 8.6 (16-138 vs. Denver, Oct. 20, 2008)

 Jim Nance
 8.6 (17-146 at Houston, Dec. 11, 1966)

 Stevan Ridley
 8.5 (15-127 at St. Louis, Oct. 28, 2012)

2018 (16/0 - MIAMI)

- Went to training camp with New England and was released prior to the start of the regular season. Joined the Dolphins on Sept. 5 and appeared in all 16 games. Produced eight rushing attempts for 91 yards and two touchdowns and caught three passes for 13 yards and one score. Contributed heavily on special teams, making six total tackles.
- Had his most productive offensive game for the Dolphins in a win vs. New England (12/9), two rushing attempts for 60 yards and two touchdowns, including a 54-yard touchdown scamper in the second quarter.
- Caught one pass for a 4-yard touchdown vs. Jacksonville (12/23).

2017 (16/0, 3/0)

- Played in all 16 regular-season games as a reserve, contributing mainly on special teams. Totaled 13 rushing attempts for 67 yards (5.2 avg.) and caught one pass for 7 yards. Tied for second on the team with a career-high eight special teams tackles.
- Appeared in all three postseason contests as a reserve and registered four rushing attempts for 27 yards (6.8 avg.) and his first career playoff touchdown.
- Contributed on special teams, tying for the team-lead in special teams tackles with two in the victory vs. Houston (9/24).
- Saw limited snaps on offense but carried the ball four times for 27 yards, including his first-career postseason touchdown on a 2-yard run in the third quarter of the Divi-

SINGLE-GAME CAREER HIGHS

REGULAR SEASON:

 Rushing Attempts:
 16
 at Buffalo (9/30/12)

 Rushing Yards:
 137
 at Buffalo (9/30/12)

 Rushing TDs:
 2
 vs. New England (12/9/18)

Long: 54t vs. New England (12/9/18)

Receptions: 6 at Cincinnati (10/6/13)

Receiving Yards: 84 at Denver (11/29/15)
Receiving TDs: 1 Four Times. Most Recent:

at Washington (10/6/19)

Long: 63t at Denver (11/29/15)

HONORS & AWARDS

2012: FedEx Ground Player of the Week (Week 4)

sional Playoff win vs. Tennessee (1/13). Also contributed on special teams units.

2016 (14/0, 2/0)

- Played in 14 regular-season games, mainly on special teams, and totaled four tackles and one forced fumble on special teams. Rushed once for 4 yards and caught two passes for 15 yards on offense.
- Appeared as a reserve in all three playoff games and made one tackle on special teams and assisted on another.
- Was inactive due to injury at Cleveland (10/9) and vs. Cincinnati (10/16).
- Played mostly on special teams and rushed one time for 4 yards in the win at Arizona (9/11).
- Forced a fumble on a first quarter kickoff that was recovered by Duron Harmon at the 22-yard line, marking his third career forced fumble on a kickoff. The forced fumble helped set up a touchdown run by Jacoby Brissett in the win vs. Houston (9/22).
- Saw time on special teams and at running back where he caught two passes for 15 yards vs. Buffalo (10/2).
- Recorded one special teams tackle in the Super Bowl LI win vs. Atlanta (2/5) that pinned the Falcons at their own 11-vard line with 57 seconds left in regulation.

2015 (15/2, 2/1)

- Played in 15 regular-season games with two starts, posting 63 rushing attempts for 207 yards (3.3 avg.) and compiling 19 receptions for 180 yards (9.5 avg.) and the first two receiving touchdowns of his career.
- Also contributed as a core member of the special teams units, where he made one tackle.
- Appeared in both playoff games with one start and rushed for 12 yards on five carries (2.4 avg.). Also caught three passes for 26 yards (8.7 avg.).
- Was inactive for one game due to injury vs. N.Y. Jets (10/25).
- Contributed on special teams in the win at Indianapolis (10/18). Assisted in the tackle on a Colts fake punt attempt, earning credit for his first career defensive tackle.
- Saw increased playing time after an injury to Dion Lewis in the third quarter vs. Washington (11/8). Rushed once for 12 yards and caught three passes for 27 yards, including an 18-yard score that marked the first touchdown reception of his careor.
- Rushed four times for 11 yards and caught four passes for 84 yards at Denver (11/29), including a 63-yard touchdown in the fourth quarter that marks the longest reception of his career.

DANGEROUS DUO

Bolden (137) and former Patriots RB Stevan Ridley (106) both rushed for over 100 yards in a 2012 game at Buffalo (9/30). It was the first time the Patriots had two 100-yard rushers in the same game since Nov. 23, 1980, at Baltimore Colts, when Don Calhoun (106) and Vagas Ferguson (100) each rushed for 100 yards.

- Rushed 16 times for 51 yards at Houston (12/13) after an injury to LeGarrette Blount in the second quarter increased his workload.
- Made his first start of the season at running back in the win vs. Tennessee (12/20), rushing 10 times for 35 yards and catching two passes for 18 yards.
- Made his second career postseason start at running back and made two special teams tackles in the playoff victory vs. Kansas City (1/16).

2014 (16/2, 3/1)

- Played in all 16 regular-season games with two starts and rushed 28 times for 89 yards (3.2 avg.) and one touchdown. Also caught two passes for 8 yards (4.0 avg.).
- Was a strong contributor on special teams, compiling six tackles, one blocked punt and one forced fumble on a kickoff - both leading to Patriots touchdowns.
- Appeared in all three playoff games with one start and rushed three times for 7 yards. Also caught one pass for 11 yards and made one special teams tackle.
- Played on special teams and was a reserve at running back in the win vs. Cincinnati (10/5), finishing with one rush for 3 yards and two special teams tackles. Forced a fumble on a kickoff that Kyle Arrington returned 9 yards for a touchdown.
- Made his first start of the season and the third start of his career at Green Bay (11/30), finishing with three carries for 17 yards and scoring on a 6-yard touchdown run.
- Blocked his first NFL punt in the win at San Diego (12/7) that led to a Patriots touchdown. It was the Patriots first blocked punt since 2010.
- Made his first career postseason start in the AFC Divisional win vs. Baltimore (1/10), carrying three times for seven yards, catching one pass for 11 yards and posting one special teams tackle.

2013 (12/2, 2/0)

- Played in 12 regular-season games with two starts and compiled 271 yards on 55 carries and three touchdowns.
 Also caught 21 passes for 152 yards.
- · Appeared as a reserve in both playoff games.
- Was inactive for four games the first two contests of the year and at Carolina (11/18) due to injury and was a healthy scratch vs. Cleveland (12/8).
- Made his season debut and first career start vs. Tampa Bay (9/22) and compiled 100 total yards on offense. Rushed three times for 51 yards, including a career-long 46-yard gain and caught five passes for 49 yards.
- Started and rushed eight times for 36 yards at N.Y. Jets (10/20) and his first touchdown of the season. Also caught one pass for 7 yards.
- Compiled 22 yards on eight rushes and a third-quarter touchdown vs. Miami (10/27). Also caught two passes for 7 yards.
- Led the team with 13 rushes for 58 yards and recorded a touchdown vs. Denver (11/24). Also caught one pass for 11 yards.

2012 (10/0, 2/0)

- Played in 10 regular-season games and missed four games due to an NFL suspension. Finished with 56 carries for 274 yards (4.9 avg.) and two touchdowns.
- · Appeared as a reserve in both playoff contests.
- Was inactive due to injury at St. Louis (10/28) and vs. NY Jets (10/21).
- Compiled 137 yards on 16 carries (8.6 avg.) and a touch-down for the first 100-yard rushing game of his career at Buffalo (9/30). Bolden and Stevan Ridley (106 yards) became the first Patriots running back duo to eclipse 100 yards rushing in the same game since Nov. 23, 1980, at the Baltimore Colts, when Don Calhoun (106) and Vagas Ferguson (100) each went over 100 yards rushing. Also caught one pass for 11 yards. Earned FedEx NFL Ground Player of the Week for his efforts. His 8.6 yard-per-carry average is tied for the third-highest ever in a single game for the Patriots among running backs with at least 15 rushing attempts.
- Gained 54 yards on 14 carries (3.9 avg) vs. Denver (10/7) as part of a rushing attack that eclipsed 200 yards in back-toback games for the first time since 1978.
- Rushed for 4 yards on two carries (2.0 avg.) including his first NFL touchdown at Baltimore (9/23).
- Made his NFL debut and rushed for 11 yards on five carries (2.2 avg.) in the season-opening win at Tennessee (9/9).

COLLEGE

- Finished career at Mississippi ranked second in school history in total touchdowns (33) and rushing touchdowns (27), third in all-purpose yards (3,681) and fourth in rushing yards (2,604).
- Played in 10 games with four starts as a senior in 2011, totaling 96 carries for 462 yards (4.8 avg.) and four touchdowns while serving as team captain.
- Earned Associated Press All-SEC Honorable Mention honors as a junior after playing in all 12 games with 11 starts and tying the school's single-season record for total touchdowns (17) and rushing touchdowns (14) and finishing fifth in the SEC in rushing (81.3 ypg).
- Appeared in all 13 games with eight starts as a sophomore, registering 129 carries for 614 yards (4.8 avg.) and four touchdowns and 20 receptions for 209 yards (10.5 avg.) and one touchdown.
- Played in all 13 games as a freshman, amassing 542 rushing yards, five rushing touchdowns and one receiving touchdown.

PERSONAL

- Bolden's grandfather, Frank Pitts, played 10 years in the NFL, as a receiver for the Chiefs, Browns and Raiders. He was with Kansas City for two Super Bowls, losing Super Bowl I and winning Super Bowl IV.
- Brandon and his wife, Arianna, have a son, Brycen and two daughters, Axelle and Aviana.

BRANDON BOLDEN **STATISTICS**

POS: RB HT: 5-11 WT: 220 LBS YEAR: 8TH ACQ: UFA (MIA)-19 COLLEGE: MISSISSIPPI BORN: 1/26/90

REGULAR SEASON OFFENSIVE STATISTICS —

				ŀ	Rushino	G			R	PECEIVIN	G	
Year	Team	G/S	NO	YDS	AVG	LG	TD	NO	YDS	AVG	LG	TD
2012	Patriots	10/0	56	274	4.9	27	2	2	11	5.5	11	0
2013	Patriots	12/2	55	271	4.9	46	3	21	152	7.2	18	0
2014	Patriots	16/2	28	89	3.2	17	1	2	8	4.0	4	0
2015	Patriots	15/2	63	207	3.3	14	0	19	180	9.5	63t	2
2016	Patriots	14/0	1	4	4.0	4	0	2	15	7.5	13	0
2017	Patriots	16/0	13	67	5.2	20	0	1	7	7.0	7	0
2018	Dolphins	16/0	8	91	11.4	54t	2	3	13	4.3	9	1
2019	Patriots	15/2	15	68	4.5	21	3	9	111	12.3	29	1
Totals -	- 8 Years	114/8	239	1,071	4.5	54t	11	59	497	8.4	63t	4

Additional Statistics: 1 Defensive Tackle (at IND 11/18/15); Special Teams Tackles (39): 2012 (6), 2013 (3), 2014 (6), 2015 (1), 2016 (4), 2017 (8), 2018 (6), 2019 (6); 4 Forced Fumbles on a Kickoff (vs. CIN 10/5/14), (at NYG 1/16/15), (vs. HOU 9/23/16), (at PHI 11/17/19); 3 Blocked Punts (at SD 12/7/14), (at GB 11/11/18), (vs. NYG 10/10/19); 1 Forced Fumble (at NYG 11/15/15). 2 Kickoff Returns for 35 yards (vs. PIT 9/8/19); 2 Kickoff Returns for 43 yards (at BUF 9/29/19); 1 Kickoff Return for 28 yards (vs. NYG 10/10/19). 1 Kickoff Return for 26 yards (at NYJ 10/21/19); 2 Kickoff Returns for 42 yards (vs. DAL 11/24/19). 2 Kickoff Returns for 42 yards, 1 Special Teams Tackle vs. Cleveland (10/27/19), 2 Kickoff Returns for 57 yards, 1 Special Teams Tackle at Baltimore (11/3/19), 1 Special Teams Tackle at Philadelphia (11/17/19); 1 Special Teams Tackle vs. DAL (11/24/19); 1 Kickoff Returns for 75 yards vs. Kansas City (12/8/19); 2 Kickoff Returns for 42 yards at Cincinnati (12/15/19); 3 Kickoff Returns for 75 yards vs. Buffalo (12/21/19); 1 Kickoff Return for 38 yards, 1 Special Teams Tackle vs. MIA (12/29/19).

POSTSEASON OFFENSIVE STATISTICS -

						F	ECEIVIN	G				
Year	Team	G/S	NO	YDS	AVG	LG	TD	NO	YDS	AVG	LG	TD
2012	Patriots	2/0	0	0	0.0	0	0	0	0	0.0	0	0
2013	Patriots	2/0	0	0	0.0	0	0	0	0	0.0	0	0
2014	Patriots	3/1	3	7	2.3	4	0	1	11	11.0	11	0
2015	Patriots	2/1	5	12	2.4	4	0	3	26	8.7	20	0
2016	Patriots	3/0	0	0	0.0	0	0	0	0	0.0	0	0
2017	Patriots	3/0	4	27	6.8	20	1	0	0	0.0	0	0
2019	Patriots	1/0	0	0	0.0	0	0	0	0	0.0	0	0
Totals	– 7 Years	16/2	12	46	3.8	20	1	4	37	9.3	20	0

Additional Statistics: Special Teams Tackles (6): 2014 (1), 2015 (2), 2016 (2).

BOLDEN'S CAREER GAME-BY-GAME

				S NO YDS AVG LGTD NO				KE	CEIVIN	16		11/18		indianapolis		L	ла мог	riay									
2012		OPPONENT	P/S	NO	YDS	AVG	LG	TD	NO	YDS	AVG	LG	TD	11/22	at	N.Y. Jets		0	id Not	Play							
09/09	at	Tennessee	p	5	11	2.2	9	0	-	-	-	-	-	12/02	at	Miami		0	id Not	Play							
09/16		Arizona	p	-	-	-	-	-	-	-	-	-	-	12/10		Houston	р	2	11	5.5	6	0		-		-	-
09/23	at	Baltimore	p	2	4	2.0	2t	1	-	-	-	-	-	12/16		San Francisco	p		-	-	-	-		-		-	-
09/30	at	Buffalo	p	16	137	8.6	27	1	1	11	11.0	11	0	12/23	at	Jacksonville	р	5	3	0.6	4	0					-
10/07		Denver	p	14	54	3.9	24	0	1	0	0.0	0	0	12/30		Miami	D	6	26	4.3	24	0					
10/14	at	Seattle	p	6	28	4.7	13	0	-	-	-	-	-	2012 To	otal	ls	10/0	56	274	4.9	27	2	2	11	5.5	11	0
10/21		N.Y. Jets		- I	nactive	9								01/13		Houston	D		-	-		-					-
10/28	at	St. Louis		- I	nactive	9								01/20		Baltimore	D		_	_							
11/11		Buffalo		0	id Not	Play								2012 P	ost			0	0	0.0	0	0	0	0	0.0	0	0

					1	RUSHII	NG			RE	CEIVI	NG							R	RUSHII	VG			RE	CEIVIN	IG	
2013		OPPONENT	P/S	NO	YDS	AVG	LG	TD	NO	YDS			TD	2016	;	OPPONENT	P/S	NO	YDS	AVG	LG	TD	NO	YDS	AVG	LG	TD
09/08	at	Buffalo		Ir	nactiv	e								09/11	at	Arizona	p	1	4	4.0	4	0	-	-	-		-
09/12		N.Y. Jets		Ir	nactiv	e								09/18		Miami	p		-	-	-	-	-	-	-		-
09/22		Tampa Bay	S	3	51	17.0	46	0	5	49	9.8	17	0	09/22		Houston	p	-	-	-	-	-	-		-	-	
09/29		Atlanta	p	6	17	2.8	8	0	1	-5	-5.0	-5	0	10/02		Buffalo	p	-	-	-	-	-	2	15	7.5	13	0
10/06	at	Cincinnati	p	5	24	4.8	12	0	6	40	6.7	14	0	10/09	at	Cleveland			nactive								
10/13		New Orleans	p	5	19	3.8	12	0	2	9	4.5	5	0	10/16		Cincinnati		- 1	nactive	9							
	at	N.Y. Jets	S	8	36	4.5	9	1	1	7	7.0	7	0	10/23		Pittsburgh	p	-	-	-	-	-	-	-	-	-	-
10/27		Miami	p	8	22	2.8	8	1	2	7	3.5	5	0	10/30	at	Buffalo	p	-	-	-	-	-	-	-	-	-	-
11/03		Pittsburgh	p	3	36	12.0	14	0	-	-	-	-	-	11/13		Seattle	p	-	-	-	-	-	-	-	-	-	- 1
11/18	at	Carolina	p		nactiv									11/20	at	San Francisco		-	-	-	-	-	-	-	-	-	-
11/24		Denver	p	13	58	4.5	33	1	1	11	11.0	11	0	11/27	at	N.Y. Jets	p	-	-	-	-	-	-	-	-	-	-
12/01	at	Houston	p	3	2	0.7	1	0	1	18	18.0	18	0	12/04		L.A. Rams	p	-	-	-	-	-	-	-	-	-	-
12/08		Cleveland		II	nactiv	е								12/12		Baltimore	p	-	-	-	-	-	-	-	-	-	-
12/15	at at	Miami	p	1	-	-	-	0	-	- 40	- 0.0	12	0	12/18	at	Denver	p	-	-	-	-	-	-	-	-	-	-
12/22 12/29	аt	Baltimore Buffalo	p	- 1	6	6.0	6	U	2	16	8.0	IZ	U	12/24		N.Y. Jets	p	-	-	-	-	-	-	-	-	-	-
	T-4-		p		274	4.0	40		24	452	7.2	40	0	01/01		Miami	p		4	4.0	1	0	2	45	7.5	42	0
2013 1 01/11	Iota		12/2	. 55	271	4.9	46	3	21	152	7.2	18	U	2016 01/14	IOta		14/0 D	1	4	4.0	4	U	2	15	7.5	13	U
	a.t	Indianapolis	p	-	-	-	-	-		-	-	-	-	01/14		Houston		-	-		-	-	-	-	-	-	-
		Denver	p 2/0	0	0	0.0	0	0	0	0	0.0	0	0	02/05		Pittsburgh Atlanta	p	-	-		-	-	-	-	-	-	-
20131	PUSI	season	2/0	U	U	0.0	U	U	U	U	0.0	U	U			season	p 3/0	0	0	0.0	0	0	0	0	0.0	0	0
						RUSHII	NG			DI	CEIVI	NG		2010	FUSI	season	3/0	U	U	0.0	U	U	U	U	0.0	U	U
2014		OPPONENT	P/S	NO	YDS	AVG	LG	TD	NO	YDS		LG	TD						R	RUSHII	VG.			RF	CEIVIN	IG	
09/07	at	Miami	p	2	8	4.0	7	0	1	4	4.0	4	0	2017	,	OPPONENT	P/S	NO	YDS	AVG	LG	TD	NO		AVG	LG	TD
09/14		Minnesota	р	4	0	0.0	2	0	Ċ					09/07		Kansas City	p					٠.					٠.
09/21	uı	Oakland	р	2	4	2.0	3	0		_	_	_		09/17		New Orleans	p					_			_		
09/29	at	Kansas City	p	-				-		_		_		09/24		Houston	D				_		-				
10/05		Cincinnati	p	1	3	3.0	3	0		-	-	-		10/01		Carolina	p		-			-					
10/12	at	Buffalo	p	6	10	1.7	8	0		-	-	-		10/05	at	Tampa Bay	p				-	-	-				
10/16		N.Y. Jets	p	-	-	-		-	1	4	4.0	4	0	10/15	at	N.Y. Jets	p		-		-	-	-		-		
10/26		Chicago	р	-	-	-		-		-	-	-		10/22		Atlanta	р		-		-	-	-		-		
11/02		Denver	р	-	-	-		-		-	-	-		10/29		L.A. Chargers	р		-		-	-	-		-		
11/16	at	Indianapolis	р	-	-	-	-	-		-	-	-		11/12	at	Denver	р	2	1	0.5	2	0	-	-	-		-
11/23		Detroit	р	-	-	-		-		-	-	-	-	11/19	at	0akland	р	-	-		-	-	-		-	-	
11/30	at	Green Bay	S	3	17	5.7	12	1		-	-	-		11/26		Miami	p	-	-		-	-	-	-	-		-
12/07	at	San Diego	p	-	-	-	-	-	-	-	-	-	-	12/03	at	Buffalo	p	-	-	-	-	-	-	-	-	-	-
12/14		Miami	p	-	-	-	-	-	-	-	-	-	-	12/11	at	Miami	p	-	-	-	-	-	-	-	-	-	-
12/21	at	N.Y. Jets	p	5	32	6.4	17	0		-	-	-		12/17	at	Pittsburgh	p		-	-	-	-	-	-	-		-
12/28		Buffalo	S	5	15	3.0	7	0	-	-	-	-	-	12/24		Buffalo	p	2	20	10.0	12	0	-	-	-	-	-
2014	Total	s	16/2	28	89	3.2	17	1	2	8	4.0	4	0	12/31		N.Y. Jets	p	9	46	5.1	20	0	1	7	7.0	7	0
<i>0</i> 1/10		Baltimore	S	3	7	2.3	4	0	1	11	11.0	11	0	2017	Tota	ls	16/0		67	5.2	20	0	1	7	7.0	7	0
01/18		Indianapolis	p	-	-	-	-	-	-	-	-	-	-	01/13		Tennessee	p	4	27	6.8	20	1	-	-	-	-	-
02/01		Seattle	p	-	-	-	-	-		-	-	-		01/21		Jacksonville	p	-	-	-	-	-	-	-	-		-
2014	Post	season	3/1	3	7	2.3	4	0	1	11	11.0	11	0	02/04		Philadelphia	p	-	-	-	-	-	-	-	-	-	-
														2017	Post	season	3/0	4	27	6.8	20	1	0	0	0.0	0	0
						RUSHII					CEIVI																
2015			P/S		YDS	AVG	LG			YDS		LG	TD	2046		00000507	D/C			RUSHII					CEIVIN		
09/10		Pittsburgh	p	5	1	0.2	3	0	1		12.0	12	0	2018		OPPONENT	P/S	NU	YDS	AVG	LG	ľŪ	NO	YDS	AVG	LG	TD
09/20	at	Buffalo	p	1	1	1.0	1	0	1	2	2.0	2	0	09/09		Tennessee	p	-	-	-	-	•	-	-	-	-	-
09/27	a.t	Jacksonville	p	-		-	-	-	-	-	-	-	-	09/16		N.Y. Jets	p	-	-	-	-	-	-	-	-	-	-
10/11	at at	Dallas	p	-	-	-	-	-	-	-	-	-	-	09/23		Oakland	p	-	-	-	-	-	-	-	-	-	-
10/18	dl	Indianapolis N.Y. Jets	p	-		naction		-	-		-		-	09/30				-	-	-	-	-	-	-	-	-	-
10/25 10/29		N.Y. Jets Miami	n		ı	nactive								10/07 10/14	ďί	Cincinnati	p	-	-	-	-	-	-	-	-	-	-
11/08			p	1	12	12.0	12	0	3	27	9.0	- 18t	1	10/14		Chicago Detroit	p	-	-	-	-	-	-	-	-	-	-
11/15	at	Washington N.V. Giants	p	1	-3	-3.0	-3	0	3	21	9.0	101	- 1	10/21	2+		p	-	-	-	-	-	-	-	-	-	-
11/23	at	N.Y. Giants Buffalo	p D	4	-3 15	3.8	-3 7	0	-	-	-		-	11/04	at	Houston N.Y. Jets	p D	-	-	-		-	-		-	-	-
11/23	at	Denver		4	11	2.8	9	0	4	0.0	21.0	63t	1	11/11	at	Green Bay	p D	-	-	-	-	Ī	-	-	-	-	-
12/06	dl		p	3	22	7.3	14	0	1	2	2.0	2	0	11/11	at			-	-	-	-	Ī	-	-	-	-	-
12/06	at	Philadelphia Houston	p p	16	51	3.2	12	0	- 1		4.0	_	U	12/02	dl	Indianapolis Buffalo	p p	1	10	10.0	10	0	-	-	-	-	-
12/13	αι	Tennessee	S	10	36	3.6	10	0	2	18	9.0	12	0	12/02		New England		2		30.0	54t	2	1	0	0.0	0	0
12/27	at	N.Y. Jets	S	9	30	3.3	13	0	5	30	6.0	14	0	12/05	at	Minnesota	b	1	12	12.0	12	0	- 1	U	0.0	U	U
01/03		Miami	D D	9	31	3.4	10	0	2	5	2.5	6	0	12/10	αι	Jacksonville	b	4	9	2.3	7	0	1	4	4.0	4t	1
2015			15/2		207	3.3	14	0	19	180	9.5	63t	2	12/23	at	Buffalo	D	-1	-	2.5		-	1	9	9.0	9	
01/16	·otd	Kansas City	5		-31	٠.٠	-		1	-3	-3	-3	0	2018			16/0	8 (91	11.4	54t	2	3	13	4.3	9	1
	at	Denver	D	5	12	2.4	4	0	2	29	14.5	20	0	2010	1310		13/0		٥.		J-71	-	,		7.3	,	•
		season	2/1	5	12	2.7	4	0	3	26	87	20	0														

																				•	•						
					F	RUSHIN	G			RE	CEIVI	NG							F	RUSHII	NG			RE	CEIVI	NG	
2014			P/S	NO	YDS	AVG		TD	NO		AVG	LG	TD	2017		OPPONENT	P/S	NO	YDS	AVG	LG	TD	NO	YDS	AVG	LG	TD
<i>0</i> 9/07 a		Miami	p	2	8	4.0	7	0	1	4	4.0	4	0	09/07		Kansas City	p	-	-	-	-	-	-	-	-	-	-
	at	Minnesota	p	4	0	0.0	2	0	-	-	-	-	-	09/17	at	New Orleans	p	-	-	-	-	-	-	-	-	-	-
09/21		0akland	p	2	4	2.0	3	0	-	-	-	-	-	09/24		Houston	p	-	-	-	-	-	-	-	-	-	-
09/29 a	at	Kansas City	p	-	-	-	-	-	-	-	-	-	-	10/01		Carolina	p	-	-	-	-	-	-	-	-	-	-
10/05		Cincinnati	p	1	3	3.0	3	0	-	-	-	-	-	10/05		Tampa Bay	p	-	-	-	-	-	-	-	-	-	-
	at	Buffalo	p	6	10	1.7	8	0	-	-	-	-	-	10/15	at	N.Y. Jets	p	-	-	-	-	-	-	-	-	-	-
10/16		N.Y. Jets	p	-	-	-	-	-	1	4	4.0	4	0	10/22		Atlanta	p	-	-	-	-	-	-	-	-	-	-
10/26		Chicago	p	-	-	-	-	-	-	-	-	-	-	10/29		L.A. Chargers		-	-		-	-	-	-	-	-	-
11/02		Denver	p	-	-	-	-	-	-	-	-	-	-	11/12	at	Denver	p	2	1	0.5	2	0	-	-	-	-	-
	at	Indianapolis	p	-	-	-	-	-	-	-	-	-	-	11/19	at	0akland	p	-	-	-	-	-	-	-	-	-	-
11/23		Detroit	p	-	-	-	-	:	-	-	-	-	-	11/26		Miami	p	-	-	-	-	-	-	-	-	-	-
		Green Bay	S	3	17	5.7	12	1	-	-	-	-		12/03		Buffalo	p		-	-	-	-	-		-	-	-
	at	San Diego	p	-	-	-	-	-	-	-	-	-	-	12/11	at	Miami	p	-	-	-	-	-	-	-	-	-	-
12/14		Miami	p		-	-	47		-	-	-	-	-	12/17	at	Pittsburgh	p	-	-	-	- 42	-	-	-	-	-	-
	at	N.Y. Jets	p	5	32	6.4	17	0	-	-	-	-		12/24		Buffalo	p	2	20	10.0	12	0	-		-	7	-
12/28		Buffalo	S	5	15	3.0	7	0	-		4 0		-	12/31	٠.	N.Y. Jets	p	9	46	5.1	20	0	1	7	7.0		0
2014 To	ital		16/2		89	3.2	17 4	1	2 1	8	4.0	4	0	2017	Iota		16/0	13 4	67	5.2	20	0	1	7	7.0	7	0
01/10		Baltimore	S	3	1	2.3	4	0	1	11	11.0	11	U	01/13		Tennessee	p	4	27	6.8	20	1	-	-	-	-	-
01/18		Indianapolis	p	-	-	-	-	•	-	-	-	-		01/21		Jacksonville	p	-	-	-	-	-	-		-	-	-
02/01 2014 P d		Seattle	p 3/1	3	7	2.3	4	0	1	- 11	11.0	11	0	02/04	Dool	Philadelphia	р 3/0	4	27	6.8	20	1	0	0	0.0	0	0
2014 PO	วรเร	season	3/1	3		2.3	4	U	'	"	11.0	"	U	2017	PUSI	season	3/0	4	21	0.0	20	'	U	U	0.0	U	U
					ı	RUSHIN	G			RE	CEIVI	NG							ı	RUSHII	NG			RE	CEIVI	NG	
2015		OPPONENT	P/S	NO	YDS	AVG		TD	NO		AVG	LG	TD	2018		OPPONENT	P/S	NO	YDS	AVG		TD	NO	YDS	AVG	LG	TD
09/10		Pittsburgh	D	5	1	0.2	3	0	1	12	12.0	12	0	09/09		Tennessee	р		-	-	-	-	-		-	-	-
09/20 a	at	Buffalo	D	1	1	1.0	1	0	1	2	2.0	2	0	09/16		N.Y. Jets	р		-	-	-	-	-		-	-	-
09/27		Jacksonville	p		-	-				-				09/23		Oakland	p		-	-	-				-		-
10/11 a	at	Dallas	p		-	-				-				09/30	at	New England	р		-	-	-				-		-
			р		-	-					-	-		10/07	at	Cincinnati	р		-	-	-		-		-	-	-
10/25		N.Y. Jets			li	nactive								10/14		Chicago	р		-	-	-				-		-
10/29		Miami	р	-	-	-	-			-	-	-		10/21		Detroit	р		-	-	-	-	-		-	-	-
11/08		Washington	p	1	12	12.0	12	0	3	27	9.0	18t	1	10/25	at	Houston	p	-	-	-	-	-	-		-	-	-
11/15 a	at	N.Y. Giants	p	1	-3	-3.0	-3	0	-	-	-	-		11/04		N.Y. Jets	p	-	-	-	-	-	-		-	-	-
11/23		Buffalo	p	4	15	3.8	7	0	-	-	-	-		11/11	at	Green Bay	p	-	-	-	-	-	-		-	-	-
11/29 a	at	Denver	p	4	11	2.8	9	0	4	84	21.0	63t	1	11/25	at	Indianapolis	p	-	-	-	-	-	-		-	-	-
12/06		Philadelphia	p	3	22	7.3	14	0	1	2	2.0	2	0	12/02		Buffalo	p	1	10	10.0	10	0	-	-	-	-	-
12/13 a	at	Houston	p	16	51	3.2	12	0	-	-	-	-	-	12/09		New England	p	2	60	30.0	54t	2	1	0	0.0	0	0
12/20		Tennessee	S	10	36	3.6	10	0	2	18	9.0	12	0	12/16	at	Minnesota	p	1	12	12.0	12	0	-	-	-	-	-
12/27 a	at	N.Y. Jets	S	9	30	3.3	13	0	5	30	6.0	14	0	12/23		Jacksonville	p	4	9	2.3	7	0	1	4	4.0	4t	1
01/03 a		Miami	p	9	31	3.4	10	0	2	5	2.5	6	0	12/30		Buffalo	p	-	-	-	-	-	1	9	9.0	9	-
2015 To	tal		15/2	63	207	3.3	14	0	19	180	9.5	63t	2	2018	Tota	ıls	16/0	8	91	11.4	54t	2	3	13	4.3	9	1
01/16 01/24 a		Kansas City Denver	S	5	12	2.4	4	0	1	-3 29	-3 14.5	-3 20	0							RUSHII	uc.			DE	CEIVI	uc.	
2015 Pd			2/1	5	12	2.4	4	0	3	26	8.7	20	0	2019		OPPONENT	P/S	NO	YDS	AVG		TD	NO		AVG	LG	TD
				_				_	_					09/08		Pittsburgh	р	1	7	7.0	7	0					
					F	RUSHIN	G			RE	CEIVI	NG		09/15	at	Miami			li	nactive	е						
2016		OPPONENT	P/S	NO	YDS	AVG	LG	TD	NO	YDS	AVG	LG	TD	09/22		N.Y. Jets	S	2	-2	-1.0	3	0	2	21	10.5	11	0
09/11 a	at	Arizona	р	1	4	4.0	4	0	-	-	-	-		09/29	at	Buffalo	р	1	4	4.0	4t	1	-		-	-	-
09/18		Miami	р	-	-	-	-		-	-	-	-	-	10/06	at	Washington	p	5	13	2.6	5	0	1	29	29.0	29t	1
09/22		Houston	р		-	-		-	-	-	-	-	-	10/10		N.Y. Giants	p	3	23	7.7	21	1	2	22	22.0	22	0
10/02		Buffalo	p	-	-	-	-		2	15	7.5	13	0	10/21	at	N.Y. Jets	p	1	2	2.0	2	0	4	39	9.8	28	0
10/09 a	at	Cleveland			li	nactive								10/27		Cleveland	p	-	-	-	-		-	-	-	-	-
10/16		Cincinnati			li	nactive								11/03	at	Baltimore	p	-		-		-	-		-	-	
10/23 a	at	Pittsburgh	p	-	-	-	-	-	-	-	-			11/17	at	Philadelphia	S	-		-		-	-		-	-	
10/30 a	at	Buffalo	p	-	-	-	-		-	-	-		-	11/24		Dallas	p	1	11	11.0	11	0	-	-	-	-	-
11/13		Seattle	р	-	-	-	-		-	-	-		-	12/01	at	Houston	p	-	-	-	-		-	-	-	-	-
11/20 a	at	San Francisco	р	-	-	-	-		-	-	-		-	12/08		Kansas City	p	1	10	10.0	10t	1	-	-	-	-	-
11/27 a	at	N.Y. Jets	p	-	-	-	-	-	-	-	-			12/15	at	Cincinnati	p	-		-		-	-		-	-	
12/04		L.A. Rams	p	-	-	-	-	-	-	-	-			12/21		Buffalo	p	-		-		-	-		-	-	
12/12		Baltimore	p	-	-	-	-	-	-	-	-	-	-	12/29		Miami	p	-	-	-	-	-	-	-	-	-	-
12/18 a	at	Denver	p	-	-	-	-	-	-	-	-			2019	Tota	ıls	15/2	15	68	4.5	21	3	9	111	12.3	29t	1
12/24		N.Y. Jets	p	-	-	-	-	-	-	-	-	-	-	01/04		Tennessee	p	-	-	-	-		-	-	-	-	-
01/01 a		Miami	p	-	-	-	-	-	-	-		-	-	2019	Pos	tseason	1/0	0	0	0.0	0	0	0	0	0.0	0	0
2016 To	tal		14/0	1	4	4.0	4	0	2	15	7.5	13	0														
01/14		Houston	p	-	-	-	-	-	-	-	-	-	-														
01/22 02/05		Pittsburgh Atlanta	p	-	-	-	-	-	-	-	-	-	-														
02/05 2016 Po			p 3/0	0	0	0.0	0	0	0	0	0.0	0	0														
2010 PG	วรเร	oca50II	3/0	U	U	U.U	U	U	U	U	U.U	U	U														



TOM **Brady**

🦈 **12** | QUARTERBACK

HT: 6-4 | WT: 225 | Born: 8/3/1977 | Exp. (NFL/Patriots): 21/21 GP/GS (Playoffs): 285/283 (41/41) | Acq: D6-00 (199th) College: Michigan | Hometown: San Mateo, Calif.

PRO BOWLS: 01, 04, 05, 07, 09, 10, 11, 12, 13, 14, 15, 16, 17, 18

SUPER BOWLS: 01, 03, 04, 14, 16, 18

CAREER TRANSACTIONS

Tom Brady was drafted by the New England Patriots in the sixth round (199th overall) of the 2000 NFL Draft.

CAREER HIGHLIGHTS

- Brady is an 18-time Patriots team captain, elected to the position by his teammates every season since 2002.
- Three-time NFL MVP (2007, 2010 & 2017), tied with Jim Brown, Brett Favre and Johnny Unitas for second-most alltime to Pevton Manning's five.
- Brady won his third career NFL Most Valuable Player Award in 2017, becoming the oldest player in NFL history to win the award at age 40.
- Brady's 249 career wins combined in the regular season and playoffs are the most all time by an NFL player. He surpassed Peyton Manning (200) in New England's win vs. L.A. Rams (12/4/16) to become the NFL's all-time winningest quarterback.
- His 219 regular-season wins are also most in NFL history. He passed Brett Favre and Peyton Manning with his 187th career regular-season win in the victory at N.Y. Jets (10/15/17).
- Brady's 121 career regular-season wins at home and 98 victories on the road are also NFL records.
- Brady is the first quarterback in NFL history to lead his team to six Super Bowl wins, surpassing Terry Bradshaw
 (4) and Joe Montana (4).
- The Patriots have qualified for 11 Super Bowls in franchise history, nine with Brady at the helm. His nine Super Bowl appearances are more than Dallas (8), Denver (8) and Pittsburgh (8) have played in during the Super Bowl era.
- Surpassed Charles Haley (5) with his sixth Super Bowl win in 2018 and holds 15 other Super Bowl records.
- Brady owns four Pete Rozelle Awards as Super Bowl MVP (XXXVI, XXXVIII, XLIX and LI) and is the first player in Super Bowl history to earn four MVP awards, one more than Pro Football Hall of Famer Joe Montana (3).
- Brady is the all-time leader in Super Bowl passing yards (2,838), completions (256), touchdown passes (18) and starts (9) by a quarterback. His 13 conference title game starts and nine conference championships are the most of any starting quarterback in the Super Bowl era.
- Brady is 30-11 (.732) in the playoffs, the most playoff wins in NFL history by a starting quarterback. His 41 postseason appearances are also most in NFL history.
- Holds all-time postseason records for starts by a quarterback (41), appearances (41) wins (30), passing yards (11.388), completions (1.025), touchdowns (73), multi-TD

BRADY CAREER NOTES

- Tom Brady has quarterbacked the Patriots to victories in 219 of his 283 career regular-season starts, the most wins all time and the most with a single team.
- Brady finished the 2019 season with 4,067 passing yards, marking the 11th time in his career that he has reached 4,000 passing yards. He joined Drew Brees (12), Peyton Manning (14) and Philip Rivers (11) as the only players to have at least 10 seasons with 4,000 passing vards.
- Tom Brady earned his 17th division championship in 2019, an NFL record. Peyton Manning is second with 12 division titles.
- Since entering the NFL in 2000, Brady's teams have reached 12 regular-season wins in 13 different seasons, the most all-time.
- Tom Brady (74,571) became the fourth NFL player to reach 70,000 passing yards in 2018.
- Brady's 6,377 career completions are second-most all time in the regular season.

VIDEO FEATURES

 Tom discusses the 15-year anniversary of the organization's first Super Bowl title in 2001 in a sit-down interview on this episode of "All Access."

passing games (23) and 300-yard passing games (16).

- The 2019 AFC East title marked Brady's 17th career division title, most in NFL history. Peyton Manning is second with 12. His 11 consecutive division titles (2009-19) are also an NFL record.
- His 15 career appearances in a Divisional Playoff game surpassed Jerry Rice's previous record of 13, while his 10 three-touchdown games in the postseason moved him past Joe Montana for the most three-touchdown playoff games since the 1970 merger.
- Brady's regular-season touchdown-to-interception ratio (3.02) ranks third in NFL history among all players with 2,000 or more passing attempts.
- Brady has been elected to the Pro Bowl a team-record 14 times (including 10 straight from 2009-18) in his career (2001, 04-05, 07, 2009-18). He joins Tony Gonzalez (14), Peyton Manning (14), Bruce Matthews (14) and Merlin Olsen (14) as the only NFL players with at least 14 Pro Bowl booths.
- Won an NFL-record 31 consecutive home games from 2006-11.

SINGLE-GAME CAREER HIGHS

REGULAR SEASON:

Attempts: 65 vs. San Francisco (12/16/12)

Completions: 39 vs. Buffalo (9/14/09)

vs. Kansas City (9/22/02)

Long: 99t at Miami (9/12/11)

Yards: 517 at Miami (9/12/11)

Pct. (min. 20 att.): .885 vs. Jacksonville (12/27/09)

Touchdowns: 6 at Miami (10/21/07)

vs. Tennessee (10/18/09)

Rating: 158.3 at Detroit (11/25/10)

at Miami (10/21/07)

- 2019 marked his 20th season with the Patriots, the most seasons with one team by an NFL quarterback. He joined Darrell Green (20-Washington), Jackie Slater (20-L.A. Rams) and Jason Hanson (21-Detroit) as the only players in NFL history with at least 20 seasons with one team.
- Posted an NFL single-season touchdown-to -interception ratio record of 14.00 in 2016 by throwing 28 touchdowns and only two interceptions.
- Brady has led the league in touchdown passes four times in his career (2002, 07, 10, 15), tied with Drew Brees, Len Dawson, Brett Favre, Peyton Manning, Johnny Unitas and Steve Young for most seasons leading the league in that category.
- Has amassed 92 300-yard passing games in the regular season, third all-time behind Drew Brees (120) and Peyton Manning (93).
- Has thrown 541 regular-season career touchdown passes, second all-time in NFL history.
- Through 2019, has 85,959 total passing yards (regular season and playoffs combined) in his career, most in NFL history.
- Has 614 career touchdown passes combined in the regular season and playoffs, which is the most in NFL history.

EXTRA POINTS

- When he was just four years old, Tom attended the 1981 NFC Championship Game with his father. He was in the stands at Candlestick Park when Joe Montana found Dwight Clark for "The Catch" that sent the 49ers to the Super Bowl.
- Brady was drafted in the 18th round of the 1995 Major League Baseball draft as a catcher by the Montreal Expos.
- Brady has been a consistent supporter of the Best Buddies program. Most recently, he served as an honorary chairman of the Best Buddies Challenge, participating in a flag football game in Boston and a bike ride on Cape Cod.
- In 2013, Tom opened TB12 Sports Therapy Center at Patriot Place, designed to bring his method of training to athletes of every age who aspire to be the best athletes they can be.
- Has amassed eight 50-point games in his career, most in NFL history:
- 52 vs. Washington (10/28/07)
 - 56 vs. Buffalo (11/18/07)
 - 59 vs. Tennessee (10/18/09)
 - 52 at Buffalo (9/30/12)
 - 59 vs. Indianapolis (11/18/12)
 - 55 vs. Pittsburgh (11/3/13)
 - 51 vs. Chicago (10/26/14)
 51 vs. Jacksonville (9/27/15)
- Became the fourth player in NFL history to reach 70,000 career regular-season passing yards in 2018.
- Brady won 76 of his first 100 regular season starts, tying Roger Staubach's mark for most victories by a quarterback in his first 100 starts during the Super Bowl Era (since 1966).
- Brady is the only quarterback in NFL history to start and win three Super Bowls before his 28th birthday, having quarterbacked the Patriots to victories in Super Bowl XXX-VI when he was 24 years old, Super Bowl XXXVIII (26) and

ALL-TIME LEADER IN TD/INT RATIO

Over his regular season career, Tom Brady has thrown 3.02 times more touchdowns than interceptions. His touchdown-to-interception ratio is the third best in NFL history among all players with 2,000 or more passing attempts.

ALL-TIME NFL LEADERS / TOUCHDOWN-TO-INTERCEPTION RATIO

PLAYER	TEAM(S)	YEARS	GP	TD	INT	RATIO
Aaron Rodgers	Green Bay	2005-2019	181	364	84	4.33
Russell Wilson	Seattle	2012-2019	128	227	68	3.34
Tom Brady	New England	2000-2019	285	541	179	3.02
Carson Wentz	Philadelphia	2016-2019	56	97	35	2.77
Dak Prescott	Dallas	2016-2019	64	97	36	2.69
Drew Brees	SD/NO	2001-2019	275	547	237	2.31
Derek Carr	Oakland	2014-2019	94	143	62	2.31
Matt Ryan	Atlanta	2008-2019	189	321	147	2.18
Kirk Cousins	WAS/MIN	2012-2019	93	155	71	2.18
Steve Young	TB/SF	1985-1999	169	232	107	2.17
Peyton Manning	IND/DEN	1998-2015	266	539	251	2.15
Tony Romo	Dallas	2004-2016	156	248	117	2.12
Andrew Luck	Indianapolis	2012-2018	86	171	83	2.06
NOTE: Minimum 2 000) career passing attempts	Regular season only	,			

HONORS & AWARDS

2019: Team Captain

2018: AFC Pro Bowl, Team Captain

2017: AFC Pro Bowl, Associated Press Most Valuable Player, Associated Press All-Pro: First Team, Pro Football Writers Association Most Valuable Player, Pro Football Writers Association All-NFL Team, Sports Illustrated Most Valuable Player, Sporting News Offensive Player of the Year, Sporting News All-Pro, AFC Offensive Player of the Month (November), AFC Offensive Player of the Week (Wk. 2, 3 & 10), Team Captain

2016: Super Bowl LI MVP, AFC Pro Bowl, Associated Press All-Pro: Second Team, Sporting News Offensive Player of the Year, Sporting News All Pro First Team, Pro Football Writers Association All-AFC Team, AFC Offensive Player of the Week (Wk. 5 and 11), AFC Offensive Player of the Month (October), Team Captain

2015: Pro Bowl, AFC Offensive Player of the Month (September), AFC Offensive Player of the Week (Wk. 8), Team Captain

2014: Super Bowl XLIX MVP, NFL Pro Bowl, Pro Football Writers Association All-AFC Team, AFC Offensive Player of the Month (October), Team Captain

2013: NFL Pro Bowl, AFC Offensive Player of the Week (Wk. 12), Team Captain

2012: AFC Pro Bowl, AFC Offensive Player of the Week (Wk. 4, 8 & 14), FedEx Air NFL Player of the Week (Wk. 4), Team Captain

2011: AFC Pro Bowl, AFC Offensive Player of the Month (November), AFC Offensive Player of the Month (December/January), AFC Offensive Player of the Week (Wk. 1, 2 & 16), FedEx Air NFL Player of the Week (Wk. 1), Team Captain

2010: AFC Pro Bowl, Associated Press Most Valuable Player (unanimous selection), Associated Press Offensive Player of the Year, Associated Press All-Pro: First Team, Sporting News Offensive Player of the Year, Sporting News All-Pro, Pro Football Weekly Most Valuable Player, Pro Football Weekly/PFWA All-NFL Team, Peter King's SI.com Most Valuable Player, Peter King's SI.com Offensive Player of the Year, Peter King's SI.com All-Pro Offensive Team, AFC Offensive Player of the Month (Dec./Jan.), AFC Offensive Player of the Week (Wk. 12 & 13), FedEx Air NFL Player of the Week (Wk. 14), Team Captain

Super Bowl XXXIX (27).

- Brady led a game-winning drive to break a tie or take the lead in the fourth quarter of each of the Patriots six Super Bowl victories, becoming the only quarterback in NFL history to lead six game-winning drives in the Super Bowl.
- Brady won his first 10 playoff games, setting an NFL record for the most consecutive playoff wins.
- Brady (24 years, 184 days old) was voted MVP of Super Bowl XXXVI and was the third-youngest player to earn the honor (Marcus Allen, 23 years and 301 days at Super Bowl XVIII and Lynn Swann, 23 years, 316 days at Super Bowl X).
- Brady threw for 53 yards on the Patriots game-winning drive in Super Bowl XXXVI, completing five of his eight passes. Two of his pass attempts he spiked to kill the game clock. With just 1:21 remaining, he moved the Patriots into field goal range without the benefit of timeouts.

2009: AFC Pro Bowl, AFC Offensive Player of the Month (October), AFC Offensive Player of the Week (Wk. 1, 6 & 16), Associated Press Comeback Player of the Year, Team Captain

2007: AFC Pro Bowl, Associated Press NFL Most Valuable Player, Associated Press All-Pro: First Team, Associated Press Male Athlete of the Year, Associated Press NFL Offensive Player of the Year, Sporting News Sportsman of the Year, Sporting News NFL Player of the Year, NFL MVP -- Pro Football Weekly/PFWA, USA Today, Dallas Morning News, Fort Worth Star-Telegram, San Francisco Chronicle, NFL Alumni Quarterback of the Year, NFL 101 Award: AFC Offensive Player of the Month (Sept. & Oct.), AFC Offensive Player of the Week (Wk. 3, 6, 7, 14 and 17), FedEx Air NFL Player of the Week (Wk. 5, 7, 11 and 17), Team Captain

2006: FedEx Air NFL Player of the Week (Wk. 8), Peter King's SI.com Offensive Player of the Week (Wk. 13), Team Captain

2005: AFC Pro Bowl, Associated Press All-Pro: Second Team, *Sports Illustrated* Sportsman of the Year, FedEx Express NFL Player of the Year Finalist, AFC Offensive Player of the Week (Wk. 5), *Pro Football Weekly* Offensive Player of the Week (Wk. 5), Vic Carucci's All-Vic Team – NFL.com, Team Captain

2004: AFC Pro Bowl, *Sporting News* Sportsman of the Year, *Sports Illustrated* NFL Player of the Year, Monday Night Football Hungriest Player Award (Wk. 9), Team Captain

2003: Super Bowl XXXVIII MVP, NFL MVP – Dallas Morning News and Sl.com, NFL.com FedEx Air Player of the Week (Wk. 9 & Wk. 17), AFC Offensive Player of the Week (Wk. 9 & Wk. 17), Monday Night Football Hungriest Player Award (Wk. 9), USA Today's All-Joe Team, Team Captain

2002: AFC Offensive Player of the Week (Wk. 1 & Wk. 9), Monday Night Football Horse Trailer Player of the Game (Wk. 1), Team Captain

2001: Super Bowl XXXVI MVP, AFC Pro Bowl, All Terry Team (Fox's Terry Bradshaw), AFC Offensive Player of the Week (Wk. 5 & Wk. 11), Miller Lite NFL Player of the Week (Wk. 12), Patriots Miller Lite Player of the Week (Wk. 5 & Wk. 12), Shaw's 12th Player Award

- Brady completed 13-of-15 passes for 124 yards and two touchdowns in the fourth quarter of Super Bowl XLIX vs.
 Seattle to rally the Patriots from a 10-point deficit.
- Brady led New England back from a Super Bowl record 25-point second-half deficit in Super Bowl LI vs. Atlanta, passing for 282 yards on 27-of-36 attempts and two touchdowns in the second half and overtime.
- With the win in Super Bowl LIII over the L.A. Rams, Brady earned his 237th career victory (regular season and playoffs), passing Adam Vinatieri for most overall wins in NFL history.

SEASONAL HIGHLIGHTS

- Led the Patriots to his 16th 11-win season as a starter and 13th 12-win season as a starter in 2019.
- · Secured an NFL-record 17th career division title and 11th

straight AFC East crown in 2019.

- Moved into second-place all-time in career regular-season touchdown passes with 541.
- Played his 20th season with the Patriots in 2019, joining Darrell Green (20-Washington), Jackie Slater (20-L.A. Rams) and Jason Hanson (21-Detroit) as the only players in NFL history with at least 20 seasons with one NFL team.
- Led the Patriots to his 15th 11-win season as a starter in 2018, the most in NFL history. Peyton Manning is second with 11 11-win seasons.
- Extended his NFL record with a 18th-winning season in 2019.
- Led the NFL in passing yards in 2017 for the third time in his career.
- In 2016, Brady set a new NFL record for touchdown-to-interception ratio (14.00), throwing only two interceptions on 432 pass attempts in the regular season.
- Brady set a career high in 2015 with 402 completions and his 36 touchdown passes led the NFL, marking the fourth time he led the league in touchdown passes in his career and making him the second QB in NFL history with four separate seasons of 35 or more touchdown passes.
- Brady threw his 484th overall touchdown with the Patriots in 2015, the most touchdowns with one team in NFL history.
- With 32 touchdown passes in 2017, Brady became one of five quarterbacks in NFL history with seven separate seasons of 30 or more touchdown passes.
- Finished 2011 with 5,235 passing yards and joined Peyton Manning (5,477 in 2013), Drew Brees (5,208 in 2016, 5,162 in 2013, 5,177 in 2012, 5,476 in 2011 and 5,069 in 2008), Patrick Mahomes (5,097 in 2018), Jameis Winston (5,109 in 2019), Dan Marino (5,084 in 1984) and Matthew Stafford (5,038 in 2011) as the only players in NFL history to reach 5,000 passing yards in a single season.
- In 2010, became the first player in NFL history to be unanimously selected as the Associated Press Most Valuable Player.
- Threw at least one touchdown pass in 52 straight regular-season games from 2010-2013. Brady's 52 straight games are second all time, behind Drew Brees (54).
- In 2007, Brady was named the NFL's Most Valuable Player, setting then-NFL records for most touchdown passes in a season (50) and the highest touchdown-interception differential (+42). His marks of most games with three or more touchdown passes (12), most touchdown passes in a month (20 in October 2007), and highest completion percentage in a game (92.9 percent on Jan. 12, 2008) are still NFL records. Brady's 117.2 passer rating in 2007 is the fourth highest of all-time, while his 4,806 passing yards were the third highest single-season total in league history up to that point.
- In addition to the NFL records Brady set in 2007, he also set Patriots franchise records for highest completion percentage in a season (68.9 percent), highest passer rating in a season (117.2), highest passer rating in a game (158.3 on Oct. 21, 2007) and most touchdown passes in a game (six on Oct. 21, 2007).
- In 2007, Brady contributed to the Patriots establishment

BRADY'S COMEBACKS

Tom Brady has engineered 59 career game-winning performances to lead his team to a victory from a fourth-quarter deficit or tie. He has accomplished the feat 46 times in the regular season and 13 times in the playoffs (including six times in the Super Bowl).

TOM BRADY'S GAME-WINNING PERFORMANCES (59)

	Time Remaining Passing Statistics										
Date	Opp.	Score	in Reg			Yds	TD		Final		
12/21/19		17-16	9:01	1	1	30	0	0	24-17		
02/03/19	LAR**		15:00	5	4	67	0	0	13-3		
01/20/19 at		17-21	7:45	20	11	147	0	0	37-31 ot		
11/04/18	GB	17-17	15:00	6	6	104	1	0	31-17		
10/14/18 01/21/18	KC Jax^	40-40 10-20	3:03 14:52	2 14	9	55 138	0	0	43-40 24-20		
	PIT	19-24	2:06	4	3	69	0	0	27-24		
09/24/17	HOU	28-33	2:24	7	5	75	1	0	36-33		
02/05/17	ATL**	9-28	15:00	27	21	246	1	0	34-28 ot		
11/27/16 at		13-17	10:17	15	10	132	1	0	22-17		
11/15/15 at	NYG	17-23	15:00	18	11	193	1	1	27-26		
10/25/15	NYJ	16-17	15:00	17	14	150	2	0	30-23		
02/01/15	SEA**		15:00	15	13	124	2	0	28-24		
01/10/15	BAL*	28-31	10:17	9	8	72	1	0	35-31		
12/21/14 at	NYJ	10-13	15:00	6	3	26	0	1	17-16		
12/07/14 at		13-14	15:00	8	7	112	1	0	23-14		
12/08/13	CLE	3-19	15:00	20	16	142	2	0	27-26		
12/01/13 at		21-24	15:00	12	8	87	0	0	34-31		
11/24/13	DEN	21-24	15:00	19	12	100	1	0	34-31 ot		
10/13/13	NO	23-27	1:13	5	7	70	1	0	30-27		
09/08/13 at		20-21	4:31	7	7	36	0	0	23-21		
10/21/12	NYJ	23-26 21-21	1:37	14	9	95 78	0	0	29-26 ot		
09/30/12 at 01/22/12	BUF BAL^	16-20	15:00 15:00	7 6	3	20	0	0	52-28		
12/24/11	MIA	17-17	15:00	10	8	120	0	0	23-20 27-24		
10/16/11	DAL	13-16	2:31	9	8	80	1	0	20-16		
12/19/10	GB	21-27	13:49	6	5	82	1	0	31-27		
11/25/10 at		24-24	15:00	5	5	86	2	0	45-24		
10/17/10	BAL	10-20	14:53	16	24	156	1	1	23-20 ot		
09/14/09	BUF	13-24	5:32	13	11	112	2	0	25-24		
12/29/07 at	NYG	23-28	15:00	12	8	130	1	0	38-35		
12/03/07 at	BAL	17-24	14:25	17	7	113	1	0	27-24		
11/25/07	PHI	24-28	15:00	16	11	109	0	0	31-28		
11/04/07 at	IND	10-20	9:42	10	8	144	2	0	24-20		
01/14/07 at	SD*	13-21	8:35	14	9	122	1	1	24-21		
12/03/06	DET	13-21	13:07	15	14	101	0	0	28-21		
11/26/06	CHI	10-10	14:46	7	6	98	1	0	17-13		
09/10/06	BUF	14-17	15:00	6	3	58	0	1	19-17		
11/13/05 at		15-16	2:53	2 4	2	76 69	1	0	23-16		
10/30/05 10/09/05 at	BUF	7-16 28-28	10:07 3:52	2	2	17	0	0	21-16 31-28		
09/25/05 at		10-13	3.52 14:19	12	12	167	0	0	23-20		
02/06/05	PHI**	14-14	15:00	4	2	33	0	0	24-21		
10/03/04 at		17-17	15:00	4	2	8	1	0	31-17		
02/01/04		29-29	1:08	5	4	47	Ö	0	32-29		
01/10/04	TEN*	14-14	15:00	11	6	27	0	0	17-14		
11/30/03 at		31-31	10:21	6	3	31	1	0	38-34		
11/23/03 at		13-20	3:11	14	10	133	1	0	23-20 ot		
11/03/03 at	DEN	23-26	2:51	4	5	58	1	0	30-26		
10/19/03 at	MIA	13-13	15:00	10	7	147	1	0	19-13 ot		
10/05/03	TEN	24-27	4:40	1	1	15	0	0	38-30		
12/29/02	MIA	13-24	4:59	13	8	69	1	0	27-24 ot		
11/10/02 at		19-30	5:16	14	9	116	2	0	33-30		
09/22/02	KC	38-38	0:00	5	4	46	0	0	41-38 ot		
02/03/02	STL**	17-17	1:21	8	5	53	0	0	20-17		
01/19/02	OAK*	3-13	15:00	27	20	138	0	0	16-13 ot		
12/16/01 at		6-9	5:57	13	9	116	0	0	12-9 ot		
12/02/01 at		14-16	15:00	7	6	56	0	0	17-16		
10/14/01	SD	16-26	8:48	18	13	130	1	0	29-26 ot		
Statistics ar Divisional P									ille .		

SINGLE SEASON YARDS MARK

Tom Brady finished 2011 with a career-high 5,235 passing yards and finished 2019 with one of 12 5,000-yard passing seasons in NFL history.

NFL SINGLE-SEASON PASSING YARDS LEADERS

Player	YEAR	ATT	COMP	YARDS
Peyton Manning	2013	659	450	5,477
Drew Brees	2011	657	468	5,476
Tom Brady	2011	611	401	5,235
Drew Brees	2016	673	471	5,208
Drew Brees	2012	670	422	5,177
Drew Brees	2013	650	446	5,162
Ben Roethlisberger	2018	675	452	5,189
Jameis Winston	2019	626	380	5,109
Patrick Mahomes	2018	580	383	5,097
Dan Marino	1984	564	362	5,084
Drew Brees	2008	635	413	5,069
Matthew Stafford	2011	663	421	5,038

ACTIVE QB WINNING PERCENTAGE

MINIMUM 32 STARTS (TWO FULL SEASONS), REGULAR SEASON ONLY

Player	Team	W	L	Τ	Pct.
Tom Brady	NE	219	64	0	.774
Russell Wilson	SEA	86	41	1	.676
Ben Roethlisberger	PIT	144	71	1	.669
Aaron Rodgers	GB	113	60	1	.652
Deshaun Watson	HOU	24	13	0	.649
Teddy Bridgewater	MIN/NO	22	12	0	.647

of several then-NFL single-season team records, including most points scored in a season (589), largest point differential in a season (+315) and most touchdowns in a season (75). The Patriots became the first team in NFL history to complete a 16-0 regular season and tied the league's single-season mark with 18 overall victories.

- Brady and receiver Randy Moss set an NFL single-season record in 2007 for most touchdown passes between a passer and a receiver (23), with Moss' 23 touchdown catches also setting a league record.
- Brady led the NFL with 28 touchdown passes in 2002 and became the first Patriot to lead the league in touchdown passes since Steve Grogan shared the lead with Cleveland's Brian Sipe (28) in 1979.
- Brady threw at least two touchdown passes in each of the first five games of the 2002 season, the first Patriot to accomplish that feat and the first Patriot to throw for at least two touchdowns in five straight games in a single season since Butch Songin (10/23/60—11/18/60).
- Brady was voted to the 2001 Pro Bowl and became just the second Patriots quarterback to receive the honor (Drew Bledsoe, 1994, 1996 and 1997).
- Brady completed over 70 percent of his passes in four consecutive games during the 2001 season and joined an exclusive club of quarterbacks who accomplished the feat. He joined Joe Montana (8 games, 1989), Troy Aikman (4, 1995), Steve Young (4, 1993) and Sammy Baugh (4, 1945). He repeated the accomplishment in 2007.

FINAL MINUTE HEROICS

Tom Brady has thrown game-winning touchdown passes in the final minute of the fourth quarter eight times in his career

TOM BRADY'S FINAL MINUTE, GAME-WIN-NING TOUCHDOWN PASSES

MINO TO CONTROLLO
11/10/02at Chicago*
11/3/03at Denver
12/3/07at Baltimore
9/14/09vs. Buffalo
10/16/11vs. Dallas
10/13/13vs. New Orleans
12/8/13vs. Cleveland
9/24/17vs. Houston

SEASONAL REVIEWS

to give New England a 36-33 win.

2019 (16/16, 1/1)

- · Named a co-captain for the 18th straight season.
- Started all 16 regular-season games and totaled 4,057 passing yards and 24 touchdowns. Led the team to his 13th 12-win season and became the fourth quarterback in NFL history with 11 4,000-yard passing seasons.

touchdown pass to Brandin Cooks with 23 seconds left

- Extended his NFL record by playing in a postseason game for the 17th season of his career and completed 20-of-37 passes for 209 yards in the AFC Wild Card loss vs. Tennessee (1/6).
- Extended his NFL records by winning an 11 consecutive division title and 17th overall.
- Started every game for the 16th season, tied with Peyton Manning for second-most for a quarterback, behind Brett Favre (17).
- Threw 20-plus touchdowns for the 17th time in his career, breaking the NFL record for seasons with 20-plus touchdown passes (Peyton Manning, 16).

- With 24 touchdown passes, set the record for most in a single season past his 42nd birthday.
- Moved past Brett Favre and Peyton Manning for most career regular-season passing yards, behind only Drew Brees. Finished the season with 74,571 career passing yards.
- Eclipsed 300 yards passing five times in the regular season:
 - · Week 1 vs. Pittsburgh (341)
 - Week 3 vs. N.Y. Jets (306)
 - · Week 5 at Washington (348)
 - · Week 6 vs. N.Y. Giants (334)
 - · Week 13 at Houston (326)
- Improved to 6-0 at home vs. Pittsburgh, completing 24of-36 passes for 341 yards with three touchdowns in the opening-night win vs. the Steelers (9/8). The win gave Brady his 14th opening-day victory which moved him past Peyton Manning for the most wins on opening day in the Super Bowl era.
- Finished 28-of-42 passing for 306 yards and two touchdowns in the win vs. N.Y. Jets (9/22).

Completed 18-of-39 passes for 150 yards and earned his 16th career win at Buffalo (9/29), which are the most wins by a quarterback in Buffalo since the 2001 season. It was his 31st win vs. Buffalo, extending his NFL record for most wins against a single opponent.

- Finished 28-of-42 for 348 yards with three touchdown passes in the win at Washington (10/6). Became one of just three quarterbacks in league history to have 90 300-yard passing games, behind only Drew Brees and Peyton Manning, and moved past Brett Favre (71,838) into third place in all-time passing yards while completing passes to nine different players.
- Passed Peyton Manning to move into second place all-time for passing yards while also passing Manning to move into third place for all-time completions in the win vs. N.Y. Giants (10/10). Finished 31-of-41 for 334 yards, while also scoring twice on 1-yard touchdown runs in the second and fourth quarters.
- Completed 31 passes to eclipse 30 completions in a game for the 38th time in his career, third most all-time, in the win at N.Y. Jets (10/21). His 31 completions marked the fifth time (2019, 2014, 2013, 2007 and 2002) in his career

RECORDING SUCCESS

Tom Brady has quarterbacked the Patriots to victories in 219 of his 283 career regular-season starts, compiling a .774 winning percentage and giving him the best record of any quarterback in the Super Bowl era (since 1966). Including his 30-11 record in the playoffs, he has a 249-77 overall record. With 249 total wins, Brady is the NFL's all-time winningest quarterback.

TOP WINNING PERCENTAGES IN SUPER BOWL ERA

 (Since 1966, Minimum 50 Starts, Regular Season Only)

 Player
 Team(s) Years
 W
 L
 T
 Pct.

 Tom Brady
 NE
 2000-19
 219
 64
 0
 .774

 Roger Staubach
 DAL
 1969-79
 85
 29
 0
 .746

MOST VICTORIES / FIRST 100 STARTS IN SUPER BOWL ERA

Player	Team(s)	1st Start	100th Start	Wins
Tom Brady	NE	09/30/01	10/14/07	76
Roger Staubach	DAL	09/20/70	09/16/79	76
Ken Stabler	OAK/HOU	10/17/71	09/21/80	72
Terry Bradshaw	PIT	09/20/70	11/27/78	68
Brett Favre	GB	09/27/92	10/25/98	68
Joe Montana	SF	012/2/79	09/18/88	68

QUARTERBACKS WITH THREE OR MORE SUPER BOWL VICTORIES

Quarterback	Team	Wins
Tom Brady	NE	6
Terry Bradshaw		
Joe Montana		
Troy Aikman	DAL	3

PLAYERS WITH MULTIPLE SUPER BOWL MVP AWARDS

Player	Team	MVPs
Tom Brady	NE	4
Joe Montana		
Terry Bradshaw	PIT	2
Eli Manning	NYG	2
	GB	

SEASONS TO REMEMBER

Tom Brady has had multiple memorable passing seasons.

ALL-TIME NFL LEADERS / SINGLE SEASON TD PASSES									
Player	Team	Year	TD						
Peyton Manning	DEN	2013	55						
Tom Brady	NE	2007	50						
Patrick Mahomes	KC	2018	50						
Peyton Manning	IND	2004	49						
Dan Marino	MIA	1984	48						
Drew Brees	NO	2011	46						
Aaron Rodgers	GB	2011	45						
Dan Marino	MIA	1986	44						
Drew Brees	NO	2012	43						
Matthew Stafford	DET	2011	41						
Kurt Warner	STL	1999	41						
Andrew Luck	IND	2014	40						
Aaron Rodgers	GB	2016	40						

ALL-TIME LEADERS / SINGLE-SEASON

ID-INI DIFFERENTIAL										
Team	Season	TD	INT	Diff.						
DEN	2013	55	10	+45						
NE	2007	50	8	+42						
GB	2011	45	6	+39						
IND	2004	49	10	+39						
NE	2018	50	12	+38						
GB	2014	38	5	+33						
NE	2010	36	4	+32						
GB	2012	39	8	+31						
MIA	1984	48	17	+31						
	Team DEN NE GB IND NE GB NE GB NE GB	Team Season DEN 2013 NE 2007 GB 2011 IND 2004 NE 2018 GB 2014 NE 2010 GB 2012	Team Season TD DEN 2013 55 NE 2007 50 GB 2011 45 IND 2004 49 NE 2018 50 GB 2014 38 NE 2010 36 GB 2012 39	Team Season TD INT DEN 2013 55 10 NE 2007 50 8 GB 2011 45 6 IND 2004 49 10 NE 2018 50 12 GB 2014 38 5 NE 2010 36 4 GB 2012 39 8						

ALL-TIME LEADERS / SINGLE-GAME

COMI. I ENCEIVIAGE						
Player	Team	Date	Орр	Стр	Att	Pct.
Drew Brees	NO	12/16/19	IND	29	30	96.7
Tom Brady	NE	01/12/08	JAX	26	28	92.9
Kurt Warner	ARZ	09/20/09	JAX	24	26	92.3
Vinny Testaverde	CLE	12/26/93	LAR	21	23	91.3
Ken Anderson	CIN	11/10/74	PIT	20	22	90.9

NOTE: Includes all regular-season and playoff games since 1920. Minimum 20 attempts.

that he recorded 30-plus completions in back-to-back contests. Finished the game 31-45 for 248 yards and one touchdown with one interception.

- Completed 20-of-36 passes for 259 yards and two touchdowns in the win vs. Cleveland (10/27). With his first quarter 8-yard touchdown pass to Julian Edelman, he threw his 12th touchdown pass of the season and broke the NFL record for most touchdown passes in a season for quarterbacks age 42 or older.
- Completed 17-of-37 passes for 190 yards and one touchdown in the win vs. Dallas (11/24). His 10-yard first quarter touchdown pass to WR N'Keal Harry extended his NFL record with 75 different career touchdown targets. The win also moved Brady's career record vs. Dallas to 5-0.
- Completed 24-of-47 passes for 326 yards with three touchdowns in the loss at Houston (12/1). His 24 completions in the game moved him past Brett Favre (6,300) for second-most completions all-time with 6,301 and his 326 passing yards marked the 92nd game that Brady has eclipsed 300 yards passing.
- Completed 15-of-29 passes for 128 yards with two touchdowns in the win at Cincinnati (12/15). Connected with RB James White on a 23-yard touchdown in the first quarter, throwing his 20th touchdown of the season for the 17th time in his career, breaking the NFL record for seasons with 20-plus touchdown passes (P. Manning, 16).
- Finished 26-of-33 passing for 271 yards with one touchdown in the win vs. Buffalo (12/21). With his first-quarter

ALL-TIME WINNER

Brady has the most wins by an NFL player with 249 overall career wins.

MOST WINS BY AN NFL PLAYER (INCLUDING PLAYOFFS)

	Player	Wins
	Tom Brady*	249
	Adam Vinatieri*	242
	George Blanda	218
	Jerry Rice	211
	Gary Anderson	210
	Peyton Manning	200
Δctive	_	

ALL-TIME PASSER

Brady became the fourth quarterback in NFL history to reach 70,000 passing yards and is fourth all-time on the NFL's passing list.

CAREER PASSING YARDS (REGULAR SEASON)

Player. Team	Passing Yards
1. Drew Brees, San Diego/New Orle	ans* 77,416
2. Tom Brady, New England*	74,571
3. Peyton Manning, Indianapolis/De	nver 71,940
4. Brett Favre, GB/NYJ/MIN	71,838
5. Dan Marino, Miami	61,361
6. Philip Rivers, SD/L.A. Chargers*	59,271
7. Eli Manning, N.Y. Giants*	57,023
8. Ben Roethlisberger, Pittsburgh*	56,545
9. John Elway, Denver	51,475
10. Warren Moon, HOU/MIN/SEA/KC	49,325
*Active	

touchdown pass, Brady tied Peyton Manning with 539 career regular season touchdown passes, second-most all-time. Brady connected with TE Matt LaCosse on the touchdown, extending his NFL record by throwing touchdown passes to 76 different receivers. With the win, Brady extended the NFL record for most 12-win seasons in a career with 13. The Patriots also secured the 2019 AFC East with the victory, extending Brady's NFL record with 17 division titles and 11 consecutive division crowns. Brady also won his 32nd career game against Buffalo, extending his NFL record for most wins over an opponent and remained undefeated when he starts and finishes the game against Buffalo at home, moving his record to 16-0 at home in such games.

 Started his 16th game of the season, making Brady the oldest player to start all 16 games in the regular season at age 42 in the loss vs. Miami (12/29). Completed 16-of-29 passes for 221 yards and two touchdowns in the game. Brady's first touchdown of the game came in the third guarter when he connected with LB Elandon Roberts on a 38-yard touchdown pass and broke a tie with Peyton Manning for the second-most regular season touchdown passes in NFL history with 540 (extended his mark to 541 on a touchdown to James White in the fourth quarter.) Roberts became the 77th different touchdown target for Brady in his career and the second defensive player to catch a touchdown pass from Brady (Mike Vrabel). Brady's 221 yards in the game saw him eclipse 4,000 yards on the season for the 11th time in his career, joining Drew Brees (14), Peyton Manning (12) and Philip Rivers (11) as the only other quarterbacks in NFL history to reach the mark.

2018 (16/16, 3/3)

ALL-TIME TOUCHDOWNS

Brady ranks first in NFL history in all-time touchdown passes (regular season and playoffs) and ranks first for most touchdowns with one team. Brady currently ranks second for career regular-season touchdown passes.

CAREER TOUCHDOWN PASSES (REGULAR SEASON)

Player, Team	Years	TD s		
D. Brees*, SD/NO	2001-present	547		
T. Brady*, NE	2000-Present	541		
P. Manning, IND/DEN	1998-2015	539		
B. Favre, GB/NYJ/MIN	1991-2010	508		
D. Marino, MIA	1983-1999	420		
ALL TIME TOLICUDOWN DACC LEADEDS				

(INCLUDING PLAYOFFS)

	(,	
Player	Years	Total TD	Reg. Season	Playoffs
T. Brady*	2000-Present	614	541	73
D. Brees*	2001-present	581	547	34
P. Manning	1998-2015	579	539	40
B. Favre	1991-2010	552	508	44
D. Marino	1983-1999	452	420	32

MOST TOUCHDOWN PASSES WITH ONE TEAM (INCLUDING PLAYOFFS)

Player	Years	Total TD	Reg. Season	Playoffs
T. Brady*	2000-Present	614	541	73
D. Brees*	2006-present	499	467	32
B. Favre	1992-2007	481	442	39
D. Marino	1983-1999	452	420	32
P. Manning	1998-2010	428	399	29
*Active				

GAME-WINNING DRIVES

Brady has 46 game-winning drives in the fourth quarter or overtime in the regular season.

MOST GAME-WINNING DRIVES IN THE FOURTH QUARTER OR OVERTIME (Regular Season)

Player	Teams	Fourth Quarter Game-Winning Drives
1. Peyton Manning	IND/DEN	54
2. Dan Marino	Miami	47
3t. Tom Brady*	New England	46
3t. Drew Brees*	SD/NO	46
4t. Brett Favre	GB/NYJ/MIN	43
*Active		

- · Named a co-captain for the 17th straight season.
- Tied an NFL record by being selected to his 14th career Pro Bowl.
- Started all 16 regular-season games and totaled 4,355 passing yards and 29 touchdowns. Led the team to his 15th 11-win season and became the third quarterback in NFL history with 10 4,000-yard passing seasons.
- Won his NFL-record sixth Super Bowl in the Patriots 13-3 Super Bowl LIII win over the L.A. Rams (2/3). With the score tied 3-3 in the fourth quarter, Brady led the offense on two scoring drives, competing 4-of-5 passes for 67 yards.
- Engineered three game-winning performances to lead the team to victory in 2018:
 - · Week 6 vs. Kansas City
 - · AFC Championship Game at Kansas City
 - Super Bowl LIII vs. L.A. Rams
- Eclipsed 300 yards passing five times in the regular season:
 - · Week 5 vs. Indianapolis (341)
 - · Week 6 vs. Kansas City (340)
 - · Week 8 at Buffalo (324)
 - · Week 13 vs. Minnesota (311)
 - Week 14 at Miami (358)
- · Exceeded 300 yards passing twice in the playoffs:
 - AFC Divisional Playoff vs. L.A. Chargers (343)
 - · AFC Championship Game vs. Kansas City (348)
- Completed 26-of-39 passes for 277 yards and three touchdown passes in the season-opening victory vs. Houston (9/9). The win was Brady's 13th on opening day, tying him with Peyton Manning for the most such wins all-time in the Super Bowl era.
- Finished 14-of-26 for 133 yards passing with one touchdown pass at Detroit (9/23). Brady's touchdown pass was his 38th touchdown pass in his 40s, surpassing Warren Moon's previous record of 37 touchdown passes past age 40.
- Completed 34-of-44 passes for 341 yards and three touch-down passes in the win vs. Indianapolis (10/4) His three touchdown passes gave him 500 career regular-season touchdown passes, behind only Peyton Manning and Brett Favre in that category. His final touchdown of the game came on a 34-yard strike in the fourth quarter to WR Josh Gordon, who became the 71st different receiver to catch a touchdown from Brady, breaking a tie he held with Vinny Testaverde for the most different touchdown targets by a quarterback in NFL history.

RECORD	AS A ST	ARTE	R
	Reg. Season	Playoffs	Total
Overall:	219-64	30-11	249-75
Home:	121-20	20-4	141-24
Road:	98-44	10-7*	108-51*
By Yardage Total			
Less than 200:	41-18	4-1	45-19
200-299:	102-30	14-6	116-36
300 or more:	76-16	12-4	88-20
Other Records			
vs. AFC East	86-21	1-1	87-22
vs. NFC	56-15	6-3	62-18
On Artificial Turf:	142-23	18-7	160-30*
Indoors	16-5	4-4	20-9*
Temp. below 40	44-7	14-2	58-9
Temp. below 35	27-7	9-2	36-9
Temp. below 30	12-3	11-1	23-4
Temp. below 25	4-1	7-1	11-2
Thanksgiving or later:	80-23	30-11	110-34
Leading at Halftime:	171-18	21-4	192-22
Leading after 3 Qtrs:	185-10	19-3	204-13
Overtime:	9-4	3-0	12-4
Final margin <7 pts:	50-15	12-4	62-19
Final margin <4 pts:	33-20	7-2	40-17
Passer rating >100.0:	123-9	15-1	138-10
_			

- *-Includes nine Super Bowls at neutral sites
- Completed 24-of-35 passes for 340 yards and a touch-down, while also rushing for another fourth quarter, go-ahead touchdown in the victory vs. Kansas City (10/14). Brady's 340 pass yards moved him past Brett Favre into second place for the most passing yards all-time, including both regular and postseason. Late in the fourth quarter down three points, Brady led a seven-play, 75-yard drive to retake the lead with a 4-yard touchdown scramble on third-and-goal. After Kansas City tied the game with three minutes to play, Brady led the offense on a seven-play, 65-yard drive down to the Kansas City 10-yard line where K Stephen Gostkowski ended the game with a 28-yard field goal.
- Finished 22-of-35 passing for 294 yards through the air with one touchdown pass in the win vs. Green Bay (11/4).
 Tied at 17 in the fourth quarter, Brady led two consecutive touchdown drives, with the latter culminating in a 55-yard touchdown strike to WR Josh Gordon that pushed their lead to two scores late in the fourth quarter.
- Completed 21-of-41 passes for 254 yards in the game at Tennessee (11/11). The start was Brady's 300th career game, joining him with Brett Favre as the only quarterbacks in NFL history to appear in 300 games.
- Finished 20-of-31 passing for 283 yards in the air to go along with two touchdown passes in the win at the New York Jets (11/25). Entered the game needing 147 passing yards to move past Peyton Manning for the most in NFL history, including postseason, and reached the milestone on a completion to WR Julian Edelman in the second quarter. The win was Brady's 26th victory over the Jets, making him the only quarterback in NFL history with 26 or more wins against two separate divisional opponents (Buffalo).
- Completed 24-of-32 passes for 311 yards and one touchdown pass in the win vs. Minnesota (12/2). His 24-yard touchdown pass to WR Josh Gordon in the third guarter

was the 579th of his career, tying him with Peyton Manning for the most touchdown passes overall in regular and post-season history. Also added two carries for 5 yards, giving him 1,000 career rushing yards.

- Finished 27-of-43 passing for 358 yards with three touchdown passes in the game at Miami (12/9). His 2-yard touchdown pass to WR Julian Edelman in the second quarter was his 580th career touchdown, setting the mark for the most overall touchdowns in NFL history.
- Completed 25-of-36 passes for 279 yards and a touchdown pass at Pittsburgh (12/16). Became just the fourth quarterback in NFL history to reach 70,000 regular season passing yards on an 8-yard pass to RB Rex Burkhead in the third quarter.
- Made his 266th regular-season start, passing Peyton Manning for the second-most starts by an NFL quarterback, and finished 13-of-24 passing for 126 yards with one touchdown pass in the win vs. Buffalo (12/23). Reached 4,000 yards passing for the season, joining Drew Brees, Peyton Manning and Philip Rivers as the only NFL players with 10 such seasons of 4,000 yards passing.
- Completed 24-of-33 passes for 250 yards and a season-high four touchdown passes in the victory over the New York Jets (12/30). Jumped out to an early lead with three first-half touchdown passes, while his 24 completions left him with a career total of 6,004, becoming just the fourth NFL player to reach 6,000 completions.
- Finished with 34 completions on 44 attempts for 343 yards and a touchdown pass in the win over the L.A. Chargers in the AFC Divisional Playoff game (1/13). Set an NFL record of 228 consecutive postseason passes without an interception dating back to the victory over Atlanta in Super Bowl LI.
- Completed 30-of-46 passes for 348 yards with one touchdown to earn his ninth conference title in the AFC Championship victory at Kansas City (1/20). Led the offense on two fourth-quarter touchdown drives, of 75 yards and 65 yards respectively, to re-take the lead before ultimately winning the game in overtime with a 13-play, 75-yard touchdown drive to clinch the victory.
- Finished 21-of-35 for 262 yards in the Super Bowl LIII win over L.A. Rams (2/3). With the score tied 3-3 in the fourth

WINNINGEST COACH/QB TANDEM

Bill Belichick and Tom Brady own the best winning percentage of any coach-quarterback pair since the 1970 AFL-NFL merger.

WINNINGEST COACH/QB TANDEMS SINCE 1970 (Regular Season Only, by winning percentage)

(meganar ceasers ciny, 2) timining percentage,					
QB/Head Coach	Team(s)	W	L	T	Pct.
Tom Brady/Bill Belichick	NE	219	64	0	.774
Peyton Manning/Tony Dungy	IND	85	27	0	.759
Ken Stabler/John Madden	OAK	60	19	1	.756

WINNINGEST COACH/QB TANDEMS SINCE 1970 (Regular Season Only, by victories)

(Regular Season Only, by victories)					
QB/Head Coach	Team(s)	W	L	T	Pct.
Tom Brady/Bill Belichick	NE	219	64	0	.774
Drew Brees/Sean Payton	NO	126	75	0	.627
Dan Marino/Don Shula	MIA	116	68	0	.630
Ben Roethlisberger/Mike Tomlin	PIT	116	60	1	.658
Terry Bradshaw/Chuck Noll	PIT	107	51	0	.601

300-YARD PASSER

Brady's 92 career games with 300 or more yards passing ranks third among NFL quarterbacks, behind Drew Brees (120) and Peyton Manning (93). The Patriots are 76-16 when Brady throws for 300 or more yards.

	NFL QUARTERBACK	300-YARD GAMES
	Player	300-Yard Games
	Drew Brees*	120
	Peyton Manning	93
	Tom Brady*	92
	Philip Rivers*	70
	Dan Marino	63
	Brett Favre	62
	Ben Roethlisberger*	61
	Aaron Rodgers*	60
*Active	-	

quarter, Brady led the offense on two scoring drives, competing 4-of-5 passes for 67 yards.

2017 (16/16, 3/3)

- · Named a co-captain for the 16th straight season.
- Named Associated Press NFL Most Valuable Player for the third time in his career. Also earned Associated Press All-Pro: First Team honors for the third time in his career.
- Extended the franchise record by being selected to his 13th career Pro Bowl.
- Started all 16 regular-season games and totaled an NFLhigh 4.577 yards passing and 32 touchdowns.
- Won his 15th AFC East Championship in 18 seasons and led the team to 13 wins for the sixth time in his career, tying Peyton Manning for most 13-win seasons in NFL history.
- Earned AFC Offensive Player of the Month honors for November after leading the Patriots to a 3-0 record, completing 73-of-99 passes for 833 yards with 10 touchdowns, one interception and a 128.1 quarterback rating.
- Engineered three game-winning performances to lead the team to victory in 2017:
 - · Week 3 vs. Houston
 - Week 15 at Pittsburgh
 - · AFC Championship Game vs. Jacksonville
- Eclipsed 300 yards passing five times and 400 yards passing once during the regular season:
 - · Week 2 at New Orleans (447)
 - · Week 3 vs. Houston (378)
 - Week 4 vs. Carolina (307)
 - · Week 5 at Tampa Bay (303)
 - Week 8 vs. L.A. Chargers (333)
 - Week 11 at Oakland (340)
- Eclipsed 300 yards passing twice in the playoffs and became the first QB to pass for 500 yards in the playoffs:
 - · AFC Divisional Playoff vs. Tennessee (337)
 - · Super Bowl LII vs. Philadelphia (505)
- · Won three AFC Offensive Player of the Week Awards.
 - Week 2 at New Orleans
 - Week 3 vs. Houston
 - Week 10 at Denver
- Completed 30-of-39 passes for 447 yards, the fifth-highest total of his career, and added three touchdown passes in the victory at New Orleans (9/17). Brady set an NFL mark

CAREER WINS MOST CAREER WINS AS A STARTER (Regular Season Only) Games W L Pct. Tom Brady* 219 64 n .774 112 .624 Brett Favre 186 0 186 702 Pevton Manning 79 Λ 163 112 595 Drew Brees* .643 148 82 John Elway 1 .613 Dan Marino 147 93 Ben Roethlisberger* 144 71 .669 1 .531 Fran Tarkenton 124 109 6 .549 123 101 Philip Rivers* 0 .647 Johnny Unitas 119 64 4

MOST WINS OVERALL

117

117

47 0

117 0

.713

500

Joe Montana

Fli Manning*

*Active

MOST CAREER WINS BY AN NFL QUARTERBACK (Regular Season and Playoffs)

Player	Team(s)	Wins
T. Brady*	NE	249 (219 reg./30 post)
P. Manning	IND/DEN	200 (186 reg. /14 post)
B.Favre	ATL/GB/NYJ/MIN	199 (186 reg/13 post)
D. Brees*	SD/NO	171 (163 reg./8 post)
J. Elway	DEN	162 (148 reg./14 post)
*Active		

with his 52nd game with three touchdowns and no interceptions, breaking a tie at 51 with Peyton Manning. Was named AFC Offensive Player of the Week for a record-setting 28th time in his career.

- Completed 25-of-35 passes for 378 yards with five touch-down passes, including the game-winner with just 23 seconds left in the victory vs. Houston (9/24). Trailing by five points with less than three minutes to play, Brady led the Patriots on an eight-play, 75-yard drive, during which he threw completions on a third-and-12 and a third-and-18, before connecting with WR Brandin Cooks on a 25-yard touchdown pass with 23 seconds remaining to seal the victory for the Patriots. With his five touchdown passes and zero interceptions, Brady set an NFL record with his 22nd game with four or more touchdown passes and no interceptions, surpassing Drew Brees' 21 such games. Named AFC Offensive Player of the Week for the second-consecutive week.
- Completed 20-of-38 passes for 257 yards and two touchdowns in the win at N.Y. Jets (10/15). Brady led the team

RECORD RATIO

Tom Brady threw 28 touchdown passes and just two interceptions in 2016 for an NFL-best TD/INT ratio of 14.0.

Player	TD/INT	Ratio
Tom Brady (NE-2016)	28/2	14.00
Nick Foles (PHI-2013)	27/2	13.50
Aaron Rodgers (GB-2018)	25/2	12.50
Tom Brady (NE-2010)	36/4	9.00
Aaron Rodgers (GB-2014)	38/5	7.60
Aaron Rodgers (GB-2011)	45/6	7.50
Drew Brees (NO-2019)	27/4	6.75
Aaron Rodgers (GB-2019)	26/4	6.50
Tom Brady (NE-2007)	50/8	6.25

NO INTERCEPTIONS

Tom Brady set a then-NFL record with 358 consecutive pass attempts without an interception. Brady eclipsed Bernie Kosar's record of 308 pass attempts on Dec. 26, 2010 in Buffalo. Brady's record was eclipsed by Aaron Rodgers in 2018.

PASS ATTEMPTS WITHOUT AN INTERCEPTION

Player	Team	Year	Attempts
Aaron Rodgers	Green Bay	2018	402
Tom Brady	New England	2010-11	358
Alex Smith	Kansas City	2015	312
Bart Starr	Green Bay	1964-65	308
Drew Brees	New Orleans	2015-16	305

11 STRAIGHT GAMES WITHOUT AN INTERCEPTION

Brady finished the 2010 season with 11 straight starts without an interception. That is the most consecutive starts without an interception in the NFL since the 1970 merger. The second-most is nine straight by Jason Campbell (2007-08), Bernie Kosar (1991) and Aaron Rodgers (2018).

NFL RECORD: NINE CONSECUTIVE GAMES WITH TWO TDS AND NO INTERCEPTIONS

Brady set an NFL record by throwing at least two touchdowns without an interception in each of the final nine games of the 2010 season. Brady passed Don Meredith's previous record of six straight games with two or more touchdowns and no interceptions (1965-66).

back from a two-touchdown deficit to earn the 187th win of his regular-season career, which surpassed Brett Favre and Peyton Manning for the most regular season wins all-time in NFL history.

- Finished 25-of-34 for 266 yards with three touchdown passes to capture his 86th road victory, breaking a tie with Peyton Manning for the most in NFL history following the win at Denver (11/12). Earned AFC Offensive Player of the Week accolades for the third time in 2017.
- Completed 18-of-28 passes for 227 yards and four touchdown passes, which set a new record for most touchdown passes in a single season by a 40-year old quarterback during the victory vs. Miami (1/126). Brady's 26 touchdown passes through the first 11 games surpassed the 25 thrown by Brett Favre with Minnesota in 2009 after turning 40 in October of that year.
- Completed 21-of-30 passes for 258 yards and set an NFL record after earning his 27th win against a single opponent in the victory at Buffalo (12/3), besting Brett Favre's 26 wins against Detroit. He also became just the fourth player in NFL history to reach 65,000 career passing yards.

BRADY AT 35+ TOUCHDOWNS

Tom Brady is one of four quarterbacks with four seasons of 35 or more touchdown passes.

QBs WITH THE MOST 35+ TD PASSING SEASONS IN

NFL HISTORY
Player 35+ TD Seasons

 Tom Brady
 4 (50 in 2007, 36 in 2010, 39 in 2011, 36 in 2015)

 Drew Brees
 4 (46 in 2011, 43 in 2012, 39 in 2013, 37 in 2016)

 Peyton Manning
 4 (49 in 2004, 37 in 2012, 55 in 2013, 39 in 2014)

Aaron Rodgers 4 (45 in 2011, 39 in 2012, 38 in 2014 and 40 in 2016) Brett Favre 3 (38 in 1995, 39 in 1996 and 35 in 1997)

3-TD STREAK

Tom Brady set an NFL record with 10 straight games with three or more touchdown passes in 2007.

MOST CONSECUTIVE GAMES WITH 3 TD PASSES

Player	Team	Games	Year
Tom Brady Peyton Manning	NE IND	10 8	2007 2004
Dan Marino	MIA	7	1986-8

- Completed 22-of-35 passes for 298 yards and a touch-down, while leading the Patriots back from a 24-16 fourth-quarter deficit to win and clinch the AFC East division title at Pittsburgh (12/17). Led the Patriots on a five-play, 77-yard drive with just over two minutes to go in the game.
- Finished 18-of-37 passing for 190 yards and two touchdown passes, qualifying as the NFL leader for passing yards in 2017 for the third time in his career, following the completion of the Week 17 victory vs. N.Y. Jets (12/31).
- Completed 35-of-53 passes for 337 yards and three touchdown passes in the Divisional Playoff victory vs. Tennessee (1/13).
- Finished 26-of-38 for 290 yards and two touchdowns, with both coming in the fourth quarter with the Patriots trailing in their AFC Championship victory over Jacksonville (I/21). Down 10 in the fourth quarter, Brady led scoring drives of 85 and 30 yards, both capped with touchdown passes to WR Danny Amendola to help propel the Patriots to a 24-20 victory, and their second consecutive Super Bowl berth and third in four years.
- Set an NFL-postseason record with 505 passing yards, finishing with 28 completions on 48 attempts, including three touchdown passes in Super Bowl LII vs. Philadelphia (2/4). It was the first 500-yard passing performance in NFL postseason history and was the fourth time Brady has reached 300 yards or more in a Super Bowl, breaking a tie with Kurt Warner for the most such games in Super Bowl history.

2016 (12/12, 3/3)

- · Named a co-captain for the 15th straight season.
- · Selected to a team-record 12th Pro Bowl.
- Started all 12 regular-season games he appeared in and finished with 3,554 yards passing and 28 touchdowns. Set an NFL record for touchdown to interception ratio (14.0) by throwing only two interceptions.
- Won his fifth Super Bowl and fourth Super Bowl MVP award after completing a Super Bowl-record 43-of-62 passes for 466 yards and two touchdowns in the Patriots 34-28 Super Bowl LI overtime win vs. Atlanta (2/5). Brady led New En-

COMEBACK KID

Since 2000, Tom Brady has the most wins by a quarterback after trailing by 10-plus points, including the postseason.

Player	Wins Following 10-plus Point Deficit
Tom Brady*	33
Peyton Manning	26
Drew Brees*	23
Eli Manning*	20
Ben Roethlisber	ger* 19
*Active	

CLASS OF 2000

Tom Brady was the seventh quarterback selected in the 2000 NFL Draft, taken by the Patriots in the sixth round with the 199th overall pick.

QUARTERBACKS TAKEN IN THE 2000 NFL DRAFT

Round	Pick#	Player	Team
1	18	Chad Pennington	N.Y. Jets
3	65	Giovanni Carmazzi	San Francisco
3	75	Chris Redman	Baltimore
5	163	Tee Martin	Pittsburgh
6	168	Marc Bulger	New Orleans
6	183	Spergon Wynn	Cleveland
6	199	Tom Brady	New England

gland back from a Super Bowl record 25-point second-half deficit, passing for 282 yards on 27-of-36 attempts and two touchdowns in the second half and overtime.

- Led the Patriots to 11 regular-season wins in 12 appearances and won his 14th AFC East title in 17 years.
- Engineered two game-winning performances to lead the team to victory in 2016:
 - · Week 12 at N.Y. Jets
 - · Super Bowl LI vs. Atlanta
- Eclipsed 300 yards passing five times and 400 yards twice in the regular season:
 - Week 5 at Cleveland (406)
 - · Week 6 vs. Cincinnati (376)
 - Week 8 at Buffalo (315)
 - Week 10 vs. Seattle (316)
 - · Week 14 vs. Baltimore (406)
- Eclipsed 300 yards passing twice and 400 yards once in the playoffs:
 - · AFC Championship Game vs. Pittsburgh (384)
 - · Super Bowl LI vs. Atlanta (466)
- Started his first game of the 2016 season at Cleveland (10/9) and finished 28-of-40 for 406 yards with three touchdowns, marking his eighth career 400-yard game and first since he passed for 466 yards at Buffalo on Sept. 20, 2015.
- Named AFC Offensive Player of the Week for his Week 5 performance at Cleveland.
- Completed 29-of-35 passes for 376 yards and three touchdowns to reach 5,010 career completions and become the fourth NFL player to reach the 5,000 mark in the win vs. Cincinnati (10/16). Notched his second consecutive 300yard game following a 406-yard performance at Cleveland the previous week.
- Completed 22-of-33 passes for 315 yards and four touchdowns in the win at Buffalo (10/30). Tied the record for most wins against an opponent (Brett Favre vs. Detroit)

THROWING TO WIN

BEST RECORDS WITH 50 OR MORE PASS ATTEMPTS (Regular Season and Playoffs)

Player	Record
Tom Brady*	19-9 (6-2 in postseason)
Dan Marino	5-11
Drew Brees*	4-15
Peyton Manning	4-13
**	

ALL-TIME TD PASSES

Brady is one of just four players to amass 500 career touchdown passes.

MOST TOUCHDOWN PASSES IN NFL HISTORY (Regular Season only)

Player, Team(s)	Touchdown Passes
1. Drew Brees, San Diego/New Orle	ans* 547
2. Tom Brady, New England*	541
3. Peyton Manning, Indianapolis/De	nver 539
4. Brett Favre, ATL/GB/NYJ/MIN	508
5. Dan Marino, Miami	420
6. Philip Rivers, SD/L.A. Chargers*	397
7. Ben Roethlisberger, Pittsburgh*	363
8. Eli Manning, N.Y. Giants*	362
9. Aaron Rodgers, Green Bay*	361
10. Fran Tarkenton, Minnesota/N.Y.	Giants 342
*Active	

as the quarterback notched his 26th victory over the Bills. Threw a 53-yard touchdown pass to Chris Hogan in the first quarter and a 53-yard touchdown pass to Rob Gronkowski in the second quarter to mark the 10th time in his career that he has thrown for at least two 50-yard touchdown passes in a single game.

- Won his 199th overall game at San Francisco (11/20) to tie Brett Favre as the second-winningest quarterback of all time. Completed 24-of-40 passes for 280 yards and four touchdowns.
- Tied Peyton Manning for most wins by a quarterback when he won his 200th game overall at N.Y. Jets (11/27). Became the fifth NFL player to reach 60,000 passing yards on an 18-yard completion to Julian Edelman in the second quarter. Engineered his 50th career game-winning performance after leading the Patriots back from a 17-13 fourth-quarter deficit. Finished the day 30-of-50 for 286 yards with two touchdowns.
- Became the NFL's all-time winningest quarterback after leading the Patriots to victory vs. L.A. Rams (12/4), recording his 201st career win. Finished with 33-of-46 for 269 yards and one touchdown.
- Was 25-of-38 for 406 yards, three touchdowns and one interception in the win vs. Baltimore (12/12) to mark his 180th regular-season victory and join Brett Favre (186) and Peyton Manning (186) as the only NFL quarterbacks with 180 regular season victories. His 79-yard touchdown pass to Chris Hogan in the fourth quarter marked the 450th touchdown pass of his career and his ninth touchdown pass of 70 yards or longer. Eclipsed 400 yards passing for the ninth time in his career.
- Finished 16-of-32 for 188 yards in the win at Denver (12/18) to reach 3,000 yards on the season for the 14th time in his career. The victory clinched the AFC East title for the Patriots, marking the eighth straight division title under Brady.
- Moved past Dan Marino into fourth place on the NFL's alltime passing yards list on a 6-yard pass to Chris Hogan in the first quarter of the win at Miami (1/1). Finished the game 25-of-33 for 276 yards and three total touchdowns including a 77-yard touchdown pass to Julian Edelman.
- Earned his seventh conference title as a starting quarterback, the most in NFL history during the Super Bowl era, in the AFC Championship Game vs. Pittsburgh (1/22). Fin-

RECORD TITLE HOLDER

Brady earned his NFL record 17th division title in 2019.

MOST DIVISION TITLES IN NFL HISTORY

Player, Team(s) Tom Brady, NE	Division Titles
Peyton Manning, IND/DEN	12
Joe Montana, SF/KC	9

ished the game 32-of-42 for 384 yards and three touchdowns. His three-touchdown performance was the ninth of his playoff career at the time, leaving him tied with Joe Montana for most three-passing touchdown playoff games since the NFL merger.

• Was named MVP of Super Bowl LI in the victory vs. Atlanta (2/5) and joined Hall of Fame DL Charles Haley as the only NFL players to play on five Super Bowl winning teams. Currently has the most Super Bowl wins of any quarterback in NFL history as well as the most Super Bowl MVP awards. Super Bowl LI marked the seventh Super Bowl of Brady's career, giving him the most by any NFL player. Set three Super Bowl records against Atlanta including most passes in a game (62), most completions (43) and at the time, most passing yards (466), becoming just the second player to have a 400-yard game in a Super Bowl. His two-touchdown performance extended his NFL record for the most multi-TD games in the playoffs to 20. Rallied the Patriots from a 21-0 deficit and a 28-3 deficit to a 34-28 overtime

TOM'S TARGETS

Throughout his career, Tom Brady has completed 6,377of-9,988 passes for 74,571 yards with 541 touchdowns in 285 regular-season games. Below is a breakdown of Brady's targets by position and his top-20 receivers sorted by receptions.

POSITION BREAKDOWN

Position	Comp	Yds	TD s
WR	3,597	44,984	286
TE	1,294	16,617	176
RB/FB	1,472	12,894	69
LB	10	56	9
OL	3	-8	1

PLAYER BREAKDOWN BY COMPLETIONS

PLAYER BREAKDOWN BY COMPLETIONS			
Position	Comp	Yds	TDs
1. Julian Edelman	571	6,232	36
2. Wes Welker	563	6,300	34
3. Rob Gronkowski	516	7,786	78
4. Deion Branch	328	4,297	24
5. Troy Brown	323	3,334	15
6. Kevin Faulk	310	2,652	10
7. James White	300	2,615	24
8. Danny Amendola	215	2,235	10
9. Randy Moss	192	2,939	39
10. Aaron Hernandez	175	1,956	18
11. David Givens	158	2,214	12
12. Benjamin Watson	159	2,016	17
13. David Patten	156	2,411	16
14. Daniel Graham	117	1,386	17
15. Brandon LaFell	107	1,388	7
16. Shane Vereen	106	1,006	7
17. Chris Hogan	99	1,529	11
18. Danny Woodhead	92	982	4
19. Dion Lewis	85	696	5
20. Christian Fauria	79	790	13

NO PLACE LIKE HOME

Brady made his 100th regular-season home start vs. Chicago on Oct. 26, 2014. The win improved his home record to 87-13 in his first 100 home starts, the best in NFL history since the merger.

BEST HOME REGULAR-SEASON STARTING RECORDS

(Minimum 40 Starts)

Player	Recora
Tom Brady	121-20 (.851)
Terry Bradshaw	67-12 (.848)
Roger Staubach	49-10 (.831)
John Elway	95-23 (.805)
Aaron Rodgers	71-18-1 (.794)

BEST HOME REGULAR-SEASON RECORD IN FIRST 100 STARTS

Player	Record
Tom Brady	87-13 (.870)
Brett Favre	82-18 (.820)
John Elway	77-23 (.770)

victory to mark the fourth time overall that Brady has led the Patriots to a win after falling behind by 21 points.

2015 (16/16, 2/2)

- · Named a co-captain for the 14th straight season.
- · Selected to a team-record 11th Pro Bowl.
- Started all 16 regular-season games and passed for 4,770 yards and an NFL-leading 36 touchdowns. Eclipsed 4,000 yards for the eighth time in his career and threw for 35plus touchdowns for the fourth time in his career - tied for most in NFL history. Set a career-high and led the NFL with 402 completions.
- Led the Patriots to 12 regular-season wins for the 10th time and secured the AFC East title for the 13th time in his 16year career.
- Engineered two game-winning performances to lead the team to victory in 2015:
 - Week 7 vs. N.Y. Jets
 - Week 10 at N.Y. Giants
- Eclipsed 300 yards passing six times and 400 yards once in the regular season:
 - Week 2 at Buffalo (466)
 - · Week 3 vs. Jacksonville (358)
 - Week 6 at Indianapolis (312)
 - Week 7 vs. N.Y. Jets (355)
 - Week 8 vs. Miami (356)
 - Week 10 at N.Y. Giants (334)
 - · Week 13 vs. Philadelphia (312)
- Engineered two 300-yard passing performances in the postseason:
 - AFC Divisional Playoff vs. Kansas City (302)
 - AFC Championship Game at Denver (310)
- Completed 25-of-32 passes for 288 yards and four touchdowns and no interceptions in the season-opening win vs. Pittsburgh (9/10). It was Brady's 161st win with the Patriots, passing Brett Favre for most wins as a starting quarterback with one team. Brady also set a franchise record with 19 consecutive completions and tied an NFL record with his 18th game with four touchdowns and no interceptions.
- · Completed 38-of-59 passes for 466 yards, three touch-

- downs and no interceptions at Buffalo (9/20). His 466 passing yards are the most all-time against Buffalo.
- Earned AFC Offensive Player of the Month honors for September after he became the fourth NFL player to reach 400 career touchdown passes. Brady's 400th touchdown pass came when he connected with Danny Amendola on a 1-yard touchdown in the second quarter vs. Jacksonville (9/27). Brady completed 33-of-42 passes for 358 yards, two touchdowns and a 118.1 passer rating in the win.
- Played his 213th game with the Patriots making him New England's all-time leader in games played in the win at Dallas (10/11). Completed 20-of-27 passes for 275 yards and two touchdowns and no interceptions.
- Completed 34-of-54 passes for 355 yards, two touchdowns and no interceptions in the win vs. N.Y. Jets (10/25).
 Brady also led the Patriots in rushing for the first time in his career with 15 yards on four attempts and a touchdown.
 He also became the fifth quarterback to pass for 55,000 yards in NFL history.
- Completed 26-of-38 passes for 356 yards and four touchdowns, earning a passer rating of 133.2 in the Thursday night win vs. Miami (10/29). The game marked his 24th career game with four or more touchdowns and improved his record to 9-0 on Thursday games. His performance earned him AFC Offensive Player of the Week accolades for Week 8
- Completed 26-of-42 passes for 334 yards, two touch-downs and one interception and rushed twice for 9 yards in the win at N.Y. Giants (11/15). The game marked the 49th fourth-quarter comeback of Brady's career. The Patriots entered the fourth quarter down 23-17, before Brady completed 11-of-18 passes for 193 yards and a touchdown, leading the Patriots to a 27-26 victory. The win also marked Brady's 70th 300-yard game and ninth straight game with at least two touchdowns.
- Completed 29-of-56 passes for 312 yards, three touch-downs and two interceptions vs. Philadelphia (12/6). Also rushed six times for 17 yards and a 1-yard score and caught a 36-yard pass from Danny Amendola that marked the second reception of his career. Passed Dan Marino for sole possession of third place on the NFL's all-time touchdown list with 421 career scoring passes.
- Completed 22-of-30 passes for 226 yards, two touchdowns and no interceptions for a 116.8 passer rating and rushed four times for 10 yards in the win at Houston (12/13).

POW AWARD WINNER

Brady has earned an NFL-record 30 Player of the Week honors after winning the award in Weeks 2, 3 and 10 of the 2017 season. Brady has earned at least three awards in one season five times (2007, 09, 11, 12 and 17). Brady has also earned 10 Player of the Month awards, the most in NFL history. Peyton Manning is second with eight.

CAREER PLAYER OF THE WEEK AWARDS

Player	Seasons	Team(s)	POW Awards
Tom Brady	2000-preser	nt NE	30
Peyton Manning	1998-2015	IND/DEN	27
Dan Marino	1983-1999	MIA	18
Brett Favre	1991-2010	GB/NYJ/MIN	N 16
John Elway	1983-1998	DEN	15

40 YEAR-OLD QBS

In 2017, Brady joined just 13 other quarterbacks since the 1970 merger to start an NFL regular-season game past the age of 40. The oldest player to attempt a pass in a game was George Blanda at age 48 as a member of the Oakland Raiders in the final game of his career on Dec. 21, 1975. Blanda finished with one completion on three attempts for 11 yards. Brady is the fourth Patriots player to play at 40, joining Doug Flutie (43 in 2005), Vinny Testaverde (43 in 2006) and Junior Seau (40 in 2009). In 2019, Brady (42) became the oldest quarterback to start all 16 regular season games in NFL history.

40-YEAR-OLDS TO START AT QB SINCE 1970

Player	Age at Last Start	Date of Last Start
Steve DeBerg/ATL	44 years, 9 mos.	10/25/1998 at NYJ
Warren Moon/KC	44 years, 0 mos.	11/26/2000 at SD
Vinny Testaverde/CAR	44 years, 0 mos.	12/9/2007 at JAX
Tom Brady	42 years, 5 mos.	12/29/19 vs. MIA
Doug Flutie/SD	42 years, 2 mos.	1/2/2005 vs. KC
Earl Morrall/MIA	41 years, 6 mos.	12/1/1975 vs. NE
Brett Favre/MIN	41 years, 2 mos.	12/20/2010 vs. CHI
Drew Brees/NO	40 years, 11 mos.	12/29/2019 at CAR
Len Dawson/KC	40 years, 5 mos.	12/7/1975 vs. SD
Vince Evans/OAK	40 years, 5 mos.	12/3/1995 vs. KC
Johnny Unitas/SD	40 years, 5 mos.	10/7/1973 at PIT
Matt Hasselbeck/IND	40 years, 3 mos.	12/27/2015 at MIA
Sonny Jurgensen/WAS	40 years, 3 mos.	12/15/1974 vs. CHI
Brad Johnson/DAL	40 years, 1 mo.	11/2/2008 at NYG

In NFL history, 14 other QBs aged 40+ have started at least 1 game.

Starting Quarterbacks at Age 40-or-Older NFL History

<i>Player</i> Tom Brady	<i>W-L</i> 36-12	<i>TD-INT</i> 85-27	Rating 96.0
Brett Favre	13-12	36-25	90.2
Warren Moon	11-14	37-25	80.4
Vinny Testaverde	8-17	24-32	72.3
Drew Brees	8-3	27-4	116.3
Matt Hasselbeck	5-3	9-5	84.0
Doug Flutie	3-3	10-4	80.4
Sonny Jurgensen	3-1	11-5	94.5
Charlie Conerly	2-1	7-6	61.8
Earl Morrall	2-0	6-6	74.2
Len Dawson	1-4	5-4	90.0
Vince Evans	1-2	6-8	71.5
Brad Johnson	1-2	2-5	50.5
Johnny Unitas	1-3	3-7	40.0
Steve DeBerg	0-1	3-1	80.4

Brady led the Patriots to their ninth win of the season in the victory over Miami on Nov. 26, 2017, the most ever by a 40-year old quarterback in the Super Bowl era. In 2009, Brett Favre turned 40 on Oct. 10 and led the Vikings to eight of their 12 wins that season after turning 40. Brady threw four touchdowns to push his 2017 total to 26 touchdowns, the most in a single season by a 40-year old quarterback. He moved past Brett Favre (25 in 2009 after he turned 40 in October of that year with Minnesota) and Warren Moon (25 with Seattle in 1997).

Brady led the NFL with 4,577 yards passing in 2017 to become the oldest quarterback to lead the NFL. The previous oldest player to lead the league in passing was Fran Tarkenton with 3,468 yards in 1978 at age 38. Brady moved past Warren Moon (1997 with 3,678) for the most passing yards in a single season by a 40-year old quarterback.

Most Passing yards by a Player at age 40

		•	•	-
Player		Year		Yards
Tom Brady		2017		4,577
Tom Brady		2018		4,355
Tom Brady		2019		4,057
Warren Moon		1997		3,678
Vinny Testaver	de	2004		3,532
Brett Favre		2009		3,365

SERVICE TIME

2019 marked Tom Brady's 20th season with the New England Patriots. Only four other players in NFL history have played 20 or more seasons with one team.

PLAYERS WHO PLAYED 19+ SEASONS WITH ONE TEAM

Player	Seasons	Team
Jason Hanson	21 (1992-2012)	Detroit
Tom Brady	20 (2001-19)	New England
Jackie Slater	20 (1976-95)	L.A./St. Louis
Darrell Green	20 (1983-2002)	Washington
Jim Marshall	19 (1961-79)	Minnesota
Bruce Matthews	19 (1983-2002)	HOU/TEN

Brady's 226-yard performance put him over 4,000 passing yards on the season for the eighth time in his career.

- Completed 22-of-31 passes for 231 yards, one touchdown and one interception at N.Y. Jets (12/27). Brady's 9-yard touchdown pass to James White was his 481st overall touchdown with the Patriots, tying Brett Favre for the most touchdowns overall with one team in NFL history.
- Completed 28-of-42 passes for 302 yards, two touchdowns and no interceptions and rushed six times for 6 yards and one touchdown in the playoff victory vs. Kansas City (1/16).
- Completed 27-of-56 passes for 310 yards, one touchdown and two interceptions and rushed three times for 13 yards in the AFC Championship at Denver (I/24). Brady's 310yard performance marks his 10th 300-yard passing game in the playoffs, moving past Peyton Manning (9) for the most in NFL history. His 56 pass attempts marked a career high in the postseason.

2014 (16/16, 3/3)

- Named a co-captain for the 13th straight season.
- Established a new franchise record with his 10th Pro Bowl selection.
- Started all 16 regular-season games and passed for 4,109 yards and 33 touchdowns.
- Became the third quarterback to reach at least 150 wins and guided the team to 12 regular-season wins for the ninth time in his career to help claim a 12th AFC East title in his 15-year career. Was not the starter in 2000 and missed most of 2008 with an injury.
- Won his fourth Super Bowl and third Super Bowl MVP award after completing a then Super Bowl-record 37-of-50 passes for 328 yards and four touchdowns in the Patriots 28-24 Super Bowl XLIX win vs. Seattle (2/1). Brady was 13of-15 for 124 yards and two touchdowns in the final quarter to lead the team back from a then Super Bowl-record 10-point, fourth-quarter deficit.
- Earned AFC Offensive Player of the Month honors for October after leading the Patriots to a 4-0 record, completing 100-of-144 passes for 1,268 yards and 14 touchdowns with no interceptions and a guarterback rating of 1291.
- Engineered four game-winning performances to lead the team to victory in 2014:
 - · Week 14 at San Diego
 - · Week 16 at N.Y. Jets
 - · AFC Divisional Playoff vs. Baltimore

- · Super Bowl XLIX vs. Seattle
- Engineered five 300-yard passing games in the regular season:
 - · Week 6 at Buffalo (361)
 - Week 8 vs. Chicago (354)
 - · Week 9 vs. Denver (333)
 - Week 12 vs. Detroit (349)
 - Week 14 at San Diego (317)
- Threw three or more touchdown passes in all three playoff games.
- · Led the team to two come-from-behind wins in the post-

season:

- AFC Divisional Playoff vs. Baltimore (1/10) Brady was 8-of-9 passing for 72 yards and a touchdown in the fourth quarter.
- Super Bowl XLIX vs. Seattle (2/1) Brady was 13-of-15 for 124 yards and two touchdowns in the fourth quarter
- · Eclipsed 300 yards passing twice in the playoffs:
 - · AFC Divisional Playoff vs. Baltimore (367)
 - · Super Bowl XLIX vs. Seattle (328)
- Led the Patriots to a 16-9 win vs. Oakland (9/21) for his 150th career regular-season win, becoming the third NFL

TOM BRADY'S TOUCHDOWN TARGETS

Tom Brady has thrown touchdown passes to an NFL-record 77 different players in the regular season and 28 different players in the playoffs. Below is a breakdown of Brady's total number of touchdown passes to each receiver.

			•				
REGULAR SEASON	(541)	Reche Caldwell	4	Tom Ashworth	1	David Givens	7
Rob Gronkowski Randy Moss Julian Edelman Wes Welker Deion Branch James White Aaron Hernandez Daniel Graham Benjamin Watson David Patten Troy Brown Christian Fauria David Givens	78 39 36 34 24 24 18 17 17 16 15 13 12	Scott Chandler Aaron Dobson Josh Gordon Bethel Johnson Brandon Lloyd Malcolm Mitchell Donte' Stallworth Kenbrell Thompkins Danny Woodhead Brandon Bolden Doug Gabriel Chad Jackson Cordarrelle Patterson	4 4 4 4 4 4 4 4 4 3 3 3 3 3 3 3	LeGarrette Blount Antonio Brown Larry Centers Cam Cleeland Andre' Davis Heath Evans Michael Floyd Terry Glenn Michael Hoomanawanui Ryan Izzo Charles Johnson Matt LaCosse Matt Lengel	1 1 1 1 1 1 1 1 1 1 1 1 1 1 1 1 1 1 1	Danny Amendola Julian Edelman Deion Branch Chris Hogan Wes Welker Jabar Gaffney Benjamin Watson James White Phillip Dorsett Aaron Hernandez Brandon LaFell Shane Vereen Mike Vrabel	7 5 5 4 4 4 3 3 3 2 2 2 2 2 2
David Patten Troy Brown Christian Fauria David Givens Chris Hogan Danny Amendola Kevin Faulk Mike Vrabel Brandin Cooks Phillip Dorsett II Brandon LaFell	15 13 12 11 10 10 8 7 7	Doug Gabriel Chad Jackson	3	Charles Johnson Matt LaCosse	1 1 1 1 1 1	Brandon LaFell Shane Vereen	2
Shane Vereen Martellus Bennett	7 6	Marc Edwards	2	Dedric Ward	1	Randy Moss	1
Jabar Gaffney Tim Wright Dion Lewis Rex Burkhead	6 6 5 4	N'Keal Harry Donald Hayes Keshawn Martin Brandon Tate Dwayne Allen	2 2 2 2 1	TOTAL PLAYOFFS (73) Rob Gronkowski	541 12	David Patten Nate Solder Dion Lewis Danny Woodhead TOTAL	1 1 1 1 73

TOM BRADY'S MILESTONE TOUCHDOWNS

No.	Date	Opponent	Stadium	Receiver	Yards
1	Oct. 14, 2001	vs. San Diego	Foxboro Stadium	Terry Glenn	21
25	Sept. 22, 2002	vs. Kansas City	Gillette Stadium	Troy Brown	9
50	Sept. 28, 2003	at Washington	FedEx Field	David Givens	29
75	Oct. 3, 2004	at Buffalo	Ralph Wilson Stadium	David Patten	30
100	Sept. 18, 2005	at Carolina	Bank of America Stadium	Daniel Graham	1
125	Sept. 10, 2006	vs. Buffalo	Gillette Stadium	Kevin Faulk	17
150	Sept. 9, 2007	at N.Y. Jets	Giants Stadium	Randy Moss	51
175	Oct. 28, 2007	vs. Washington	Gillette Stadium	Mike Vrabel	2
197*	Dec. 29, 2007	at N.Y. Giants	Giants Stadium	Randy Moss	65
200	Sept. 27, 2009	vs. Atlanta	Gillette Stadium	Chris Baker	36
250	Dec. 12, 2010	vs. N.Y. Jets	Gillette Stadium	Brandon Tate	4
300	Jan. 1, 2012	vs. Buffalo	Gillette Stadium	Rob Gronkowski	7
350	Nov. 24, 2013	vs. Denver	Gillette Stadium	Rob Gronkowski	6
400	Sept. 27, 2015	vs. Jacksonville	Gillette Stadium	Danny Amendola	1
425	Dec. 13, 2015	at Houston	NRG Stadium	Rob Gronkowski	1
450	Dec. 12, 2016	vs. Baltimore	Gillette Stadium	Chris Hogan	79
500	Oct. 4, 2018	vs. Indianapolis	Gillette Stadium	Josh Gordon	34
540	Dec. 29, 2019	vs. Miami	Gillette Stadium	Elandon Roberts	38
*-Brady's !	50th touchdown pa	ss of the 2007 season, s	etting a then single-season N	IFL record	

SUPER BOWL LEADER

During Brady's ninth Super Bowl start vs. L.A. Rams in Super Bowl LIII, he added to his numbers as the all-time leader in passing yards, attempts, completions, touchdown passes and starts.

SUPER BOWL PASSING YARDS

Player	Att.	Comp.	Yards
Tom Brady	392	256	2,838
Kurt Warner	132	83	1,156
Joe Montana	122	83	1,142
John Elway	152	76	1,128
Peyton Manning	155	103	1,001

SUPER BOWL PASSING TOUCHDOWNS

Player	Appearances	TD Passes
Tom Brady	9	18
Joe Montana	4	11
Terry Bradshaw	4	9
Roger Staubach	4	8
Kurt Warner	3	6
Steve Young	2	6

SUPER BOWL STARTS BY A OB

Starting QB Tom Brady	Team NE	# 9	Appearances XXXVI, XXXVIII, XXXIX, XLII, XLVI, XLIX, LI, LII, LII
John Elway	DEN	5	XXI, XXII, XXIV, XXXII, XXXIII
Terry Bradshaw	PIT	4	IX, X, XIII, XIV
Jim Kelly	BUF	4	XXV, XXVI, XXVII, XXVIII
Peyton Manning	IND/DEN	4	XLI, XLIV, XLVIII, 50
Joe Montana	SF	4	XVI, XIX, XXIII, XXIV
Roger Staubach	DAL	4	VI, X, XII, XIII

TOP PLAYOFF PASSER

Tom Brady is the NFL's all-time leader in postseason touchdown passes (73), passing yards (11,388), passing attempts (1,626) and completions (1,025).

NFL ALL-TIME LEADERS/POSTSEASON TOUCHDOWN PASSES

Player	Team(s)	Touchdowns
1. Tom Brady	New England	73
2. Joe Montana	San Fran./Kansas C	City 45
Brett Favre	Green Bay/Minnes	ota 44
4t. Peyton Manning	Indianapolis/Denve	er 40
4t. Aaron Rodgers	Green Bay	40
6. Drew Brees	San Diego/New Or	eans 34
7. Dan Marino	Miami	32
8. Kurt Warner	St. Louis/Arizona	31
NFL ALL-TIME LEADER	S/POSTSEASON PA	SSING YARDS

Player	Team(s)	Passing Ya	rds
1. Tom Brady	New England	11,3	88
2. Peyton Manning	Indianapolis/Denv	er 7,3	39
3. Brett Favre	Green Bay/Minne:	sota 5,8	55
4. Joe Montana	San Fran./Kansas	City 5,7	772
5. Ben Roethlisberger	Pittsburgh	5,2	56
6. Aaron Rodgers	Green Bay	5,0	26
NEI ALL-TIME LEADER	S/POSTSFASON (OMPI FTIO	NS

Player	Team(s) Con	npletions
1. Tom Brady	New England	1,025
2. Peyton Manning	Indianapolis/Denver	649
3. Brett Favre	Green Bay/Minnesota	481
4. Joe Montana	San Fran./Kansas City	460

SUPER BOWL RECORDS

Brady is the record holder for 15 different NFL Super Bowl records.

SUPER BOWL RECORDS

Most games played: 9
Most wins by a player: 6
Games on a winning team: 6
Most MVP awards: 4
Most 4th-quarter comebacks: 4

Most 4th-quarter comebacks: 4
Most career passing touchdowns: 18
Most career pass attempts: 392
Most career completions: 256
Most career passing yards: 2,838
Most career 300-yard games: 4

RECORDS SET AT SUPER BOWL LI

Most single-game pass attempts: **62** Most single-game completions: **43**

RECORDS SET AT OTHER SUPER BOWLS

Most passing yards in a single game:

505 in Super Bowl LII

Most attempts without an interception:

48 in Super Bowls XLII & LII

Most consecutive completions: 16 at Super Bowl XLVI Most wins by a player: 6 at Super Bowl LIII

PLAYOFF WINNER

Tom Brady is the winningest quarterback in NFL playoff history among signal callers who have made at least 10 starts

NFL ALL-TIME LEADERS / PLAYOFF VICTORIES AS STARTING QUARTERBACK

Player	Team(s)	Playoff Wins
Tom Brady	New England	30
Joe Montana	San Fran./K.C.	16
Terry Bradshaw	Pittsburgh	14
John Elway	Denver	14
Peyton Manning	Indianapolis/Denver	14
Brett Favre	Green Bay/Minneso	ta 13
Ben Roethlisberger	Pittsburgh	13
Troy Aikman	Dallas	11
Aaron Rodgers	Green Bay	11
Roger Staubach	Dallas	11

NFL ALL-TIME LEADERS / PLAYOFF WINNING PERCENTAGE AS STARTING QUARTERBACK

(Minimum 10 Starts)

Player	Team(s)	W	L	Pct.
Bart Starr	Green Bay	9	1	.900
Jim Plunkett	Oak./L.A. Raiders	8	2	.800
Tom Brady	New England	30	11	.732
Terry Bradshaw	Pittsburgh	14	5	.737
Troy Aikman	Dallas	11	4	.733
Joe Montana	San Fran./K.C.	16	7	.696
Kurt Warner	St. Louis/Arizona	9	4	.692
John Elway	Denver	14	7	.667
Joe Flacco	Baltimore	10	5	.667
Eli Manning	N.Y. Giants	8	4	.667

BRADY'S HISTORIC RECORD

Tom Brady is one of four players in the last 100 years with six NFL Titles.

NFL PLAYERS WITH SIX NFL TITLES

<i>Player</i> Tom Brady	Titles 6	Championship Teams New England (SB XXXVI, XXXVIII, XXXIX, XLIX, LI and LIII)
Herb Adderly	6	Green Bay and Dallas (1961, 62, 65, SB I, II and VI)
Fuzzy Thurston	6	Green Bay (1958, 61, 62, 65, SB I, II)
Forrest Gregg	6	Green Bay and Dallas (1961, 62, 65, SB I, II and VI)

PLAYOFF PASSING RECORDS

Brady has set several single-game NFL playoff passing records. In the 2011 Divisional Playoff vs. Denver, Brady threw six touchdowns. In the 2007 Divisional Playoff vs. Jacksonville, he completed over 92 percent of his passes. No other quarterback has ever completed more than 90 percent in an NFL playoff game. Brady is also second all time in consecutive playoff games with a touchdown pass (18) and is first in 300-yard games (16).

NFL ALL-TIME LEADERS/POSTSEASON TOUCHDOWN PASSES. CONSECUTIVE GAMES

Player	Team(s)	Games
1. Brett Favre	GB/MIN	20 (1995-2009)
2. Tom Brady	NE	18 (2001-2011)
3 Drew Brees	NO	16 (2005-2019)
NFL ALL-TIME L	EADERS/POST	SEASON COMPLÉ-

TION PERCENTAGE, GAME (15 COMPLETIONS)

Player	Tm	Game	Comp. %
1. Tom Brady	NE	AFC-D: NE vs. JAX '07	92.9 (26-28)
2. Phil Simms	NYG	SB: NYG vs. DEN, '86	88.0 (22-25)
3. Kurt Warner	ARI	NFC-WC: ARI vs. GB '09	87.9 (29-33)
MOST 300-Y	'ARD (GAMES IN POSTSEAS	ON HISTORY

Player	Team(s) 300 Yard Ga	mes
Tom Brady	New England	16
Peyton Manning	Indianapolis/Denver	9
Drew Brees	San Diego/New Orleans	8
Aaron Rodgers	Green Bay	7
Joe Montana	San Francisco/Kansas City	6
Kurt Warner	St. Louis/Arizona	6
Dan Fouts	San Diego	5
Ben Roethlisberger	Pittsburgh	5

quarterback to reach that milestone, joining Brett Favre and Peyton Manning.

- Became the sixth player in NFL history to reach 50,000 career passing yards after completing 23-of-35 passes for 292 yards and two touchdowns in the win vs. Cincinnati (10/5). He was the fourth fastest to reach the mark, doing so in his 198th game.
- Became the fifth NFL player with at least 60 300-yard games after completing 27-of-37 passes for 361 yards and four touchdowns in the win at Buffalo (10/12).
- Became one of five NFL quarterbacks with at least 370 touchdown passes after completing 20-of-37 passes for 261 yards and three touchdowns in the win vs. N.Y. Jets (10/16). It was Brady's 200th game, placing him alongside Bruce Armstrong (212) and Julius Adams (206) as the only

MOST POSTSEASON GAMES

Tom Brady has appeared in the most playoff games in NFL history.

MOST POSTSEASON APPEARANCES

<i>Player</i> 1. Tom Brady	Team(s) New England	Appearances 41
2. Adam Vinatieri	NE/IND	32
3. Jerry Rice	SF/OAK/SEA	29
4 Stephen Gostkowski	New England	28
5. D.D. Lewis	Dallas	27
Peyton Manning	IND/DEN	27

MOST POSTSEASON STARTS

Tom Brady extended his NFL record by making his 40th postseason start at quarterback in Super Bowl LIII vs. the Los Angeles Rams (2/3/19).

MOST POSTSEASON STARTS BY A QUARTERBACK

Player 1. Tom Brady 2. Peyton Manning 3. Brett Favre 4. Joe Montana	Team(s) New England IND/DEN GB/MIN SF/KC	Starts 41 27 24 23
4. Joe Montana 5. John Elway	SF/KC Denver	23 21
Ben Roethlisberger	Pittsburgh	21

Patriots players to play in at least 200 games.

- Completed 30-of-35 passes for 354 yards and five touchdowns in the win vs. Chicago (10/26), marking his highest single-game touchdown pass total since 2009 and the second-highest single-game completion percentage (85.7) in team history.
- Completed 19-of-30 passes for 257 yards with two touchdowns and two interceptions in the win at Indianapolis (11/16), his first victory at Lucas Oil Stadium.
- Tied Dan Marino for third all-time with his 63rd 300-yard passing game in the win vs. Detroit (11/23), finishing 38-of-53 for 349 yards and two touchdowns.
- Started his 200th career game, completing 33-of-53 passes for 333 yards and four touchdowns with one interception in the win vs. Denver (11/2). His 155 wins are the most by a quarterback in their first 200 starts in NFL history.
- Passed Dan Marino for third all-time with his 64th 300-yard passing game in the win at San Diego (12/7), finishing 28of-44 for 317 yards and two touchdowns.
- Became just the fifth player in NFL history to throw 390 touchdown passes after completing 21-of-35 passes for 287 yards and two touchdowns in the win vs. Miami (12/14). It was his 10th straight game with two or more touchdown passes.
- Completed 33-of-50 passes for 367 yards and three touchdowns in the AFC Divisional win vs. Baltimore (1/10), setting an NFL record with his 46th career postseason touchdown pass. His 367 passing yards set a franchise postseason record, and it marked his seventh career playoff game with 300 or more passing yards. Also scored on a four-yard touchdown run in the first quarter. Became the first team to erase two 14-point deficits in a postseason game.
- · Earned his NFL-record sixth conference championship and

became the NFL's all-time leading postseason passer after completing 23-of-35 passes for 226 yards and three touchdowns in the AFC Championship win vs. Indianapolis (1/18). Also rushed three times for 13 yards.

2013 (16/16, 2/2)

- · Named a co-captain for the 12th straight season.
- · Named to his ninth career Pro Bowl.
- Started all 16 regular-season games and passed for 4,343 yards and 25 touchdowns.
- Engineered five game-winning performances to lead the team to victory in 2013:
 - · Week 1 at Buffalo
 - · Week 6 vs. New Orleans
 - · Week 12 vs. Denver
 - · Week 13 at Houston
- Week 14 vs. Cleveland
- · Posted four 300-yard passing performances:
 - · Week 4 at Atlanta (316)
 - Week 12 vs. Denver (344)
 - · Week 13 at Houston (371)
 - · Week 15 at Miami (364)
- · Compiled two 400-yard passing performances:
 - · Week 9 vs. Pittsburgh (432)
 - · Week 14 vs. Cleveland (418)
- Made his eighth start in a Conference Championship game at Denver (1/19).
- Engineered the 27th fourth-quarter come-from-behind win of his career and eclipsed 45,000 career passing yards on 29-of-52 passing for 288 yards and two touchdowns at Buffalo (9/8).
- Ended his streak at 52 straight games with at least one touchdown after the Patriots were held out of the end zone at Cincinnati (10/6). Brady's streak is the second longest touchdown streak in NFL history, behind Drew Brees (54).
- Led the Patriots on an eight-play, 70-yard game-winning drive vs. New Orleans (10/13), ending in a 17-yard touchdown pass to Kenbrell Thompkins with five seconds left that gave New England a 30-27 win. The victory marked the 38th time that Brady has led his team to victory following a fourth quarter deficit or tie. In the process, Brady tied Fran Tarkenton in fourth place on the all-time touchdown pass list (342) and moved past Vinny Testaverde for eighth place on the NFL's all-time passing list with 46,286 career passing yards.
- Trailing 17-3 at halftime, Brady and the Patriots offense scored 24 unanswered points in the second half for a 27-17 win vs. Miami (10/27). Brady threw a touchdown pass to Aaron Dobson and picked up a key first down in the fourth quarter with an 8-yard scramble on a fourth-and-4.
- Amassed his 19th career four-touchdown game and 55th career 300-yard passing game vs. Pittsburgh (11/3) by completing 23-of-33 passes for 432 yards and four touchdowns. Connected with Aaron Dobson on an 81-yard touchdown pass in the fourth quarter, tying the fifth-longest pass in Brady's career and marking the sixth touchdown pass of 80 or more yards in his career.
- Made his 185th regular-season start under Bill Belichick at Carolina (11/18), marking the most starts by a quarterback under one coach in NFL history. Became the sixth QB in

- NFL history to reach 4,000 completions in 187 games, third-fastest behind Drew Brees (169 games) and Peyton Manning (183 games).
- Engineered the 39th game-winning performance of his career following a fourth-quarter deficit or tie vs. Denver (11/24) when the Patriots trailed 24-0 at halftime. Brady completed 34-of-50 passes for 344 yards and threw three second-half touchdowns, and the Patriots won in overtime. Became the fifth quarterback in NFL history to pass for 350 TDs when he connected with Rob Gronkowski for a 6-yard score in the third quarter. Named AFC Offensive Player of the Week for the first time in 2013 and 24th time of his career.
- Led the Patriots to their third consecutive fourth-quarter comeback win vs. Cleveland (12/8) by throwing two touchdown passes in the final 1:01. Brady threw for over 200 yards in the second half for the third straight week and 418 yards total. The fifth comeback of the season tied a career high achieved in 2005 and 2007.
- Tied Dan Marino with his 147th career win at Baltimore (12/22), for fourth place in NFL history. With the win, Brady also earned his NFL record 11th division championship.
- Tied John Elway for third on the all-time win list with his 148th career win vs. Buffalo (12/29).
- Set a new NFL record with his 25th career playoff start and with 198 passing yards in the Divisional Playoff win vs. Indianapolis (1/14), Brady added to his NFL all-time passing record in the postseason and became the first player to ever reach 6,000 yards passing in the playoffs. Was also forced into holding duties on extra points after punter Ryan Allen left with a shoulder injury and did not return.
- Tied an NFL record with his eighth start in a conference championship game at Denver (1/19) and ran for his fourth career postseason touchdown and added one touchdown pass.

2012 (16/16, 2/2)

- Named a co-captain for the 11th straight season.
- · Named to his eighth career Pro Bowl.
- Started all 16 regular season games and passed for 4,827 yards and 34 touchdowns. Averaged 301.7 yards per game in 2012 and joined Drew Brees (5) as the first NFL players to average 300 yards in at least three seasons.
- Reached 34 touchdowns in 2012, eclipsing 30 for the third straight year.
- · Added a career-high four rushing touchdowns.
- Started both postseason games and went 54-of-94 for 664 yards passing, four touchdowns and an 84.7 passer rating.
- · Was designated AFC Player of the Week three times:
 - Week 4 at Buffalo (9/30) after throwing for 340 yards and three touchdowns. Also rushed once for a 4-yard touchdown.
 - Week 8 after a 304-yard effort with a season-high tying four touchdowns at St. Louis (10/28).
 - Week 14 vs. Houston (12/10) after completing 21 passes for 296 yards and four touchdowns in a win over the Texans on Monday Night Football.
- · Also earned FedEx Air NFL Player of the Week (Wk. 4).
- Exceeded 300 yards passing eight times in 2012, raising his career total to 53, good for fifth in NFL history:

- · Week 2 vs. Arizona (316 vds)
- · Week 3 at Baltimore (335)
- · Week 4 at Buffalo (340)
- · Week 6 at Seattle (395)
- Week 8 at St. Louis (304)
- · Week 11 vs. Indianapolis (331)
- · Week 12 vs. N.Y. Jets (323)
- · Week 15 vs. San Francisco (443)
- Moved past Joe Montana with his 17th career playoff win on 25-of-40 passing for 344 yards and three touchdowns in the 41-28 AFC Divisional Playoff win vs. Houston (1/13).
- Moved past Johnny Unitas into second place all time by throwing a touchdown pass in his 48th straight regular season game in the win vs. Miami (12/30). Also quarterbacked the Patriots to their seventh 12-win season and set the NFL record for most first downs in a season with 444.
- Threw for the second-highest single-game yardage total of his career (443) on a career-high 65 pass attempts with 36 completions in the loss vs. San Francisco (12/16). Also reached 30 touchdowns for the fourth time in his career.
- Earned a then-record 23rd career AFC Offensive Player of the Week award for his performance in the win vs. Houston (12/10) after throwing four touchdown passes.
- Became the first quarterback in NFL history to win 10 division titles with the Patriots win at Miami (12/2). Also ended a streak of 201 pass attempts without an interception when he threw a pick in the first quarter, his first since a fourth quarter interception at Seattle on Oct. 14.
- Had his 17th career four-touchdown-pass performance in the win at St. Louis (10/28). Brady was named AFC Offensive Player of the Week for his efforts.
- Engineered his 36th career game-winning performance following a fourth-quarter deficit or tie in overtime win vs. N.Y. Jets (10/21). Brady completed 26 of 42 passes for 259 yards and two touchdowns and led two key drives late in the game - the first was a six-play, 54-yard drive in the final two minutes of the fourth quarter that led to the game-tying field goal and the second was a 12-play, 54-yard drive that set up the game-winning field goal.
- Threw for over 300 yards for the third consecutive game on 22-of-36 passing for 340 yards in the win at Buffalo (9/30). Also rushed once for 4 yards and his first rushing touchdown of the season. For his efforts, earned AFC Offensive Player of the Week for the 21st time in his career. Also earned Fed-Ex Air NFL Player of the Week.

2011 (16/16, 3/3)

- Started all 16 regular season games and finished with a single-season franchise record 5,235 passing yards, threw for 39 touchdown passes and amassed a 105.6 passer rating.
- · Added a then career-high three rushing touchdowns.
- Brady had a career-best 11 300-yard games in the 2011 season.
- Started all three postseason games and completed 75-of-111 passes(67.6%) for 878 yards and eight touchdowns with a 100.4 passer rating.
- · Named to his seventh career Pro Bowl.
- Earned AFC Offensive Player of the Month honors twice (November and December/January).

- · Was designated AFC Player of the Week three times:
 - Week 1 at Miami (9/12) after throwing for 517 yards and four touchdowns, including a 99-yard touchdown pass to Wes Welker.
 - Week 2 after a 423-yard effort with three touchdowns vs. San Diego (9/18).
 - Week 16 vs. Miami (12/24) after leading the Patriots on five straight second half scoring drives to help rally the Patriots from a 17-0 deficit in a 27-24 win over the Dolphins.
- Named the AFC Offensive Player of the Week and FedEx Air NFL Player of the Week for his record-breaking performance in the season opener in Miami (9/12) after setting a personal and franchise record with 517 passing yards.
- In Week 2 vs. San Diego (9/18), Brady became the first of the 500-yard passers to follow up his 500-yard performance by throwing for 400 or more yards. Before Brady's performance against the Chargers, only Drew Brees (2006) had followed-up a 500-yard game with 300 or more passing yards.
- Brady threw three touchdowns against Buffalo in the 2011 season finale (1/1), marking Brady's 14th game in 2011 with two or more touchdowns, tying his franchise record for most games with two or more touchdowns in a season. Brady had 14 such games in 2007. The NFL record for most games with two or more touchdown passes in a season is 15 by Dan Marino in 1984 and Peyton Manning in 2013.
- Set an NFL record for consecutive completions in Super Bowl XLVI vs. N.Y. Giants (2/5) with 16. Became the all-time Super Bowl leader in passing yards (1,277), most passes (197) and most completions (127) with his performance in Super Bowl XLVI (2/5).
- Led his seventh career fourth-quarter playoff comeback, scoring on a 1-yard touchdown plunge on fourth-and-goal from the 1-yard line in the fourth quarter to give the Patriots a final 23-20 lead in the AFC Championship game vs. Baltimore (1/22). Tied Joe Montana for the NFL record for most playoff victories (16) and tied John Elway for most conference championships (5) by a starting quarterback.
- Set a then-franchise record for most passing yards in a playoff game with 363 vs. Denver (1/14) in the Divisional Playoffs and tied an NFL postseason record with six touchdown passes. Completed 26-of-34 passes for six touchdowns, one interception and a QB rating of 137.6 vs. Denver (1/14).
- Threw for 39 touchdowns in 2011, marking the second highest total of his career (50 in 2007).
- Completed 23-of-34 passes for 320 yards, two touchdowns and no interceptions at Denver (12/18). Added his first rushing touchdown of the season on a 1-yard rush in the second quarter.
- Threw two touchdown passes to Rob Gronkowski, who set an NFL record for TD receptions by a tight end in a season at Washington (12/11). Completed 22-of-37 passes for 357 yards and three TDs at Washington, moving him over 4,000 passing yards on the season.
- With a win at the N.Y. Jets (11/13), Brady and Belichick surpassed Pro Football Hall of Famers Dan Marino and Don Shula of Miami for the most wins (117) by a quarterback-head coach duo in the Super Bowl era.

 Set an NFL record for most passing yards over any threegame stretch (1,327) when he began the season with 517 yards at Miami (9/12), 423 yards vs. San Diego (9/18) and 387 yards at Buffalo (9/25).

2010 (16/16, 1/1)

- Became the first player ever to be unanimously selected as the Associated Press Most Valuable Player.
- Named an AFC Pro Bowl starter and was the top vote getter in fan voting.
- · Named as a co-captain for the ninth straight season.
- Named Associated Press All-Pro (unanimous selection) and Associated Press Offensive Player of the Year.
- Named the Sporting News Offensive Player of the Year, Pro Football Weekly Most Valuable Player, Pro Football Weekly/PFWA All-NFL team, Peter King's Sl.com Most Valuable Player, Peter King's Sl.com Offensive Player of the Year, and a member of Peter King's Sl.com All-Pro Offensive Team.
- Started all 16 games, finishing the season with 3,900 passing yards, an NFL-leading 36 touchdowns and only four interceptions.
- Was first in the NFL with a 7.3 touchdown percentage, a 9.0 touchdown-to-interception ratio and a then career-low and then franchise-best 0.81 interception rate, which was also the third best in NFL history and best in NFL history among quarterbacks who had at least 250 pass attempts.
- His 111.0 passer rating was first in the NFL and the fifthbest in NFL history.
- Finished the regular season with 11 consecutive starts without an interception - the most by a quarterback since the 1970 merger. Also set an NFL record for most consecutive pass attempts without an interception, which ended at 358 in early 2011.
- Threw a touchdown pass in all 16 games of the regular season for the first time in his career, joining five other quarterbacks since the NFL went to a 16-game season in 1978 to have at least one touchdown pass in each game (Daunte Culpepper, 2004; Brett Favre, 2003; Kurt Warner, 1999; Dan Marino, 1986 and 1984; Dave Krieg, 1984).
- Had two or more touchdowns in 12 games, including two four-touchdown games in back-to-back weeks at Detroit (11/25) and vs. N.Y. Jets (12/6).
- Passed Brett Farve with his 26th consecutive home win, vs. N.Y. Jets (12/6), setting a new NFL record. The streak concluded in 2011 after 31 straight home wins.
- Named AFC Offensive Player of the Month for December/ January after throwing for 1,197 yards on 88-of-136 passing for 13 touchdowns and no interceptions in the final five games of the regular season.
- · Earned AFC Offensive Player of the week twice:
 - Week 12 at Detroit after finishing with a perfect quarterback rating for the second time in his career, completing 21-of-27 passes for 341 yards with four touchdowns and no interceptions (11/25).
 - Week 13 vs. N.Y. Jets (12/6), completing 21-of-29 passes for 326 yards and four touchdowns.
- Received FedEx Air Player of the Week honors after throwing for 369 yards on 27-of-40 passing and two touchdowns in snowy conditions at Chicago (12/12).

- Engineered his 30th career game-winning performance to lead his team back from a fourth quarter deficit. The Patriots trailed Baltimore 20-10 with 14:53 remaining in the game. From there, Brady completed 16-of-24 passes for 156 yards, one touchdown and one interception as New England scored the game's final 13 points in a 23-20 overtime win. He finished the game 27-of-44 for 292 yards, one TD and one interception (10/17).
- Won his 100th game as a starter at Miami (10/4), becoming only the 11th NFL quarterback to register 100 wins as a starter, and reaching the milestone in the fewest number of starts (131) among quarterbacks who began their careers in the Super Bowl era (since 1966).
- Engineered his 31st career comeback vs. Green Bay (12/19) after completing five-of-six passes for 82 yards to lead the Patriots on touchdown and field goal drives to rally from a 27-21 deficit to a 31-27 win.

2009 (16/16, 1/1)

- · Named offensive co-captain by his teammates.
- · Named AP Comeback Player of the Year.
- · Named to his fifth Pro Bowl.
- Named AFC Offensive Player of the Month for October. Brady led New England to a 3-1 record in October, including a 59-0 win over Tennessee and a 38-7 win over Tampa Bay. He completed 92-of-131 passes (70.2 percent) for 1,161 yards, 12 touchdowns and a 121.7 passer rating during the month.
- Named AFC Offensive Player of the Week three times in 2009:
 - Week 1 vs. Buffalo after throwing two touchdown passes in the final two minutes to rally the Patriots from a 24-13 deficit to a 25-24 victory.
 - Week 6 vs. Tennessee after throwing for 380 yards and six touchdowns in a 59-0 victory.
 - Week 16 vs. Jacksonville after completing 23-of-26 passes for 267 yards with four touchdowns in a 35-7 victory.
- Finished the season with 4,398 passing yards and 28 touchdowns.
- Became the Patriots all-time leading passer, surpassing Drew Bledsoe on an 11-yard completion to WR Sam Aiken at New Orleans (11/30).
- Posted his franchise-record third season with over 4,000 passing yards.
- Brady completed 29-of-34 pass attempts for 380 yards and six touchdowns vs. Tennessee (10/18). Brady had 345 yards passing in the first half, setting a Patriots record for most passing yards in a half. His previous best was 291 yards passing in the first half at Miami on Oct. 21, 2007.
- Against Tennessee, Brady directed a New England offense that set a franchise record for total yards (619) and points scored (59).
- In a historic second quarter, Brady threw five touchdowns, the highest in a single quarter in NFL history. His five touchdowns also tied the most in Brady's career in a single half. Brady also had five touchdowns in the first half at Miami on Oct. 21, 2007.
- Brady tied a career high with six total touchdown passes.
 He also had six scoring passes on Oct. 21, 2007 at Miami.

- His 81-yard touchdown pass to WR Sam Aiken at Miami (11/8) was his longest pass of the season.
- Had a stretch of five straight games with 300 yards or more.
- Threw two or more touchdowns in a game seven times in 2009.
- Had the two highest regular-season completion percentage games in team history at the time:
 - Established a Patriots team record for best completion percentage ever vs. Jacksonville (12/27) when he completed 23-of-26 pass attempts for a .885 completion percentage, which is tied for 8th highest in NFL regular-season history.
 - Had the then second-best completion percentage vs.
 Tennessee (10/18) when he completed 29-of-34 passes for .853 completion percentage.

2008 (1/1)

- Named an offensive co-captain by his teammates for the seventh straight season.
- Started at quarterback in the season opener vs. Kansas City (9/8) and completed 7-of-11 passes for 76 yards before leaving the game with a knee injury.
- Placed on injured reserve on Sept. 9 with a knee injury.

2007 (16/16, 3/0)

- · Voted Associated Press NFL Most Valuable Player.
- Was an AP All-Pro First Team selection in addition to being named its Offensive Player of the Year and Male Athlete of the Year.
- · Earned his fourth career Pro Bowl selection.
- Was voted an offensive co-captain by his teammates.
- Set the NFL's then single-season touchdown pass record with his 50th touchdown of the season with a 65-yard touchdown completion to Randy Moss, his second scoring strike of the game in the Patriots 38-35 win over the New York Giants (12/29).
- Established a then-Patriots franchise record for passing yards in a season with 4,806 passing yards.
- Set career single-season highs in five statistical categories including completions (389), completion percentage (68.9), passing yards (4,806), touchdown passes (50) and passer rating (117.2) in 2007.
- Named AFC Offensive Player of the Month for the first time in his career in September and a second time in the month of October.
- Named AFC Offensive Player of the Week five times in 2007 (Wk. 3, Wk. 6, Wk. 7, Wk. 14, Wk. 17).
- Passed Steve Grogan as the Patriots career touchdown leader with his 183rd touchdown pass on a 6-yard connection to Randy Moss in the second quarter of the Patriots 56-10 rout vs. Buffalo (11/18). Set an NFL record with his 10th straight game with three or more touchdown passes.
- Made his 100th career start and completed 31-of-46 pass attempts for 388 yards and five touchdowns while leading the Patriots to their highest point total in 23 years in a 48-27 victory over the Dallas Cowboys (10/14).
- Set a career high and became the 17th quarterback in NFL history to achieve a perfect passer rating of 158.3 in

- a game while setting a franchise record with six touchdown passes in the Patriots 49-28 victory over the Miami Dolphins (10/21). Broke the franchise record with his sixth touchdown pass of the game on his second hookup with Wes Welker, a 16-yard strike.
- Turned in his fifth game of the season with four or more touchdown passes and his seventh game with 300-plus passing yards while completing 32-of-46 passes for 399 yards — the second highest total of his career — and four touchdowns in the Patriots victory over the Pittsburgh Steelers (12/9).
- Led the Patriots to victory after trailing in the fourth quarter for the 28th time of his career, and the fourth time in 2007, as New England completed its regular-season schedule undefeated for just the fourth time in NFL history with a 38-35 comeback win over the N.Y. Giants (12/29). Tied and then broke the NFL's all-time single-season touchdown pass record with his 49th and 50th touchdown passes of the season, both to Randy Moss, while completing 32-of-42 pass attempts for 356 yards. Found Moss in the back right hand corner of the end zone on a 4-yard touchdown strike for his 49th passing touchdown of the season, tying Peyton Manning for the single-season record. Broke the all-time single-season touchdown pass record with his 50th scoring strike of the season, a 65-yard connection to Moss down the right sideline on a go-route.
- Completed his first 16 passes of the game and went on to finish the game with an NFL-record 92.9 completion percentage as he completed 26-of-28 pass attempts and added three touchdowns in the Patriots 31-20 win vs. Jacksonville (1/12) in the divisional playoffs.
- Completed 29-of-48 pass attempts for 266 yards and one touchdown in Super Bowl XLII (2/3).

2006 (16/16, 3/3)

- · Was voted an offensive co-captain by his teammates.
- Finished third in the AFC with 3,529 passing yards, 319 completions and 24 touchdown passes.
- Threw four touchdowns in a game twice at Minnesota (10/30) and at Green Bay (11/19).
- Recorded a 100.0 or higher passer rating six times in 2006
- Recorded 300 or more passing yards three times in 2006.
- Was named FedEx Air NFL Player of the Week after completing 29-of-43 passes for 372 yards with four touchdowns and an interception against the Vikings (10/30).
- Kept the Patriots final scoring drive alive in the victory vs.
 Chicago (11/26) by juking Brian Urlacher and gaining 11 yards on a third-and-9 scramble in the fourth quarter.
- Rushed for a career-high 31 yards on 10 carries in the victory over Jacksonville (12/24).
- Completed 22-of-34 passes for 212 yards and two touchdowns in the Patriots AFC Wild Card victory over the Jets (1/7).
- Connected on 27-of-51 passes for 280 yards and two touchdowns with three interceptions in the Patriots AFC Divisional playoff victory over San Diego (1/14). Quarterbacked his 24th career game-winning drive following a fourth quarter deficit. Kept the Patriots game-tying touchdown drive alive with a 12-yard pass to Jabar Gaffney on

third-and-3 in the fourth quarter. Two plays later, found Reche Caldwell in the corner of the end zone for a 4-yard touchdown in the fourth quarter.

 Completed 21-of-34 passes for 232 yards and a touchdown in the AFC Championship Game at Indianapolis (1/21). Kept the Patriots second touchdown drive alive with a 27-yard completion to Troy Brown on fourth-and-6 in the second quarter.

2005 (16/16, 2/2)

- · Selected to his third Pro Bowl.
- · Led the NFL with a then career-high 4,110 passing yards.
- Finished second in the AFC with 334 completions.
- · Finished third in the AFC with 26 touchdown passes.
- Was voted an offensive co-captain for the 2005 season by his teammates.
- Recorded six passer ratings of 100.0 or higher, four 300vard passing performances and four game-winning drives.
- Became just the second player in Patriots history to pass for more than 4,000 yards in a season.
- Named AFC Offensive Player of the Week after registering a 140.4 passer rating and completing 22-of-27 passes for 350 yards and three touchdowns against the Atlanta Falcons (10/9).
- Completed 15-of-27 passes for 201 yards and three touchdowns against Jacksonville (1/7), setting an NFL-record with his 10th consecutive playoff victory as a starting quarterback.

2004 (16/16, 3/3)

- Named to his second career Pro Bowl as the Patriots won Super Bowl XXXIX.
- Registered a then career-high 92.6 passer rating, the second highest rating in Patriots history at the time.
- · Finished second in the AFC with 28 touchdown passes.
- Led the NFL with a 109.4 passer rating in the playoffs and was the only quarterback in the playoffs not to throw an interception in 2004.
- Was voted an offensive co-captain for the 2004 season by his teammates.
- Completed 18-of-27 passes for 144 yards and a touchdown for a 92.2 passer rating in the Patriots 20-3 victory over the Indianapolis Colts (1/16) in the Divisional Playoffs. Gave the Patriots a commanding 20-3 lead with a 1-yard touchdown plunge with 7:10 remaining in the game.
- Connected on 14-of-21 passes for 207 yards and two touchdowns in the Patriots 41-27 AFC Championship victory over the Pittsburgh Steelers (1/23). Amassed a 130.5 passer rating, the highest rating of his playoff career and the fourth highest rating in any game in his career. Found a streaking Deion Branch for a season-long 60-yard touchdown bomb in the first quarter.
- Became the Patriots all-time playoff touchdown leader with the 60-yard scoring pass, the eighth passing touchdown of his playoff career.
- Completed 23-of-33 passes for 236 yards and two touchdowns for a 110.2 passer rating in the Patriots 24-21 victory over the Philadelphia Eagles in Super Bowl XXXIX. Tied Bart Starr for the NFL record with his ninth consecutive

playoff victory.

2003 (16/16, 3/3)

- Named Super Bowl XXXVIII MVP after completing 32-of-48
 passes for 354 yards and three touchdowns as the Patriots
 beat Carolina 32-29 and won their second title in three
 seasons.
- Capped off a regular season in which he completed 317 passes for 3,620 yards and 23 touchdowns.
- Ranked second in the AFC in pass attempts (527), third in passing yards (3,620) and fourth in completions (317).
- Recorded three touchdown passes of 50 yards or more.
- · Completed seven passes for 45 yards or more.
- Recorded six games with a passer rating of more than 100.0.
- Did not throw an interception at home in the regular season
- Named AFC Offensive Player of the Week, FedEx Air Player of the Week and Snickers Hungriest Player of the Game after completing 20-of-35 passes for 350 yards and three touchdowns in New England's 30-26 come-from-behind victory over the Denver Broncos on Monday Night Football (11/3). Connected on four-of-five passes for 58 yards in the Patriots game-winning touchdown drive in the fourth quarter. Concluded the six-play, game-winning drive by finding David Givens for an 18-yard touchdown strike in the corner of the end zone with 30 seconds remaining in the game.
- Connected on 29-of-47 passes for 368 yards and two touchdowns in the Patriots come-from-behind 23-20 overtime victory over the Houston Texans (11/23). Engineered the 12th fourth quarter or overtime comeback of his career.
 Rolled out on a bootleg and found Daniel Graham in the end zone for a 4-yard touchdown on fourth-and-1 to tie the game at 20 with 40 seconds remaining in regulation.
- Named AFC Offensive Player of the Week for his four-touchdown performance against the Buffalo Bills (12/27). Registered a season-high 122.9 passer rating while completing 21-of-32 passes for 204 yards and a season-high four touchdowns in the Patriots 31-0 victory over the Bills.
- Completed 21-of-41 passes for 201 yards and a touchdown in the Patriots 17-14 Divisional Playoff victory over the Tennessee Titans (1/10).
- Connected on 22-of-37 passes for 237 yards and a touchdown in the Patriots 24-14 AFC Championship victory over the Indianapolis Colts (1/18). Connected with David Givens for a 7-yard touchdown reception on a hitch-and-go to give the Patriots an early 7-0 lead.
- Earned Super Bowl MVP honors after completing 32-of-48 passes for 354 yards and three touchdowns against the Carolina Panthers in Super Bowl XXXVIII. Completed 4-of-5 passes in the final 1:08 to lead the Patriots on a Super Bowl-winning drive that culminated in Adam Vinatieri's winning field goal with four seconds left in the contest.

2002 (16/16)

- · Led the NFL with 28 touchdown passes.
- Completed 373-of-601 passes for 3,764 yards while starting all 16 games at quarterback.
- · Ranked third in the AFC in attempts (601), fourth in comple-

TOM BRADY **STATISTICS**

POS- OR HT: 6-4 WT: 225 LRS YEAR: 20TH ACQ: D6R-QQ (199TH) COLLEGE: MICHIGAN RORN: 8/3/77

	POS: QB	HT: 6-4	WT:	225 LE	SS Y	EAR	: 20 [™]	ACQ: D	6B-0	0 (19	9 [™])	COLLE	GE: M	IICHIGA	N BC	RN: 8/3/7	7
REGU	LAR SEAS	ON PA	SSIN	IG STA	TIST	ICS											
Year	Team	G/S		Att	C	mp	Yds	Yds/A		Pct	TD	TD %	Int	Int %	Lg	Sacks	Ratin
2000	Patriots	1/0		3		1	6			33.3	0	0.0	0	0.0	6	0/0	
2001	Patriots	15/14		413		264	2,843			63.9	18	4.4	12	2.9	91t	41/216	
2002	Patriots	16/16		601		373	3,764		26	62.1	28	4.7	14	2.3	49t	31/190	
2003	Patriots	16/16		527		317	3,620			60.2	23	4.4	12	2.3	82t	32/219	
2004	Patriots	16/16		474		288	3,692			60.8	28	5.9	14	3.0	50	26/162	
2005	Patriots	16/16		530		334	4,110			63.0	26	4.9	14	2.6	71	26/188	
2006	Patriots	16/16		516		319	3,529		84	61.8	24	4.7	12	2.3	62t	26/175	
2007	Patriots	16/16	5	578	3	398	4,806			68.9	50	8.7	8	1.4	69t	21/128	
2008	Patriots	1/1	_	11		_7	76			63.6	0	0.0	0	0.0	26	0/0	
2009	Patriots	16/16		565		371	4,398		78	65.7	28	5.0	13	2.3	81t	16/86	
2010	Patriots	16/16		492		324	3,900			65.9	36	7.3	4	0.8	79t	25/175	
2011	Patriots	16/16		611		401	5,235			65.6	39	6.4	12	1.9	99t	32/173	
2012	Patriots	16/16		637		401	4,827			63.0	34	5.3	8	1.3	83t	27/182	
2013	Patriots	16/16		628		80	4,343			60.5	25	4.0	11	1.8	81t	40/256	
2014	Patriots	16/16		582		373	4,109		.14	64.1	33	5.7	9	1.5	69t	21/134	
2015	Patriots	16/16		624		102	4,770			64.4	36	5.8	7	1.1	76t	38/225	
2016	Patriots	12/12		432		291	3,554		23	67.4	28	6.5	2	0.5	79t	15/87	
2017	Patriots	16/16		581		885	4,577			66.3	32	5.5	8	1.4	64t	35/201	
2018	Patriots	16/16		570		375	4,355			65.8	29	5.1	11	1.9	63t	21/147	
2019	Patriots	16/16		613		373	4,057			60.8	24	3.9	8	1.3	59	27/185	
Totals				9,988		377	74,571	7.	47	63.8	541	5.4	179	1.8	99t	500/3,129	97.
	SEASON P		631				V.1.	V4. /				TD 0/		1.10/		6	D. //
/ear 2001	Team Patriots	G/S 3/3		Att 97	C	тр 60	ras 572	Yds/A	477 90	Pct 61.9	<i>טו</i> 1	<i>TD</i> %	int 1	<i>Int</i> % 1.0	Lg 29	5/36	Ratin 77
2003	Patriots	3/3		126		75	792			59.5	5	4.0	2	1.6	52t	0/0	
2004	Patriots	3/3		81		55	587		25	67.9	5	6.2	0	0.0	60t	7/57	
2005	Patriots	2/2		63		35	542			55.6	4	6.3	2	3.2	73t	4/12	
2006	Patriots	3/3		119		70	724			58.8	5	4.2	4	3.4	49	4/22	
2007	Patriots	3/3		109		77	737			70.6	6	5.5	3	2.8	53	8/52	
2009	Patriots	1/1		42		23	154			54.8	2	4.8	3	7.1	24	3/22	
2010	Patriots	1/1		45		29	299			64.4	2	4.4	1	2.2	37	5/40	
2011	Patriots	3/3		111		75	878		.91	67.6	8	7.2	4	3.6	61t	3/15	
2012	Patriots	2/2		94		54	664		06	57.4	4	4.3	2	2.1	47	1/9	
2013	Patriots	2/2		63		37	475		54	58.7	1	1.6	0	0.0	53	4/34	
2014	Patriots	3/3		135		93	921			68.9	10	7.4	4	3.0	46	4/24	
2015	Patriots	2/2		98		55	612		24	56.1	3	3.1	2	2.0	42	4/18	
2016	Patriots	3/3		142		93	1,137			65.5	7	4.9	3	2.1	48	9/42	
2017	Patriots	3/3		139		89	1,132			64.0	8	5.8	0	0.0	50	4/17	
2018	Patriots	3/3		125		85	953			68.0	2	1.6	3	2.4	35	1/89	
2019	Patriots	1/1		37		20	209		65	54.1	0	0.0	1	2.7	29	0/0	
Totals		41/4	1	1,626	1,0		11,388			63.0	73	4.5	35	2.2	73t	66/409	
RUSH	ING STATI	STICS	_												_		
REGUL	AR SEASON	I	RUS	HING			FUM	BLES	Yea	STSEA	SON eam	No		RUSHIN Is Avg			FUMBL No Los
Year	Team	No	Yds	Avg	Lg	TD		Lost	200		triots						1
	Patriots	0	0	0.0	0	0	0	0	200		triots			8 1.5			0
	Patriots	36	43	1.2	12	0	12	3	200		triots			3 0.4			1
	Patriots	42	110	2.6	15	1	11	5	200		triots			8 2.7			2
2003	Patriots	42	63	1.5	11	1	13	5	200		triots			8 2.3			2
	Patriots	43	28	0.7	10	0	7	5	200		triots			-1 -0.3			1
	Patriots	27	89	3.3	15	1	4	3	200		triots			0.0			1
	Patriots	49	102	2.1	22	0	12	4	2010		triots			2 1.0			1
2007	Patriots	37	98	2.6	19	2	6	4	201		triots			0 1.1			0
2008	Patriots	0	0	0.0	0	0	0	0	2012		triots			4 1.3			0
	Patriots	29	44	1.5	9	1	4	2	201		triots			6 2.0			1
2010	Patriots	31	30	1.0	9	1	3	1	2014		triots			0 0.9			0
2011	Patriots	43	109	2.5	13	3	6	2	201		itriots			9 2.1		-	0
2012	Patriots	23	32	1.4	7	4	2	0	201		itriots			9 Z.1 3 1.4			0
2013	Patriots	32	18	0.6	11	0	9	3	201		itriots			3 1.4 8 1.1		-	0
2014	Patriots	36	57	1.6	17	0	6	3	2018		itriots			o 1.1 4 -0.8			1
2015	Patriots	34	53	1.6	13	3	6	2	2019		itriots			4 -0.8 0 0.0		-	0
2016	Patriots	28	64	2.3	15	0	5	0		9 Pa als – 1							1 2
2010					7	0	7	3						v 1.4	. 22		

2 ADDITIONAL STATISTICS: Receiving — 2001: 1 for 23 yards (12/22/01 vs. Miami); 2015: 1 for 36 yards (12/6/15 vs. Philadelphia); 2018: 1 for 6 yards (11/11/18 at Tennessee). Punting — 2003: 1 for 36 yards, downed at 1-yard line (12/7/03 vs. Miami); 2011: 1 for 48 yards, downed at 10-yard line (1/14/12 vs. Denver); 2013: 1 for 32 yards, fair caught at 22-yard line (1/2/29/13 vs. Buffalo).

1.3

Totals - 20 Years 606 1,037

2019 Patriots

BRADY'S CAREER **GAME-BY-GAME**

						PASSIN	IG								RUS	HING		
2000	OPPONENT	P/S	ATT	CMP	YDS	PCT	TD	LG	INT	5	YDS	RATING	RUSH	YDS	LG	TD	W/L	SCORE
11/23 at		p	3	1	6	33.3	0	6	0	0	0	42.4	-	-	-	-	L	9-34
2000 Tot	tals	1/0	3	1	6	33.3	0	6	0	0	0	42.2	0	0	0	0		0-0
						PASSIN	IG								RUS	HING		
2001	OPPONENT	P/S	ATT	CMP	YDS	PCT	TD	LG	INT	5	YDS	RATING	RUSH	YDS	LG	TD	W/L	SCORE
09/09 at	Cincinnati		ot Play														L	17-23
09/23	N.Y. Jets	p	10	5	46	50.0	0	21	0	0	0	62.9	1	9	9	0	L	3-10
09/30	Indianapolis	S	23 24	13 12	168 86	56.5 50.0	0	38 15	0	1	9 17	79.6 58.7	1 2	2	2	0	W	44-13 10-30
10/07 at 10/14	San Diego	S	54 54	33	364	61.1	2	15 26	0	3	17	93.4	1	0	0	0	L W	29-26 ot
	Indianapolis	S	20	16	202	80.0	3	91t	0	0	0	148.3	2	-2	-1	0	W	38-17
10/28 at	Denver	S	38	25	203	65.8	2	30t	4	2	20	57.1	2	-1	0	0	ï	20-31
11/04 at	Atlanta	S	31	21	250	67.7	3	44t	0	3	14	124.4	3	0	1	0	W	24-10
11/11	Buffalo	S	21	15	107	71.4	1	26	1	7	36	78.9	4	-1	2	0	W	21-11
11/18	St. Louis	S	27	19	185	70.4	1	27	2	2	6	70.8	2	6	7	0	L	24-17
11/25	New Orleans	S	26	19	258	73.1	4	41t	0	4	17	143.9	4	14	11	0	W	34-17
12/02 at	N.Y. Jets	S	28	20	213	71.4	0	46	0	3	22	93.3	3	0	2	0	W	17-16
12/09	Cleveland	S	28	19	218	67.9	0	23	2	3	9	61.3	4	-3	0	0	W	27-16
12/16 at		S	35	19	237	54.3	0	40	1	5	31	63.6	3	13	12	0	W	12-9 ot
12/22	Miami	S	19	11	108	57.9	1	23t	0	3	14	91.6	3	-5	-1	0	W	20-13
01/06 at		S	29	17	198	58.6	1	31	2	1	2	62.1	1	2	2	0	W	38-6
2001 Tot		15/14			2843	63.9	18	91t	12	41	216	86.5	36	43	12	0	w	11-3
01/19	Oakland Division to	S	52	32	312	61.5	0	29	1	2	15	70.4	5	16	6t	1	W	16-13 ot
	Pittsburgh	S	18	12	115	66.7	0	28	0	2	14	84.3	2	3	2	0	W	24-17
02/03 2001 Pos	St. Louis	S 3/3	27 97	16 60	145 572	59.3 61.9	1 1	23 29	0 1	1 5	7 36	86.2 77.3	1	3 22	3 6t	0 1	W	20-17 3-0
200110.	313011	3/3			312	01.3						77.5	Ů		O.			3-0
						PASSIN										HING		
2002	OPPONENT	P/S	ATT	CMP	YDS	PCT	TD	LG	INT	S	YDS	RATING	RUSH	YDS	LG	TD	W/L	SCORE
09/09	Pittsburgh	S	43	29	294	67.4	3	40t	0	2	14	110.0	-	-	-	-	W	30-14
09/15 at		S	35 54	25 39	269 410	71.4	2	49t 38t	1	0	0 11	100.8 110.9	2	5 2	4	0	W	44-7 41-38 ot
09/22	Kansas City San Diego	S	53	39	353	72.2 67.9	2	38t 26	1	0	0	83.3	1	3	3	0	W L	14-21
10/05 at	Miami	S	31	30 17	240	54.8	2	34t	2	3	32	63.3 74.7	1	0	0	0	L	13-26
10/03 at	Green Bay	S	44	24	183	54.5	1	18	3	2	17	44.0	5	26	12	0	i	10-28
10/13	Denver	S	29	15	130	51.7	1	17	0	5	20	75.4	2	5	4	0	Ĺ	16-24
11/03 at		S	26	22	265	84.6	3	31	0	1	2	147.6	1	-1	-1	0	W	38-7
11/10 at	Chicago	S	55	36	328	65.5	3	36t	1	2	13	92.1	3	16	13	0	W	33-30
11/17 at	Oakland	S	30	18	172	60.0	0	33	0	4	25	76.0	1	1	1	0	Ĺ	20-27
11/24	Minnesota	S	34	21	239	61.8	3	27	0	2	20	112.3	6	4	5	0	W	24-17
11/28 at	Detroit	S	30	18	210	60.0	0	28	1	0	0	67.4	4	12	8	0	W	20-12
12/08	Buffalo	S	27	15	183	55.6	2	41	0	0	0	101.3	5	-5	0	0	W	27-17
12/16 at	Tennessee	S	29	14	134	48.3	0	35	1	3	17	47.2	2	10	10t	1	L	7-24
12/22	N.Y. Jets	S	37	19	133	51.4	1	15	1	2	14	57.6	4	24	15	0	L	17-30
12/29	Miami	S	44	25	221	56.8	1	23	1	1	5	68.5	4	8	4	0	W	27-24 ot
2002 Tot	tals	16/16	601	373	3764	62.1	28	49t	14	31	190	85.7	42	110	15	1		9-7
						PASSIN	IG								RUS	HING		
2003	OPPONENT	P/S	ATT	CMP	YDS	PCT	TD	LG	INT	5	YDS	RATING	RUSH	YDS	LG	TD	W/L	
09/07 at	Buffalo	S	28	14	123	50.0	0	42	4	2	20	22.5	-	-	-	-	L	0-31
09/14 at	Philadelphia	S	44	30	255	68.2	3	27	0	2	8	105.8	6	7	4	0	W	31-10
09/21	N.Y. Jets	S	25	15	181	60.0	0	31	0	5	34	82.3	3	-1	1	1	W	23-16
	Washington	S	38	25	289	65.8	2	29	3	1	8	73.2	1	2	2	0	L	17-20
10/05	Tennessee	S	31	17	219	54.8	1	58	0	3	26	88.0	3	2	4	0	W	38-30
10/12	N.Y. Giants	S	21	8	112	38.1	0	39	0	2	21	56.1	3	0	2	0	W	17-6
	Miami	S	34 33	24	283	70.6	2	82 4E	0	1	10	115.2	3	10	5	0	W	19-13 ot
10/26	Cleveland	S		20	259	60.6	0	45	0	1	6	85.3	2	-2	-1	0	W	9-3
11/03 at		S S	35 34	20	350	57.1 44.1	3	66 57	1	0 2	0	108.0 64.8	2	-1 3	0	0	W	30-26 12-0
11/16 11/23 at	Dallas	2	34 47	15 29	212 368	61.7	2	57 33	2	4	24	64.8 82.6	6	3 15	6	0	W	12-0 23-20 ot
		S	35	29	236	74.3	2	33 31	2	2	10	82.6 87.3	2	15 -1	0	0	W	38-34
11/30 dt	Indianapolis Miami	S	31	16	163	51.6	0	25	0	3	13	67.0	2	-2	-1	0	W	12-0
12/14	Jacksonville	S	34	22	228	64.7	2	32	0	2	16	103.6	1	7	7	0	W	27-13
12/17	Jucksonville	J	J-1	22	220	UT./	_	JŁ	U	-	10	103.0		,	- /	U	***	21 13

														•				
12/20 at N.Y. Jo	ets	S	25	15	138	60.0	2	35	0	0	0	101.8	2	1	2	0	W	21-16
12/27 Buffal	lo	S	32	21	204	65.6	4	30	0	2	14	122.9	5	23	11	0	W	31-0
2003 Totals		16/16	527	317	3620	60.2	23	82t	12	32	219	85.9	42	63	11	1		14-2
01/10 Tenne	0000	5	41	21	201	51.2	1	41	0	0	0	73.3	5	5	5	0	W	17-14
			37										5		2			
	napolis	S		22	237	59.5	1	28	1	0	0	76.1	-	1		0	W	24-14
02/01 Caroli		S	48	32	354	66.7	3	52	1	0	0	100.5	2	12	12	0	W	32-29
2003 Postseas	son	3/3	126	75	792	59.5	5	52	2	0	0	84.5	12	18	12	0		3-0
					- 1	PASSIN	G								RUSH	ING		
2004 OPPO	ONENT	P/S	ATT	CMP	YDS	PCT	TD	LG	INT	S	YDS	RATING	RUSH	YDS	LG	TD	W/L	SCORE
9/09 Indian	napolis	S	38	26	335	68.4	3	29	1	2	15	111.2	1	-1	-1	0	W	27-24
09/19 at Arizon		S	26	15	219	57.7	2	27	2	2	12	78.8	5	3	3	0	W	23-12
10/03 at Buffal		S	30	17	298	56.7	2	44	0	0	0	112.9	2	2	3	0	W	31-17
		S	19	7	76	36.8	2	28	1	1	7	62.6	4	-1	2	0	W	24-10
10/17 Seattl		S	30	19	231	63.3	1	48	1	1	7	84.2	3	7	6	0	W	30-20
10/24 N.Y. J		S	29	20	230	69.0	1	42	0	3	20	104.1	3	-3	-1	0	W	13-7
10/31 at Pittsb	ourgh	S	43	25	271	58.1	2	23	2	4	28	72.9	-	-	-	-	L	20-34
11/07 at St. Lo	uis	S	31	18	234	58.1	2	50	0	2	9	103.4	3	1	3	0	W	40-22
11/14 Buffal	lo	S	35	19	233	54.3	2	47	1	2	13	82.2	1	2	2	0	W	29-6
11/22 at Kansa	as City	S	26	17	315	65.4	1	48	0	1	6	119.9	5	-1	3	0	W	27-19
11/28 Baltin	nore	S	30	15	172	50.0	0	37	0	1	2	67.6	3	3	4	0	W	24-3
12/05 at Clevel		S	20	11	157	55.0	1	44	1	2	14	76.5	1	10	10	0	W	42-15
12/12 Cincin		S	26	18	260	69.2	2	48	0	1	3	127.1	5	2	3	0	W	35-28
12/20 at Miam		S	29	18	171	62.1	3	31t	4	2	15	73.3	2	-2	-1	0	L	28-29
				21	264		2		0		6			-2			_	
12/26 at N.Y. J		S	32			65.6		35		1		112.0	4		5	0	W	23-7
	rancisco	S	30	22	226	73.3	2	25	1	1	5	102.9	1	3	3	0	W	21-7
2004 Totals		16/16	474	288	3692	60.8	28	50	14	26	162	92.6	43	28	10	0		14-2
01/16 Indiar	napolis	S	27	18	144	66.7	1	17	0	3	29	92.2	4	6	3	1	W	20-3
01/23 at Pittsb	ourgh	S	21	14	207	66.7	2	60t	0	2	11	130.5	2	-2	-1	0	W	41-27
02/06 Philad	delphia	S	33	23	236	69.7	2	27	0	2	17	110.2	1	-1	-1	0	W	24-21
2004 Postseas	son	3/3	81	55	587	67.9	5	60t	0	7	57	109.4	7	3	3	1		3-0
					- 1	PASSIN	G								RUSH	ING		
2005 OPPO	ONFNT	P/S	ΔΤΤ	СМР		PASSINO PCT		IG	INT	ς	YDS	RATING	RIISH		RUSH		W/I	SCORE
	ONENT	P/S	<i>ATT</i>	CMP	YDS	PCT	TD	LG	INT 0	S	YDS	RATING	RUSH	YDS	LG	TD	W/L	SCORE
09/08 Oakla	ınd	S	38	24	YDS 306	PCT 63.2	TD 2	35	0	0	0	105.8	RUSH				W	30-20
09/08	ind ina	S	38 44	24 23	YDS 306 270	PCT 63.2 52.3	TD 2 1	35 71	0	0	0 21	105.8 69.3		YDS	LG	TD	W	30-20 17-27
09/08 Oakla 09/18 at Caroli 09/25 at Pittsb	ind ina ourgh	S S S	38 44 41	24 23 31	YDS 306 270 372	PCT 63.2 52.3 75.6	TD 2 1 0	35 71 30	0 1 1	0 2 3	0 21 26	105.8 69.3 92.7	3 -	YDS -1	LG 0	TD 0	W L W	30-20 17-27 23-20
09/08	ind ina ourgh Jiego	S S S	38 44 41 32	24 23 31 19	YDS 306 270 372 224	PCT 63.2 52.3 75.6 59.4	10 2 1 0 1	35 71 30 30t	0 1 1	0 2 3 1	0 21 26 8	105.8 69.3 92.7 78.1	3 - - 2	YDS -1 4	LG 0 - 4	1D 0 - - 0	W L W L	30-20 17-27 23-20 17-41
09/08 Oakla 09/18 at Caroli 09/25 at Pittsb 10/02 San D 10/09 at Atlant	and ina ourgh Jiego ta	S S S S	38 44 41 32 27	24 23 31 19 22	YDS 306 270 372 224 350	907 63.2 52.3 75.6 59.4 81.5	10 2 1 0 1 3	35 71 30 30t 55	0 1 1 1	0 2 3 1	0 21 26 8 8	105.8 69.3 92.7 78.1 140.4	3 - - 2 1	<i>YDS</i> -1 4 1	LG 0 - 4 1	7D 0 - 0 0 0	W L W L	30-20 17-27 23-20 17-41 31-28
09/08	and ina ourgh Jiego ta	S S S	38 44 41 32 27 46	24 23 31 19	YDS 306 270 372 224	PCT 63.2 52.3 75.6 59.4	10 2 1 0 1	35 71 30 30t	0 1 1	0 2 3 1 1 0	0 21 26 8 8	105.8 69.3 92.7 78.1	3 - - 2	YDS -1 4	LG 0 - 4	7D 0 - 0 0 0 0	W L W L	30-20 17-27 23-20 17-41
09/08 Oakla 09/18 at Caroli 09/25 at Pittsb 10/02 San D 10/09 at Atlant	ind ina ourgh Iiego ta er	S S S S	38 44 41 32 27	24 23 31 19 22	306 270 372 224 350	907 63.2 52.3 75.6 59.4 81.5	10 2 1 0 1 3	35 71 30 30t 55	0 1 1 1	0 2 3 1	0 21 26 8 8	105.8 69.3 92.7 78.1 140.4	3 - - 2 1	<i>YDS</i> -1 4 1	LG 0 - 4 1	7D 0 - 0 0 0	W L W L	30-20 17-27 23-20 17-41 31-28
09/08 0akla 09/18 at Caroli 09/25 at Pittsb 10/02 San D 10/09 at Atlant 10/16 at Denve 10/30 Buffal	ind ina ourgh Iiego ta er	S S S S S	38 44 41 32 27 46	24 23 31 19 22 24	YDS 306 270 372 224 350 299	907 63.2 52.3 75.6 59.4 81.5 52.2	1D 2 1 0 1 3 1	35 71 30 30t 55 49	0 1 1 1 1 0	0 2 3 1 1 0	0 21 26 8 8	105.8 69.3 92.7 78.1 140.4 79.9	3 - - 2 1	YDS -1 4 1 12	16 0 - 4 1 12	7D 0 - 0 0 0 0	W L W L	30-20 17-27 23-20 17-41 31-28 20-28
09/08 0akla 09/18 at Caroli 09/25 at Pittsb 10/02 San D 10/09 at Atlant 10/16 at Denve 10/30 Buffal	ind ina ourgh liego ta er lo napolis	S S S S S	38 44 41 32 27 46 21	24 23 31 19 22 24 14	306 270 372 224 350 299 199	927 63.2 52.3 75.6 59.4 81.5 52.2 66.7	1D 2 1 0 1 3 1	35 71 30 30t 55 49 37	0 1 1 1 1 0 0	0 2 3 1 1 0 3	0 21 26 8 8 0 19	105.8 69.3 92.7 78.1 140.4 79.9 113.0	3 - - 2 1 1	YDS -1 - 4 1 12 4	16 0 - 4 1 12 4	TD 0	W L W L W	30-20 17-27 23-20 17-41 31-28 20-28 21-16
09/08 days of the control of the con	and ina burgh Jiego ta er Io napolis ii	S S S S S S S	38 44 41 32 27 46 21 33 36	24 23 31 19 22 24 14 22 21	YDS 306 270 372 224 350 299 199 265 275	907 63.2 52.3 75.6 59.4 81.5 52.2 66.7 58.3	10 2 1 0 1 3 1 1 3 2	35 71 30 30t 55 49 37 35 59	0 1 1 1 1 0 0 0	0 2 3 1 1 0 3 1 2	0 21 26 8 8 0 19 18	105.8 69.3 92.7 78.1 140.4 79.9 113.0 121.4 77.9	3 - 2 1 1 1 1	YDS -1 4 1 12 4 -1 -1	16 0 - 4 1 12 4 -1 -1	7D 0 - 0 0 0 0 0 0	W L W L W L	30-20 17-27 23-20 17-41 31-28 20-28 21-16 21-40 23-16
09/08 0akla 09/18 at Caroli 09/25 at Pittsb 10/02 San D 10/09 at Atlant 10/16 at Denve 10/30 Buffal 11/07 Indiar 11/13 at Miam 11/20 New O	and ina burgh biego ta er lo napolis i Orleans	S S S S S S S S	38 44 41 32 27 46 21 33 36 29	24 23 31 19 22 24 14 22 21 15	YDS 306 270 372 224 350 299 199 265 275 222	PCT 63.2 52.3 75.6 59.4 81.5 52.2 66.7 66.7 58.3 51.7	1D 2 1 0 1 3 1 1 3 2 3	35 71 30 30t 55 49 37 35 59	0 1 1 1 1 0 0 0 2	0 2 3 1 1 0 3 1 2 3	0 21 26 8 8 0 19 18 1	105.8 69.3 92.7 78.1 140.4 79.9 113.0 121.4 77.9 111.6	3 - 2 1 1 1 1 1	YDS -1 4 1 12 4 -1 -1 5	16 0 - 4 1 12 4 -1 -1 5	7D 0 - 0 0 0 0 0 0 0	W L W L W L W	30-20 17-27 23-20 17-41 31-28 20-28 21-16 21-40 23-16 24-27
09/08	ind ina burgh biego ta er lo napolis i Orleans as City	S S S S S S S S	38 44 41 32 27 46 21 33 36 29 40	24 23 31 19 22 24 14 22 21 15	306 270 372 224 350 299 199 265 275 222 248	PCT 63.2 52.3 75.6 59.4 81.5 52.2 66.7 66.7 58.3 51.7 55.0	10 2 1 0 1 3 1 1 3 2 3 1	35 71 30 30t 55 49 37 35 59 60t 25	0 1 1 1 1 0 0 0 0 2 0 4	0 2 3 1 1 0 3 1 2 3 3	0 21 26 8 8 0 19 18 1 28 16	105.8 69.3 92.7 78.1 140.4 79.9 113.0 121.4 77.9 111.6 42.5	3 - - 2 1 1 1 1 1 1 1	YDS -1 4 1 12 4 -1 -1 5 15	16 0 - 4 1 12 4 -1 -1 5	7D 0 	W L W L W L W	30-20 17-27 23-20 17-41 31-28 20-28 21-16 21-40 23-16 24-27 16-26
09/08 data 09/18 at Caroli 09/25 at Pittsb 10/02 San D 10/09 at Atlant 10/16 at Denve 10/30 Buffal 11/07 Indiar 11/13 at Miam 11/20 New C 11/27 at Kansa 12/04 N.Y. Ju	and ina ourgh viego ta er lo napolis ii Orleans as City ets	S S S S S S S S S	38 44 41 32 27 46 21 33 36 29 40 37	24 23 31 19 22 24 14 22 21 15 22 27	905 306 270 372 224 350 299 199 265 275 222 248 271	PCT 63.2 52.3 75.6 59.4 81.5 52.2 66.7 58.3 51.7 55.0 73.0	1D 2 1 0 1 3 1 1 3 2 3 1 0	35 71 30 30t 55 49 37 35 59 60t 25 25	0 1 1 1 1 0 0 0 2 0 4 0	0 2 3 1 1 0 3 1 2 3 3 2	0 21 26 8 8 0 19 18 1 28 16 20	105.8 69.3 92.7 78.1 140.4 79.9 113.0 121.4 77.9 111.6 42.5 93.4	3 	YDS -1 4 1 12 4 -1 -1 5 15	16 0 - 4 1 12 4 -1 -1 5 15 7	7D 0 0 0 0 0 0 0 0 0 0 0	W L W L W L W	30-20 17-27 23-20 17-41 31-28 20-28 21-16 21-40 23-16 24-27 16-26 16-3
09/08	and ina burgh biego ta er lo napolis i Orleans as City ets	S S S S S S S S S S S S S S S S S S S	38 44 41 32 27 46 21 33 36 29 40 37 38	24 23 31 19 22 24 14 22 21 15 22 27 29	306 270 372 224 350 299 199 265 275 222 248 271 329	963.2 52.3 75.6 59.4 81.5 52.2 66.7 66.7 58.3 51.7 55.0 73.0 76.3	10 2 1 0 1 3 1 1 3 2 3 1 0 2	35 71 30 30t 55 49 37 35 59 60t 25 25 40	0 1 1 1 1 0 0 0 0 2 0 4 0 2	0 2 3 1 1 0 3 1 2 3 3 2 1	0 21 26 8 8 0 19 18 1 28 16 20	105.8 69.3 92.7 78.1 140.4 79.9 113.0 121.4 77.9 111.6 42.5 93.4 97.4	3 2 1 1 1 1 1 1 1 1 4 4	YDS -1 4 1 12 4 -1 -1 5 15 19 17	16 0 - 4 1 12 4 -1 -1 5 15 7	7D 0 0 0 0 0 0 0 0 0 0 0	W L W L W L W U	30-20 17-27 23-20 17-41 31-28 20-28 21-16 21-40 23-16 24-27 16-26 16-3 35-7
09/08 at Caroli 09/18 at Caroli 09/25 at Pittsb 09/29 at Atlant 10/10 at Denve 10/30 Buffal 11/07 Indiar 11/13 at Miam 11/20 New (0 11/27 at Kansa 12/04 N.Y.Jú 12/11 at Buffal 12/17 Tampa	and ina burgh biego ta er lo napolis ii Orleans as City ets lo a Bay	S S S S S S S S S S S S S S S S S S S	38 44 41 32 27 46 21 33 36 29 40 37 38 31	24 23 31 19 22 24 14 22 21 15 22 27 29 20	306 270 372 224 350 299 199 265 275 222 248 271 329 258	963.2 52.3 75.6 59.4 81.5 52.2 66.7 66.7 58.3 51.7 55.0 73.0 76.3 64.5	7D 2 1 0 1 3 1 1 3 2 3 1 1 0 2 3 3	35 71 30 30t 55 49 37 35 59 60t 25 25 40 37	0 1 1 1 1 0 0 0 0 2 0 4 0 2	0 2 3 1 1 0 3 1 2 3 3 2 1 1	0 21 26 8 8 0 19 18 1 28 16 20 1	105.8 69.3 92.7 78.1 140.4 79.9 113.0 121.4 77.9 111.6 42.5 93.4 97.4 122.8	3	YDS -1 4 1 12 4 -1 -1 5 15 19 17 6	10 0 0 0 0 0 0 0 0 0 0 0 0 0 0 0 0 0 0	7D 0 0 0 0 0 0 0 0 0 0 0 0 0 0 0 0 0 0 0	W L W L W L W U W	30-20 17-27 23-20 17-41 31-28 20-28 21-16 21-40 23-16 24-27 16-26 16-3 35-7 28-0
09/08 at Caroli 09/18 at Caroli 09/25 at Pittsb 09/25 at Pittsb San D 10/09 at Atlant 10/16 at Denve 10/30 Buffal 11/07 Indian 11/20 New C 11/27 at Kansa 12/04 N.Y. Ju 12/11 at Buffal 12/11 at Buffal 12/11 at Buffal 12/11 at Buffal 12/11 at Buffal 12/11 at Buffal 12/11 at Buffal	and ina burgh biego ta er lo napolis ii Orleans as City ets lo a Bay ets	S S S S S S S S S S S S S S S S S S S	38 44 41 32 27 46 21 33 36 29 40 37 38 31 29	24 23 31 19 22 24 14 22 21 15 22 27 29 20 18	306 270 372 224 350 299 199 265 275 222 248 271 329 258 185	63.2 52.3 75.6 59.4 81.5 52.2 66.7 66.7 58.3 51.7 55.0 73.0 76.3 64.5 62.1	7D 2 1 0 1 3 1 1 3 2 3 1 0 0 2 3 2	35 71 30 30t 55 49 37 35 59 60t 25 40 37 23	0 1 1 1 1 0 0 0 2 0 4 0 2 0	0 2 3 1 1 0 3 1 2 3 3 2 1 1 1 3	0 21 26 8 8 0 19 18 1 28 16 20 1	105.8 69.3 92.7 78.1 140.4 79.9 113.0 121.4 77.9 111.6 42.5 93.4 97.4 122.8 89.0	3 2 1 1 1 1 1 1 1 1 1 4 4 4 3 3 3 3	-1 - 4 1 12 4 -1 -1 5 15 19 17 6 7	16 0 - 4 1 12 4 -1 -1 5 15 7 9 3 3 3	7D 0 0 0 0 0 0 0 0 0 0 0 0 0 0 0 0 0 0 0	W L W L W L W U W W W W	30-20 17-27 23-20 17-41 31-28 20-28 21-16 21-40 23-16 24-27 16-26 16-3 35-7 28-0 31-21
09/08 at Caroli 09/18 at Caroli 09/25 at Pittsb 10/02 at Atlant 10/16 at Denve 10/30 buffal 11/07 Indiar 11/20 New (Ansa 12/04 N.Y. J. 12/11 at Buffal 12/17 Tampi 12/17 Tampi 12/17 Tampi 12/16 at N.Y. J. 01/01 Miam	and ina burgh biego ta er lo napolis ii Orleans as City ets lo a Bay ets	S S S S S S S S S S S S S S S S S S S	38 44 41 32 27 46 21 33 36 29 40 37 38 31 29 8	24 23 31 19 22 24 14 22 21 15 22 27 29 20 18 3	7DS 306 270 372 224 350 299 199 265 275 222 248 271 329 258 185 37	63.2 52.3 75.6 59.4 81.5 52.2 66.7 58.3 51.7 55.0 73.0 76.3 64.5 62.1 37.5	7D 2 1 0 1 3 1 1 3 2 3 1 0 2 3 2 1	35 71 30 30t 55 49 37 35 59 60t 25 25 40 37 23 18	0 1 1 1 1 1 0 0 0 2 0 4 0 2 0 1 1 1	0 2 3 1 1 0 3 1 2 3 3 2 1 1 1 3 0 0	0 21 26 8 8 0 19 18 1 28 16 20 1 5	105.8 69.3 92.7 78.1 140.4 79.9 113.0 121.4 77.9 111.6 42.5 93.4 97.4 122.8 89.0 52.6	3 2 1 1 1 1 1 1 1 1 1 4 4 4 3 3 3 1 1	4 4 -1 -1 5 15 19 17 6 7 2	16 0	7D 0 0 0 0 0 0 0 0 0 0 0 0 0 0 0 0 0 0 0	W L W L W L W W W W W	30-20 17-27 23-20 17-41 31-28 20-28 21-16 21-40 23-16 24-27 16-26 16-3 35-7 28-0
09/08 at Caroli 09/18 at Caroli 09/25 at Pittsb 10/02 San D 10/09 at Atlant 10/16 at Denve 10/30 berfal 11/17 at Kansa 12/04 N.Y. Ju 12/11 at Buffal 12/17 Tampa 12/16 N.Y. Ju 01/101 Miam 2005 Totals	and ina burgh biego ta er lo napolis i Orleans as City ets lo a Bay ets ii	S S S S S S S S S S S S S S S S S S S	38 44 41 32 27 46 21 33 36 29 40 37 38 31 29 8 530	24 23 31 19 22 24 14 22 21 15 22 27 29 20 18 3	705 306 270 372 224 350 299 199 265 275 222 248 271 329 258 185 37 4110	63.2 52.3 75.6 59.4 81.5 52.2 66.7 58.3 51.7 55.0 73.0 76.3 64.5 62.1 37.5 63.0	7D 2 1 0 1 3 1 1 3 2 3 3 1 0 2 2 3 2 1 26	35 71 30 30t 55 49 37 35 59 60t 25 25 40 37 23 18	0 1 1 1 1 1 0 0 0 0 2 0 4 0 2 0 1 1 1 1 1	0 2 3 1 1 0 3 1 2 3 3 2 1 1 3 0 2 2 1 1 3 2 2 2 2 2 2 2 2 2 2 2 2 2 2 2	0 21 26 8 8 0 19 18 1 28 16 20 1 5 17 0	105.8 69.3 92.7 78.1 140.4 79.9 113.0 121.4 77.9 111.6 42.5 93.4 97.4 122.8 89.0 52.6 92.3	3 - - 2 1 1 1 1 1 1 1 4 4 3 3 3 1	4 1 1 12 4 -1 -1 5 15 19 17 6 7 2 89	16 0 0	7D 0 0 0 0 0 0 0 0 0 0 0 0 0 0 0 0 0 0 0	W L W L W L W W U W W U	30-20 17-27 23-20 17-41 31-28 20-28 21-16 21-40 23-16 24-27 16-26 16-3 35-7 28-0 31-21 26-28
09/08 at Caroli 09/18 at Caroli 09/25 at Pittsb 10/02 San D 10/09 at Atlant 10/16 at Denve 10/30 berfal 11/17 at Kansa 12/04 N.Y. Ju 12/11 at Buffal 12/17 Tampa 12/16 N.Y. Ju 01/101 Miam 2005 Totals	and ina burgh biego ta er lo napolis ii Orleans as City ets lo a Bay ets	S S S S S S S S S S S S S S S S S S S	38 44 41 32 27 46 21 33 36 29 40 37 38 31 29 8 530 27	24 23 31 19 22 24 14 22 21 15 22 27 29 20 18 3 3 334	705 306 270 372 224 350 299 199 265 275 222 248 271 329 258 185 37 4110	PCT 63.2 52.3 75.6 59.4 81.5 52.2 66.7 58.3 51.7 55.0 73.0 76.3 64.5 62.1 37.5 63.0 55.6	7D 2 1 0 1 3 1 1 3 2 3 1 0 2 3 2 1 26 3	35 71 30 30t 55 49 37 35 59 60t 25 25 40 37 23 18 71 63t	0 1 1 1 1 1 0 0 0 0 2 0 4 0 2 0 1 1 1 1 1	0 2 3 1 1 0 3 1 2 3 3 2 1 1 1 3 2 3 2 4 2 4 2 6 2 6 4 4 4 2 6 4 4 4 4 4 4 6 4 4 4 4	0 21 26 8 8 0 19 18 1 28 16 20 1 5 17 0 188 12	105.8 69.3 92.7 78.1 140.4 79.9 113.0 121.4 77.9 111.6 42.5 93.4 97.4 122.8 89.0 52.6 92.3 116.4	3 2 1 1 1 1 1 1 1 4 4 4 3 3 3 1 27 27 27 27 27 27 27 27 27 27 27 27 27	705 -1 -1 -1 -1 -1 -1 -1 -1 -1 -1 -1 -1 -1	16 0 0 4 1 1 1 1 2 4 4 -1 1 5 1 5 7 9 3 3 3 2 2 1 5 7	7D 0 0 0 0 0 0 0 0 0 0 0 0 0 0 0 0 0 0 0	W L W L W W L W W W L W W W L T10-6 W	30-20 17-27 23-20 17-41 31-28 20-28 21-16 21-40 23-16 24-27 16-26 16-3 35-7 28-0 31-21 26-28
09/08 at Caroli 09/18 at Caroli 09/25 at Pittsb 10/02 San D 10/09 at Atlant 10/16 at Denve 10/30 berfal 11/17 at Kansa 12/04 N.Y. Ju 12/11 at Buffal 12/17 Tampa 12/16 N.Y. Ju 01/101 Miam 2005 Totals	and ina burgh biego ta er lo napolis ii Orleans as City ets lo a Bay ets ii	S S S S S S S S S S S S S S S S S S S	38 44 41 32 27 46 21 33 36 29 40 37 38 31 29 8 530	24 23 31 19 22 24 14 22 21 15 22 27 29 20 18 3	705 306 270 372 224 350 299 199 265 275 222 248 271 329 258 185 37 4110	63.2 52.3 75.6 59.4 81.5 52.2 66.7 58.3 51.7 55.0 73.0 76.3 64.5 62.1 37.5 63.0	7D 2 1 0 1 3 1 1 3 2 3 3 1 0 2 2 3 2 1 26	35 71 30 30t 55 49 37 35 59 60t 25 25 40 37 23 18	0 1 1 1 1 1 0 0 0 0 2 0 4 0 2 0 1 1 1 1 1	0 2 3 1 1 0 3 1 2 3 3 2 1 1 3 0 2 2 1 1 3 2 2 2 2 2 2 2 2 2 2 2 2 2 2 2	0 21 26 8 8 0 19 18 1 28 16 20 1 5 17 0	105.8 69.3 92.7 78.1 140.4 79.9 113.0 121.4 77.9 111.6 42.5 93.4 97.4 122.8 89.0 52.6 92.3	3 - - 2 1 1 1 1 1 1 1 4 4 3 3 3 1	4 1 1 12 4 -1 -1 5 15 19 17 6 7 2 89	16 0 0	7D 0 0 0 0 0 0 0 0 0 0 0 0 0 0 0 0 0 0 0	W L W L W L W W U W W U	30-20 17-27 23-20 17-41 31-28 20-28 21-16 21-40 23-16 24-27 16-26 16-3 35-7 28-0 31-21 26-28
09/08 Oakla 09/18 at Caroli 09/25 at Pittsb 10/02 San D 10/09 at Atlant 10/16 at Denve 10/17 Indian 11/20 Indian 11/21 at Kansa 12/04 N.Y. Ju 12/17 Tampa 12/17 Jacks 10/101 Jacks 10/107 Jacks 10/104 Jacks 10/107 Jacks 10/104 Jacks 10/107 Jacks	and ina burgh biego ta er lo napolis ii Orleans as City ets lo a Bay ets ii	S S S S S S S S S S S S S S S S S S S	38 44 41 32 27 46 21 33 36 29 40 37 38 31 29 8 530 27	24 23 31 19 22 24 14 22 21 15 22 27 29 20 18 3 3 334	705 306 270 372 224 350 299 199 265 275 222 248 271 329 258 185 37 4110	PCT 63.2 52.3 75.6 59.4 81.5 52.2 66.7 58.3 51.7 55.0 73.0 76.3 64.5 62.1 37.5 63.0 55.6	7D 2 1 0 1 3 1 1 3 2 3 1 0 2 3 2 1 26 3	35 71 30 30t 55 49 37 35 59 60t 25 25 40 37 23 18 71 63t	0 1 1 1 1 1 0 0 0 0 2 0 4 0 2 0 1 1 1 1 1	0 2 3 1 1 0 3 1 2 3 3 2 1 1 1 3 2 3 2 4 2 4 2 6 2 6 4 4 4 2 6 4 4 4 4 4 4 6 4 4 4 4	0 21 26 8 8 0 19 18 1 28 16 20 1 5 17 0 188 12	105.8 69.3 92.7 78.1 140.4 79.9 113.0 121.4 77.9 111.6 42.5 93.4 97.4 122.8 89.0 52.6 92.3 116.4	3 2 1 1 1 1 1 1 1 4 4 4 3 3 3 1 27 27 27 27 27 27 27 27 27 27 27 27 27	705 -1 -1 -1 -1 -1 -1 -1 -1 -1 -1 -1 -1 -1	16 0 0 4 1 1 1 1 2 4 4 -1 1 5 1 5 7 9 3 3 3 2 2 1 5 7	7D 0 0 0 0 0 0 0 0 0 0 0 0 0 0 0 0 0 0 0	W L W L W W L W W W L W W W L T10-6 W	30-20 17-27 23-20 17-41 31-28 20-28 21-16 21-40 23-16 24-27 16-26 16-3 35-7 28-0 31-21 26-28
09/08 at Caroli 09/18 at Caroli 09/25 at Pittsb 10/02 San D 10/09 at Atlant 10/16 at Denve 10/30 Buffal 11/17 at Miam 11/20 New 0 11/27 at Kansa 12/04 N.Y. Ji 12/11 at Buffal 12/17 Tampi 12/26 at N.Y. Ji 01/01 Miam 01/01 Jacks 01/07 Jacks	and ina burgh biego ta er lo napolis ii Orleans as City ets lo a Bay ets ii	S S S S S S S S S S S S S S S S S S S	38 44 41 32 27 46 21 33 36 29 40 37 38 31 29 8 530 27 36	24 23 31 19 22 24 14 22 21 15 22 27 29 20 18 3 334 15 20	705 306 270 372 224 350 299 199 265 275 222 248 271 329 258 185 37 4110 201 341	PCT 63.2 52.3 75.6 59.4 81.5 52.2 66.7 58.3 51.7 55.0 76.3 64.5 62.1 37.5 63.0 55.6 55.6	7D 2 1 0 1 3 1 1 3 2 3 1 0 2 2 1 26 3 1	35 71 30 30t 55 49 37 35 59 60t 25 25 40 37 23 18 71 63t 73	0 1 1 1 1 1 0 0 0 2 0 4 0 2 0 1 1 1 1 1	0 2 3 1 1 0 3 1 2 3 3 2 1 1 3 0 2 4 0 2 6 4 0 0 2 6 4 0 0 2 6 4 0 0 0 2 6 4 0 0 0 0 0 0 0 0 0 0 0 0 0 0 0 0 0 0	0 21 26 8 8 8 0 0 19 18 1 1 28 16 20 1 5 17 0 188 12 0	105.8 69.3 92.7 78.1 140.4 79.9 113.0 121.4 77.9 111.6 42.5 93.4 97.4 122.8 89.0 52.6 92.3 116.4 74.0	3 - - 2 1 1 1 1 1 1 1 4 4 3 3 3 1 1 277 2 1	705 -1 -1 -1 -1 -1 -1 -1 -1 -1 -1 -1 -1 -1	16 0 0 4 1 1 12 4 4 -1 1 5 15 7 7 9 3 3 3 2 2 15 7 -1	7D 0 0 0 0 0 0 0 0 0 0 0 0 0 0 0 0 0 0 0	W L W L W W L W W W L W W W L T10-6 W	30-20 17-27 23-20 17-41 31-28 20-28 21-16 21-40 23-16 24-27 16-26 16-3 35-7 28-0 31-21 26-28
09/08 Oakla 09/18 at Caroli 09/25 at Pittsb 10/02 San D 10/09 at Atlant 10/16 at Denve 10/17 Indian 11/20 Indian 11/21 at Kansa 12/04 N.Y. Ju 12/17 Tampa 12/17 Jacks 10/101 Jacks 10/107 Jacks 10/104 Jacks 10/107 Jacks 10/104 Jacks 10/107 Jacks	and ina burgh biego ta er lo napolis ii Orleans as City ets lo a Bay ets ii	S S S S S S S S S S S S S S S S S S S	38 44 41 32 27 46 21 33 36 29 40 37 38 31 29 8 530 27 36	24 23 31 19 22 24 14 22 21 15 22 27 29 20 18 3 334 15 20	705 306 270 372 224 350 299 199 265 275 222 248 271 329 258 185 7 4110 341 542	PCT 63.2 52.3 75.6 59.4 81.5 52.2 66.7 58.3 51.7 55.0 76.3 64.5 62.1 37.5 63.0 55.6 55.6	7D 2 1 0 1 3 1 1 3 2 3 3 1 0 2 3 3 2 1 26 3 1 4	35 71 30 30t 55 49 37 35 59 60t 25 25 40 37 23 18 71 63t 73	0 1 1 1 1 1 0 0 0 2 0 4 0 2 0 1 1 1 1 1	0 2 3 1 1 0 3 1 2 3 3 2 1 1 3 0 2 4 0 2 6 4 0 0 2 6 4 0 0 2 6 4 0 0 0 2 6 4 0 0 0 0 0 0 0 0 0 0 0 0 0 0 0 0 0 0	0 21 26 8 8 8 0 0 19 18 1 1 28 16 20 1 5 17 0 188 12 0	105.8 69.3 92.7 78.1 140.4 79.9 113.0 121.4 77.9 111.6 42.5 93.4 97.4 122.8 89.0 52.6 92.3 116.4 74.0	3 - - 2 1 1 1 1 1 1 1 4 4 3 3 3 1 1 277 2 1	705 -1 -1 -1 -1 -1 -1 -1 -1 -1 -1 -1 -1 -1	16 0 0 4 1 1 12 4 4 -1 1 5 15 7 7 9 3 3 3 2 2 15 7 -1	7D 0 0 0 0 0 0 0 0 0 0 0 0 0 0 0 0 0 0 0	W L W L W L W W W W W W L L 10-6	30-20 17-27 23-20 17-41 31-28 20-28 21-16 21-40 23-16 24-27 16-26 16-3 35-7 28-0 31-21 26-28
09/08 at Caroli 09/18 at Caroli 09/25 at Pittsb 10/02 San D 10/09 at Atlant 10/16 at Denve 10/30 Buffal 11/17 at Miam 11/20 New 0 11/27 at Kansa 12/04 N.Y. Ju 12/11 at Buffal 12/17 Tampi 12/26 at N.Y. Ju 01/01 Miam 2005 Totals 01/07 Jacks 01/14 at Denve 2005 Postseas	and ina burgh biego ta er lo napolis ii Orleans as City ets lo a Bay ets ii	S S S S S S S S S S S S S S S S S S S	38 44 41 32 27 46 21 33 36 29 40 37 38 31 29 8 530 27 36	24 23 31 19 22 24 14 22 21 15 22 27 29 20 18 3 334 15 20	705 306 270 372 224 350 299 199 265 275 222 248 271 329 258 185 7 4110 341 542	PCT 63.2 52.3 75.6 59.4 81.5 52.2 66.7 58.3 51.7 55.0 73.0 64.5 62.1 37.5 63.0 65.6 65.6	7D 2 1 0 1 3 1 1 3 2 3 3 1 0 2 3 3 2 1 26 3 1 4	35 71 30 30t 55 49 37 35 59 60t 25 25 40 37 23 18 71 63t 73	0 1 1 1 1 1 0 0 0 2 0 4 0 2 0 1 1 1 1 1	0 2 3 1 1 0 3 1 2 3 3 2 1 1 3 0 2 4 0 2 6 4 0 0 2 6 4 0 0 2 6 4 0 0 0 2 6 4 0 0 0 0 0 0 0 0 0 0 0 0 0 0 0 0 0 0	0 21 26 8 8 8 0 0 19 18 1 1 28 16 20 1 5 17 0 188 12 0	105.8 69.3 92.7 78.1 140.4 79.9 113.0 121.4 77.9 111.6 42.5 93.4 97.4 122.8 89.0 52.6 92.3 116.4 74.0	3 - - 2 1 1 1 1 1 1 1 4 4 3 3 3 1 1 277 2 1	705 -1 -1 -1 -1 -1 -1 -1 -1 -1 -1 -1 -1 -1	16 0 0 4 1 1 12 4 4 -1 1 5 15 7 7 9 3 3 3 2 2 15 7 -1	7D 0 0 0 0 0 0 0 0 0 0 0 0 0 0 0 0 0 0 0	W L W L W L W W W W W W L TO-6 W L	30-20 17-27 23-20 17-41 31-28 20-28 21-16 21-40 23-16 24-27 16-26 16-3 35-7 28-0 31-21 26-28
09/08	and ina a purgh biego ta ta ter er lo nanpolis i i orleans as City ets lo a a Bay ets i conville er er er soon	S S S S S S S S S S S S S S S S S S S	38 444 411 322 277 466 211 333 366 229 400 377 388 311 299 8 8 8 530 63	24 23 31 19 22 24 14 22 21 15 22 27 29 20 18 3 3 334 15 20 35 5	705 306 270 372 224 350 299 265 275 222 248 271 329 258 185 37 4110 201 341 542	PCT 63.2 52.3 75.6 59.4 81.5 52.2 66.7 66.7 58.3 51.7 55.0 73.0 64.5 62.1 37.5 63.0 55.6 55.6 F.C. PCT	7D 2 1 0 1 3 1 1 3 2 3 3 1 0 2 2 3 2 1 26 3 1 4	35 71 30 30t 55 49 37 35 59 60t 25 25 40 37 23 18 71 63t	0 1 1 1 1 1 0 0 0 2 0 4 0 2 0 1 1 1 1 1 1 1 1 1 1 1 1 1 1 1 1 1	0 2 3 1 1 0 3 1 2 3 3 2 1 1 1 3 0 2 4 0 4 0 4 0 4 0 4 0 4 0 4 0 4 0 4 0	0 21 26 8 8 8 0 19 18 1 1 28 20 1 1 5 17 0 0 188 12 0	105.8 69.3 92.7 78.1 140.4 79.9 113.0 121.6 42.5 93.4 97.4 122.8 89.0 52.6 92.3 116.4 74.0 92.2	3 	YDS -1 -1 -1 -1 -1 -1 -1 -1 -1 -1 -1 -1 -1	16 0 0	7D 0 0 0 0 0 0 0 0 0 0 0 0 0 0 0 0 0 0 0	W L W L W L W W W W W L 10-6 W L	30-20 17-27 23-20 17-41 17-41 20-28 20-28 21-16 21-40 23-16 24-27 16-26 16-3 35-7 28-0 31-21 26-28 28-3 13-27 1-1
09/08 Oakla 09/18 at Caroli 09/25 at Pittsb 10/02 San D 10/09 at Atlant 10/16 at Denve 10/30 Buffal 11/07 Indian 11/20 New O 11/27 at Kansa 12/04 N.Y. Ju 12/17 Tampa 12/17 Tampa 12/17 Tampa 12/16 at N.Y. Ju 10/101 Miam 2005 Totals 01/07 Jacks 01/14 at Denve 2005 Postseas	and ina urigh tiego ta	S S S S S S S S S S S S S S S S S S S	38 44 41 32 27 466 21 33 366 29 40 37 38 8 530 27 36 63	24 23 31 19 22 24 14 22 21 15 22 27 29 20 18 3 3 334 15 20 35	705 306 270 372 224 350 299 199 265 275 222 248 271 329 258 185 37 4110 201 341 542	PCT 63.2 52.3 75.6 59.4 81.5 52.2 66.7 66.7 78.3 51.7 76.3 64.5 62.1 55.6 63.0 55.6 55.6 55.6 55.6	7D 2 1 0 1 3 1 1 3 2 2 3 3 1 1 0 2 2 3 2 1 26 3 1 4 4 5 7 D 2	35 71 30 30t 55 49 37 35 59 60t 25 25 40 37 23 18 71 63t 73 63t	0 1 1 1 1 1 0 0 0 2 0 0 4 4 0 2 0 1 1 1 1 1 1 1 1 1 1 1 1 1 1 1 1 1	0 2 3 1 1 0 3 1 2 3 3 2 1 1 3 0 2 6 4 0 4 0 4 4 0 4 5 4 5 6 4 5 7 8 7 8 7 8 7 8 7 8 7 8 7 8 7 8 7 8 7	0 21 26 8 8 8 0 19 18 1 28 16 20 1 1 5 17 0 18 12 0 12 0 12 12 12 12 12 12 12 12 12 12 13 14 14 15 15 16 17 17 17 18 18 18 18 18 18 18 18 18 18 18 18 18	105.8 69.3 92.7 78.1 140.4 79.9 113.0 121.4 77.9 111.6 42.5 93.4 97.4 122.8 89.0 52.6 92.3 116.4 74.0 92.2	3	YDS -1 -1 -1 -1 -1 -1 -1 -5 -15 -19 -17 -6 -7 -2 -89 -1 -1 -1 -3 -3 -3 -3 -3 -4 -4 -4 -4 -4 -4 -4 -4 -4 -4 -4 -4 -4	16 0	7D 0 0 0 0 0 0 0 0 0 0 0 0 0 0 0 0 0 0 0	W L W L W L W W W L W W W L L W W W L L W W W W L L W	30-20 17-27 23-20 17-41 31-28 20-28 21-16 21-40 24-27 16-26 16-3 35-7 31-21 26-28 28-3 13-27 1-1
09/08 at Caroli 09/18 at Caroli 09/25 at Pittsb 10/02 San D 10/09 at Atlant 10/16 at Denve 10/30 Buffal 11/07 Indiar 11/20 New 11/27 at Kansa 12/04 N.Y. Ju 12/11 at Buffal 12/17 Tampa 12/16 at N.Y. Ju 01/01 Miam 2005 Totals 01/07 Jacks 01/14 at Denve 2005 Postseas	and ina urigh initial purish it is a	\$ \$ \$ \$ \$ \$ \$ \$ \$ \$ \$ \$ \$ \$ \$ \$ \$ \$ \$	38 44 41 32 27 466 21 33 366 29 40 37 38 8 530 27 36 63 ATT 23 29	24 23 31 19 22 24 14 22 21 15 22 27 29 20 18 3 334 15 20 35	705 306 270 372 224 350 299 199 265 275 222 248 271 329 258 185 37 4110 201 341 542 YDS 163 220	PCT 63.2 52.3 75.6 59.4 81.5 52.2 66.7 58.3 51.7 76.3 64.5 62.1 37.5 62.1 37.5 63.0 55.6 55.6 55.6 55.6	7D 2 1 0 1 3 1 1 1 3 2 2 3 3 1 1 0 2 2 3 2 1 26 3 1 4 4 5 7 TD 2 1 1	35 71 30 30t 55 49 37 35 59 60t 25 25 40 37 23 18 71 63t 73 63t 73 63t	0 1 1 1 1 0 0 0 2 0 4 4 0 2 0 1 1 1 1 1 1 0 0 0 1 1 1 1 1 1 1 1	0 2 3 1 1 0 3 1 2 3 3 3 2 1 1 3 0 26 4 0 4 5 3 1	0 21 26 8 8 8 0 0 19 18 14 28 16 20 1 5 17 0 0 188 12 0 12 YDS 27 9	105.8 69.3 92.7 78.1 140.4 79.9 113.0 121.4 77.9 111.6 42.5 93.4 97.4 122.8 89.0 52.6 92.3 116.4.0 92.2	3 2 2 1 1 1 1 1 1 1 1 1 1 1 1 1 1 1	YDS -1 - 4 1 12 4 -1 -1 5 15 19 17 6 7 2 89 9 -1 8 YDS 3 -1	16 0 4 1 1 12 4 4 -1 1 5 15 7 9 3 3 3 2 2 15 7 -1 7 1 16 3 3 -1 1 16 16 16 16 16 16 16 16 16 16 16 16	7D 0 0 0 0 0 0 0 0 0 0 0 0 0 0 0 0 0 0 0	W L W L W L W W W W L W W W L W W W L W W W W L W	30-20 17-27 23-20 17-41 31-28 20-28 21-16 24-27 16-26 16-3 35-7 28-0 31-21 26-28 28-3 13-27 1-1 5CORE 19-17 24-17
09/08	and ina urigh liego ta ta er lo lo nanapolis i Orleans as City ets lo a Bay ets i Orleans er lo lo nanapolis i Orleans er lo lo ets er lo lo lo ets er lo lo ets er lo lo le ts	S S S S S S S S S S S S S S S S S S S	38 44 41 32 27 46 62 21 33 36 29 40 37 38 31 29 8 530 27 36 63 ATT 23 29 55	24 23 31 19 22 24 14 22 27 29 20 18 3 3 334 15 20 35 20 35	705 306 270 372 224 350 299 199 265 275 222 248 271 329 258 185 37 4110 341 542	PCT 63.2 52.3 75.6 81.5 52.2 66.7 66.7 55.0 73.0 76.3 64.5 62.1 37.5 63.0 65.6 65.6 65.6 75.6 65.6 76.7 66.7 76.3 76.3	7D 2 1 0 1 3 3 1 1 1 3 2 2 3 3 1 1 0 2 2 3 2 1 1 266 3 1 4 4 5 7D 2 1 1 1	35 71 30 30t 55 49 37 35 59 60t 25 25 40 37 23 18 63t 73 63t 63t 73 63t	0 1 1 1 1 1 0 0 0 2 0 4 0 2 0 1 1 1 1 1 1 0 0 2 0 1 1 1 1 1 1 1	0 2 3 1 1 0 3 1 2 3 3 3 2 1 1 3 0 0 26 4 0 4 5 3 1 0	0 0 21 26 8 8 8 0 0 19 18 1 1 28 16 20 1 1 5 17 0 0 188 12 0 12 YDS 27 9 0 0	105.8 69.3 92.7 78.1 140.4 79.9 113.0 121.4 77.9 111.6 42.5 93.4 97.4 122.8 89.0 52.6 92.3 116.4 74.0 92.2 RATING 82.3 73.9 79.4	3	7DS -1 -1 -1 -1 -1 -1 -1 -1 -1 -1 -1 -1 -1	16 0 4 1 1 12 4 4 -1 1 5 15 7 9 3 3 3 2 2 15 7 -1 7 1 15 15 3 -1 5 15 15 15 15 15 7 15 15 7 15 15 7 7 15 15 15 7 7 15 15 15 7 7 15 15 15 7 7 15 15 15 15 15 15 15 15 15 15 15 15 15	TD 0 0 0 0 0 0 0 0 0 0 0 0 0 0 0 0 0 0 0	W L W L W L W W W W L 10-6 W/L W W L U L W W W L L 10-6 W/L W W L L W W W L L W W W L L W W W L L W W W L L W W W L L W W W L L W W W L L W W W L L W W W W L L W W W W L L W W W W L L W W W L L W W W W L L W W W W L L W W W W L L W W W W L W W W L W W W L W W W W L W W W W L W W W W L W W W W L W W W W W L W W W W W L W	30-20 17-27 23-20 17-41 31-28 20-28 21-16 24-27 16-26 16-3 33-7 28-0 31-21 26-28 28-3 13-27 1-1 19-17 5CORE 19-17 7-17
09/08	and ina burgh display to the control of the control	\$ \$ \$ \$ \$ \$ \$ \$ \$ \$ \$ \$ \$ \$ \$ \$ \$ \$ \$	38 44 41 32 27 46 62 21 33 36 29 40 37 38 31 29 8 530 63 ATT 23 29 55 26	24 23 31 19 22 24 44 22 21 15 22 27 29 20 18 3 3 334 15 20 35 20 35 20 35 20 31 31 31 31 31 31 31 31 31 31 31 31 31	705 306 270 372 224 350 299 199 265 275 222 248 271 329 258 185 37 4110 201 341 542 705 163 220 232 248 275 37 4110 201 341 341 341 341 341 341 341 341 341 34	PCT 63.2 52.3 75.6 81.5 52.2 66.7 66.7 55.0 73.0 76.3 64.5 55.6 62.1 37.5 63.0 55.6 65.6 75.6 65.6 75.6 65.6 75.6 75.6	7D 2 1 0 0 1 1 3 3 1 1 1 3 3 2 3 3 1 1 0 0 2 2 3 3 1 4 4 6 7 7D 2 1 1 2	35 71 30 30t 55 49 37 35 59 60t 25 25 24 40 37 23 18 71 63t 63t 73 63t	0 1 1 1 1 1 0 0 0 2 0 4 0 2 2 0 1 1 1 1 1 1 1 1 1 1 1 1 1 1 1 1	0 2 3 1 1 0 3 1 1 2 3 3 3 2 1 1 3 0 0 4 0 4 0 4 0 4 0 4 0 4 0 0 0 0 0 0	0 0 21 26 8 8 8 0 0 19 18 1 1 28 16 6 20 1 1 5 17 0 188 12 0 12 YDS 27 9 0 0 0	105.8 69.3 92.7 78.1 140.4 79.9 113.0 121.6 42.5 93.4 122.8 89.0 52.6 92.3 116.4 74.0 92.2 RATING 82.3 73.9 79.4	3	7DS -1 -1 -1 -1 -1 -1 -1 -1 -1 -1 -1 -1 -1	16 0 4 4 1 1 1 2 4 4 - 1 - 1 5 1 5 7 7 9 3 3 3 2 2 15 7 - 1 7 7 1 5 2 2 2 2 2 2 2 2 2 2 2 2 2 2 2 2 2 2	TD 0 0 0 0 0 0 0 0 0 0 0 0 0 0 0 0 0 0 0	W L W L W L W W W W L TO-6 W/L W W L W W L W W L W W L W W L W W L W W W L W W W W L W	30-20 17-27 23-20 17-41 31-28 20-28 21-16 24-27 16-26 16-3 31-21 26-28 28-3 13-27 1-1 5CORE 19-17 24-17 24-17 38-13
09/08 Oakla O9/18 at Caroli O9/25 at Pittsb O9/25 at Pittsb O9/25 at Pittsb O9/26 at Pittsb O9/26 at Pittsb O9/26 o9/10 oscillation O9/20 oscillation O9/20 oscillation O9/24 O9/24 O9/28 O9/28 O9/28 O9/20 O9/28 O9/29 O9/2	and ina	\$ \$ \$ \$ \$ \$ \$ \$ \$ \$ \$ \$ \$ \$ \$ \$ \$ \$ \$	38 44 41 32 27 46 62 29 40 37 38 31 29 8 530 63 477 23 29 55 26 29	24 23 31 19 22 24 44 22 21 15 22 27 29 20 18 3 3 334 15 20 35 20 41 11 15 21 21 21 21 21 21 21 21 21 21 21 21 21	705 306 270 372 224 350 299 199 265 275 222 248 271 329 258 185 329 201 341 542 705 163 220 320 320 320 320 320 320 320 320 32	PCT 63.2 52.3 75.6 65.4 81.5 52.2 66.7 65.8 3 51.7 75.0 73.0 64.5 62.1 37.5 65.6 65.6 655.	7D 2 1 0 0 1 1 3 3 1 1 1 3 3 2 2 3 3 1 1 0 0 2 2 3 3 1 4 4 5 7 7 D 2 1 1 1 2 2 2	35 71 30 30t 55 54 9 37 35 59 60t 25 25 40 37 23 18 71 63t 73 63t 29 31 35 51 51 51 51 51 51 51 51 51 51 51 51 51	0 1 1 1 1 1 0 0 0 2 0 4 0 2 2 0 1 1 1 1 1 1 1 1 1 1 1 1 1 1 1 1	0 2 3 1 1 0 3 1 2 3 3 2 1 1 3 0 26 4 0 4 0 4	0 21 26 8 8 8 0 0 19 18 11 28 16 20 1 5 7 7 0 0 12 2 7 9 0 0 0 6	105.8 69.3 92.7 78.1 140.4 79.9 113.0 121.6 42.5 93.4 122.8 89.0 52.6 92.3 116.4 74.0 92.2 RATING 82.3 73.9 79.4 89.9	3	YDS -1 -1 -1 -1 -1 -1 -1 -5 -15 -19 -17 -6 -7 -2 -89 -1 -8 -1 -1 -1 -1 -1 -1 -1 -1 -1 -1 -1 -1 -1	16 0 4 4 1 1 1 2 4 4 1 1 - 1 5 1 5 7 7 9 3 3 3 2 2 1 5 7 7 - 1 7 7 1 5 2 2 2 0 0	TD 0 0 0 0 0 0 0 0 0 0 0 0 0 0 0 0 0 0 0	W L W L W L W W W W L L W W W W L L W W W W L L W W W L L W W W L L W W W W L L W	30-20 17-27 23-20 17-41 31-28 20-28 21-16 24-27 16-26 16-3 31-21 26-28 28-3 13-27 1-1 5CORE 19-17 24-17 7-17 7-17 38-13 20-10
09/08 Oakla 09/18 at Caroli 09/25 at Pittsb 10/02 San D 10/09 at Atlant 10/16 at Denve 10/16 at Denve 11/17 Indian 11/20 New 0 11/27 at Kansa 12/04 N.Y. Ju 12/17 Tampa 12/16 at N.Y. Ju 01/01 Miam 2005 Totals 01/14 at Denve 2005 Postseas 2006 OPPC 09/10 Buffal 09/17 at N.Y. Ju 09/24 Denve 10/08 Miam 10/08 Miam	and ina urigh initial programme in a purigh initial programme in a puright in a pur	\$ \$ \$ \$ \$ \$ \$ \$ \$ \$ \$ \$ \$ \$ \$ \$ \$ \$ \$	38 44 41 32 27 46 52 9 40 37 38 8 530 27 36 63 41 29 55 26 29 27	24 23 31 19 22 24 44 22 21 15 22 27 29 20 18 3 3 3 3 4 15 20 3 5 5 6 6 7 11 15 3 15 6 7 15 15 15 15 15 15 15 15 15 15 15 15 15	705 306 270 372 224 350 299 199 265 275 222 248 271 329 258 185 37 4110 341 542 705 183 220 320 188 140 199	PCT 63.2 2 52.3 75.6 4 81.5 59.4 81.5 52.2 66.7 66.7 73.0 73.0 375.5 62.1 37.5 65.0 55.6 55.6 55.6 55.6 62.1 37.5 66.7 65.2 66.7 66.7 66.7 66.7 66.7 66.7 66.7 66	7D 2 1 0 0 1 3 3 1 1 1 3 2 2 3 3 1 1 0 2 2 3 3 2 1 26 6 3 1 4 4 6 7 7 7 7 7 7 7 7 7 7 7 7 7 7 7 7 7	35 71 30 30t 55 49 37 35 59 60t 25 25 40 37 23 18 71 63t 73 63t 29 31 35 53 63t 53 63t 53 63t 63t 63t 73 63t 63t 63t 63t 63t 63t 63t 63t 63t 63	0 1 1 1 1 1 0 0 0 0 2 0 0 4 4 0 0 2 2 0 1 1 1 1 1 1 1 1 1 1 1 1 1 1 1	0 2 3 1 1 0 3 3 1 2 3 3 3 2 1 1 3 0 26 4 0 4 5 3 1 0 0 0 1 4	0 21 26 8 8 8 0 0 19 18 11 28 16 20 1 1 5 5 17 0 0 12 27 9 0 0 0 6 6 24	105.8 69.3 92.7 78.1 140.4 79.9 113.0 121.4 77.9 111.6 42.5 93.4 97.4 122.8 89.0 52.6 92.3 116.4 74.0 92.2 RATING 82.3 73.9 79.4 89.9 91.2 112.4	3	YDS -11 -1 -1 -1 -1 -5 -15 -19 -7 -2 -89 -1 -1 -1 -1 -1 -1 -1 -1 -1 -1 -1 -1 -1	16 0 4 1 12 12 4 4 -1 1 -1 5 15 7 7 -1 7 15 15 7 7 -1 7 22 20 0 3	TD 0 0 0 0 0 0 0 0 0 0 0 0 0 0 0 0 0 0 0	W L W L W L W W W L W W L W W L W W L W W L W W L W W W L W W W W L W	30-20 17-27 23-20 17-41 31-28 20-28 21-16 21-40 24-27 16-26 16-3 35-7 31-21 26-28 28-3 31-21 26-28 28-3 13-27 1-1 24-17 7-17 38-13 20-10 28-6
09/08 Oakla O9/18 at Caroli O9/25 at Pittsb O9/25 at Pittsb O9/25 at Pittsb O9/26 at Pittsb O9/26 at Pittsb O9/26 o9/10 oscillation O9/20 oscillation O9/20 oscillation O9/24 O9/24 O9/28 O9/28 O9/28 O9/20 O9/28 O9/29 O9/2	and ina urigh initial programme in a purigh initial programme in a puright in a pur	\$ \$ \$ \$ \$ \$ \$ \$ \$ \$ \$ \$ \$ \$ \$ \$ \$ \$ \$	38 44 41 32 27 46 62 29 40 37 38 31 29 8 530 63 477 23 29 55 26 29	24 23 31 19 22 24 44 22 21 15 22 27 29 20 18 3 3 334 15 20 35 20 41 11 15 21 21 21 21 21 21 21 21 21 21 21 21 21	705 306 270 372 224 350 299 199 265 275 222 248 271 329 258 185 329 201 341 542 705 163 220 320 320 320 320 320 320 320 320 32	PCT 63.2 52.3 75.6 65.4 81.5 52.2 66.7 65.8 3 51.7 75.0 73.0 64.5 62.1 37.5 65.6 65.6 655.	7D 2 1 0 0 1 1 3 3 1 1 1 3 3 2 2 3 3 1 1 0 0 2 2 3 3 1 4 4 5 7 7 D 2 1 1 1 2 2 2	35 71 30 30t 55 54 9 37 35 59 60t 25 25 40 37 23 18 71 63t 73 63t 29 31 35 51 51 51 51 51 51 51 51 51 51 51 51 51	0 1 1 1 1 1 0 0 0 2 0 4 0 2 2 0 1 1 1 1 1 1 1 1 1 1 1 1 1 1 1 1	0 2 3 1 1 0 3 1 2 3 3 2 1 1 3 0 26 4 0 4 0 4	0 21 26 8 8 8 0 0 19 18 11 28 16 20 1 5 7 7 0 0 12 2 7 9 0 0 0 6	105.8 69.3 92.7 78.1 140.4 79.9 113.0 121.6 42.5 93.4 122.8 89.0 52.6 92.3 116.4 74.0 92.2 RATING 82.3 73.9 79.4 89.9	3	YDS -1 -1 -1 -1 -1 -1 -1 -5 -15 -19 -17 -6 -7 -2 -89 -1 -8 -1 -1 -1 -1 -1 -1 -1 -1 -1 -1 -1 -1 -1	16 0 4 4 1 1 1 2 4 4 1 1 - 1 5 1 5 7 7 9 3 3 3 2 2 1 5 7 7 - 1 7 7 1 5 2 2 2 0 0	TD 0 0 0 0 0 0 0 0 0 0 0 0 0 0 0 0 0 0 0	W L W L W L W W W W L L W W W W L L W W W W L L W W W L L W W W L L W W W W L L W	30-20 17-27 23-20 17-41 31-28 20-28 21-16 24-27 16-26 16-3 31-21 26-28 28-3 13-27 1-1 5CORE 19-17 24-17 7-17 7-17 38-13 20-10

11/05 Indianapolis						_				_			•				
	S	35	20	201	57.1	0	39	4	0	0	34.0	3	13	9	0	L	20-27
11/12 N.Y. Jets	S	36	24	253	66.7	1	33	1	4	21	84.6	-	_	_	_	L	14-17
11/19 at Green Bay	S	31	20	244	64.5	4	54t	0	1	4	128.2	4	6	8	0	W	35-0
,	S	33	22	267	66.7	1	40	2	0	0	76.2	6	12	11	0	W	17-13
							28		-	21			9		-	W	
12/03 Detroit	S	38	27	305	71.1	0		1	2		83.8	6	9	4	0		28-21
12/10 at Miami	S	25	12	78	48.0	0	21	0	4	20	55.1	-	-	-	-	L	0-21
12/17 Houston	S	23	16	109	69.6	2	43t	0	1	4	108.8	2	2	3	0	W	40-7
12/24 at Jacksonville	S	39	28	249	71.8	1	36	0	1	7	97.1	10	31	9	0	W	24-21
12/31 at Tennessee	S	24	15	225	62.5	1	62t	0	1	5	107.1	1	-1	-1	0	W	40-23
2006 Totals	16/16	516	319	3529	61.8	24	62t	12	26	175	87.9	49	102	22	0		12-4
01/07 N.Y. Jets	S	34	22	212	64.7	2	31	0	1	12	101.6	2	14	12	0	W	37-16
	S	51	27	280	52.9	2	49	3	2	4	57.6	2	3	4	0	W	24-21
01/14 at San Diego																	
01/21 at Indianapolis	S	34	21	232	61.8	1	27	1	1	6	79.5	4	1	2	0	L	34-38
2006 Postseason	3/3	119	70	724	58.8	5	49	4	4	22	76.5	8	18	12	0		2-1
				ı	PASSING	i							1	RUSH	ING		
2007 OPPONENT	P/S	ATT	CMP	YDS	PCT	TD	LG	INT	S	YDS	RATING	RUSH	YDS	LG	TD	W/L	SCORE
09/09 at N.Y. Jets	S	28	22	297	78.6	3	51t	0	0	0	146.6	1	4	4	0	W	38-14
09/16 San Diego	S	31	25	279	80.6	3	34	1	2	16	123.0	1	2	2	0	W	38-14
09/23 Buffalo	S	29	23	311	79.3	4	45t	0	1	3	150.9	1	2	2	0	W	38-7
10/01 at Cincinnati	S	32	25	231	78.1	3	23	1	0	0	115.0	2	-2	-1	0	W	34-13
10/07 Cleveland	S	38	22	265	57.9	3	35	0	0	0	105.7	-	-	-	-	W	34-17
10/14 at Dallas	S	46	31	388	67.4	5	69t	0	3	15	129.6	3	5	3	0	W	48-27
10/21 at Miami	S	25	21	354	84.0	6	50t	0	1	10	158.3	-	-	-	-	W	49-28
10/28 Washington	S	38	29	306	76.3	3	35	0	1	0	125.5	4	14	7	2	W	52-7
11/04 at Indianapolis	S	32	21	255	65.6	3	55	2	2	18	95.2	5	14	19	0	W	24-20
11/18 at Buffalo	S	39	31	373	79.5	5	43	0	0	0	146.1	2	9	5	0	W	56-10
11/25 Philadelphia	S	54	34	380	63.0	1	42	0	3	18	90.0	3	16	12	0	W	31-28
12/03 at Baltimore	S	38	18	257	47.4	2	43	1	3	21	76.3	2	14	12	0	W	27-24
12/09 Pittsburgh	S	46	32	399	69.6	4	63t	0	0	0	125.2	1	4	4	0	W	34-13
12/16 N.Y. Jets	S	27	14	140	51.9	0	46	1	1	6	51.5	4	9	4	0	W	20-10
12/23 Miami	S	33	18	215	54.5	3	48	2	3	11	79.7	4	11	10	0	W	28-7
12/29 at N.Y. Giants	S	42	32	356	76.2	2	65t	0	1	10	116.8	4	-4	-1	0	W	38-35
										10						• • • • • • • • • • • • • • • • • • • •	30 33
	16/16				68.0	50	60+	Q		122	117 2	27	0.0	10	2		16-0
2007 Totals	16/16	578	398	4806	68.9	50	69t	8	21	128	117.2	37	98	19	2	W	16-0 21-20
2007 Totals 01/12 Jacksonville	S	578 28	398 26	4806 262	92.9	3	53	0	21 1	4	141.4	2	1	2	0	W	31-20
2007 Totals 01/12 Jacksonville 01/20 San Diego	S S	578 28 33	398 26 22	4806 262 209	92.9 66.7	3	53 18	0	21 1 2	4 11	141.4 66.4					W	31-20 21-12
2007 Totals 01/12 Jacksonville 01/20 San Diego 02/03 N.Y. Giants	S S	578 28 33 48	398 26 22 29	262 209 266	92.9 66.7 60.4	3 2 1	53 18 19	0 3 0	21 1 2 5	4 11 37	141.4 66.4 82.5	2 2 -	1 -2 -	-1 	0		31-20 21-12 14-17
2007 Totals 01/12 Jacksonville 01/20 San Diego	S S	578 28 33	398 26 22	4806 262 209	92.9 66.7	3	53 18	0	21 1 2	4 11	141.4 66.4	2	1	2	0	W	31-20 21-12
2007 Totals 01/12 Jacksonville 01/20 San Diego 02/03 N.Y. Giants	S S	578 28 33 48	398 26 22 29	262 209 266 737	92.9 66.7 60.4 70.6	3 2 1 6	53 18 19	0 3 0	21 1 2 5	4 11 37	141.4 66.4 82.5	2 2 -	1 -2 - -1	2 -1 - 2	0 0 - 0	W	31-20 21-12 14-17
2007 Totals 01/12 Jacksonville 01/20 San Diego 02/03 N.Y. Giants 2007 Postseason	S S S 3/3	578 28 33 48 109	398 26 22 29 77	4806 262 209 266 737	92.9 66.7 60.4 70.6 PASSING	3 2 1 6	53 18 19 53	0 3 0 3	21 1 2 5 8	4 11 37 52	141.4 66.4 82.5 96.0	2 2 - 4	1 -2 - -1	2 -1 - 2 RUSH	0 0 0	W L	31-20 21-12 14-17 2-1
2007 Totals 01/12 Jacksonville 01/20 San Diego 02/03 N.Y. Giants 2007 Postseason	S S S 3/3	578 28 33 48 109	398 26 22 29 77 CMP	4806 262 209 266 737	92.9 66.7 60.4 70.6 PASSING PCT	3 2 1 6	53 18 19 53	0 3 0 3	21 1 2 5 8	4 11 37 52 <i>YDS</i>	141.4 66.4 82.5 96.0	2 2 -	1 -2 - -1	2 -1 - 2	0 0 - 0	W L	31-20 21-12 14-17 2-1 SCORE
2007 Totals 01/12 Jacksonville 01/20 San Diego 02/03 N.Y. Giants 2007 Postseason	S S S 3/3	578 28 33 48 109	398 26 22 29 77	4806 262 209 266 737	92.9 66.7 60.4 70.6 PASSING	3 2 1 6	53 18 19 53	0 3 0 3	21 1 2 5 8	4 11 37 52	141.4 66.4 82.5 96.0	2 2 - 4	1 -2 - -1	2 -1 - 2 RUSH	0 0 0	W L	31-20 21-12 14-17 2-1
2007 Totals 01/12 Jacksonville 01/20 San Diego 02/03 N.Y. Giants 2007 Postseason	S S S 3/3	578 28 33 48 109 <i>ATT</i> 11	398 26 22 29 77 CMP	4806 262 209 266 737	92.9 66.7 60.4 70.6 PASSING PCT 63.6	3 2 1 6	53 18 19 53	0 3 0 3	21 1 2 5 8	4 11 37 52 <i>YDS</i>	141.4 66.4 82.5 96.0	2 2 - 4	1 -2 - -1	2 -1 - 2 RUSH	0 0 0	W L	31-20 21-12 14-17 2-1 SCORE
2007 Totals 01/12 Jacksonville 01/20 San Diego 02/03 N.Y. Giants 2007 Postseason 2008 OPPONENT 09/07 Kansas City	S S S 3/3	578 28 33 48 109 <i>ATT</i> 11	398 26 22 29 77 CMP	4806 262 209 266 737 YDS 76	92.9 66.7 60.4 70.6 PASSING PCT 63.6	3 2 1 6	53 18 19 53	0 3 0 3	21 1 2 5 8	4 11 37 52 <i>YDS</i>	141.4 66.4 82.5 96.0	2 2 - 4	1 -2 - -1	2 -1 - 2 RUSH	0 0 0	W L	31-20 21-12 14-17 2-1 SCORE
2007 Totals 01/12 Jacksonville 01/20 San Diego 02/03 N.Y. Giants 2007 Postseason POPONENT 2008 OPPONENT 09/07 Kansas City 09/14 at N.Y. Jets	S S S 3/3 P/S S Placed	578 28 33 48 109 ATT 11 on inju	398 26 22 29 77 CMP 7 red res	4806 262 209 266 737 YDS 76 serve 9/9	92.9 66.7 60.4 70.6 PASSING PCT 63.6	3 2 1 6 7D 0	53 18 19 53 <i>LG</i> 26	0 3 0 3	21 1 2 5 8	4 11 37 52 YDS 0	141.4 66.4 82.5 96.0 RATING 83.9	2 2 - 4 RUSH	1 -21 YDS - 0	2 -1 - 2 RUSH LG -	0 0 0 ING TD	W L	31-20 21-12 14-17 2-1 SCORE 17-10
2007 Totals 01/12 Jacksonville 01/20 San Diego 02/03 N.Y. Giants 2007 Postseason PPONENT 09/07 Kansas City 09/14 at N.Y. Jets 2008 Totals PROMENT	S S S 3/3 P/S S Placed 1/1	578 28 33 48 109 ATT 11 on inju 11	398 26 22 29 77 CMP 7 red res	4806 262 209 266 737 YDS 76 rerve 9/9	92.9 66.7 60.4 70.6 PASSING PCT 63.6 636	3 2 1 6 7D 0	53 18 19 53 <i>LG</i> 26	0 3 0 3 INT 0	21 1 2 5 8 0 0	4 11 37 52 YDS 0	141.4 66.4 82.5 96.0 RATING 83.9	2 2 4 4 RUSH - 0	1 -21 YDS - 0	2 -1 - 2 RUSH LG - 0	0 0 ING TD 0	W L W/L W	31-20 21-12 14-17 2-1 SCORE 17-10 11-5
2007 Totals 01/12 Jacksonville 01/20 San Diego 02/03 N.Y. Giants 2007 Postseason POPONENT 2008 OPPONENT 09/07 Kansas City 09/14 at N.Y. Jets	S S S 3/3 P/S S Placed	578 28 33 48 109 ATT 11 on inju	398 26 22 29 77 CMP 7 red res	4806 262 209 266 737 YDS 76 serve 9/9	92.9 66.7 60.4 70.6 PASSING PCT 63.6	3 2 1 6 7D 0 0	53 18 19 53 <i>LG</i> 26	0 3 0 3	21 1 2 5 8	4 11 37 52 YDS 0	141.4 66.4 82.5 96.0 RATING 83.9	2 2 - 4 RUSH	1 -2 -1 YDS - 0	2 -1 -2 RUSH LG - 0	0 0 0 ING TD	W L W/L W	31-20 21-12 14-17 2-1 SCORE 17-10 11-5
2007 Totals 01/12 Jacksonville 01/20 San Diego 02/03 N.Y. Giants 2007 Postseason PPONENT 09/07 Kansas City 09/14 at N.Y. Jets 2008 Totals PROMENT	S S S 3/3 P/S S Placed 1/1	578 28 33 48 109 ATT 11 on inju 11	398 26 22 29 77 CMP 7 red res	4806 262 209 266 737 YDS 76 rerve 9/9	92.9 66.7 60.4 70.6 PASSING PCT 63.6 636	3 2 1 6 7D 0	53 18 19 53 <i>LG</i> 26	0 3 0 3 INT 0	21 1 2 5 8 0 0	4 11 37 52 YDS 0	141.4 66.4 82.5 96.0 RATING 83.9	2 2 4 4 RUSH - 0	1 -21 YDS - 0	2 -1 - 2 RUSH LG - 0	0 0 ING TD 0	W L W/L W	31-20 21-12 14-17 2-1 SCORE 17-10 11-5
2007 Totals 01/12 Jacksonville 01/20 San Diego 02/03 N.Y. Giants 2007 Postseason 2008 OPPONENT 09/04 at N.Y. Jets 2008 Totals 2009 OPPONENT 09/14 Buffalo	S S S S 3/3 P/S S Placed 1/1	578 28 33 48 109 ATT 11 on inju 11	398 26 22 29 77 CMP 7 red res 7	4806 262 209 266 737 705 76 serve 9/9	92.9 66.7 60.4 70.6 PASSING PCT 63.6 636	3 2 1 6 7D 0 0	53 18 19 53 <i>LG</i> 26 26	0 3 0 3 INT 0 0	21 1 2 5 8 0 0	4 11 37 52 YDS 0 0	141.4 66.4 82.5 96.0 RATING 83.9 RATING	2 2 4 RUSH 0 RUSH	1 -2 -1 YDS - 0	2 -1 -2 RUSH LG - 0	0 0 0 ING TD 0	W L W/L W	31-20 21-12 14-17 2-1 SCORE 17-10 11-5
2007 Totals 01/12 Jacksonville 01/20 San Diego 02/03 N.Y. Giants 2007 Postseason 2008 OPPONENT 09/14 at N.Y. Jets 2008 Totals 2009 OPPONENT 09/14 Buffalo 09/20 at N.Y. Jets	S S S S 3/3 P/S S Placed 1/1 P/S S S S	578 28 33 48 109 ATT 11 on inju 11 ATT 53 47	398 26 22 29 77 CMP 7 red res 7 CMP 39 23	4806 262 209 266 737 76 serve 9/9 76 770 378 216	92.9 66.7 60.4 70.6 PCT 63.6 636 PCT 73.6 48.9	3 2 1 6 6 7 TD 0 0 0 2 0	53 18 19 53 LG 26 26 26 LG 31 29	0 3 0 3 INT 0 0	21 1 2 5 8 8 0 0	4 11 37 52 YDS 0 0 YDS 10 0	141.4 66.4 82.5 96.0 RATING 83.9 RATING 97.8 53.1	2 2 2 4 4 RUSH 0 1 1 1 1 1	1 -21 YDS - 0 YDS 9 2	2 -1 - 2 -2 -2 -2 -2 -2 -2 -2 -2 -2 -2 -2 -2	0 0 0 ING TD 0	W L W/L W L	31-20 21-12 14-17 2-1 SCORE 17-10 11-5 SCORE 25-24 9-16
2007 Totals 01/12 Jacksonville 01/20 San Diego 02/03 N.Y. Giants 2007 Postseason 2008 OPPONENT 09/107 Kansas City 2008 Totals 2009 OPPONENT 09/14 Buffalo 09/20 at N.Y. Jets 09/27 Atlanta	S S S S 3/3 P/S S Placed 1/1 P/S S S S S S S	578 28 33 48 109 ATT 11 on inju 11 ATT 53 47 42	398 26 22 29 77 CMP 7 red res 7 CMP 39 23 25	4806 262 209 266 737 76 serve 9/9 76 77 77 78 216 277	92.9 66.7 60.4 70.6 PASSING PCT 63.6 636 PCT 73.6 48.9 59.5	3 2 1 6 6 7 TD 0 0 0 1 1	53 18 19 53 LG 26 26 26 26 31 29 36t	0 3 0 3 INT 0 0	21 1 2 5 8 0 0 0	4 11 37 52 YDS 0 0 YDS 10 0	141.4 66.4 82.5 96.0 RATING 83.9 83.9 RATING 97.8 53.1 87.1	2 2 2 4 4 RUSH - 0 1 1 1 3	1 -21 YDS - 0 YDS 9 2 0	2 -1 -2 2 RUSHH LG - 0 RUSH LG 9 2 2	0 0 11NG 11D 0 0 0 0	W/L W/L W L W	31-20 21-12 14-17 2-1 SCORE 17-10 11-5 SCORE 25-24 9-16 26-10
2007 Totals 01/12 Jacksonville 01/20 San Diego 02/03 N.Y. Giants 2007 Postseason 2008 OPPONENT 09/04 at N.Y. Jets 2009 OPPONENT 09/14 Buffalo 09/20 at N.Y. Jets 10/04 Baltimore	S S S S S S S S S S S S S S S S S S S	578 28 33 48 109 ATT 11 on inju 11 ATT 53 47 42 32	398 26 22 29 777 CMP 7 red res 7 CMP 39 23 25 21	4806 262 209 266 737 76 serve 9/9 76 77 78 216 277 258	92.9 66.7 60.4 70.6 PASSING PCT 63.6 636 PCT 73.6 48.9 59.5 65.6	3 2 1 6 7D 0 0 0 1 1 1	53 18 19 53 26 26 26 26 31 29 36t 34	0 3 0 3 INT 0 0	21 1 2 5 8 8 0 0 0 0 3	4 11 37 52 YDS 0 0 YDS 10 0 0 24	141.4 66.4 82.5 96.0 RATING 83.9 83.9 RATING 97.8 53.1 87.1 100.8	2 2 4 4 RUSH - 0 1 1 1 1 3 5 5	1 -21 YDS - 0 YDS 9 2 0 11	2 -1 -2 2 RUSH LG - 0 RUSH LG 9 2 2 7	0 0 0 ING TD 0	W/L W/L W L W	31-20 21-12 14-17 2-1 SCORE 17-10 11-5 SCORE 25-24 9-16 26-10 27-21
2007 Totals 101/12 Jacksonville 101/20 San Diego 201/20 N.Y. Giants 2007 Postseason 2008	S S S S S S S S S S S S S S S S S S S	578 28 33 48 109 ATT 11 on inju 11 53 47 42 32 33 33	398 26 22 29 77 CMP 7 red res 7 CMP 39 23 25 21 19	4806 262 209 266 737 YDS 76 76 YDS 378 216 277 258 215	92.9 66.7 60.4 70.6 PASSING PCT 63.6 636 PCT 73.6 48.9 59.5 65.6 57.6	3 2 1 6 7D 0 0 0 1 1 1 2	53 18 19 53 26 26 26 26 31 29 36t 34 36	0 3 0 3 3 INT 0 0 INT 1 1 0 0 0	21 1 2 5 8 8 0 0 0 0 3 1	4 11 37 52 YDS 0 0 VDS 10 0 0 24 6	141.4 66.4 82.5 96.0 RATING 83.9 83.9 RATING 97.8 53.1 100.8 97.4	2 2 2 4 4 RUSH - 0 1 1 1 3	1 -21 YDS - 0 YDS 9 2 0	2 -1 -2 2 RUSHH LG - 0 RUSH LG 9 2 2	0 0 11NG 11D 0 0 0 0	W/L W/L W L W	31-20 21-12 14-17 2-1 SCORE 17-10 11-5 SCORE 25-24 9-16 26-10 27-21 17-20 ot
2007 Totals 01/12 Jacksonville 01/20 San Diego 02/03 N.Y. Giants 2007 Postseason 2008 OPPONENT 09/07 Kansas City 09/14 at N.Y. Jets 2008 Totals 2009 OPPONENT 09/14 Buffalo 09/20 at N.Y. Jets 09/27 Atlanta 10/04 Baltimore 10/11 at Denver 10/18 Tennessee	S S S S S S S S S S S S S S S S S S S	578 28 33 48 109 ATT 11 on inju 11 53 47 42 32 33 34	398 26 22 29 777 CMP 7 red res 7 CMP 39 23 25 21 19 29	4806 262 209 266 737 76 76 78 378 216 277 258 215 380	92.9 66.7 60.4 70.6 PASSING PCT 63.6 636 PCT 73.6 48.9 59.5 65.6 57.6 85.3	3 2 1 6 7D 0 0 0 1 1 2 6	53 18 19 53 26 26 26 26 31 29 36t 34 36 48	0 3 0 3 3 INT 0 0 0	21 1 2 5 8 8 0 0 0 0 3 1 2	4 11 37 52 YDS 0 O YDS 10 0 24 6 6	141.4 66.4 82.5 96.0 RATING 83.9 83.9 RATING 97.8 53.1 100.8 97.4 152.8	2 2 4 RUSH 1 1 3 3 5 1 -	1 -21 YDS 0 YDS 0 11 -1 -1 -1 -1	2 -1 - 2	0 0 1MG 1D 0 1MG 1D 0 0 0 1	W/L W/L W L W	31-20 21-12 14-17 2-1 SCORE 17-10 11-5 SCORE 25-24 9-16 26-10 27-21 17-20 ot 59-0
2007 Totals 101/12 Jacksonville 101/20 San Diego 201/20 N.Y. Giants 2007 Postseason 2008	S S S S S S S S S S S S S S S S S S S	578 28 33 48 109 ATT 11 on inju 11 53 47 42 32 33 33	398 26 22 29 77 CMP 7 red res 7 23 25 21 19 29 23	4806 262 209 266 737 YDS 76 76 YDS 378 216 277 258 215	92.9 66.7 60.4 70.6 PASSING PCT 63.6 636 PCT 73.6 48.9 59.5 65.6 57.6	3 2 1 6 7D 0 0 0 1 1 1 2	53 18 19 53 26 26 26 26 31 29 36t 34 36	0 3 0 3 3 INT 0 0 INT 1 1 0 0 0	21 1 2 5 8 0 0 0 3 1 2 1	4 11 37 52 YDS 0 O YDS 10 0 24 6 6 1	141.4 66.4 82.5 96.0 RATING 83.9 83.9 RATING 97.8 53.1 100.8 97.4	2 2 4 4 RUSH - 0 1 1 1 1 3 5 5	1 -21 YDS - 0 YDS 9 2 0 11	2 -1 - 2 - 2 -1	0 0 0 ING TD 0	W/L W/L W L W W L W	31-20 21-12 14-17 2-1 SCORE 17-10 11-5 SCORE 25-24 9-16 26-10 27-21 17-20 ot
2007 Totals 01/12 Jacksonville 01/20 San Diego 02/03 N.Y. Giants 2007 Postseason 2008 OPPONENT 09/07 Kansas City 09/14 at N.Y. Jets 2008 Totals 2009 OPPONENT 09/14 Buffalo 09/20 at N.Y. Jets 09/27 Atlanta 10/04 Baltimore 10/11 at Denver 10/18 Tennessee	S S S S S S S S S S S S S S S S S S S	578 28 33 48 109 ATT 11 on inju 11 53 47 42 32 33 34	398 26 22 29 777 CMP 7 red res 7 CMP 39 23 25 21 19 29	4806 262 209 266 737 76 76 78 378 216 277 258 215 380	92.9 66.7 60.4 70.6 PASSING PCT 63.6 636 PCT 73.6 48.9 59.5 65.6 57.6 85.3	3 2 1 6 7D 0 0 0 1 1 2 6	53 18 19 53 26 26 26 26 31 29 36t 34 36 48	0 3 0 3 3 INT 0 0 0	21 1 2 5 8 8 0 0 0 0 3 1 2	4 11 37 52 YDS 0 O YDS 10 0 24 6 6	141.4 66.4 82.5 96.0 RATING 83.9 83.9 RATING 97.8 53.1 100.8 97.4 152.8	2 2 4 RUSH 1 1 3 3 5 1 1 -	1 -21 YDS 0 YDS 0 11 -1 -1 -1 -1	2 -1 - 2	0 0 1MG 1D 0 1MG 1D 0 0 0 1	W/L W/L W L W	31-20 21-12 14-17 2-1 SCORE 17-10 11-5 SCORE 25-24 9-16 26-10 27-21 17-20 ot 59-0
2007 Totals	S S S S S S S S S S S S S S S S S S S	578 28 33 48 109 ATT 11 on inju 11 ATT 42 32 33 34 32	398 26 22 29 77 CMP 7 red res 7 23 25 21 19 29 23	4806 262 209 266 737 76 8 Pubs 76 76 1 Pubs 76 216 277 258 215 380 308	92.9 66.7 60.4 70.6 PASSING 63.6 636 PASSING 636 PCT 73.6 48.9 59.5 65.6 57.6 85.3 71.9	3 2 1 6 7D 0 0 0 1 1 1 2 6 3	53 18 19 53 26 26 26 26 26 31 29 36t 34 36 48 54t	0 3 0 3 INT 0 0 0 INT 1 1 0 0 0 0	21 1 2 5 8 0 0 0 3 1 2 1	4 11 37 52 YDS 0 O YDS 10 0 24 6 6 1	141.4 66.4 82.5 96.0 RATING 83.9 83.9 RATING 97.8 53.1 87.1 100.8 97.4 152.8 107.3	2 2 2 4 4 RUSH 0 1 1 1 3 5 5 1 1 1 1 1 1 1 1 1 1 1 1 1 1	1 -21 YDS 0 YDS 9 2 0 0 11 -1 -5 5	2 -1 - 2 - 2 -1	0 0 0 ING TD 0 0 0 0 1 0 0	W/L W/L W L W W L W	31-20 21-12 14-17 2-1 SCORE 17-10 11-5 SCORE 25-24 9-16 26-10 27-21 17-20 ot 59-0 35-7
2007 Totals	S S S S S S S S S S S S S S S S S S S	578 28 33 48 109 ATT 11 on inju 11 ATT 42 32 33 34 32 37	398 26 22 29 77 CMP 7 red res 7 CMP 39 23 25 21 19 29 23 25 29	4806 262 209 266 737 75 76 76 76 77 79 378 216 277 258 215 380 308 332 375	92.9 66.7 60.4 70.6 PASSING PCT 73.6 48.9 59.5 65.6 57.6 58.3 71.9 67.6 69.0	3 2 1 6 7D 0 0 1 1 2 6 3 1 1	53 18 19 53 26 26 26 26 26 26 31 29 36t 34 36 48 54t 71t 63t	0 3 0 3 3 INT 0 0 0 0 0 0 2 1 1	21 1 2 5 8 0 0 0 3 1 2 1 2 2 2	4 11 37 52 YDS 0 0 VDS 10 0 0 24 6 6 1 9	141.4 66.4 82.5 96.0 RATING 83.9 83.9 RATING 97.8 53.1 100.8 97.4 152.8 107.3 100.7	2 2 4 4 RUSH - 0 1 1 1 3 5 1 - 1 1 1 1 1 1 1 1 1 1 1 1 1 1 1 1 1	1 -21 YDS - 0 VTDS 9 2 0 0 11 -1 -5 5 3	2 -1 - 2 - 2 -1	0 0 0 ING TD 0 0 0 0 0 1 0 0	W/L W W/L W W W W W W W W W	31-20 21-12 14-17 2-1 SCORE 17-10 11-5 SCORE 25-24 9-16 26-10 27-21 17-20 ot 59-0 35-7 27-17 34-35
2007 Totals 101/12 Jacksonville 101/20 San Diego 2007 Postseason 2008 OPPONENT 2008 Totals 2009 OPPONENT 2009 OP	S S S S S S S S S S S S S S S S S S S	578 28 33 48 109 ATT 11 on inju 11 S3 47 42 32 33 34 42 41 41	398 26 22 29 77 CMP 7 red res 7 23 25 21 19 29 23 25 29 28	4806 262 209 266 737 76 76 76 77 78 378 216 277 258 215 380 308 303 332 375 310	92.9 66.7 60.4 70.6 63.6 63.6 63.6 63.6 63.6 63.6 63.6 63.6 63.6 63.6 63.6 63.6 63.6 63.6 63.6 63.6 63.6 63.6 63.6 63.6 63.6 63.6 63.6 63.6 63.6 63.6 63.6 63.6 63.6 63.6 63.6 63.6 63.6 63.6 63.6 63.6 63.6 63.6 63.6 63.6 63.6 63.6 63.6 63.6 63.6 63.6 63.6 63.6 63.6 63.6 63.6 63.6 63.6 63.6 63.6 63.6 63.6 63.6 63.6 63.6 63.6 63.6 63.6 63.6 63.6 63.6 63.6 63.6 63.6 63.6 63.6 63.6 63.6 63.6 63.6 63.6 63.6 63.6 63.6 63.6 63.6 63.6 63.6 63.6 63.6 63.6 63.6 63.6 63.6 63.6 63.6 63.6 63.6 63.6 63.6 63.6 63.6 63.6 63.6 63.6 63.6 63.6 63.6 63.6 63.6 63.6 63.6 63.6 64.8 64.8 64.8 65.8 65.8 65.8 65.8 65.8 65.8 65.8 65.8 65.8 65.8 65.8 65.8 65.8 65.8 65.8 65.8 65.8 65.8 65.8 65.8 65.8 65.8 65.8 65.8 65.8 65.8 65.8 65.8 65.8 65.8 65.8 65.8 65.8 65.8 65.8 65.8 65.8 65.8 65.8 65.8 65.8 65.8 65.8 65.8 65.8 65.8 65.8 65.8 65.8 65.8 65.8 65.8 65.8 65.8 65.8 65.8 65.8 65.8 65.8 65.8 65.8 65.8 65.8 65.8 65.8 65.8 65.8 65.8 65.8 65.8 65.8 65.8 65.8 65.8 65.8 65.8 65.8 65.8 65.8 65.8 65.8 65.8 65.8 65.8 65.8 65.8 65.8 65.8 65.8 65.8 65.8 65.8 65.8 65.8 65.8 65.8 65.8 65.8 65.8 65.8 65.8 65.8 65.8 65.8 65.8 65.8 65.8 65.8 65.8 65.8 65.8 65.8 65.8 65.8 65.8 65.8 65.8 65.8 65.8 65.8 65.8 65.8 65.8 65.8 65.8 65.8 65.8 65.8 65.8 65.8 65.8 65.8 65.8 65.8 65.8 65.8 65.8 65.8 65.8 65.8 65.8 65.8 65.8 65.8 65.8 65.8 65.8 65.8 65.8 65.8 65.8 65.8 65.8 65.8 65.8 65.8 65.8 65.8 65.8 65.8 65.8 65.8 65.8 65.8 65.8 65.8 65.8 65.8 65.8 65.8 65.8 65.8 65.8 65.8 65.8 65.8 65.8 65.8 	3 2 1 6 7 7 0 0 0 1 1 2 6 3 1 3 1 1 3 1	53 18 19 53 26 26 26 26 26 31 29 36t 34 36 34 36 48 54t 71t 63t 43	0 3 0 3 3 INT 0 0 0 10 0 0 0 0 2 1 1 0	21 1 2 5 8 0 0 0 3 1 2 1 2 2 2 2	4 11 37 52 YDS 0 0 VDS 10 0 0 24 6 6 1 9 11 11	141.4 66.4 82.5 96.0 RATING 83.9 83.9 RATING 97.8 53.1 87.1 100.8 97.4 152.8 107.3 93.5 110.7 98.6	2 2 4 4 RUSH 0 1 1 1 3 3 5 5 1 1 1 1 3 3 4 4	1 -21 YDS - 0 YDS 9 2 0 11 -1 - 5 5 3 9 9	2 -1 - 2	0 0 0 ING TD 0 0 0 0 0 0 0 0 0	W/L W/L W L W W L W	31-20 21-12 14-17 2-1 SCORE 17-10 11-5 SCORE 25-24 9-16 26-10 27-21 17-20 ot 59-0 35-7 27-17 34-35 31-14
2007 Totals 01/12 Jacksonville 01/20 San Diego 02/03 N.Y. Giants 2007 Postseason 2008 OPPONENT 09/07 Kansas City 09/14 at N.Y. Jets 2008 Totals 2009 OPPONENT 09/14 Buffalo 09/20 at N.Y. Jets 09/27 Atlanta 10/14 Bultimore 10/14 I Denver 10/18 I Tennessee 10/25 at Tampa Bay 11/08 Miami 11/15 at Indianapolis 11/122 N.Y. Jets 11/30 at New Orleans	S S S S S S S S S S S S S S S S S S S	578 28 33 48 109 ATT 11 on inju 11 S 33 34 42 32 33 34 43 22 41 36	398 26 22 29 77 CMP 7 red res 7 23 25 21 19 29 23 25 29 28 21 29 28 21	4806 262 209 266 737 76 76 76 77 78 215 378 215 380 308 332 375 375 370 371 371 372 373 373 373 373 373 373 373 373	92.9 66.7 60.4 70.6 PASSING PCT 63.6 636 636 73.6 648.9 59.5 65.6 85.3 71.9 67.6 66.0 68.3 58.3	3 2 1 6 7 7 0 0 0 1 1 2 6 3 1 3 1 0 0	53 18 19 53 26 26 26 26 31 29 36t 34 36 48 54t 71t 63t 43 47	0 3 0 3 3 INT 0 0 0 0 0 0 2 1 1 0 2	21 1 2 5 8 0 0 0 3 1 2 1 2 2 2 2 1	4 11 37 52 YDS 0 0 VDS 10 0 0 24 6 6 6 1 9 11 11 4	141.4 66.4 82.5 96.0 RATING 83.9 83.9 83.9 97.8 53.1 87.1 100.8 97.4 152.8 107.3 93.5 110.7 98.6 55.0	2 2 4 4 RUSH - 0 1 1 1 3 5 1 1 1 3 3 3 3 3 3 3 3 3 3 3 3	1 -21 YDS - 0 VTDS 9 2 0 0 11 -1 -5 5 3	2 -1 - 2	0 0 0 ING TD 0 0 0 0 0 1 0 0 0	W/L W W/L W W U W W U W	31-20 21-12 14-17 2-1 \$CORE 17-10 11-5 \$CORE 25-24 9-16 26-10 27-21 17-20 ot 59-0 35-7 27-17 34-35 34-35 34-31 14-38
2007 Totals	S S S S S S S S S S S S S S S S S S S	578 28 33 48 109 47T 11 on inju 11 53 34 42 32 33 34 43 22 37 42 41 36 29	398 26 22 29 777 CMP 7 red res 7 23 25 21 19 29 28 21 19	4806 262 209 266 737 76 77 76 77 78 378 216 277 258 215 380 308 332 375 380 308 332 375 373 373 373 373 373 373 373	92.9 66.7 60.4 70.6 PCT 63.6 63.6 63.6 48.9 59.5 65.6 65.6 68.3 71.9 67.6 69.0 68.3 68.3 65.5	3 2 1 6 7 0 0 0 0 1 1 2 6 6 3 1 3 1 0 2 2	53 18 19 53 26 26 26 26 31 29 36t 34 36 48 54t 71t 63t 43 47 81t	0 3 0 3 INT 0 0 0 0 0 0 2 1 1 0 2 2	21 1 2 5 8 0 0 0 3 1 2 1 2 2 2 2 1 0	4 11 37 52 YDS 0 0 YDS 10 0 0 24 6 6 6 1 9 11 11 4 0 0	141.4 66.4 82.5 96.0 RATING 83.9 83.9 83.9 87.1 100.8 97.8 152.8 107.3 93.5 110.7 98.6 55.0 101.5	2 2 4 4 RUSH 0 0 RUSH 1 1 3 5 5 1 1 1 3 4 4 1 1 -	1 -21 YDS - 0 YDS 9 2 0 111 -1 -5 5 3 9 2 2	2 -1 - 2	0 0 0 ING TD 0 0 0 0 0 0 0 0 0	W/L W W L W W W W U L	31-20 21-12 14-17 2-1 SCORE 17-10 11-5 SCORE 25-24 9-16 26-10 27-21 17-20 ot 35-7 27-17 34-35 31-14 17-38 21-22
2007 Totals	S S S S S S S S S S S S S S S S S S S	578 28 33 48 109 ATT 11 on inju 11 S3 47 42 32 37 42 41 366 29 32	398 26 22 29 77 CMP 7 red res 7 CMP 39 23 25 21 19 29 23 25 29 21 19 29 21 19 29 21 21 21 21 21 21 21 21 21 21 21 21 21	4806 262 2099 266 737 76 76 76 76 215 380 332 375 310 237 352 192	92.9 66.7 60.4 70.6 63.6 63.6 636 636 927 73.6 65.6 65.6 65.6 69.0 68.3 58.3 58.3 58.3 58.3 58.3 58.3 58.3 5	3 2 1 6 7D 0 0 0 1 1 2 6 3 1 1 3 1 0 2 1 1	53 18 19 53 26 26 26 26 26 31 34 36 48 54t 71t 63t 43 47 81t 23	0 3 0 3 INT 0 0 0 0 0 0 0 2 1 1 0 0 2 1	21 1 2 5 8 0 0 0 3 1 2 1 2 2 2 1 0 0	4 11 37 52 YDS 0 0 0 10 0 0 0 24 6 6 6 1 9 11 11 4 0 0 0	141.4 66.4 82.5 96.0 RATING 83.9 83.9 83.9 RATING 97.8 53.1 100.8 97.4 152.8 107.3 93.5 110.7 98.6 55.0 101.5 74.0	2 2 4 4 RUSH - 0 1 1 1 3 3 5 1 1 1 3 4 4 1 1 2 2	1 -21 YDS - 0 YDS 9 2 0 0 11 -1 -5 5 3 9 9 22	2 -1 - 2	0 0 0 10 10 0 0 0 0 0 0 0 0 0 0	W/L W W L W W W W U U	31-20 21-12 14-17 2-1 SCORE 17-10 11-5 SCORE 25-24 26-10 27-21 17-20 ot 59-0 27-17 34-35 31-14 17-38 21-12 21-12 21-12 21-12
2007 Totals 101/12	S S S S S S S S S S S S S S S S S S S	578 28 33 48 109 ATT 11 on inju 11 ATT 53 32 33 34 42 41 366 29 32 23 33 32 23 33	398 26 22 29 77 7 red res 7 23 25 21 19 29 23 25 29 28 21 19 19 11	4806 262 2099 2666 737 76 76 77 77 77 77 78 216 277 380 308 308 308 303 307 310 237 310 237 319 2115	92.9 66.7 60.4 70.6 63.6 63.6 63.6 63.6 73.6 59.5 65.6 65.6 65.6 685.3 71.9 68.3 68.3 68.3 65.5 65.4 48.9	3 2 1 6 0 0 0 0 1 1 2 6 6 3 1 3 1 0 0 2 1 1	53 18 19 53 26 26 26 26 31 29 36t 34 36 43 47 71t 63t 43 47 81t 23 16	0 3 0 3 INT 0 0 0 0 0 0 2 1 1 0 0 2 2 1 1	21 1 2 5 8 0 0 0 3 1 2 2 2 2 1 0 0 0	4 11 37 52 YDS 0 O YDS 10 O O O O 11 O O	141.4 66.4 82.5 96.0 RATING 83.9 83.9 83.9 87.8 53.1 87.1 100.8 97.4 152.8 107.3 93.6 55.0 101.5 74.0 59.1	2 2 4 4 RUSH - 0 RUSH 1 1 3 3 5 5 1 - 1 1 3 4 4 1 - 2 2 4	1 -21 YDS - 0 YDS - 5 5 3 9 22 -3	2 -1 - 2	0 0 0 1MG 1D 0 0 0 0 0 0 0 0 0	W/L W/L W W W W W W U U W W W W U U W W W W W	31-20 21-12 14-17 2-1 SCORE 17-10 11-5 SCORE 25-24 9-16 26-10 27-21 17-20 ot 59-0 35-7 37-17 34-13 31-14 17-38 21-22 20-10 17-10
2007 Totals 01/12	S S S S S S S S S S S S S S S S S S S	578 28 33 48 109 ATT 11 on inju 11 ATT 53 34 42 32 33 34 42 41 36 29 32 23 26	398 26 22 29 77 7 red res 7 23 25 21 19 29 23 25 29 28 21 19 19 21 29 21 29 21 21 21 21 21 21 21 21 21 21 21 21 21	4806 262 2099 2666 737 76 76 78 378 216 277 258 380 308 332 215 380 308 332 215 380 308 310 237 352 192 292 192 192 192 193 193 193 193 193 193 193 193 193 193	92.9 66.7 60.4 70.6 PASSING PCT 63.6 63.6 63.6 48.9 59.5 65.6 65.6 69.0 68.3 71.9 67.0 68.3 68.3 68.3 68.3 68.4 88.3	3 2 1 6 7D 0 0 0 1 1 2 6 6 3 1 1 3 1 1 0 2 2 1 1 4	53 18 19 53 26 26 26 31 29 36t 34 36 43 47 71t 63t 43 47 81t 23 36 29 29 29 20 20 20 20 20 20 20 20 20 20 20 20 20	0 3 0 3 INT 0 0 0 0 0 0 0 2 1 1 1 0 2 2 1 1 0	21 1 2 5 8 0 0 0 3 1 2 1 2 2 2 1 0 0	4 11 37 52 YDS 0 0 VDS 10 0 0 24 6 6 6 1 1 9 11 11 4 0 0 0 0 0	141.4 66.4 82.5 96.0 RATING 83.9 83.9 83.9 87.1 100.8 97.8 107.3 93.5 110.7 98.6 55.0 101.5 74.0 59.1 149.0	2 2 4 4 RUSH - 0 1 1 1 3 3 5 1 1 1 3 4 4 1 1 2 2	1 -21 YDS - 0 YDS 9 2 0 0 11 -1 -5 5 3 9 9 22	2 -1 - 2	0 0 0 10 10 0 0 0 0 0 0 0 0 0 0	W/L W W L W W W W U U	31-20 21-12 14-17 2-1 5CORE 17-10 11-5 5CORE 25-24 9-16 26-10 35-7 27-17 17-20 tt 59-0 35-7 27-17 31-14 17-38 21-22 20-10 35-7
2007 Totals 101/12	S S S S S S S S S S S S S S S S S S S	578 28 33 48 109 ATT 11 on inju 11 ATT 53 32 33 34 42 41 366 29 32 23 33 32 23 33	398 26 22 29 77 7 red res 7 23 25 21 19 29 23 25 29 28 21 19 19 11	4806 262 2099 2666 737 76 76 77 77 77 78 216 277 380 308 308 308 303 310 237 352 49 215	92.9 66.7 60.4 70.6 63.6 63.6 63.6 63.6 73.6 59.5 65.6 65.6 65.6 685.3 71.9 68.3 68.3 68.3 65.5 65.4 48.9	3 2 1 6 0 0 0 0 1 1 2 6 6 3 1 3 1 0 0 2 1 1	53 18 19 53 26 26 26 26 31 29 36t 34 36 43 47 71t 63t 43 47 81t 23 16	0 3 0 3 INT 0 0 0 0 0 0 2 1 1 0 0 2 2 1 1	21 1 2 5 8 0 0 0 3 1 2 2 2 2 1 0 0 0	4 11 37 52 YDS 0 O YDS 10 O O O O 11 O O	141.4 66.4 82.5 96.0 RATING 83.9 83.9 83.9 87.8 53.1 87.1 100.8 97.4 152.8 107.3 93.6 55.0 101.5 74.0 59.1	2 2 4 4 RUSH - 0 RUSH 1 1 3 3 5 5 1 - 1 1 3 4 4 1 - 2 2 4	1 -21 YDS - 0 YDS - 5 5 3 9 22 -3	2 -1 - 2	0 0 0 1MG 1D 0 0 0 0 0 0 0 0 0	W/L W/L W W W W W W U U W W W W U U W W W W W	31-20 21-12 14-17 2-1 SCORE 17-10 11-5 SCORE 25-24 9-16 26-10 27-21 17-20 ot 59-0 35-7 37-17 34-13 31-14 17-38 21-22 20-10 17-10
2007 Totals 01/12	S S S S S S S S S S S S S S S S S S S	578 28 33 48 109 ATT 11 on inju 11 ATT 53 34 42 32 33 34 42 41 36 29 32 23 26	398 26 22 29 77 7 red res 7 23 25 21 19 29 23 25 29 28 21 19 19 21 29 21 29 21 21 21 21 21 21 21 21 21 21 21 21 21	4806 262 2099 2666 737 76 76 78 378 216 277 258 380 308 332 215 380 308 332 215 380 308 310 237 352 192 292 192 192 192 193 193 193 193 193 193 193 193 193 193	92.9 66.7 60.4 70.6 PASSING PCT 63.6 63.6 63.6 48.9 59.5 65.6 65.6 69.0 68.3 71.9 67.0 68.3 68.3 68.3 68.3 68.4 88.3	3 2 1 6 7D 0 0 0 1 1 2 6 6 3 1 1 3 1 1 0 2 2 1 1 4	53 18 19 53 26 26 26 31 29 36t 34 36 43 47 71t 63t 43 47 81t 23 36 29 29 29 20 20 20 20 20 20 20 20 20 20 20 20 20	0 3 0 3 INT 0 0 0 0 0 0 0 2 1 1 1 0 2 2 1 1 0	21 1 2 5 8 0 0 0 5 1 0 0 3 1 2 1 2 2 2 2 1 0 0 0 0 0 0 0 0 0 0 0 0	4 11 37 52 YDS 0 0 VDS 10 0 0 24 6 6 6 1 1 9 11 11 4 0 0 0 0 0	141.4 66.4 82.5 96.0 RATING 83.9 83.9 83.9 87.1 100.8 97.8 107.3 93.5 110.7 98.6 55.0 101.5 74.0 59.1 149.0	2 2 4 4 RUSH - 0 RUSH 1 1 3 3 5 5 1 - 1 1 3 4 4 1 - 2 2 4	1 -21 YDS - 0 YDS - 5 5 3 9 22 -3	2 -1 - 2	0 0 0 1MG 1D 0 0 0 0 0 0 0 0 0	W/L W/W/L W W W L W W W W W W W W W W W	31-20 21-12 14-17 2-1 5CORE 17-10 11-5 5CORE 25-24 9-16 26-10 35-7 27-17 17-20 tt 59-0 35-7 27-17 31-14 17-38 21-22 20-10 35-7

01/10 Baltimore	S	42	23	154	54.7	2	24	3	3	22	49.1		_			L	14-33
2009 Postseason	3 1/1	42	23 23	154	54.7	2	24	3	3	22	49.1	0	0	0	0	L	0-1
					PASSING	:								RUSHI	ING		
2010 OPPONENT	P/S	ATT	СМР	YDS	PCT	TD.	LG	INT	s	YDS	RATING	RUSH	YDS	LG	TD	W/L	SCORE
09/12 Cincinnati	S	35	25	258	71.4	3	45	0	0	0	120.9	-	_	_	-	W	38-24
09/19 at N.Y. Jets	S	36	20	248	55.6	2	46	2	1	9	72.5	-	-	-	-	L	14-28
09/26 Buffalo	S	27	21	252	77.8	3	35t	0	1	7	142.6	4	6	9	0	W	38-30
10/04 at Miami	S	24	19	153	79.2	1	17	0	3	7	107.1	5	6	5	0	W	41-14
10/17 Baltimore	S	44	27	292	61.4	1	30	2	3	25	69.5	2	1	2	0	W	23-20
10/24 at San Diego	S	32	19	159	59.4	1	24	0	4	31	82.7	2	1	2	0	W	23-20
10/31 Minnesota	S	27	16	240	59.3	1	65t	0	0	0	100.8	4	-3	0	0	W	28-18
11/07 at Cleveland	S	36	19	224	52.8	2	26	0	1	9	90.5	1	1	1	0	L	14-34
11/14 at Pittsburgh	S	43	30	350	69.8	3	45	0	0	0	117.4	1	3	3	1	W	39-26
11/21 Indianapolis	S	25	19	186	76.0	2	25	0	1	8	123.1	4	-2	0	0	W	31-28
11/25 at Detroit	S	27	21	341	77.8	4	79t	0	1	3	158.3	4	1	3	0	W	45-24
12/06 N.Y. Jets	S	29	21	326	72.4	4	50	0	3	22	148.9	1	3	3	0	W	45-3
12/12 at Chicago	S	40	27	369	67.5	2	59t	0	3	18	113.4	-	-	-	-	W	36-7
12/19 Green Bay	S	24	15	163	62.5	2	35	0	3	27	110.2	-	- 42	-	-	W	31-27
12/26 at Buffalo	S	27	15	140	55.6	3	23	0	1	9	107.0	3	13	7	0	W	34-3
01/02 Miami	S	16	10	199	62.5	2	40	0	0	0	145.6	24	-	-	4	W	38-7
2010 Totals	16/16	492	324	3900	65.9	36	79t	4 1	25	175	111.0	31	30	9	1	L	14-2
01/16 N.Y. Jets 2010 Postseason	S 1/1	45 45	29 29	299 299	64.4 64.4	2 2	37 37	1	5 5	40 40	89.0 89.0	2 2	2 2	3 3	0	L	21-28 0-1
2011 OPPONENT	P/S	ATT	СМР	YDS	PASSING PCT	i TD	LG	INT	s	YDS	RATING	RUSH	YDS	RUSHI LG	ING TD	W/L	SCORE
09/12 at Miami	S	48	32	517	66.7	4	99t	1	1	1	121.6	1	3	3	0	W	38-24
09/18 San Diego	S	40	31	423	77.5	3	33	0	2	13	135.7	2	3	4	0	W	35-21
09/25 at Buffalo	S	45	30	387	66.7	4	33	4	0	0	86.1	1	5	5	0	L	31-34
10/02 at Oakland	S	30	16	226	53.3	2	32	0	1	0	100.1	1	-1	-1	0	W	31-19
10/09 N.Y. Jets	S	33	24	321	72.7	1	73	1	4	27	100.7	1	3	3	0	W	30-21
10/16 Dallas	S	41	27	289	65.9	2	45	2	3	19	82.3	4	17	5	0	W	20-16
10/30 at Pittsburgh	S	35	24	198	68.6	2	23	0	3	28	101.8	-	-	-	-	L	17-25
11/06 N.Y. Giants	S	49	28	342	57.1	2	28	2	2	10	75.4	1	5	5	0	L	20-24
11/13 at N.Y. Jets	S	39	26	329	66.7	3	53	0	0	0	118.4	3	2	3	0	W	37-16
11/21 Kansas City	S	27	15	234	55.6	2	52t	0	3	11	109.2	2	10	8	0	W	34-3
11/27 at Philadelphia	S	34	24	361	70.6	3	63	0	1	8	134.6	5	28	13	0	W	38-20
12/04 Indianapolis	S	38	29	289	76.3	2	23	0	1	0	114.9	3	7	5	0	W	31-24
12/11 at Washington	S	37	22	357	59.5	3	50	1	1	5	107.6	4	8	5	0	W	34-27
12/18 at Denver	S	34	23	320	67.6	2	46	0	2	10	117.3	6	2	2	1	W	41-23
12/24 Miami	S	46	27	304	58.7	1	42	0	4	23	85.8	9	17	5	2	W	27-24
01/01 Buffalo	S	35	23	338	65.7	3	53	1	4	18	113.8	-		-	-	W	49-21
2011 Totals	16/16	611		5235	65.6	39	99t	12	32	173	105.6	43	109	13	1		13-3
01/14 Denver	S	34	26	363	76.5	6	61t	1	0	0	137.6	3	8	4	0	W	45-10
01/22 Baltimore	S	36	22	239	61.1	0	23	2	1	5	57.5	6	2	4	0	W	23-20
02/05 N.Y. Giants 2011 Postseason	S 3/3	41 111	27 75	276 878	65.9 67.6	2 8	21 61 t	1 4	2 3	10 15	91.1 100.4	9	10	8	0	L	17-21 2-1
									_								
2012 OPPONENT	P/S	ATT	СМР	YDS	PASSING PCT	TD	LG	INT	s	YDS	RATING	RUSH	YDS	RUSHI LG	ING TD	W/I	SCORE
09/09 at Tennessee	S	31	23	236	74.2	2	28	0	1	8	117.1	2	1	2	0	W	34-13
09/16 Arizona	S	46	28	316	60.9	1	36	1	4	19	79.6	1	-1	-1	0	Ĺ	18-20
09/23 at Baltimore	S	41	28	335	68.3	1	59	0	2	16	101.2	2	7	7	0	Ĺ	30-31
09/30 at Buffalo	S	36	22	340	61.1	3	41	0	1	7	120.1	1	4	4t	1	W	52-28
10/07 Denver	S	31	23	223	74.2	1	25	0	4	30	116.2	4	-2	1t	1	W	31-21
10/14 at Seattle	S	58	36	395	62.1	2	46t	2	1	7	79.3	-	-	-	-	L	23-24
10/21 N.Y. Jets	S	42	26	259	61.9	2	21	0	1	9	95.2	-	-	-	-		29-26 ot
10/28 at St. Louis	S	35	23	304	65.7	4	32	0	0	0	131.1	1	3	3	0	W	45-7
11/11 Buffalo	S	38	23	237	60.5	2	24	0	1	7	96.1	1	-1	-1	0	W	37-31
11/18 Indianapolis	S	35	24	331	68.6	3	36	0	0	0	127.2	-	-	-	-	W	59-24
11/22 at N.Y. Jets	S	27	18	323	66.7	3	83t	0	0	0	144.5	3	5	2	1	W	49-19
12/02 at Miami	S	40	24	238	60.0	1	31	1	4	25	74.8	4	-1	2	0	W	23-16
12/10 Houston	S	35	21	296	60.0	4	63t	0	1	7	125.4	1	6	6	0	W	42-14

40/40 0			_	.							-			(-	•			
12/16 Sa	an Francisco	S	65	36	443	55.4	1	53	2	3	18	68.9	3	11	5	1	L	34-41
12/23 at Ja	acksonville	S	41	24	267	58.5	2	32	2	3	21	73.9	-	-	-	-	W	23-16
12/30 M	/liami	S	36	22	284	61.1	2	25	0	1	8	104.4	-	-	-	-	W	28-0
2012 Totals	s	16/16	637	401	4827	63.0	34	83t	8	27	182	98.7	23	32	7	4	12-4	
	louston	S	40	25	344	62.5	3	47	0	1	9	115.0	1	-1	-1	0	W	41-28
	altimore	S	54	29	320	53.7	1	36	2	0	0	62.3	2	5	3	0	Ĺ	13-28
2012 Posts		2/2	94	54	664	57.4	4	47	2	1	9	84.7	3	4	3	Õ	-	1-1
201210303	ocuson.					071		-"			_	01.7			ŭ	•		
					-	PASSING									RUSHI	ING		
2013 0	PPONENT	P/S	ATT	СМР	YDS	PCT	TD	LG	INT	S	YDS	RATING	RUSH	YDS	LG	TD	W/L	SCORE
09/08 at Bi		S	52	29	288	55.8	2	35	1	3	15	76.4	4	-4	-1	0	W	23-21
	I.Y. Jets	S	39	19	185	48.7	1	39t	0	1	7	71.0	2	-2	-1	0	W	13-10
	ampa Bay	S	36	25	225	69.4	2	20	1	3	23	92.9	5	5	5	0	W	22-3
09/29 at At		S	31	20	316	64.5	2	49	0	0	0	119.8	5	-2	1	0	W	30-23
10/06 at Ci		S	38	18	197	47.4	0	53	1	4	31	52.2	3			U	ï	6-13
	lew Orleans	S	43	25	269	58.1	1	23	1	5	34	74.7	2	16	11	0	W	30-27
10/13 N		S	46	22	228	47.8	0	30	1	4	23	53.5	2	10	- ''	U		27-30 ot
	nii. Jets Miami	S	22	13	116	59.1	1	26	1	3	16	69.5	4	5	8	0	W	27-17
	rittsburgh	S	33	23	432	69.7	4	81t	0	3	19	151.8	1	-1	-1	0	W	55-31
11/18 at Ca		S	40	29	296	72.5	1	37	1	2	13	91.2	1	3	3	0	Ľ	20-24
	enver	S	50	34	344	68.0	3	43	0	3	20	107.4	2	0	1	0		34-31 ot
12/01 at H		S	41	29	371	70.7	2	50	1	1	6	107.4	2	U		U	W	34-31
	leveland	S	52	32	418	61.5	2	50	1	4	21	91.7	2	1	2	0	W	27-26
				34			2	30	1	1	7		2	'	2	U		
12/15 at M		S	55	34 14	364	61.8	1		0	2	14	85.7	-	-	-	-	L W	20-24
12/22 at Ba		S	26	14	172	53.8	1	34	1	1	7	87.3	-	-	0	-		41-7
	Buffalo	S	24		122	58.3		22				68.4	4	-3		0	W	34-20
2013 Totals		16/16	628	380	4343	60.5	25	81t	11	40	256	87.3	32	18	11	0	147	12-4
	ndianapolis	S	25	13	198	52.0	0	53	0	2	13	78.4	1	-1	-1	0	W	43-22
	t Denver	S	38	24	277	63.2	1	27	0	2	21	93.9	2	7	5t	1	L	16-26
2013 Posts	season	2/2	63	37	475	58.7	1	53	0	4	34	87.7	3	6	5t	1		1-1
						PASSING									RUSHI	INC		
2014 0	PPONENT	P/S	ATT	СМР	YDS	PCT	TD	LG	INT	s	YDS	RATING	RUSH	YDS	LG	TD	W/L	SCORE
09/07 at M				CIVIP	נעז	PUI	ıυ	LU							LU	ıυ	W/L	JUUKE
09/07 dt W			EC	20	240	E1 0	- 1	44								٥	- 1	20.22
00/14 at M		S	56	29	249	51.8	1	44	0	4	23	69.7	1	3	3	0	L	20-33
09/14 at M	Minnesota	S	21	14	149	66.7	1	44	0	4	23 7	69.7 102.3	1	3	3	0	W	30-7
09/21 0	Minnesota Oakland	S S	21 37	14 24	149 234	66.7 64.9	1	44 22	0 0 0	1 2	23 7 13	69.7 102.3 91.5	1	3	3	-	W W	30-7 16-9
09/21 0a 09/29 at Ka	Minnesota Dakland Kansas City	S S	21 37 23	14 24 14	149 234 159	66.7 64.9 60.9	1 1 1	44 22 44t	0 0 0 2	4 1 2 2	23 7 13 8	69.7 102.3 91.5 59.9	1 1 3	3 0 -7	3 0 -2 -	0 0	W W L	30-7 16-9 14-41
09/21 0a 09/29 at Ka 10/05 Ci	Minnesota Dakland Cansas City Cincinnati	\$ \$ \$ \$	21 37 23 35	14 24 14 23	149 234 159 292	66.7 64.9 60.9 65.7	1 1 1 2	44 22 44t 30	0 0 0 2 0	4 1 2 2 1	23 7 13 8 7	69.7 102.3 91.5 59.9 110.7	1 1 3 - 4	3 0 -7 - 13	3 0 -2 -	0 0 - 0	W W L W	30-7 16-9 14-41 43-17
09/21 0a 09/29 at Ka 10/05 Ci 10/12 at Br	Minnesota Dakland Kansas City Cincinnati Buffalo	S S S S	21 37 23 35 37	14 24 14 23 27	149 234 159 292 361	66.7 64.9 60.9 65.7 73.0	1 1 1 2 4	44 22 44t 30 56t	0 0 0 2 0	4 1 2 2 1 2	23 7 13 8 7 15	69.7 102.3 91.5 59.9 110.7 139.6	1 1 3	3 0 -7	3 0 -2 -	0 0	W W L W	30-7 16-9 14-41 43-17 37-22
09/21 0a 09/29 at Ka 10/05 Ci 10/12 at Bu 10/16 N	Minnesota Dakland Kansas City Eincinnati Buffalo I.Y. Jets	S S S S	21 37 23 35 37 37	14 24 14 23 27 20	149 234 159 292 361 261	66.7 64.9 60.9 65.7 73.0 54.1	1 1 1 2 4 3	44 22 44t 30 56t 49t	0 0 0 2 0 0 0	4 1 2 2 1 2	23 7 13 8 7 15 1	69.7 102.3 91.5 59.9 110.7 139.6 103.5	1 1 3 - 4 3	3 0 -7 - 13 4	3 0 -2 - 6 4	0 0 0 0 0	W W L W W	30-7 16-9 14-41 43-17 37-22 27-25
09/21 06 09/29 at Ki 10/05 Ci 10/12 at Bi 10/16 N. 10/26 Ci	Minnesota Dakland Kansas City Cincinnati Buffalo I.Y. Jets Chicago	S S S S S	21 37 23 35 37 37 37	14 24 14 23 27 20 30	149 234 159 292 361 261 354	66.7 64.9 60.9 65.7 73.0 54.1 85.7	1 1 1 2 4 3 5	44 22 44t 30 56t 49t 46t	0 0 0 2 0 0 0	4 1 2 2 1 2 1 0	23 7 13 8 7 15 1	69.7 102.3 91.5 59.9 110.7 139.6 103.5 148.4	1 1 3 - 4 3 -	3 0 -7 - 13 4 - 0	3 0 -2 - 6 4 -	0 0 0 0 0	W W L W W	30-7 16-9 14-41 43-17 37-22 27-25 51-23
09/21 03/09/29 at Ki 10/05 Ci 10/12 at Bi 10/16 Ni 10/26 Ci 11/02 Di	Ainnesota Dakland Cansas City Cincinnati Buffalo I.Y. Jets Chicago Denver	S S S S S S	21 37 23 35 37 37 35 53	14 24 14 23 27 20 30 33	149 234 159 292 361 261 354 333	66.7 64.9 60.9 65.7 73.0 54.1 85.7 62.3	1 1 1 2 4 3 5 4	44 22 44t 30 56t 49t 46t 26	0 0 0 2 0 0 0 0	4 1 2 2 1 2 1 0 1	23 7 13 8 7 15 1 0	69.7 102.3 91.5 59.9 110.7 139.6 103.5 148.4 97.4	1 1 3 - 4 3 - 2 2	3 0 -7 - 13 4 - 0 4	3 0 -2 - 6 4 - 0 4	0 0 0 0 0	W W L W W W	30-7 16-9 14-41 43-17 37-22 27-25 51-23 43-21
09/21 0:09/29 at K:10/05 Ci 10/12 at B:10/16 N. 10/26 Ci 11/02 Di 11/16 at In	Ainnesota Dakland Cansas City Cincinnati Buffalo I.Y. Jets Chicago Denver Indianapolis	S S S S S S	21 37 23 35 37 37 35 53 30	14 24 14 23 27 20 30 33 19	149 234 159 292 361 261 354 333 257	66.7 64.9 60.9 65.7 73.0 54.1 85.7 62.3 63.3	1 1 1 2 4 3 5 4 2	44 22 44t 30 56t 49t 46t 26 39	0 0 0 2 0 0 0 0 1 2	4 1 2 2 1 2 1 0 1 0	23 7 13 8 7 15 1 0 1	69.7 102.3 91.5 59.9 110.7 139.6 103.5 148.4 97.4 85.0	1 1 3 - 4 3 - 2 2 2	3 0 -7 - 13 4 - 0 4 -2	3 0 -2 - 6 4 - 0 4 -1	0 0 0 0 0 0	W W L W W W W	30-7 16-9 14-41 43-17 37-22 27-25 51-23 43-21 42-20
09/21 03 09/29 at K4 10/05 Ci 10/12 at B1 10/16 N. 10/26 CI 11/02 Do 11/16 at In 11/23 Do	Ainnesota Dakland Cansas City Cincinnati Buffalo LY. Jets Chicago Denver Indianapolis	S S S S S S S	21 37 23 35 37 37 35 53 30 53	14 24 14 23 27 20 30 33 19 38	149 234 159 292 361 261 354 333 257 349	66.7 64.9 60.9 65.7 73.0 54.1 85.7 62.3 63.3 71.7	1 1 1 2 4 3 5 4 2 2	44 22 44t 30 56t 49t 46t 26 39 24	0 0 0 2 0 0 0 0 1 2	4 1 2 2 1 2 1 0 1 0 0	23 7 13 8 7 15 1 0 1 0	69.7 102.3 91.5 59.9 110.7 139.6 103.5 148.4 97.4 85.0 94.0	1 1 3 - 4 3 - 2 2 2 2	3 0 -7 - 13 4 - 0 4 -2 0	3 0 -2 - 6 4 - 0 4 -1 0	0 0 0 0 0 0 0	W W L W W W W	30-7 16-9 14-41 43-17 37-22 27-25 51-23 43-21 42-20 34-9
09/21 06/09/29 at Ki 10/05 Ci 10/12 at Bi 10/16 N. 10/26 Ci 11/02 Di 11/16 at In 11/23 Di 11/30 at Gi	Minnesota Dakland Cansas City Cincinnati Buffalo I.Y. Jets Chicago Denver Indianapolis Detroit Green Bay	S S S S S S S S	21 37 23 35 37 37 35 53 30 53 35	14 24 14 23 27 20 30 33 19 38 22	149 234 159 292 361 261 354 333 257 349 245	66.7 64.9 60.9 65.7 73.0 54.1 85.7 62.3 63.3 71.7 62.9	1 1 1 2 4 3 5 4 2 2 2	44 22 44t 30 56t 49t 46t 26 39 24 29	0 0 0 2 0 0 0 0 1 2 1	4 1 2 2 1 2 1 0 1 0 0	23 7 13 8 7 15 1 0 1 0 0	69.7 102.3 91.5 59.9 110.7 139.6 103.5 148.4 97.4 85.0 94.0 102.7	1 1 3 4 3 2 2 2 2 0	3 0 -7 - 13 4 - 0 4 -2 0 -1	3 0 -2 - 6 4 - 0 4 -1 0 -1	0 0 0 0 0 0 0 0	W W L W W W W W	30-7 16-9 14-41 43-17 37-22 27-25 51-23 43-21 42-20 34-9 21-26
09/21 00/09/29 at Ki 10/05 Ci 10/12 at Bi 10/16 N. 10/26 Ci 11/02 Di 11/16 at In 11/23 Di 11/30 at Gi 12/07 at Sa	Ainnesota Dakland Cansas City Cincinnati Buffalo I.Y. Jets Chicago Denver Indianapolis Detroit Green Bay Gan Diego	S S S S S S S S S S S S S S S S S S S	21 37 23 35 37 37 35 53 30 53 35 44	14 24 14 23 27 20 30 33 19 38 22 28	149 234 159 292 361 261 354 333 257 349 245 317	66.7 64.9 60.9 65.7 73.0 54.1 85.7 62.3 63.3 71.7 62.9 63.6	1 1 1 2 4 3 5 4 2 2 2 2	44 22 44t 30 56t 49t 46t 26 39 24 29 69t	0 0 0 2 0 0 0 0 1 2 1	4 1 2 2 1 2 1 0 1 0 0 1	23 7 13 8 7 15 1 0 1 0 9 7	69.7 102.3 91.5 59.9 110.7 139.6 103.5 148.4 97.4 85.0 94.0 102.7 90.8	1 1 3 4 3 2 2 2 2 0 1 4	3 0 -7 -13 4 -0 4 -2 0 -1 7	3 0 -2 - 6 4 - 0 4 -1 0 -1 5	0 0 0 0 0 0 0 0	W W L W W W W W W	30-7 16-9 14-41 43-17 37-22 27-25 51-23 43-21 42-20 34-9 21-26 23-14
09/21 06/09/29 at K4 10/05 Ci 10/12 at Bi 10/16 N 10/26 Ci 11/02 Di 11/16 at In 11/23 Di 11/30 at Gi 12/07 at Sa 12/14 M	Minnesota Dakland Cansas City Cincinnati Suffalo LY. Jets Chicago Denver Indianapolis Detroit Green Bay Gan Diego Miami	S S S S S S S S S S S S S S S S S S S	21 37 23 35 37 37 35 53 30 53 35 44 35	14 24 14 23 27 20 30 33 19 38 22 28 21	149 234 159 292 361 261 354 333 257 349 245 317 287	66.7 64.9 60.9 65.7 73.0 54.1 85.7 62.3 63.3 71.7 62.9 63.6 60.0	1 1 1 2 4 3 5 4 2 2 2 2 2	44 22 44t 30 56t 49t 46t 26 39 24 29 69t 35	0 0 0 2 0 0 0 0 1 2 1 0 1	4 1 2 2 1 2 1 0 1 0 0 1 1 0	23 7 13 8 7 15 1 0 1 0 9 7	69.7 102.3 91.5 59.9 110.7 139.6 103.5 148.4 97.4 85.0 94.0 102.7 90.8 93.4	1 1 3 4 3 3 - 2 2 2 2 2 0 1 4 3	3 0 -7 - 13 4 - 0 4 -2 0 -1 7	3 0 -2 -6 4 -1 0 4 -1 5 17	0 0 0 0 0 0 0 0 0 0	W W L W W W W W W W	30-7 16-9 14-41 43-17 37-22 27-25 51-23 43-21 42-20 34-9 21-26 23-14 41-13
09/21 06/09/29 at K4 10/05 Ci 10/12 at Bi 10/16 N 10/26 Ci 11/02 Di 11/16 at Ini 11/23 Di 11/30 at Gi 12/07 at Sa 12/14 M 12/21 at N	dinnesota bakland (ansas City cincinnati furfalo I.Y. Jets chicago benver ndianapolis betroit sireen Bay can Diego diami I.Y. Jets	S S S S S S S S S S S S S S S S S S S	21 37 23 35 37 37 35 53 30 53 35 44 35 35	14 24 14 23 27 20 30 33 19 38 22 28 21 23	149 234 159 292 361 261 354 333 257 349 245 317 287 182	66.7 64.9 60.9 65.7 73.0 54.1 85.7 62.3 63.3 71.7 62.9 63.6 60.0 65.7	1 1 1 1 2 4 3 5 4 2 2 2 2 2 2 1	44 22 44t 30 56t 49t 46t 26 39 24 29 69t 35	0 0 0 2 0 0 0 0 1 2 1 0 1 1	4 1 2 2 1 2 1 0 1 0 0 1 1 0 4	23 7 13 8 7 15 1 0 1 0 9 7 0	69.7 102.3 91.5 59.9 110.7 139.6 103.5 148.4 97.4 85.0 94.0 102.7 90.8 93.4 76.1	1 1 3 4 3 3 - 2 2 2 2 2 0 1 1 4 3 7	3 0 -7 - 13 4 - 0 4 -2 0 -1 7 18	3 0 -2 - 6 4 - 0 4 -1 0 -1 5 17	0 0 0 0 0 0 0 0 0 0	W W L W W W W W L W	30-7 16-9 14-41 43-17 37-22 27-25 51-23 43-21 42-20 34-9 21-26 23-14 41-13 17-16
09/21 06/09/29 at Kr 10/05 Ci 10/12 at Br 10/16 N. 10/16 at In 11/23 Dr 11/30 at Gr 12/07 at Sa 12/14 M 12/21 at N. 12/28 Br 12/28 Br 12/28	dinnesota Jakland Kansas City Cincinanti Juffalo L.Y. Jets Chicago Jenver Indianapolis Jetroit Green Bay Jain Diego Jain Diego Jain Ly. Jets Juffalo	S S S S S S S S S S S S S S S S S S S	21 37 23 35 37 37 35 53 30 53 35 44 35 35	14 24 14 23 27 20 30 33 19 38 22 28 21 23 8	149 234 159 292 361 261 354 333 257 349 245 317 287 182 80	66.7 64.9 60.9 65.7 73.0 54.1 85.7 62.3 63.3 71.7 62.9 63.6 60.0 65.7 50.0	1 1 1 1 2 4 3 5 4 2 2 2 2 2 2 1 0	44 22 44t 30 56t 49t 46t 26 39 24 29 69t 35 14 27	0 0 0 2 0 0 0 0 0 1 2 1 0 0 1 1	4 1 2 2 1 2 1 0 0 1 0 0 1 1 0 4 1	23 7 13 8 7 15 1 0 1 0 9 7 0 36 7	69.7 102.3 91.5 59.9 110.7 139.6 103.5 148.4 97.4 85.0 94.0 102.7 90.8 93.4 76.1 73.2	1 1 3 - 4 3 - 2 2 2 2 0 1 4 3 7 7	3 0 -7 - 13 4 - 0 4 -2 0 -1 7 18 10 9	3 0 -2 - 6 4 - 0 4 -1 0 -1 5 17 11 7	0 0 0 0 0 0 0 0 0 0 0	W W L W W W W W W W	30-7 16-9 14-41 43-17 37-22 27-25 51-23 43-21 42-20 34-9 21-26 23-14 41-13 17-16 9-17
09/21 O; 00/29 at K; 10/05 C; 10/12 at B; 10/16 N; 10/16 C; 11/02 C; 11/02 D; 11/16 at In 11/23 D; 11/20 at S; 12/07 at S; 12/07 at S; 12/14 M; 12/24 at M; 12/28 B; 2014 Totals	dinnesota Jakland kansas City Cincinnati City Cincinnati City Jets Chicago Denver Indianapolis Detroit Circen Bay Lin Diego Lin Jets City Jets Ci	S S S S S S S S S S S S	21 37 23 35 37 37 35 53 30 53 35 44 35 45 35 46 58 2	14 24 14 23 27 20 30 33 19 38 22 28 21 23 8	149 234 159 292 361 261 354 333 257 349 245 317 287 182 80 4109	66.7 64.9 60.9 65.7 73.0 54.1 85.7 62.3 63.3 71.7 62.9 63.6 60.0 65.7 50.0 64.1	1 1 1 2 4 3 5 4 2 2 2 2 2 2 1 0 3 3	44 22 44t 30 56t 49t 46t 26 39 24 29 69t 35 14 27 69t	0 0 0 2 0 0 0 0 0 1 2 1 1 0 1 1 1 1 0 9	4 1 2 2 1 0 1 0 0 1 0 0 4 1 2	23 7 13 8 7 15 1 0 1 0 9 7 0 36 7	69.7 102.3 91.5 59.9 110.7 139.6 103.5 148.4 97.4 85.0 94.0 102.7 90.8 93.4 76.1 73.2	1 1 3 - 4 3 - 2 2 2 2 2 0 1 1 4 3 7 2 2 2 3 7	3 0 -7 -1 13 4 -2 0 4 -2 0 -1 7 18 10 9	3 0 -2 - 6 4 -1 0 4 -1 5 17 11 7	0 0 0 0 0 0 0 0 0 0 0 0 0	W W U W W W W W W W U L W W L	30-7 16-9 14-41 43-17 37-22 27-25 51-23 43-21 42-20 34-9 21-26 23-14 41-13 17-16 9-17 12-4
09/21 00/29 at Kill 10/05 CI 10/06 N 10/16 N 10/26 CI 11/02 D 11/16 at In 11/23 at Sill 12/07 at Sill 12/14 M 12/21 at N 12/28 Bill 2014 Totals	dinnesota Jakland Kansas City Cincinnati Juffalo J.Y. Jets John J. Jets John	S S S S S S S S S S S S S S S S S S S	21 37 23 35 37 37 35 53 30 53 35 44 35 35 46 582 50	14 24 14 23 27 20 30 33 19 38 22 28 21 23 8 373	149 234 159 292 361 261 354 333 257 349 245 317 287 182 80 4109	66.7 64.9 60.9 65.7 73.0 54.1 85.7 62.3 63.3 71.7 62.9 63.6 60.0 65.7 50.0 64.1 66.0	1 1 1 1 2 4 3 5 4 2 2 2 2 2 2 2 1 0 3 3 3 3 3 3 3 3 3 3 3 3 3 3 3 3 3 3	44 22 44t 30 56t 49t 46t 26 39 24 29 69t 35 14 27 69t 46	0 0 0 2 0 0 0 0 0 1 1 2 1 0 0 1 1 1 0 9	4 1 2 2 1 2 1 0 1 0 0 1 0 0 4 1 2 1 2	23 7 13 8 7 15 1 0 0 0 9 7 0 36 7 134	69.7 102.3 91.5 59.9 110.7 139.6 103.5 148.4 97.4 85.0 94.0 102.7 90.8 93.4 76.1 73.2 97.4	1 1 3 3 4 4 3 3 5 2 2 2 2 0 0 1 1 4 4 3 3 7 7 2 3 6 6 6	3 0 0 -7 - 13 4 - 2 0 0 -1 7 18 10 9 57 0	3 0 -2 - 6 4 - 0 4 -1 0 -1 5 17 11 7 17 4t	0 0 0 0 0 0 0 0 0 0 0 0 0 0 0 0	W W L W W W W W W W U L	30-7 16-9 14-41 43-17 37-22 27-25 51-23 43-21 42-20 34-9 21-26 23-14 41-13 17-16 9-17 12-4 35-31
09/21 O; 09/29 at K; 10/05 Ci 10/05 Ci 10/16 N; 10/16 Ci 11/02 D; 11/17 at Initiation 11/23 at Gi 12/07 at Sc 12/14 M; 12/21 at N; 12/28 B; 12/10 Ci 11/10 Li 12/10 Li 12/10 Li 12/10 Li 12/10 Li 12/10 Li 12/10 Li 10/10 L	dinnesota dakland (ansas City incinnati duffalo I.Y. Jets chicago betroet endianapolis betroit ireen Bay ian Diego diami I.Y. Jets butfalo s allitimore ndianapolis	S S S S S S S S S S S S S S S S S S S	21 37 23 35 37 37 35 53 30 53 35 44 35 35 16 582 50 35	14 24 14 23 27 20 30 33 19 38 22 28 21 23 8 373 33 23	149 234 159 292 361 261 354 333 257 349 245 317 287 182 80 4109	66.7 64.9 60.9 65.7 73.0 54.1 85.7 62.3 63.3 71.7 62.9 63.6 60.0 65.7 50.0 64.1 66.0 65.7	1 1 1 1 2 4 3 5 4 2 2 2 2 2 2 1 0 0 3 3 3 3 3 3 3 3 3 3 3 3 3 3 3 3 3	444 22 44t 30 56t 49t 46t 26 39 24 429 69t 35 14 27 69t 46 30	0 0 0 2 0 0 0 0 0 1 1 2 1 0 1 1 1 0 9	4 1 2 2 1 1 0 0 0 1 1 0 4 1 2 1 2 1 2 1 2 1 1 2 1 1 1 2 1 1 2 1 1 1 2 1 2 1 1 1 2 1 2 1 1 2 1 2 1 1 2 1 2 1 1 2 1 2 1 1 2 1 2 1 1 2 1 2 1 1 2 1 2 1 1 2 1 2 1 1 2 1 1 2 1 1 2 1 2 1 1 2 1 2 1 1 2 1 1 2 1 2 1 2 1 2 1 1 2 1 2 1 2 1 2 1 1 2 1 2 1 1 1 2 1 1 1 2 1 2 1 2 1 1 1 2 1 1 2 1 2 1 2 1 2 1 2 1 2 1 2 1 2 1 2 1 2 1 2 1 2 1 2 1 2 1 2 1 1 2 1 1 2 1 1 2 1 2 1 2 1 1 2 1 2 1 2 1 2 1 2 1 2 1 2 1 2 1 1 2 1 2 1 2 1 2 1 2 1 2 1 2 1 2 1 2 1 2 1 2 1 2 1 1 2 1 2 1 2 1 2 1 1 2 1 2 1 2 1 2 1 1 1 2 1 2 1 1 2 1 1 2 1 2 1 1 2 1 2 1 1 2 1 2 1 2 1 2 1 1 2 1 1 2 1 2 1 1 2 1 2 1 1 2 1 2 1 1 2 1 2 1 1 1 1 1 1 2 1 1 1 2 1	23 7 13 8 7 15 1 0 0 0 9 7 0 36 7 134	69.7 102.3 91.5 59.9 110.7 139.6 103.5 148.4 97.4 85.0 94.0 102.7 90.8 93.4 76.1 73.2 97.4 99.3 100.4	1 1 3 3 4 4 3 3 5 2 2 2 2 0 0 1 1 4 4 3 3 7 7 2 2 366 6 3	3 0 -7 -1 13 4 -2 0 -1 7 18 10 9 57 0 13	3 0 -2 - 6 4 - 1 0 -1 5 17 11 7 17 4t 9	0 0 0 0 0 0 0 0 0 0 0 0 0 0 0 0	W W W W W W W W W W W W W W W W W W W	30-7 16-9 14-41 43-17 37-22 27-25 51-23 43-21 42-20 34-9 21-26 23-14 41-13 17-16 9-17 12-4 35-31 45-7
09/21 00 09/29 at Ki 10/05 Ci 10/10 at Bi 10/16 Ai Bi 10/16 Ci 11/02 Di 11/02 Di 11/16 at In 11/23 Di 11/30 at Gi 12/07 at Sc	dinnesota dakland (cansas City incinnati duffalo LY. Jets chicago Jenver didianapolis betroit ireen Bay ian Diego diami LY. Jets duffalo s lattimore didianapolis	S S S S S S S S S S S S S S S S S S S	21 37 23 35 37 37 35 53 30 53 35 44 35 35 16 582 50 35	14 24 14 23 27 20 30 33 19 38 22 28 21 23 8 373 33 23 37	149 234 159 292 361 261 354 333 257 349 245 317 287 182 80 4109 367 226 328	66.7 64.9 60.9 65.7 73.0 54.1 85.7 62.3 63.3 71.7 62.9 63.6 60.0 65.7 50.0 64.1 66.0 65.7 74.0	1 1 1 1 2 4 3 5 4 2 2 2 2 2 2 1 0 0 3 3 3 3 4 4 4 4 4 4 4 3 3 3 3 4 4 4 4	444 22 44t 30 56t 49t 46t 26 39 24 429 69t 35 14 27 69t 46 30 23	0 0 0 2 0 0 0 0 0 0 1 1 1 1 0 9 9 9	4 1 2 2 1 1 0 0 1 0 0 4 1 2 1 2 1 2 1 2 1 1 2 1 1 1 1 2 1 1 1 2 1	23 7 13 8 7 15 1 0 0 0 9 7 0 36 7 134 10 6 8	69.7 102.3 91.5 59.9 110.7 139.6 103.5 148.4 97.4 95.0 94.0 102.7 90.8 93.4 76.1 73.2 97.4 99.3 100.4 101.1	1 1 3 - 4 4 3 - 2 2 2 2 0 1 4 4 3 7 2 2 36 6 6 3 3 2	3 0 -7 -1 13 4 -2 0 -1 7 18 10 9 57 0 13 -3	3 0 -2 - 6 4 - 1 0 4 -1 5 17 11 7 17 4t 9 -1	0 0 0 0 0 0 0 0 0 0 0 0 0 0 0 0 0 0	W W L W W W W W W W U L	30-7 16-9 14-41 43-17 37-22 27-25 51-23 43-21 42-20 34-9 21-26 23-14 41-13 17-16 9-17 12-4 35-31 45-7 28-24
09/21 O; 09/29 at K; 10/05 Ci 10/05 Ci 10/16 N; 10/16 Ci 11/02 D; 11/17 at Initiation 11/23 at Gi 12/07 at Sc 12/14 M; 12/21 at N; 12/28 B; 12/10 Ci 11/10 Li 12/10 Li 12/10 Li 12/10 Li 12/10 Li 12/10 Li 12/10 Li 10/10 L	dinnesota dakland (cansas City incinnati duffalo LY. Jets chicago Jenver didianapolis betroit ireen Bay ian Diego diami LY. Jets duffalo s lattimore didianapolis	S S S S S S S S S S S S S S S S S S S	21 37 23 35 37 37 35 53 30 53 35 44 35 35 16 582 50 35	14 24 14 23 27 20 30 33 19 38 22 28 21 23 8 373 33 23	149 234 159 292 361 261 354 333 257 349 245 317 287 182 80 4109	66.7 64.9 60.9 65.7 73.0 54.1 85.7 62.3 63.3 71.7 62.9 63.6 60.0 65.7 50.0 64.1 66.0 65.7	1 1 1 1 2 4 3 5 4 2 2 2 2 2 2 1 0 0 3 3 3 3 3 3 3 3 3 3 3 3 3 3 3 3 3	444 22 44t 30 56t 49t 46t 26 39 24 429 69t 35 14 27 69t 46 30	0 0 0 2 0 0 0 0 0 1 1 2 1 0 1 1 1 0 9	4 1 2 2 1 1 0 0 0 1 1 0 4 1 2 1 2 1 2 1 2 1 1 2 1 1 1 2 1 1 2 1 1 1 2 1 2 1 1 1 2 1 2 1 1 2 1 2 1 1 2 1 2 1 1 2 1 2 1 1 2 1 2 1 1 2 1 2 1 1 2 1 2 1 1 2 1 2 1 1 2 1 1 2 1 1 2 1 2 1 1 2 1 2 1 1 2 1 1 2 1 2 1 2 1 2 1 1 2 1 2 1 2 1 2 1 1 2 1 2 1 1 1 2 1 1 1 2 1 2 1 2 1 1 1 2 1 1 2 1 2 1 2 1 2 1 2 1 2 1 2 1 2 1 2 1 2 1 2 1 2 1 2 1 2 1 2 1 1 2 1 1 2 1 1 2 1 2 1 2 1 1 2 1 2 1 2 1 2 1 2 1 2 1 2 1 2 1 1 2 1 2 1 2 1 2 1 2 1 2 1 2 1 2 1 2 1 2 1 2 1 2 1 1 2 1 2 1 2 1 2 1 1 2 1 2 1 2 1 2 1 1 1 2 1 2 1 1 2 1 1 2 1 2 1 1 2 1 2 1 1 2 1 2 1 2 1 2 1 1 2 1 1 2 1 2 1 1 2 1 2 1 1 2 1 2 1 1 2 1 2 1 1 1 1 1 1 2 1 1 1 2 1	23 7 13 8 7 15 1 0 0 0 9 7 0 36 7 134	69.7 102.3 91.5 59.9 110.7 139.6 103.5 148.4 97.4 85.0 94.0 102.7 90.8 93.4 76.1 73.2 97.4 99.3 100.4	1 1 3 3 4 4 3 3 5 2 2 2 2 0 0 1 1 4 4 3 3 7 7 2 2 366 6 3	3 0 -7 -1 13 4 -2 0 -1 7 18 10 9 57 0 13	3 0 -2 - 6 4 - 1 0 -1 5 17 11 7 17 4t 9	0 0 0 0 0 0 0 0 0 0 0 0 0 0 0 0	W W W W W W W W W W W W W W W W W W W	30-7 16-9 14-41 43-17 37-22 27-25 51-23 43-21 42-20 34-9 21-26 23-14 41-13 17-16 9-17 12-4 35-31 45-7
09/21 00 09/29 at Ki 10/05 Ci 10/10 at Bi 10/16 Ai Bi 10/16 Ci 11/02 Di 11/02 Di 11/16 at In 11/23 Di 11/30 at Gi 12/07 at Sc	dinnesota dakland (cansas City incinnati duffalo LY. Jets chicago Jenver didianapolis betroit ireen Bay ian Diego diami LY. Jets duffalo s lattimore didianapolis	S S S S S S S S S S S S S S S S S S S	21 37 23 35 37 37 35 53 30 53 35 44 35 35 16 582 50 35	14 24 14 23 27 20 30 33 19 38 22 28 21 23 8 373 33 23 37	149 234 159 292 361 261 354 333 349 245 317 287 182 80 4109 367 226 328 921	66.7 64.9 60.9 65.7 73.0 54.1 85.7 62.3 71.7 62.9 63.6 60.0 65.7 50.0 64.1 66.0 67.7 68.9	1 1 1 1 2 4 3 5 4 2 2 2 2 2 1 0 3 3 3 4 4 1 0 1 0 1 0 1 0 1 0 1 0 1 0 1 0 1 0	444 22 44t 30 56t 49t 46t 26 39 24 429 69t 35 14 27 69t 46 30 23	0 0 0 2 0 0 0 0 0 0 1 1 1 1 0 9 9 9	4 1 2 2 1 1 0 0 1 0 0 4 1 2 1 2 1 2 1 2 1 1 2 1 1 1 1 2 1 1 1 2 1	23 7 13 8 7 15 1 0 0 0 9 7 0 36 7 134 10 6 8	69.7 102.3 91.5 59.9 110.7 139.6 103.5 148.4 97.4 95.0 94.0 102.7 90.8 93.4 76.1 73.2 97.4 99.3 100.4 101.1	1 1 3 - 4 4 3 - 2 2 2 2 0 1 4 4 3 7 2 2 36 6 6 3 3 2	3 0 -7 - 13 4 - 2 0 -1 7 7 18 10 9 57 0 13 -3 -3 10	3 0 -2 - 6 4 - 1 0 -1 5 17 11 7 17 4t 9 -1 9	0 0 0 0 0 0 0 0 0 0 0 0 0 0 0 0 0 0 0	W W W W W W W W W W W W W W W W W W W	30-7 16-9 14-41 43-17 37-22 27-25 51-23 43-21 42-20 34-9 21-26 23-14 41-13 17-16 9-17 12-4 35-31 45-7 28-24
09/21 O: 09/29 at K: 10/05 C: 10/05 C: 10/16 N: 10/26 C: 11/02 D: 11/16 at In: 11/23 at G: 12/07 at S: 12/14 M: 12/21 at N: 12/22 at N: 12/21 at N: 12/22 at N: 12	dinnesota dakland (ansas City incinnati duffalo I.Y. Jets chicago betroit eireen Bay ian Diego diami I.Y. Jets duffalo salattimore ndianapolis eattle season	S S S S S S S S S S S S S S S S S S S	21 37 23 35 37 37 35 53 30 53 35 44 35 50 35 50 135	14 24 14 23 27 20 30 33 19 38 22 28 21 23 8 373 33 23 37 93	149 234 159 292 361 261 354 333 257 287 182 80 4109 367 226 328 921	66.7 64.9 60.9 65.7 73.0 54.1 85.7 62.3 63.3 71.7 62.9 63.6 65.7 50.0 64.1 66.0 65.7 74.0 68.9	1 1 1 1 2 4 3 5 4 2 2 2 2 2 2 1 0 3 3 4 4 1 0 1 0 1 0 1 0 1 0 1 0 1 0 1 0 1 0	444 22 44t 30 56t 49t 46t 26 39 24 29 69t 35 14 7 69t 46 30 23 46	0 0 0 2 0 0 0 0 0 1 1 2 1 1 0 9 1 1 1 2 9 9 9 9 1 1 1 1 1 2 1 1 1 2 2 4 1 1 1 2 2 4 4 1 1 2 2 4 4 4 4	4 1 2 2 1 1 0 0 1 0 0 1 0 4 1 2 1 2 1 2 1 2 1 1 1 1 1 1 1 1 1 1 1	23 7 13 8 7 15 1 0 0 0 9 7 0 36 7 7 134 10 6 8 8 24	69.7 102.3 91.5 59.9 110.7 139.6 103.5 148.4 97.4 85.0 94.0 102.7 90.8 93.4 76.1 73.2 97.4 101.1 100.3	1 1 1 3 3 4 3 3 4 3 5 2 2 2 2 0 0 1 1 4 4 3 3 7 7 2 2 36 6 6 3 3 2 2 11	3 0 -7 - 13 4 - 2 0 -1 7 18 10 9 57 0 13 -3 -3 10	3 0 -2 - 6 4 - 0 4 -1 0 -1 5 17 11 7 17 4t 9 -1 9	0 0 0 0 0 0 0 0 0 0 0 0 0 0 0 0 0 0 0	W W L W W W W U U W W W W W W W W W W W	30-7 16-9 14-41 43-17 37-22 27-25 51-23 43-21 42-20 34-9 21-26 23-14 41-13 17-16 9-17 12-4 35-31 45-7 28-24 3-0
09/21 0: 09/29 at K: 09/29 at	dinnesota dakland dansas City incinnati duffalo LY. Jets chicago betroit diren Bay dan Diego diami LY. Jets defalo	S S S S S S S S S S S S S S S S S S S	21 37 23 35 37 37 35 53 30 53 35 44 35 56 50 35 50 135	14 24 14 23 27 20 30 33 19 38 22 28 21 23 8 373 33 23 37 93	149 234 159 292 361 354 333 257 349 245 317 287 182 80 4109 367 226 328 921	66.7 64.9 60.9 65.7 73.0 54.1 85.7 62.3 63.3 71.7 62.9 63.6 60.0 65.7 750.0 64.1 66.0 65.7 74.0 68.9	1 1 1 1 2 4 3 5 4 2 2 2 2 2 2 2 1 0 3 3 4 1 1 1 1 1 1 1 1 1 1 1 1 1 1 1 1 1	444 22 44t 30 56t 49t 46t 26 39 24 29 69t 35 14 47 769t 466 23 46	0 0 0 2 0 0 0 0 0 1 1 2 1 1 0 9 1 1 1 2 9 4 1 1 1 1 1 2 1 1 1 1 1 1 1 2 1 1 1 1 1	4 1 2 2 1 1 0 1 0 0 1 1 0 0 4 1 2 1 2 1 2 1 1 2 1 1 1 1 1 1 1 1 1 1	23 7 13 8 7 15 1 0 0 0 9 7 0 36 7 7 134 10 6 8 24	69.7 102.3 91.5 59.9 110.7 139.6 103.5 148.4 97.4 85.0 94.0 102.7 90.8 93.4 76.1 73.2 97.4 99.3 100.4 101.1 100.3	1 1 1 3 3 - 4 4 3 3 - 2 2 2 2 2 0 0 1 1 4 4 3 3 7 7 2 2 36 6 6 3 3 2 11 RUSH	3 0 -7 - 13 4 - 0 4 -2 0 -1 7 7 18 10 9 9 57 0 13 -3 10 YDS	3 0 -2 - 6 4 - 0 4 -1 0 -1 5 17 11 7 17 4t 9 -1 9	0 0 0 0 0 0 0 0 0 0 0 0 0 0 0 0 0 0 0	W W U W W W W W W W W W W W W W W W W W	30-7 16-9 14-41 43-17 51-23 43-21 42-20 34-9 21-26 23-14 41-13 17-16 9-17 12-4 35-31 45-7 28-24 3-0
09/21 0: 09/29 at K: 10/05 Ci 10/05 Ci 10/12 at B: 10/16 N. 10/26 CI 11/02 D: 11/02 at In 11/13 at In 11/13 at Gi 12/07 at Sc 12/07 at Sc 12/07 at Sc 12/14 M. 12/21 at M. 12/28 Bi 01/10 B: 01/10 B: 01/10 B: 01/10 Pi 2014 Posts	dinnesota dakland dansas City incinnati duffalo LY. Jets chicago benver didianapolis detroit diren Bay an Diego diami LY. Jets duffalo s s datimore didianapolis detroit reen Bay an Diego diami LY. Jets duffalo s s taltimore didianapolis detroit dispective dispecti	S S S S S S S S S S S S S S S S S S S	21 37 23 35 37 37 35 53 30 53 35 44 35 50 35 50 135	14 24 14 23 27 20 30 33 31 9 38 22 28 21 23 3 37 93 CCMP 25	149 234 159 292 361 1354 333 257 349 245 317 287 182 80 4109 367 226 328 921 <i>YDS</i> 288	66.7 64.9 60.9 65.7 73.0 62.3 63.3 71.7 62.9 63.6 60.0 65.7 74.0 68.9	1 1 1 1 2 4 3 5 4 2 2 2 2 2 2 2 1 0 3 3 4 1 10 10 10 10 10 10 10 10 10 10 10 10 1	444 22 44t 30 56t 49t 46t 26 39 969t 35 14 27 69t 46 30 23 46	0 0 0 2 0 0 0 0 0 1 1 1 1 1 0 9 1 1 1 2 4	4 1 2 2 1 1 0 0 1 1 0 0 4 1 1 2 1 2 1 4 1 4 1 4 1 4 1 4 1 4 1 1 4 1 4	23 7 13 8 7 15 1 0 0 0 9 7 0 36 7 10 6 8 24	69.7 102.3 91.5 59.9 110.7 139.6 103.5 148.4 97.4 97.4 93.4 76.1 73.2 97.4 99.3 100.4 101.1 100.3	1 1 1 3 3 4 4 3 3 - 4 4 4 3 3 - 2 2 2 2 0 0 1 1 4 4 3 3 7 7 2 2 366 6 3 3 2 2 11 1 8 RUSH 3	3 0 -7 - 13 4 - 0 4 -2 0 -1 7 7 18 10 9 9 57 0 13 -3 10 YDS 1	3 0 -2 - 6 4 -1 0 4 -1 5 7 7 17 17 4t 9 -1 9	0 0 0 0 0 0 0 0 0 0 0 0 0 0 0 0 0 0 0	W W U W W W W W W W W W W W W W W W W W	30-7 16-9 14-41 33-17 37-22 27-25 51-23 43-21 42-20 34-9 21-26 9-17 12-4 35-31 41-13 35-31 43-17 12-4 35-31 43-17 54-37
09/21 00 09/29 at Ki 10/05 Ci 10/05 Ci 10/12 at Bi 10/16 N 10/26 CI 11/02 D 11/30 at Gi 12/07 at Si 12/14 M 12/28 Bi 12/14 M 12/21 at N 12/28 Bi 12/10 Bi 12/07 at Si 2014 Totals 01/10 Bi 01/18 In 02/01 Si 2014 Posts	dinnesota dakland dansas City cincinnati duffalo LY. Jets chicago denver didianapolis detroit direen Bay dan Diego diami LY. Jets duffalo s daltimore ndianapolis eastle season	S S S S S S S S S S S S S S S S S S S	21 37 23 35 37 37 35 53 30 53 35 44 35 50 35 50 135 50 135 50 35 50 35 50 35 50 50 50 50 50 50 50 50 50 50 50 50 50	14 24 14 23 27 20 30 33 33 19 38 22 28 373 33 23 37 93 CCMP 25 38	149 234 159 292 3611 354 333 257 349 245 317 287 182 80 367 328 921 YDS 288 466	66.7 64.9 60.9 65.7 73.0 62.3 63.3 71.7 62.9 63.6 63.6 60.0 65.7 74.0 68.9 PASSING PCT 78.1 64.4	1 1 1 1 2 4 3 5 4 2 2 2 2 2 2 2 1 0 3 3 3 4 1 0 1 0 1 0 1 0 1 0 1 0 1 0 1 0 1 0 1	444 22 44t 30 56t 49t 46t 26 39 24 29 69t 35 14 27 69t 46 30 23 46	0 0 0 2 0 0 0 0 0 1 1 1 1 1 0 9 1 1 1 2 4	4 1 2 2 1 1 0 0 1 1 0 0 4 1 1 2 1 2 1 4 4 1 4 4 4 4 4 4 4 4 4 4	23 7 13 8 7 7 15 1 0 0 0 0 0 9 7 7 0 6 8 8 24	69.7 102.3 91.5 59.9 110.7 139.6 103.5 148.4 97.4 85.0 94.0 102.7 90.8 93.4 76.1 73.2 97.4 99.3 100.4 101.1 100.3	1 1 1 3 3 - 4 4 3 3 - 2 2 2 2 0 0 1 1 4 4 3 3 7 7 2 3 6 6 6 3 3 2 2 1 1 1 RUSH 3 3 3 3	3 0 -7 -1 13 4 - 0 4 4 -2 0 0 -1 1 7 7 18 10 9 9 57 0 13 -3 10 1 -4	3 0 -2 - 6 4 -1 0 4 -1 5 17 17 7 17 4t 9 -1 9	0 0 0 0 0 0 0 0 0 0 0 0 0 0 0 0 0 0 0	W W W W W W W W W W W W W W W W W W W	30-7 16-9 14-41 43-17 37-22 27-25 51-23 43-21 42-20 33-9 21-26 23-14 41-13 17-16 35-31 45-7 28-24 3-0 3-0 5-2 8-2 14-2 3-3 4-3 4-3 4-3 4-3 4-3 4-3 4-3 4-3 4-3
09/21 00 09/29 at K. 10/05 Ci 10/05 Ci 10/10 at Bi 10/16 At In 11/02 Di 11/16 at In 11/23 at Si 11/20 at Si 12/07 at Si 12/07 at Si 12/14 Mi 12/21 Bi 12/21 Bi 12/21 Si 2014 Totals 01/10 Bi 02/01 Si 2014 Posts 2015 O 09/10 at Bi 09/27 Ja	dinnesota dakland (ansas City dincinnati duffalo LY. Jets chicago elenver ndianapolis eletroit foreen Bay an Diego diami LY. Jets dialtimore ndianapolis eattle season Dependent Dependent Dittisburgh didfalo acksonville	S S S S S S S S S S S S S S S S S S S	21 37 23 35 37 37 35 53 30 53 35 44 35 50 35 50 135 50 135 50 47 47 47 47 47 47 47 47 47 47 47 47 47	14 24 14 23 27 20 30 33 33 19 38 22 28 373 33 23 37 93 CCMP 25 38 33 33	149 234 159 292 292 261 354 333 257 349 245 317 287 80 4109 367 226 328 921	66.7 64.9 60.9 65.7 73.0 54.1 85.7 62.3 63.3 77 62.9 63.6 60.0 65.7 74.0 68.9 PCT 78.1 64.4 78.6	1 1 1 1 2 4 3 5 4 2 2 2 2 2 2 2 1 0 3 3 4 1 0 1 0 1 0 1 0 1 0 1 0 1 0 1 0 1 0 1	444 22 44t 30 56t 49t 46t 26 39 24 29 69t 35 14 7 69t 46 30 23 46	0 0 0 2 0 0 0 0 0 1 1 1 1 1 0 9 1 1 2 4 4	4 1 2 2 1 1 0 0 1 0 0 1 0 4 1 2 1 2 1 2 1 4 1 4 1 4 1 4 4 4 5 1 5 4 4 4 4 5 4 5	23 7 13 8 7 15 1 0 0 0 0 9 7 7 0 36 7 7 134 10 6 8 24	69.7 102.3 91.5 59.9 110.7 139.6 103.5 148.4 97.4 85.0 94.0 102.7 90.8 93.4 76.1 73.2 97.4 99.3 100.4 101.1 100.3	1 1 1 3 3 - 4 4 3 3 - 2 2 2 2 0 0 1 1 4 4 3 3 7 7 2 2 36 6 6 3 3 2 2 11 1 RUSH 3 3 3 3 2 2	3 0 -7 -1 13 4 0 4 4 -2 0 0 -1 1 7 7 18 10 9 9 57 7 0 13 -3 10 10 1 4 4 4	3 0 -2 - 6 4 - 1 0 4 -1 5 17 11 7 7 17 4t 9 -1 9 RUSHI LG 2 -1 2	0 0 0 0 0 0 0 0 0 0 0 0 0 0 0 0 0 0 0	W W W W W W W W W W W W W W W W W W W	30-7 16-9 14-41 43-17 37-22 27-25 51-23 43-21 42-20 23-14 41-13 17-16 35-31 45-7 28-24 3-0 SCORE 28-21 40-32 51-17
09/21	dinnesota dakland dansas City dansas	\$ \$ \$ \$ \$ \$ \$ \$ \$ \$ \$ \$ \$ \$ \$ \$ \$ \$ \$	211 377 233 355 377 377 355 533 30 533 355 444 355 50 135 50 135 50 41 32 52 54 22 77	14 24 14 23 27 20 30 33 31 19 38 22 28 21 23 37 37 93 23 37 93 25 26 26 27 28 28 21 23 23 25 26 27 28 28 29 29 29 29 29 29 29 29 29 29 29 29 29	149 234 159 292 292 361 361 354 333 257 782 80 4109 367 226 328 921 705 288 466 463 288 275	66.7 64.9 60.9 65.7 73.0 54.1 85.7 62.3 63.3 71.7 62.9 63.6 60.0 65.7 74.0 68.9 PCT 78.1 64.4 78.1 64.4 74.1	1 1 1 1 2 4 3 5 4 4 2 2 2 2 2 2 2 2 2 1 0 0 3 3 4 1 0 1 0 1 0 1 0 1 0 1 0 1 0 1 0 1 0 1	444 22 44t 30 56t 49t 46t 29 69t 35 14 27 69t 46 30 23 46 52 40 43 59t	0 0 0 0 0 0 0 0 0 0 1 1 2 1 1 0 9 1 1 1 2 4 4 4 1 0 0 0 0 0 0 0 0 0 0 0 0 0 0 0 0	4 1 2 2 1 1 0 0 1 0 0 1 1 0 4 1 2 1 2 1 2 1 4 4 5 2 1 1 4 4 5 2 1 5 2 1 4 4 5 2 5 2 5 2 5 2 5 2 5 2 5 2 5 2 5 2	23 7 13 8 7 15 1 0 0 0 9 7 7 0 36 6 7 7 134 10 6 8 24	69.7 102.3 91.5 59.9 110.7 139.6 103.5 148.4 97.4 85.0 94.0 102.7 90.8 93.4 76.1 73.2 97.4 101.1 100.3 RATING 143.8 105.6 118.1 130.9	1 1 1 3 3 - 4 4 3 3 - 2 2 2 2 0 0 1 1 4 4 3 3 7 7 2 36 6 6 3 3 2 2 11 1 RUSH 3 3 3 2 2 2 2 2 2	3 0 -7 -7 -1 3 4 - 0 0 4 -2 0 0 -1 7 7 18 10 9 9 57 0 13 -3 10 YDS 1 -4 4 3 3	3 0 -2 - 6 4 - 0 4 -1 5 17 11 7 7 17 4t 9 -1 9 SRUSHI LG 2 -1 2 2	0 0 0 0 0 0 0 0 0 0 0 0 0 0 0 0 0 0 0	W W U W W W W W W W W W W W W W W W W W	30-7 16-9 14-41 37-72 27-25 51-23 43-21 43-21 44-21 44-13 17-16 9-17 12-4 3-5 3-5 28-24 40-32 51-17 30-6
09/21 0:09/29 at K: 10/05 Ci 10/05 Ci 10/12 at B: 10/16 N. 10/26 Ci 11/02 D: 11/02 D: 11/30 at Gi 12/07 at Se 12/07 at Se 12/07 at Se 12/07 at Se 12/14 M. 12/28 Bi 12/12 at M. 12/28 Bi 12/14 Se 12/14 Totals 01/10 Bi 01/10 Se 2014 Posts 2014 Posts 2015 0 09/10 Pi 09/20 at Bi 09/27 Je 10/11 at Di 10/18 at In	dinnesota dakland dansas City incinnati duffalo LY. Jets chicago betroit diren Bay dan Diego diami LY. Jets didianapolis detroit diami LY. Jets diami LY. Jets duffalo s taltimore didianapolis detroit diami LY. Jets duffalo s taltimore didianapolis detroit diami detroit diami detroit diami diam	\$ \$ \$ \$ \$ \$ \$ \$ \$ \$ \$ \$ \$ \$ \$ \$ \$ \$ \$	211 37 23 35 37 37 37 37 35 53 30 53 35 16 582 50 35 50 135 50 44 477 32 59 42 27 37	14 24 14 23 27 20 30 33 31 19 38 22 28 21 23 37 37 93 23 27 25 38 33 20 23	149 234 159 292 292 292 361 261 354 333 349 245 317 7287 182 80 4109 367 226 328 921 7705 288 466 358 466 358 275 312	66.7 64.9 60.9 65.7 73.0 54.1 85.7 62.3 63.3 71.7 62.9 63.6 60.0 65.7 74.0 68.9 PCT 78.1 64.4 78.6 74.1 62.2	1 1 1 1 2 4 3 5 4 4 2 2 2 2 2 2 2 2 2 1 0 3 3 4 1 1 1 1 1 1 1 1 1 1 1 1 1 1 1 1 1	22 44t 30 56t 46t 26 39 24 29 69t 35 14 27 69t 46 30 23 46 46 47 47 69t 46 46 47 47 48 48 48 48 48 48 48 48 48 48 48 48 48	0 0 0 0 0 0 0 0 0 0 1 1 2 1 1 0 9 1 1 1 2 4 4 1 0 0 0 0 0 0 0 0 0 0 0 0 0 0 0 0 0	4 1 2 2 1 0 1 0 0 1 1 0 0 4 1 1 2 1 2 1 4 4 5 2 1 1 4 4 5 2 2 2 2 2 2 2 2 2 2 2 2 2 2 2 2 2	23 7 13 8 7 15 1 0 0 0 9 7 7 0 36 6 7 7 134 10 6 8 24 YVDS 7 15 12 12 12 12 12 12 12 12 12 12 12 12 12	69.7 102.3 91.5 59.9 110.7 139.6 103.5 148.4 97.4 85.0 94.0 102.7 90.8 93.4 76.1 73.2 97.4 99.3 100.4 101.1 100.3	1 1 1 3 3 - 4 4 3 3 - 2 2 2 2 0 0 1 1 4 4 3 3 7 7 2 2 3 6 6 6 3 2 2 11 1 RUSH 3 3 3 2 2 4 4	3 0 -7 - 13 4 - 0 0 4 4 -2 0 0 -1 7 7 18 10 9 5 7 0 0 13 -3 10 10 10 10 10 10 10 10 10 10 10 10 10	3 0 -2 - 6 4 - 1 0 4 -1 5 17 17 17 17 9 -1 9 RUSHI LG 2 -1 2 2 2	0 0 0 0 0 0 0 0 0 0 0 0 0 0 0 0 0 0 0	W W U W W W W W W W W W W W W W W W W W	30-7 16-9 14-41 33-17 37-22 27-25 51-23 43-21 43-21 43-21 41-13 17-16 9-17 12-4 35-31 7-28-24 3-0 5-0 5-0 5-0 5-0 5-0 5-0 5-0 5-0 5-0 5
09/21 00 09/29 at Ki 10/05 Ci 10/05 Ci 10/12 at Bi 10/16 N 10/26 CI 11/02 D 11/30 at Gi 12/07 at Sc 12/14 M 12/21 at N 12/21 at N 12/21 at Si 12/10 B 12/07 at Sc 2014 Totals 01/10 B 10/10 B 10/10 Ci 2014 Totals 01/10 B 10/11 at D 10/11 at D 10/12 D 10/13 b 10/13	dinnesota dakland dansas City incinnati duffalo LY. Jets chicago denver didianapolis detroit direen Bay an Diego diami LY. Jets duffalo s dattimore didianapolis eattle season DPPONENT dittsburgh duffalo acksonville dallas didianapolis lY. Jets	\$ \$ \$ \$ \$ \$ \$ \$ \$ \$ \$ \$ \$ \$ \$ \$ \$ \$ \$	211 37 23 35 37 37 37 35 53 30 53 35 16 582 50 35 50 135 50 42 27 37 54	14 24 14 23 27 20 30 33 31 19 38 22 28 8 373 33 23 37 93 CCMP 25 38 33 30 20 23 34	149 234 159 292 292 361 261 354 333 257 349 245 317 287 80 4109 367 226 328 921 **YDS** 288 466 358 275 312 355	66.7 64.9 60.9 65.7 73.0 54.1 85.7 62.9 63.6 60.0 64.1 66.0 65.7 74.0 68.9 PCT 78.1 64.4 78.6 62.2 63.0	1 1 1 2 4 3 3 5 4 2 2 2 2 2 1 1 0 33 3 3 4 4 10 4 3 2 2 3 3 2 2 3 3 2	444 22 44t 30 56t 46t 26 39 24 429 69t 355 14 27 69t 46 30 23 46 52 40 43 39 27	0 0 0 0 0 0 0 0 1 1 2 1 1 1 1 1 2 4 4 INT 0 0 0 0 0 1 1 0	4 1 2 2 1 1 0 0 1 1 0 0 0 1 1 1 2 1 2 1 2	23 7 13 8 7 7 15 1 0 0 0 9 7 7 0 36 7 7 134 10 6 8 24 7 15 15 11 10 10 10 10 10 10 10 10 10 10 10 10	69.7 102.3 91.5 59.9 110.7 139.6 103.5 148.4 97.4 97.4 93.4 76.1 73.2 97.4 99.3 100.4 101.1 100.3 RATING 143.8 105.6 118.1 130.9 104.8 94.3	1 1 1 3 3 4 4 3 3 - 4 4 4 3 3 - 2 2 2 2 0 0 1 1 4 4 3 3 7 7 2 2 366 6 3 2 2 11 1 8 RUSH 3 3 3 3 2 2 2 4 4 4 4 4	3 0 -7 -7 -1 13 4 -2 0 -1 17 7 18 10 9 9 577 0 13 -3 10 10 -4 4 4 3 0 0 15	3 0 -2 - 6 4 - 1 0 4 -1 5 17 17 17 17 17 9 -1 9 PRUSHILE 2 -1 2 2 2 11	0 0 0 0 0 0 0 0 0 0 0 0 0 0 0 0 0 0 0	W W U W W W W W W W W W W W W W W W W W	30-7 16-9 14-41 33-17 37-22 27-25 51-23 43-21 42-20 34-9 21-26 9-17 12-4 41-13 35-31 41-13 35-31 40-32 51-17 30-6 34-27 30-23
09/21 00 09/29 at Ki 10/05 Ci 10/05 Ci 10/12 at Bi 10/16 N 10/26 CI 11/02 D 11/30 at Gi 12/07 at Sc 12/14 M 12/28 Bi 12/14 S 12/24 M 12/28 Bi 12/27 at Sc 2014 Totals 01/10 Bi 10/10 Bi 10/10 Bi 10/10 Ci 10 Gi 10	dinnesota dakland dansas City incinnati duffalo LY. Jets chicago betroit diren Bay dan Diego diami LY. Jets didianapolis detroit diami LY. Jets diami LY. Jets duffalo s taltimore didianapolis detroit diami LY. Jets duffalo s taltimore didianapolis detroit diami detroit diami detroit diami diam	\$ \$ \$ \$ \$ \$ \$ \$ \$ \$ \$ \$ \$ \$ \$ \$ \$ \$ \$	211 37 23 35 37 37 37 37 35 53 30 53 35 16 582 50 35 50 135 50 44 477 32 59 42 27 37	14 24 14 23 27 20 30 33 31 19 38 22 28 21 23 37 37 93 23 27 25 38 33 20 23	149 234 159 292 292 292 361 261 354 333 349 245 317 7287 182 80 4109 367 226 328 921 7705 288 466 358 466 358 275 312	66.7 64.9 60.9 65.7 73.0 54.1 85.7 62.3 63.3 71.7 62.9 63.6 60.0 65.7 74.0 68.9 PCT 78.1 64.4 78.6 74.1 62.2	1 1 1 1 2 4 3 5 4 4 2 2 2 2 2 2 2 2 2 1 0 3 3 4 1 1 1 1 1 1 1 1 1 1 1 1 1 1 1 1 1	22 44t 30 56t 46t 26 39 24 29 69t 35 14 27 69t 46 30 23 46 46 47 47 69t 46 46 47 47 48 48 48 48 48 48 48 48 48 48 48 48 48	0 0 0 0 0 0 0 0 0 0 1 1 2 1 1 0 9 1 1 1 2 4 4 1 0 0 0 0 0 0 0 0 0 0 0 0 0 0 0 0 0	4 1 2 2 1 0 1 0 0 1 1 0 0 4 1 1 2 1 2 1 4 4 5 2 1 1 4 4 5 2 2 2 2 2 2 2 2 2 2 2 2 2 2 2 2 2	23 7 13 8 7 15 1 0 0 0 9 7 7 0 36 6 7 7 134 10 6 8 24 YVDS 7 15 12 12 12 12 12 12 12 12 12 12 12 12 12	69.7 102.3 91.5 59.9 110.7 139.6 103.5 148.4 97.4 85.0 94.0 102.7 90.8 93.4 76.1 73.2 97.4 99.3 100.4 101.1 100.3	1 1 1 3 3 - 4 4 3 3 - 2 2 2 2 0 0 1 1 4 4 3 3 7 7 2 2 3 6 6 3 3 2 2 11 1 RUSH 3 3 3 2 2 4 4	3 0 -7 - 13 4 - 0 0 4 4 -2 0 0 -1 7 7 18 10 9 5 7 0 0 13 -3 10 10 10 10 10 10 10 10 10 10 10 10 10	3 0 -2 - 6 4 - 1 0 4 -1 5 17 17 17 17 9 -1 9 RUSHI LG 2 -1 2 2 2	0 0 0 0 0 0 0 0 0 0 0 0 0 0 0 0 0 0 0	W W U W W W W W W W W W W W W W W W W W	30-7 16-9 14-41 33-17 37-22 27-25 51-23 43-21 43-21 43-21 41-13 17-16 9-17 12-4 35-31 7-28-24 3-0 5-0 5-0 5-0 5-0 5-0 5-0 5-0 5-0 5-0 5

44/00 W		20	20	200		2	40		•	•	00.0	1	1	4	^	111	27.40
11/08 Washington	S	39	26	299	66.7	2	48	1	0	0	96.0	1	-1	-1	0	W	27-10
11/15 at N.Y. Giants	S	42	26	334	61.9	2	76t	1	3	5	92.8	2	9	1	0	W	27-26
11/23 Buffalo	S	39	20	277	51.3	1	41	1	1	6	72.3	-	-	-	-	W	20-13
11/29 at Denver	S	42	23	280	54.8	3	63t	0	3	18	99.3	-	-	-	-		24-30 ot
12/06 Philadelphia		56	29	312	51.8	3	30	2	4	24	71.4	6	17	12	1	L	28-35
12/13 at Houston	S	30	22	226	73.3	2	45	0	3	29	116.8	4	10	13	0	W	27-6
12/20 Tennessee	S	35	23	267	65.7	2	31	0	2	14	107.7	-	-		-	W	33-16
12/27 at N.Y. Jets	S	31	22	231	71.0	1	30	1	2	10	89.6	1	-1	-1	0		20-26 ot
01/03 at Miami	S	21	12	134	57.1	0	68	0	2	14	76.3	1	-1	-1	0	L	10-20
2015 Totals	16/16	624	402	4770	64.4	36	76t	7	38	225	102.2	34	53	13	3	12-4	
01/16 Kansas City	S	42	28	302	66.7	2	42	0	0	0	103.5	6	6	10	1	W	27-20
01/24 at Denver	S	56	27	310	48.2	1	40	2	4	18	56.4	3	13	11	0	L	18-20
2015 Postseason	2/2	98	55	612	56.1	3	42	2	4	18	76.6	9	19	11	1		1-1
					PASSING									RUSHI	ING		
2016 OPPONENT	P/S	ATT	СМР	YDS	PCT	TD	LG	INT	5	YDS	RATING	RUSH	YDS	LG	TD	W/L	SCORE
09/11 at Arizona				D	id Not Pl	av											
09/18 Miami				D	id Not Pl	av											
09/22 Houston					id Not Pl												
10/02 Buffalo					id Not Pl												
10/09 at Cleveland	S	40	28	406	70.0	3	63	0	1	3	127.7	2	14	10	0	W	33-13
10/16 Cincinnati	S	35	29	376	82.9	3	39	0	3	18	140.0	2	2	2	0	W	35-17
10/23 at Pittsburgh	S	26	19	222	73.1	2	37	0	0	0	124.2	5	13	5	0	W	27-16
10/30 at Buffalo	S	33	22	315	66.7	4	53t	0	4	22	137.0	1	15	15	0	W	41-25
11/13 Seattle	S	32	23	316	71.9	0	36	1	2	12	90.1	5	7	3	0	Ĺ	24-31
11/20 at San Francisc		40	24	280	60.0	4	56t	0	1	7	114.6	4	12	7	0	W	30-17
11/27 at N.Y. Jets	S	50	30	286	60.0	2	25	0	0	0	89.2	3	-4	-1	0	W	22-17
12/04 Los Angeles	S	46	33	269	71.7	1	32	0	0	0	93.5	3	1	3	0	W	26-10
12/12 Baltimore	S	38	25	406	65.8	3	79t	1	1	5	116.8	1	-1	-1	0	W	30-23
12/18 at Denver	S	32	16	188	50.0	0	34	0	2	11	68.2	1	-1	-1	0	W	16-3
12/24 N.Y. Jets	S	27	17	214	63.0	3	35	0	1	9	124.6	0	0	0	0	W	41-3
01/01 at Miami	S	33	25	276	75.8	3	77t	0	0	0	130.4	1	6	6	0	W	35-14
2016 Totals	12/12	432	291	3354	67.4	28	79t	2	15	87	112.2	28	64	15	Õ		11-1
01/14 Houston	5	38	18	287	47.4	2	48	2	2	8	68.6	4	-1	2	0	W	34-16
01/22 Pittsburgh	S	42	32	384	76.2	3	41	0	2	10	127.5	4	-1	2	0	W	36-17
02/05 Atlanta	S	62	43	466	69.4	2	28	1	5	24	95.2	1	15	15	0		34-28 ot
2016 Postseason	3/3	142	93	1137	65.5	7	48	3	9	42	97.7	9	13	15	Õ	**	3-0
2017 OPPONENT	P/S	ATT	СМР	YDS	PASSING PCT		10	INT	s	YDS	RATING	RUSH		RUSHI		W/L	SCORE
	P/3 S	36	16	267	44.4	TD 0	LG 54	0	3	20	70.0	KUSH 2	YDS 0	LG	TD	W/L	27-42
,								-					9		-	W	
09/17 at New Orlean		39	30	447	76.9	3	53t	0	2	11	139.6	2	-	7	0		36-20
09/24 Houston	S	35	25	378	71.4	5	57t	0	5	41 14	146.2	1	6	6	0	W	36-33
10/01 Carolina	S	45	32	307	71.1	2	43 34	1	3		104.6	1 2	2 5	2	-	L	30-33
	c	40						- 1	.5	14	94.1	/		4	0	W	19-14
10/05 at Tampa Bay	S	40	30	303	75.0						00.7			4			
10/15 at N.Y. Jets	S	38	20	257	52.6	2	42	1	0	0	80.7	1	-1	-1	0	W	24-17
10/15 at N.Y. Jets 10/22 Atlanta	S S	38 29	20 21	257 249	52.6 72.4	2	42 30	1 0	0 2	0	121.2	1 5	-1 5	6	0	W	23-7
10/15 at N.Y. Jets 10/22 Atlanta 10/29 L.A. Charger	S S S S	38 29 47	20 21 32	257 249 333	52.6 72.4 68.1	2 2 1	42 30 27	1 0 0	0 2 3	0 8 16	121.2 95.4	1 5 1	-1 5 2	6	0	W	23-7 21-13
10/15 at N.Y. Jets 10/22 Atlanta 10/29 L.A. Charger 11/12 at Denver	S S S S	38 29 47 34	20 21 32 25	257 249 333 266	52.6 72.4 68.1 73.5	2 2 1 3	42 30 27 27	1 0 0 0	0 2 3 1	0 8 16 6	121.2 95.4 125.4	1 5	-1 5	6	0	W W W	23-7 21-13 41-16
10/15 at N.Y. Jets 10/22 Atlanta 10/29 L.A. Charger 11/12 at Denver 11/19 at Oakland	S S S S	38 29 47 34 37	20 21 32 25 30	257 249 333 266 340	52.6 72.4 68.1 73.5 81.1	2 2 1 3 3	42 30 27 27 64t	1 0 0 0 0	0 2 3 1	0 8 16 6 8	121.2 95.4 125.4 131.9	1 5 1 1	-1 5 2 0	6 2 0	0 0 0	W W W	23-7 21-13 41-16 33-8
10/15 at N.Y. Jets 10/22 Atlanta 10/29 L.A. Charger 11/12 at Denver 11/19 at Oakland 11/26 Miami	\$ \$ \$ \$ \$ \$	38 29 47 34 37 28	20 21 32 25 30 18	257 249 333 266 340 227	52.6 72.4 68.1 73.5 81.1 64.3	2 2 1 3 3 4	42 30 27 27 64t 39	1 0 0 0 0	0 2 3 1 1	0 8 16 6 8 6	121.2 95.4 125.4 131.9 114.1	1 5 1	-1 5 2	6	0	W W W W	23-7 21-13 41-16 33-8 35-17
10/15 at N.Y. Jets 10/22 Atlanta 10/29 L.A. Charger 11/12 at Denver 11/19 at Oakland 11/26 Miami 12/03 at Buffalo	\$ \$ \$ \$ \$ \$ \$	38 29 47 34 37 28 30	20 21 32 25 30 18 21	257 249 333 266 340 227 258	52.6 72.4 68.1 73.5 81.1 64.3 70.0	2 2 1 3 3 4 0	42 30 27 27 64t 39 30	1 0 0 0 0 1 1	0 2 3 1 1 1 3	0 8 16 6 8 6 14	121.2 95.4 125.4 131.9 114.1 82.4	1 5 1 1	-1 5 2 0	6 2 0	0 0 0	W W W W	23-7 21-13 41-16 33-8 35-17 23-3
10/15 at N.Y. Jets 10/22 Atlanta 10/29 L.A. Charger 11/12 at Denver 11/19 at Oakland 11/26 Miami 12/03 at Buffalo 12/11 at Miami	\$ \$ \$ \$ \$ \$ \$ \$ \$	38 29 47 34 37 28 30 43	20 21 32 25 30 18 21 24	257 249 333 266 340 227 258 233	52.6 72.4 68.1 73.5 81.1 64.3 70.0 55.8	2 2 1 3 3 4 0 1	42 30 27 27 64t 39 30 38	1 0 0 0 0 1 1 2	0 2 3 1 1 1 3 2	0 8 16 6 8 6 14	121.2 95.4 125.4 131.9 114.1 82.4 59.5	1 5 1 1 - 5	-1 5 2 0 - -4 -	6 2 0 - 0	0 0 0 - 0	W W W W W	23-7 21-13 41-16 33-8 35-17 23-3 20-27
10/15 at N.Y. Jets 10/22 Atlanta 10/29 L.A. Charger 11/12 at Denver 11/19 at Oakland 11/26 Miami 12/03 at Buffalo 12/11 at Miami 12/17 at Pittsburgh	\$ \$ \$ \$ \$ \$ \$ \$ \$ \$ \$ \$ \$ \$ \$ \$ \$ \$ \$	38 29 47 34 37 28 30 43 35	20 21 32 25 30 18 21 24 22	257 249 333 266 340 227 258 233 298	52.6 72.4 68.1 73.5 81.1 64.3 70.0 55.8 62.9	2 2 1 3 3 4 0 1	42 30 27 27 64t 39 30 38 43	1 0 0 0 0 1 1 2 1	0 2 3 1 1 1 3 2 2	0 8 16 6 8 6 14 10	121.2 95.4 125.4 131.9 114.1 82.4 59.5 87.6	1 5 1 1 - 5 -	-1 5 2 0 - -4 - -	6 2 0 - 0 - -	0 0 0 - 0 0	W W W W W L	23-7 21-13 41-16 33-8 35-17 23-3 20-27 27-24
10/15 at N.Y. Jets 10/22 Atlanta 10/29 L.A. Charger 11/19 at Denver 11/19 at Oakland 11/20 Miami 12/03 at Buffalo 12/11 at Miami 12/17 at Pittsburgh 12/24 Pittsburgh	S S S S S S S S S S S S S S S S S S S	38 29 47 34 37 28 30 43 35 28	20 21 32 25 30 18 21 24 22 21	257 249 333 266 340 227 258 233 298 224	52.6 72.4 68.1 73.5 81.1 64.3 70.0 55.8 62.9 75.0	2 2 1 3 3 4 0 1 1 2	42 30 27 27 64t 39 30 38 43 24	1 0 0 0 0 1 1 1 2 1	0 2 3 1 1 1 3 2 2 2	0 8 16 6 8 6 14 10 15 6	121.2 95.4 125.4 131.9 114.1 82.4 59.5 87.6 106.8	1 5 1 1 - 5	-1 5 2 0 - -4 -	6 2 0 - 0	0 0 0 - 0	W W W W W L	23-7 21-13 41-16 33-8 35-17 23-3 20-27 27-24 37-16
10/15 at N.Y. Jets 10/22 Atlanta 10/29 L.A. Charger 11/19 at Oakland 11/26 Miami 12/03 at Buffalo 12/11 at Miami 12/17 at Pittsburgh 12/24 Buffalo 12/31 N.Y. Jets	S S S S S S S S S S S S S S S S S S S	38 29 47 34 37 28 30 43 35 28 37	20 21 32 25 30 18 21 24 22 21 18	257 249 333 266 340 227 258 233 298 224 190	52.6 72.4 68.1 73.5 81.1 64.3 70.0 55.8 62.9 75.0 48.6	2 2 1 3 3 4 0 1 1 2 2	42 30 27 27 64t 39 30 38 43 24	1 0 0 0 0 1 1 1 2 1 1 0	0 2 3 1 1 1 3 2 2 2 2	0 8 16 6 8 6 14 10 15 6	121.2 95.4 125.4 131.9 114.1 82.4 59.5 87.6 106.8 82.0	1 5 1 1 1 - 5 - 2 2 2 -	-1 5 2 0 - -4 - - - - 2 6	6 2 0 - 0 - - - 1 4	0 0 0 - 0	W W W W W L	23-7 21-13 41-16 33-8 35-17 23-3 20-27 27-24 37-16 26-6
10/15 at N.Y. Jets 10/22 Atlanta 10/29 L.A. Charger 11/19 at Oakland 11/26 Miami 12/03 at Buffalo 12/11 at Miami 12/17 at Pittsburgh 12/14 Buffalo 12/24 N.Y. Jets 2017 Totals	S S S S S S S S S S S S S S S S S S S	38 29 47 34 37 28 30 43 35 28 37 581	20 21 32 25 30 18 21 24 22 21 18 385	257 249 333 266 340 227 258 233 298 224 190 4577	52.6 72.4 68.1 73.5 81.1 64.3 70.0 55.8 62.9 75.0 48.6 66.3	2 2 1 3 3 4 0 1 1 2 2 3	42 30 27 27 64t 39 30 38 43 24 37 64t	1 0 0 0 0 1 1 1 2 1 0 8	0 2 3 1 1 1 3 2 2 2 2 2 2 3	0 8 16 6 8 6 14 10 15 6 12 201	121.2 95.4 125.4 131.9 114.1 82.4 59.5 87.6 106.8 82.0 102.8	1 5 1 1 - 5 - 2 2 2 - 25	-1 5 2 0 - -4 - - -2 6	6 2 0 - 0 - - - 1 4 - 7	0 0 0 - 0 0 0 - 0	W W W W W L W	23-7 21-13 41-16 33-8 35-17 23-3 20-27 27-24 37-16 26-6 13-3
10/15 at N.Y. Jets 10/22 Atlanta 10/29 L.A. Charger 11/19 at Oakland 11/26 Miami 12/03 at Buffalo 12/11 at Miami 12/17 at Pittsburgh 12/24 Buffalo 12/23 N.Y. Jets 2017 Totals	S S S S S S S S S S S S S S S S S S S	38 29 47 34 37 28 30 43 35 28 37 581 53	20 21 32 25 30 18 21 24 22 21 18 385 35	257 249 333 266 340 227 258 233 298 224 190 4577 337	52.6 72.4 68.1 73.5 81.1 64.3 70.0 55.8 62.9 75.0 48.6 66.3 66.0	2 2 1 3 3 4 0 1 1 2 2 32 3	42 30 27 27 64t 39 30 38 43 24 37 64t 31	1 0 0 0 0 1 1 1 2 1 1 0 8	0 2 3 1 1 1 3 2 2 2 2 2 3 5	0 8 16 6 8 6 14 10 15 6 12 201 0	121.2 95.4 125.4 131.9 114.1 82.4 59.5 87.6 106.8 82.0 102.8 102.5	1 5 1 1 - 5 - 2 2 2 - 25 1	-1 5 2 0 -4 -2 6 28 2	6 2 0 - 0 - -1 4 - 7 2	0 0 0 0 - 0 0 0	W W W W W L W W	23-7 21-13 41-16 33-8 35-17 23-3 20-27 27-24 37-16 26-6 13-3 35-14
10/15 at N.Y. Jets 10/22 Atlanta 10/29 L.A. Charger 11/12 at Denver 11/19 at Oakland 11/26 Miami 12/03 at Buffalo 12/11 at Miami 12/17 at Pittsburgh 12/24 Buffalo 12/24 Buffalo 12/27 totals 01/13 Tennessee 01/21 Jacksonville	S S S S S S S S S S S S S S S S S S S	38 29 47 34 37 28 30 43 35 28 37 581 53 38	20 21 32 25 30 18 21 24 22 21 18 385 35 26	257 249 333 266 340 227 258 233 298 224 190 4577 337 290	52.6 72.4 68.1 73.5 81.1 64.3 70.0 55.8 62.9 75.0 48.6 66.3 66.0 68.4	2 2 1 3 3 4 0 1 1 2 2 3 2 3 2	42 30 27 27 64t 39 30 38 43 24 37 64t 31 31	1 0 0 0 0 1 1 1 2 1 0 8 0	0 2 3 1 1 1 3 2 2 2 2 2 3 5 0 3	0 8 16 6 8 6 14 10 15 6 12 201 0 12	121.2 95.4 125.4 131.9 114.1 82.4 59.5 87.6 106.8 82.0 102.8 102.5 108.4	1 5 1 1 - 5 - 2 2 2 - 25 1 5	-1 5 2 0 -4 - - -2 6 - - 28 2 0	6 2 0 - 0 - -1 4 - 7 2 2	0 0 0 0 0 0 0 0	W W W W W L W W	23-7 21-13 41-16 33-8 35-17 23-3 20-27 27-24 37-16 26-6 13-3 35-14 24-20
10/15 at N.Y. Jets 10/22 Attlanta 10/29 L.A. Charger 11/19 at Denver 11/19 at Oakland 11/20 Miami 12/03 at Buffalo 12/11 at Miami 12/17 at Pittsburgh 12/24 Buffalo 12/31 N.Y. Jets 2017 Totals 01/13 Iennessee 01/21 Jacksonville 02/04 Philadelphi.	S S S S S S S S S S S S S S S S S S S	38 29 47 34 37 28 30 43 35 28 37 581 53 38 48	20 21 32 25 30 18 21 24 22 21 18 385 35 26 28	257 249 333 266 340 227 258 233 298 224 190 4577 337 290 505	52.6 72.4 68.1 73.5 81.1 64.3 70.0 55.8 62.9 75.0 48.6 66.3 66.0 68.4 58.3	2 2 1 3 3 4 0 1 1 2 2 3 3 2 3 3 2 3 3 2 3 3 2 3 3 2 3 3 2 3 3 2 3 3 3 3 3 2 3	42 30 27 27 64t 39 30 38 43 24 37 64t 31 31 50	1 0 0 0 0 1 1 1 2 1 1 0 8 0 0	0 2 3 1 1 1 3 2 2 2 2 2 2 3 5 0 3 1	0 8 16 6 8 6 14 10 15 6 12 201 0 12 5	121.2 95.4 125.4 131.9 114.1 82.4 59.5 87.6 106.8 82.0 102.8 102.5 108.4 115.4	1 5 1 1 5 2 2 2 2 5 1 5 1	-1 5 2 0 -4 -2 6 28 2 0 6	6 2 0 - 0 - -1 4 - 7 2 2 6	0 0 0 0 0 0 0 0 0	W W W W W L W W	23-7 21-13 41-16 33-8 35-17 23-3 20-27 27-24 37-16 26-6 13-3 35-14 24-20 33-41
10/15 at N.Y. Jets 10/22 Atlanta 10/29 L.A. Charger 11/12 at Denver 11/19 at Oakland 11/26 Miami 12/03 at Buffalo 12/11 at Miami 12/17 at Pittsburgh 12/24 Buffalo 12/24 Buffalo 12/27 totals 01/13 Tennessee 01/21 Jacksonville	S S S S S S S S S S S S S S S S S S S	38 29 47 34 37 28 30 43 35 28 37 581 53 38	20 21 32 25 30 18 21 24 22 21 18 385 35 26	257 249 333 266 340 227 258 233 298 224 190 4577 337 290	52.6 72.4 68.1 73.5 81.1 64.3 70.0 55.8 62.9 75.0 48.6 66.3 66.0 68.4	2 2 1 3 3 4 0 1 1 2 2 3 2 3 2	42 30 27 27 64t 39 30 38 43 24 37 64t 31 31	1 0 0 0 0 1 1 1 2 1 0 8 0	0 2 3 1 1 1 3 2 2 2 2 2 3 5 0 3	0 8 16 6 8 6 14 10 15 6 12 201 0 12	121.2 95.4 125.4 131.9 114.1 82.4 59.5 87.6 106.8 82.0 102.8 102.5 108.4	1 5 1 1 - 5 - 2 2 2 - 25 1 5	-1 5 2 0 -4 - - -2 6 - - 28 2 0	6 2 0 - 0 - -1 4 - 7 2 2	0 0 0 0 0 0 0 0	W W W W W L W W	23-7 21-13 41-16 33-8 35-17 23-3 20-27 27-24 37-16 26-6 13-3 35-14 24-20

						PASSING	i								RUS	HING		
2018	OPPONENT	P/S	ATT	CMP	YDS	PCT	TD	LG	INT	5	YDS	RATING	RUSH	YDS	LG	TD	W/L	SCORE
09/09	Houston	S	39	26	277	66.7	3	30	1	2	10	102.2	1	2	2	0	W	27-20
09/16 at	Jacksonville	S	35	24	234	68.6	2	29t	0	2	14	106.1	3	10	10	0	L	20-31
09/23 at	Detroit	S	26	14	133	53.8	1	19	1	2	13	65.1	1	2	2	0	L	10-26
09/30	Miami	S	35	23	274	65.7	3	55t	2	0	0	94.2	0	0	0	0	W	38-7
10/04	Indianapolis	S	44	34	341	77.3	3	34t	2	0	0	102.6	3	-1	1t	1	W	38-24
10/14	Kansas City	S	35	24	340	68.6	1	42	0	2	13	109.2	3	2	4	1	W	43-40
10/21 at	Chicago	S	36	25	277	69.4	3	55	1	1	4	108.2	1	6	6	0	W	38-31
10/29 at	Buffalo	S	45	29	324	64.4	0	29	0	2	13	85.8	1	8	8	0	W	25-6
11/04	Green Bay	S	35	22	294	62.9	1	55t	0	2	21	99.0	5	-1	2	0	W	31-17
11/11 at	Tennessee	S	41	21	254	51.2	0	44	0	3	23	70.6	1	0	0	0	L	10-34
11/25 at	N.Y. Jets	S	31	20	283	64.5	2	36	0	0	0	115.4	1	-1	-1	0	W	27-13
12/02	Minnesota	S	32	24	311	75.0	1	42	1	0	0	102.5	2	5	5	0	W	24-10
12/09 at	Miami	S	43	27	358	62.8	3	37t	0	2	14	112.4	1	3	3	0	L	33-34
12/16 at	Pittsburgh	S	36	25	279	69.4	1	63t	1	1	7	89.9	0	0	0	0	L	10-17
12/23	Buffalo	S	24	13	126	54.2	1	32t	2	1	9	48.3	0	0	0	0	W	24-12
12/30	N.Y. Jets	S	33	24	250	72.7	4	20	0	1	6	133.8	0	0	0	0	W	38-3
2018 Tota	ıls	16/16	570	375	4355	65.8	29	63t	11	21	147	97.7	23	35	10	2		11-5
01/13	L.A. Chargers	S	44	34	343	77.3	1	35	0	0	0	106.5	2	-1	0	0	W	41-28
01/20 at	Kansas City	S	46	30	348	65.2	1	30	2	0	0	77.1	1	-1	-1	0	W	37-31 ot
02/03	L.A. Rams	S	35	21	262	60.0	0	29	1	1	9	71.4	2	-2	-1	0	W	13-3
2018 Post	tseason	3/3	125	85	953	68.0	2	35	3	1	9	85.9	5	-4	0	0		3-0



TERRENCE **Brooks**



HT: 5-11 | WT: 205 | Born: 3/2/1992 | Exp. (NFL/Patriots): 6/1 GP/GS (Playoffs): 80/1 (1/0) | Acq: UFA-NYJ (19) College: Florida State | Hometown: Dunnellon, Fla.

CAREER TRANSACTIONS

Terrence Brooks was signed by the New England Patriots as an unrestricted free agent from N.Y. Jets on March 15, 2019 ... Originally drafted by Baltimore in the third round (79th overall) of the 2014 NFL Draft ... Released by Baltimore (9/3/16) ... Claimed off waivers and awarded to Philadelphia (9/4/16) ... Traded by Philadelphia to N.Y. Jets in exchange for CB Dexter McDougle (8/27/17) ... Re-signed by N.Y. Jets (3/18/18).

SEASONAL REVIEWS 2019 (15/0, 1/0)

- Conributed in a reserve role in the secondary and made one tackle in the victory at Miami (9/15).
- Made one tackle on defense and added two special teams tackles in the win at Buffalo (9/29).
- Contributed defensively with one tackle while also contributing on special teams in the victory at Washington (10/6).
- Saw an increase in playing time on defense after Patrick Chung left the game early with an injury and finished with two tackles in the win vs. N.Y. Giants (10/10).
- Recorded his first interception of the season and added one tackle, one quarterback hit and a pass defense in the win at N.Y. Jets (10/21).
- Made one defensive tackle in the loss at Baltimore (11/3).

HONORS & AWARDS

2017: AFC Defensive Player of the Week (Week 3)

VIDEO FEATURES

- See how Terrence explores his passion for photography when he's not on the football field, including photographing a New England Revolution game at Gillette Stadium in spring of 2019 in this feature.
- Substituted as a key reserve on defense and led the team with seven tackles in the win at Philadelphia (11/17). Also recorded two quarterback hits and two passes defensed while contributing on special teams.
- Made one defensive tackle and contributed on special teams in the win vs. Dallas (11/24).
- Made two tackles in the loss vs. Kansas City (12/8).
- Made four tackles on defense and contributed on special teams in the win at Cincinnati (12/15).
- · Was inactive due to injury in the loss vs. Miami (12/29).
- Returned to action and played in his first career playoff game, totalling one tackle in the AFC Wild Card loss vs. Tennessee (1/4).

2018 (16/0 - N.Y. JETS)

 Appeared in all 16 games as a reserve, playing primarily on special teams. Posted four tackles on defense, recovered one fumble and defensed one pass. Also had six special teams tackles.

2017 (15/1 - N.Y. JETS)

- Went to training camp with Philadelphia and was traded to N.Y. Jets prior to the start of the regular season.
- Appeared in 15 regular-season games with one start and finished with seven tackles, two interceptions and three passes defensed. Also contributed heavily on special teams with six tackles.
- Earned AFC Defensive Player of the Week honors following his Week 3 performance vs. Miami (9/24), where he logged two interceptions, three passes defensed and made one tackle.

2016 (11/0 - PHILADELPHIA)

- Went to training camp with Baltimore and was released prior to the start of the regular season. Was claimed by and awarded to the Eagles on Sept. 4.
- Played in 11 games as a reserve and had one interception on defense, one pass defensed and made five special teams tackles. Played mainly on special teams, logging five tackles.
- · Was inactive for five contests.
- Tallied his first career interception he returned for six yards vs. N.Y. Giants (12/22).

2015 (12/0 - BALTIMORE)

- Played in 12 games as a reserve, appearing mostly on special teams. Made seven tackles and one pass defensed. Also posted one special teams tackle.
- · Was inactive for four contests.

2014 (11/0, 0/0 - BALTIMORE)

- Appeared in 11 games as a rookie and posted a career-high 19 tackles on defense. Also had two passes defensed and one fumble recovery.
- Was placed on injured reserve on Dec. 17 and missed the final two regular-season games and both postseason contests.
- Recorded a single-game career-high six tackles vs. Atlanta (10/19).

COLLEGE

- Played in 48 games with 27 starts at Florida State, helping lead the Seminoles to the 2013 BCS National Championship title as a senior.
- Finished his career with 127 tackles, one sack, 15 passes defensed, five interceptions, three forced fumbles and one fumble recovery.
- Started all 13 games as a senior and posted 56 tackles and two interceptions en route to earning first-team All-American honors as part of a Florida State pass defense that ranked No. 1 in the nation.

PERSONAL

• Majored in sociology and psychology at Florida State.

TERRENCE BROOKS **STATISTICS**

POS: DB HT: 5-11 WT: 205 LBS YEAR: 6TH ACQ: UFA (NYJ)-19 COLLEGE: FLORIDA STATE BORN: 3/2/92 REGULAR SEASON DEFENSIVE STATISTICS

				1	TACKI	LES			11	VTERC	EPTIC	ONS		٨	1ISC	ELLAN	EOUS	5
Year	Team	G/S	TT	UT	Α	S	YDS	NO	YDS	AVG	LG	TD	PD	FF	FR	YDS	TD	SPT
2014	Ravens	11/0	19	16	3	0.0	0.0	0	0	0.0	0	0	2	0	1	0	0	0
2015	Ravens	12/0	7	6	1	0.0	0.0	0	0	0.0	0	0	1	0	0	0	0	1
2016	Eagles	11/0	0	0	0	0.0	0.0	1	6	6.0	6	0	1	2	0	0	0	5
2017	Jets	15/1	7	5	2	0.0	0.0	2	13	6.5	13	0	3	0	0	0	0	7
2018	Jets	16/0	4	4	0	0.0	0.0	0	0	0.0	0	0	1	0	1	0	0	6
2019	Patriots	15/0	20	14	6	0.0	0.0	1	0	0.0	0	0	3	0	0	0	0	2
	–6 Years	80/1	57	45	12	0.0	0.0	4	19	6.3	13	0	11	2	2	0	0	21
POST	SFASON D	<i>FFFNSIV</i>	F STA	TIST	ICS -													

				T.	ACKI	.ES			- 1	NTERC	EPTI	ONS		/	MISC	ELLAN	EOUS	;
Year	Team	G/S	TT	UT	Α	S	YDS	NO	YDS	AVG	LG	TD	PD	FF	FR	YDS	TD	SPT
2014	Ravens			In	jured	Reserve	;											
2019	Patriots	1/0	1	1	0	0.0	0.0	0	0	0.0	0	0	0	0	0	0	0	0
Totals -	- 2 Years	1/0	1	1	0	0.0	0.0	0	0	0.0	0	0	0	0	0	0	0	0



REX **BURKHEAD**

34 | RUNNING BACK

HT: 5-10 | WT: 215 | Born: 7/2/1990 | Exp. (NFL/Patriots): 7/3

GP/GS (Playoffs): 73/9 (8/2) | **Acq:** UFA (CIN)-19 **College:** Nebraska | **Hometown:** Plano, Texas



CAREER TRANSACTIONS

Rex Burkhead was re-signed by the New England Patriots as an unrestricted free agent on March 15, 2018 ... Originally drafted by Cincinnati in the sixth round (190th overall) of the 2013 NFL Draft ... Signed by New England as an unrestricted free agent from Cincinnati (3/14/17).

SEASONAL REVIEWS 2019 (13/1, 1/0)

- Contributed in both the run and pass game with eight rushes for 44 yards and five catches for 41 yards in the season-opening win vs. Pittsburgh (9/8).
- Was a key contributor on offense with five rushes for 21 yards while adding two catches for 47 yards, including a career-long 32-yard reception in the fourth quarter of the win at Miami (9/15).
- Started at running back and contributed with 11 carries for 47 yards and a touchdown while also adding six receptions for 22 yards in the win vs. N.Y. Jets (9/22).
- Made one catch for seven yards and contributed on special teams with three special teams tackles in the win at Buffalo (9/29).
- Was inactive in wins at Washington (10/6), vs. the New York Giants (10/10) and at N.Y. Jets (10/21) due to injury.
- Returned to the field as a reserve, rushing three times for 4 yards and catching one pass for 9 yards receiving while adding a special teams takle in the win vs. Cleveland (10/27).
- Rushed four times for 18 yards and caught one pass for 16 vards in the loss at Baltimore (11/3).
- Rushed five times for 14 yards and added two receptions for 34 yards in the win at Philadelphia (11/17). Recorded a gamelong 30-yard reception on a screen pass that moved the Patriots into Eagles territory and set up WR Julian Edelman's game-winning touchdown pass to WR Phillip Dorsett II.
- Carried the ball twice for three yards and caught two passes for 14 yards in the win vs. Dallas (11/24). Also lined up to field punts for the first time in his career during the third quarter.
- Carried the ball three times for 15 yards in the loss at Houston (12/1).
- Ran seven times for 15 yards in the loss vs. Kansas City (12/8). Also made one special teams tackle and assisted on another.
- Rushed six times for 53 yards including a career-long 33yard touchdown in the fourth quarter in the win at Cincinnati (12/15). Also caught two passes for six yards in the win.
- Was a key contributor on offense with five rushes for 20 yards and the game-winning touchdown in the fourth quarter of with win vs. Buffalo (12/21). Also caught four passes

for a career-high 77 receiving yards in the game, including a 31-yard reception in the third quarter. Recovered a Buffalo onside kick near the end of the first half.

- Rushed six times for 48 yards including two rushes of 14 yards and caught one pass for six yards in the loss vs. Miami (12/29).
- Totalled six offensive touches including three carries for four yards and three receptions for 32 yards in the AFC Wild Card loss vs. Tennessee (1/4). Also recorded a special teams tacke in the game.

2018 (8/4, 3/1)

- Played in eight regular-season games with four starts and totaled 57 rushing attempts for 186 yards (3.3 avg.) and 14 receptions for 131 yards and one touchdown. Added two special teams tackles.
- Appeared in all three postseason contests with one start and posted 23 rushing attempts for 96 yards (4.2 avg) and three touchdowns and seven receptions for 45 yards. Also made one special teams tackle.
- Made the start at running back in the season-opening victory vs. Houston (9/9), finishing with a team-high 18 carries for 64 yards on the ground, while adding one reception for 5 yards.
- Suffered an injury at Detroit (9/23) and was placed on injured reserve on Sept. 26. Was activated back to the 53-man roster on Nov. 26.
- Started and rushed four times for 25 yards while adding three receptions for 18 yards at Pittsburgh (12/16). Also contributed on special teams with one tackle while also helping to down a punt at the 1-yard line with an acrobatic leap into the end zone to prevent a touchback in the second quarter.
- Scored his first touchdown of the season on his lone reception of the game as the result of an 18-yard touchdown strike from QB Tom Brady early in the second quarter of the win vs. the New York Jets (12/30). Also rushed five times for 14 yards and made one special teams tackle.
- Started at running back and contributed in limited offensive snaps in the AFC Divisional Playoff win vs. L.A. Chargers (1/13). Rushed four times for 12 yards, including a 6-yard touchdown run in the second quarter, and added one reception for 7 yards.
- Contributed in a reserve role out of the backfield, making four catches for 23 yards and rushing 12 times for 41 yards, including a go-ahead touchdown run late in the fourth quarter on a 4-yard run and the game-winning 2-yard touchdown rush in overtime of the AFC Championship victory at Kansas City (1/20).
- Rushed seven times for 43 yards, including a 26-yard run in the fourth quarter with under three minutes to play that

helped put the Patriots in field goal range where they ultimately were able to gain a two-score advantage late in the Super Bowl LIII victory vs. the L.A. Rams (2/3). Also added two receptions for 15 yards.

2017 (10/3, 2/0)

- Appeared in 10 regular-season games with three starts and registered 64 rushing attempts for 264 yards (4.1 avg.) and five rushing touchdowns and caught 30 passes for 254 yards and three touchdowns. Also returned one kickoff for 17 yards, tallied four special teams tackles and blocked a punt.
- Played in two playoff games as a reserve and totaled four rushing attempts for 23 yards (5.8 avg.) and caught one pass for 46 yards.
- Was inactive for six regular-season contests and the AFC Divisional Playoff win vs. Tennessee (1/13) due to injury.
- Started at running back in the win at New Orleans (9/17) and caught three passes for 41 yards, including a 19-yard touchdown, while picking up 3 yards on two rushing attempts before leaving the game due to injury.
- Returned to action vs. Atlanta (10/22) after missing four games due to injury and rushed six times for 31 yards as part of a rushing attack that totaled a season-high 162 yards on the ground. Also caught one pass for 11 yards and contributed on special teams with two tackles.
- Led the team in receptions, catching all seven of his targets for 68 yards, while rushing four times for 15 yards and adding a tackle on special teams in the victory over L.A. Chargers (10/29). The seven receptions for 68 yards are both career highs.
- Appeared as a reserve in the win at Denver (11/12) and contributed with 10 rushing attempts for 36 yards and three receptions for 27 yards, including a 14-yard touchdown reception. Also contributed on special teams with the first blocked punt of his career that led to a Patriots field goal. It was the first blocked punt for the Patriots since 2014.
- Rushed 13 times for 50 yards and scored his first rushing touchdown as a Patriot on a 2-yard run in the first quarter, while also adding two catches for 3 yards, including a 1-yard touchdown reception in the second quarter of the win vs. Miami (11/26).
- Scored two touchdowns for the second straight week in the win at Buffalo (12/3), crossing the goal line with touchdown runs of 1 and 14 yards in the third quarter while also adding a career-long 31-yard run in the second quarter. To-

SINGLE-GAME CAREER HIGHS

REGULAR SEASON:

 Rushing Attempts:
 27
 vs. Baltimore (1/1/17)

 Rushing Yards:
 119
 vs. Baltimore (1/1/17)

 Rushing TDs:
 2
 vs. Baltimore (1/1/17)

at Buffalo (12/3/17)

Long: 33t at Cincinnati (12/15/19)

 Receptions:
 7
 vs. L.A. Chargers (10/29/17)

 Receiving Yards:
 77
 vs. Buffalo (12/21/19)

Receiving TDs: 1 1 Five Times. Most Recent:

vs. N.Y. Jets (12/30/18)

Long: 32 at Miami (9/15/19)

EXTRA POINTS

- · As a junior at the University of Nebraska, Rex formed a close bond with a 5-year old fan of his, Jack Hoffman, who had been diagnosed with brain cancer. During that 2011 season, Rex wore a wristband with the phrase "Team Jack," which helped bring pediatric brain cancer into the national spotlight. Burkhead hosted Hoffman for a lunch, provided a personal tour of Memorial Stadium and has since joined the board of directors of the "Team Jack Foundation," which has raised more than \$4 million dollars to fight pediatric brain cancer since 2013. Rex recently hosted a fund raiser this past offseason at his high school alma mater that raised roughly \$45,000. In 2013, Jack Hoffman's touchdown run during Nebraska's spring football scrimmage went viral and earned him an ESPY award.
- Burkhead is named after 1980s University of Kentucky basketball star Rex Chapman. Rex was born in Kentucky and his father had played in high school against Chapman, who went on to a 13-year career in the NBA.

VIDEO FEATURES

- Take an off-season trip back home to Plano, Texas with Rex on this episode of "All Access."
- Get to know Rex off the field on this episode of <u>"Tilt-</u> ed."

taled 103 yards on offense with 78 yards on 12 carries and caught three passes for 25 yards. Also added one tackle on special teams and returned one kickoff for 17 yards.

- Started and scored a touchdown for the third straight game on a 3-yard run in the second quarter at Miami (12/11), finishing with five rushes for 8 yards and adding five catches for 45 yards.
- Scored in his fourth straight game on a 1-yard run in the first quarter and finished with four carries for 12 yards and added one catch for 5 yards before exiting the game due to injury in the victory at Pittsburgh (12/17).
- Returned after missing three games due to injury but saw limited snaps on offense, rushing once for 5 yards in the AFC Championship victory vs. Jacksonville (1/21).
- Appeared in a reserve role at running back and rushed three times for 18 yards, while also adding a career-long reception on a 46-yard screen pass in Super Bowl LII vs. Philadelphia (2/4).

2016 (16/1 - CINCINNATI)

- Played in all 16 games with one start and accrued 74 rushing attempts for 344 yards (4.6 avg.) and two touchdowns.
 Also posted 17 receptions for 145 yards (8.5 avg.) and made 12 tackles on special teams.
- Made his first career regular-season start at running back in the regular-season finale vs. Baltimore (1/1) and had career highs with 27 rushing attempts for 119 yards and two touchdowns.

2015 (16/0, 1/0 - CINCINNATI)

 Played in all 16 regular-season games as a reserve and registered four rushing attempts for 4 yards (1.0 avg.) and 10 receptions for 94 yards (9.4 avg.) and one touchdown. Also posted 11 special teams tackles.

- Appeared as a reserve in the Wild Card game vs. Pittsburgh (1/9) and rushed once for 4 yards, caught one pass for 5 yards and made one special teams tackle.
- Had one reception for a career-long 27 yards vs. Kansas City (10/4).
- Tallied one reception for 5 yards and his first career regular-season touchdown vs. Pittsburgh (12/13).

2014 (9/0, 1/1 - CINCINNATI)

- Played in nine regular-season games as a reserve and registered nine rushing attempts for 27 yards (3.0 avg.) and a touchdown and seven receptions for 49 yards (7.0 avg.).
 Also made four special teams tackles.
- · Was inactive for seven games.
- Made his first career start in the Wild Card Playoff at Indianapolis (1/4) and had one rushing attempt for 23 yards and three receptions for 34 yards (11.3 avg.).
- Tallied three rushing attempts for 14 yards and his first career touchdown in the win at Cleveland (12/14).

2013 (1/0, 0/0 - CINCINNATI)

- Played in one game as a rookie, seeing action on special teams at Baltimore (11/10). Did not accrue any statistics.
- Was inactive for 15 regular-season games and for the Wild Card Playoff vs. San Diego (1/5).

COLLEGE

· Played four seasons (2009-12) at Nebraska, with 44 games

- played and 22 starts, and amassed 3,329 career rushing yards and 30 touchdowns, including 14 games of 100 or more yards. Also scored five receiving touchdowns.
- · Earned first-team All-Big Ten honors in 2011.
- Injury affected him for a number of games as a senior in 2012, but he recorded a 6.9-yard average on his 98 rushes and completed one of the most successful all-around careers in program history.

PERSONAL

- Attended Plano (Texas) High School, earning first-team Class 5A All-State Associated Press honors as a senior, when he rushed for 1,762 yards and 28 touchdowns and had 42 catches for 594 yards and five scores.
- Was named Ford Texas Class 5A Player of the Year in 2009 after rushing for 1,768 yards and 29 touchdowns as senior.
- Earned first-team all-district honors in basketball as a junior and senior and was part of the Class 5A state championship basketball team as a freshman.
- Earned repeated scholar-athlete awards throughout his career, including first-team CoSIDA Academic All-American in 2011 and '12, and recognition as one of 15 National Football Foundation Scholar Athletes in '12.
- Graduated from Nebraska in three and a half years with a history degree.
- Serves as a board member for Team Jack Foundation, a charity that funds research for pediatric brain cancer.
- · Rex and wife, Danielle, have a son, Jett.

REX BURKHEAD **STATISTICS**

POS: RB HT: 5-10 WT: 215 LBS YEAR: 7TH ACQ: UFA (CIN)-17 COLLEGE: NEBRASKA BORN: 7/2/90

REGULAR SEASON OFFENSIVE STATISTICS

					RUSHING				RECEIVING					
Year	Team	G/S	NO	YDS	AVG	LG	TD	NO	YDS	AVG	LG	TD		
2013	Bengals	1/0	0	0	0.0	0	0	0	0	0.0	0	0		
2014	Bengals	9/0	9	27	3.0	10t	1	7	49	7.0	15	0		
2015	Bengals	16/0	4	4	1.0	2	0	10	94	9.4	27	1		
2016	Bengals	16/1	74	344	4.6	17	2	17	145	8.5	18	0		
2017	Patriots	10/3	64	264	4.1	31	5	30	254	8.5	23	3		
2018	Patriots	8/4	57	186	3.3	12	0	14	131	9.4	25	1		
2019	Patriots	13/1	65	302	4.7	33t	3	27	279	10.3	32	0		
Totals	– 7 Years	73/9	273	1,127	4.1	33t	11	101	952	9.1	32	5		

Additional Statistics: Special Teams Tackles (36): 2014 (4); 2015 (11); 2016 (12); 2017 (4); 2018 (2); 2019 (5). 1 Blocked Punt at Denver (11/12/17); Kickoff Returns (7): 2 Kickoff Returns for 40 yards vs. Denver (9/25/16); 1 Kickoff Return for 23 yards at DAL (10/9/16); 1 Kickoff Returns for 36 yards vs. Buffalo (11/20/2016); 1 Kickoff Returns for 36 yards vs. Buffalo (11/20/2016); 1 Kickoff Returns for 17 yards at Buffalo (12/3/17); 1 Punt Return Fair Catch vs. DAL (11/26/19); 1 Onside Kick Recovery vs. Buffalo (12/21/19).

POSTSEASON OFFENSIVE STATISTICS

					RUSHING					RECEIVING	G	
Year 2013	Team Bengals	G/S 0/0	NO	YDS	AVG Inactive	LG	TD	NO	YDS	AVG	LG	TD
2014	Bengals	1/1	1	23	23.0	23	0	3	34	11.3	26	0
2015	Bengals	1/0	1	4	4.0	4	0	1	5	5.0	5	0
2017	Patriots	2/0	4	23	5.8	9	0	1	46	46.0	46	0
2018	Patriots	3/1	23	96	4.2	26	3	7	45	6.4	8	0
2019	Patriots	1/0	3	4	1.3	4	0	3	32	10.7	12	0
Totals -	- 6 Years	8/2	32	150	4.7	26	3	15	162	10.8	46	0

Additional Statistics: Special Teams Tackles (3): 1 Special Teams Tackle vs. Pittsburgh (1/9/16); 1 Special Teams Tackle vs. L.A. Chargers (1/13/19); 1 Special Teams Tackle vs. Tennessee (1/4/2019).

BURKHEAD'S CAREER GAME-BY-GAME

2013 OPPONENT	D/C	NO		JSHII		TD	MO	RE YDS	CEIVI		TD	2016		OPPONENT	P/S	мо	RUSI YDS AV			TD	NO	RE YDS	CEIVI	NG LG	T
19/08 at Chicago	F/3		nactiv		LU	ıυ	NU	IUS	AVO	LU	ıυ	09/11	at	N.Y. Jets	г/з р	NO	I DO AL	,	LU	Ιν.	NO.	103	AVO	LU	"
9/15 Pittsburgh			nactiv									09/18		Pittsburgh		-	-	-	•	-	-	-	-	-	
19/22 Green Bay			nactiv									09/25	αι	Denver	p p		-				-			į.	
09/29 at Cleveland			nactiv									09/29		Miami	р					į.				Ī	
10/06 New England			nactiv									10/09	at	Dallas	р					į.				Ī	
10/13 at Buffalo			nactiv									10/16	at			2	16 8	0	12	0					
10/20 at Detroit			nactiv									10/13	ut	Cleveland	р	4		.8	11	0	1	10	10.0	10	
10/27 N.Y. Jets			nactiv									10/23		Washington	р		25 5	.0					10.0		
10/31 at Miami			nactiv									11/14	at	N.Y. Giants	р										
1/10 at Baltimore	р	ď	-	٠.								11/20	u	Buffalo	p						1	14	14.0	14	
1/18 Cleveland	Р	- 1	nactiv	ρ								11/27	at	Baltimore	p	5	29 5	.8	17	0	2	19	9.5	17	
2/01 at San Diego			nactiv									12/04		Philadelphia	р	8			16	0	4	28	7.0	10	
12/08 Indianapolis			nactiv									12/11	at	Cleveland	p	9	45 5	.0	11	0	1	6	6.0	6	
2/15 at Pittsburgh		- 1	nactiv	e								12/18		Pittsburgh	p	7	32 4	.6	10	0	2	18	9.0	18	
12/22 Minnesota			nactiv									12/24	at	Houston	p	12		.5	9	0	4	25	6.3	11	
12/29 Baltimore		- 1	nactiv	e								01/01		Baltimore	S	27	119 4	.4	17	2	2	25	12.5	13	
2013 Totals	1/0	0	0	0.0	0	0	0	0	0.0	0	0	2016 1	Tota	ls	16/1	1 74	344 4.	.6	17	2	17	145	8.5	27	
01/05 San Diego		- 1	nactiv	е								_	_			_		_	_	_	_	_			
2013 Postseason	0/0	0	0	0.0	0	0	0	0	0.0	0	0							SHIN					CEIVI		
												2017		OPPONENT	P/S		YDS A		LG	TD	NO	YDS		LG	1
			I	RUSH	IING			R	ECEIV	/ING		09/07		Kansas City	S	3	15 !		14	0	1	8	8.0	8	
2014 OPPONENT	P/S				LG	TD	NO	YDS	AVG	LG	TD		at	New Orleans	S	2		1.5	2	0	3	41	13.7	19t	
19/07 at Baltimore			nactiv									09/24		Houston			nactive								
09/14 Atlanta			nactiv									10/01		Carolina			nactive								
09/21 Tennessee			nactiv									10/05	at	Tampa Bay			nactive								
10/05 at New England		ı	nactiv	е								10/15 10/22	at	N.Y. Jets Atlanta		6	nactive 31		9	0	1	11	11.0	11	
10/12 Carolina	p	-	-	-	-	-	-	-	-	-	-				p	4		3.8	7	0	7	68	9.7	14	
10/19 at Indianapolis	p	- 1		-	-	-	-	-	-	-	-	10/29 11/12	at	L.A. Chargers Denver		10		3.6	8	0	3	27	9.0	14t	
10/26 Baltimore		- 1	nactiv	е			•	40	F 0			11/12	at	Oakland	p	5		3.0 3.2	4	0	4	21	5.3	10	
1/02 Jacksonville	p	- :	- 42		-	-	2	10	5.0	6	0	11/15	αι	Miami	p	13			22	1	2	3	1.5	2	
11/06 Cleveland 11/16 at New Orleans	p	4	12	3.0 0.5	7	0	2	3 36	1.5 12.0	8 15	0	12/03	at	Buffalo	p p	12			31	2	3	25	8.3	11	
	p				- 1	U	3	30	12.0	15	U	12/03	at	Miami	S	5			3t	1	5	45	9.0	23	
			nactiv nactiv									12/17	at	Pittsburgh	р	4	12 :		6	1	1	5	5.0	5	
1/30 at Tampa Bay 12/07 Pittsburgh	n	- 1	nactiv	е								12/17	αι	Buffalo	h		nactive	3.0	U		'	J	3.0	J	
12/14 at Cleveland	p p	3	14	4.7	10t	1	-	-	-	-	-	12/31		N.Y. Jets			nactive								
12/14 at Clevelallu 12/22 Denver	р		14	4./	101		-			į.		2017 T	ota		10/3		264	4.1	31	5	30	254	8.5	23	
12/28 at Pittsburgh	D	į.					i					01/13		Tennessee			nactive			-					
2014 Totals	9/0	9	27	3.0	10t	1	7	49	7.0	15	0	01/21		Jacksonville	р	1		5.0	5	0		_			
01/04 at Indianapolis	S	1		23.0	23	0	3	34	11.3	26	0	02/04		Philadelphia	р	3		6.0	9	0	1	46	46.0	46	
2014 Postseason	1/1	1		23.0		Ö	3		11.3		Ö	2017 F	ost	season	2/0	4	23 5	5.8	9	0	1	46	46.0	46	
													_												
				JSHII					CEIVI									HING					CEIVI		
2015 OPPONENT	P/S	NO	YDS	AVG	LG	TD	NO	YDS	AVG		TD	2018		OPPONENT			YDS AL		LG	TD	NO	YDS		LG	1
09/13 at Oakland	p	-	-	-	-	-	1	24	24.0	24	0	09/09		Houston	S	18	64 3		12	0	1	5	5.0	5	
09/20 San Diego	p	-	-	-	-	-	1	8	8.0	8	0	09/16	at	Jacksonville	S	6	22 3	1.7	12	0	-	-	40	-	
09/27 at Baltimore	p	-	-	-	-	-	-	-	-	-	- :	09/23	at	Detroit	p	-		-		-	2	26	13	19	
10/04 Kansas City	p	-	-	-	-	-	1	27	27.0	27	0	09/30		Miami			aced on								
10/11 Seattle	p	1	-2	-2.0	-2	0	-	-	-	-	-	11/25	at	N.Y. Jets			tivated						10 5	45	
10/18 at Buffalo	p	-	-	-	-	-	-	-	-	-	-	12/02 12/09	at	Minnesota Miami	p	7	20 2	.9 .5	10 3	0	2	21	10.5	15 3	
11/01 at Pittsburgh	p	-	-	-	-	-	-	-	7.0	-	-		at at		p S	4			3 10	0	3	18	6.0	8	
1/05 Cleveland	p	-	-	-	-	-	1	7	7.0	7	0	12/16 12/23	dl	Pittsburgh	S	13			10	0	4	40	10.0	8 25	
1/16 Houston	p	-	-	-	-	-	1	7	7.0	-	0	12/23		Buffalo N.Y. Jets	D 2	5		.u .8	8	0	1	18	18.0	25 18t	
1/22 at Arizona	p	-	- 4	2 ^	-	-		4	7.0	7	-	2018 1	int:		Р 8/4		186 3.		12	0	14	131	9.4	25	
1/29 St. Louis	p	2	4	2.0	2	0	2	4	2.0 4.0	3 4	0	01/13	Jua	L.A Chargers	5	4		. 3 .0	6	1	1	7	7.0	7	
12/06 at Cleveland 12/13 Pittsburgh	p	- 1	2	2.0	2	U	1	5	5.0	4 5	1		at	Kansas City	D D	12			14	2	4	23	5.8	6	
	р	-		-	-		- 1	5	5.0	5	- 1	02/03	ut	L.A. Rams	b	7			26	0	2	15	7.5	8	
12/20 at San Francisco 12/28 at Denver		-	-	-	-	-	1	8	8.0	8	0		onst	season	3/1				26	3	7	45	6.4	8	
01/03 Baltimore	p p	-	-	-	-	-	- 1	ŏ	0.0	6	U	20101	USL	JC43011	J/ I	23	JU 4.			3	,	73	U. 1	0	
2015 Totals	16/0	0 4	4	1.0	2	0	10	94	9.4	27	1														
01/09 Pittsburgh	p	1	4	4.0	4	0	10	5	5.0	5	0														
2015 Postseason	1/0	1	4	4.0	4	0	1	5	5.0	5	0														
	-, -		-		-	•		-	0	•	•														



ADAM **BUTLER**

70 | DEFENSIVE LINE

HT: 6-5 | WT: 300 | Born: 4/12/1994 | Exp. (NFL/Patriots): 3/3

GP/GS (Playoffs): 48/7 (7/0) | **Acq:** FA-17

College: Vanderbilt | **Hometown:** Duncanville, Texas



CAREER TRANSACTIONS

Adam Butler was signed by the New England Patriots as a rookie free agent on May 5, 2017.

SEASONAL REVIEWS 2019 (16/2, 1/0)

- Started and contributed along the defensive line with three tackles, two sacks for a combined nine yards lost and added a pass defensed in the win at Miami (9/15). It was his first career two-sack game.
- Finished with three tackles and combined with LB Dont'a Hightower for a 1/2 sack during the victory vs. N.Y. Jets (9/22).
- Made two tackles during the victory at Buffalo (9/29).
- Finished with two total tackles in a starting role during the victory at Washington (10/6).
- Contributed as a key reserve in the win vs. Cleveland (10/27). Recorded four tackles, two sacks and three quarterback hits in the game. His second-quarter sack gave him a total of 3 1/2 sacks on the year, a new career-high. Added another two half-sacks in the fourth quarter, combining with Chase Winovich and Jamie Collins to bring his season total to 4 1/2 sacks.
- Made four tackles and one tackle for loss in the loss vs. Kansas City (12/8).
- Registered three tackles with one pass defensed in the win at Cincinnati (12/15).
- · Made one tackle-for-loss in the loss vs. Miami (12/29).
- Totalled three tackled and added one pass defensed in the AFC Wild Card loss vs. Tennessee (1/4).

2018 (16/0, 3/0)

- Played in all 16 regular-season games as a reserve and posted 17 tackles, three sacks, one forced fumble and two passes defensed.
- Appeared as a reserve in all three postseason contests, including the Super Bowl LIII win over the L.A. Rams (2/3) and contributed with one tackle.
- Appeared as a reserve defensive lineman and posted a season-high five tackles in the season-opening victory vs. Houston (9/9).
- Contributed as a reserve defensive lineman and part of a defensive unit that held the Dolphins to just 172 total yards of offense in the victory vs. Miami (9/30). Finished with two tackles and a pass defensed, while adding a 9-yard sack of QB Rvan Tannehill.
- Saw limited snaps defensively and contributed with a sack of QB Kirk Cousins for an 8-yard loss during the win vs. Minnesota (12/2).

EXTRA POINTS

 Adam Butler arrived at Vanderbilt as an accomplished high school offensive lineman and spent his freshman season redshirting as a backup at center and guard.
 During his first offseason, Butler entered a rib eating contest, which judges ruled his team had lost. Butler disagreed and began arguing with the judges.

Then Commodore defensive coordinator Bob Shoop was in attendance and witnessed Butler's demeanor and was impressed with his competitive attitude. Shoop convinced then-head coach James Franklin to ask Butler to transition to defense.

"Coach Franklin brought me into his office and he asked me what I wanted, and I wanted whatever was best for the team," said Butler. "Because we were so short on defensive linemen at that time, that's how it happened."

- Contributed on defense with one tackle and made a key sack of QB Sam Darnold for a 5-yard loss, while also forcing a fumble on the play that was picked up by LB Kyle Van Noy and returned 46 yards for a New England touchdown in the win vs. the New York Jets (12/30).
- Made two tackles with a half-sack in the win vs. Buffalo (12/21).

2017 (16/6, 3/0)

- Played in all 16 regular-season games with six starts and totaled 19 tackles and two sacks.
- Appeared as a reserve in all three postseason contests and posted three tackles and two sacks.
- Made his first career start at defensive tackle in the win at New Orleans (9/17). Did not accrue any statistics.
- Appeared in a reserve role along the defensive line vs. Atlanta (10/22) and contributed with three total tackles, while also adding the first sack of his career for a 10-yard loss on a second-down play to set up a third-and-long.
- Appeared in a reserve role on the defensive line and finished with two tackles and one sack for a 10-yard loss on a third-quarter third down to force a punt at Miami (12/11).
- Contributed as a reserve defensive lineman and made one tackle and notched his first-career postseason sack for a 5-yard loss to force a punt in the third quarter of the Divisional Plavoff victory vs. Tennessee (1/13).
- Appeared as a reserve defensive lineman and recorded one tackle and his second sack of the postseason to force a second-quarter punt in the AFC Championship victory vs. Jacksonville (1/21).

COLLEGE

- Played in 49 games with 36 starts and registered 109 tackles, 9½ sacks, one forced fumble, one fumble recovery and five passes defensed.
- · Also blocked two extra points while playing special teams.
- Led the Commodore defense with four sacks as a senior in 2016.
- Began collegiate career as an offensive lineman before switching to defensive tackle as a redshirt freshman in 2013.

PERSONAL

- Was a two-time first team 5A All-District selection and twotime captain as a junior and senior at Duncanville (Texas) High School.
- · Earned team MVP honors as a senior.
- · Also earned letters as a thrower in track & field.
- Majored in earth and environmental sciences at Vanderbilt
- Descendant of Texas children's rights campaigner Edna Gladney, subject of the 1940's film "Blossoms in the Dust."

5

ADAM BUTLER **STATISTICS**

POS: DL HT: 6-5 WT: 300 LBS YEAR: 3RD ACQ: FA-17 COLLEGE: VANDERBILT BORN: 4/12/94

REGU	LAR SEAS	ON DEFE	NSIVE	STAT	ISTI	cs—												
				TA	4CKL	ES			11	NTERC	EPTIC	ONS		-	MISC	ELLAN	IEOU	IS
Year	Team	G/S	TT	UT	Α	S	YDS	NO	YDS	AVG	LG	TD	PD	FF	FR	YDS	TD	SPT
2017	Patriots	16/6	19	11	8	2.0	20.0	0	0	0.0	0	0	0	0	0	0	0	0
2018	Patriots	16/0	17	8	9	3.0	22.0	0	0	0.0	0	0	1	1	0	0	0	0
2019	Patriots	16/2	26	17	9	6.0	35.5	0	0	0.0	0	0	4	0	0	0	0	0

0.0

62 36 26 11.0 77.5

POSTSEASON DEFENSIVE STATISTICS

48/7

Totals - 3 Years

				T/	4CKL	ES			11	VTERC	EPTIC	ONS		1	MISC	ELLAN	IEOU	S
Year	Team	G/S	TT	UT	Α	S	YDS	NO	YDS	AVG	LG	TD	PD	FF	FR	YDS	TD	SPT
2017	Patriots	3/0	3	3	0	2.0	11.0	0	0	0.0	0	0	0	0	0	0	0	0
2018	Patriots	3/0	1	0	1	0.0	0.0	0	0	0.0	0	0	0	0	0	0	0	0
2019	Patriots	1/0	3	2	1	0.0	0.0	0	0	0.0	0	0	1	0	0	0	0	0
Totals -	- 3 Years	7/0	7	5	2	2.0	11.0	0	0	0.0	0	0	1	0	0	0	0	0

BUTLER'S CAREER **GAME-BY-GAME**

2017 OPPON	NT P/S	π	UT	Α	S	YDS	INT	YDS	PD	FF	FR S	PΤ	2018		OPPONENT	P/S	π	UT	Α	S	YDS	INT	YDS	PD	FF	FR S	SPT
09/07 Kansas	ity p	1	1	0	-	-	-	-	-	-	-	-	09/09		Houston	p	5	1	4	-	-	-	-	-	-	-	-
09/17 at New Or	ans S	0	0	0	-	-	-	-	-	-	-	-	09/16	at	Jacksonville	p	1	1	0	-	-	-	-	-	-	-	-
09/24 Houston	S	3	1	2		-	-	-		-	-		09/23	at	Detroit	р	0	0	0	-	-		-		-		-
10/01 Carolina	S	0	0	0		-	-	-		-	-		09/30		Miami	p	2	2	0	1.0	9.0		-	1	-		-
10/05 at Tampa	ay S	2	1	1	-	-	-	-	-	-	-	-	10/04		Indianapolis	p	1	1	0	-	-	-	-	1	-	-	-
10/15 at N.Y. Jet	р	1	1	0		-	-	-		-	-		10/14		Kansas City	p	0	0	0	-	-		-		-		-
10/22 Atlanta	p	3	2	1	1.0	10.0	-	-	-	-	-	-	10/21	at	Chicago	p	0	0	0	-	-	-	-	-	-	-	-
10/29 L.A. Cha	gers S	2	1	1	-	-	-	-	-	-	-	-	10/29	at	Buffalo	p	0	0	0	-	-	-	-	-	-	-	-
11/12 at Denver	S	3	2	1	-	-	-	-	-	-	-	-	11/04		Green Bay	p	3	0	3	-	-	-	-	-	-	-	-
11/19 at Oakland	р	0	0	0		-	-	-		-	-		11/11	at	Tennessee	р	1	0	1	-	-		-		-		-
11/26 Miami	p	0	0	0	-	-	-	-	-	-	-	-	11/25	at	N.Y. Jets	p	0	0	0	-	-	-	-	-	-	-	-
12/03 at Buffalo	р	2	1	1	-	-	-	-	-	-	-	-	12/02		Minnesota	p	1	1	0	1.0	8.0	-	-	-	-	-	-
12/11 at Miami	р	2	1	1	1.0	10.0	-	-		-	-		12/09	at	Miami	р	1	1	0	-	-		-		-		-
12/17 at Pittsbur	h p	0	0	0	-	-	-	-	-	-	-	-	12/16	at	Pittsburgh	p	1	0	1	-	-	-	-	-	-	-	-
12/24 Buffalo	р	0	0	0		-	-	-		-	-		12/23		Buffalo	p	1	0	1	-	-		-		-		-
12/31 N.Y. Jet	р	0	0	0		-	-	-		-	-		12/30		N.Y. Jets	p	1	1	0	1.0	5.0		-		1		-
2017 Totals	16/6	19	11	8	2.0	20.0	0	0	0	0	0	0	2018	Tota	ls	16/0	17	8	9	3.0	22.0	0	0	2	1	0	0
01/13 Tenness	e p	1	1	0	1.0	5.0	-	-	-	-	-	-	01/13		L.A. Chargers	p	1	0	1	-	-	-	-	-	-	-	-
01/21 Jackson	rille p	1	1	0	1.0	6.0	-	-	-	-		-	01/20	at	Kansas City	p	0	0	0	-	-	-	-	-	-	-	
02/04 Philade	ohia p	1	1	0	-	-	-		-	-	-	-	02/03		L.A. Rams	p	0	0	0	-	-	-		-	-	-	
2017 Postseason	3/0	3	3	0	2.0	11.0	0	0	0	0	0	0	2018	Post	season	3/0	1	0	1	0.0	0.0	0	0	0	0	0	0



SHILIOUE **CALHOUN**

🤝 **90** | LINEBACKER

HT: 6-4 | WT: 260 | Born: 3/20/1992 | Exp. (NFL/Patriots): 4/1

GP/GS (Playoffs): 41/1 (1/0) | **Acq:** FA-19

College: Michigan State | Hometown: Middletown, N.J.

PRONOUNCED sha-LEEK cal-HOON

CAREER TRANSACTIONS

Shilique Calhoun was signed by the New England Patriots as a free agent on May 2, 2019 ... Originally drafted by the Oakland Raiders in the third round (75th overall) of the 2016 NFL Draft ... Released by Oakland (9/2/17) ... Signed by Oakland to the practice squad (9/3/17) ... Signed by Oakland to the 53-man roster from the practice squad (10/14/17) ... Released by Oakland (9/13/18) ... Signed by Oakland to the practice squad (9/14/18) ... Signed by Oakland to the 53-man roster from the practice squad (9/18/18).

SEASONAL REVIEWS

2019 (15/1, 1/0)

- Made his first career start in his Patriots debut and contributed on defense with one tackle in the season-opening win vs. Pittsburgh (9/8).
- Contributed at linebacker with two total tackles in a reserve role during the victory at Miami (9/15).
- Missed the win vs. the N.Y. Jets (9/22) due to the birth of his child
- his child.
 Made one tackle during the win at Washington (10/6).
- Contributed as a reserve and made two tackles in the win vs. Cleveland (10/27).
- Made one tackle in the loss at Baltimore (11/3).
- Made one tackle on defense and contributed on special teams in the loss at Houston (12/1).
- Made one tackle and forced a fumble that was recovered by the Chiefs in the loss vs. Kansas City (12/8). His forced fumble marked the first time he recorded a forced fumble in his career.

2018 (7/0 - OAKLAND)

 Appeared in seven games as a reserve after beginning the season on the practice squad and made 12 tackles before being placed on injured reserve on Dec. 5.

2017 (9/0 - OAKLAND)

 Appeared in nine games, mostly on special teams, after being activated from the practice squad on Oct. 14, and totaled six tackles and two special teams stops.

2016 (10/0, 0/0 - OAKLAND)

- Appeared in 10 games as a rookie as a rotational linebacker, making six tackles, a half-sack and one pass defensed.
 Also added three tackles on special teams before being placed on injured reserve on Dec. 23.
- Made his first NFL appearance as a reserve linebacker at New Orleans (9/11) and contributed mostly on special teams.

COLLEGE

- Started 41 of the 54 games he appeared in over four seasons, totaling 131 tackles, 27 sacks, four forced fumbles, five fumble recoveries, one interception and five passes defensed.
- Finished his career at Michigan State ranked second on the school's all-time sack list with 27.
- Was a three-time second-team All-American and threetime first-team All-Big Ten honoree (2013-15).
- Started all 14 games as a senior and helped lead the Spartans to a Big Ten title and a berth in the College Football Playoff, adding a career-high and team-leading 10½ sacks.

PERSONAL

- Played both defensive end and tight end for Middletown (N.J.) High School North, registering 45 tackles and four sacks defensively and adding 28 receptions for 450 yards with four touchdowns offensively as a senior.
- Selected to the Coaches' All-Division Team (Class A North) as a tight end following his senior season.

SHILIQUE CALHOUN **STATISTICS**

POS: LB HT: 6-4 WT: 260 LBS YEAR: 4TH ACQ: FA-19 COLLEGE: MICHIGAN STATE BORN: 3/20/92

REGULAR SEASON DEFENSIVE STATISTICS

				T	ACKL.	ES			11	VTERC	EPTIC	ONS		- 1	MISC	ELLAN	IEOU	S
Year	Team	G/S	TT	UT	Α	S	YDS	NO	YDS	AVG	LG	TD	PD	FF	FR	YDS	TD	SPT
2016	Raiders	10/0	6	5	1	0.5	1.0	0	0	0.0	0	0	1	0	0	0	0	3
2017	Raiders	9/0	6	4	2	0.0	0.0	0	0	0.0	0	0	0	0	0	0	0	0
2018	Raiders	7/0	12	6	6	0.0	0.0	0	0	0.0	0	0	0	0	0	0	0	0
2019	Patriots	15/1	9	6	3	0.0	0.0	0	0	0.0	0	0	0	1	0	0	0	0
Totals	- 4 Years	41/1	33	21	12	0.5	1.0	0	0	0.0	0	0	1	1	0	0	0	3

POSTSEASON DEFENSIVE STATISTICS

				T/	ICKLI	ES			11	NTERC	EPTIC	NS		٨	1ISC	ELLAN	IEOU	S
Year	Team	G/S	TT	UT	Α	S	YDS	NO	YDS	AVG	LG	TD	PD	FF	FR	YDS	TD	SPT
2016	Raiders	0/0		In	jured	Reserve	е											
2019	Patriots	1/0	0	0	0	0.0	0.0	0	0	0.0	0	0	0	0	0	0	0	0
Totals -	2 Years	1/0	0	0	0	0.0	0.0	0	0	0.0	0	0	0	0	0	0	0	0



YODNY **CAJUSTE**63 | OFFENSIVE LINE

HT: 6-5 | **WT:** 310 | **Born:** 2/21/1996

Exp. (NFL/Patriots): Rookie | Acq: D3c-19 (101st)
College: West Virginia | Hometown: Miami, Fla.

PRONOUNCED YAHD-nee kuh-JUST

CAREER TRANSACTIONS

Yodny Cajuste was drafted by the New England Patriots in the third round (101st overall) of the 2019 NFL Draft.

SEASONAL REVIEWS

2019 (0/0, 0/0)

 Placed on the reserve/non-football injury list on Aug. 31, 2019.

COLLEGE

- Three-year starter at tackle, having played in 31 career games and starting 30.
- Started 11 games at left tackle for the Mountaineers, earning Big 12 Conference Co-Offensive lineman of the Year and All-Big 12 Conference First Team (AP, Coaches) as a senior.
- Started 13 games at tackle and saw action on 878 plays, including 836 on offense, as a junior. Named All-Big 12 Second Team.

EXTRA POINTS

- OL Yodny Cajuste is the first player from West Virginia to be drafted by the Patriots in the Bill Belichick era.
- Sustained season-ending knee injury against in the season-opener of his sophomore year.
- Played in seven games with six starts as a redshirt freshman in 2015.

PERSONAL

- · Son of Marie Cajuste, and is one of four boys.
- Also played basketball for Miramar High School
- Graduated with a bachelor's degree in multidisciplinary studies.
- · Currently pursuing a second degree in communications.

NOTES

The Patriots have now selected at least one offensive lineman in each of the last six drafts.



MARCUS **CANNON**

🤝 **61** | OFFENSIVE LINE

HT: 6-5 | WT: 335 | Born: 5/6/1988 | Exp. (NFL/Patriots): 9/9 GP/GS (Playoffs): 115/66 (19/11) | Acq: D5a-11 (138th)

College: Texas Christian | Hometown: Odessa, Texas

SUPER BOWLS: 14, 16, 18

CAREER TRANSACTIONS

Marcus Cannon was drafted by the New England Patriots in the fifth round (138th overall) of the 2011 NFL Draft.

CAREER HIGHLIGHTS

 Three-time Super Bowl winner along an offensive line that has finished with a top-10 offense in the NFL in seven of his first eight seasons.

SEASONAL REVIEWS 2019 (15/15, 1/1)

- Started at right tackle before exiting the game in the fourth quarter due to injury during the victory vs. Pittsburgh (9/8).
- Was inactive during the win at Miami (9/15) due to injury.
- Returned to a starting role at right tackle in the win vs. N.Y.
 Jets (9/22) after missing the previous game due to injury.
- Started at right tackle in the win vs. Dallas (11/24). Received praise from HC Bill Belichick for his performance while battling an injury that forced him to miss the Friday practice session.

2018 (13/13, 3/3)

- Started all 13 regular-season games he appeared in and all three playoff contests at right tackle for the NFL's fifthranked offense.
- Was inactive at Jacksonville (9/16), at Chicago and at Buffalo (10/29) due to injury.

2017 (7/7, 0/0)

- Started at right tackle in seven of first eight games of the season, missing the win vs. Houston (9/24) due to injury.
- Started at right tackle in the win vs. L.A. Chargers (10/29) but left the game in the second quarter due to injury and did not return.
- Was inactive due to injury at Denver (11/12), at Oakland (11/19), vs. Miami (11/26), at Buffalo (12/3) and at Miami (12/11) before being placed on injured reserve on December 13

2016 (15/15, 3/3)

- Started 15 regular-season games and all three playoff games at right tackle for the fourth-ranked offense overall.
- · Was inactive at Cleveland (10/9) due to injury.
- Returned from injury after being inactive the previous week and started at right tackle in the win vs. Cincinnati (10/16).

HONORS & AWARDS

2016: Associated Press All-Pro: Second Team

EXTRA POINTS

· On April 20, 2011, just days before Texas Christian offensive line prospect Marcus Cannon was to enter the NFL Draft, he was diagnosed with non-Hodgkin's lymphoma, a treatable form of cancer found in lymph tissue. A little more than one week later, the Patriots selected Cannon in the fifth round (138th overall) of the draft with the knowledge of his illness. The Patriots placed Cannon on the Reserve/Non Football Injury list to start the 2011 season while he received treatment and recovered. Cannon was activated to the 53-man roster later that year and is now in his ninth season with the team. Cannon made a full recovery and was named the Patriots 2011 Ed Block Courage Award winner - an annual award presented to select players in the National Football League who are voted by their teammates as role models of inspiration. sportsmanship and courage.

VIDEO FEATURES

 Marcus participated in "My Cause, My Cleats" for the first time in 2019 and used his platform to raise awareness for non-Hodgkin's lymphoma, the form of cancer he was diagnosed with as a rookie.

2015 (12/8, 2/2)

- Appeared in 12 regular-season games with eight starts two at left tackle and the final six games of the regular season at right tackle.
- Became the starting right tackle after Nate Solder went on injured reserve and Sebastian Vollmer moved from right to left tackle following a return to action after missing four games due to injury, starting at Denver (11/29). Also saw action at guard early in the season.
- · Started both playoff contests at right tackle.
- · Was inactive for four games due to injury.
- Rotated in at right and left tackle in the first half at Dallas (10/11), and replaced an injured Nate Solder at left tackle in the second half.
- Started at left tackle in the win at Indianapolis (10/18), but suffered a toe injury in the first series and was forced to leave the game and did not return. Missed the next four games due to injury.
- Returned to action after missing four games due to injury and started at left tackle in the win vs. Buffalo (11/23).
- Started at right tackle, playing every offensive snap in the AFC Championship at Denver (1/24).

2014 (16/3, 3/0)

- Played in all 16 regular-season games with four starts three at left guard and one at right tackle.
- Played as a reserve on special teams in all three playoff games.
- · Started the first three games of the season at left guard.
- Saw action as an eligible tight end and on special teams at Green Bay (11/30) and at San Diego (12/7).
- Rotated in at left tackle when starter Nate Solder flexed out as a tackle-eligible tight end, and also contributed on special teams in the win vs. Miami (12/14).
- Made his first start of the season at right tackle in place of an injured Sebastian Vollmer vs. Buffalo (12/28).

2013 (14/6, 2/2)

- Played in 14 regular-season games with six starts at right tackle after Sebastian Vollmer's season ended with an injury.
- · Missed two games due to injury.
- · Started both playoff games at right tackle.
- Came on in relief of Sebastian Vollmer at right tackle vs.
 Tampa Bay (9/22) after Vollmer left the game with a foot injury and did not return.
- Came on in relief of Dan Connolly at right guard vs. New Orleans (10/13) after Connolly left the game with a foot injury and did not return.
- Replaced Sebastian Vollmer at right tackle vs. Miami (10/27) after Vollmer left with a leg injury and did not return.
- Started the second game of his career vs. Pittsburgh (11/3), replacing Sebastian Vollmer as part of an offensive line that helped score 55 points and rack up 610 yards against the Steelers.
- Started at right tackle vs. Denver (11/24) but left in the first quarter with an injury and did not return.
- Missed the following two games at Houston (12/1) and vs. Cleveland (12/8) due to injury. Will Svitek started those two contests in his place.
- Made his first career playoff start vs. Indianapolis (1/11).

2012 (16/1, 2/0)

- Appeared in all 16 regular-season games and made one start at right tackle. Also appeared regularly on field goals and extra points.
- Made his first career start at right tackle in place of an injured Sebastian Vollmer at N.Y. Jets (11/22).
- Played in sub packages along the offensive line, including tackle-eligible tight end in the win at St. Louis (10/28).

2011 (7/0, 3/0)

- Was activated off the Reserve/Non-Injury list on Nov. 15, and played in seven games on the offensive line and special teams.
- · 2011 Ed Block Courage Award winner.
- Saw significant time at right tackle when fellow rookie Nate Solder shifted to tackle-eligible tight end and by rule, would have to exit the game for a play before returning to play tackle.
- Saw his most extensive playing time of the season vs.
 Miami (12/24) when he entered the game in the second

- quarter at right tackle with Matt Light and Logan Mankins out with injuries.
- Saw action as a reserve on special teams in Super Bowl XLVI vs. N.Y. Giants (2/5), the AFC Championship vs. Baltimore (1/22), and the Divisional Playoff game vs. Denver (1/14).

COLLEGE

- Cannon appeared in 49 games at Texas Christian, starting the final 36 contests that he appeared in – 24 at right tackle and 12 on the left side.
- Honors and Awards (2010): third-team All-American honors from both NFL Draft Report and Rivals.com, honorable mention from Sports Illustrated; first-team All-Mountain West Conference accolades.
- Moved to left tackle during spring drills of his senior season and produced one of the finest seasons ever recorded by a TCU blocker.
- Did not allow any sacks in 2009 and 2010, despite never playing the left tackle position prior to his senior year.
- Cannon helped the squad set school season-records in 2010 for points scored (541) and touchdowns recorded (70).
- Honors and Awards (2009): All-American honorable mention by NFL Draft Report; first-team All-Mountain West Conference honors; "Top 10 Workout Warrior" by ESPN for the second year in a row.
- Honors and Awards (2008): Honorable mention All-Mountain West Conference selection in his first year in the starting lineup; "Top-10 Workout Warrior" by ESPN.
- · Redshirted as a freshman.

PERSONAL

- Born Marcus Darell Cannon on May 6, 1988, in Roswell, N.M.
- Attended Odessa (Texas) High School.
- All-District honorable mention as a junior, earning All-District first-team and Class 5A All-State honors during his senior season.
- Also lettered in basketball, track and field and power-lifting.
- Threw the discus 175 feet, 4 inches to finish fourth overall at the Texas Class 5A State meet in 2006.
- Posted a personal-best toss of 60 feet, 8 inches in the shot put and 176 feet, 8 inches in the discus.
- Standout for the Horned Frogs' indoor and outdoor track and field teams from 2009-10, often shuttling between football spring camp and track events.
- · Majored in communications at Texas Christian.
- · Uncle, Allen Cannon, played at Vanderbilt (1981-82).
- Marcus and his wife, Alyssa, have two daughters, Madison and Mia, and a son, Marcus Jr.



JOE **CARDONA**



HT: 6-3 | WT: 245 | Born: 4/16/1992 | Exp. (NFL/Patriots): 5/5

GP/GS (Playoffs): 80/0 (12/0) | **Acq:** D5-15 (166th) **College:** Navy | **Hometown:** El Cajon, Calif.



PRONOUNCED car-DOAN-ah

Joe Cardona was drafted by the New England Patriots in the fifth round (166th overall) of the 2015 NFL Draft.

SEASONAL REVIEWS

2019 (16/0, 1/0)

- Handled long-snapping duties for all punts, field goals and extra points through all 16 regular season games of the season and the AFC Wild Card loss vs. Tennessee (1/4).
- Assisted on one special teams tackle in the win vs. Cleveland (10/27) and the loss at Houston (12/1).

2018 (16/0, 3/0)

- Handled long-snapping duties for all Patriots punts, field goals and extra points through all Patriots regular and postseason contests, including the Super Bowl LIII win vs. L.A. Rams (2/3). Posted one tackle on special teams.
- Handled long-snapping duties and made one special teams tackle at Detroit (9/23).

2017 (16/0, 3/0)

 Handled long-snapping duties for all Patriots punts, field goals and extra points through all Patriots regular and postseason contests, including the Super Bowl LII vs. Philadelphia (2/4). Totaled a career-high four special teams tackles.

2016 (16/0, 3/0)

- Handled long-snapping duties for all Patriots punts, field goals and extra points through all Patriots regular and postseason contests, including the Super Bowl LI victory vs. Atlanta (2/5). Posted three special teams tackles.
- Recorded one special teams tackle in the win vs. Cincinnati (10/16).
- · Totaled one special teams tackle vs. Seattle (11/13).
- Recorded one special teams tackle in the win vs. Los Angeles (12/4).

2015 (16/0, 2/0)

- Handled long-snapping duties for all punts and field goals through all 16 games of the regular season and both postseason contests.
- · Made his NFL debut in the win vs. Pittsburgh (9/10).
- · Recorded three special teams tackles at Denver (11/29).

COLLEGE

- Four-year player at long snapper and regarded as one of the top long snappers in the country.
- Became only the second freshman to start at long snapper in program history.
- · Earned four letters.

EXTRA POINTS

- Cardona graduated from the Naval Academy in 2015, where Bill Belichick's father, Steve, served as an assistant football coach for 34 years.
- Cardona is the third Navy alum drafted by the Patriots, joining Heisman Trophy winner and Winchester native Joe Bellino (1961) and Max Lane (1994).
- Prior to the Oct. 22, 2017 home game vs. Atlanta, Cardona organized an effort amongst fellow Patriots players and coaches to donate 200 game tickets to military members.
- In the 2018 offseason, Cardona went on a two-week training mission to South Korea with the United States Navy Reserves.

VIDEO FEATURES

- See how Joe and his teammates found a unique way to honor local military heroes on the field on this episode of "All Access."
- · Get to know Joe off the field in this episode of "Tilted."

PERSONAL

- · Son of Patrick and Margaret Cardona.
- Two sport athlete who lettered twice in football and four years in lacrosse.
- Named conference MVP as a midfielder for lacrosse team his senior year.
- Commissioned as a Lieutenant in the Naval Reserves.
- · Majored in economics at Navy.



PATRICK **CHUNG**



HT: 5-11 | WT: 215 | Born: 8/19/1987 | Exp. (NFL/Patriots): 11/10 GP/GS (Playoffs): 153/122 (23/11) | Acq: FA-14

College: Oregon | Hometown: Rancho Cucamonga, Calif.

SUPER BOWLS: 14, 16, 18

CAREER TRANSACTIONS

Patrick Chung was signed by the New England Patriots as a free agent on April 3, 2014 ... Originally drafted by New England in the second round (34th overall) of the 2009 NFL Draft ... Signed by Philadelphia as an unrestricted free agent from New England (3/12/13) ... Released by Philadelphia (3/11/14).

SEASONAL REVIEWS 2019 (13/12, 1/1)

- Started at safety and contributed with six total tackles and a key pass defense on a fourth-down attempt that helped lead to a Patriots field goal at the end of the first half in the season-opening victory vs. Pittsburgh (9/8).
- Contributed on defense with three tackles as part of a defensive unit that surrendered only 184 yards of total offense in the victory at Miami (9/15).
- Finished with four total tackles in a starting role at safety in the victory vs. N.Y. Jets (9/22).
- Started and finished with four tackles in the victory at Buffalo (9/29).
- · Was inactive for the win at Washington (10/6) due to injury.
- Exited the game in the first quarter due to injury in the win vs. N.Y. Giants (10/10).
- Was inactive due to injury in the win at N.Y. Jets (10/21).
- Returned to the starting lineup at safety and made two tackles with one pass defensed in the win vs. Cleveland (10/27).
- Started at safety and recorded three tackles in the loss at Baltimore (11/3).
- · Was inactive due to injury in the win at Philadelphia (11/17).
- Returned from injury and started at safety, recording seven total tackles in the win vs. Dallas (11/24).
- Started at safety and registered five tackles in the loss at Houston (12/1).
- Started and recorded six tackles in the loss vs. Kansas City (12/8).
- · Made two tackles in the win at Cincinnati (12/15).
- Started at safety and recorded five tackles in the win vs. Buffalo (12/21).
- · Made six tackles in the loss vs. Miami (12/29).
- Started at safety and made one tackle before exiting the game due to injury in the AFC Wild Card loss vs. Tennessee (1/4).

EXTRA POINTS

- Patrick's mother, Sophia George, was a recording artist in Jamaica. Her hit single, 'Girlie, Girlie' a traditional reggae song, topped the charts in 1985.
- Patrick cites his Jamaican ancestry as the inspiration for his love of cooking. "I come from a Jamaican background. Food is huge," said Chung, who in 2018 helped prepare a favorite recipe of his at Davio's Northern Italian Steakhouse.

VIDEO FEATURES

 Watch how Patrick's musical background has influenced his off-field charitable work in this episode of "All Access."

2018 (15/14, 3/3)

- · Named a co-captain for the first time in his career.
- Played in 15 regular-season games with 14 starts and totaled 81 tackles, a half-sack, one interception, three passes defensed, one fumble recovery and three special teams tackles.
- Started all three playoff contests and posted 11 tackles, one pass defensed and two special teams tackles.
- · Was inactive at Detroit (9/23) due to injury.
- Made the start at safety and totaled three tackles in the first half at Jacksonville (9/16) before being ruled out for the entire second half due to injury.
- Returned from injury after missing the one game and started at safety, finishing with four total tackles as part of a secondary that held QB Ryan Tannehill to just 100 yards passing in the victory vs. Miami (9/30).
- Started at safety and was a key contributor on defense, finishing with 11 tackles, a half-sack of QB Andrew Luck and a second-quarter interception that led to a New England field goal to add to the lead before halftime of the victory vs. Indianapolis (10/4).
- Made the start at safety and finished with five tackles and a pass defensed, while also recovering a third-quarter fumble by QB Derek Anderson that led to a Patriots field goal on the ensuing possession during the win at Buffalo (10/29).
- Started at safety and finished with a season-high 13 tackles during the victory at the New York Jets (11/25).
- Made the start at safety and finished with six tackles while adding another on special teams in the AFC Divisional Playoff win vs. L.A. Chargers (1/13).

 Started at safety and made three tackles, had one pass defensed and added a special teams tackle before exiting the game due to injury early in the third quarter of the Super Bowl LIII victory vs. the Los Angeles Rams (2/3).

2017 (16/11, 3/3)

- Played all 16 regular-season games with 11 starts and finished second on the team with 78 tackles. Also tallied one interception, nine passes defensed, two fumble recoveries and six special teams tackles. Added one punt return for zero yards and returned one kickoff for 4 yards.
- Started all three postseason contests and led the team with 20 tackles. Also totaled two tackles on special teams.
- Started at safety and tied for the team lead with eight tackles while adding a pass defensed in the victory at New Orleans (9/17). Also performed punt return duties with two fair catches and one punt returned for zero yards.
- Posted four tackles, an interception he returned 30 yards and a pass defensed in the fourth quarter of the victory at Denver (11/12).
- Started and led the team with nine tackles, while also adding a key fumble recovery late in the second quarter with the Raiders driving inside the red zone that allowed the Patriots to regain possession and add a field goal before the end of the first half to extend their lead in the 33-8 victory at Oakland (11/19) in Mexico City.
- Started at safety and finished tied for the team lead with nine tackles, while adding a fumble recovery in the victory vs. Miami (11/26). Also added a special teams tackle.
- Started at safety and finished with a team-high nine tackles, while also contributing on special teams with one tackle in Super Bowl LII vs. Philadelphia (2/4).

2016 (16/16, 3/3)

 Started all 16 regular-season games at safety and tallied 87 tackles, one sack, one interception returned for 4 yards, three passes defensed and four special teams tackles.

MULTIPLE BLOCKED KICKS

Patrick Chung is one of only 12 players since 2000 to block multiple kicks in the same game.

MULTIPLE BLOCKED KICKS IN SAME GAME Since 2000

Player, Team	Opp. Date	Tot.	FG	Punt	XPA
C. Eaton, NE	@ BUF (12/17/00)	2	2	0	0
M. Wells, CHI	@ TB (9/10/00	2	2	0	0
S. Rogers, DET	@ SF (11/4/01)	2	2	0	0
S. Burton, CAR	vs. ATL (11/24/02)	2	1	0	1
K. Jenkins, CAR	@ TB (9/14/03)	2	1	0	1
R. Walker, HOU	vs. NE (11/23/03)	2	1	1	0
O. Umenyiora, NYG	vs. CAR (12/28/03)	2	0	2	0
S. Rogers, CLE	vs. CIN (10/4/09)	2	1	0	1
P. Chung, NE	@ MIA (10/4/10)	2	1	1	0
R. Bryant, SEA	@ CLE (10/23/11)	2	2	0	0
R. Bryant, SEA	vs. WAS (11/27/11)	2	1	0	1
R. Seymour, OAK	@ KC (12/24/11)	2	2	0	0
T. McDonald, STL	@ TB (9/14/14)	2	1	1	0

SUPER BOWL STARTER

With his start at safety in Super Bowl LIII vs. the Los Angeles Rams, Patrick Chung joined six other players in NFL history to start at least five Super Bowls.

MOST STARTS IN A SUPER BOWL

Player	SB Starts
Tom Brady	9
Patrick Chung	5
Devin McCourty	5
Matt Light	5
Cornelius Bennett	5
John Elway	5
Charles Haley	5

- Started all three playoff games and totaled 14 tackles, two passes defensed and four special teams tackles.
- Picked off QB Charlie Whitehurst in the third quarter of the win at Cleveland (10/9) for his first interception of the season and his first since 2014. Also added six tackles.
- Led the team with a season-high 10 tackles in the win at Pittsburgh (10/23), to mark his eighth career game with 10plus tackles. Also added two passes defensed and a tackle on special teams.
- Led the team with eight tackles in the win at San Francisco (11/20). Registered his first sack of the season and first since 2011 when he sacked quarterback Colin Kaepernick for a 12-yard loss in the first quarter.
- Posted a team-high nine tackles in the win vs. Baltimore (12/12) and recovered an onside kick with just over two minutes remaining in the game to help the Patriots run out the clock and secure the win.
- Totaled four defensive tackles and two special teams tackles in the Divisional Playoff victory vs. Houston (1/14).
- Registered five total defensive tackles, two passes defensed and one special teams tackle in the Super Bowl LI victory vs. Atlanta (2/5).

2015 (15/14, 2/2)

- Played in 15 regular-season games with 14 starts and recorded 82 tackles, nine passes defensed, one forced fumble and three special teams tackles. Also returned one kickoff for 17 yards and one punt for 4 yards.
- · Started both playoff games and totaled 14 tackles.
- Was inactive at N.Y. Jets (12/27) due to injury and played but did not start at Houston (12/13), while working back from injury.
- Started at safety and recorded a season-high 10 tackles on defense and two special teams tackles in the win at N.Y. Giants (11/15).
- Started at safety and recorded five tackles and one pass defensed at Denver (11/29). Also contributed on special teams, returning the first punt of his NFL career for four yards in the third quarter.
- Recorded seven tackles before leaving the game in the fourth quarter with a hip injury vs. Tennessee (12/20).
- Recorded a single-game playoff career-high nine tackles in the Divisional playoff victory vs. Kansas City (1/18).

2014 (16/15, 3/3)

- Appeared in all 16 regular-season games with 15 starts and was third on the team with 89 tackles. Also had one interception and seven passes defensed and returned seven kickoffs for 140 yards.
- Started all three postseason contests and made 10 tackles.
- Did not start vs. Miami (12/14), when the defense opened in a special nickel package.
- · Registered a season-high nine tackles vs. Kansas City (9/19).
- Recovered his first career fumble in the regular season vs. Detroit (12/8).
- Started at safety in the season opener at Miami (9/7) and recorded eight tackles. Also lined up to return kicks for the first time in his NFL career and returned his first kickoff 30 yards.
- Started at safety and led the team with nine tackles, including two for losses, in the win at Buffalo (10/12). Also returned two kickoffs for 29 yards.
- Started at safety and finished second on the team with a season-high 11 tackles at Green Bay (11/30).
- Recorded his first interception of the season when he picked off a Ryan Tannehill pass and returned it to the Dolphins 27-yard line in the win vs. Miami (12/14). Tom Brady threw a touchdown pass on the very next play. Also led the team with 10 tackles and two passes defensed.
- Posted a then single-game career playoff high seven tackles in the Divisional Playoff win vs. Baltimore (1/10).

2013 (12/10, 1/1 - PHILADELPHIA)

- Appeared in 12 regular-season games with 10 starts and compiled 56 tackles, seven passes defensed and one fumble recovery.
- Played in one postseason game vs. New Orleans (1/4) and posted four tackles.
- Was inactive due to injury at Denver (9/29), at N.Y. Giants (10/6), vs. Dallas (10/20) and vs. N.Y. Giants (10/27).

2012 (12/8, 2/0)

- Played in 12 games with eight starts, finishing the season with 56 tackles, two interceptions, five passes defensed and two special teams tackles.
- Began the season starting at safety due to injuries and the addition of Aqib Talib and finished the year in a reserve role.

JOURNEY TO THE NFL

Long before Patrick Chung picked up flag football as a teen, his mother, Jamaican recording artist Sophia George, had preached about being a tough man in a song. Her hit single, "Girlie Girlie" - a traditional reggae song about poking fun at a boy who was not man enough - topped the charts in 1985. Chung is aware that despite his many talents, singing is not one of them. Chung, who possesses a great sense of pride in his unique heritage his mother is Jamaican and his father is half Jamaican and half Chinese - was born in Jamaica and moved to California at age 12, where he started to play football as a freshman in high school. Chung went on to star at Oregon, where he holds the distinction of starting more games than any other defensive player in school history with 51 starts. He thought about turning pro as a junior, but ultimately decided to return for his senior season.

- Played in a reserve role in both playoff games but did not record any statistics.
- Was inactive due to injury vs. Indianapolis (11/18), vs. Buffalo (11/11), at St. Louis (10/28) and vs. N.Y. Jets (10/21).
- Compiled a season-high eight tackles and one pass defensed in the win at Buffalo (9/30).
- Started at safety in the win vs. Miami (12/30) and at Jacksonville (12/23) after an injury to Aqib Talib forced Devin McCourty to shift to left cornerback.
- Tallied a single game career-high two interceptions, both coming in the fourth quarter and the second as time expired to seal the win at Jacksonville (12/23). Also posted seven tackles.

2011 (8/8, 3/3)

- Played in eight games and finished the season with 67 tackles, one sack, one interception and four passes defensed.
- Started all three playoff games including Super Bowl XLVI and made 15 tackles and defensed one pass.
- · Missed eight games due to injury.
- Intercepted a pass in the end zone to end a Raiders drive and lead to a Stephen Gostkowski field goal to end the first half at Oakland (10/2).
- Led the team in tackles for the third straight week with a career high 15 at Pittsburgh (10/30), adding one pass defensed and a special teams tackle.
- Tallied six tackles and a pass defensed in Super Bowl XLVI vs. N.Y. Giants (2/5).

2010 (14/13, 1/1)

- Played in 14 games with 13 starts and finished the season with a career-high three interceptions - one of which he returned for a touchdown - and career-best 89 tackles (second on the team) and nine passes defended.
- Was inactive vs. Minnesota (10/13) and at Cleveland (11/7) due to injury.
- Made his first career playoff start vs. N.Y. Jets (1/16).
- Led the team with 14 tackles at N.Y. Jets (9/19).
- In his third start of the season vs. Buffalo (9/26), intercepted a Ryan Fitzpatrick pass in the end zone and returned it 26 yards.
- Recorded his first blocked punt and blocked field goal at Miami (10/4), and became the first player to block a punt and field goal in the same game since Houston's Ramon Walker vs. New England (11/23/03). Blocked a second half punt to give the Patriots a first down at the Miami 15-yard line to set up a 12-yard TD run by BenJarvus Green-Ellis. He also blocked a 53-yard field goal attempt in the fourth quarter that was recovered and returned for a touchdown by Kyle Arrington.
- Recorded his first interception return for a touchdown when he picked off a Chad Henne pass in the fourth quarter and returned it 51 yards for a TD at Miami (10/4). He registered seven tackles and one special teams tackle in the game.
- Was dominant in his return to action after missing two games with an injury, leading the team with 10 tackles and one special teams tackle and recording one pass defensed in a 39-26 win at Pittsburgh (11/14).

 Recorded his career-high third interception of the season in the second quarter at Buffalo (12/26), which he returned 19 yards to help set up a touchdown for a 24-3 halftime lead in a 34-3 win.

2009 (16/1, 1/0)

- Played in 16 games with one start and finished the season with 26 total tackles, two sacks, one interception, one pass defensed and 13 special teams tackles.
- Recorded his first career interception in the Patriots 59-0 victory vs. Tennessee (10/18), picking off a Vince Young pass in the fourth quarter.
- Registered his first career sack at Tampa Bay (10/25) in the Patriots 35-7 win at London's Wembley Stadium, dropping Josh Johnson for a 5-yard loss in the second quarter.
- Made his first start at Indianapolis (11/15), in a nickel defense.

COLLEGE

- Started in all 51 games in which he appeared at Oregon and finished his career as the program's fourth-best tackler (384), which ranks first in school annals among non-linebackers.
- Registered nine career interceptions for 107 yards and one touchdown.
- Twice named Oregon's special teams player of the year and a first-team All-Pac 10 special teams honoree.
- Participated in more than 100 plays in a game on four occasions.
- Finished his senior campaign as the team's third-leading tackler (92) and recorded one interception, which he returned 31 yards for a touchdown.

- Recorded a team-leading 117 tackles, the highest total by an Oregon defensive back in 13 seasons, and was named a second-team All-America honoree as a junior.
- As a sophomore, he helped stabilize a young secondary that completed the regular season ranked 10th in the country in pass defense.
- Earned first-team freshman All-America honors by The Sporting News and Rivals.com, and was also picked as the Pac 10's defensive freshman of the year by Sporting News.
- Following his freshman season, was the recipient of the school's Len Casanova Award as the program's top newcomer.
- Redshirted as a freshman after arriving on campus at the age of 16.

PERSONAL

- Patrick Christopher Chung was born on Aug. 19, 1987, in Kingston, Jamaica to Sophia George-Chung and Ronald Chung and has seven siblings.
- Attended Rancho Cucamonga High School and excelled at wide receiver and free safety.
- Chung possesses a great sense of pride in his unique heritage. His mother is Jamaican and his father is half Jamaican and half Chinese. Patrick was born in Jamaica and moved to California at age 12 and started playing football as a freshman in high school.
- · Has a son, Taj James Chung, born Sept. 18, 2010.
- · Majored in political science at Oregon.

PATRICK CHUNG **STATISTICS**

POS: S HT: 5-11 WT: 215 LBS YEAR: 11TH ACQ: FA-14 COLLEGE: OREGON BORN: 8/19/87

REGULAR SEASON DEFENSIVE STATISTICS **TACKLES** INTERCEPTIONS MISCELLANEOUS Team G/S TT UT S YDS NO YDS AVG LG TD PD FR YDS TD SPT Year 2009 26 7 2.0 2 0 Patriots 19 13.0 0 0 0 13 0 2010 Patriots 14/13 89 67 22 0.0 0.0 3 96 32.0 51t 9 0 0 0 8 2011 Patriots 67 39 28 3.0 0 0.0 0 0 0 0 0 0 2 10 1 2012 Patriots 12/8 53 32 21 0.0 0.0 2 27 0.0 0 0 5 0 0 0 1 2 2013 Eagles 12/10 56 36 20 0.0 0.0 0 0 0.0 0 n 3 0 0 0 1 2014 Patriots 16/15 89 54 35 0.0 0.0 1 10 10.0 10 0 8 0 0 0 0 0 9 0 3 2015 Patriots 15/14 82 50 32 0.0 0.0 n n 0.0 Λ n 1 Λ n 2016 Patriots 16/16 87 48 39 1.0 12 0 1 4 40 0 0 3 0 1 0 4 2017 Patriots 16/11 72 30 30.0 9 0 67 11 0.0 0.0 1 30 0 0 2 0 6 2018 Patriots 15/14 81 51 30 0.5 5.0 1 2 0.0 0 3 0 1 0 0 3 2 2019 Patriots 13/12 53 n n n n 0 n n 0 39 14 0.0 0.0 Totals - 11 Years 153/122 763 502 259 4.5 33.0 11 171 16.9 51t 56 5 0

Additional Statistics: 2010: 1 Blocked FG Attempt at Miami (10/4/10), 1 Blocked Punt at Miami (10/4/10); 2014: 7 Kickoff Returns for 140 Yards; 2015: 1 Kickoff Return for 17 Yards vs. Miami (10/29/15), 1 Punt Return for 4 Yards at Denver (11/29/15); 2016: 1 Punt Return for 7 Yards vs. Baltimore (12/12/16), 1 Special Teams Fumble Recovery vs. L.A. Rams (12/4/16). 2017: 1 Kickoff Return for 4 Yards vs. N.Y. Jets (12/31/17).

PATRICK CHUNG **STATISTICS** (CONT.)

POST	SEASON I	DEFENSIV	/E STA	TISTI	CS –													
				T	ACKL	ES			11	NTERC	EPTIC	NS		/	MISC	ELLAN	IEOU:	s
Year	Team	G/S	TT	UT	Α	S	YDS	NO	YDS	AVG	LG	TD	PD	FF		YDS	TD	SPT
2009	Patriots	1/0	0	0	0	0.0	0.0	0	0	0.0	0	0	0	0	0	0	0	0
2010	Patriots	1/1	4	4	0	0.0	0.0	0	0	0.0	0	0	0	0	1	0	0	0
2011	Patriots	3/3	15	5	10	0.0	0.0	0	0	0.0	0	0	1	0	0	0	0	0
2012	Patriots	2/0	0	0	0	0.0	0.0	0	0	0.0	0	0	0	0	0	0	0	0
2013	Eagles	1/1	4	4	0	0.0	0.0	0	0	0.0	0	0	0	0	0	0	0	0
2014	Patriots	3/3	10	8	2	0.0	0.0	0	0	0.0	0	0	0	0	0	0	0	0
2015	Patriots	2/2	14	8	6	0.0	0.0	0	0	0.0	0	0	0	0	0	0	0	0
2016	Patriots	3/3	14	6	8	0.0	0.0	0	0	0.0	0	0	2	0	0	0	0	4
2017	Patriots	3/3	20	13	7	0.0	0.0	0	0	0.0	0	0	0	0	0	0	0	2
2018	Patriots	3/3	11	6	5	0.0	0.0	0	0	0.0	0	0	1	0	0	0	0	2
2019	Patriots	1/1	1	0	1	0.0	0.0	0	0	0.0	0	0	0	0	0	0	0	0
Totals -	- 11 Years	23/20	93	54	39	0.0	0.0	0	0	0.0	0	0	4	0	1	0	0	8
A -1 -1:4: -	and Charles	4 D (0 1/-						IA IA C IA	0 4 D			4.17				0 /F /47	n

Additional Statistics: 1 Rush for 0 Yards on a Fake Punt vs. N.Y. Jets (1/16/11); 1 Punt Return for -1 Yards vs. Atlanta (2/5/17).

CHUNG'S CAREER **GAME-BY-GAME**

		U	Ш	U	I۷	U	J	U	P	I	L	.L	Π.	UH	$\prod_{i} V_i$			Į	Jŀ	1	M							
2009	OPPONENT	P/S	π	UT	Α	s	YDS	INT	rDS	PD	FF	FR	SPT	10/09		N.Y. Jets	S	9	3	6				-			-	
09/14	Buffalo	р	-	-			-	-	-	-	-	-	2	10/16		Dallas	S	12	6	6	-	-						
09/20 at	N.Y. Jets	р	-	-	-	-	-	-	-	-	-	-	1	10/30	at	Pittsburgh	S	15	10	5	-	-	-	-	1	-	-	1
09/27	Atlanta	p	-	-	-	-	-	-	-	-	-	-	3	11/06		N.Y. Giants	S	7	5	2	-	-	-	-	1	-	-	-
10/04	Baltimore	p	-	-			-	-	-	-	-	-	-	11/13	at	N.Y. Jets				- 1	nact	ive						
10/11 at	Denver	p	-	-			-	-	-	-	-	-	-	11/21		Kansas City					lnact	ive						
10/18	Tennessee	p	4	3	1		-	1	2	1	-	-	1	11/27	at	Philadelphia				- 1	nact	ive						
10/25 at	Tampa Bay	p	6	5	1	1.0	5.0	-	-			-		12/04		Indianapolis				- 1	lnact	ive						
11/08	Miami	р	5	3	2	1.0	8.0	-	-	-	-	-	-	12/11	at	Washington				- 1	nact	ive						
11/15 at	Indianapolis	S	4	4	0		-	-	-			-	1	12/18	at	Denver				- 1	nact	ive						
11/22	N.Y. Jets	р	1	0	1		-	-	-	-		-	-	12/24		Miami					lnact							
	New Orleans	Š	1	0	1		-	-	-	-		-	1	01/02		Buffalo	S	7	1	6	-		-	-		-		-
12/06 at	Miami	D	3	3	0		-	-	-	-		-	-	2011	Tota	s	8/8	67	39	28	1.0	3.0	1	0	4	0	0	2
12/13	Carolina	D	2	1	1		_	_						01/14		Denver	S	4	1	3					·			-
	Buffalo	p	-		Ċ		-						_	01/22		Baltimore	S	5	2	3		_		-				
12/27	Jacksonville	D									_		2	02/05		N.Y. Giants	S	6	2	4					1			
01/03 at		D											2			season	3/3	15	5		0.0	0.0	0	0	1	0	0	0
2009 Tota		16/1	26	19	7	2.0	13.0	1	2	1	0	0	13						_				_	_		_	•	_
01/10	Baltimore	р				-			-	-	-	-	-	2012		OPPONENT	P/S	π	UT	Α	s	YDS	INT	YDS	PD	FF	FR S	PT
2009 Pos	tseason	1/0	0	0	0	0.0	0.0	0	0	0	0	0	0	09/09	at	Tennessee	S	5	4	1		-	-	-			-	-
			_	_	_	_								09/16		Arizona	S	6	3	3	-	-	-	-	1	-	-	-
2010	OPPONENT	P/S	TT	UT	Α	S	YDS	INT	/DS	PD	FF	FR	SPT	09/23	at	Baltimore	S	5	3	2	-	-	-	-	-	-	-	1
09/12	Cincinnati	S	9	5	4	-	-	-	-	-		-	-	09/30	at	Buffalo	S	8	3	5	-	-	-	-	1	-	-	-
09/19 at	N.Y. Jets	S	14	9	5		-	-	-	-	-	-	1	10/07		Denver	S	7	3	4	-	-	-	-	-	-		-
09/26	Buffalo	S	6	6	0		-	1	26	1	-	-	-	10/14	at	Seattle	S	4	3	1	-	-	-	-	-	-		-
10/04 at	Miami	S	7	5	2	-	-	1	51	1	-	-	1	10/21		N.Y. Jets				- 1	lnact	ive						
10/17	Baltimore	S	8	6	2		-	-	-	-	-	-	-	10/28	at	St. Louis				- 1	nact	ive						
10/24 at	San Diego	S	1	1	0	-	-	-	-	-	-	-	-	11/11		Buffalo				- 1	lnact	ive						
10/31	Minnesota				- 1	nacti	ve							11/18		Indianapolis				- 1	lnact	ive						
11/07 at	Cleveland				- 1	nacti	ve							11/22	at	N.Y. Jets	p	4	3	1	-	-	-	-	-	-	-	-
11/14 at	Pittsburgh	S	10	8	2	-	-	-	-	1		-	-	12/02	at	Miami	p	0	0	0	-	-	-	-	-	-	-	-
11/21	Indianapolis	S	5	4	1		-	-	-	1	-	-	1	12/10		Houston	р	2	1	1		-	-	-			-	-
11/25 at	Detroit	S	7	6	1	-	-	-	-	2	-	-	-	12/16		San Francisco	р	2	1	1	-	-	-	-	-	-	-	1
12/06	N.Y. Jets	р	2	2	0	-	-	-	-	-		-	-	12/23	at	Jacksonville	S	7	5	2	-	-	2	27	2	-	-	-
12/12 at	Chicago	S	6	4	2		-	-	-	-	-	-	-	12/30		Miami	S	3	3	0		-	-	-	1		-	-
12/19	Green Bay	S	7	4	3	-	-	-	-	-		-	2	2012	Tota	ls	12/8	53	32	21	0.0	0.0	2	27	5	0	0	2
12/26 at	Buffalo	S	6	6	0	-	-	1	19	2	-	-	1	01/13		Houston	р	0	0	0	-	-	-	-	-	-	-	-
01/02	Miami	S	1	1	0		-	-	-	1	-	-	2	01/20		Baltimore	p	0	0	0	-	-	-	-	-		-	-
2010 Tota	ıls	14/13	89	67	22	0.0	0.0	3	96	9	0	0	8	2012	Post	season	2/0	0	0	0	0.0	0.0	0	0	0	0	0	0
01/16	N.Y. Jets	1/1	4	4	0	-	-	-	-	-		-	-	_	_			_	_	_	_		_	_				
2010 Post	tseason	1/1	4	4	0	0.0	0.0	0	0	0	0	0	0	2013		OPPONENT	P/S	TT	UT	Α	S	YDS	INT	YDS	PD	FF	FR S	PT
2044	ORROWENT	D/C			_	_	VDC		/DC				CDT	09/09	at	Washington	S	7	3	4	-	-	-	-	-	-	-	-
2011	OPPONENT	P/S	π	UT	A			INT	צעי		rr	rK		09/15		San Diego	S	7	5	2	-		-	-	-	-	-	-
09/12 at		S	9	9	0	1.0	3.0	-	-	1	-	-	1	09/19	-,	Kansas City	S	9	4	5			-	-	-	-	-	-
09/18	San Diego	S	5	4	1	-	-	-	-	-	-	-		09/29		Denver					nact							
09/25 at	Buffalo					nacti	ve							10/06	at	N.Y. Giants				- 1	lnact	ıve						
10/02 at		S	3	1	2			1	0	1				10/13		Tampa Bay	S	3	2	1								

CHUNG'S CAREER **GAME-BY-GAME** (CONT.)

10/20		Dallas				-	nacti	ve						
10/27		N.Y. Giants					nacti	ve						
11/03	at	Oakland	p	3	2	1	-		-	-	1	-	-	-
11/10 11/17	at	Green Bay	p S	3	2 5	1	-	-	-	-	2	-	-	-
12/01		Washington Arizona	5	δ 1	0	3 1		- 1	-	-	1		-	
12/01		Detroit	S	4	3	1							1	
12/15	at	Minnesota	S	6	5	1					-		Ċ	
12/22		Chicago	S	2	2	0	-	-	-	-	1	-		-
12/29	at	Dallas	S	5	4	1	-	-	-	-	1	-	-	-
20131	fotal		12/10		36		0.0	0.0	0	0	7	0	1	0
01/20		New Orleans season	S 2/0	4 4	3 3	1		0.0	0	0	0	0	0	0
20131	70513	sedSUII	2/0	4		_'	0.0	0.0	U	U	U	U	U	U
2014		OPPONENT	P/S	π	UT	Α	s	YDS	INT	YDS	PD	FF	FR	SPT
09/07	at	Miami	S	8	4	4	-	-	-	-	-	-	-	-
09/14	at	Minnesota	S	3	2	1	-	-	-	-	-	-	-	-
09/21		Oakland	S	2	1	1	-	-	-	-	1	-	-	-
09/29 10/05	at	Kansas City Cincinnati	S	6	4	2		- 1	-	-	-			-
10/03	at	Buffalo	S	9	5	4		į.						
10/16		N.Y. Jets	S	8	4	4	-		-	-	-	-		
10/26		Chicago	S	6	3	3	-	-	-	-	-	-	-	-
11/02		Denver	S	8	6	2	-	-	-	-	3	-	-	-
11/16	at	Indianapolis	S	6	1	1	-	-	-	-	1	-	-	-
11/23 11/30	at	Detroit Green Bay	5	11	8	3		- 1	-	-	- 1			-
12/07	at	San Diego	S	1	1	0								
12/14		Miami	р	10	5	5	-		1	10	2		-	-
12/21	at	N.Y. Jets	S	5	3	2	-	-	-	-	-	-	-	-
12/28		Buffalo	S	2	_1	1			:	-	-	-	-	:
2014 1 01/10	lotal	s Baltimore	16/16 S	89	54 5	35	0.0	0.0	1	10	7	0	0	0
01/18		Indianapolis	S	2	2	0		Ċ		-	-			-
02/01		Seattle	S	1	1	0	-		-	-	-	-		
2014 F	Posts	season	3/3	10	8	2	0.0	0.0	0	0	0	0	0	0
		ODDONENT	D/C	TT	ш			vnc	INT	vnc	חח	cc	ED	спт
2015		OPPONENT Pittshurgh	<i>P/S</i>	π 5	UT 3	A 2	S	YDS	INT	YDS	PD.	FF	FR	SPT
2015 09/10 09/20	at	OPPONENT Pittsburgh Buffalo	P/S S S	11 5 3	UT 3 2	A 2	<i>S</i>	YDS - -	INT	YDS - -	PD - -	<i>FF</i> - -	FR - -	SPT - -
09/10	at	Pittsburgh	S	5	3	2		YDS - -	INT - -	YDS - - -	PD - -	FF - -	FR - -	SPT - - 1
09/10 09/20 09/27 10/11	at	Pittsburgh Buffalo Jacksonville Dallas	S S S	5 3 1 7	3 2 1 5	2 1 0 2		YDS - - - -	INT - - -	YDS - - -	PD	FF - -	FR - - -	-
09/10 09/20 09/27 10/11 10/18		Pittsburgh Buffalo Jacksonville Dallas Indianapolis	S S S S	5 3 1 7 4	3 2 1 5 4	2 1 0 2 0	<i>s</i>	YDS - - - -	INT - - -	YDS - - - -	1	FF - - -	FR - - -	-
09/10 09/20 09/27 10/11 10/18 10/25	at	Pittsburgh Buffalo Jacksonville Dallas Indianapolis N.Y. Jets	S S S S S	5 3 1 7 4 8	3 2 1 5 4 5	2 1 0 2 0 3	-	YDS	INT - - - -	YDS - - - -	1 - 2	FF - - - -	FR -	-
09/10 09/20 09/27 10/11 10/18 10/25 10/29	at	Pittsburgh Buffalo Jacksonville Dallas Indianapolis N.Y. Jets Miami	S S S S S	5 3 1 7 4 8 4	3 2 1 5 4 5	2 1 0 2 0 3 3	<i>s</i>	YDS	INT	YDS	1 - 2 1	FF	FR -	1
09/10 09/20 09/27 10/11 10/18 10/25	at at	Pittsburgh Buffalo Jacksonville Dallas Indianapolis N.Y. Jets Miami Washington	S S S S S	5 3 1 7 4 8	3 2 1 5 4 5	2 1 0 2 0 3		YDS	INT	YDS	1 - 2	FF	FR	-
09/10 09/20 09/27 10/11 10/18 10/25 10/29 11/08	at	Pittsburgh Buffalo Jacksonville Dallas Indianapolis N.Y. Jets Miami	S S S S S	5 3 1 7 4 8 4 3	3 2 1 5 4 5 1	2 1 0 2 0 3 3 2		YDS	INT	YDS	1 - 2 1	FF	FR	1
09/10 09/20 09/27 10/11 10/18 10/25 10/29 11/08 11/15 11/23 11/29	at at	Pittsburgh Buffalo Jacksonville Dallas Indianapolis N.Y. Jets Miami Washington N.Y. Giants Buffalo Denver	S S S S S S S S	5 3 1 7 4 8 4 3 10 5 5	3 2 1 5 4 5 1 1 4 3 3	2 1 0 2 0 3 3 2 6 2 2		YDS	INT	YDS	- - 1 - 2 1 1 - 1		FR	1
09/10 09/20 09/27 10/11 10/18 10/25 10/29 11/08 11/15 11/23 11/29 12/06	at at at	Pittsburgh Buffalo Jacksonville Dallas Indianapolis N.Y. Jets Miami Washington N.Y. Giants Buffalo Denver Philadelphia	S S S S S S S S	5 3 1 7 4 8 4 3 10 5 6	3 2 1 5 4 5 1 1 4 3 3 4	2 1 0 2 0 3 3 2 6 2 2 2		YDS	INT	YDS	- - 1 - 2 1 1 - 1 1 1	<i>FF</i>	FR	1
09/10 09/20 09/27 10/11 10/18 10/25 10/29 11/08 11/15 11/23 11/29 12/06 12/13	at at	Pittsburgh Buffalo Jacksonville Dallas Indianapolis N.Y. Jets Miami Washington N.Y. Giants Buffalo Denver Philadelphia Houston	S S S S S S S S	5 3 1 7 4 8 4 3 10 5 6 8	3 2 1 5 4 5 1 1 4 3 3 4 5	2 1 0 2 0 3 3 2 6 2 2 2 2 3	-	YDS	INT	YDS	- - 1 - 2 1 1 - 1		FR	1
09/10 09/20 09/27 10/11 10/18 10/25 10/29 11/08 11/15 11/23 11/29 12/06 12/13 12/20	at at at	Pittsburgh Buffalo Jacksonville Dallas Indianapolis N.Y. Jets Miami Washington N.Y. Giants Buffalo Denver Philadelphia Houston Tennessee	S S S S S S S S	5 3 1 7 4 8 4 3 10 5 6	3 2 1 5 4 5 1 1 4 3 3 4	2 1 0 2 0 3 3 2 6 2 2 2 2 2 3 2 2			INT	YDS	- - 1 - 2 1 1 - 1 1 1		FR	1
09/10 09/20 09/27 10/11 10/18 10/25 10/29 11/08 11/15 11/23 11/29 12/06 12/13	at at at at	Pittsburgh Buffalo Jacksonville Dallas Indianapolis N.Y. Jets Miami Washington N.Y. Giants Buffalo Denver Philadelphia Houston	S S S S S S S S	5 3 1 7 4 8 4 3 10 5 6 8	3 2 1 5 4 5 1 1 4 3 3 4 5	2 1 0 2 0 3 3 2 6 2 2 2 2 2 3 2 2	s		INT	YDS	- - 1 - 2 1 1 - 1 1 1		FR	1
09/10 09/20 09/27 10/11 10/18 10/25 10/29 11/08 11/15 11/23 11/29 12/06 12/13 12/20 01/03 2015 1	at at at at at at	Pittsburgh Buffalo Jacksonville Dallas Indianapolis N.Y. Jets Miami Washington N.Y. Giants Buffalo Denver Philadelphia Houston Tennessee N.Y. Jets Miami	S S S S S S S S S S S S S S S S S S S	5 3 1 7 4 8 4 3 10 5 5 6 8 7	3 2 1 5 4 5 1 1 4 3 3 3 4 5 5 5 4 50	2 1 0 2 0 3 3 2 6 2 2 2 2 3 2 1 2 1 2 1 2 1 2 1 2 1 2 1 2			INT	YDS 0	- - 1 - 2 1 1 - 1 1 1		FR	1
09/10 09/20 09/27 10/11 10/18 10/25 10/29 11/08 11/15 11/23 11/29 12/06 12/13 12/20 01/03 2015 1 01/16	at at at at at at ot	Pittsburgh Buffalo Dallas Indianapolis N.Y. Jets Miami Washington N.Y. Giants Buffalo Denver Philadelphia Houston Tennessee N.Y. Jets Miami S Kansas City	S S S S S S S S S S S S S S S S S S S	5 3 1 7 4 8 4 3 10 5 5 6 8 7 6 82 9	3 2 1 5 4 5 1 1 4 3 3 3 4 4 5 5 5 4 50 5	2 1 0 2 0 3 3 2 6 2 2 2 2 3 2 1 2 2 3 2 4 4 4 4 4 4 4 4 4 4 4 4 4 4 4 4					- - 1 - 2 1 1 1 1 1 1	1		2
09/10 09/20 09/27 10/11 10/18 10/25 10/29 11/08 11/15 11/23 11/29 12/06 12/13 12/20 01/03 2015 1 01/16 01/24	at at at at at fotal	Pittsburgh Buffalo Jacksonville Dallas Indianapolis N.Y. Jets Miami Washington N.Y. Giants Buffalo Denver Philadelphia Houston Tennessee N.Y. Jets Miami s S Kansas City Denver	S S S S S S S S S S S S S S S S S S S	5 3 1 7 4 8 4 3 10 5 5 6 8 7 6 82 9 5	3 2 1 5 4 5 1 1 4 3 3 3 4 5 5 5 4 50 5 3	2 1 0 2 0 3 3 2 6 2 2 2 2 3 2 1 2 2 3 2 4 4 2 1 2 1 2 1 2 1 2 1 2 1 2 1 2 1 2					1 1 1 1 1 1 1 - • • • • • • • • • • • •	1	0	2
09/10 09/20 09/27 10/11 10/18 10/25 10/29 11/08 11/15 11/23 11/29 12/06 12/13 12/20 01/03 2015 1 01/16 01/24	at at at at at fotal	Pittsburgh Buffalo Dallas Indianapolis N.Y. Jets Miami Washington N.Y. Giants Buffalo Denver Philadelphia Houston Tennessee N.Y. Jets Miami S Kansas City	S S S S S S S S S S S S S S S S S S S	5 3 1 7 4 8 4 3 10 5 5 6 8 7 6 82 9	3 2 1 5 4 5 1 1 4 3 3 3 4 4 5 5 5 4 50 5	2 1 0 2 0 3 3 2 6 2 2 2 2 3 2 1 2 2 3 2 4 4 4 4 4 4 4 4 4 4 4 4 4 4 4 4					- - 1 - 2 1 1 1 1 1 1	1		2
09/10 09/20 09/27 10/11 10/18 10/25 10/29 11/08 11/15 11/23 11/29 12/06 12/13 12/20 01/03 2015 1 01/16 01/24	at at at at at fotal	Pittsburgh Buffalo Jacksonville Dallas Indianapolis N.Y. Jets Miami Washington N.Y. Giants Buffalo Denver Philadelphia Houston Tennessee N.Y. Jets Miami s S Kansas City Denver	S S S S S S S S S S S S S S S S S S S	5 3 1 7 4 8 4 3 10 5 5 6 8 7 6 82 9 5	3 2 1 5 4 5 1 1 4 3 3 3 4 5 5 5 4 50 5 3	2 1 0 2 0 3 3 2 6 2 2 2 2 3 2 1 2 2 3 2 4 4 2 1 2 1 2 1 2 1 2 1 2 1 2 1 2 1 2					1 1 1 1 1 1 1 - • • • • • • • • • • • •	1	0	2
09/10 09/20 09/27 10/11 10/18 10/25 10/29 11/08 11/15 11/23 11/29 12/06 12/13 12/20 01/03 2015 I 2015 I 2016	at at at at at fotal	Pittsburgh Buffalo Dallas Indianapolis N.Y. Jets Miami Washington N.Y. Giants Buffalo Denver Philadelphi Houston Tennessee N.Y. Jets Miami S Kansas City Denver Season OPPONENT Arizona	S S S S S S S S S S S S S S S S S S S	5 3 1 7 4 8 8 4 3 10 5 5 6 8 8 7 6 82 9 5 14	3 2 1 5 4 4 5 5 1 1 4 4 3 3 3 4 4 5 5 5 3 8 8 UT 2	2 1 0 2 0 3 3 2 6 2 2 2 2 3 2 1 2 4 2 6					1 1 2 1 1 1 1 1 1 1 2 9	1 - 0	0	1
09/10 09/20 09/27 10/11 10/18 10/25 10/29 11/05 11/23 11/29 12/06 12/13 12/20 01/03 2015 1 01/16 01/24 2015 F 2016 09/11 09/18	at at at at at otal	Pittsburgh Buffalo Dallas Indianapolis N.Y. Jets Miami Washington N.Y. Giants Buffalo Denver Philadelphia Houston Tennessee N.Y. Jets Miami S Kansas City Denver season	S S S S S S S S S S S S S S S S S S S	5 3 1 7 4 8 8 4 3 10 5 5 6 8 8 7 6 8 8 9 5 1 4 1 7 6 7 7 7 7 7 8 7 8 7 8 7 8 7 8 7 8 7 8	3 2 1 5 4 4 5 5 1 1 4 4 3 3 3 4 4 5 5 5 3 8 8 UT 2 6	2 1 0 2 0 3 3 2 6 2 2 2 2 3 2 4 2 6 6 4 2 6 6 6 7 8 7 8 8 8 8 8 8 8 8 8 8 8 8 8 8					1 1 2 1 1 1 1 1 1 1 2 9	1 - 0	0	2 - 2 0
09/10 09/20 09/27 10/11 10/18 10/18 11/15 11/23 11/29 12/06 12/13 12/27 01/03 2015 1 01/16 01/24 2015 F 2016 0 09/11 09/18	at at at at at otal	Pittsburgh Buffalo Dallas Indianapolis N.Y. Jets Miami Washington N.Y. Giants Buffalo Denver Philadelphia Houston Tennessee N.Y. Jets Miami S Kansas City Denver peason OPPONENT Arizona Miami Houston	S S S S S S S S S S S S S S S S S S S	5 3 1 7 4 8 8 4 3 10 5 5 6 6 8 7 6 82 9 5 14 77 5 6 4	3 2 1 5 4 5 5 1 1 4 4 3 3 3 4 4 5 5 5 3 8 8 UTT 2 6 3	2 1 0 2 0 3 3 2 6 6 2 2 2 3 2 4 2 6 6 4 2 6 6 6 6 7 8 7 8 8 8 7 8 8 8 8 8 8 8 8 8					1 1 2 1 1 1 1 1 1 1 2 9	1 - 0	0	2 - 2
09/10 09/20 09/27 10/11 10/18 10/29 11/08 11/15 11/23 11/29 12/06 12/13 12/20 01/03 2015 I 01/16 01/24 2015 I 09/11 09/18 09/22 10/02	at at at at at otal at	Pittsburgh Buffalo Dallas Indianapolis N.Y. Jets Miami Washington N.Y. Giants Buffalo Denver Philadelphia S Kansas City Denver Geason OPPONENT Arizona Miami Houston Buffalo	S S S S S S S S S S S S S S S S S S S	5 3 1 7 4 8 8 4 3 3 10 5 5 6 6 8 7 6 82 9 5 14 77 5 6 4 5	3 2 1 5 4 5 5 1 1 4 4 3 3 3 4 4 5 5 5 3 8 8 UT 2 6 3 1	2 1 0 2 0 3 3 2 2 2 2 2 3 2 2 4 2 6 6 4 2 6 6 6 6 7 8 7 8 8 8 7 8 8 8 8 8 8 8 8 8					1 1 1 1 1 1 1 1 1 1 1 1 1 1 1 1 1 1 1	1 - 0	0	3 3 0
09/10 09/20 09/27 10/11 10/18 10/18 11/15 11/23 11/29 12/06 12/13 12/27 01/03 2015 1 01/16 01/24 2015 F 2016 0 09/11 09/18	at at at at at otal	Pittsburgh Buffalo Dallas Indianapolis N.Y. Jets Miami Washington N.Y. Giants Buffalo Denver Philadelphia Houston Tennessee N.Y. Jets Miami S Kansas City Denver peason OPPONENT Arizona Miami Houston	S S S S S S S S S S S S S S S S S S S	5 3 1 7 4 8 8 4 3 10 5 5 6 6 8 7 6 82 9 5 14 77 5 6 4	3 2 1 5 4 5 5 1 1 4 4 3 3 3 4 4 5 5 5 3 8 8 UTT 2 6 3	2 1 0 2 0 3 3 2 6 6 2 2 2 3 2 4 2 6 6 4 2 6 6 6 6 7 8 7 8 8 8 7 8 8 8 8 8 8 8 8 8					1 1 2 1 1 1 1 1 1 1 2 9	1 - 0	0	2 - 2
09/10 09/20 09/27 10/11 10/18 10/25 10/29 11/08 11/15 11/23 11/29 12/27 01/03 2015 1 00/124 2015 P 2016 09/11 09/18 09/12 10/02 10/09	at at at at at otal at	Pittsburgh Buffalo Dallas Indianapolis N.Y. Jets Miami Washington N.Y. Giants Buffalo Denver Philadelphia Houston Tennessee N.Y. Jets Miami s Kansas City Denver De	S S S S S S S S S S S S S S S S S S S	5 3 1 7 4 8 8 4 4 3 3 10 5 5 6 6 8 7 6 82 9 5 14 77 5 6 6 4 5 5 6	3 2 1 5 4 5 5 1 1 4 4 3 3 3 4 4 5 5 5 3 8 8 UT 2 6 3 1 4	2 1 0 2 0 3 3 2 6 2 2 2 2 3 2 4 2 6 6 6 7 4 2 6 6 6 7 8 7 8 7 8 7 8 7 8 7 8 7 8 7 8 7					1 1 1 1 1 1 1 1 1 1 1 1 1 1 1 1 1 1 1	1 - 0	0	3 3 0
09/10 09/20 09/27 09/27 10/11 10/18 10/25 10/29 11/08 11/23 11/29 12/06 12/13 11/27 01/03 2015 I 01/16 09/12 2016 I 09/11 09/18 09/22 10/02 10/09 10/09 10/03 10/30	at at at at fotal at	Pittsburgh Buffalo Buffalo Dallas Indianapolis NY, Jets Miami Washington NY, Giants Buffalo Denver Philadelphia Houston Tennessee NY, Jets Miami S Care Miami S OPPOMENT Arizona Miami Houston Buffalo Cincinnati Pittsburgh Buffalo	S S S S S S S S S S S S S S S S S S S	5 3 1 7 4 8 4 3 10 5 5 6 8 8 7 6 8 2 9 5 14 7 5 6 6 4 5 5 10 5	3 2 1 5 4 5 5 1 1 4 4 3 3 3 4 4 5 5 5 3 8 8 UT 2 6 6 3 1 4 4 2 6 4	2 1 0 2 0 3 3 2 6 2 2 2 3 2 4 2 6 6 7 4 2 6 6 6 7 6 7 7 8 7 8 7 8 7 8 7 8 7 8 7 8					1 1 1 1 1 1 1 1 1 1 1 1 1 1 1 1 1 1 1	1 - 0	0	3
09/10 09/20 09/27 09/27 10/11 10/18 10/25 10/29 11/08 11/23 11/29 12/06 12/13 11/29 12/07 01/03 2015 1 00/16 09/11 09/18 09/12 10/02 10/09 10/16 10/16 10/18	at a	Pittsburgh Buffalo Dallas Indianapolis N.Y. Jets Miami Washington N.Y. Giants Buffalo Denver Philadelphia Houston Tennessee N.Y. Jets Miami S Kansas City Denver season OPPONENT Arizona Miami Houston Buffalo Cincinnati Pittsburgh Buffalo Ciceveland Cincinnati Pittsburgh Buffalo Seattle	S S S S S S S S S S S S S S S S S S S	5 3 1 7 4 8 4 3 10 5 5 6 8 8 7 6 8 2 9 5 14 7 5 6 6 4 5 6 5 10 5 6	3 2 1 5 4 5 5 1 1 4 4 3 3 3 4 4 5 5 5 3 8 UT 2 6 3 1 1 4 2 6 4 5	2 1 0 2 0 3 3 2 6 2 2 2 3 2 4 2 6 6 4 2 6 6 7 1 1 1 1 1 1 1 1 1 1 1 1 1 1 1 1 1	0.00 5 	0.0 0.0 7DS			1 1 1 1 1 1 1 1 1 1 1 1 1 1 1 1 1 1 1	1 - 0	0	3
09/10 09/20 09/27 09/27 10/11 10/11 10/11 10/13 10/25 10/29 11/23 11/29 12/06 12/27 01/03 12/27 01/03 01/16 01/24 2015 I 09/12 09/11 09/18 09/22 10/09 10/16 10/23 10/23 11/23 11/20	at a	Pittsburgh Buffalo Dallas Indianapolis N.Y. Jets Miami Washington N.Y. Giants Buffalo Denver Philadelphia Houston Tennessee N.Y. Jets Miami S Kansas City Denver Season OPPONENT Arizona Miami Houston Buffalo Cleveland Cincinnati Pittsburgh Buffalo Seattle San Francisco	S S S S S S S S S S S S S S S S S S S	5 3 1 7 4 8 4 3 10 5 5 6 6 8 7 6 82 9 5 14 77 5 6 6 4 5 6 6 5 10 5 6 8	3 2 1 5 4 5 5 1 1 1 4 4 3 3 3 4 4 5 5 5 5 8 8 UT 2 6 6 3 1 1 4 2 6 6 4 4 5 6 6	2 1 0 2 0 3 3 2 6 2 2 2 3 2 4 2 6 6 4 2 6 6 7 1 1 1 1 1 1 1 1 1 1 1 1 1 1 1 1 1					1 1 1 1 1 1 1 1 1 1 1 1 1 1 1 1 1 1 1	1 - 0	0	3
09/10 09/20 09/27 10/11 10/18 10/25 10/29 11/15 11/23 11/29 12/06 12/27 01/03 2016 1 00/15 00/16 00/16 00/16 00/16 00/16 10/24 10/06 10/06 10/03 11/20 11/20 11/20 11/20 11/20 11/20 11/20 11/20 11/20 11/20 11/20 11/20 11/20 11/20	at a	Pittsburgh Buffalo Dallas Indianapolis N.Y. Jets Miami Washington N.Y. Giants Buffalo Denver Philadelphia Houston Tennessee N.Y. Jets Miami S Kansas City Denver Season OPPONENT Arizona Miami Houston Cleveland Cinclinati Pittsburgh Buffalo Seattle San Francisco N.Y. Jets	S S S S S S S S S S S S S S S S S S S	5 3 1 7 4 8 4 3 10 5 5 6 6 8 7 6 8 2 9 5 14 77 5 6 6 4 5 6 6 5 10 5 6 8 5	3 2 1 5 4 5 5 1 1 4 4 3 3 3 4 4 5 5 5 5 8 8 UT 2 6 6 3 3 1 4 2 6 6 4 5 6 6 1	2 1 0 2 0 3 3 2 6 2 2 2 3 2 1 2 2 6 6 6 7 4 3 3 0 1 4 4 2 3 3 4 4 1 1 2 2 4 4	0.00 5 	0.0 0.0 7DS			1 1 1 1 1 1 1 1 1 1 1 1 1 1 1 1 1 1 1	1 - 0	0	3
09/10 09/20 09/27 09/27 10/11 10/11 10/11 10/13 10/25 10/29 11/23 11/29 12/06 12/27 01/03 12/27 01/03 01/16 01/24 2015 I 09/12 09/11 09/18 09/22 10/09 10/16 10/23 10/23 11/23 11/20	at a	Pittsburgh Buffalo Jacksonville Dallas Indianapolis N.Y. Jets Miami Washington N.Y. Giants Buffalo Denver Philadelphia Houston Tennessee N.Y. Jets Miami S Comparis Miami Houston Denver Season OPPONENT Arizona Miami Houston Buffalo Clcleveland Cincinnati Pittsburgh Buffalo Seattle San Francisco Seattle San Francisco N.Y. Jets Los Angeles	S S S S S S S S S S S S S S S S S S S	5 3 1 7 4 8 4 3 10 5 5 6 6 8 7 6 82 9 5 14 77 5 6 6 4 5 6 6 5 10 5 6 8	3 2 1 5 4 5 5 1 1 1 4 4 3 3 3 4 4 5 5 5 5 8 8 UT 2 6 6 3 1 1 4 2 6 6 4 4 5 6 6	2 1 0 2 0 3 3 2 6 2 2 2 3 2 4 2 6 6 4 2 6 6 7 1 1 1 1 1 1 1 1 1 1 1 1 1 1 1 1 1	0.00 5 	0.0 0.0 7DS			1 1 1 1 1 1 1 1 1 1 1 1 1 1 1 1 1 1 1	1 - 0	0	3
09/10 09/20 09/20 10/21 10/11 10/18 10/25 10/29 11/08 11/15 11/23 11/29 11/20 12/27 2015 I 09/11 09/12 2015 I 09/11 10/16 10/12 10/09 11/03 10/16 10/12 10/09 11/13 11/13 11/12 11/20 11/20	at a	Pittsburgh Buffalo Dallas Indianapolis N.Y. Jets Miami Washington N.Y. Giants Buffalo Denver Philadelphia Houston Tennessee N.Y. Jets Miami S Kansas City Denver Season OPPONENT Arizona Miami Houston Cleveland Cinclinati Pittsburgh Buffalo Seattle San Francisco N.Y. Jets	S S S S S S S S S S S S S S S S S S S	5 3 1 7 4 8 4 4 3 10 5 5 6 6 8 7 6 82 9 5 14 77 5 6 6 4 5 6 5 5 6 8 5 4	3 2 1 5 4 4 5 5 1 1 4 4 3 3 3 4 4 5 5 5 3 8 8 UT 2 6 6 4 5 6 6 4 5 6 6 1 0	2 1 0 2 0 3 3 2 6 2 2 2 3 2 1 2 2 6 6 6 7 4 3 3 0 1 4 4 2 3 3 4 4 1 1 2 2 4 4 4	0.00 5 	0.0 0.0 7DS			1 1 1 1 1 1 1 1 1 1 1 1 1 1 1 1 1 1 1	1 - 0	0	3

2016	at	Miami	S	3	1	2	-	-	-		-	-	-	-
	Гota	ls	16/16		48	39	1.0	12.0	1	4	3	0	0	4
01/14		Houston	S	4	1	3	-		-	-	-	-	-	2
01/22		Pittsburgh	S	5	1	4	-			-		-	-	1
02/05		Atlanta	S	5	4	1	. :		-	-	2		-	1
2016	Post	season	3/3	14	6	8	0.0	0.0	0	0	2	0	0	4
2017		OPPONENT	P/S	П	UT	Α		YDS	INT					SPI
09/07		Kansas City	S	2	2	0	-	-	-	-	-	-	-	1
09/17	at	New Orleans	S	8	7	1	-	-		-	1	-	-	-
09/24		Houston	p	2	2	0	-	-		-	-	-	-	-
10/01		Carolina	S	6	5	1	-	-		-	-	-	-	1
10/05		Tampa Bay	S	3	2	1	-	-		-	3	-	-	-
10/15	at	N.Y. Jets	p	5	4	1	-	-	-	-	-	-	-	1
10/22		Atlanta	p	5	4	1	-	-		-	-	-	-	1
10/29		L.A. Chargers	p	2	1	1	-	-	-	-	-	-	-	-
11/12	at	Denver	p	4	4	0	-	-	1	30	1	-	-	-
11/19	at	0akland	S	9	8	1	-	-	-	-	-	-	1	
11/26		Miami	S	9	8	1	-	-	-	-	-	-	1	1
12/03	at	Buffalo	S	4	4	0	-	-	-		-	-	-	-
12/11	at	Miami	S	7	6	1	-	-	-	-	1	-	-	
12/17	at	Pittsburgh	S	4	4	0	-	-	-	-	1	-	-	1
12/24		Buffalo	S	6	4	2	-	-	-	-	2	-	-	-
12/31		N.Y. Jets	S	2	2	0	-	-		-	-	-	-	-
2017 1	ota	-	16/11		67			0.0	1	30	9	0	2	6
01/13		Tennessee	S	4	2	2	-	-	-	-	-	-	-	1
01/21		Jacksonville	S	7	5	2	-	-	-	-	-	-	-	-
		Philadelphia	S	9	6	3	-					-	-	1
				-	-	_			-					
	ost	season	3/3	20	13	_	0.0	0.0	0	0	0	0	0	2
2018	ost	OPPONENT	3/3 P/S	20 TT	13 <i>UT</i>	7 A	0.0	0.0	_	0	_		0	
2017 F 2018 09/09		OPPONENT Houston	3/3 P/S S	20 17 4	13 UT 3	7 A 1	0.0 S		_	0	_		0	
2017 F 2018 09/09 09/16	at	OPPONENT Houston Jacksonville	3/3 P/S	20 TT	13 <i>UT</i>	7 A	0.0 S	YDS	_	0 YDS	PD	FF	0 FR	SP1
2017 F 2018 09/09 09/16 09/23	at	OPPONENT Houston Jacksonville Detroit	3/3 P/S S	77 4 3	13 UT 3 3	7 A 1 0	0.0 S	YDS	_	0 YDS	PD -	FF	O FR	SPI
2017 I 2018 09/09 09/16 09/23 09/30	at	OPPONENT Houston Jacksonville Detroit Miami	3/3 P/S S S	77 4 3	13 UT 3 3	7 A 1 0	S - nacti	YDS ve	INT	O YDS - -	PD -	FF	0 FR -	SP1
2017 I 2018 09/09 09/16 09/23 09/30 10/04	at	OPPONENT Houston Jacksonville Detroit Miami Indianapolis	P/S S S S	77 4 3 4 11	13 UT 3 3 1 3	7 A 1 0 3 8	0.0 S	YDS	_	O YDS - -	PD -	FF	FR -	SP1 - -
2017 I 2018 09/09 09/16 09/23 09/30 10/04	at	OPPONENT Houston Jacksonville Detroit Miami	3/3 P/S S S S S	77 4 3 4 11 2	13 UT 3 3 1 3 2	7 A 1 0 3 8 0	S - nacti	YDS ve	INT	O YDS - -	PD 1	FF -	0 FR -	SP1
2017 F 2018 09/09 09/16 09/23 09/30 10/04 10/14 10/21	at at	OPPONENT Houston Jacksonville Detroit Miami Indianapolis Kansas City Chicago	P/S S S S S S	77 4 3 4 11 2 7	13 UT 3 3 1 3 2 7	7 A 1 0 3 8 0 0	0.0 s - nacti - 0.5	YDS ve - 5.0	INT 1	0 YDS - - 2	PD 1 - 1	FF .	FR	SP1
2017 I 2018 09/09 09/16 09/23 09/30 10/04 10/14 10/21 10/29	at at	OPPONENT Houston Jacksonville Detroit Miami Indianapolis Kansas City Chicago Buffalo	3/3 P/S S S S S S S S S S S S S S S S S S S	77 4 3 4 11 2 7 5	13 UT 3 3 1 3 2 7 5	7 A 1 1 0 3 8 0 0 0 0 0	0.0 s - nacti - 0.5	YDS ve - 5.0	INT 1	0 YDS - - - 2	PD 1	FF -	0 FR - -	SP1
2017 I 2018 09/09 09/16 09/23 09/30 10/04 10/14 10/21 10/29	at at	OPPONENT Houston Jacksonville Detroit Miami Indianapolis Kansas City Chicago	3/3 P/S S S S S S S S S S S S S S S S S S S	77 4 3 4 11 2 7	13 UT 3 3 1 3 2 7 5 3	7 A 1 1 0 0 3 8 0 0 0 0 3 3	0.0 s - nacti - 0.5	YDS ve - 5.0	INT 1	0 YDS - - - 2	PD 1 - 1	FF .	FR	SP1
2017 I 2018 09/09 09/16 09/23 09/30 10/04 10/14 10/21 10/29 11/04 11/11	at at	OPPONENT Houston Jacksonville Detroit Miami Indianapolis Kansas City Chicago Buffalo Green Bay Tennessee	3/3 P/S S S S S S S S S S S S S S S S S S S	77 4 3 4 11 2 7 5 6 4 4	13 UT 3 3 1 3 2 7 5 3 2	7 A 1 0 3 8 0 0 0 0 3 2	0.0 s - nacti - 0.5 -	<i>YDS</i> ve - 5.0 -	INT 1	0 YDS - - 2 -	PD 1 - 1 1 1	FF	0 FR - - - 1	SP1
2017 I 2018 09/09 09/16 09/23 09/30 10/04 10/14 10/21 10/29 11/04 11/11 11/25	at at at	OPPONENT Houston Jacksonville Detroit Miami Indianapolis Kansas City Chicago Buffalo Green Bay Tennessee N.Y. Jets	3/3 P/S S S S S S S S S S S S S S S S S S S	77 4 3 4 11 2 7 5 6 4 13	13 3 3 1 3 2 7 5 3 2 7	7 A 1 0 3 8 0 0 0 0 3 2 6	0.0 s - - nactii - 0.5 - -	<i>YDS</i> ve - 5.0 -	INT 1	0 YDS - - 2 -	PD 1 - 1 - 1 - 1	FF	FR 1 1	SP1
2017 F 2018 09/09 09/16 09/23 09/30 10/04 10/14 10/21 11/04 11/11 11/25 12/02	at at at at	OPPONENT Houston Jacksonville Detroit Miami Indianapolis Kansas City Chicago Buffalo Green Bay Tennessee	3/3 P/S S S S S S S S S S S S S S S S S S S	20 77 4 3 4 11 2 7 5 6 4 13 3	13 3 3 1 3 2 7 5 3 2 7 2	7 A 1 0 0 3 8 8 0 0 0 3 3 2 6 6 1 1	0.0 s - - nactii - 0.5 - -	<i>YDS</i> ve - 5.0 -	INT 1	0 YDS - - 2 -	PD 1 - 1 - 1 - 1	FF	0 FR 1	SP1
2017 I 2018 09/09 09/16 09/23 09/30 10/04 10/14 10/21 11/02 11/04 11/11 11/25 12/02	at at at at	OPPONENT Houston Jacksonville Detroit Miami Indianapolis Kansas City Chicago Buffalo Green Bay Tennessee N.Y. Jets	7/3 P/S S S S S S S S S S S	20 77 4 3 4 11 2 7 5 6 4 13 3 4	13 UT 3 3 1 3 2 7 5 3 2 7 2 2 2	7 A 1 0 3 8 8 0 0 0 3 2 6 1 1 2	0.0 s 	<i>YDS</i> ve - 5.0 -		0 YDS - - 2 - -	PD 1 1 - 1 1	FF	0 FR	SP1
2017 I 2018 09/09 09/16 09/23 09/30 10/04 10/14 10/21 11/02 11/04 11/11 11/25 12/02	at at at at	OPPONENT Houston Jacksonville Detroit Miami Indianapolis Kansas City Chicago Buffalo Green Bay Tennessee N.Y. Jets Minnesota	3/3 P/S S S S S S S S S S S S S	77 4 3 4 11 2 7 5 6 4 4 13 3 4 6	13 UT 3 3 1 3 2 7 5 3 2 7 2 2 5	7 A 1 1 0 1 3 8 8 0 0 0 0 3 2 6 1 2 1 1	0.0 s nactii	<i>YDS</i> ve - 5.0 -		0 YDS - - 2 - - -	PD 1 1	FF	0 FR 1 1	SP1 - -
2017 I 2018	at at at at at at	OPPONENT Houston Jacksonville Detroit Miami Indianapolis Kansas City Chicago Buffalo Green Bay Tennessee N.Y. Jets Minnesota Miami	7/3 P/S S S S S S S S S S S	20 77 4 3 4 11 2 7 5 6 4 13 3 4	13 UT 3 3 1 3 2 7 5 3 2 7 2 2 2	7 A 1 0 3 8 8 0 0 0 3 2 6 1 1 2	0.0 s	<i>YDS</i> ve - 5.0 -	INT	0 YDS - - 2 - - - -	PD 1 1 - 1 1	FF	0 FR	SP1
2017 I 2018 09/09 09/16 09/23 09/30 10/04 10/14 10/21 10/29 11/04 11/11 11/25 12/02 12/09 12/16	at at at at at at	OPPONENT Houston Jacksonville Detroit Miami Indianapolis Kansas City Chicago Buffalo Green Bay Tennessee N.Y. Jets Minnesota Miami Pittsburgh	3/3 P/S S S S S S S S S S S S S	77 4 3 4 11 2 7 5 6 4 4 13 3 4 6 6 7 2	13 3 3 1 3 2 7 5 3 2 7 2 2 5 5 1	77 A 1 0 0 3 3 8 8 0 0 0 0 3 3 2 6 6 1 1 2 1 1	0.0 s 	<i>YDS</i> ve - 5.0 -	INT	0 YDS - 2 - - - - - -	PD - 1 1 1	FF	0 FR	<i>SP1</i> 2 1
2017 I 2018 09/09 09/16 09/23 09/30 10/04 10/14 10/21 10/29 11/04 11/11 11/25 12/02 12/09 12/16 12/23	at at at at at at	OPPONENT Houston Jacksonville Detroit Miami Indianapolis Kansas City Chicago Buffalo Green Bay Tennessee N.Y. Jets Minnesota Miami Pittsburgh Buffalo N.Y. Jets	3/3 P/S S S S S S S S S S S S S	77 4 3 4 11 2 7 5 6 4 4 13 3 4 6 6 7 2	13 3 3 1 3 2 7 5 3 2 7 2 2 2 5 5 5	7 A 1 0 3 8 0 0 0 0 3 2 6 1 2 1 2 1 3	0.0 s 	YDS	INT	0 YDS - 2 - - - - -	PD 1 1 1	FF	0 FR	SP1
2017 I 2018 09/09 09/16 09/23 09/30 10/04 10/14 10/21 11/04 11/11 11/25 12/02 12/09 12/16 12/23 12/30	at at at at at at	OPPONENT Houston Jacksonville Detroit Miami Indianapolis Kansas City Chicago Buffalo Green Bay Tennessee N.Y. Jets Minnesota Miami N.Y. Jets LA. Chargers L.A. Chargers	3/3 P/S S S S S S S S S S S S S S S S S S S	20 77 4 3 4 11 2 7 5 6 4 13 3 4 6 7 2 81 6	13 3 3 1 3 2 7 5 3 2 7 2 2 2 5 5 5 1 1 4	7 A 1 0 3 8 0 0 0 3 2 6 1 2 1 2 1 2 2 1 2 2 2 2 2 2 2 2 2 2	0.0 s 	YDS	INT	0 YDS - 2 - - - - - -	PD - 1 1 1	FF	0 FR	<i>SP1</i>
2017 II 2018 09/09 09/16 09/23 09/30 10/04 10/14 10/21 11/02 11/04 11/11 11/25 12/02 12/09 12/16 12/23 12/30 01/13 01/20	at at at at at	OPPONENT Houston Jacksonville Detroit Miami Indianapolis Kansas City Chicago Buffalo Green Bay Tennessee N.Y. Jets Minnesota Miami Pittsburgh Buffalo N.Y. Jets Is L.A. Chargers Kansas City	3/3 P/S S S S S S S S S S S S S S	20 77 4 3 4 11 2 7 5 6 4 13 3 4 6 7 2 81 6 2	13 3 3 1 3 2 7 5 3 2 7 2 2 2 5 5 5 1 1 4 1 1	7 A 1 0 0 0 0 3 8 0 0 0 0 3 2 6 6 1 2 1 2 1 3 3 0 2 1	0.0 s 	YDS	INT	0 YDS - 2 - - - - - -	PD 1 1 1 3 3	FF	0 FR	<i>SP1</i> 2 1 3 1
2017 F 2018 09/09 09/16 09/23 09/30 10/04 10/14 10/21 11/029 11/04 11/11 11/25 12/02 12/09 12/16 12/23 12/30 2018 1	at at at at at	OPPONENT Houston Jacksonville Detroit Miami Indianapolis Kansas City Chicago Buffalo Green Bay Tennessee N.Y. Jets Minnesota Miami N.Y. Jets LA. Chargers L.A. Chargers	3/3 P/S S S S S S S S S S S S S S S S S S S	20 77 4 3 4 11 2 7 5 6 4 13 3 4 6 7 2 81 6	13 3 3 1 3 2 7 5 3 2 7 2 2 2 5 5 5 1 1 4	7 A 1 0 3 8 0 0 0 3 2 6 1 2 1 2 1 2 2 1 2 2 2 2 2 2 2 2 2 2	0.0 s nacti	7DS	INT	9 YDS	PD 1 1 1 3 3	FF	0 FR	<i>SP1</i> 2 1 3 3 1



JAMIE **COLLINS SR.**

58 | LINEBACKER

HT: 6-3 | WT: 255 | Born: 10/20/1989 | Exp. (NFL/Patriots): 7/5

GP/GS (Playoffs): 96/86 (8/7) | **Acq:** FA-19

College: Southern Mississippi | Hometown: McCall Creek, Miss.



CAREER TRANSACTIONS

Jamie Collins Sr. was signed by the New England Patriots as a free agent on May 16, 2019 ... Originally drafted by New England in the second round (52nd overall) of the 2013 NFL Draft. ... Traded by New England to Cleveland in exchange for a 2017 third-round draft pick (10/31/16) ... Released by Cleveland (3/6/19).

SEASONAL REVIEWS 2019 (16/15, 1/0)

- Started at linebacker in his return to a Patriot uniform after spending the last three seasons in Cleveland and finished with six total tackles in the season-opening victory vs. Pittsburgh (9/8).
- Was a dominant performer in a starting role at linebacker with five tackles, a half-sack of QB Ryan Fitzpatrick, two passes defensed and his first career two-interception game in the win at Miami (9/15). Collins first returned a 69yard interception for a touchdown in the fourth quarter for his first career pick-six and added his second interception on the final play of the game. The pick-sick was his second career touchdown.
- Finished with a team-high seven tackles, a pass defensed and added two sacks for 11 yards lost during the win vs. N.Y. Jets (9/22). It was the third multi-sack game of his career.
- Was a force on defense, finishing with four tackles, a sack for a 7-yard loss, a pass defensed and the game-sealing interception of QB Matt Barkley in the win at Buffalo (9/29). His interception came on Buffalo's final offensive possession with a one-score lead following a quarterback hit from LB Kyle Van Noy that popped the ball in the air. His three interceptions on the year are a single-season career high.
- Started and finished with four tackles, a sack for a 13-yard loss, a forced fumble and a recovery of another fumble in the victory at Washington (10/6).
- Started and contributed with three tackles and a forced fumble that was recovered by LB Kyle Van Noy and returned 22 yards for a touchdown to give New England a two-score lead in the win vs. the New York Giants (10/10).
- · Made one tackle in the win at the New York Jets (10/21).
- Started and made a season-best 13 tackles in the win vs. Cleveland (10/27). Also recorded two quarterback hits and 11/2 sacks and set a career-best with six sacks on the season when he combined with DL Adam Butler on a fourth quarter sack.
- · Made four tackles in the loss at Baltimore (11/3).
- Started at linebacker and recorded one pass defensed in the win at Philadelphia (11/17).

EXTRA POINTS

 The road to the NFL was anything but easy for linebacker and 2013 second-round draft pick Jamie Collins. The youngest of five siblings growing up in Quentin, Miss., Collins lost both of his parents when he was six years old and was raised by one of his sisters. Collins turned to football as an outlet to help him through the tough times.

"It means a lot. It's my living," Collins told the Boston Herald. "It kept me on track." Collins' resiliency in dealing with adversity has made a lasting impact on fellow Mississippi native and former Patriots teammate Stevan Ridley, who grew up 30 miles west of Meadville in Natchez, Miss., and got to know Collins through a family friend.

"What I've known about him, he really has been a strong person," Ridley told the *Herald*. "Anybody that's gone through the things that he's gone through and still finds a way to be successful on the football field, you have to be mentally tough. That's what he's kind of done as a teammate here. He's come in here and accepted his role and done a pretty good job as a rookie."

- Led the team with 10 tackles in the win vs. Dallas (11/24).
 His 10 tackles marked the 17th time he has recorded double-digit tackles in his career and the second time during the 2019 season. Also forced one fumble that was recovered by Dallas.
- Started at linebacker and registered three tackles in the loss at Houston (12/1).
- Recorded seven tackles on defense and one on special teams, with one tackle for loss and one pass defensed in the loss vs. Kansas City (12/8).
- Started at linebacker and registered five tackles with one pass defensed in the win at Cincinnati (12/15).
- Started and made six tackles with one tackle for loss in the win vs. Buffalo (12/21).
- Started at linebacker and made six tackles with one sack for a six-vard loss in the loss vs. Miami (12/29).
- Provided contributions on defense, recording four tackles and a quarterback hit in the AFC Wild Card loss vs. Tennessee (1/4).

2018 (16/16 - CLEVELAND)

- Started all 16 games and totaled 104 tackles, four sacks, one forced fumble, one fumble recovery, one interception and four passes defensed.
- · Posted a season-high 12 tackles and made one sack vs.

Baltimore (10/7).

 Tallied his second double-digit tackle performance of the season and forced one fumble at Pittsburgh (10/28).

2017 (6/6 - CLEVELAND)

- Started all six games he played in and finished with 31 tackles, one sack, one forced fumble, one interception and one pass defensed before being placed on injured reserve on Nov. 13.
- Was inactive due to injury at Indianapolis (9/24), vs. Cincinnati (10/1) and vs. N.Y. Jets (10/8).
- · Made a season-high eight tackles at Houston (10/15).

2016 (8/8 - CLEVELAND)

- Started all eight games with the Browns and totaled 69 tackles, two sacks and one forced fumble.
- Tallied a single-game career-high 15 tackles and made one sack vs. Cincinnati (12/11).

2016 (7/6 - NEW ENGLAND)

- Appeared in seven games with New England with six starts and logged 43 tackles, two interceptions, one sack and one forced fumble before being traded to Cleveland on Oct. 31.
- Posted 14 tackles, one interception returned for 18 yards and one pass defensed vs. Houston (9/27).
- · Was inactive due to injury vs. Cincinnati (10/16).

2015 (12/12, 2/2)

- Earned his first career Pro Bowl selection and was named to the Associated Press All Pro: Second Team.
- Started all 12 regular-season games he played and led the defense with 90 tackles. Set career highs with 5½ sacks and five forced fumbles, which tied for the team's single-season record. Also had an interception, returned a fumble for his first career touchdown and blocked an extra point.
- Started both playoff games and collected 14 tackles and two sacks.
- · Missed four games due to illness.
- Recorded a single-game career high 2½ sacks and forced a fumble in the win at Buffalo (9/20). In addition to his sacks, totaled a season-high tying 11 tackles and one forced fumble.
- Recorded six tackles and one pass defensed in the win at Indianapolis (10/18). Also contributed on special teams, leaping over Colts snapper Matt Overton and guard Todd Herremans to block an extra point on the last Indianapolis drive of the game. The play marks the second blocked kick of Collins' career and the first Patriots blocked extra point attempt since Vince Wilfork blocked a PAT at Oakland (12/14/08).
- Led the team with 11 tackles and added a 12-yard sack vs. N.Y. Jets (10/25).
- Returned to action after missing four games vs. Philadelphia (12/6) and recorded 11 tackles, broke up one pass and forced an Eagles fumble.
- Recorded eight tackles, one pass defensed, sacked Marcus Mariota and picked off Zach Mettenberger and returned it for 51 yards vs. Tennessee (12/20). The turnover led to a Patriots field goal.
- · Recorded eight tackles and recovered a Jets fumble and

- returned it 14 yards for the first touchdown of his career at N.Y. Jets (12/27). Also forced his fifth fumble of the season.
- Recorded eight tackles and sacked Peyton Manning twice for a total of 25 yards in the AFC Championship at Denver (1/24).

2014 (15/15, 3/3)

- Started all 15 regular-season games he played in and finished with a team-high 109 tackles, four sacks, two interceptions, three passes defensed, four forced fumbles, two fumble recoveries and one special teams tackle.
- Started all three playoff games and led the defense with 23 tackles, one interception and three passes defensed.
- · Was inactive at Minnesota (9/14) due to injury.
- Led the team with four double-digit tackle performances in the regular season.
- Started at linebacker in the season opener at Miami (9/7), recording eight tackles and one pass defensed. Also forced a first-quarter fumble in Dolphins territory that was recovered by Jerod Mayo and led to a Patriots field goal.
- Started at linebacker and posted three tackles vs. Cincinnati (10/5). Recovered a fumble forced by Darrelle Revis in the second quarter, leading to a Patriots field goal.
- Recorded his first career regular-season interception at Buffalo (10/12), which led to a Patriots touchdown. Also made four tackles
- Tied for the team high with 13 tackles in the win vs. N.Y. Jets (10/16).
- Led the defense with 10 tackles in the win vs. Chicago (10/26).
- Played every defensive snap in the win vs. Denver (11/2), leading the team with 10 tackles.
- Played every defensive snap at Green Bay (11/30), finishing with a game-high 13 tackles and his first career regular-season sack, forcing a fumble recovered by the Packers
- Played every defensive snap and wore the green dot communication device for the first time in his NFL career in place of injured Dont'a Hightower in the win at San Diego (12/7), finishing with a game-high nine tackles and two sacks. It was his first career two-sack game.
- Blocked a Caleb Sturgis 41-yard field goal attempt that was returned 62 yards for a touchdown by Kyle Arrington in the win vs. Miami (12/14). Also played every defensive snap, finishing with five tackles.
- Played every defensive snap, posted eight tackles and recorded his second career regular-season interception when he picked off Geno Smith in the third quarter of the win at N.Y. Jets (12/21).
- Posted five tackles and forced and recovered a fumble on a 6-yard sack vs. Buffalo (12/28).
- Led the team with 11 tackles in the AFC Divisional win vs. Baltimore (1/10) and defensed two passes.
- Led the team with four tackles in the AFC Championship win vs. Indianapolis (1/18) and intercepted Andrew Luck

HONORS & AWARDS

2015: Pro Bowl, Associated Press All-Pro: Second Team

- and returned it 25 yards. It was his second career postseason pick, both of which came off Luck.
- Started at linebacker and played every defensive snap in the Super Bowl XLIX win vs. Seattle (2/1), finishing with a team-high eight tackles.

2013 (16/8, 2/2)

- Appeared in all 16 regular-season games, starting eight and finished with 38 tackles, four passes defensed, one fumble recovery on special teams and 11 special teams tackles.
- Started both playoff contests and compiled 13 tackles, one sack, one interception and defensed two passes.
- Moved into starting linebacker role after Jerod Mayo was placed on injured reserve midseason.
- Played in his first NFL game, appearing mostly on special teams, at Buffalo (9/8).
- Made two special teams tackles and recovered his first career fumble vs. New Orleans (10/13). Collins jumped on the loose ball during the kickoff on the final play of the game to seal the win for the Patriots.
- Made his first career start at linebacker at N.Y. Jets (10/20) and registered five tackles on defense and one special teams tackle.
- Started at linebacker and registered a career-high nine tackles vs. Denver (11/24).
- Started in his first playoff game vs. Indianapolis (1/11) and registered six tackles, his first career sack and a his first career interception and returned it 20 yards to set up a Patriots touchdown.

COLLEGE

- · His 21 career sacks are the fifth-best total in school history.
- Collins appeared in 52 games for Southern Mississippi, starting 34 contests.
- Recorded 314 tackles (196 solos) with 21 sacks for minus 150 yards, 45 stops for losses totaling 226 yards and 15 quarterback pressures.
- Forced seven fumbles and recovered three others, as he returned two for a total of 29 yards, including a 16-yard touchdown.
- Registered three interceptions, returning two for touchdowns and had 18 passes defensed.
- Began his collegiate career playing 13 games at safety as a freshman, before converting to linebacker.

PERSONAL

- Attended Franklin County (Miss.) High School, where he first played as a quarterback, receiver and safety before concluding his career as a quarterback and outside linebacker.
- Majored in interdisciplinary studies, with an emphasis in industrial engineering technology.
- · Has a son, Jamie Collins, Jr.

JAMIE COLLINS SR. **STATISTICS**

POS: LB HT: 6-3 WT: 255 LBS YEAR: 7TH ACQ: FA-19 COLLEGE: SOUTHERN MISSISSIPPI BORN: 10/20/89

REGULAR SEASON DEFENSIVE STATISTICS

				1	TACK	LES			I	NTERC	EPTIC	NS		- 1	MISC	ELLAN	EOUS	5
Year	Team	G/S	TT	UT	Α	S	YDS	NO	YDS	AVG	LG	TD	PD	FF	FR	YDS	TD .	SPT
2013	Patriots	16/8	38	22	16	0.0	0.0	0	0	0.0	0	0	4	0	1	0	0	11
2014	Patriots	15/15	115	74	41	4.0	30.0	2	0	0.0	0	0	3	4	2	3	0	1
2015	Patriots	12/12	89	51	38	5.5	32.5	1	51	51.0	51	0	6	5	1	14t	1	0
2016	Patriots	6/6	43	31	12	1.0	8.0	2	31	15.5	18	0	3	1	0	0	0	0
2016	Browns	7/6	69	48	21	2.0	17.0	0	0	0.0	0	0	0	1	0	0	0	0
2017	Browns	6/6	31	21	10	1.0	7.0	1	0	0.0	0	0	3	1	0	0	0	0
2018	Browns	16/16	104	73	31	4.0	17.0	1	0	0.0	0	0	4	1	1	0	0	0
2019	Patriots	16/15	83	56	26	7.0	54.5	3	85	28.3	69t	1	7	3	1	0	0	1
Totals -	– 7 Years	96/86	573	377	195	24.5	166.0	10	167	16.7	69t	1	30	16	6	17	1	13

Additional Statistics: 1 Special Teams Fumble Recovery vs. New Orleans (10/13/13); 1 Blocked FG Attempt vs. Miami (12/14/14); 1 Blocked PAT at Indianapolis (10/18/15).

POSTSEASON DEFENSIVE STATISTICS

				T	4CKL	.ES			1	NTERC	EPTIC	NS		- 1	MISC	ELLAN	EOU:	S
Year	Team	G/S	TT	UT	Α	S	YDS	NO	YDS	AVG	LG	TD	PD	FF	FR	YDS	TD	SPT
2013	Patriots	2/2	13	9	4	1.0	8.0	1	20	20.0	20	0	2	0	0	0	0	0
2014	Patriots	3/3	23	17	6	0.0	0.0	1	25	25.0	25	0	3	0	0	0	0	0
2015	Patriots	2/2	14	8	6	2.0	25.0	0	0	0.0	0	0	0	0	0	0	0	0
2019	Patriots	1/0	4	2	2	0.0	0.0	0	0	0.0	0	0	0	0	0	0	0	0
Totals -	- 4 Years	8/7	54	36	18	3.0	33.0	2	45	22.5	25	0	5	0	0	0	0	0



BYRON **COWART**

🤝 **99** | DEFENSIVE LINE

HT: 6-3 | WT: 300 | Born: 5/20/1996 Exp. (NFL/Patriots): Rookie |

GP/GS (Playoffs): 5/0 (0/0) | **Acq:** D5a-19 (159th) **College:** Maryland | **Hometown:** Tampa, Fla.

PRONOUNCED COW-ert

CAREER TRANSACTIONS

Byron Cowart was drafted by the New England Patriots in the fifth round (159th overall) of the 2019 NFL Draft.

SEASONAL REVIEWS

2019 (5/0, 0/0)

- Made his NFL debut in a reserve role on the defensive line and finished with one tackle in the win at Miami (9/15).
- Appeared for one snap on special teams in the win vs. the N.Y. Jets (9/22).
- Appeared along the defensive line as a reserve in the win at the New York Jets (10/21).
- · Made one tackle in the loss at Baltimore (11/3).
- Contributed along defensive line in the win vs. Dallas (11/24)
- Was inactive for 11 regular-season contests and the AFC Wild Card loss vs. Tennessee (1/4).

COLLEGE

- Began his collegiate career at Auburn before transferring to Maryland for his senior season.
- Sat out FBS his junior season while enrolled at Hillsborough Community College.
- Started all 12 games on the defensive line as a senior at Maryland and totaled 38 tackles on the season to go with five tackles for loss and two interceptions.
- Played in 10 games at defensive end as a sophomore at Auburn, totaling six tackles.
- As a true freshman in 2015, he was in a rotation at defensive end at Auburn. Played in every game, totaling six tackles.

PERSONAL

- Led the Armwood Hawks to the state championship game as a junior and senior.
- · Finished with 185 career tackles and 29 sacks.
- · Florida Class 6A player of the year as a senior.
- Was also a basketball and track letterman.

BYRON COWART **STATISTICS**

POS: DL HT: 6-3 WT: 300 LBS YEAR: ROOKIE ACQ: D5a-19 (159™) COLLEGE: MARYLAND BORN: 5/20/96

REGULAR SEASON DEFENSIVE STATISTICS

				T	4CKL	ES			- II	VTERC	EPTIO	NS		- 1	MISC	ELLAN	EOU!	š
Year	Team	G/S	TT	UT	Α	S	YDS	NO	YDS	AVG	LG	TD	PD	FF	FR	YDS	TD	SPT
2019	Patriots	5/0	2	0	2	0.0	0.0	0	0	0.0	0	0	0	0	0	0	0	0
Totals	– 1 Year	5/0	2	0	2	0.0	0.0	0	0	0.0	0	0	0	0	0	0	0	0

POSTSEASON DEFENSIVE STATISTICS -

				1/	ICK	LES			II.	VIERCE	:ייווים:	NS		IV	IISCE	LLANI	:005	
2019	Patriots	0/0				Inactive												
Totals	– 1 Year	0/0	0	0	0	0.0	0.0	0	0	0.0	0	0	0	0	0	0	0	0

.............



KOREY **CUNNINGHAM**

74 | OFFENSIVE LINE

HT: 6-6 | WT: 311 | Born: 5/17/1995 | Exp. (NFL/Patriots): 2/1 GP/GS (Playoffs): 7/6 (0/0) | Acq: TR (ARI)-19

College: Cincinnati | Hometown: Montevallo, Ala.

CAREER TRANSACTIONS

Korey Cunningham was acquired by the New England Patriots from the Arizona Cardinals in a trade on August 29, 2019 in exchange for undisclosed draft considerations... Originally drafted by Arizona in the seventh round (254th overall) of the 2018 NFL Draft.

SEASONAL REVIEWS

2019 (1/0, 0/0)

- Made his Patriots debut in a reserve role at right tackle in the win at Miami (9/15). Cunningham replaced starting RT Marshall Newhouse, who moved to left tackle following the injury to starting LT Isaiah Wynn.
- Was active but did not play in the win vs. Cleveland (10/27).
- · Was active but did not play in the loss vs. Miami (12/29).
- Was inactive for 13 regular-season games and the AFC Wild Card loss vs. Tennessee (1/4).

2018 (6/6 - ARIZONA)

- Started all six contests he appeared in at left tackle as a rookie in 2018.
- · Inactive for the first six games of the season.
- Suffered a foot injury and was placed on injured reserve (12/25).

COLLEGE

- Recruited to Cincinnati as a tight end before switching to offensive line during his collegiate career. Started 45 games along the offensive line, making appearances predominantly at left tackle.
- Named second-team All-American Athletic Conference as a senior in 2017. Led the nation in most pass blocking attempts without allowing a sack (per ProFootballFocus. com).
- Started 24 consecutive games during his junior and senior campaigns.
- Redshirted his freshman year while switching positions in 2013.

PERSONAL

- Ranked as one of the top-60 TE prospects in the country entering college for his performace at Montevallo High School (AL). Also named AL.com All-Shelby team as a defensive end after accumulating 45 tackles and four sacks as a senior.
- · Also played basketball and baseball in high school.



KEIONTA **DAVIS**

🤝 **58** | DEFENSIVE LINE

HT: 6-4 | WT: 280 | Born: 3/1/1994 | Exp. (NFL/Patriots): 3/3

GP/GS (Playoffs): 6/3 (0/0) | **Acq:** FA-17

College: Tennessee-Chattanooga | **Hometown:** Chattanooga, Tenn.

SIIDER ROWLS: 18

PRONOUNCED KEY-on-tay

CAREER TRANSACTIONS

Keionta Davis was signed by the New England Patriots as a rookie free agent on Aug. 11, 2017.

SEASONAL REVIEWS

2019 (0/0, 0/0)

· Placed on injured reserve on Aug. 25, 2019.

2018 (6/3, 0/0)

- Appeared in six regular-season games with three starts and made six tackles.
- Was a healthy scratch for 10 regular-season games and all three postseason contests.
- Made his first career appearance in the NFL as a reserve defensive lineman in the season-opening victory vs. Houston (9/9).

 Made his first career start at defensive end and finished with three tackles at Jacksonville (9/16).

2017 (0/0, 0/0)

 Placed on the non-football injury/reserve list prior to the start of the season on Sept. 2, 2017.

COLLEGE

- Played in 50 career games at Tennessee-Chattanooga and registered 132 tackles, 31 sacks, 19 passes defensed, eight forced fumbles and four fumble recoveries.
- · Was a two-time All-American as a junior and senior.
- His 31 sacks are second all-time in program history behind David Tull's 39½.

PERSONAL

- · Son of Audrey Eddins and Tony Davis.
- · Has three younger brothers and a younger sister.
- Majored in business at UTC.

11/11 at Tennessee S 1 0 1 -

KEIONTA DAVIS **STATISTICS**

POS: DL HT: 6-4 WT: 280 LBS YEAR: 3RD ACQ: FA-17 COLLEGE: TENNESSEE-CHATTANOOGA BORN: 3/1/94 REGULAR SEASON DEFENSIVE STATISTICS

				T/	ICKLI	ES			- 11	ITERC	EPTIC	INS		N	IISC	ELLAN	EOUS	5
Year 2017	Team Patriots	G/S 0/0	TT	UT	A In	-	YDS Reserve		YDS	AVG	LG	TD	PD	FF	FR	YDS	TD	SPT
2018	Patriots	6/3	6	5	1	0.0	0.0	0	0	0.0	0	0	0	0	0	0	0	0
2019	Patriots	0/0			In	jured	Reserve	9										
Totals	– 3 Years	6/3	6	5	1	0.0	0.0	0	0	0.0	0	0	0	0	0	0	0	0

POSTSEASON DEFENSIVE STATISTICS

2017 Season: Injured Reserve

				T/	ICKL	ES			11	ITERC	EPTIC	ONS		٨	IISC	ELLAN	EOUS	5
Year	Team	G/S	TT	UT	Α	S	YDS	NO	YDS	AVG	LG	TD	PD	FF	FR	YDS	TD	SPT
2017	Patriots	0/0			Ir	ijured	Reserve	е										
2018	Patriots	0/0	0	0	0	0.0	0.0	0	0	0.0	0	0	0	0	0	0	0	0
2019	Patriots	0/0			Ir	ijured	Reserve	е										
Totals -	- 3 Years	0/0	0	0	0	0.0	0.0	0	0	0.0	0	0	0	0	0	0	0	0

DAVIS' CAREER **GAME-BY-GAME**

														11/25	at	N.Y. Jets				- 1	nactiv	е						
2018	OPPONENT	P/S	π	UT	Α	5	YDSIN	T YD	S P	D I	FF	FR :	SPT	12/02		Minnesota				- 1	nactiv	e						
09/09	Houston	р	0	0	0	-	-	-	-	-	-	-	-	12/09	at	Miami				- 1	nactiv	e						
09/16 at	Jacksonville	S	3	3	0	-	-	-	-	-	-	-	-	12/16	at	Pittsburgh				- 1	nactiv	e						
09/23 at	Detroit	р	0	0	0	-	-	-	-	-	-		-	12/23		Buffalo				- 1	nactiv	e						
09/30	Miami				In	active								12/30		N.Y. Jets				- 1	nactiv	e						
10/04	Indianapolis				In	active								2018	Tota	ls	6/3	6	5	1	0.0	0.0	0	0	0	0	0	0
10/14	Kansas City				In	active								01/13		L.A. Chargers				- 1	nactiv	e						
10/21 at	Chicago				In	active								01/20	at	Kansas City				- 1	nactiv	е						
10/29 at	Buffalo	р	2	2	0	-	-	-	-	-	-		-	02/03		L.A. Rams				- 1	nactiv	e						
11/04	Green Bay	S	0	0	0	-	-	-	-	-	-	-	-	2018	Post	season	0/0	0	0	0	0.0	0.0	0	0	0	0	0	0



JAMES **DEVELIN**

🤝 **46**| FULLBACK

HT: 6-3 | WT: 255 | Born: 7/23/1988 | Exp. (NFL/Patriots): 7/7 GP/GS (Playoffs): 83/31 (14/6) | Acq: FA-11 College: Brown | Hometown: Gilbertsville, Pa.





CAREER TRANSACTIONS

James Develin was signed by the New England Patriots as a free agent on Sept. 6, 2013 ... Originally signed by Cincinnati to the practice squad (11/30/10) ... Released by Cincinnati (9/3/11) ... Signed by Cincinnati to the practice squad (9/4/11) ... Released by Cincinnati (8/3/1/12) ... Signed by New England to the practice squad (9/1/12) ... Signed by New England to the 53-man roster from the practice squad (11/28/12) ... Released by New England (12/24/12) ... Signed by New England (12/24/12) ... Signed by New England (12/26/12) ... Released by New England (12/26/12)

CAREER HIGHLIGHTS

- Played his entire college career as a defensive lineman before converting to offense while playing arena football.
- Began his professional career with the Florida Tuskers of the UFL and helped Florida reach the league championship game under head coach Jay Gruden, who is now the head coach for the Washington Redskins.
- Spent part of 2010 and all of 2011 on the Cincinnati practice squad and most of 2012 on New England practice squad.
- In 2017, became the first Patriots fullback since Sam Cunningham in 1978 to earn Pro Bowl honors.
- Three-time Super Bowl Champion with the New England Patriots

SEASONAL REVIEWS 2019 (2/2, 0/0)

- Started at fullback and contributed with lead-blocking duties during the season-opening victory vs. Pittsburgh (9/8).
- Started at fullback and contributed as a lead blocker in the run game while also rushing twice for three yards before exiting due to injury in the win at Miami (9/15).
- Was inactive for the win vs. the N.Y. Jets (9/22) before being placed on injured reserve on Sept. 23.

2018 (16/8, 3/2)

- Played in all 16 regular-season games with eight starts at fullback and posted six rushing attempts for 8 yards and a career-high four touchdowns and caught a career-high 12 passes for 61 yards. Also contributed on special teams with one kickoff return for 15 yards and three special teams tackles.
- Appeared in all three postseason contests with two starts and rushed twice for 5 yards and caught one pass for 9 yards.
- Had a stretch of three straight rushing attempts resulting in a touchdown from Weeks 13-14 against Minnesota and Miami.
- · Had his first rushing attempt since 2014 when he scored

EXTRA POINTS

 An lvy League defensive lineman standout at Brown, James Develin graduated in 2010 with a degree in chemical engineering and began lining up interviews with companies he felt might be best suited for his technical skills. However, Develin wanted to give football one last shot and play in the NFL.

"Football is something that is not around your entire life," Develin told The Boston Globe. "I knew if I didn't give it my best shot to play football as a career, that I'd always regret it." Develin made the most of his opportunity by switching positions to fullback. Following stints in the Arena Football League and the defunct United Football League, Develin caught on with the Cincinnati Bengals practice squad and eventually worked his way to the Patriots 53-man roster full-time in 2013.

on a 1-yard touchdown run in the second quarter of the game at Tennessee (11/11), while also contributing on special teams with two tackles.

- Contributed with lead-blocking duties at fullback as part of a rushing attack that finished with 215 yards on the ground in the win at the New York Jets (11/25). It was the first 200yard effort from the Patriots since 2014. Also returned one kickoff for 15 yards.
- Started and had his first-career two-touchdown game, scoring on a 1-yard run in the first quarter and adding a second score on a 2-yard rush in the fourth quarter of the victory vs. Minnesota (12/2). Also caught one pass for 9 yards.
- Rushed once for 2 yards, scoring a touchdown on his lone carry, while also contributing with lead-blocking duties at Miami (12/9).
- Started at fullback in the overtime AFC Championship win at Kansas City (1/20) and caught one pass for 9 yards, while also acting as lead blocker throughout the contest, including Rex Burkhead's game-winning rushing touchdown in overtime, helping propel the Patriots to a Super Bowl berth.
- Started at fullback and contributed with lead-blocking duties, including during the lone touchdown of the game, paving the way for Sony Michel's fourth-quarter go-ahead touchdown in the Super Bowl LIII victory vs. L.A. Rams (2/3).

2017 (16/7, 3/2)

- · Earned his first career Pro Bowl invitation.
- Played in all 16 regular-season games with seven starts at fullback, used primarily as a lead blocker in running situa-

HONORS & AWARDS

2017: AFC Pro Bowl

tions. Also contributed heavily on special teams. Tallied six receptions for 38 yards and made one special teams tackle.

- Appeared in all three postseason contests. Started at fullback and contributed on special teams in the AFC Championship victory vs. Jacksonville (1/21) and in Super Bowl LII vs. Philadelphia (2/4).
- Appeared as a reserve at fullback and caught his first pass of the season for 6 yards in the victory at New Orleans (9/17).
- Caught two passes for 14 yards while also contributing on special teams with one special teams tackle vs. Carolina (10/1).
- Made his first start of the season at fullback and added special teams contributions in the victory at Tampa Bay (10/5).
- Started at fullback and contributed with lead-blocking duties, while also catching two passes for 16 yards in the victory at Denver (11/12).
- Appeared in a reserve role at fullback and caught one pass for 2 yards at Miami (12/11).

2016 (16/4, 3/0)

- Made a successful return to the field in 2016 after missing the 2015 season with a leg injury.
- Played in all 16 regular-season games with four starts at fullback; used primarily as a blocker in running situations.
 Posted three receptions for 18 yards. Also saw significant action on special teams, returning three kickoffs for 35 yards and making one special teams tackle.
- Appeared in all three playoff games as a reserve and had two catches for 13 yards.
- Recorded one special teams tackle while seeing action on offense and on special teams in the win at Cleveland (10/9).
- Recorded one reception for five yards in the win at N.Y. Jets (11/27).
- Started at fullback and made one catch for 13 yards in the win at Denver (12/18).
- Caught a 13-yard pass from Tom Brady on a first-and-10
 Patriots third-quarter scoring drive that eventually led to a
 one-yard touchdown run by LeGarrette Blount in the AFC
 Championship win vs. Pittsburgh (1/22).

2015 (0/0, 0/0)

Suffered a leg injury during the preseason game at Carolina (8/28) and was placed on season-ending injured reserve on Sept. 1.

2014 (16/4, 3/0)

- Played in all 16 regular-season games with four starts and rushed three times for five yards. Also caught six passes for 43 yards.
- Appeared as a reserve in all three playoff contests and caught two passes for seven yards and a touchdown.
- Played a season-high 30 snaps in the win at Indianapolis (11/16), helping pave the way for 246 rushing yards.
- Scored his second NFL touchdown and his first-ever postseason touchdown on a one-yard pass from Tom Brady in

- the AFC Championship Game win vs. Indianapolis (1/18). The score also marked Develin's first career TD reception regular or postseason.
- Posted one reception for six yards in the Super Bowl XLIX win vs. Seattle (2/1). Also had his first career kickoff return for 5 yards.

2013 (16/6, 2/2)

- Played all 16 regular-season games and made six starts.
 Compiled four rushes for 10 yards and a touchdown and caught four passes for 62 yards.
- · Started both playoff games and rushed once for no gain.
- Made the 53-man roster out of training camp, was released before the regular season started and was resigned prior to the season opener.
- Started the first game of his career at Buffalo (9/8).
- Started at fullback and caught his first career pass, a 4-yard reception vs. N.Y. Jets (9/12).
- Compiled the first two rushes of his career for 4 yards and the first touchdown of his NFL career at Houston (12/f). Develin plunged into the end zone on a multiple-effort carry on the goal line in the third quarter. Also caught one pass for 12 yards.
- Hauled in a career-long 31-yard reception vs. Cleveland (12/8).
- Made his first career playoff start vs. Indianapolis (1/11) and had one carry for 0 yards.

2012 (1/0, 0/0)

- Spent the majority of the season on the practice squad and four weeks on the 53-man roster.
- Appeared in his first NFL game on special teams in the loss vs. San Francisco (12/16).
- Was inactive at Jacksonville (12/23), vs. Houston (12/10) and at Miami (12/2).

2011 (0/0, 0/0 - CINCINNATI)

 Spent the regular and postseason as a member of the practice squad.

2010 (0/0 - CINCINNATI)

 Joined the practice squad for the final five games of the season after playing for the Florida Tuskers in the United Football League and the Oklahoma City Yard Dawgz of the Arena Football League.

COLLEGE

- · Played four seasons on the defensive line at Brown.
- Recorded 53 total tackles, one interception, two fumble recoveries and led the team with five sacks and 16 tackles for loss as a senior.
- As a junior, posted 34 tackles, three sacks and 9½ tackles for loss.

PERSONAL

- Attended Boyertown Area Senior High School (Gilbertsville, Pa.), where he lettered in football and lacrosse.
- · Named a football team captain and team MVP.
- Named first-team all-area and all-county.
- · Majored in engineering at Brown.
- James and his wife, Jennifer, have two sons, James III and William, and a daughter, Adrienne.

JAMES DEVELIN **STATISTICS**

POS: FB HT: 6-3 WT: 255 LBS YEAR: 7TH ACQ: FA-12 COLLEGE: BROWN BORN: 7/23/88

REGULAR SEASON OFFENSIVE STATISTICS

					RUSHING				R	ECEIVING	;	
Year 2010	Team Bengals	G/S	NO	YDS Pra	AVG ctice Squa	<i>LG</i> d	TD	NO	YDS	AVG	LG	TD
2011	Bengals			Pra	ctice Squa	d						
2012	Patriots	1/0	0	0	0.0	0	0	0	0	0.0	0	0
2013	Patriots	16/6	4	10	2.5	4	1	4	62	15.5	31	0
2014	Patriots	16/4	3	5	1.7	5	0	6	43	7.2	13	0
2015	Patriots			Inju	red Reserv	/e						
2016	Patriots	16/4	0	0	0	0	0	3	18	9.0	13	0
2017	Patriots	16/7	0	0	0.0	0	0	6	38	6.3	10	0
2018	Patriots	16/8	6	8	1.3	2t	4	12	61	5.1	11	0
2019	Patriots	2/2	2	3	1.5	2	0	0	0	0.0	0	0
Totals -	– 7 Years	83/31	15	26	1.7	5	5	31	222	7.1	31	0
		410.1 00		E0.1/	0.17: 1.77					· · · ·	45	

Additional Statistics: 4 Kickoff Returns for 50 Yards - 3 Kickoff Returns for 35 Yards in 2016; 1 Kickoff Return for 15 yards at N.Y. Jets (11/25/18); 5 Special Teams Tackles (1-2016; 1-2017; 3-2018).

POSTSEASON OFFENSIVE STATISTICS -

					RUSHING				R	ECEIVING	;	
Year	Team	G/S	NO	YDS	AVG	LG	TD	NO	YDS	AVG	LG	TD
2013	Patriots	2/2	1	0	0.0	0	0	0	0	0.0	0	0
2014	Patriots	3/0	0	0	0.0	0	0	2	7	3.5	6	1
2015	Patriots			Inju	ured Reserv	ve						
2016	Patriots	3/0	0	0	0.0	0	0	2	13	6.5	13	0
2017	Patriots	3/2	0	0	0.0	0	0	0	0	0.0	0	0
2018	Patriots	3/2	2	5	2.5	3	0	1	9	9.0	9	0
2019	Patriots			Inju	ured Reserv	ve						
Totals -	- 7 Years	14/6	3	5	1.7	3	0	5	29	5.8	13	1

Additional Statistics: 3 Kickoff Returns for 7 Yards - 1 Kickoff Return for 5 yards vs. Seattle (2/1/15), 1 Kickoff Return for 0 yards vs. L.A. Chargers (1/13/19), 1 Kickoff Return for 2 yards at Kansas City (1/20/19).

DEVELIN'S CAREER GAME-BY-GAME

						_									_								
			R	USHIN	IG			RE	CEIVI	NG					RU	ISHINO	G			RE	CEIVI	NG	
2012 OPPONENT	P/S	NO	YDS	AVG	LG	TD	NO	YDS	AVG	LG	TD	2014 OPPONENT	P/S	NO	YDS	AVG	LG	TD	NO	YDS	AVG	LG	
12/2 at Miami		li	nactive	9								09/07 at Miami	S	-	-	-	-	-	-	-	-	-	
12/10 Houston		- It	nactiv	9								09/14 at Minnesota	p		-	-			2	17	8.5	13	
12/16 San Francisco	р	-	-	-	-		-			-	-	09/21 Oakland	S	-	-		-		-		-	-	
12/23 at Jacksonville		R	Release	ed (12/	24)							09/29 at Kansas City	p		-	-			-		-		
12/30 Miami	Sign	ed to	practi	ce squ	ad (1:	2/26)						10/05 Cincinnati	S	2	5	2.5	5	0	1	11	11.0	11	
2012 Totals	1/0	0	0	0.0	0	0	0	0	0.0	0	0	10/12 at Buffalo	р	1	0	0.0	0	0	1	2	2.0	2	
												10/16 N.Y. Jets	S	-	-		-		-		-	-	
			R	USHIN	IG			RE	CEIVI	NG		10/26 Chicago	р	-	-		-		2	13	6.5	10	
2013 OPPONENT	P/S	NO	YDS	AVG	LG	TD	NO	YDS	AVG	LG	TD	11/02 Denver	p		-	-		-	-	-	-		
09/08 at Buffalo	S	-	-	-	-		-			-	-	11/16 at Indianapolis	p	-	-		-		-		-	-	
09/12 N.Y. Jets	S	-			-		1	4	4.0	4	0	11/23 Detroit	p		-	-		-	-	-	-		
19/22 Tampa Bay	р	-			-		-	-	-		-	11/30 at Green Bay	p		-	-		-	-	-	-		
19/29 at Atlanta	Š	-	-	-	-		1	15	15.0	15	0	12/07 at San Diego	p	-	-		-		-		-	-	
0/06 at Cincinnati	S	-	-	-	-		-			-	-	12/14 Miami	p	-	-		-		-		-	-	
0/13 New Orleans	р	-	-	-	-		-			-	-	12/21 at N.Y. Jets	p	-	-		-		-		-	-	
0/20 at N.Y. Jets	p	-	-	-	-		-		-		-	12/28 Buffalo	p		-	-			-		-		
0/27 Miami	p	-	-	-	-		-			-	-	2014 Totals	16/4	3	5	1.7	5	0	6	43	7.2	13	
11/03 Pittsburgh	p	-	-	-	-		-			-	-	01/10 Baltimore	р	-	-		-		-		-	-	
1/18 at Carolina	p	-	-	-	-		-		-		-	01/18 Indianapolis	p		-	-			1	1	1.0	1t	
11/24 Denver	p	-	-	-	-		-			-	-	02/01 Seattle	p	-	-		-		1	6	6.0	6	
2/01 at Houston	р	2	4	2.0	3	1	1	12	12.0	12	0	2014 Postseason	3/0	0	0	0.0	0	0	2	7	3.5	6	
12/08 Cleveland	р	-	-	-		-	1	31	31.0	31	0			_									
12/15 at Miami	S	1	2	2.0	2	0	-			-	-	2015 Season: Injured I	Reser	ve									
12/22 at Baltimore	р	-	-	-		-		-		-	-												
12/29 Buffalo	Š	1	4	4.0	4	0	-			-	-												
2013 Totals	16/6	4	10	2.5	4	1	4	62	15.5	31	0												

2019 NEW ENGLAND PATRIOTS | PATRIOTS.COM

0 0.0 0 0

2/2 1 0 0.0 0 0 0 0 0.0 0 0

01/11 Indianapolis

01/19 at Denver 2013 Postseason

DEVELIN'S CAREER GAME-BY-GAME (CONT.)

				R	USHIN	IG			RE	CEIVI	NG		11/12 at Denver	S		-	-			2	16	8.0	10	0
2016	OPPONENT	P/S	NO	YDS	AVG	LG	TD	NO	YDS	AVG	LG	TD	11/19 at Oakland	S	-	-	-	-	-	-	-	-	-	-
09/11	at Arizona	p	-	-	-	-	-	-	-	-	-	-	11/26 Miami	p	-	-	-	-	-	-	-	-	-	-
09/18	Miami	p	-	-	-	-		-	-	-	-	-	12/03 at Buffalo	p		-	-	-	-	-	-	-	-	-
09/22	Houston	p	-	-	-	-	-	-	-	-	-	-	12/11 at Miami	p	-	-	-	-	-	1	2	2.0	2	0
10/02	Buffalo	p	-	-	-	-	-	-	-	-	-	-	12/17 at Pittsburgh	S	-	-	-	-	-	-	-	-	-	-
10/09	at Cleveland	p	-	-	-	-	-	-	-	-	-	-	12/24 Buffalo	S	-	-	-	-	-	-	-	-	-	-
10/16	Cincinnati	p	-	-	-	-	-	-	-	-	-	-	12/31 N.Y. Jets	S	-	-	-	-	-	-	-	-	-	-
10/23	at Pittsburgh	p	-	-	-	-	-	-	-	-	-	-	2017 Totals	16/7	0	0	0.0	0	0	6	38	6.3	10	0
10/30	at Buffalo	p	-	-	-	-	-	-	-	-	-	-	01/13 Tennessee	p	-	-	-	-	-	-	-	-	-	-
11/13	Seattle	p	-	-	-	-			-	-	-	-	01/21 Jacksonville	S		-	-						-	-
11/20	at San Francisco	S	-	-	-	-			-	-	-	-	02/04 Philadelphia	S		-	-						-	-
11/27	at N.Y. Jets	p	-	-	-	-		1	5	5.0	5	0	2017 Postseason	3/2	0	0	0.0	0	0	0	0	0.0	0	0
12/04	L.A. Rams	p	-	-	-	-	-	-	-	-	-	-			_									
12/12	Baltimore	S	-	-	-	-			-	-	-	-				RI	JSHIN	G			REC	CEIVI	NG	
12/18	at Denver	S	-	-	-	-	-	1	13	13.0	13	0	2018 OPPONENT	P/S	NO	YDS	AVG	LG	TD	NO	YDS	AVG	LG	TD
12/24	N.Y. Jets	S	-	-	-	-	-	1	0	0.0	0	0	09/09 Houston	S	-	-	-	-	-	4	22	5.5	10	0
01/01	at Miami	р	-	-	-	-	-	-	-	-	-	-	09/16 at Jacksonville	р	-	-	-	-	-	-	-	-	-	-
2016	lotals .	16/4	0	0	0.0	0	0	3	18	6.0	13	0	09/23 at Detroit	S	-	-	-	-	-	-	-	-	-	-
01/14	Houston	р	-	-	-	-		1	0	0.0	0	0	09/30 Miami	S		-	-	-		-	-			-
01/22	Pittsburgh	p	-	-	-	-	-	1	13	13.0	0	0	10/04 Indianapolis	р	-	-	-	-	-	-	-	-	-	-
02/05	Atlanta	р	-	-	-	-	-	-	-	-	-	-	10/14 Kansas City	р	-	-	-	-	-	2	3	1.5	4	0
2016	Postseason	3/0	0	0	0.0	0	0	2	13	6.5	13	0	10/21 at Chicago	р		-	-	-		-	-			-
_			_										10/29 at Buffalo	S	-	-	-	-	-	1	7	7.0	7	0
				R	USHIN	IG			RE	CEIVI	NG		11/04 Green Bay	р	-	-	-	-	-	1	0	0.0	0	0
2017	OPPONENT	P/S	NO	YDS	AVG	LG	TD	NO	YDS	AVG	LG	TD	11/11 at Tennessee	р	1	1	1.0	1t	1	-	-	-	-	-
09/07	Kansas City	p	-	-	-	-	-	-	-	-	-	-	11/25 at N.Y. Jets	р	-	-	-	-	-	-	-	-	-	-
09/17	at New Orleans	р	-	-	-	-		1	6	6.0	6	0	12/02 Minnesota	S	4	5	1.3	2t	2	1	9	9.0	9	0
09/24	Houston	р	-	-	-	-	-	-	-	-	-	-	12/09 at Miami	р	1	2	2.0	2t	1	-	-	-	-	-
10/01	Carolina	p	-	-	-	-		2	14	7.0	8	0	12/16 at Pittsburgh	S		-	-	-		2	18	9.0	11	0
10/05	at Tampa Bay	S			-		-		-		-		12/23 Buffalo	S	-	-	-	-	-		-	-	-	-
10/15	at N.Y. Jets	р			-		-		-		-		12/30 N.Y. Jets	S	-	-	-	-	-	1	2	2.0	2	0
10/22	Atlanta	S			-	-	-	-	-		-		2018 Totals	16/8	6	8	1.3	2t	4	12	61	5.1	11	0



PHILLIP **Dorsett II**



HT: 5-10 | WT: 192 | Born: 1/5/1993 | Exp. (NFL/Patriots): 5/3 GP/GS (Playoffs): 71/15 (6/1) | Acq: TR (IND)-17

College: Miami (Fla.) | Hometown: Ft. Lauderdale, Fla.



PRONOUNCED door-SET CAREER TRANSACTIONS

Phillip Dorsett was re-signed by the New England Patriots as an unrestricted free agent on March 19, 2019 ... Originally drafted by Indianapolis in the first round (29th overall) of the 2015 NFL Draft ... Acquired by New England from Indianapolis in a trade in exchange for QB Jacoby Brissett (9/2/17).

SEASONAL REVIEWS

2019 (14/4, 1/1)

- Was a major contributor on offense in a reserve role, setting a career-high in receiving yards with 95 total on four catches, and scored two touchdowns in the season-opening victory vs. Pittsburgh (9/8). Dorsett scored on a 25-yard touchdown reception from Tom Brady in the second quarter and then broke the game open in the third quarter with a 58-yard touchdown reception that gave New England a 24-point lead. It was the first two-touchdown game of his career.
- Contributed as a reserve wide receiver with three catches for 39 yards, including an 18-yard reception from QB Tom Brady on a long third-down conversion during a second-quarter scoring drive in the win at Miami (9/15).
- Finished the day with six catches for 53 yards, including a 25-yard touchdown reception in the first quarter of the victory vs. N.Y. Jets (9/22). Also rushed twice for 12 yards.
- Caught two passes for 10 yards and rushed once for nine yards in the victory at Buffalo (9/29).
- Left the game due to injury in the first quarter of the win at Washington (10/6) and did not return.
- Was inactive due to injury for the win vs. N.Y. Giants (10/10).
- Made the start at wide receiver and recorded three receptions for 46 yards including a 26-yard touchdown reception in the first quarter in the win at N.Y. Jets (10/21). His touchdown reception was his fourth of the season, setting a new single-season career high.
- Started at wide receiver and made three catches for 43 yards in the victory vs. Cleveland (10/27).
- Started and made two receptions for 13 yards in the loss at Baltimore (11/3).
- Started at wide receiver and caught three passes for 33 yards and one touchdown in the win at Philadelphia (11/17).
 Scored the game-winning touchdown on a 15-yard pass from WR Julian Edleman in the third quarter. Left the game due to injury following the play.
- Was inactive due to injury for the win vs. Dallas (11/24).
- Returned to the lineup after missing one game due to injury and caught two passes for 15 yards in the loss at

SINGLE-GAME CAREER HIGHS REGULAR SEASON:

 Receptions:
 7
 vs. Houston (9/9/18)

 Receiving Yards:
 95
 vs. Pittsburgh (9/8/19)

 Receiving TDs:
 2
 vs. Pittsburgh (9/8/19)

 Long:
 64t
 at Jacksonville (10/2/16)

Houston (12/1).

- Caught one pass for 50 yards, marking his second catch of at least 50 yards on the season in the loss vs. Miami (12/29).
- Made his first career playoff start and caught one pass for six yards in the AFC Wild Card loss vs. Tennessee (1/4).

2018 (16/2, 3/0)

- Played in all 16 regular-season games with two starts and totaled 32 receptions for 290 yards and three touchdowns. Also tallied four rushing attempts for 29 yards.
- Appeared in all three postseason contests as a reserve and caught five passes for 70 yards and two touchdowns.
- Saw significant time at wide receiver and caught a career-high seven passes for 66 yards in the season-opening victory vs. Houston (9/9). On the Patriots final drive of the first half, Dorsett hauled in three passes, including his first-career touchdown reception as a Patriot on a 4-yard reception with 19 seconds remaining in the half to push the Patriots lead to three scores going into the break.
- Caught four passes for 55 yards, including a diving 9-yard touchdown reception with 18 seconds left in the first half that helped put the game out of reach in the victory vs. Miami (9/30).
- Caught five passes for 34 yards, including a 9-yard touchdown reception in the win vs. the N.Y. Jets (12/30). Also rushed twice for 16 yards.
- Contributed in a reserve role with four catches for 41 yards, including a 15-yard touchdown reception in the second quarter that gave the Patriots a two-score lead that they would never relinquish in the AFC Divisional Playoff win vs. L.A. Chargers (1/13).
- Caught a 29-yard touchdown reception falling backward in the end zone in tight coverage during the second quarter of the AFC Championship victory at Kansas City (1/20).

2017 (15/2, 2/0)

- Went to training camp with Indianapolis and was traded to New England prior to the start of the regular season.
- Played in 15 regular-season games with two starts at wide receiver and totaled 12 receptions for 194 yards. Also had

one rushing attempt for 7 yards.

- Appeared in two postseason contests as a reserve and caught two passes for 50 yards.
- Was active but did not play at Miami (12/11) and for the Divisional Playoff win vs. Tennessee (1/13).
- Appeared in a reserve role as one of only three active wide receivers, contributing with three catches for 68 yards and added one rush for 7 yards in the win at New Orleans (9/17). Made a 23-yard reception to put the Patriots into the red zone on a first-quarter touchdown drive and added a 38-yard catch in the third quarter to put New England at the 3-yard line to help set up a field goal.
- Made his second start as a Patriot and contributed with two catches for 16 yards in the win at Denver (11/12).
- Caught one pass for 39 yards on the opening drive of the game that led to the Patriots first touchdown in the victory vs. Miami (11/26).
- Made his postseason debut as a reserve wide receiver and saw limited snaps but hauled in one pass for 31 yards in the AFC Championship victory vs. Jacksonville (1/21).
- Saw extended time at receiver following an injury to WR Brandin Cooks and made one reception for 19 yards in Super Bowl LII vs. Philadelphia (2/4).

2016 (15/7 - INDIANAPOLIS)

- Appeared in all 15 regular-season games with seven starts and caught 33 passes for 528 yards and two touchdowns.
 Also posted two rushing attempts for 10 yards.
- · Was inactive at Tennessee (10/23) due to injury.
- Led the team with 94 receiving yards on four receptions vs. Detroit (9/11).
- Made his first career start vs. San Diego (9/25) and totaled three receptions for 27 yards.
- Caught one pass for a 64-yard touchdown at Jacksonville (10/2).
- Totaled a career high five receptions for 33 yards vs. Kansas City (10/30).
- Started and made one reception for a 50-yard touchdown at Minnesota (12/18).

2015 (11/0 - INDIANAPOLIS)

- Appeared in 11 regular-season games as a rookie and totaled 18 receptions for 225 yards and one touchdown. Also rushed three times for 17 yards.
- · Was inactive for five games due to injury.
- Caught two passes for 43 yards including a 35-yard reception for his first career touchdown at Jacksonville (10/2).
- Logged a season-high four receptions for 28 yards vs. Tennessee (1/3).

COLLEGE

- Played in 45 games with 30 starts at Miami and tallied 121 receptions for 2,132 yards (17.6 avg.) and 17 touchdowns, with a long catch of 79 yards which went for a touchdown. His 23.3 yards per catch average in his final two collegiate seasons was the highest in the Football Bowl Subdivision.
- In 2014, his 24.2 yard per catch average ranked second in the nation while his 10 touchdowns led the conference.
- Started all 13 games for the Hurricanes at wide receiver in 2014, earning Second Team All-ACC honors after posting 36 catches for 871 yards (24.2 avg.) and 10 touchdowns. His 24.2 yards per catch average ranked second in the nation
- Played in eight games with six starts as a junior and finished the year with 13 catches for 272 yards and two touchdowns. Also had two kick returns for 28 yards and nine punt returns for 57 yards.
- Competed in all 12 games at receiver and punt returner in 2012, making 10 starts. Received Third Team All-ACC honors from Phil Steele after leading the team with 842 receiving yards and four touchdowns on 58 catches. Also recorded 15 punt returns for 85 yards and 11 kick returns for 251 yards.
- Saw action in 12 games as a true freshman, making his first career start against South Florida. Finished the year with 14 catches for 147 yards.

PERSONAL

- Attended St. Thomas Aquinas High School in Ft. Lauderdale, Fla. and helped lead his team to an undefeated season his senior year, winning the Florida 5-A football championship.
- As a senior, tallied 35 catches for 806 yards and 12 touchdowns.
- As a junior, had 30 catches for 594 yards and nine touchdowns
- Was high school teammates with Patriots RB James White, Bengals RB Giovani Bernard and Lions QB Jake Rudock.

PHILLIP DORSETT II **STATISTICS**

POS: WR HT: 5-10 WT: 192 LBS YEAR: 5TH ACQ: TR (IND)-17 COLLEGE: MIAMI (FLA.) BORN: 1/5/93

DECIII AD	CEACON	<i>TEEENICIVE</i>	STATISTICS

				F	RECEIVING	;				RUSHING		
Year 2015	Team Colts	G/S 11/0	NO 18	YDS 225	AVG 12.5	LG 35t	TD 1	NO 3	YDS 17	AVG 5.7	LG 11	TD 0
2016	Colts	15/7	33	528	16.0	64t	2	2	10	5.0	7	0
2017	Patriots	15/2	12	194	16.2	39	0	1	7	7.0	7	0
2018	Patriots	16/2	32	290	9.1	20	3	4	29	7.3	17	0
2019	Patriots	14/4	29	397	13.9	58t	5	3	21	7.0	9	0
Totals -	– 5 Years	71/15	124	1,634	13.2	64t	11	13	84	6.5	17	0

Additional Statistics: 1 Kickoff Return for 12 yards vs. Jacksonville (10/4/15); 2 Punt Returns for 1 yard & 1 Fair Catch at Buffalo (9/13/15).

POSTSEASON OFFENSIVE STATISTICS —

				F	RECEIVING	j				RUSHING	i	
Year	Team	G/S	NO	YDS	AVG	LG	TD	NO	YDS	AVG	LG	TD
2017	Patriots	2/0	2	50	25.0	31	0	0	0	0.0	0	0
2018	Patriots	3/0	5	70	14.0	29t	2	0	0	0.0	0	0
2019	Patriots	1/1	1	6	6.0	0	0	0	0	0.0	0	0
Totals	– 3 Years	6/1	8	126	15.8	31	2	0	0	0.0	0	0

DORSETT'S CAREER GAME-BY-GAME

	J ()	10	- 1 1	0	0111	LLI								
2015 OPPONENT	P/S	NO	YDS	AVG	LG	TD	10/01	Carolina	р	1	17	17.0	17	0
09/13 at Buffalo	p	2	45	22.5	29	0	10/05 a	t Tampa Bay	p	-	-	-	-	-
09/21 N.Y. Jets	p	1	25	25.0	25	0	10/15 a	t N.Y. Jets	p	-	-	-	-	-
09/27 at Tennessee	p	2	43	21.5	35t	1	10/22	Atlanta	S	-	-	-	-	-
10/04 Jacksonville	p	2	7	3.5	6	0	10/29	L.A. Charger	s p	-	-	-	-	-
10/08 at Houston	p	1	9	9.0	9	0	11/12 a	t Denver	S	2	16	8.0	11	0
10/18 New England	p	2	30	15.0	17	0	11/19 a	t Oakland	p	-	-	-	-	-
10/25 New Orleans	p	1	8	8.0	8	0	11/26	Miami	p	1	39	39.0	39	0
11/02 at Carolina			Inactive				12/03 a	t Buffalo	p	-	-	-	-	-
11/08 Denver			Inactive				12/11 a	t Miami		Dic	l Not Play			
11/22 at Atlanta			Inactive				12/17 a	t Pittsburgh	p	1	4	4.0	4	0
11/29 Tampa Bay			Inactive				12/24	Buffalo	р	1	24	24.0	24	0
12/06 at Pittsburgh			Inactive				13/31	N.Y. Jets	p	3	26	8.7	11	0
12/13 at Jacksonville	p	-	-	-	-	-	2017 Tot	als	15/2	12	194	16.2	39	0
12/20 Houston	p	1	1	1.0	1	0	01/13	Tennessee			Inactive			
12/27 at Miami	p	2	29	14.5	22	0	01/21	Jacksonville	p	1	31	31.0	31	0
01/03 Tennessee	p	4	28	7.0	11	0	02/04	Philadelphia	p	1	19	19.0	19	0
2015 Totals	11/0	18	225	12.5	35t	1	2017 Pos	stseason	2/0	2	50	25.0	31	0
2045 ARROWENT	D/C		VDC	4140										
2016 OPPONENT	P/S	NO	YDS	AVG	LG	TD	2018	OPPONENT	P/S	NO	YDS	AVG	LG	TD
09/11 Detroit	p	4	94	23.5	51	0	09/09	Houston	р	7	66	9.4	14	1
09/18 at Denver	p	1	30	30.0	30	0	09/16 a		S	5	44	8.8	19	0
09/25 San Diego	S	-	27	9.0	18	0	09/23 a		S	0	0	0.0	0	0
10/02 at Jacksonville	S	1	64	64.0	64t	1	09/30	Miami	р	4	55	13.8	20	1
10/09 Chicago	S	2	26	13.0	21	0	10/04	Indianapolis	p	3	25	8.3	16	0
10/16 at Houston	2			6.0	6	0	10/14	Kansas City	р	0	0	0.0	0	0
10/23 at Tennessee	_		Inactive		42		10/21 a	-	p	1	8	8.0	8	0
10/30 Kansas City 11/06 at Green Bay	p	5 2	33 28	6.6 14.0	13 15	0	10/29 a		р	0	0	0.0	0	0
	р					-	11/04	Green Bay	р	3	30	10.0	17	0
11/20 Tennessee	p	1	50	50.0	50	0		t Tennessee	р	2	18	9.0	11	0
11/24 Pittsburgh	S	3	31	10.3	16	0		t N.Y. Jets	р	2	10	5.0	7	0
12/05 at N.Y. Jets	р	-	-	-	-	-	12/02	Minnesota	р	0	0	0.0	0	0
12/11 Houston	p S	3	19	6.3	8	0	12/09 a		р	0	0	0.0	0	0
12/18 at Minnesota 12/24 at Oakland	-	1	50 8	50.0	50t 8	1	12/16 a		р	0	0	0.0	0	0
	p	1		8.0		0	12/23	Buffalo	р	0	0	0.0	0	0
01/01 Jacksonville	S 4F/7	4	56 530	14.0	21	0	12/30	N.Y. Jets	p	5	34	6.8	9t	1
2016 Totals	15/7	33	528	16.0	64t	2	2018 Tot		16/2	32	290	9.1	20	3
2017 OPPONENT	P/S	NO	YDS	AVG	LG	TD	01/13	L.A. Charger		4	41	10.3	15t	1
09/07 Kansas City	г/3 р			AVO	-			t Kansas City	р	1	29	29.0	29t	1
09/17 at New Orleans	D D	3	68	22.7	38	0		t L.A. Rams	p	0	0	0.0	0	0
09/24 Houston	D D		00	LL.I	30	U	Postseas	son Totals	3/0	5	70	14.0	29t	2
OS/2-f HOUSTOIL	ρ	-	-	-	-	-								



NATE **EBNER**



HT: 6-0 | WT: 215 | Born: 12/14/1988 | Exp. (NFL/Patriots): 8/8 GP/GS (Playoffs): 110/0 (15/0) | Acq: D6-12 (197th) College: Ohio State | Hometown: Dublin, Ohio



CAREER TRANSACTIONS

Nate Ebner was re-signed by the New England Patriots as an unrestricted free agent on March 15, 2016 ... Originally drafted by New England in the sixth round (197th overall) of the 2012 NFL Draft.

CAREER HIGHLIGHTS

- Has totaled 10 or more special teams tackles in six of his first seven seasons. Was on track for double-digit special teams tackles again in 2017 before an injury forced him to finish with eight tackles in nine games.
- Three-time Super Bowl Champion as a member of the New England Patriots.

SEASONAL REVIEWS 2019 (13/0, 0/0)

- Contributed on special teams in the season-opening victory vs. Pittsburgh (9/8) and in the win at Miami (9/15).
- Was inactive due to injury for the win vs. the N.Y. Jets (9/22).
- Returned from injury after missing the previous game and contributed on special teams in the win at Buffalo (9/29).
- · Was inactive for the win at Washington (10/6).
- Returned to action after missing the previous game due to injury and contributed on special teams in the win vs. the New York Giants (10/10).
- Contributed on special teams and made one tackle in the win at N.Y. Jets (10/21).
- Contributed on special teams, making one special teams tackle and assisted on another in the win vs. Cleveland (10/27).
- Provided contributions on special teams with one special teams tackle in the win at Philadelphia (11/17).
- Contributed on special teams and recovered a punt that was blocked by Matthew Slater at the Dallas 12-yard line, helping set up the Patriots only touchdown in the win vs. Dallas (11/24).
- Contributed on special teams and made one tackle in the loss at Houston (12/1).
- Blocked a punt in the third quarter to give the Patriots offense the ball at the Chiefs 19-yard line in the loss vs. Kansas City (12/8). The block was the first punt block of Ebner's career. Also recorded one special teams tackle in the win.
- Made a season-best two special teams tackles in the loss vs. Miami (12/29).

HONORS & AWARDS

2016: Associated Press All-Pro: Second Team

EXTRA POINTS

- Nate Ebner did not play football in high school, but was a very talented rugby player growing up. He was a standout on the United States U19 and U20 national teams from 2006-08 and was MVP of the Rugby World Cup in 2008 as a member of the U20 team. One year later, he walked on to the football team at Ohio State and finished his collegiate career as a scholarship player.
- Ebner was selected to the 2016 U.S. Olympic rugby squad, becoming the first Patriots player to participate in the Olympics while a member of the team.

VIDEO FEATURES

- Go behind the scenes with Nate as he pursues his Olympic dreams in rugby, his first athletic love, in this episode of "All Access."
- Contributed on special teams in the AFC Wild Card loss vs. Tennessee (1/4).

2018 (15/0, 3/0)

- Appeared in 15 regular-season games as a reserve, contributing mostly on special teams and totaled a team-high 13 special teams tackles.
- Played in all three postseason games as a reserve and made two special teams tackles.
- · Was inactive due to injury at N.Y. Jets (11/25).
- · Posted two special teams tackles at Detroit (9/23).
- · Notched two special teams tackles at Tennessee (11/11)
- Made one special teams tackle in the AFC Divisional Playoff win vs. L.A. Chargers (1/13).
- Made one special teams tackle in the AFC Championship victory at Kansas City (1/20).

2017 (9/0, 0/0)

- Appeared in nine regular-season games as a special teams contributor before suffering an injury in Week 12 vs. Miami (11/26) on a fake punt converted into a 14-yard rush for a first down. Totaled eight special teams tackles before being placed on injured reserve on Nov. 27.
- Was inactive due to injury vs. Kansas City (9/7) and in the victory at New Orleans (9/17).
- Returned to action from injury and contributed immediately on special teams with one special teams tackle while assisting on another in the victory vs. Houston (9/24).
- Contributed on special teams with two tackles vs. Carolina (10/1).

SELECT COMPANY

Nate Ebner became the seventh player in NFL history and first since James Trapp to participate in the Olympics and also win a pro football championship. Ebner is the first player to participate in the Olympics and win an NFL championship in the same year.

Player	Olympics	Event/ Results	Pro Football Championships
Jim Thorpe	1912 Stockholm	Pentathlon, decathlon	1916, 17 & 19 w/ Canton Bulldogs
		2x Gold Medal	
Jack Torrance	1936 Berlin	Shot put. Placed 5th	1940 with Chicago
Clyde Scott	1948 London	110 hurdles, Silver Medal	1948 & 49 with Philadelphia
Bob Hayes	1964 Tokyo	100m, 4x100m relay	1971 Super Bowl with Dallas
		2x Gold Medal	
Michael Carter	1984 Los Angeles	Shot put, Silver Medal	1985, 89 & 90 Super Bowls w/49ers
James Trapp	1992 Barcelona	4x100, alternate	2000 Super Bowl w/ Baltimore
Nate Ebner	2016 Rio	U.S. Rugby team	2014, 16 & 18 SBs w/ New England

- Was a key contributor on special teams, leading the team with two special teams tackles in the victory at Tampa Bay (10/5).
- Successfully converted a fake punt with a 14-yard run on the opening drive of the game that kept the drive alive and led to the Patriots first touchdown in the victory vs. Miami (11/26). Ebner was injured on the play and did not return.

2016 (16/0, 3/0)

- Played in all 16 regular-season games as a reserve, mainly on special teams. Led the club and tied Miami's Michael Thomas for an NFL-high 19 special teams tackles. Also forced one fumble on special teams.
- Appeared in all three postseason contests and tallied three special teams tackles.
- Forced a fumble on a kickoff that was recovered by Jordan Richards at the 21-yard line to set up a touchdown run by LeGarrette Blount in third quarter of the win vs. Houston (9/22). Added one special teams tackle.
- Notched a season-high three solo special teams tackles at Cleveland (10/9).
- Finished with one special teams tackle in the regular-season finale win at Miami (1/1) to tie the Dolphins' Michael Thomas for most special teams tackles (19) in the league.
- Played on special teams in the AFC Championship game vs.
 Pittsburgh (1/22) before leaving the game with an injury.
- Totaled one special teams tackle in the win over Atlanta in Super Bowl LI (2/5).

2015 (15/0, 2/0)

- Appeared in 15 regular-season games as a reserve, mainly on special teams, and compiled 11 special teams tackles.
- Played in both postseason contests and assisted on one special teams tackle.
- · Was inactive at Buffalo (9/20) due to injury.
- Posted two special teams tackles in the win vs. Buffalo (11/23).
- Contributed on special teams, posting one special teams tackle vs. Philadelphia (12/6). Also kicked off twice in the game. The first was a drop-kick in the second quarter and the second was an attempted on-side kick in the fourth quarter.

2014 (12/0, 3/0)

- Appeared in 12 regular-season contests and was a key special teams contributor. Tallied four tackles on defense and 11 on special teams.
- · Contributed on special teams in all three playoff games.
- Was inactive vs. Cincinnati (10/5), at Buffalo (10/12), vs. N.Y. Jets (10/16) and vs. Chicago (10/26) due to injury.
- Played on special teams and as a defensive back in the dime package in the win vs. Oakland (9/21), posting two tackles on defense.
- Returned from injury to play a significant role on special teams in the win vs. Denver (11/2).

2013 (15/0, 2/0)

- Played mainly special teams in 15 regular-season games.
 Registered 11 special teams tackles and two fumble recoveries on special teams.
- · Saw action in both playoff games.
- Was inactive for the season opener at Buffalo (9/8) due to injury.
- Made his first two special teams tackles of the season at Cincinnati (10/13).
- Tied a career-high with four special teams tackles vs. Miami (10/27).
- Recovered his first career fumble on a muffed punt in overtime vs. Denver (11/24) deep in Broncos territory that led to the game-winning field goal. Also made one special teams tackle
- Recovered his second fumble in four games after a botched field goal attempt at Miami (12/15). The turnover led to a Patriots touchdown.

2012 (15/0, 2/0)

- Played mainly on special teams in 15 regular-season games, finishing second on the team with 17 special teams tackles. Also saw limited action in the secondary.
- Appeared in both postseason contests, making one special teams tackle.
- · Was inactive due to injury vs. Miami (12/30).
- Posted his first career tackle on defense in the win at St. Louis (10/28).

 Made his pro debut, making two special teams tackles and played in a reserve role on defense in the win at Tennessee (9/9).

COLLEGE

- A world-class rugby player who joined Ohio State as a walk-on in 2009.
- · Finished his career at Ohio State on scholarship.
- Voted by his teammates as the team's most inspirational player and presented with the Bo-Rein Award at the end of the 2011 season. Also voted best special teams player for the 2011 season

PERSONAL

- · Son of Nancy Pritchett and the late Jeff Ebner.
- · Majored in exercise science at Ohio State.
- · 2009 Big Ten all-academic.
- A standout on the United States U19 and U20 national teams for rugby from 2006-08.
- MVP of the Junior Rugby World Cup in 2008 as a member of the U20 team.
- · Did not play football at Hilliard Davidson High.
- · Married wife, Chelsey, during the 2019 offseason.

NATE EBNER **STATISTICS**

POS: DB HT: 6-0 WT: 215 LBS YEAR: 8TH ACQ: D6-12 (197TH) COLLEGE: OHIO STATE BORN: 12/14/88

REGULAR SEASON DEFENSIVE STATISTICS

				7	TACKL	ES			I۸	ITERCI	EPTIC	ONS		M	IISCE	LLAN	EOUS	
Year	Team	G/S	TT	UT	Α	S	YDS	NO	YDS	AVG	LG	TD	PD	FF	FR	YDS	TD	SPT
2012	Patriots	15/0	1	1	0	0.0	0.0	0	0	0.0	0	0	0	0	0	0	0	17
2013	Patriots	15/0	0	0	0	0.0	0.0	0	0	0.0	0	0	0	0	0	0	0	11
2014	Patriots	12/0	4	4	0	0.0	0.0	0	0	0.0	0	0	0	0	0	0	0	11
2015	Patriots	15/0	0	0	0	0.0	0.0	0	0	0.0	0	0	0	0	0	0	0	11
2016	Patriots	16/0	0	0	0	0.0	0.0	0	0	0.0	0	0	0	0	0	0	0	19
2017	Patriots	9/0	0	0	0	0.0	0.0	0	0	0.0	0	0	0	0	0	0	0	8
2018	Patriots	15/0	0	0	0	0.0	0.0	0	0	0.0	0	0	0	0	0	0	0	13
2019	Patriots	13/0	0	0	0	0.0	0.0	0	0	0.0	0	0	0	0	0	0	0	7
Totals -	- 8 Years	110/0	5	5	0	0.0	0.0	0	0	0.0	0	0	0	0	0	0	0	95

Additional Statistics: 2 Special Teams Fumble Recoveries vs. Denver (11/24/13), vs. Seattle (11/14/16); 1 Special Teams Forced Fumble vs. Houston (9/22/16); 2 Kickoffs vs. Philadelphia (12/6/15); 1 Rush for 14 yards on Fake Punt vs. Miami (11/26/17); 1 Punt Block vs. Kansas City (12/8/19).

POSTSEASON DEFENSIVE STATISTICS —

				TACKLES					//		MISCELLANEOUS								
Year	Team	G/S	TT	UT	Α	S	YDS	NO	YDS	AVG	LG	TD	PD	FF	FR	YDS	TD	SPT	
2012	Patriots	2/0	0	0	0	0.0	0.0	0	0	0.0	0	0	0	0	0	0	0	1	
2013	Patriots	2/0	0	0	0	0.0	0.0	0	0	0.0	0	0	0	0	0	0	0	0	
2014	Patriots	3/0	0	0	0	0.0	0.0	0	0	0.0	0	0	0	0	0	0	0	0	
2015	Patriots	2/0	0	0	0	0.0	0.0	0	0	0.0	0	0	0	0	0	0	0	1	
2016	Patriots	3/0	0	0	0	0.0	0.0	0	0	0.0	0	0	0	0	0	0	0	3	
2017	Patriots	0/0		Inj	ured R	eserve	;												
2018	Patriots	3/0	0	0	0	0.0	0.0	0	0	0.0	0	0	0	0	0	0	0	2	
2019	Patriots	1/0	0	0	0	0.0	0.0	0	0	0.0	0	0	0	0	0	0	0	0	
Totals -	- 8 Years	16/0	0	0	0	0.0	0.0	0	0	0.0	0	0	0	0	0	0	0	7	

EBNER'S CAREER GAME-BY-GAME

2012 OPPONENT	P/S	π	UT	Α	S	YDS	INT	YDS	PD	FF	FR	SPT	11/08		Washington	р	0	0	0								2
09/09 at Tennessee	р	0	0	0	•					••	•••	2	11/15	at	N.Y. Giants		0	0	0								-
					-	-	-	-	-	-	-	2		dl		p				-	-	-	-	-	-	-	
09/16 Arizona	p	0	0	0	-	-	-	-	-	-	-	-	11/23		Buffalo	p	0	0	0	-	-	-	-	-	-	-	2
09/23 at Baltimore	p	0	0	0	-	-	-	-	-	-	-	-	11/29	at	Denver	p	0	0	0		-	-	-	-	-	-	1
09/30 at Buffalo	р	0	0	0			-	-	-	-	-	1	12/06		Philadelphia	p	0	0	0		-	-	-	-	-	-	1
10/07 Denver	р	0	0	0								-	12/13	at	Houston	р	0	0	0								1
10/14 at Seattle	p	0	0	0				_				_	12/20		Tennessee	p	0	0	0								1
									-	-	-	4							-				-	-	-	-	'
10/21 N.Y. Jets	p	0	0	0	-	-	-	-	-	-	-	1	12/27	at	N.Y. Jets	p	0	0	0	-	-	-	-	-	-	-	-
10/28 at St. Louis	р	1	1	0	-	-	-	-	-	-	-	3	01/03	at	Miami	p	0	0	0	-	-	-	-	-	-	-	-
11/11 Buffalo	р	0	0	0			-	-	-	-	-	1	2015	Tota	ls	15/0	0	0	0	0.0	0.0	0	0	0	0	0	11
11/18 Indianapoli		0	0	0								4	01/16		Kansas City	р	0	0	0								
11/22 at N.Y. Jets		0	0	0								1		at			0	0	0								1
	р				-	-	-	-	-	-	-				Denver	b						-	-	-			
12/02 at Miami	p	0	0	0	-	-	-	-	-	-	-	1	2015	Post	season	2/0	0	0	0	0.0	0.0	0	0	0	0	0	1
12/10 Houston	р	0	0	0	-	-	-	-	-	-	-	-															
12/16 San Francis	0 p	0	0	0			-	-	-	-	-	1	2016		OPPONENT	P/S	π	UT	Α	S	YDS	INT Y	'DS	PD	FF	FR	SPT
12/23 at Jacksonvill		0	0	0								2	09/11	at	Arizona	р	0	0	0								1
	Р	٠	٠		o o o tive							-	09/18	ut			0	0	0								
	45.00				nactiv							47			Miami	p				-	-	-	-	-	-	-	
2012 Totals	15/0		1	0	0.0	0.0	0	0	0	0	0	17	09/22		Houston	p	0	0	0	-	-	-	-	-	-	-	1
01/13 Houston	р	0	0	0	-	-	-	-	-	-	-	-	10/02		Buffalo	p	0	0	0	-	-	-	-	-	-	-	1
01/20 Baltimore	D	0	0	0					-	-		1	10/09	at	Cleveland	р	0	0	0				-	-	-		3
2012 Postseason	2/0	0	0	0	0.0	0.0	0	0	0	0	0	1	10/16		Cincinnati	p	0	0	0								2
201210313013011	2,0	۰	۰	۰	0.0	0.0	۰	۰	۰	۰	۰							0	0								
													10/23		Pittsburgh	p	0			-	-	-	-	-	-	-	1
2013 OPPONENT	P/S	π	UT	Α		YDS	INT	YDS	PD	FF	FR	SPT	10/30	at	Buffalo	p	0	0	0	-	-	-	-	-	-	-	1
09/08 at Buffalo			Ir	ıacti	ve								11/13		Seattle	p	0	0	0	-	-	-	-	-			1
09/12 N.Y. Jets	р	0	0	0								-	11/20	at	San Francisco	D	0	0	0								1
09/22 Tampa Bay	p	0	0	0									11/27	at	N.Y. Jets		0	0	0								Ċ
					-	-	-	-	-	-	-	-		dl		p				-	-	-	-	-	-	-	
09/29 at Atlanta	p	0	0	0	-	-	-	-	-	-	-	-	12/04		Los Angeles	p	0	0	0	-	-	-	-	-	-	-	3
10/06 at Cincinnati	p	0	0	0	-	-	-	-	-	-	-	2	12/12		Baltimore	p	0	0	0		-	-	-	-	-	-	-
10/13 New Orlean	s D	0	0	0	-	-	-	-	-	-	-	-	12/18	at	Denver	p	0	0	0	-	-	-	-	-	-	-	1
10/20 at N.Y. Jets	D	0	0	0								-	12/24		N.Y. Jets	р	0	0	0								2
10/27 Miami		0	0	0								4		-+	Miami	p	0	0	0								1
	p				-		-	-	-	-	-										-	-	-	-	-	-	
11/03 Pittsburgh	p	0	0	0	-	-	-	-	-	-	-	2	2016	Iota		16/0		0	0	0	0	0	0	0	0	0	19
11/18 at Carolina	р	0	0	0	-	-	-	-	-	-	-	-	01/14		Houston	p	0	0	0	-	-	-	-	-	-	-	2
11/24 Denver	р	0	0	0	-	-	-	-	-	-	1	1	01/22		Pittsburgh	p	0	0	0	-	-	-	-	-	-	-	-
12/01 at Houston	р	0	0	0								1	02/05		Atlanta	р	0	0	0								1
12/08 Cleveland		0	0	0								1		Doct	season	3/0	Ö	Ö	Ö	0	0	0	0	0	0	0	3
	р	U			-	-							2010	LOSI	seasuii	3/0	U	U	U	U	U	U	U	U	U	U	3
											-																
12/15 at Miami	p	0	0	0	-	-	-		-		1	-		_													
	p p	0	0	0	-	-		-	-	-	1		2017		OPPONENT	P/S	π	UT	Α	s	YDS	INT Y	'DS	PD	FF	FR	SPT
12/15 at Miami					-	-	-		-	-	1		2017 09/07		OPPONENT Kansas City	P/S	π	UT		S		INT Y	'DS	PD	FF	FR	SPT
12/15 at Miami 12/22 at Baltimore 12/29 Buffalo	p p	0	0	0							-		09/07	at	Kansas City	P/S	π	UT	Ir	active	е	INT Y	'DS	PD	FF	FR	SPT
12/15 at Miami 12/22 at Baltimore 12/29 Buffalo 2013 Totals	р р 15/0	0 0	0	0 0 0	0.0	0.0	0	0	0	0	1 2	11	09/07 09/17	at	Kansas City New Orleans		π	UT	Ir		е	INT Y	'DS	PD	FF	FR	
12/15 at Miami 12/22 at Baltimore 12/29 Buffalo 2013 Totals 01/11 Indianapoli	p p 15/0 p	0 0 0	0 0 0	0 0 0 0	0.0	0.0	0	0	0	0	-	11	09/07 09/17 09/24	at	Kansas City New Orleans Houston	р	π	UT	Ir	active	е	INT Y	DS	PD	FF	FR	2
12/15 at Miami 12/22 at Baltimore 12/29 Buffalo 2013 Totals 01/11 Indianapoli 01/19 at Denver	p p 15/0 p p	0 0 0 0	0 0 0 0	0 0 0 0		-	-	-	-	-	2	:	09/07 09/17 09/24 10/01		Kansas City New Orleans Houston Carolina		π	UT - -	Ir	active	е	INT Y	'DS	PD -	FF	FR	2 2
12/15 at Miami 12/22 at Baltimore 12/29 Buffalo 2013 Totals 01/11 Indianapoli	p p 15/0 p	0 0 0	0 0 0	0 0 0 0	0.0	0.0	0 0	0	0	0 0	-	11	09/07 09/17 09/24 10/01		Kansas City New Orleans Houston	р	π - -	UT -	Ir	active	е	INT Y	'DS	PD - -	<i>FF</i>	FR -	2
12/15 at Miami 12/22 at Baltimore 12/29 Buffalo 2013 Totals 01/11 Indianapoli 01/19 at Denver	p p 15/0 p p	0 0 0 0	0 0 0 0	0 0 0 0		-	-	-	-	-	2	:	09/07 09/17 09/24 10/01		Kansas City New Orleans Houston Carolina	p p	π - - -	<i>UT</i>	Ir	active	е	INT Y	'DS	PD	<i>FF</i>	FR	2 2
12/15 at Miami 12/22 at Baltimore 12/29 Buffalo 2013 Totals 01/11 Indianapoli 01/19 at Denver 2013 Postseason	p p 15/0 p p 2/0	0 0 0 0 0	0 0 0 0 0	0 0 0 0 0	0.0	0.0	0	0	0	0	2	0	09/07 09/17 09/24 10/01 10/05 10/15	at	Kansas City New Orleans Houston Carolina Tampa Bay N.Y. Jets	p p p	π - - -	<i>UT</i>	Ir	active	е	INT Y	'DS	PD	<i>FF</i>	FR	2 2 2
12/15 at Miami 12/22 at Baltimore 12/29 Buffalo 2013 Totals 01/11 Indianapoli 01/19 at Denver 2013 Postseason 2014 OPPONENT	p p 15/0 p p 2/0	0 0 0 0 0 0	0 0 0 0 0 0	0 0 0 0 0	0.0	-	0	0	0	0	2	0 SPT	09/07 09/17 09/24 10/01 10/05 10/15 10/22	at	Kansas City New Orleans Houston Carolina Tampa Bay N.Y. Jets Atlanta	p p p p	π - - -	<i>UT</i>	Ir	active	е		'DS	PD	<i>FF</i>	FR	2 2
12/15 at Miami 12/22 at Baltimore 12/29 buffalo 12/13 rotals 01/11 Indianapoli 01/19 at Denver 2013 Postseason 2014 OPPONENT 09/07 at Miami	p p 15/0 p 2/0	0 0 0 0 0 0 0	0 0 0 0 0 0 0	0 0 0 0 0 0	0.0	0.0	0	0	0	0	2	0 SPT 2	09/07 09/17 09/24 10/01 10/05 10/15 10/22 10/29	at at	Kansas City New Orleans Houston Carolina Tampa Bay N.Y. Jets Atlanta L.A. Chargers	р р р р	π		Ir	active	е		'DS	PD	FF	FR	2 2 2 - 1
12/15 at Miami 12/22 at Baltimore 12/29 Buffalo 2013 Totals 01/11 Indianapoli 01/19 at Denver 2013 Postseason 2014 OPPONENT	p p 15/0 p p 2/0	0 0 0 0 0 0	0 0 0 0 0 0	0 0 0 0 0	0.0	0.0	0	0	0	0	2	0 SPT 2 2	09/07 09/17 09/24 10/01 10/05 10/15 10/22	at	Kansas City New Orleans Houston Carolina Tampa Bay N.Y. Jets Atlanta L.A. Chargers Denver	p p p p	π		Ir	active	е		'DS	PD	FF	FR	2 2 2
12/15 at Miami 12/22 at Baltimore 12/29 buffalo 12/13 rotals 01/11 Indianapoli 01/19 at Denver 2013 Postseason 2014 OPPONENT 09/07 at Miami	p p 15/0 p 2/0	0 0 0 0 0 0 0	0 0 0 0 0 0 0	0 0 0 0 0 0	0.0	0.0	0	0	0	0	2	0 SPT 2	09/07 09/17 09/24 10/01 10/05 10/15 10/22 10/29	at at	Kansas City New Orleans Houston Carolina Tampa Bay N.Y. Jets Atlanta L.A. Chargers	р р р р	π		Ir	active	е		'DS	PD	FF	FR	2 2 2 - 1
12/15 at Miami 12/22 at Baltimore 12/29 buffalo 2013 Totals 01/11 Indianapoli 01/19 at Denver 2013 Postseason 2014 OPPONEN. 09/07 at Miami 09/14 at Miami 09/14 oOkland	p p 15/0 p p 2/0 P/S p p	0 0 0 0 0 0 0 0	0 0 0 0 0 0 0	0 0 0 0 0 0 0	0.0	0.0	0	0	0	0	2	0 SPT 2 2	09/07 09/17 09/24 10/01 10/05 10/15 10/22 10/29 11/12 11/19	at at	Kansas City New Orleans Houston Carolina Tampa Bay N.Y. Jets Atlanta L.A. Chargers Denver Oakland	p p p p p	π		Ir	active	е		'DS	PD	FF	FR	2 2 2 - 1
12/15 at Miami 12/22 at Baltimore 12/29 sulfalo 2013 Totals 01/11 Indianapoli 01/19 at Denver 2013 Postseason 2014 OPPONEN: 09/07 at Miami 09/14 at Minnesota oValand 09/21 at Kansas City 09/29 at Kansas City	p p 15/0 p 2/0 P/S p	0 0 0 0 0 0	0 0 0 0 0 0 0 0	0 0 0 0 0 0 0	0.0 5 - -	0.0 YDS	0 INT 1	0	0	0	2	SPT 2 2 1	09/07 09/17 09/24 10/01 10/05 10/15 10/22 10/29 11/12 11/19	at at at	Kansas City New Orleans Houston Carolina Tampa Bay N.Y. Jets Atlanta L.A. Chargers Denver Oakland Miami	p p p p p			Ir Ir - - - - -	nactive	e - - - - - -			PD	FF	FR	2 2 2 - 1
12/15 at Miami 12/22 at Baltimore 12/29 suffalo 2013 Totals 01/11 Indianapoli 01/19 at Denver 2013 Post-sason 2014 OPPONEM 09/07 at Miami 09/14 at Miami 09/14 at Minnesota 09/21 at Kansas City 10/05 Cincinnati	p p 15/0 p p 2/0 P/S p p	0 0 0 0 0 0 0 0	0 0 0 0 0 0 0 0	0 0 0 0 0 0 0	5 	O.O YDS	O INT	0	0	0	2	SPT 2 2 1	09/07 09/17 09/24 10/01 10/05 10/15 10/22 10/29 11/12 11/19 11/26 12/03	at at at at	Kansas City New Orleans Houston Carolina Tampa Bay N.Y. Jets Atlanta L.A. Chargers Denver Oakland Miami Buffalo	p p p p p p	- - - - - - - PP	- - - - - - -	Ir Ir - - - - - - on ii	nactive - - - - - - - njured	e	- - - - - - - ve (11/	(27)				2 2 2 - 1 - 1
12/15 at Miami 12/22 at Baltimore 12/29 buffalo 2013 To±ls 01/11 at Indianapoli 01/19 at Denver 2013 Po≅sson 2014	p p 15/0 p p 2/0 P/S p p	0 0 0 0 0 0 0 0	0 0 0 0 0 0 0 0	0 0 0 0 0 0 0	5 	VDS	0 INT 1	0	0	0	2	SPT 2 2 1	09/07 09/17 09/24 10/01 10/05 10/15 10/22 10/29 11/12 11/19	at at at at	Kansas City New Orleans Houston Carolina Tampa Bay N.Y. Jets Atlanta L.A. Chargers Denver Oakland Miami Buffalo	p p p p p			Ir Ir - - - - - - on ii	nactive	e - - - - - -			PD		FR	2 2 2 - 1
12/15 at Miami 12/12 at Baltimore 12/29 buffalo 2013 Totals 10/111 Indianapoli 01/19 at Denver 2013 Postseason 2014 OPPONEN: 09/07 at Miami 09/14 at Minnesota 09/21 Oakland 09/29 at Kansas City 10/05 Cincinnati 10/10 at Buffalo 10/16 N.Y. Jets	p p 15/0 p p 2/0 P/S p p	0 0 0 0 0 0 0 0	0 0 0 0 0 0 0 0	0 0 0 0 0 0 0	5	YDS nactive	0 INT 1	0	0	0	2	SPT 2 2 1	09/07 09/17 09/24 10/01 10/05 10/15 10/22 10/29 11/12 11/19 11/26 12/03 2017	at at at at	Kansas City New Orleans Houston Carolina Tampa Bay N.Y. Jets Atlanta L.A. Chargers Denver Oakland Miami Buffalo Is	p p p p p p p	PP 0	- - - - - - laced 0	Ir Ir - - - - - on iii	active	e	- - - - - - - - 0	- - - - - - (27) 0				2 2 2 - 1 - 1 8
12/15 at Miami 12/22 at Baltimore 12/29 buffalo 2013 To±ls 01/11 at Indianapoli 01/19 at Denver 2013 Po≅sson 2014	p p 15/0 p p 2/0 P/S p p	0 0 0 0 0 0 0 0	0 0 0 0 0 0 0 0	0 0 0 0 0 0 0	5	VDS	0 INT 1	0	0	0	2	SPT 2 2 1	09/07 09/17 09/24 10/01 10/05 10/15 10/22 10/29 11/12 11/19 11/26 12/03	at at at at	Kansas City New Orleans Houston Carolina Tampa Bay N.Y. Jets Atlanta L.A. Chargers Denver Oakland Miami Buffalo	p p p p p p	PP 0	- - - - - - -	Ir Ir - - - - - - on ii	active	e	- - - - - - - - 0	- - - - - - (27) 0				2 2 2 - 1 - 1
12/15 at Miami 12/22 at Baltimore 12/29 suffalo 2013 Totals 01/11 Indianapoli 01/19 at Denver 2013 Postseason 2014 OPPONEM: 09/01 at Miami 09/14 at Minnesota 09/21 dokland 09/21 at Buffalo 10/16 at Buffalo 10/16 N.Y. Jets 10/26 Chicago	p p 15/0 p p 2/0 P/S p p	0 0 0 0 0 0 0 0	0 0 0 0 0 0 0 vr 0 0 2	0 0 0 0 0 0 0	5	YDS nactive	0 INT 1	0	0	0	2	SPT 2 2 1	09/07 09/17 09/24 10/01 10/05 10/15 10/22 10/29 11/12 11/19 11/26 12/03 2017	at at at at	Kansas City New Orleans Houston Carolina Tampa Bay N.Y. Jets Atlanta L.A. Chargers Denver Oakland Miami Buffalo Is	P P P P P P P P P P P P P P P P P P P	PP 0	- - - - - - laced 0	Ir Ir - - - - - on iii	active	e	- - - - - - - - 0	- - - - - - (27) 0				2 2 2 - 1 - 1 8
12/15 at Miami 12/22 at Baltimore 12/29 at Baltimore 12/29 bt 14/20 at Baltimore 12/20 at Baltimore	P P P P P	0 0 0 0 0 0 0 0 0 0 0 0 0 0	0 0 0 0 0 0 0 0 0 0 0 0 0 0	0 0 0 0 0 0 0 0	5	YDS nactive	0 INT 1	0	0	0	2	SPT 2 2 1	09/07 09/17 09/24 10/01 10/05 10/15 10/22 10/29 11/12 11/19 11/26 12/03 2017	at at at at	Kansas City New Orleans Houston Carolina Tampa Bay N.Y. Jets Atlanta L.A. Chargers Denver Oakland Miami Buffalo Is	p p p p p p p p	PP 0	- - - - - - laced 0	Ir Ir - - - - - - on iii	active	e	- - - - - - - - 0	- - - - - - (27) 0				2 2 2 1 - 1 - 8
12/15 at Miami 12/12 at Baltimore 12/29 buffalo 2013 Totals 10/11 Indianapoli 09/14 at Miami 09/07 at Miami 09/07 at Miami 09/14 at Miams 09/12 at Kansas City 10/05 Cincinnati 10/16 at Buffalo 10/16 N.Y. Jets 10/26 Chicago 11/16 at Indianapoli	P P P P P P P P P P P P P P P P P P P	0 0 0 0 0 0 0 0 0 0 0 0 0 0 0 0 0 0 0	0 0 0 0 0 0 0 0 0 2 0	0 0 0 0 0 0 0 0 0 0	5	YDS nactive	0 INT 1	0	0	0	2	0 SPT 2 2 1 2 2 1 2	09/07 09/17 09/24 10/01 10/05 10/15 10/22 10/29 11/12 11/19 11/26 12/03 2017 2018 09/09	at at at at Tota	Kansas City New Orleans Houston Carolina Tampa Bay N.Y. Jets Atlanta L.A. Chargers Denver Oakland Miami Buffalo Is	P P P P P P P P P P P P P P P P P P P	PP 0	- - - - - - laced 0	Ir Ir - - - - - - on iii	active	e	- - - - - - - - 0	- - - - - - (27) 0				2 2 2 2 1 - 1 -
12/15 at Miami 12/22 at Baltimore 12/29 at Baltimore 12/29 at Baltimore 12/29 at Baltimore 12/29 at Denver 12/20 at Baltimore 12/20 at Balti	P P P P P P P P P P P P P P P P P P P	0 0 0 0 0 0 0 0 0 0 0 0 0 0 0 0 0 0 0	0 0 0 0 0 0 0 0 0 2 0	0 0 0 0 0 0 0 0 0 0 0 0	5	YDS nactive	0 INT 1	0	0	0	2	SPT 2 2 1 2 1 2	09/07 09/17 09/24 10/01 10/05 10/15 10/15 10/22 11/12 11/19 11/26 12/03 2017 2018 09/09 09/16	at at at at Tota	Kansas City New Orleans Houston Carolina Tampa Bay N.Y. Jets Atlanta L.A. Chargers Denver Oakland Miami Buffalo Is	P P P P P P P P P P P P P P P P P P P	PP 0	- - - - - - laced 0	Ir Ir - - - - - - on iii	active	e	- - - - - - - - 0	- - - - - - (27) 0				2 2 2 2 1 1 - 1 - 8 SPT 1 1 2
12/15 at Miami 12/22 at Baltimore 12/29 at Ba	P P P P P P P P P P P P P P P P P P P	0 0 0 0 0 0 0 0 0 0 0 0 0 0 0 0 0 0 0	0 0 0 0 0 0 0 0 0 2 0	0 0 0 0 0 0 0 0 0 0 0 0	5	YDS nactive	0 INT 1	0	0	0	2	0 SSPT 2 2 2 1 1 2	09/07 09/17 09/24 10/01 10/05 10/15 10/12 11/12 11/19 11/26 12/03 2017 2018 09/09 09/16 09/23 09/30	at at at at Tota	Kansas City New Orleans Houston Carolina Tampa Bay N.Y. Jets Atlanta L.A. Chargers Denver Oakland Miami Buffalo Is OPPONENT Houston Jacksonwille Detroit Miami	P P P P P P P P P P P P P P P P P P P	PP 0	- - - - - - laced 0	Ir Ir - - - - - - on iii	active	e	- - - - - - - - 0	- - - - - - (27) 0				2 2 2 2 1 - 1 -
12/15 at Miami 12/22 at Baltimore 12/29 at Baltimore 12/29 at Baltimore 12/29 at Baltimore 12/29 at Denver 12/20 at Baltimore 12/20 at Balti	P P P P P P P P P P P P P P P P P P P	0 0 0 0 0 0 0 0 0 0 0 0 0 0 0 0 0 0 0	0 0 0 0 0 0 0 0 0 2 0	0 0 0 0 0 0 0 0 0 0 0 0	5	YDS nactive	0 INT 1	0	0	0	2	SPT 2 2 1 2 1 2	09/07 09/17 09/24 10/01 10/05 10/15 10/15 10/22 11/12 11/19 11/26 12/03 2017 2018 09/09 09/16	at at at at Tota	Kansas City New Orleans Houston Carolina Tampa Bay N.Y. Jets Atlanta L.A. Chargers Denver Oakland Miami Buffalo Is OPPONENT Houston Jacksonville Detroit Miami	P P P P P P P P P P P P P P P P P P P	PP 0	- - - - - - laced 0	Ir Ir - - - - - - on iii	active	e	- - - - - - - - 0	- - - - - - (27) 0				2 2 2 2 1 1 - 1 - 8 SPT 1 1 2
12/15 at Miami 12/22 at Baltimore 12/29 at Ba	P P P P P P P P P P P P P P P P P P P	0 0 0 0 0 0 0 0 0 0 0 0 0 0 0 0 0 0 0	0 0 0 0 0 0 0 0 0 2 0	0 0 0 0 0 0 0 0 0 0 0 0	5	YDS nactive	0 INT 1	0	0	0	2	0 SSPT 2 2 2 1 1 2	09/07 09/17 09/24 10/01 10/05 10/15 10/12 11/12 11/19 11/26 12/03 2017 2018 09/09 09/16 09/23 09/30	at at at at Tota	Kansas City New Orleans Houston Carolina Tampa Bay N.Y. Jets Atlanta L.A. Chargers Denver Oakland Miami Buffalo Is OPPONENT Houston Jacksonville Detroit Miami Indianapolis	P P P P P P P P P P P P P P P P P P P	PP 0	- - - - - - laced 0	Ir Ir - - - - - - on iii	active	e	- - - - - - - - 0	- - - - - - (27) 0				2 2 2 2 1 1 - 1 - 8 SPT 1 1 2
12/15 at Miami 12/12 at Baltimore 12/29 at Baltimore 12/29 at Baltimore 12/29 at Denver 2013 Post-season 2014 at Miames 2014 a	P P P P P P P P P P P P P P P P P P P	0 0 0 0 0 0 0 0 0 0 0 0 0 0 0 0 0 0 0	0 0 0 0 0 0 0 0 0 2 0	0 0 0 0 0 0 0 0 0 0 0	5	YDS nactive	0 INT 1	0	0	0	2	0 SSPT 2 2 1 1 2 2 1 1 1 1 1 1	09/07 09/17 09/24 10/01 10/05 10/15 10/22 10/29 11/12 11/9 11/26 12/03 2017 2018 09/09 09/16 09/23 09/30 10/04 10/14	at at at at Tota	Kansas City New Orleans Houston Carolina Tampa Bay N.Y. Jets Atlanta L.A. Chargers Denver Oakland Miami Buffalo Is OPPONENT Houston Jacksonville Detroit Miami Indianapolis Kansas City	P P P P P P P P P P P P P P P P P P P	PP 0	- - - - - - laced 0	Ir Ir - - - - - - on iii	active	e	- - - - - - - - 0	- - - - - - (27) 0				2 2 2 2 - 1 1 - 1 1 2 1 1 - 1 1 1 2 1 1 - 1 1 1 1
12/15 at Miami 12/12 at Baltimore 12/12 at Baltimore 12/12 at Baltimore 12/12 at Denver 14/12 at Baltimore 12/12 at Baltimore 12/1	P P P P P P P P P P P P P P P P P P P	0 0 0 0 0 0 0 0 0 2 0 0 1 0 0 1 0 0 0 0	0 0 0 0 0 0 0 0 2 0	0 0 0 0 0 0 0 0 0 0 0 0	5	YDS nactive	0 INT 1	0	0	0	2	0 SSPT 2 2 1 1 2 2 1 1 1 1 1 1	09/07 09/17 09/24 10/01 10/05 10/15 10/22 10/29 11/19 11/26 12/03 2017 	at at at at at at at at at	Kansas City New Orleans Houston Carolina Tampa Bay N.Y. Jets Atlanta L.A. Chargers Denver Oakland Miami Buffalo Is OPPONENT Houston Jacksonville Detroit Miami Indianapolis Kansas City Chicago	P P P P P P P P P P P P P P P P P P P	PP 0	- - - - - - laced 0	Ir Ir - - - - - - on iii	active	e	- - - - - - - - 0	- - - - - - (27) 0				2 2 2 2 - 1 1 - 1 5 8 8 SPT 1 1 2 1 - 1 5 1 5 1 5 1 5 1 5 1 5 1 5 1 5 1 5
12/15 at Miami 12/12 at Baltimore 12/29 buffalo 2013 Totals londinapoli 09/14 at Miami 09/14 at Miamesota 09/21 04/20 at Miami 09/29 at Kansas City 10/16 at Buffalo 10/16 chicago 11/23 at Miami 11/20 at Miami 11/20 at Miami 11/20 at Miami 11/20 at San Diego 12/14 Miami 12/21 at MI, Jets 12/21 at Miami 12/21 at Miami 12/21 at MI, Jets 12/21 at Miami 12/21 at MI, Jets	P P P P P P P P P P P P P P P P P P P	0 0 0 0 0 0 0 0 0 2 0 0 1 0 0 1 0 0 0 0	0 0 0 0 0 0 0 0 0 0 2 0 0	0 0 0 0 0 0 0 0 0 0 0 0 0	S	0.0 YDS	0 INT !	0 YYDS	PD	FF	2	5PT 2 2 1 2 2 1 1 2 2 1 1 1 1 1 1 1 1 1 1	09/07 09/17 09/24 10/01 10/05 10/15 10/22 11/12 11/19 11/26 12/03 2017 2018 09/09 09/16 09/23 09/30 10/04 10/14 10/21	at at at at Tota	Kansas City New Orleans Houston Carolina Tampa Bay N.Y. Jets Atlanta L.A. Chargers Denver Oakland Miami Biantialo Is OPPONENT Houston Jacksonville Detroit Miami Indianapolis Kansas City Chicago Buffalo	P P P P P P P P P P P P P P P P P P P	PP 0	- - - - - - laced 0	Ir Ir - - - - - - on iii	active	e	- - - - - - - - 0	- - - - - - (27) 0				2 2 2 2 1 1 - 1 1 2 1 1 2 1 1 - 1 1
12/15 at Miami 12/22 at Baltimore 12/29 suffalo 2013 Totals 10/111 Indianapoli 10/19 at Miams 10/9/14 at Miams 10/9/14 at Miams 10/9/12 at Kansas Git) 10/12 at Buffalo 11/12 at Green Bay 11/16 at Indianapoli 11/23 at Green Bay 11/21 at San Diego 12/14 Miami 12/21 at N.Y. Jets 10/20 at Green Bay 12/14 Miami 12/21 at N.Y. Jets 12/21 at N.Y. Jets 12/21 at N.Y. Jets 12/22 Buffalo 10/20 at Green Bay 12/21 at N.Y. Jets 12/21 at N.Y. Jets 12/21 at N.Y. Jets 12/22 Buffalo 12/24 Buffalo 14/25 Buffalo 15/25 Buffalo 16/25 Buffalo 16/25 Buffalo 17/26 Buffalo 18/25 Buf	P P P P P P P P P P P P P P P P P P P	0 0 0 0 0 0 0 0 0 0 0 0 0 0 0 0 0 0 0	0 0 0 0 0 0 0 0 0 0 2 0 0 0 1 0 0 0 0 0	0 0 0 0 0 0 0 0 0 0 0 0 0 0 0 0 0 0 0	5	YDS nactive	0 INT 1	0	0	0	2	0 SSPT 2 2 1 1 2 2 1 1 1 1 1 1	09/07/09/14 09/144 10/05 10/15 10/15 10/15 10/15 10/12 11/19 11/16 12/03 2017 11/19 2018 09/106 09/16 09/16 10/14 10/14 10/12 11/04	at at at at at at at at at	Kansas City New Orleans Houston Carolina Tampa Bay N.Y. Jets Atlanta L.A. Chargers Denver Oakland Miami Buffalo Is OPPONENT Houston Jacksonville Detroit Miami Indianapolis Kansas City Chicago Buffalo Green Bay	P P P P P P P P P P P P P P P P P P P	PP 0	- - - - - - laced 0	Ir Ir - - - - - - on iii	active	e	- - - - - - - - 0	- - - - - - (27) 0				2 2 2 2 - 1 1 - 1 1 2 1 1 1 1 1 1 1 1 1
12/15 at Miami 12/12 at Baltimore 12/29 buffalo 2013 Totals londinapoli 09/14 at Miami 09/14 at Miamesota 09/21 04/20 at Miami 09/29 at Kansas City 10/16 at Buffalo 10/16 chicago 11/23 at Miami 11/20 at Miami 11/20 at Miami 11/20 at Miami 11/20 at San Diego 12/14 Miami 12/21 at MI, Jets 12/21 at Miami 12/21 at Miami 12/21 at MI, Jets 12/21 at Miami 12/21 at MI, Jets	P P P P P P P P P P P P P P P P P P P	0 0 0 0 0 0 0 0 0 2 0 0 1 0 0 1 0 0 0 0	0 0 0 0 0 0 0 0 0 0 2 0 0	0 0 0 0 0 0 0 0 0 0 0 0 0	S	0.0 YDS	0 INT !	0 YYDS	PD	FF	2	5PT 2 2 1 2 2 1 1 2 2 1 1 1 1 1 1 1 1 1 1	09/07 09/17 09/24 10/01 10/05 10/15 10/22 11/12 11/19 11/26 12/03 2017 2018 09/09 09/16 09/23 09/30 10/04 10/14 10/21	at at at at at at at at at	Kansas City New Orleans Houston Carolina Tampa Bay N.Y. Jets Atlanta L.A. Chargers Denver Oakland Miami Biantialo Is OPPONENT Houston Jacksonville Detroit Miami Indianapolis Kansas City Chicago Buffalo	P P P P P P P P P P P P P P P P P P P	PP 0	- - - - - - laced 0	Ir Ir - - - - - - on iii	active	e	- - - - - - - - 0	- - - - - - (27) 0				2 2 2 2 1 1 - 1 1 2 1 1 2 1 1 - 1 1
12/15 at Miami 12/22 at Baltimore 12/29 suffalo 2013 Totals 10/111 Indianapoli 10/19 at Miams 10/9/14 at Miams 10/9/14 at Miams 10/9/12 at Kansas Git) 10/12 at Buffalo 11/12 at Green Bay 11/16 at Indianapoli 11/23 at Green Bay 11/21 at San Diego 12/14 Miami 12/21 at N.Y. Jets 10/20 at Green Bay 12/14 Miami 12/21 at N.Y. Jets 12/21 at N.Y. Jets 12/21 at N.Y. Jets 12/22 Buffalo 10/20 at Green Bay 12/21 at N.Y. Jets 12/21 at N.Y. Jets 12/21 at N.Y. Jets 12/22 Buffalo 12/24 Buffalo 14/25 Buffalo 15/25 Buffalo 16/25 Buffalo 16/25 Buffalo 17/26 Buffalo 18/25 Buf	P P P P P P P P P P P P P P P P P P P	0 0 0 0 0 0 0 0 0 0 0 0 0 0 0 0 0 0 0	0 0 0 0 0 0 0 0 0 0 2 0 0 0 1 0 0 0 0 0	0 0 0 0 0 0 0 0 0 0 0 0 0 0 0 0 0 0 0	S	0.0 YDS	0 INT !	0 YYDS	PD	FF	2	5PT 2 2 1 2 2 1 1 2 2 1 1 1 1 1 1 1 1 1 1	09/07/09/11 09/124 09/124 10/01 10/05 10/15 10/125 11/12 11/19 11/26 2017 11/20 2017 10/04 10/14 10/12 10/129 11/10 11/11	at	Kansas City New Orleans Houston Carolina Tampa Bay N.Y. Jets Atlanta L.A. Chargers Denver Oakland Miami Buffalo Is OPPONENT Houston Jacksonville Detroit Miami Indianapolis Kansas City Chicago Buffalo Green Bay	P P P P P P P P P P P P P P P P P P P	PP 0	- - - - - - laced 0	Ir Ir	active		- - - - - - - - 0	- - - - - - (27) 0				2 2 2 2 - 1 1 - 1 1 2 1 1 1 1 1 1 1 1 1
12/15 at Miami 12/12 at Baltimore 12/29 buffalo 2013 Totals londinapoli 09/14 at Miami 09/14 at Miamesota 09/21 0 (akland 09/29 at Kansas City 10/05 clinicinati 10/16 at Mirdio 10/16 at Mirdio 10/16 at Mirdio 11/23 at Miami 11/20 at Carrell 11	P P P P P P P P P P P P P P P P P P P	0 0 0 0 0 0 0 0 0 0 0 0 0 0 0 0 0 0 0	0 0 0 0 0 0 0 0 2 0 0 1 0 0 0 1 0 0 0 0	0 0 0 0 0 0 0 0 0 0 0 0 0 0 0 0 0 0 0	S	0.0 YDS	0 INT !	0 YYDS	PD	FF	2	5PT 2 2 1 2 2 1 1 2 2 1 1 1 1 1 1 1 1 1 1	09/07/09/17 09/124 10/01 10/05 10/15 10/15 10/12 10/29 11/12 11/19 2017 2018 09/09/09/10 10/04 10/14 10/12 10/29 11/01 10/29 11/01 11/11 11/11	at	Kansas City New Orleans Houston Carolina Tampa Bay N.Y. Jets Atlanta L.A. Chargers Denver Oakland Miami Buffalo Is OPPONENT Houston Jacksonville Detroit Miami Indianapolis Kansas City Chicago Buffalo Green Bay Tennessee N.Y. Jets	P P P P P P P P P P P P P P P P P P P	PP 0	- - - - - - laced 0	Ir Ir	sactive		- - - - - - - - 0	- - - - - - (27) 0				2 2 2 2 - 1 1 - 1 1 2 1 1 1 1 1 1 1 1 1
12/15 at Miami 12/22 at Baltimore 12/29 buffalo 2013	P P P P P P P P P P P P P P P P P P P	0 0 0 0 0 0 0 0 0 0 0 0 0 0 0 0 0 0 0	0 0 0 0 0 0 0 0 2 0 0	0 0 0 0 0 0 0 0 0 0 0 0 0 0 0 0 0 0 0	0.0 S	nactivina	0 INT !	0 YDS	PD	0 FF	2 0 FR	5PT 2 2 1 1 2 2 1 1 1 1 1 1 1 1 1 1 1 1 1	09/07/09/17/09/24/09/20/20/20/20/20/20/20/20/20/20/20/20/20/	at	Kansas City New Orleans Houston Carolina Tampa Bay N.Y. Jets Denver Oakland Miami Buffalo Is OPPONENT Houston Jacksonville Detroit Miami Miami Jacksonville Detroit Miami Mia	P P P P P P P P P P P P P P P P P P P	PP 0	- - - - - - laced 0	Ir Ir	sactive		- - - - - - - - 0	- - - - - - (27) 0				2 2 2 2 1 1 1 1 2 1 1 1 1 2 2 1 1 2 2 1 1 2 2 1 1 1 2 2 1 1 1 2 2 1 1 1 2 2 1 1 1 2 2 1 1 1 2 2 1 1 1 1 2 2 1 1 1 1 2 2 1 1 1 1 1 2 2 1 1 1 1 1 1 2 2 1 1 1 1 1 1 1 2 1
12/15 at Miami 12/12 at Baltimore 12/29 buffalo 2013 Totals londinapoli 09/14 at Miami 09/14 at Miamesota 09/21 0 (akland 09/29 at Kansas City 10/05 clinicinati 10/16 at Mirdio 10/16 at Mirdio 10/16 at Mirdio 11/23 at Miami 11/20 at Carrell 11	P P P P P P P P P P P P P P P P P P P	0 0 0 0 0 0 0 0 0 0 0 0 0 0 0 0 0 0 0	0 0 0 0 0 0 0 0 2 0 0 1 0 0 0 1 0 0 0 0	0 0 0 0 0 0 0 0 0 0 0 0 0 0 0 0 0 0 0	0.0 S	0.0 YDS	0 INT !	0 YYDS	PD	FF	2	5PT 2 2 1 2 2 1 1 2 2 1 1 1 1 1 1 1 1 1 1	09/07/09/17/	at	Kansas City New Orleans Houston Carolina Tampa Bay N.Y. Jets Atlanta L.A. Chargers Denver Oakland Miami Buffalo Is OPPONENT Houston Jacksonville Detroit Miami Indianapolis Kansas City Chicago Buffalo Green Bay Teennessee N.Y. Jets Miami	P P P P P P P P P P P P P P P P P P P	PP 0	- - - - - - laced 0	Ir Ir	sactive		- - - - - - - - 0	- - - - - - (27) 0				2 2 2 2 - 1 1 - 1 1 2 1 1 1 1 1 1 1 1 1
12/12 at Miami 12/12 at Baltimore 12/29 suffalo 2013 Totals lndianapoli 19/20 at Denver 2013 Postseason 2014 at Denver 2013 Postseason 2014 at Denver 2014 at Denver 2016 at Denver 2016 at Denver 2016 at Denver 2016 at Denver 2017 at Denver 2017 at Denver 2018 at Denver 2019 at Den	P P P P P P P P P P P P P P P P P P P	0 0 0 0 0 0 0 0 0 0 0 0 0 0 0 0 0 0 0	0 0 0 0 0 0 0 0 0 2 0 0 1 0 0 0 4 0 0 0 0 0 0 0 0 0 0 0 0 0	0 0 0 0 0 0 0 0 0 0 0 0 0 0 0 0 0 0 0	0.0 S 	nactivina	0 INT :	0 YDS	0 PD	0 FF	2	0 SSPT 2 2 2 1 1 2 2 1 1 1 1 1 1 1 1 1 1 1 1	09/07/09/17/09/17/09/17/09/17/09/17/09/17/09/17/09/19/09/19/09/17/09/19/09/09/09/09/09/09/09/09/09/09/09/09/09	at	Kansas City New Orleans Houston Carolina Tampa Bay N.Y. Jets Atlanta L.A. Chargers Denver Oakland Miami Buffalo Is OPPONENT Houston Jacksonville Detroit Miami Indianapolis Kansas City Chicago Buffalo Green Bay Tennessea Minnesota Miami Pittsburgh	P P P P P P P P P P P P P P P P P P P	PP 0	- - - - - - laced 0	Ir Ir	sactive		- - - - - - - - 0	- - - - - - (27) 0				2 2 2 2 - 1 1 1 2 1 1 - 1 2 2 - 1 - 1
12/15 at Miami 12/22 at Baltimore 12/29 suffalo 2013 Totals	P P P P P P P P P P P P P P P P P P P	0 0 0 0 0 0 0 0 0 0 0 0 0 0 0 0 0 0 0	0 0 0 0 0 0 0 0 2 0 0 1 1 0 0 0 4 0 0 0 0 0 0 0 0 0 0 0 0	0 0 0 0 0 0 0 0 0 0 0 0 0 0 0 0 0 0 0	0.0 S 	nactivina	0 INT :	0 YDS	0 PD	0 FF	2	0 SPT 2 2 1 2 2 1 1 2 2 1 1 1 1 1 1 1 1 1 1	09/07 09/17 10/01 10/05 10/15 10/22 10/29 11/12 2017 2018 09/16 09/23 09/30 10/4 10/29 11/04 11/12 11/26 12/03 11/27 11/	at	Kansas City New Orleans Houston Carolina Tampa Bay N.J. Jets Atlanta L.A. Chargers Denver Oakland Miami Burfalo Is OPPONENT Houston Jacksonville Detroit Miami Indianapolis Kansas City Chicago Burfalo Green Bay Tennessee N.Y. Jets Minnesota Miami Pittsburgh Burfalo Burfalo	P P P P P P P P P P P P P P P P P P P	PP 0	- - - - - - laced 0	Ir Ir	sactive		- - - - - - - - 0	- - - - - - (27) 0				2 2 2 1 - 1 1 1 1 2 1 - 1 2 1 - 1 1 2 1 - 1 1 2 1 1 - 1 1 2 1 1 - 1 1 2 1 1 - 1 1 2 1 1 - 1 1 1 1
12/12 at Miami 12/12 at Baltimore 12/29 suffalo 2013 Totals lndianapoli 19/20 at Denver 2013 Postseason 2014 at Denver 2013 Postseason 2014 at Denver 2014 at Denver 2016 at Denver 2016 at Denver 2016 at Denver 2016 at Denver 2017 at Denver 2017 at Denver 2018 at Denver 2019 at Den	P P P P P P P P P P P P P P P P P P P	0 0 0 0 0 0 0 0 0 0 0 0 0 0 0 0 0 0 0	0 0 0 0 0 0 0 0 0 2 0 0 1 0 0 0 4 0 0 0 0 0 0 0 0 0 0 0 0 0	0 0 0 0 0 0 0 0 0 0 0 0 0 0 0 0 0 0 0	0.0 S 	nactivina	0 INT :	0 YDS	0 PD	0 FF	2	0 SPT 2 2 1 1 2 2 1 1 1 1 1 1 1 1 1 1 1 1 1	09/07/09/17/09/17/09/17/09/17/09/17/09/17/09/17/09/19/09/19/09/17/09/19/09/09/09/09/09/09/09/09/09/09/09/09/09	at	Kansas City New Orleans Houston Carolina Tampa Bay N.Y. Jets Atlanta L.A. Chargers Denver Oakland Miami Buffalo Is OPPONENT Houston Jacksonville Detroit Miami Indianapolis Kansas City Chicago Buffalo Green Bay Tennessea Minnesota Miami Pittsburgh	P P P P P P P P P P P P P P P P P P P	PP 0	- - - - - - laced 0	Ir Ir	sactive		- - - - - - - 0	- - - - - - (27) 0				2 2 2 2 - 1 1 1 2 1 1 - 1 2 2 - 1 - 1
12/15 at Miami 12/22 at Baltimore 12/29 suffalo 2013 Totals	P P P P P P P P P P P P P P P P P P P	0 0 0 0 0 0 0 0 0 0 0 0 0 0 0 0 0 0 0	0 0 0 0 0 0 0 0 2 0 0 1 1 0 0 0 4 0 0 0 0 0 0 0 0 0 0 0 0	0 0 0 0 0 0 0 0 0 0 0 0 0 0 0 0 0 0 0	0.0 S 	nactive nactiv	0 INT :	0 YDS	0 PD	0 FF	2	0 SPT 2 2 1 2 2 1 1 2 2 1 1 1 1 1 1 1 1 1 1	09/07 09/17 10/01 10/05 10/15 10/22 10/29 11/12 2017 2018 09/16 09/23 09/30 10/4 10/29 11/04 11/12 11/26 12/03 11/27 11/	at	Kansas City New Orleans Houston Carolina Tampa Bay N.Y. Jets Atlanta L.A. Chargers Denver Oakland Miami Buffalo Is OPPONENT Houston Jacksonville Detroit Miami Indianapolis Kansas City Chicago Buffalo Green Bay Teennessee N.Y. Jets Minmesota Minami Pittsburgh Buffalo N.Y. Jets	P P P P P P P P P P P P P P P P P P P		- - - - - - laced 0	Ir Ir	sactive		- - - - - - - 0	- - - - - - (27) 0				2 2 2 1 - 1 1 1 1 2 1 - 1 2 1 - 1 1 2 1 - 1 1 2 1 1 - 1 1 2 1 1 - 1 1 2 1 1 - 1 1 2 1 1 - 1 1 1 1
12/15 at Miami 12/12 at Buffalo 2013 Totals	P P P P P P P P P P P P P P P P P P P	0 0 0 0 0 0 0 0 0 0 0 0 0 0 0 0 0 0 0	0 0 0 0 0 0 0 2 0 0 1 1 0 0 0 4 0 0 0 0 0 0 0 0 0 0 0 0	0 0 0 0 0 0 0 0 0 0 0 0 0 0 0 0 0 0 0	0.0 S 	nactive nactiv	0 INT :	0 YDS	0 PD	0 FF	2	0 SPT 2 2 1 2 2 1 1 2 2 1 1 1 1 1 1 1 1 1 1	09/07/09/17/10/09/19/10/09/19/10/09/19/10/09/19/10/09/19/10/09/19/10/09/19/10/09/19/10/09/19/10/09/19/10/09/19/10/09/19/10/09/19/10/09/19/10/09/19/10/09/19/10/09/19/10/09/19/10/09/19/10/09/19/	at	Kansas City New Orleans Houston Carolina Tampa Bay N.Y. Jets Atlanta L.A. Chargers Denver Oakland Miami Buffalo Is OPPOMENT Houston Jacksonville Detroit Miami Indianapolis Kansas City Chicago Buffalo Green Bay N.Y. Jets Minnesota Miami Pittsburgh Buffalo N.Y. Jets Suffalo Suffalo Suff	P P P P P P P P P P P P P P P P P P P			Ir I	active	YDS	- - - - - - - 0	- - - - - - (27) 0		0 FF	0 FR	2 2 2 2 - 1 1 - 1 2 1 1 1 1 1 1 1 1 1 1
12/15 at Miami 12/12 at Buffalo 2013 Totals	P P P P P P P P P P P P P P P P P P P	0 0 0 0 0 0 0 0 0 0 0 0 0 0 0 0 0 0 0	0 0 0 0 0 0 0 0 2 0 0 0 1 1 0 0 0 0 1 0 0 0 0	0 0 0 0 0 0 0 0 0 0 0 0 0 0 0 0 0 0 0	0.0 S S	nactive nactiv	0 INT :	0 YDS	0 PD	0 FF	2	0 SPT 2 2 1 2 2 1 1 2 2 1 1 1 1 1 1 1 1 1 1	09/07 09/17 10/01 10/05 10/15 10/22 10/29 11/12 2011 2011 2011 2011 2011 2011 10/29 10/20	at	Kansas City New Orleans Houston Carolina Tampa Bay N.Y. Jets Atlanta L.A. Chargers Denver Oakland Miami Burfalo Is OPPONENT Houston Jacksonville Detroit Miami Indianapolis Kansas City Chicago Burfalo Green Bay Tennessee N.Y. Jets Minnesota Miami N.Y. Jets Is LA. Chargers Is LA. Chargers	P P P P P P P P P P P P P P P P P P P			Ir I	active	YDS	- - - - - - - 0	- - - - - - (27) 0		0 FF	0 FR	2 2 2 1 1 - 1 1 2 1 1 1 1 1 1 1 1 1 1 1
12/15 at Miami 12/22 at Baltimore 12/29 at Baltimore 12/29 at Denver 2013 Post-season 2014 at Miami 09/14 at Miami 09/14 at Miams 09/21 at Kansas Git 10/12 at Miami 09/29 at Kansas Git 10/12 at Miami 00/26 Chicago 10/26 Chicago 11/23 at Green Bay 11/23 at Green Bay 11/23 at San Diego 12/24 at N.Y. Jets 10/26 at San Diego 12/27 at N.Y. Jets 02/14 at San Diego 12/21 at N.Y. Jets 02/14 at San Diego 12/21 at N.Y. Jets 02/14 Ceen Bay 02/14 at San Diego 12/21 at N.Y. Jets 02/14 Ceen Bay 02/14 at San Diego 02/14 Ceen Bay 02/14 at Miami 02/14 at Miami 02/14 ceet 02/14 02/14 at Miami 02/14 at Mi	P P P P P P P P P P P P P P P P P P P	0 0 0 0 0 0 0 0 0 0 0 0 0 0 0 0 0 0 0	0 0 0 0 0 0 0 0 0 0 0 0 0 0 0 0 0 0 0	0 0 0 0 0 0 0 0 0 0 0 0 0 0 0 0 0 0 0	0.0 S S	nactive nactiv	0 INT :	0 YDS	0 PD	0 FF	2	0 SSPT 2 2 1 1 2 2 1 1 1 1 1 1 1 1 1 1 1 1 1	09/07/09/17/10/09/17/10/09/17/10/09/17/10/09/17/10/09/17/10/09/10/	at a	Kansas City New Orleans New Orleans Houston Carolina Tampa Bay N.Y. Jets Atlanta L.A. Chargers Denver Oakland Miami Buffalo Is OPPONENT Houston Jacksonville Detroit Miami Indianapolis Kansas City Chicago Green Bay Tennessee N.Y. Jets Minmesota Minami Pittsburgh Buffalo N.Y. Jets Is L.A. Chargers Kansas City L.A. Chargers	P P P P P P P P P P P P P P P P P P P			Ir I	active	YDS	- - - - - - - 0	- - - - - - (27) 0		0 FF	0 FR	2 2 2 1 1 1 1 2 1 1 1 1 1 1 1 1 1 1 1 1
12/12 at Miami 12/12 at Buffalo 2013 Totals	P P P P P P P P P P P P P P P P P P P	0 0 0 0 0 0 0 0 0 0 0 0 0 0 0 0 0 0 0	0 0 0 0 0 0 0 2 0 0 0 1 1 0 0 0 0 1 0 0 0 0	0 0 0 0 0 0 0 0 0 0 0 0 0 0 0 0 0 0 0	0.0 S S	nactive nactiv	0 INT :	0 YDS	0 PD	0 FF	2	0 SPT 2 2 1 2 2 1 1 2 2 1 1 1 1 1 1 1 1 1 1	09/07/09/17/10/09/19/10/09/19/	at a	Kansas City New Orleans Houston Carolina Tampa Bay N.Y. Jets Atlanta L.A. Chargers Denver Oakland Miami Buffalo Is OPPONENT Houston Jacksonville Detroit Miami Indianapolis Kansas City Chicago Buffalo Green Bay Miami Pittsburgh Buffalo N.Y. Jets Minnesota Miami Pittsburgh Buffalo N.Y. Jets LA. Chargers	PPPPPPPPPPPPPPPPPPPPPPPPPPPPPPPPPPPPPP	P 0		Ir I	active	77DS		/27) 0 /DS	O PD	0 FF	0 FR	2 2 2 2 - 1 - 1 1 2 1 1 2 1 1 1 1 1 1 1
12/15 at Miami 12/22 at Baltimore 12/29 at Baltimore 12/29 at Denver 2013 Post-season 2014 at Miami 09/14 at Miami 09/14 at Miams 09/21 at Kansas Git 10/12 at Miami 09/29 at Kansas Git 10/12 at Miami 00/26 Chicago 10/26 Chicago 11/23 at Green Bay 11/23 at Green Bay 11/23 at San Diego 12/24 at N.Y. Jets 10/26 at San Diego 12/27 at N.Y. Jets 02/14 at San Diego 12/21 at N.Y. Jets 02/14 at San Diego 12/21 at N.Y. Jets 02/14 Ceen Bay 02/14 at San Diego 12/21 at N.Y. Jets 02/14 Ceen Bay 02/14 at San Diego 02/14 Ceen Bay 02/14 at Miami 02/14 at Miami 02/14 ceet 02/14 02/14 at Miami 02/14 at Mi	P P P P P P P P P P P P P P P P P P P	0 0 0 0 0 0 0 0 0 0 0 0 0 0 0 0 0 0 0	0 0 0 0 0 0 0 0 0 0 0 0 0 0 0 0 0 0 0	0 0 0 0 0 0 0 0 0 0 0 0 0 0 0 0 0 0 0	0.0 S S	nactive nactiv	0 INT :	0 YDS	0 PD	0 FF	2	0 SSPT 2 2 1 1 2 2 1 1 1 1 1 1 1 1 1 1 1 1 1	09/07/09/17/10/09/19/10/09/19/	at a	Kansas City New Orleans New Orleans Houston Carolina Tampa Bay N.Y. Jets Atlanta L.A. Chargers Denver Oakland Miami Buffalo Is OPPONENT Houston Jacksonville Detroit Miami Indianapolis Kansas City Chicago Green Bay Tennessee N.Y. Jets Minmesota Minami Pittsburgh Buffalo N.Y. Jets Is L.A. Chargers Kansas City L.A. Chargers	P P P P P P P P P P P P P P P P P P P	P 0		Ir I	active	YDS	- - - - - - - 0	/27) 0 /DS		0 FF	0 FR	2 2 2 1 1 1 1 2 1 1 1 1 1 1 1 1 1 1 1 1



JULIAN **EDELMAN**

🔫 11 | WIDE RECEIVER

HT: 5-10 | WT: 198 | Born: 5/22/1986 | Exp. (NFL/Patriots): 11/11 GP/GS (Playoffs): 131/84 (19/15) | Acq: D7a-09 (232nd) College: Kent State | Hometown: Redwood City, Calif.



SUPER BOWLS: 14, 16, 18

CAREER TRANSACTIONS

Julian Edelman was re-signed by the New England Patriots as an unrestricted free agent on March 18, 2014 ... Originally drafted by New England in the seventh round (232nd overall) of the 2009 NFL Draft ... Re-signed by New England as an unrestricted free agent (4/11/13).

CAREER HIGHLIGHTS

- In 2010, set a franchise record for the highest punt return average in a single-season with a 15.3-yard average, which led the AFC and finished second in the NFL behind Chicago's Devin Hester (17.1-yard return average). Also had a 15.5-yard return average in 2012 but was limited to 17 punt returns in nine games due to injury.
- Holds the franchise record for postseason receptions with 118. second-most in NFL history behind Jerry Rice (151).
- Set a new franchise record and moved into second place all-time for most postseason receiving yards (1,442) behind Jerry Rice (2,245).
- In 2018, surpassed Deion Branch and Rob Gronkowski for most 100-yard receiving games by a Patriot in the playoffs with six. Six 100-yard receiving performances in the playoffs are tied with Michael Irvin for second-most in NFL playoff history behind Jerry Rice (8).
- One of 14 players in NFL history with 1,000 yards receiving (1,442) in the postseason (2nd overall).
- Has totaled 177 punt returns for 1,986 yards during his career, an 11.2-yard average, which is third-best in Patriots history and 17th-highest in league annals.
- Currently holds the team record with four punt return touchdowns.
- Set a franchise record with a 94-yard punt return for a touchdown vs. Miami (1/2/11).
- Through 2019, is second in Patriots history with 599 receptions, fourth with 6,507 receiving yards and eighth with 36 touchdown receptions.
- Set career highs with 105 receptions for 1,056 yards and six touchdowns in 2013. Joined Wes Welker and Troy Brown as the only Patriots receivers with 100 receptions in a season and is one of 11 receivers in team history with 1,000 yards receiving in a single season.
- Had his second career 1,000-yard receiving season after setting a single-season best with 1,106 yards in 2016.
 Joined Wes Welker (5), Rob Gronkowski (4), Randy Moss (3), Stanley Morgan (3) and Terry Glenn (2) as the only Patriots players with at least two 1,000-yard seasons.
- Recorded his second-career 100-catch season and set a new career mark with 1,117 yards in 2019 while adding another six touchdowns on the year. Joined Wes Welker (5) as the only two Patriots receivers to record multiple 100-catch seasons in team history.

EXTRA POINTS

- Growing up as an undersized quarterback with a good arm and all kinds of athleticism, Julian Edelman had visions of being the next Doug Flutie.
 - A quarterback at Kent State, he passed for 1,820 yards as a senior and added 1,551 rushing yards to break the school's single-season record for total offense set by Joshua Cribbs in 2003.
- Had an offer from the British Columbia Lions of the Canadian Football League to play quarterback but chose to switch to receiver and play in the NFL.
- "It was hard for the fact that you never played the other position [receiver], so you have a huge road ahead of you to learn something at the highest level in the world to it. But the easy part was that you didn't grow up wanting to go to the CFL. I grew up wanting to go to the NFL, having that dream," he said.
- Ten years after being drafted by the Patriots, Edelman finished his classes and graduated from Kent State in the spring of 2019.

VIDEO FEATURES

- Learn where Julian's competitive drive and work ethic come from in this feature segment on "All Access."
- In this <u>feature on Patriots.com</u>, Julian sits down to discuss what graduating from Kent State in the 2019 off-season means to him.
- Earned his first career Pro Bowl invitation in 2014 after finishing eighth in the NFL with 92 receptions.
- Joined Troy Brown and Wes Welker as the only Patriots with 90-plus receptions in consecutive seasons. Through 2019, has recorded four 90-plus reception seasons, second-most in franchise history (Wes Welker, 5).
- Completed a 51-yard touchdown pass to Danny Amendola in the AFC Divisional Playoff win vs. Baltimore (1/10/15), setting an NFL playoff record for the longest pass completion and touchdown pass for a non-quarterback. It was his first career pass attempt and the first touchdown pass by a Patriots player other than a quarterback since 2004.
- Scored on his first career rushing touchdown and became the second Patriot wide receiver to ever rush for a touchdown in the postseason with a five-yard rushing touchdown during the 2019 AFC Wild Card Round. Joined Deion Branch (2005) as the only receivers to accomplish the feat.
- Has compiled 56 rushing attempts for 391 yards in his career, most ever by a Patriots wide receiver.
- · Posted the longest rush by a wide receiver in franchise

history - a 47-yard run in a win vs. Indianapolis (11/18/12).

- Was forced into action as a defensive back due to injuries for eight games in 2011 and made 14 tackles.
- Has registered the most receptions from Tom Brady in the quarterback's career with 568 connections between the two.

SEASONAL REVIEWS

2019 (16/13, 1/1)

- Started and was a key contributor on offense making six catches for 83 yards, rushing once for eight yards and completing a pass to RB James White that went for 32 yards in the season-opening victory vs. Pittsburgh (9/8). Became the sixth Patriot player to reach 500 career receptions with a 9-yard completion from QB Tom Brady in the second quarter, and moved into sixth place on the Patriots all-time receiving yards list, passing Ben Coates.
- Started and contributed offensively with four catches for 51 yards in the victory at Miami (9/15). His 8-yard reception in the first quarter moved him into fifth place all-time in franchise history for all-purpose yards, surpassing Irving Fryar's 8,464 yards.
- Hauled in seven passes for 62 yards including a 3-yard touchdown reception from QB Tom Brady before exiting the game due to injury late in the first half of the win vs. the N.Y. Jets (9/22).
- Caught four balls for a total of 30 yards in the win at Buffalo (9/29).
- Finished with eight catches for 110 yards and a touchdown in the win at Washington (10/6). He moved past Rob Gronkowski into fourth place on the Patriots all-time receptions list and tied Irving Fryar for fifth place on the all-time yardage list with his performance.
- · Finished with over 100 yards receiving for the second

MOST 100-CATCH SEASONS

Edelman had his second career 100-catch season in 2019 after setting a career-high with 105 receptions in 2016. Edelman joined Wes Welker as the only players in franchise history to record multiple 100-catch seasons.

MOST 100 RECEPTION SEASONS/ PATRIOTS HISTORY

5 Wes Welker

2 Julian Edelman

1 Trov Brown

MULTIPLE 1.000-YARDS SEASONS

Edelman had his third career 1,000-yard receiving season in 2019 after eclipsing the mark in Week 14 vs. Kansac City (12/8). He joins Wes Welker (5), Rob Gronkowski (4), Randy Moss (3), Stanley Morgan (3) and Terry Glenn (2) as the only Patriots players with at least two 1,000-yard seasons. Edelman had 1,056 yards receiving in 2013, 1,106 in 2016 and 1,117 yards in 2019.

MOST 1.000 YARD SEASONS/PATRIOTS HISTORY

5 Wes Welker

4 Rob Gronkowski

3 Julian Edelman

3 Randy Moss

3 Stanley Morgan

2 Terry Glenn

RECORD PLAYOFF PASSER

Edelman set an NFL postseason record when he completed a 5f-yard touchdown pass to Danny Amendola in the 2014 Divisional Playoff win vs. Baltimore (1/10/15). It was the longest pass by a non-quarterback in playoff history.

LONGEST PASS COMPLETION IN NFL PLAYOFF HISTORY (Non-quarterbacks)

 Player, Team
 Pass Completion
 Playoff Game

 Julian Edelman, NE
 51-yard TD pass
 AFC Div. vs. BAL (1/10/15)

 Brad Smith, NYJ
 45-yard completion
 AFC Champ. @ IND (1/24/10)

 Antwaan Randle El, PIT
 43-yard TD pass
 Super Bowl XL vs. SEA (2/5/06)

consecutive game with nine catches for 113 yards in the win vs. N.Y. Giants (10/10). He moved past Irving Fryar for fifth place on the all-time yardage list and passed Stanley Morgan for third in franchise history in receptions (537) with his performance. His second consecutive 100-plus yard performance also marked the second time in his career that he surpassed 100 yards receiving in back-to-back games.

- Started at wide receiver and made seven catches for 47 yards in the win at the New York Jets (10/21). Also carried the ball three times for 20 yards.
- Started at wide receiver and caught eight balls for 78 yards and two touchdowns in the win vs. Cleveland (10/27). His two receiving touchdowns tie a career-best for a single game and mark the fifth time in his career that he's reached the mark. Also carried the ball one for a loss of three yards.
- Made 10 catches for 89 yards in the loss at Baltimore (11/3).
 Had 10 catches in a game for the eight time in his career and surpassed Troy Brown (557) with 562 career receptions, second in team history. Also became the fifth player in team history to eclipse 6,000 career receiving yards in the game (6,053).
- Started at wide receiver and hauled in five receptions for 53 yards in the win at Philadelphia (11/17). Threw his first regular season touchdown pass on a 15-yard completion to WR Phillip Dorsett II in the third quarter. His touchdown pass was the game-winning score and moved his career passer rating to a perfect 158.3.
- Recorded eight catches for 93 yards in the win vs. Dallas (11/24). Extended his streak of consecutive games with at least five receptions to seven. Also lined up to return punts for the first time during the season due to an injury to WR Mohamed Sanu Sr. Did not field any of the punts he lined up to receive.
- Caught six passes for 106 yards in the loss at Houston (12/1). With six receptions, Edelman extended his consecutive games with at least five receptions streak to eight games, while eclipsing 100 receiving yards for the third time this season and 14th time in his career. Edelman's 44-yard catch in the third quarter set a new season-long and his touchdown catch in the fourth quarter gave him 35 career touchdown connections with QB Tom Brady, moving him past Wes Welker (34) for the third most touchdown connections with Brady.
- Started at wide receiver and caught eight passes for 95 yards and one touchdown on a 37-yard flea flicker in the first quarter in the loss vs. Kansas City (12/8), Passed Troy

STANDOUT COLLEGE QB TO NFL WR

Edelman began his college football career with a year at the College of San Mateo (Calif.) before transferring to Kent State where, as a senior, he completed 56 percent of his passes (153 of 275 passes for 1,820 yards) with 13 touchdowns. He was also the leading rusher, gaining 1,551 yards on 215 attempts (an average of 7.5 yards per carry) and scoring 13 touchdowns. His offensive numbers broke Kent State's single-season record for total offense set by Joshua Cribbs in 2003.

Said head coach Bill Belichick on the versatility of Edelman: "He played the quarterback position in college at Kent State and all the positions really that he's played in the NFL – covering kicks, returning kicks, slot receiver, outside receiver, slot defender – he didn't do any of those things in college. I think that really speaks to his versatility and how much he's grown as a player and how many things he's learned how to do that he really didn't have much experience with in college. I'd say that's pretty unusual, especially to be as competent in them as he is."

HONORS & AWARDS

2018: Super Bowl LIII Most Valuable Player

2016: AFC Offensive Player of the Week (Week 17)

2014: AFC Pro Bowl, AFC Offensive Player of the Week (Week 9)

2011: AFC Special Teams Player of the (Week 11)

Brown for fourth on the Patriots all-time receptions list on an 18-yard grab in the second quarter and eclipsed 1,000 receiving yards on the season for the third time in his career during the contest. Extended his streak of consecutive games with at least five receptions to nine games. His eight receptions in the game also put him over 90 receptions on the season, marking the fourth time in Edelman's career he's reached the mark and ranks him second in franchise history (Wes Welker, 5). Also rushed once for eight yards.

 Started and caught two passes for nine yards in the win at Cincinnati (12/15). With his second reception, tied Wes Welker for the most receptions (563) from Tom Brady in his

SUPER STAR

Edelman has turned in key performances at key moments in three Super Bowl victories:

- He was named Super Bowl MVP after finishing with 10 receptions for 141 yards and eight first downs in the Super Bowl LIII win over the L.A. Rams (2/3/19). Became the seventh wide receiver to win Super Bowl MVP honors and the second Patriots wide receiver to win the award. Deion Branch was named MVP for his performance in Super Bowl YYYY
- Finished with five receptions for 87 yards, including a miraculous 23-yard, diving finger-tip catch late in the fourth quarter of the Super Bowl LI overtime win over Atlanta (2/5/17). Edelman's catch kept a drive going that led to the game-tying touchdown.
- Caught the game-winning, 3-yard touchdown pass from Tom Brady with 2:06 left to play in the fourth quarter of the Patriots 28-24 Super Bowl XLIX win vs. Seattle (2/1/15).

PATS PUNT RETURN RECORDS

Edelman ranks third in career punt return average in Patriots history with an 11.2-yard average over ten seasons. He also set a franchise record for the best punt return average in a single season with a 15.3-yard average in 2010, which led the AFC and was second in the NFL.

PATRIOTS PUNT RETURN AVERAGE/CAREER

Player	Returns	Average
Mack Herron	74 - 888	12.0
Carl Garrett	43 - 487	11.3
Julian Edelman	177- 1,986	11.2

PATRIOTS PUNT RETURN AVERAGE/SEASON

Player	Average	Year
Julian Edelman	15.3	2010
Mack Herron	14.8	1974
Troy Brown	14.2	2001

PATRIOTS PUNT RETURN TOUCHDOWNS/CAREER

Player	Years	Touchdowns	
Julian Edelman	2009-20	18 4	
Troy Brown	1993-200	7 3	
Irving Fryar	1984-1992	2 3	
Mike Haynes	1976-1982	2 2	

LONGEST PATRIOTS PUNT RETURNS

Player	Yards	Year
Julian Edelman	94t	2010
Mike Haynes	89t	1976

career.

Started at wide receiver and registered five catches for 72 yards in the win vs. Buffalo (12/21). Left the game in the third quarter due to injury and returned in the fourth quarter, making a 30-yard reception on the game-winning drive and catching the two-point conversion to give the Patriots a 24-17 lead late in the game. His first reception broke a tie with Wes Welker to give Edelman the most career connections with Tom Brady at 568.

IN A RUSH

Edelman has 56 rushing attempts for 391 yards, the most rushing attempts and rushing yards by a Patriots wide receiver

MOST RUSHING ATTEMPTS BY A PATRIOTS RECEIVER

Player	Rushes
Julian Edelman	56
Irving Fryar	35
Troy Brown	29
Darryl Stingley	28
Stanley Morgan	21

MOST RUSHING YARDS BY A PATRIOTS RECEIVER

MIOSI KOSMING TAKOS BT A PATRIOTS RECEIVED						
Player	Rushing Yards					
Julian Edelman	391					
Darryl Stingley	244					
Irving Fryar	188					
Troy Brown	178					

100-YARD PERFORMANCES

REGULAR SEASON 100-YARD GAMES (14) THE OPPONENT NO. YDS AVG. LG

DATE	OPPONENT	NO.	YDS	AVG.	LG	TD
1/3/10	at Houston	10	103	10.3	25	0
9/29/13	at Atlanta	7	118	16.9	44	0
11/24/13	vs. Denver	9	110	12.2	43	2
12/1/13	at Houston	9	101	11.2	25	0
12/15/13	at Miami	13	139	10.7	24t	1
12/7/14	at San Diego	8	141	17.6	69t	1
10/11/15	at Dallas	4	120	30.0	59t	1
12/4/16	vs. L.A. Rams	8	101	12.6	32	0
1/1/17	at Miami	8	151	18.9	77t	1
10/29/18	at Buffalo	9	104	11.6	26	0
11/11/18	at Tennessee	9	104	11.6	30	0
10/6/19	at Washington	8	110	13.8	31	1
10/10/19	vs. N.Y. Giants	9	113	12.6	36	0
12/1/19	at Houston	6	106	17.7	44	0
POSTSEASON 100-YARD GAMES (6)						
DATE	OPPONENT	NO.	YDS	AVG.	LG	TD

DA12	OI I OIILIII	,,,,,		A			
2/1/15	vs. Seattle	9	109	12.1	23	1	
1/16/16	vs. Kansas City	10	100	10.0	14	0	
1/14/17	vs. Houston	8	137	17.1	48	0	
1/22/17	vs. Pittsburgh	8	118	14.8	41	1	
1/13/19	vs. L.A. Chargers	9	151	16.8	35	0	
2/3/19	vs. L.A. Rams	10	141	14.1	27	0	

10-RECEPTION PERFORMANCES

PEGLII AR SEASON 10-PECERTION GAMES (8)

REGULAR SEASON TO-RECEPTION GAMES (6)							
DATE	OPPONENT	NO.	YDS	AVG.	LG	TD	
1/3/10	at Houston	10	103	10.3	25	0	
9/12/13	vs. N.Y. Jets	13	78	6.0	10	0	
12/15/13	at Miami	13	139	10.7	24t	1	
9/21/14	vs. Oakland	10	84	8.4	15	0	
11/23/14	vs. Detroit	11	89	8.1	16	0	
9/10/15	vs. Pittsburgh	11	97	8.8	14	0	
9/20/15	at Buffalo	11	97	8.8	22	0	
11/3/19	at Baltimore	10	89	8.9	25	0	

POSTSEASON 10-RECEPTION GAMES (3)

					0, 11,120 (0)				
	DATE	OPPONENT	NO.	YDS	AVG.	LG	TD		
	1/19/14	at Denver	10	89	8.9	18	1		
	1/16/16	vs. Kansas City	10	100	10.0	14	0		
	2/3/19	vs. L.A. Rams	10	141	14.1	27	0		

- Caught three passes for 26 yards in the loss vs. Miami (12/29). His three catches helped him eclipse the 100-catch mark on the season and joined Wes Welker as the only receivers in franchise history to have multiple seasons reaching the mark. Finished the regular season with 1,117 receiving yards and set a new career-high.
- Started at wide receiver and caught three passes for 30 yards while carring the ball twice for 12 yards including a five-yard touchdown run in the AFC Wild Card loss vs. Tennessee (1/4). Edelman's second-quarter touchdown run was the first rushing touchdown of his career and made him the second wide receiver in Patriots history to run for a touchdown during the playoffs (Deion Branch, 2005).

SINGLE-GAME CAREER HIGHS

REGULAR SEASON:

Receptions: 13 at Miami (12/15/13) vs. N.Y. Jets (9/12/13) Receiving Yards: 151 at Miami (1/1/17) Receiving TDs: Five times. Most recent: vs. Cleveland (10/27/19) Longest Reception: 77t at Miami (1/1/17) Rushing Attempts: 3 at Arizona (9/11/16) vs. Houston (9/22/16) **Rushing Yards:** 47 vs. Indianapolis (11/18/12) Longest Rush: 47 vs. Indianapolis (11/18/12) Kickoff Returns: at Denver (10/11/09) Kick Return Long: at Miami (9/12/11) 37 vs. N.Y. Jets (9/12/13) Punt Returns: 6 Punt Return Yards: 117 vs. Indianapolis (11/18/12)

Edelman's three receptions moved him to 118 career postseason receptions, second-most all-time (Jerry Rice, 151). Also returned one kickoff for 10 yards in the game.

vs. Miami (1/2/11)

at Miami (9/12/11)

2018 (12/12, 3/3)

Punt Return Long: 94t

Combined Ret. Yds: 124

- Started all 12 regular-season games he appeared in and totaled 74 receptions for 850 yards and six touchdowns.
 Also tallied nine rushing attempts for 107 yards and completed the first two regular-season pass attempts of his career for 43 yards. Returned 20 punts for 154 yards on special teams.
- Started all three postseason contests and led the team with 26 receptions for 388 yards and rushed twice for 15 yards. Returned 10 punts for 77 yards on special teams.
- Missed the first four games of the season due to NFL suspension.
- Posted two 100-yard receiving performances in the regular season:
 - Week 9 at Buffalo (104)
 - Week 11 at Tennessee (104)
- Compiled two 100-yard receiving performances in the playoffs:
 - AFC Divisional Playoff vs. L.A. Chargers (151)
 - Super Bowl LIII vs. L.A. Rams (141)
- Started his first game back from a four-game suspension and contributed with seven receptions for 57 yards while also handling punt return duties, with two punts returned for 20 yards during the victory vs. Indianapolis (10/4).
- Started and caught four balls for 54 yards, including a 17-yard second quarter touchdown reception to give the Patriots a two score lead late in the first half of the victory vs. Kansas City (10/14).
- Started at receiver and finished with a game-high 104 yards on nine receptions, marking his first 100-yard effort of 2018 in the win at Buffalo (10/29).
- Started and caught six balls for 71 yards, while also rushing twice for 28 yards in the victory vs. Green Bay (11/4). Also completed his first regular-season pass to RB James White for a 37-yard gain. In the fourth quarter with the score tied at 17. that put the Patriots deep into Green Bay territory on

the go-ahead touchdown drive.

- Started and caught a game-high nine passes for 104 yards, while also completing a pass that went for 6 yards to QB Tom Brady for the second straight week in the game at Tennessee (11/11).
- Started at receiver and caught four pases for 84 yards, including a 21-yard touchdown reception that broke a 13-13 tie in the third quarter of the win at the New York Jets (11/25).
- Started and caught a game-high nine passes for 86 yards at Miami (12/9), including a 2-yard touchdown reception in the second quarter that helped QB Tom Brady pass Peyton Manning for the most touchdown passes all-time (regular season and playoffs combined) in NFL history.
- Started and made six receptions for 70 yards, including a 32-yard touchdown reception on a catch-and-run effort on fourth down in the third quarter that gave the Patriots a two-score lead in the win vs. Buffalo (12/23). His six receptions moved him past Ben Coates and into fifth place alltime on Patriots receptions list. Also handled punt return duties with two returns for 37 yards.
- Caught nine passes for a postseason career-high 151 yards, setting a new Patriots mark with his fifth career 100-yard postseason receiving game in the AFC Divisional Playoff win vs. L.A. Chargers (1/13).
- Caught a game-high seven passes for 96 yards, including two clutch receptions on third down during the game-winning overtime drive in the AFC Championship victory at Kansas City (1/20).
- Became just the seventh wide receiver to be named Super Bowl MVP for his performance in Super Bowl LIII vs. the Los Angeles Rams (2/3), catching 10 passes for a total of 141 yards as the focal point of the offense in the franchise's sixth Super Bowl victory. Eight of his 10 receptions resulted in first downs. His 141-yard performance gave him 1,412 career postseason receiving yards and pushed him into second place all-time on the postseason receiving yards list, trailing only Jerry Rice (2,245). His sixth 100-yard receiving game in the postseason pushed him into a tie with Michael Irvin (6) for second-most in NFL postseason history, trailing only Jerry Rice (8).

2017 (0/0, 0/0)

 Suffered a knee injury in the preseason at Detroit (8/25) and was placed on injured reserve on Sept. 2.

2016 (16/13, 3/3)

- Appeared in all 16 regular-season games with 13 starts and led the team with 98 receptions for 1,106 yards and three touchdowns. Also rushed 12 times for 57 yards, returned 15 punts for 135 yards, three kickoffs for 44 yards and made one special teams tackle.
- Ranked fourth in the NFL with 98 receptions and posted seven or more receptions in a game nine times.
- Started all three postseason contests and led the team with 21 receptions for 342 yards and one touchdown. Also rushed twice for 14 yards, returned seven punts for 66 yards and attempted one pass that fell incomplete.
- Posted two 100-yard receiving performances in the regular season:
 - · Week 13 vs. Los Angeles (101)
 - Week 17 at Miami (151)
- Compiled two 100-yard receiving performances in the playoffs:
 - · AFC Divisional Playoff vs. Houston (137)
 - · AFC Championship Game vs. Pittsburgh (118)
- Caught four passes for 37 yards, including a 12-yard touchdown reception from Tom Brady in the third quarter to mark his first score of the season in the win at Buffalo (10/30). His first quarter rushing attempt was the 36th of his career, pushing him in front of Irving Fryar for the most rushing attempts by a Patriots receiver.
- Led the team with eight catches for 77 yards and a touchdown in the win at San Francisco (11/20).
- Led the team with eight receptions for 83 yards in the win at N.Y. Jets (11/27).
- Finished with a team-high eight receptions for 101 yards to mark his first 100-yard game of 2016 in the win vs. Los Angeles (12/4).
- Led the Patriots with five receptions for 89 yards in the win vs. N.Y. Jets (12/24) and also returned two punts for a total of 12 yards.

PLAYOFF PUSH

Julian Edelman is the Patriots all-time playoff leader with 118 receptions and 1,442 receiving yards. He ranks second all-time in postseason receiving yards and is one of 15 players with at least 1,000 postseason receiving yards.

MOST POSTSEASON RECEPTIONS IN NFL HISTORY MOST POSTSEASON RECEPTIONS IN TEAM HISTORY 1. Jerry Rice 1. Julian Edelman 118 118 2. Julian Edelman 2. Rob Gronkowski 21 3. Reggie Wayne 93 3. Wes Welker 69 4t. Hines Ward 88 58 4. Trov Brown 4t. Wes Welker 88 5. Danny Amendola 57 6. Michael Irvin 27 7. Andre Reed 85 MOST POSTSEASON RECEIVING YARDS IN TEAM HISTORY 8 Rob Gronkowski Ω1 1. Julian Edelman 1 442 9. Thurman Thomas 76 10. Cliff Branch 73 2. Rob Gronkowski 1.163 11t. Fred Biletnikoff 70 3. Deion Branch 852 11t. Anguan Boldin 70 4. Danny Amendola 709 13t. Art Monk 5. Troy Brown 694

- Set a career-long when he scored on a 77-yard touchdown in the third quarter of the win at Miami (1/1) to finish with eight total receptions for a career-best 151 yards. The performance marked Edelman's 11th career 100-yard game and also led him to finish with his second career 1,000yard receiving season after setting a single-season best with 1,106 yards. Earned AFC Offensive Player of the Week honors for his performance.
- Set a franchise record for most postseason receptions with 76 after turning in an eight-catch performance for 137 yards in the Divisional Round victory vs. Houston (1/14).
 Marked his third career 100-yard postseason game and also added one rush for 12 yards in the win.
- Hauled in nine catches in the Patriots AFC Championship victory vs. Pittsburgh (1/22). Moved past Deion Branch for the most receiving yards in Patriots postseason history. His 118 receiving yards in the game marked the fourth 100-yard game of his postseason career and his second straight 100-yard game of the 2016 postseason. The game also marked Edelman's ninth-straight postseason contest with six or more receptions which is the second-longest such streak in postseason history (Wes Welker, 10 - 2008-141)
- Started at wide receiver and hauled in five passes for 87 yards, including a miraculous bobbling 23-yard catch between three defenders on the game-tying drive at the end of regulation vs. Atlanta in Super Bowl LI (2/5). Also returned three punts for 40 yards. His five receptions gave him 89 career postseason catches, good for third all-time in NFL postseason history.

2015 (9/9, 2/2)

- Started all nine games he played in and finished the regular season with 61 receptions for 692 yards (11.3 avg.) and a career-high seven touchdowns. Also returned 10 punts for 81 yards (8.1 avg.) and rushed three times for 23 yards (7.7 avg.).
- Started both playoff games and led the team with 17 receptions for 153 yards (9.0 avg). Also returned one punt for 16 yards.
- Missed the final seven games of the regular season with a foot injury.
- Posted two 10-reception and one 100-yard receiving performances:
 - · Week 1 vs. Pittsburgh (11 rec., 97 yds.)
 - Week 2 at Buffalo (11 rec., 97 yds.)
 - Week 5 at Dallas (4 rec., 120 yds.)
- Started at wide receiver and posted a game-high 11 receptions for 97 yards in the win vs. Pittsburgh (9/10).
- Led the team with 11 catches for 97 yards and added two touchdowns at Buffalo (9/20).
- Caught four passes for 120 yards and one touchdown in the win at Dallas (10/11).
- Posted seven receptions for 81 yards and two touchdowns vs. Miami (10/29).
- Caught four passes for 53 yards before leaving the game with a foot injury on the final play of the first quarter in the win at N.Y. Giants (11/15).
- Returned to action after missing seven games with a foot injury and tied his career postseason high with 10 catches for 100 yards in the Divisional Playoff victory vs. Kansas City (1/16).

RUNNING TO SCORE

Julian Edelman scored his first career rushing touchdown on a 5-yard run in the second-quarter of the 2019 AFC Wild Card round. It was the second time in team history that a wide receiver has scored a rushing touchdown in the playoffs.

RUSHING TOUCHDOWNS BY A PATRIOTS WIDE RECEIVER (POSTSEASON)

Julian Edelman – 5-yard touchdown run in AFC Wild Card vs. Tennessee on Jan. 4, 2019

Deion Branch – 23 yard touchdown run in AFC Championship at Pittsburgh on Jan. 23, 2005

RUSHING TOUCHDOWNS BY A PATRIOTS WIDE RECEIVER (REGULAR SEASON)

Cordarrelle Patterson – 5-yard touchdown run vs. Green Bay on Nov. 4, 2018

David Patten – 29-yard touchdown run at Indianapolis on Oct. 21, 2001

Irving Fryar – 8-yard touchdown run at Seattle on Nov. 17,

Darryl Stingley – 34-yard touchdown run vs. Kansas City on Sept. 18, 1977

Darryl Stingley – 23-yard touchdown run vs. Baltimore on Oct. 6. 1974

2014 (14/13, 3/3)

- · Earned his first career Pro Bowl invitation.
- Played in 14 regular-season games with 13 starts and led the team with 92 receptions for 972 yards and four touchdowns. Also the team's chief punt returner, Edelman returned 25 punts for 299 yards (12.0 avg.) and one touchdown. Also compiled 94 yards rushing on 10 attempts (9.4 avg.).
- Finished ranked in the NFL's top-10 in receptions (8th), receiving yards (10th) and punt return avg. (2nd) despite missing the final two games of the regular season due to injury.
- Started all three postseason contests and led the team with 26 receptions for 281 yards and one touchdown.
 Caught eight or more passes in all three games. Also returned nine punts for 143 yards and rushed twice for 19 yards. Edelman also attempted his first career pass - a 51yard touchdown to Danny Amendola in the AFC Divisional Playoff vs. Baltimore (1/10).
- Was inactive at N.Y. Jets (12/21) and vs. Buffalo (12/28) due to injury.
- · Eclipsed 100 yards receiving once:
 - · Week 14 at San Diego (141)
- Posted 10 or more receptions twice:
 - · Week 3 vs. Oakland (10)
 - · Week 12 vs. Detroit (11)
- Compiled five or more receptions in 11 of 14 regular-season games.
- Started in the season opener at Miami (9/7) and led the team with six receptions for 95 yards, all in the first half.
 His 95 receiving yards were a personal best for a first half.
 Also had two rushes for 21 yards.
- Led the team with six receptions for 81 yards and one touchdown in the win at Minnesota (9/14), including a 44-

- yard catch for the second straight week.
- Led the team with 10 receptions for 84 yards in the win vs. Oakland (9/21), his fourth career game with 10 or more catches.
- Led the team with nine receptions for 91 yards and rushed once for 10 yards in the win at Buffalo (10/12).
- Posted nine catches for 89 yards and one touchdown in the win vs. Denver (11/2). Also earned AFC Special Teams Player of the Week honors after returning a punt 84 yards for a touchdown, setting a new franchise record for most punt return touchdowns (4).
- Led the team with a game-high 11 receptions for 89 yards in the win vs. Detroit (11/23). It was his fifth career game with 10 or more catches.
- Led all receivers with eight catches for a career-high 141 yards, including a career-long 69-yard touchdown in the fourth quarter to help seal a 23-14 win at San Diego (12/7). It was his sixth career 100-yard game and the first of 2014, while his 69-yard touchdown was the longest reception by any Patriots player that season.
- Led the team with seven receptions for 88 yards and one touchdown in the win vs. Miami (12/14).
- Started at wide receiver in the AFC Divisional Playoff win vs. Baltimore (1/10), leading the team with eight catches for 74 yards and returning three punts for 45 yards. Edelman also threw his first career NFL pass, catching a lateral from Tom Brady and then completing a 51-yard touchdown pass up the left sideline to Danny Amendola, the longest pass by a non-quarterback in NFL postseason history. It was also the Patriots' first touchdown pass by a non-quarterback since 2004 and the first by a wide receiver since 2001.
- Started at wide receiver in the AFC Championship Game win vs. Indianapolis (1/18), leading the team with nine catches for 98 yards. Also rushed once for 12 yards and returned three punts for 71 yards (23.7 avg.), with a long of 45.
- Caught the game-winning, 3-yard touchdown pass from Tom Brady with 2:06 left to play in the fourth quarter of the Patriots' 28-24 Super Bowl XLIX win vs. Seattle (2/1). Started the game at wide receiver and tallied nine catches for 109 yards and one touchdown. Also rushed once for seven yards and returned three punts for 27 yards. Hauled in two crucial third-down passes during a key fourth-quarter drive in the Super Bowl. He caught a 21-yard pass on third-and-14 and a 21-yard pass on third-and-8 on a drive that ended in a touchdown pass to bring the Patriots within three points at 24-21.

2013 (16/11, 2/1)

- Played in all 16 regular-season games with 11 starts and led the team with career-highs in receptions (105), receiving yards (1,056) and receiving touchdowns (6). Also returned 35 punts for 374 yards.
- Appeared in both postseason contests with one start and led the team with 16 receptions for 173 yards and a touchdown.
- · Caught seven or more passes in 10 games.
- · Eclipsed 100 yards receiving four times:
 - · Week 4 at Atlanta (118)
 - Week 12 vs. Denver (110)
 - Week 13 at Houston (101)

- Week 15 at Miami (139)
- · Posted 10 or more receptions twice:
 - Week 2 vs. N.Y. Jets (13)
 - · Week 15 at Miami (13)
- · Scored two touchdowns twice:
 - Week 1 at Buffalo
 - Week 12 vs. Denver
- Caught seven passes for 79 yards and two touchdowns at Buffalo (9/8), marking his first regular-season contest with two TD catches
- Caught a career-high 13 passes for 78 yards and rushed once for four yards vs. N.Y. Jets (9/12). Also returned six punts for 72 yards.
- Registered his second career 100-yard receiving performance at Atlanta (9/29) after finishing with seven receptions for 118 yards including a season-long 44-yard catch that helped set up a Patriots touchdown.
- Caught nine passes for 110 yards and two touchdowns vs.
 Denver (11/24), marking his third career 100-yard receiving game and second of the season. It was also his third career two-touchdown game and second of the season.
- Posted his second straight 100-yard receiving performance at Houston (12/1), catching nine passes for 101 yards.
- Caught six passes for 64 yards, a touchdown and a twopoint conversion in the comeback win vs. Cleveland (12/8).
 Edelman's TD came with 1:01 remaining in the fourth quarter and drew New England to within one possession.
- Tied a career high with 13 receptions and set a career high with 139 receiving yards and a touchdown at Miami (12/15).
- Caught nine passes for 65 yards vs. Buffalo (12/29) and in the process, eclipsed the 100 reception and 1,000 yard receiving marks for the first time in his career. Joined Wes Welker and Troy Brown as the only Patriots receivers with 100 receptions in a season and became the 10th receiver in team history with 1,000 yards receiving in a single season.
- Totaled 10 receptions for 84 yards and a touchdown in the AFC Championship Game at Denver (1/19).

2012 (9/3, 0/0)

- Played in nine games with three starts and caught 21 passes for 235 yards (11.2 avg) and three touchdowns. Returned 17 punts for 263 yards (15.5 avg) and tied a team record with his third career punt return for a touchdown.
- Also rushed four times for 45 yards and returned three kickoffs for 38 yards.
- Caught four passes for 28 yards and his second career regular-season touchdown reception at Baltimore (9/23).
 Also returned one punt for 11 yards.
- Was inactive due to injury at Seattle (10/14), vs. Denver (10/7) and at Buffalo (9/30).
- Scored on a 68-yard punt return in the second quarter and also had a 2-yard touchdown reception in the third quarter vs. Indianapolis (11/18) to become the first Patriots player to score on a return and have a touchdown reception in the same game since Irving Fryar vs. Indianapolis on Nov. 10, 1985. Had the longest run from scrimmage for a wide receiver in Patriots history with a 47-yard scamper in the fourth quarter. Also added a 49-yard punt return in the fourth quarter.

- Recorded his second straight game with two touchdowns

 a 22-yard fumble return on a kickoff and a 56-yard touchdown reception in the win at N.Y. Jets (11/22). Also returned two punts for 32 yards (16.0 avg) and had one rush for three yards. Left the game in the third quarter with a head injury and did not return.
- Was placed on injured reserve with a foot injury on Dec. 4, after suffering the injury in the win at Miami (12/2).

2011 (13/0, 3/0)

- Appeared in 13 regular-season games and played offense, defense and special teams throughout the season.
- Appeared in all three postseason games and caught two passes for 19 yards and rushed once for -1 yards on offense. Combined for two tackles on defense. On special teams, returned four punts for 35 yards, three kickoffs for 73 yards and made one special teams tackle.
- Caught four passes for 34 yards and rushed four times for 30 yards on offense.
- Compiled 14 tackles during eight appearances at defensive back.
- On special teams, returned 28 punts for 296 yards and a touchdown, 12 kickoffs for 284 yards and made five tackles.
- Was inactive vs. N.Y. Jets (10/9) and Dallas (10/16) due to injury.
- · Was a healthy scratch at Pittsburgh (10/30).
- · Saw his first action on defense at N.Y. Jets (11/13).
- Earned AFC Special Teams Player of the Week (Wk. 11) after returning a punt 72 yards for a touchdown on Monday Night Football vs. Kansas City (11/21).
- Played as a reserve at wide receiver, return specialist and defensive back in the Divisional Playoff game vs. Denver (1/14). Caught one pass for 11 yards, made one defensive tackle and returned two punts for 28 yards (14.0 avg).
- Saw time in all three phases of the game in the AFC Championship vs. Baltimore (1/22). Caught an eight-yard pass, rushed once for a loss of a yard, made one tackle and returned two punts for 7 yards.
- Played in a reserve role at wide receiver and on special teams in Super Bowl XLVI vs. N.Y. Giants (2/5). Returned three kickoffs for 73 yards with a long return of 31 yards.

2010 (15/3, 1/1)

- Played in 15 games with three starts in three-wide receiver sets.
- Finished the season with 21 punt returns for 321 yards and set a franchise record for the highest punt return average in a single-season with a 15.3-yard average. Led the AFC and finished second in the NFL behind Chicago's Devin Hester (17.1-yard return average) with the 15.3-yard average.
- Also had 14 rushing yards on two carries and 86 yards on seven receptions.
- Set a franchise record with a 94-yard punt return for a touchdown vs. Miami (1/2). Recorded a then-career-high 40-yard reception from Tom Brady in the first quarter against the Dolphins and a 13-yard rush. Finished with three catches for 72 yards, 13 rushing yards, four punt returns for 112 yards and a touchdown, and two fair catches against the Dolphins.
- Registered a then-career-long 42-yard punt return in the second quarter at Chicago (12/12). Also had a 71-yard punt return for a touchdown called back due to a penalty in the

- second quarter.
- Started at wide receiver in the postseason game vs. N.Y. Jets (1/16). Had one rush for 11 yards, one reception for 12 yards and returned two punts for 42 yards, including a 41-yard punt return.

2009 (11/7, 1/1)

- Played in 11 games with seven starts and finished the year with 37 receptions for 359 yards and one touchdown, 11 kickoff returns for 241 yards, six punt returns for 63 yards and two rushing attempts for five yards.
- Started in the postseason game vs. Baltimore (1/10) and led
 the team with six catches for 44 yards with two touchdown
 receptions. Also returned one punt for 28 yards. Became
 the first Patriots rookie to catch two touchdown passes in
 a postseason game when he scored on a 6-yard pass from
 Tom Brady in the second quarter and a 1-yard touchdown
 reception in the third quarter.
- Was inactive for the season-opener vs. Buffalo (9/14) and missed four games due to injury: at Tampa Bay (10/25), vs. Miami (11/8), at New Orleans (11/30) and at Miami (12/6).
- Made his NFL debut at the N.Y. Jets (9/20) when he started in place of an injured Wes Welker. Led the team with eight receptions for 98 yards.
- Hauled in his first career touchdown reception at Indianapolis (11/15) on a 9-yard pass from Tom Brady in the second quarter.
- Set then-career-highs with 10 catches for 103 yards in the regular-season finale at Houston (1/3), seeing increased action following a first-quarter injury to Wes Welker.

COLLEGE

- Played in 31 games to finish his career at Kent State with 4,997 yards passing and 2,664 yards rushing.
- Compiled a career high 3,190 yards of total offense in his senior season with the Golden Flashes and finished his career with 30 touchdown passes and 22 rushing scores.
- Was the Golden Flashes' starting quarterback as a senior in 2008, playing in 12 games and completing 153-of-275 passes for 1,820 yards and 13 touchdowns with 11 interceptions.
- Posted record-setting numbers as a redshirt freshman quarterback at the College of San Mateo in 2005 before transferring to Kent State.
- Named the Most Valuable Player in All-State Region I by the California Community College Football Coaches Association
- Passed for 1,312 yards and 14 touchdowns and rushed for a school-record 1,253 yards and 17 scores.
- Helped lead San Mateo to an 8-3 record and second-place finish in the NorCal Conference.

PERSONAL

- Born May 22, 1986, to Angie and Francis Edelman.
- As senior at Woodside (Calif.) High School in 2004, led the Wildcats to a 13-0 record and Central Coast Section championship and was named first-team all-league and all-county.
- Totaled 2,237 passing yards and 29 touchdowns in his high school career and also rushed for 964 yards and 13 touchdowns
- · Majored in business management at Kent State.

JULIAN EDELMAN STATISTICS

VICY DETLIBNE

DUNT DETUDNE

POS: WR HT: 5-10 WT: 198 LBS YEAR: 11TH ACQ: D7a-09 (232ND) COLLEGE: KENT STATE BORN: 5/22/86 DUCLING

REGULAR SEASON OFFENSIVE STATISTICS -

DECEIVING

				RE	CEIVII	NG			R	USHIN	G			KICI	(REIU	JKN	5		PU	JNI K	EIUH	NS	
Year	Team	G/S	NO	YDS	AVG	LG	TD	NO	YDS	AVG	LG	TD	NO	YDS	AVG	LG	TD	NO	FC	YDS	AVG	LG	ΓD
2009	Patriots	11/7	37	359	9.7	29	1	2	5	2.5	5	0	11	241	21.9	32	0	6	1	63	10.5	35	0
2010	Patriots	15/3	7	86	12.3	40	0	2	14	7.0	13	0	0	0	0.0	0	0	21	6	321	15.3	94t	1
2011	Patriots	13/0	4	34	8.5	11	0	4	8	2.0	6	0	12	284	23.7	37	0	28	7	296	10.6	72t	1
2012	Patriots	9/3	21	235	11.2	56t	3	4	45	11.3	47	0	3	38	12.7	32	0	17	1	263	15.5	68t	1
2013	Patriots	16/11	105	1056	10.1	44	6	2	11	5.5	7	0	0	0	0.0	0	0	35	23	374	10.7	43	0
2014	Patriots	14/13	92	972	10.6	69t	4	10	94	9.4	25	0	0	0	0.0	0	0	25	6	299	12.0	84t	1
2015	Patriots	9/9	61	692	11.3	59t	7	3	23	7.7	12	0	0	0	0.0	0	0	10	1	81	9.2	19	0
2016	Patriots	16/13	98	1106	11.3	77t	3	12	57	4.8	9	0	3	44	14.7	19	0	15	7	135	9.0	23	0
2017	Patriots							I	njured	Reserv	ve												
2018	Patriots	12/12	74	850	11.5	34	6	9	107	11.9	20	0	0	0	0.0	0	0	20	11	154	7.7	25	0
2019	Patriots	16/13	100	1117	11.2	44	6	8	27	3.4	8	0	1	19	0.0	0	0	0	0	0	0.0	0	0
Totals	– 11 Years	131/84	599	6,507	10.9	77t	36	56	391	7.0	47	0	30	626	20.9	37	0	177	63	1,986	11.2	94t	4

Additional Statistics: Defensive Tackles: 2011 (10); Special Teams Tackles: (7) 2011 (5), 2012 (1), 2016 (1); 22-yard Kickoff Fumble Return for TD at N.Y. Jets (11/22/12); 4 Pass Completions for 90 Yards and 1 Touchdown: 1 Pass Completion for 37 yards vs. Green Bay (11/4/18), 1 Pass Completion for 6 yards at Tennessee (11/11/18), 1 Pass Completion for 32 yards vs. Pittsburgh (9/8/19). 1 Pass Completion for a 15-Yard Touchdown at Philadelphia (11/17/19).

POSTSEASON OFFENSIVE STATISTICS -

				RE	CEIVII	NG			R	USHIN	IG			KICK	RETU	IRNS			PU	NT R	ETUR	NS	
Year	Team	G/S	NO	YDS	AVG	LG	TD	NO	YDS	AVG	LG	TD	NO	YDS	AVG	LG	TD	NO	FC	YDS	AVG	LG	TD
2009	Patriots	1/1	6	44	7.3	24	2	0	0	0.0	0	0	0	0	0.0	0	0	1	1	28	28.0	28	0
2010	Patriots	1/1	1	12	12.0	12	0	1	11	11.0	11	0	0	0	0.0	0	0	2	0	42	21.0	41	0
2011	Patriots	3/0	2	19	9.5	11	0	1	-1	-1.0	-1	0	3	73	24.3	31	0	4	2	35	8.8	15	0
2012	Patriots							Ir	njured	Reser	ve												
2013	Patriots	2/1	16	173	10.8	27	1	0	0	0.0	0	0	0	0	0.0	0	0	5	0	36	7.2	15	0
2014	Patriots	3/3	26	281	10.8	23	1	2	19	9.5	12	0	0	0	0.0	0	0	9	2	143	15.9	45	0
2015	Patriots	2/2	17	153	9.0	19	0	1	11	11.0	11	0	0	0	0.0	0	0	1	0	16	16.0	16	0
2016	Patriots	3/3	21	342	16.3	48	1	2	14	7.0	12	0	0	0	0.0	0	0	7	7	66	9.4	26	0
2017	Patriots							lr	njured	Reser	ve												
2018	Patriots	3/3	26	388	14.9	35	0	2	15	7.5	8	0	0	0	0	0	0	10	3	77	7.7	16	0
2019	Patriots	1/1	3	30	10.0	20	0	2	12	6.0	7	1	1	10	10.0	10	0	0	0	0	0.0	0	0
Totals	– 11 Years	19/15	118	1,442	12.2	48	5	11	81	7.4	12	1	4	83	20.8	31	0	39	15	443	11.4	45	0

Additional Statistics: Defensive Tackles: 2011 (2); Special Team Tackles: 2011 (1); 51-yard Touchdown Pass vs. Baltimore (1/10/15); 1 Pass Attempt vs. Atlanta (2/5/17).

EDELMAN'S CAREER GAME-BY-GAME

				F	RECEIVII	NG				RUSHIN	IG			KI	CK RETU	RNS			Pl	JNT R	ETURN	S	
	PPONENT uffalo	P/S	NO	YDS nactive	AVG	LG	TD	NO	YDS	AVG	LG	TD	NO	YDS	AVG	LG	TD	NO	FC	YDS	AVG	LG	TD
	Y. Jets	S	8	98	12.3	29	0				-		2	39	19.5	22	0	1	0	2	2.0	2	0
09/27 At	lanta	p	3	20	6.7	11	0	1	5	5.0	5	0	-	-	-	-	-	-	-	-	-	-	-
	altimore	p	1	12	12.0	12	0	-	-	-	-	-	-	-	-	-	-	-	-	-	-	-	-
	enver	p	3	15	5.0	6	0	-	-	-	-	-	4	93	23.3	32	0	2	0	22	11.0	16	0
	nnessee	S	6	43	7.2	16	0	-	-	-	-	-	1	25	25.0	25	0	3	0	39	13.0	35	0
	mpa Bay			nactive																			
	iami dianapolis	D	2	nactive 14	7.0	9t	1																
	Y. Jets	S	3	26	8.7	11	0	1	0	0.0	0	0	3	68	22.7	28	0		Ċ				
	ew Orleans	,		nactive	0.7		·			0.0			,	00	22.1	20	٠						
	iami			nactive																			
	arolina	S	-	-		-	-	-		-	-	-	-			-	-	-		-	-	-	-
12/20 at Bu	uffalo	S	-	-	-	-	-	-	-	-	-	-	-	-	-	-	-	-	-	-	-	-	-
	cksonville	S	1	28	28.0	28	0	-	-	-	-	-	1	16	16.0	16	0	-	-	-	-	-	-
01/03 at Ho	ouston	S	10	103	10.3	25	0	-	-	-	-	-	-	-	-	-	-	0	1	0	0.0	0	0
2009 Totals		11/7	37	359	9.7	29	1	2	5	2.5	5	0	11	241	21.9	32	0	6	1	63	10.5	35	0
	altimore	S	6	44	7.3	24	2	-			-	-	-	-		-	-	1	1	28	28.0	28	0
2009 Postse	ason	1/1	6	44	7.3	24	2	0	0	0.0	0	0	0	0	0.0	0	0	1	1	28	28.0	28	0
2010 0	DDANENT	D/C	NO		RECEIVII		TD	ш0	VDC	RUSHIN		TD	но.		CK RETU		TD	но.			ETURN		TD
	PPONENT ncinnati	P/S		YDS nactive	AVG	LG	Iυ	NO	YDS	AVG	LG	TD	NO	YDS	AVG	LG	עו	NO	rc	צעז	AVG	LG	TD
	ncinnati Y. Jets	р	1	nactive 6	6.0	6	0											2	0	26	13.0	15	0
	ıffalo	S	3	8	2.7	6	0	1	1	1.0	1	0						-	-		13.0	-	-
	iami	D	-	-		-	-					-				-	-				-	-	-
	altimore	p	-			-	-	-			-	-	-	-	-	-	-	2	0	16	8.0	10	0
10/24 at Sa	n Diego	p	-	-		-	-	-		-	-	-	-	-	-	-	-	2	0	37	18.5	34	0
10/31 M	innesota	p	-	-	-	-	-	-	-	-	-	-	-	-	-	-	-	1	0	4	4.0	4	0
11/07 at CI	eveland	p	-	-	-	-	-	-	-	-	-	-	-	-	-	-	-	-		-	-	-	-
	ttsburgh	p	-	-	-	-	-	-	-	-	-	-	-	-	-	-	-	1	2	12	12.0	12	0
	dianapolis	p	-	-	-	-	-	-	-	-	-	-	-	-	-	-	-	0	1	0	0.0	0	0
	etroit	p	-	-	-	-	-	-	-	-	-	-	-	-	-	-	-	3	0	47	15.7	28	0
	Y. Jets	p	-	-	-	-	-	-	-	-	-	-	-	-	-	-	-	1	0	13	13.0	13	0
	nicago reen Bay	S	-	-	-	-	-	-	-		-	-	-	-	-	-	-	2	0	43 11	21.5	42 7	0
	uffalo	D	-				-			-	-					-	Ī	0	1	0	0.0	0	0
	iami	S	3	72	24.0	40	0	1	13	13.0	13	0		i.			į.	4	2	112	28.0	94t	1
2010 Totals	iuiiii	15/3	7	86	12.3	40	ŏ	2	14	7.0	13	Ö	0	0	0.0	0	0	21	6	321	15.3	94t	1
	Y. Jets	S	1	12	12.0	12	0	1	11	11.0	11	0		-	-	-		2	0	42	21.0	41	0
2010 Postsea	ason	1/1	7	56	8.0	24	2	1	11	11.0	11	0	0	0	0.0	0	0	2	0	42		41	0
2011 0	PPONENT	P/S	NO	YDS	RECEIVII AVG	NG LG	TD	NO	YDS	RUSHIN AVG	IG LG	TD	NO	YDS	CK RETU AVG	RNS LG	TD	NO		JNT R YDS	ETURN AVG	S LG	TD
	iami	г/з р	1	9	9.0	9	0	no.	103	AVO	10	יטו	2	65	32 S	37	0	5	0	59	11.8	17	0
	n Diego	р		-	3.0	-	-						2	39	19.5	20	0	-	-	-	11.0	- 17	-
	ıffalo	р	1	5	5.0	5	0	2	3	1.5	2	0	3	63	21.0	29	0	3	1	31	10.3	18	0
10/02 at 0a	akland	р	1	11	11.0	11	0	1	-1	-1.0	-1	0	2	47	23.5	22	0	1	0	15	15.0	15	0
10/09 N.	Y. Jets		- In	nactive																			
10/16 Da	allas		In	nactive																			
	ttsburgh			nactive																			
	Y. Giants	p	0	2	0.0	2	0	-	-	-	-	-	1	22	22.0	22	0	5	2	17	3.4	10	0
	Y. Jets	p	-	-	-	-	-	-	-	-	-	-	-	-	-	-	-	1	1	16	16.0	16	0
	ansas City	p	-	-	-	-	-	-		-	-	-	-	-	-	-	-	2	0	81 13	40.5 6.5	72t 14	1
	niladelphia dianapolis	p	-	-		-	-	-		-	-	-	2	48	24.0	27	0	2	1	15	13.0	11	0
	ashington	p p											-	-10	24.0	۷.		2	0	18	9.0	16	0
	enver	р	1	7	7.0	7	0				-							3	0	23	7.7	14	0
	iami	р	- 1				-						-	-			-	2	1	8	4.0	7	0
	ıffalo	p	-	-			-	1	6	6.0	6	0				-		-			-	-	-
2011 Totals		13/0	4	34	8.5	11	0	4	8	2.0	6	0	12	284	23.7	37	0	28		296	10.6	72t	1
	enver	p	1	11	11.0	11	0	-	-	-	-	-	-	-	-		-	2	1	28	14.0	15	0
	altimore	p	1	8	8.0	8	0	1	-1	-1.0	-1	-1	-	-		-	-	2	1	7	3.5	10	0
	Y. Giants	p	-	-		-		-	-	-	-	-	3	73	24.3	31	0	-	-	-		-	-
2011 Postsea	ison	3/0	2	19	9.5	11	0	1	-1	-1.0	-1	-1	3	73	24.3	31	0	4	2	35	8.8	15	0
2012 0	PPONENT	P/S	NO	YDS	RECEIVII	NG LG	TD	NO.	YDS	RUSHIN AVG		TD	NO	KIO YDS	CK RETU AVG		TD	NO		JNT R YDS	ETURN AVG	S LG	TD
	nnessee	P/S	NU	7 Z	7.0	LG	0	NO	צעז	AVG	LG	עו	NU	צעז	AVG	LG	עו	NU	0	27	9.0	14	<i>Ο</i>
	izona	S	5	50	10.0	17	0	-				- 1	-		-		- 1	2	1	25	12.5	22	0
10 MI		-	-															-		20			•

EDELMAN'S CAREER **GAME-BY-GAME** (CONT.)

		IVI	,,	IV	U	ווט	111		1		ш		ш		UF		ш	- 1	ູບເ	,,,	<i>ار</i> ۱۰	
09/23 at B	Baltimore	р	4	28	7.0	15	1	2	-5	-2.5	8	0						1	0 1		11	0
	Buffalo	Р		active	7.0	15		-	J	2.5	·	·							0 1	1 11.0		٠
	Denver			active																		
	Seattle			active																		
	N.Y. Jets	р	2	7	3.5	5	0					-	1	6	6.0	6	0	0	0 (0.0	0	0
	St. Louis	p	1	8	8.0	8	0	-				-						3	0 1		14	0
	Buffalo	p				-	-	-		-		-	1	32	32.0	32	0	2	0 1	5.0	6	0
11/18 Ir	ndianapolis	s	5	58	11.6	18	1	1	47	47.0	47	0	1	0	0.0	0	0	2	0 11	7 58.5	68t	1
11/22 at N	N.Y. Jets	p	2	64	32.0	56t	1	1	3	3.0	3	0	-	-		-	-	2	0 3	2 16.0	30	0
12/02 at M	Miami	S	1	13	13.0	13	0	-	-	-	-	-	-	-		-	-	2	0 2	12.5	15	0
12/10 H	Houston							PI	aced on	injured re	eserve	12/4										
2012 Totals		9/3	21	235	11.2	56t	3	4	45	11.3	47	0	3	38	12.7	32	0	17	1 263	3 15.5	68t	1
					DE05##					DUCUUN					DET!!	DUC.			DUUT			
2013 0	OPPONENT	P/S	NO		RECEIVI AVG	NG LG	TD	NO	YDS	RUSHIN AVG		TD	NO	YDS	K RETUI AVG		TD	NO	FC YD.	RETURN S AVG	IS LG	TD
	Buffalo	P/3	7	79	11.3	35	2	NU	נעז	AVO	LG	ıυ	NU	נעז	AVO	LG	עו	3	2 3		16	0
	N.Y. Jets	S	13	78	6.0	10	0	1	4	4.0	4	0						6	1 7		17	0
	Tampa Bay	S	7	44	6.3	12	0			4.0	7	-						2	1 2		16	0
	Atlanta	S	7	118	16.9	44	0											0	1 (0	0
	Cincinnati	S	2	35	17.5	18	0	1	7	7.0	7	0						4	1 4		24	0
	New Orleans	р	5	57	11.4	23	0	- 1		-		-		_				3	2		12	0
	V.Y. Jets	S	5	44	8.8	19	0							_				3	1 5		38	0
	Miami	р	2	7	3.5	7	0					-		-				3	1 1		7	0
	Pittsburgh	р	1	11	11.0	11	0	-		-		-		-				2	1 43		43	0
	Carolina	р	3	27	9.0	14	0	-	-		-	-	-	-		-	-	0	1 (0.0	0	0
11/24 D	Denver	S	9	110	12.2	43	2	-		-	-	-	-	-				3	4 3	13.0	20	0
12/01 at H	louston	S	9	101	11.2	25	0	-	-	-	-	-	-	-		-	-	1	1 1	1 11.0	11	0
12/08 C	Cleveland	S	6	64	10.7	23	1	-	-	-	-	-	-	-		-	-	2	3	7 3.5	8	0
12/15 at M	Miami	S	13	139	10.7	24t	1	-	-	-	-	-	-	-		-	-	0	1 (0.0	0	0
12/22 at B	Baltimore	S	7	77	11.0	19	0	-	-	-	-	-	-	-		-	-	1	1 1	1 11.0	11	0
12/29 B	Buffalo	S	9	65	7.2	14	0	-	-	-	-	-	-	-		-	-	2	1	7 3.5	7	0
2013 Totals		16/11		1056	10.2	44	6	2	11	5.5	7	0	0	0	0.0	0	0	35	23 37		43	0
	ndianapolis	p	6	84	14.0	27	0	-	-	-	-	-	-	-		-	-	5	0 3		15	0
	Denver	S	10	89	8.9	18	1		-		-	-		-		-	-	0	0 (0	0
2013 Postse	eason	2/1	16	173	10.8	27	1	0	0	0.0	0	0	0	0	0.0	0	0	5	0 (0.0	0	0
					RECEIVI	NG				RUSHIN	G			KIC	K RETU	RNS			PUNT	RETURN	ıs	
2014 0	OPPONENT	P/S	NO	YDS	AVG	LG	TD	NO	YDS	AVG	LG	TD	NO	YDS	AVG	LG	TD	NO	FC YD.		LG	TD
00/07 at M	At																					
09/07 at M	Miami	S	6	95	15.8	44	0	2	21	10.5	17	0	-	-		-	-	2	0 1	7.5	13	0
	Minnesota	S	6	95 81	15.8 13.5	44 44	0 1	2			17 9	0	-	-	-	-		2 4	0 1:		13 34	0
09/14 at M									21	10.5						-				16.5		
09/14 at M 09/21 0	Minnesota	S	6	81	13.5	44	1	1	21 9	10.5 9.0	9	0		-	-			4	1 6	6 16.5 7 7.0	34	0
09/14 at M 09/21 0 09/29 at K	Minnesota Dakland	S S	6 10	81 84	13.5 8.4	44 15	1	1	21 9	10.5 9.0	9	0				-	-	4 1	1 6	5 16.5 7 7.0 0 5.0	34 7	0
09/14 at M 09/21 0 09/29 at K 10/05 C 10/12 at B	Minnesota Dakland Kansas City Cincinnati Buffalo	S S S S	6 10 4 5 9	81 84 23 35 91	13.5 8.4 5.8 7.0 10.1	44 15 7 14 20	1 0 0 0	1 1 - - 1	21 9 5 - - 10	10.5 9.0 5.0 - 10.0	9 5 - - 10	0 0 -	-	-	-	-		4 1 2 3 3	1 60 2 1 10 0 11 0 11	5 16.5 7 7.0 0 5.0 2 4.0 2 4.0	34 7 10 6 7	0 0 0 0
09/14 at M 09/21 0 09/29 at K 10/05 C 10/12 at B 10/16 N	Minnesota Dakland Kansas City Cincinnati	S S S S	6 10 4 5 9 4	81 84 23 35 91 44	13.5 8.4 5.8 7.0 10.1 11.0	44 15 7 14 20 16	1 0 0 0 0	1 1 -	21 9 5 -	10.5 9.0 5.0	9 5 -	0		-	-		-	4 1 2 3 3 1	1 60 2 1 10 0 11 0 11 1 1	5 16.5 7 7.0 0 5.0 2 4.0 2 4.0 3 3.0	34 7 10 6 7 3	0 0 0 0 0
09/14 at M 09/21 0 09/29 at K 10/05 C 10/12 at B 10/16 N 10/26 C	Minnesota Dakland Kansas City Cincinnati Buffalo N.Y. Jets Chicago	S S S S S	6 10 4 5 9 4 1	81 84 23 35 91 44 14	13.5 8.4 5.8 7.0 10.1 11.0 14.0	44 15 7 14 20 16 14	1 0 0 0 0 0	1 1 - - 1	21 9 5 - - 10	10.5 9.0 5.0 - 10.0	9 5 - - 10	0 0 -			-		-	4 1 2 3 3 1 1	1 60 2 1 10 0 11 0 11 1 1 0 4	5 16.5 7 7.0 0 5.0 2 4.0 2 4.0 3 3.0 2 42.0	34 7 10 6 7 3 42	0 0 0 0 0 0
09/14 at M 09/21 0 09/29 at K 10/05 C 10/12 at B 10/16 N 10/26 C 11/02 D	Minnesota Dakland Kansas City Cincinnati Buffalo N.Y. Jets Chicago Denver	S S S S S	6 10 4 5 9 4 1 9	81 84 23 35 91 44 14 89	13.5 8.4 5.8 7.0 10.1 11.0 14.0 9.9	44 15 7 14 20 16 14 26	1 0 0 0 0 0 0	1 1 - 1 1 -	21 9 5 - - 10 8 -	10.5 9.0 5.0 - - 10.0 8.0	9 5 - - 10 8 -	0 0 0 0	-		-			4 1 2 3 3 1 1	1 60 2 1 10 0 11 0 11 1 1 0 41 0 8	5 16.5 7 7.0 0 5.0 2 4.0 2 4.0 3 3.0 2 42.0 4 84.0	34 7 10 6 7 3 42 84t	0 0 0 0 0 0 0
09/14 at M 09/21 0 0 09/29 at K 10/05 C 10/12 at B 10/16 M 10/26 C 11/02 D	Minnesota Dakland Kansas City Cincinnati Buffalo N.Y. Jets Chicago Denver ndianapolis	S S S S S S	6 10 4 5 9 4 1 9 5	81 84 23 35 91 44 14 89 50	13.5 8.4 5.8 7.0 10.1 11.0 14.0 9.9 10.0	44 15 7 14 20 16 14 26 14	1 0 0 0 0 0 0 0	1 1 - - 1	21 9 5 - - 10	10.5 9.0 5.0 - 10.0	9 5 - - 10	0 0 -	-	-	-			4 1 2 3 3 1 1 1 0	1 60 2 1 10 0 11 0 11 1 3 0 42 0 8	5 16.5 7 7.0 0 5.0 2 4.0 2 4.0 3 3.0 2 42.0 4 84.0 0 0.0	34 7 10 6 7 3 42 84t 0	0 0 0 0 0 0 0 0
09/14 at M 09/21 0 0 09/29 at K 10/05 C 10/12 at B 10/16 N 10/26 C 11/02 D 11/16 at Ir 11/23 D	Minnesota Dakland Kansas City Cincinnati Buffalo N.Y. Jets Chicago Denver ndianapolis	S S S S S S S	6 10 4 5 9 4 1 9 5	81 84 23 35 91 44 14 89 50	13.5 8.4 5.8 7.0 10.1 11.0 14.0 9.9 10.0 8.1	44 15 7 14 20 16 14 26 14	1 0 0 0 0 0 0 0	1 1 - 1 1 -	21 9 5 - 10 8 - - 31	10.5 9.0 5.0 - - 10.0 8.0	9 5 - - 10 8 -	0 0 0 0	-	-	-		-	4 1 2 3 3 1 1 1 0 2	1 60 2 1 10 0 11 0 11 1 1 0 41 0 8	5 16.5 7 7.0 0 5.0 2 4.0 2 4.0 3 3.0 2 42.0 4 84.0 0 0.0	34 7 10 6 7 3 42 84t	0 0 0 0 0 0 0
09/14 at M 09/21 0 0 09/29 at K 10/05 C 0 10/12 at B 10/16 M 10/26 C 0 11/10 at Ir 11/23 D 0 11/130 at G	Minnesota Dakland Kansas City Cincinnati Buffalo N.Y. Jets Chicago Denver ndianapolis Detroit Green Bay	S S S S S S S S	6 10 4 5 9 4 1 9 5 11 7	81 84 23 35 91 44 14 89 50 89 48	13.5 8.4 5.8 7.0 10.1 11.0 14.0 9.9 10.0 8.1 6.9	44 15 7 14 20 16 14 26 14 16 17	1 0 0 0 0 0 0 0 0 0	1 1	21 9 5 - 10 8 - 31	10.5 9.0 5.0 - 10.0 8.0 - 15.5	9 5 - 10 8 - - 25	0 0 - 0 - 0		-	-			4 1 2 3 3 1 1 1 0 2	1 60 2 1 10 0 11 0 11 0 42 0 8 0 0 1	5 16.5 7 7.0 0 5.0 2 4.0 2 4.0 3 3.0 2 42.0 4 84.0 0 0.0 1 5.5	34 7 10 6 7 3 42 84t 0 6	0 0 0 0 0 0 0 0
09/14 at M 09/21 0 0 09/29 at K 10/05 C 10/12 at B 10/16 N 11/02 C 11/16 at Ir 11/123 D 11/30 at G 12/07 at S	Minnesota Dakland Kansas City Cincinnati Buffalo N.Y. Jets Chicago Denver ndianapolis Detroit Green Bay San Diego	S S S S S S S P P	6 10 4 5 9 4 1 9 5 11 7 8	81 84 23 35 91 44 14 89 50 89 48 141	13.5 8.4 5.8 7.0 10.1 11.0 14.0 9.9 10.0 8.1 6.9 17.6	44 15 7 14 20 16 14 26 14 16 17	1 0 0 0 0 0 0 0 0 0 0 0	1 1 - - 1 1 1 - - 2 - 1	21 9 5 - 10 8 - - 31 -	10.5 9.0 5.0 - 10.0 8.0 - 15.5 - 4.0	9 5 - 10 8 - - 25 - 4	0 0 0 0 0 0 0 0 0 0 0 0 0 0 0 0 0 0 0 0			-			4 1 2 3 3 1 1 1 0 2	1 60 2 1 10 0 1: 0 1: 0 4: 0 8: 0 0 1	6 16.5 7 7.0 0 5.0 2 4.0 2 4.0 3 3.0 2 42.0 4 84.0 0 0.0 1 5.5 0 0 6.7	34 7 10 6 7 3 42 84t 0 6	0 0 0 0 0 0 0 0 0
09/14 at M 09/21 0 0 09/29 at K 10/05 C 10/12 at B 10/16 N 11/02 C 11/02 at Ir 11/16 at Ir 11/13 at G 12/07 at S 12/14 N	Minnesota Dakland Kansas City Cincinnati Buffalo N.Y. Jets Chicago Denver ndianapolis Detroit Green Bay Gan Diego Miami	S S S S S S S S	6 10 4 5 9 4 1 9 5 11 7	81 84 23 35 91 44 14 89 50 89 48 141 88	13.5 8.4 5.8 7.0 10.1 11.0 14.0 9.9 10.0 8.1 6.9 17.6 12.6	44 15 7 14 20 16 14 26 14 16 17	1 0 0 0 0 0 0 0 0 0	1 1	21 9 5 - 10 8 - 31	10.5 9.0 5.0 - 10.0 8.0 - 15.5	9 5 - 10 8 - - 25	0 0 - 0 - 0		-				4 1 2 3 3 1 1 1 0 2	1 60 2 1 10 0 11 0 11 0 42 0 8 0 0 1	6 16.5 7 7.0 0 5.0 2 4.0 2 4.0 3 3.0 2 42.0 4 84.0 0 0.0 1 5.5 0 0 6.7	34 7 10 6 7 3 42 84t 0 6	0 0 0 0 0 0 0 0
09/14 at M 09/21 09/29 at K 10/05 C 10/12 at B 10/16 N 10/26 C 11/02 D 11/16 at Ir 11/23 D 11/30 at G 12/07 at S 12/14 M	Minnesota Dakland Kansas City Cincinnati Buffalo N.Y. Jets Chicago Denver ndianapolis Detroit Green Bay Gan Diego Miami N.Y. Jets	S S S S S S S P P	6 10 4 5 9 4 1 9 5 11 7 8	81 84 23 35 91 44 14 89 50 89 48 141 88	13.5 8.4 5.8 7.0 10.1 11.0 14.0 9.9 10.0 8.1 6.9 17.6 12.6 nactive	44 15 7 14 20 16 14 26 14 16 17	1 0 0 0 0 0 0 0 0 0 0 0	1 1 - - 1 1 1 - - 2 - 1	21 9 5 - 10 8 - - 31 -	10.5 9.0 5.0 - 10.0 8.0 - 15.5 - 4.0	9 5 - 10 8 - - 25 - 4	0 0 0 0 0 0 0 0 0 0 0 0 0 0 0 0 0 0 0 0						4 1 2 3 3 1 1 1 0 2	1 60 2 1 10 0 1: 0 1: 0 4: 0 8: 0 0 1	6 16.5 7 7.0 0 5.0 2 4.0 2 4.0 3 3.0 2 42.0 4 84.0 0 0.0 1 5.5 0 0 6.7	34 7 10 6 7 3 42 84t 0 6	0 0 0 0 0 0 0 0 0
09/14 at M 09/21 0 0 09/29 at K 10/05 C 10/12 at B 10/16 N 10/26 C 11/02 D 11/16 at Ir 11/23 D 11/30 at G 12/07 at S 12/14 N 12/21 at N 12/218 B	Minnesota Dakland Kansas City Cincinnati Buffalo N.Y. Jets Chicago Denver ndianapolis Detroit Green Bay Gan Diego Miami	S S S S S S S S S	6 10 4 5 9 4 1 9 5 11 7 8 7	81 84 23 35 91 44 14 89 50 89 48 141 88	13.5 8.4 5.8 7.0 10.1 11.0 14.0 9.9 10.0 8.1 6.9 17.6 12.6 nactive	44 15 7 14 20 16 14 26 14 16 17 69t 31	1 0 0 0 0 0 0 0 0 0 0 0 0 0 1 1 0 0 1	1 1 1 1 2 1 1	21 9 5 - 10 8 - 31 - 4 6	10.5 9.0 5.0 - 10.0 8.0 - 15.5 - 4.0 6.0	9 5 - 10 8 - 25 - 4 6	0 0 0 0 0						4 1 2 3 3 1 1 1 0 2 - 3 2	1 6/2 1 11/0 1: 0 1: 0 4: 0 8: 0 1 0 1 - 0 2: 1 1	6 16.5 7 7.0 0 5.0 2 4.0 2 4.0 3 3.0 2 42.0 4 84.0 0 0.0 1 5.5 	34 7 10 6 7 3 42 84t 0 6 - 16	0 0 0 0 0 0 0 0 0 0
09/14 at M 09/21 at K 09/29 at K 10/05 C 10/12 at B 10/16 C 11/02 D 11/03 D 11/03 at G 12/07 at S 12/14 N 12/21 at M 12/21 at M 12/21 at M	Minnesota Dakland Kansas City Cincinnati Buffalo N.Y. Jets Chicago Denver Indianapolis Detroit Green Bay Gan Diego Miami N.Y. Jets Buffalo	S S S S S S S S S S S S S S S S S S S	6 10 4 5 9 4 1 9 5 11 7 8 7	81 84 23 35 91 44 14 89 50 89 48 141 88	13.5 8.4 5.8 7.0 10.1 11.0 14.0 9.9 10.0 8.1 6.9 17.6 12.6 nactive	44 15 7 14 20 16 14 26 14 16 17 69t 31	1 0 0 0 0 0 0 0 0 0 0 0 0 0 1 1 0 0 1 1	1 1 - - 1 1 1 - - 2 - 1	21 9 5 - 10 8 - - 31 -	10.5 9.0 5.0 - 10.0 8.0 - 15.5 - 4.0	9 5 - 10 8 - - 25 - 4	0 0 0 0 0 0 0 0 0 0 0 0 0 0 0 0 0 0 0 0						4 1 2 3 3 1 1 1 0 2	1 6 2 1 1 1 1 0 1 1 1 1 1 1 1 1 1 1 1 1 1 1	6 16.5 7 7.0 0 5.0 2 4.0 2 4.0 3 3.0 2 42.0 4 84.0 0 0.0 1 5.5 	34 7 10 6 7 3 42 84t 0 6 - 16 12	0 0 0 0 0 0 0 0 1 0 0 0
09/14 at M 09/21 0 09/29 at K 10/12 at B 10/16 N 10/12 at B 11/12 at B 11/12 at B 11/12 at B 11/12 at B 12/21 at M 12/21	Minnesota Dakland Kansas City Cincinnati Buffalo N.Y. Jets Chicago Denver Indianapolis Detroit Green Bay San Diego Miami N.Y. Jets Buffalo Baltimore	S S S S S S S S S S S S S S S S S S S	6 10 4 5 9 4 1 9 5 11 7 8 7	81 84 23 35 91 44 14 89 50 89 48 141 88	13.5 8.4 5.8 7.0 10.1 11.0 9.9 10.0 8.1 6.9 17.6 12.6 nactive nactive	44 15 7 14 20 16 14 26 14 16 17 69t 31	1 0 0 0 0 0 0 0 0 0 0 0 0 0 1 1 0 0 1	1 1 1 1 2 1 1	21 9 5 - - 10 8 - - 31 - 4 6	10.5 9.0 5.0 - 10.0 8.0 - 15.5 - 4.0 6.0	9 5 - 10 8 - - 25 - 4 6	0 0 0 0 0 0		0	0.0		0	4 1 2 3 3 3 1 1 1 0 2 - 3 2 2	1 6 2 1 1 1 1 0 1 1 1 1 1 1 1 1 1 1 1 1 1 1	5 16.5 7 7.0 9 5.0 2 4.0 2 4.0 3 3.0 2 42.0 4 84.0 9 0.0 1 5.5 0 6.7 7 8.5	34 7 10 6 7 3 42 84t 0 6 - 16 12	0 0 0 0 0 0 0 0 0 0 0 0 0
09/14 at M 09/21 0 09/29 at K 10/05 at B 10/16 N 10/16 C C 11/10 at B 11/123 at B 11/23 at B 11/24 at S 12/21 at M 12/21 at S 12/14 N 12/21 at M	Minnesota Dakland Kansas City Cincinnati Buffalo N.Y. Jets Chicago Denver Indianapolis Detroit Green Bay Gan Diego Miami N.Y. Jets Buffalo	S S S S S S S S S S S S S S S S S S S	6 10 4 5 9 4 1 9 5 11 7 8 7	81 84 23 35 91 44 14 89 50 89 48 141 88 II	13.5 8.4 5.8 7.0 10.1 11.0 14.0 9.9 10.0 8.1 6.9 17.6 12.6 nactive	44 15 7 14 20 16 14 26 14 16 17 69t 31	1 0 0 0 0 0 0 0 0 0 0 0 0 0 0 1 1 1 1	1 1 1 1 1 2 - 1 1 1	21 9 5 - 10 8 - 31 - 4 6	10.5 9.0 5.0 - 10.0 8.0 - 15.5 - 4.0 6.0	9 5 - 10 8 - 25 - 4 6	0 0 0 0 0 0		0	0.0		0	4 1 2 3 3 1 1 1 0 2 - 3 2 2 2 3	1 6 2 1 1 1 1 1 1 1 1 1 1 1 1 1 1 1 1 1	5 16.5 7 7.0 9 5.0 2 4.0 2 4.0 3 3.0 2 42.0 4 84.0 9 0.0 1 5.5 0 6.7 7 8.5 9 12.0 5 15.0 1 23.7	34 7 10 6 7 3 42 84t 0 6 - 16 12	0 0 0 0 0 0 0 0 1 0 0 0
09/14 at M 09/21 0 0 0 0 0 0 0 0 0 0 0 0 0 0 0 0 0 0 0	Minnesota Jakland Kansas City Cincinnati Buffalo N.Y. Jets Chicago Denver ndianapolis Detroit Green Bay Gan Diego Miami N.Y. Jets Buffalo Baltimore ndianapolis Geattle	S S S S S S S S S S S S S S S S S S S	6 10 4 5 9 4 1 9 5 11 7 8 7	81 84 23 35 91 44 14 89 50 89 48 141 88 972 74 98	13.5 8.4 5.8 7.0 10.1 11.0 14.0 9.9 10.0 8.1 6.9 17.6 12.6 nactive nactive 10.6 9.3	44 15 7 14 20 16 14 26 14 16 17 69t 31	1 0 0 0 0 0 0 0 0 0 0 0 0 0 0 0 0 0 1 1 1 1 1 1 1 1 1 1 1 1 1	1 1 1 1 1 - - 2 - 1 1 1	21 9 5 10 8 8 311 - 4 6 6 94 - 12	10.5 9.0 5.0 - 10.0 8.0 - 15.5 - 4.0 6.0	9 5 - 10 8 - 25 - 4 6	0 0 0 0 0 - 0 0		0	0.0		0	4 1 2 3 3 1 1 1 1 0 2 - 3 2 2 2 2 3 3 3 2	1 6 6 299 0 44 0 7	5 16.5 7 7.0 9 5.0 2 4.0 2 4.0 3 3.0 2 42.0 4 84.0 9 0.0 1 5.5 7 7 8.5 9 12.0 5 15.0 1 23.7 7 9.0	34 7 10 6 7 3 42 84t 0 6 6 12 84t 19 45	0 0 0 0 0 0 0 0 0 0 0 0 0 0 0
09/14 at M 09/21 0 09/29 at K 10/05 C 10/12 at B 10/16 N 10/12 at B 11/23 C 11/23 at S 12/14 M 12/21 at S 2014 Texts 01/10 B 01/18 B 01/18 I	Minnesota Jakland Kansas City Cincinnati Buffalo N.Y. Jets Chicago Denver ndianapolis Detroit Green Bay Gan Diego Miami N.Y. Jets Buffalo Baltimore ndianapolis Geattle	S S S S S S S S S S S S S S S S S S S	6 10 4 5 9 4 1 9 5 11 7 8 7	81 84 23 35 91 44 14 89 50 89 48 141 88 972 74 98 109 281	13.5 8.4 5.8 7.0 10.1 11.0 14.0 9.1 10.0 8.1 6.9 17.6 12.6 nactive nactive 10.6 9.3 10.9 12.1 10.8	44 15 7 14 20 16 14 26 14 16 17 69t 31 69t 13 23 23 23	1 0 0 0 0 0 0 0 0 0 0 0 0 1 1 1	1 1 1 1 1 2 - 1 1 1 1	21 9 5 - - 10 8 8 - - 31 4 6	10.5 9.0 5.0 10.0 8.0 15.5 4.0 6.0	9 5 - 10 8 - 25 - 4 6 25 - 12 7 12	0 0 0 0 0 - 0 0 0	0	0	0.0	0		4 1 2 3 3 1 1 1 1 0 2 - 3 2 2 2 5 3 3 3 2 3 3 2 3 3 3 3 2 3 3 3 3	1 61 62 1 1 1 1 1 1 1 1 1 1 1 1 1 1 1 1	5 16.5 7 7.0 1 5.0 2 4.0 2 4.0 3 3.0 2 42.0 4 8.0 1 5.5 5 6.7 7 8.5 1 12.0 5 1 15.0 1 1 2.3 7 7 9.0 3 15.9	34 7 10 6 7 3 42 84t 0 6 - 16 12 84t 19 45	0 0 0 0 0 0 0 0 0 0 0 0 0 0 0 0 0 0
09/14 at M 09/21 0 09/29 at K 10/05 at B 10/12 at B 10/12 at B 10/12 at B 11/12 at B 11/12 at B 11/12 at D 11/12 at D 11/12 at D 11/13 at G 11/12 at S 12/14 at S 12/	Minnesota Jakland Aansa City Cincinnati Suffalo N.Y. Jets Chicago Denver ndianapolis Detroit Green Bay San Diego Miami N.Y. Jets Buffalo Baltimore ndianapolis Seattle Leason	S S S S S S S S S S S S S S S S S S S	6 10 4 5 9 4 1 9 5 11 7 8 7	81 84 23 35 91 44 14 89 50 89 48 141 88 972 74 98 109 281	13.5 8.4 5.8 7.0 10.1 11.0 14.0 9.9 10.0 10.0 12.6 nactive nactive 10.6 9.3 10.9 12.1 10.8	44 15 7 14 20 16 14 26 14 16 17 69t 31 69t 13 23 23 23	1 0 0 0 0 0 0 0 0 1 1 1 1 4 0 0 0 1 1 1 1	1 1 1 1 1 2 - 1 1 1 1 1 1 1 1 1 1 1 1 1	21 9 5 - - 10 8 8 - - 31 - 4 6 6	10.5 9.0 5.0 10.0 8.0 4.0 6.0 9.4 12.0 7.0 9.5	9 5 5 10 8 8 - 25 4 6 6 25 7 12 7 12	0 0 0 0 0 0 0 0	0	0 KIO	0.0	0 0	0	4 1 2 3 3 1 1 1 0 2 - 3 2 2 25 3 3 3 9	1 66 2999 0 44 0 7 2 2 2 143	5 16.5 7 7.0 1 5.0 2 4.0 2 4.0 3 3.0 2 42.0 4 84.0 1 5.5 0 6.7 7 8.5 15.0 1 23.7 7 9.0 3 15.9 RETURN	34 7 10 6 7 3 42 84t 0 6 - 16 12 84t 19 45 15 45	0 0 0 0 0 0 0 0 0 0 0 0 0 0 0 0 0 0 0
09/14 at M 09/21 0 09/29 at K 10/05 at B 10/16 at B 11/16 at B 11/23 at B 11/23 at B 11/23 at B 11/21 at B 12/21 at B 12/21 at M 12/	Minnesota Jakland (Ansas City Cincinnati Buffalo M.Y. Jets Chicago Denver ndianapolis Detroit Green Bay San Diego Miami M.Y. Jets Baltimore ndianapolis Seattle Beason	S S S S S S S S S S S S S S S S S S S	6 10 4 5 9 4 1 9 5 11 7 8 7	81 84 23 35 91 44 14 89 50 89 48 141 88 972 74 98 109 281	13.5 8.4 5.8 7.0 10.1 11.0 9.9 10.0 8.1 6.9 17.6 12.6 12.6 9.3 10.9 12.1 10.8	44 15 7 14 20 16 14 26 14 16 17 69t 31 23 23 23 23	1 0 0 0 0 0 0 0 0 0 0 0 0 1 1 1	1 1 1 1 1 2 - 1 1 1 1	21 9 5 - - 10 8 8 - - 31 4 6 94 - 12 7 19	10.5 9.0 5.0 10.0 8.0 15.5 4.0 6.0 9.4 12.0 7.0 9.5	9 5 5 6 10 8 8 6 6 25 7 12 7 12 6 LG	0 0 0 0 0 - 0 0 0	0	0	0.0	0 0	0	4 1 2 3 3 1 1 1 1 0 2 - 3 2 2 2 5 3 3 3 2 3 3 2 3 3 3 3 2 3 3 3 3	1 61 62 1 1 1 1 1 1 1 1 1 1 1 1 1 1 1 1	5 16.5 7 7.0 1 5.0 2 4.0 2 4.0 3 3.0 2 42.0 4 84.0 1 5.5 0 6.7 7 8.5 15.0 1 23.7 7 9.0 3 15.9 RETURN	34 7 10 6 7 3 42 84t 0 6 - 16 12 84t 19 45	0 0 0 0 0 0 0 0 0 0 0 0 0 0 0 0
09/14 at M 09/21 at K 10/05 at B 10/16 at B 10/16 at B 10/16 at B 11/06 at Ir 11/02 at B 11/07 at S 11/08 at Ir 11/23 at B 11/20 at B 11/10 at Ir 11/23 at B 11/20 at S 12/07 at S 12/07 at S 12/14 at N 12/12 at N 12/14 at	Minnesota Jakland Aansas City Cincinnati Suffalo N.Y. Jets Chicago Denver ndianapolis Setroit Green Bay San Diego Miami N.Y. Jets Buffalo Baltimore ndianapolis Seattle easson	S S S S S S S S S S S S S S S S S S S	6 10 4 5 9 4 1 1 9 5 11 7 8 7 9 9 9 9 9 9 9 9 9 1 1 1 7 8 9 9 9 9 1 1 1 1 1 1 1 1 1 1 1 1 1 1 1	81 84 23 35 91 44 14 89 50 89 48 141 88 8 972 74 98 109 281	13.5 8.4 5.8 7.0 10.1 11.0 9.9 10.0 8.1 6.9 17.6 12.6 9.3 10.9 12.1 10.8 ************************************	44 15 7 14 20 16 14 26 14 16 17 69t 31 23 23 23 NG 18 18 18 21 23 23 23	1 0 0 0 0 0 0 0 0 1 1 1 1 1 1 1 1 1 1 1	1 1 1 1 1 1 1 1 1 2 2	21 9 5 - - 10 8 - - - 31 - 4 6 9 4 - 12 7 19 9	10.5 9.0 5.0 10.0 8.0 15.5 4.0 6.0 9.4 12.0 7.0 9.5	9 5	0 0 0 0 0 0 0 0 0 0 0 0 0	0	0 KIO	0.0	0 0	0	4 1 2 3 3 3 1 1 1 1 0 0 2 - 3 2 2 25 3 3 3 9 9 9 9 9 9 9 9 9	1 61 62 99 0 1 1 1 1 1 1 1 1 1 1 1 1 1 1 1 1 1	5 16.5 7 7.0 1 5.0	34 7 10 6 7 3 3 42 84t 0 6 6 12 84t 19 45 45 45	0 0 0 0 0 0 0 0 0 0 0 0 0 0 0 0 0 0 0
09/14 at M 09/21 0 09/29 at K 10/05 at K 10/12 at B 10/12 at B 10/12 at B 11/12 at B 11/12 at B 11/12 at D 11/12 at D 11/12 at C 11/	Minnesota Jakland Kansas City Cincinnati Juffalo Win Jets Chicago Denver Andianapolis Detroit Green Bay San Diego Miami M.Y. Jets Buffalo Saltimore ndianapolis Geattle Leason Deppoment Pittsburgh Buffalo	S S S S S S S S S S S S S S S S S S S	6 10 4 5 9 4 1 1 9 5 11 7 8 7 9 9 9 9 9 26	81 84 23 35 91 44 44 14 89 50 89 48 48 141 88 972 74 98 109 281 77 97 97	13.5 8.4 5.8 7.0 10.1 11.0 14.0 9.9 10.0 8.1 16.6 12.6 9.3 10.9 12.1 10.8 RECEIVIL AVG 8.8 8.8	444 15 7 144 20 166 144 166 17 69t 31 23 23 23 23 NNG LG 14 14 14	1 0 0 0 0 0 0 0 0 1 1 1 1 1 1 1 1 1 1 1	1 1 1 1 1 2 - 1 1 1 1 1 1 1 1 1 1 1 1 1	21 9 5 - - 10 8 8 - - 31 4 6 94 - 12 7 19	10.5 9.0 5.0 10.0 8.0 15.5 4.0 6.0 9.4 12.0 7.0 9.5	9 5 5 6 10 8 8 6 6 25 7 12 7 12 6 LG	0 0 0 0 0 0 0 0	0	0 KIO	0.0	0 0	0	4 1 2 3 3 3 1 1 1 0 2 2 3 2 2 25 3 3 3 9 9	1 66 299 14: 0 7 7 7 7 7 7 7 7 7 7 7 7 7 7 7 7 7 7	5 16.5 7 7.0 1 5.0	34 7 10 6 7 3 42 84t 0 6 - 16 12 84t 19 45 15 45	0 0 0 0 0 0 0 0 0 0 0 0 0 0 0 0 0 0 0
09/14 at M 09/21 0 09/21 at K 10/05 at K 10/05 at M 10/16 at M 10/16 at Ir 11/12 at B 11/16 at Ir 11/12 at M 11/16 at Ir 11/17 at S 12/14 at M 12/21 at M 12/21 at M 12/22 at B 01/18 Ir 01/10 B Ir 01/10 P 09/10 P 09/20 at B 09/27 J 10/20 At K 09/20 B 09/27 d 10/20 B	Minnesota Jakland Kansas City Cincinnati Suffalo NY. Jets Chicago Denver Indianapolis Detroit Green Bay San Diego Miami NY. Jets Suffalo Baltimore Indianapolis Seattle Beason OPPONENT Pittsburgh Buffalo Bakcksonville	S S S S S S S S S S S S S S S S S S S	6 10 4 5 9 4 1 9 5 11 7 8 9 9 9 9 26	81 84 23 35 91 44 44 14 89 50 89 48 48 141 88 972 74 98 109 281 79 97 97 97 85	13.5 8.4 5.8 7.0 10.1 11.0 9.9 10.0 12.6 12.6 9.3 10.9 12.1 10.8 *** *** *** *** *** *** *** *** *** *	44 15 7 14 20 16 14 16 17 69t 31 23 23 23 23 NG L6 14 14 19	1 0 0 0 0 0 0 0 0 1 1 1 1 1 1 1 1 1 1 1	1 1 1 1 1 1 1 1 1 2 2	21 9 5 - - 10 8 - - - 31 - 4 6 9 4 - 12 7 19 9	10.5 9.0 5.0 10.0 8.0 15.5 4.0 6.0 9.4 12.0 7.0 9.5	9 5	0 0 0 0 0 0 0 0 0 0 0 0 0 0	0	0 KIO	0.0	0 0	0	4 1 2 3 3 3 1 1 1 1 0 0 2 - 3 2 2 25 3 3 3 9 9 9 9 9 9 9 9 9	1 61 62 99 0 1 1 1 1 1 1 1 1 1 1 1 1 1 1 1 1 1	5 16.5 7 7.0 1 5.0	34 7 10 6 7 3 3 42 84t 0 6 6 12 84t 19 45 45 45	0 0 0 0 0 0 0 0 0 0 0 0 0 0 0 0 0 0 0
09/14 at M 09/21 at K 10/05 c	Minnesota Jakland Kansas City Cincinnati Buffalo N.Y. Jets Chicago Denver Miami N.Y. Jets Buffalo N.Y. Jets Buffalo Saltimore ndianapolis Genen Bay San Diego Miami N.Y. Jets Buffalo Baltimore ndianapolis Geattle Eaason OPPOMENT Pittsburgh Buffalo Buffalo Balcksonville Balcksonville Balcksonville	S S S S S S S S S S S S S S S S S S S	6 10 4 5 9 4 1 9 5 11 7 8 7 9 9 9 9 9 9 26	81 84 23 35 91 44 14 89 95 97 74 98 109 281 77 97 97 97 97 97 97 97 97 97	13.5 8.4 5.8 7.0 10.1 11.0 14.0 9.9 10.0 8.1 16.9 17.6 12.6 9.3 10.9 12.1 10.8 8.8 8.8 8.8 8.8 10.6 30.0	44 15 7 14 20 16 14 26 14 16 17 69t 13 23 23 23 23 14 19 19 19 19 19 19 19 19 19 19 19 19 19	1 0 0 0 0 0 0 0 0 1 1 1 1 1 1 1 1 1 1 1	1 1 1 1 1 1 1 1 2 2 1 1 1 1 2 2 1 1 1 1	21 9 5 5	10.5 9.0 5.0 10.0 8.0 15.5 4.0 6.0 9.4 12.0 7.0 9.5 RUSHINIA 4V6 9.0 12.0	9 5 - 10 8 - 25 - 12 7 12 6 LG 9 12	0 0 0 0 0 0 0 0 0 0 0 0	0	0 KIO	0.0	0 0	0	4 1 2 3 3 1 1 1 0 2 - 3 2 2 25 3 3 3 9 9 9 9 9 9 9 9 9 9 	1 61 2 1 1 1 1 1 1 1 1 1 1 1 1 1 1 1 1 1	5 16.5 7 7.0 0 5.0	34 7 10 6 7 3 42 84t 0 6 6 - 11 12 84t 19 45 15 45	0 0 0 0 0 0 0 0 0 0 0 0 0 0 0 0 0 0 0
09/14 at M 09/21 0 09/29 at K 10/05 at B 10/12 at B 10/12 at B 10/12 at B 11/12 at S 12/14 at S 12/	Minnesota Jakland Kansas City Cincinnati Juffalo Win Jens Chicago Denver Indianapolis Detroit Green Bay San Diego Miami Win Jets Buffalo Buffalo Buffalo Buffalo Buffalo Buffalo Buffalo Buffalo Baltimore Indianapolis Beattle Basson Deppoment Pittsburgh Buffalo Balcksonville Dallas Indianapolis Indianapolis Indianapolis Buffalo Buffa	S S S S S S S S S S S S S S S S S S S	6 10 4 5 9 4 1 9 5 11 7 8 7 9 26 9 9 26 9 9 11 11 8 9 9 9 9 9 9 9 9 9 9 9 9 9 9 9 9	81 84 23 35 91 44 14 89 89 48 141 88 109 972 74 98 109 97 97 97 97 97 97 97 97 97 97 97 97 97	13.5 8.4 5.8 8.4 7.0 10.1 11.0 11.0 11.0 8.1 16.9 17.6 12.6 12.6 12.1 10.8 8.8 8.8 8.8 8.8 8.8 8.8 8.8 8.8 8.8	44 15 7 14 20 16 14 26 14 16 17 69t 31 23 23 23 23 23 23 14 14 14 19 19 19 19 19 19 19 19 19 19 19 19 19	1 0 0 0 0 0 0 0 1 1 0 0 0 1 1 1 1 1 1 1	1 1 1 1 1 1 1 1 1 2 2	21 9 5 - - 10 8 - - - 31 - 4 6 9 4 - 12 7 19 9	10.5 9.0 5.0 10.0 8.0 15.5 4.0 6.0 9.4 12.0 7.0 9.5	9 5	0 0 0 0 0 0 0 0 0 0 0 0 0 0	0	0 KIO	0.0	0 0	0	4 1 2 3 3 1 1 1 0 2 - 3 2 2 25 3 3 3 9 NO - - - - - - - - - - - - - - - - - - -	1 61 2 1 1 1 1 1 1 1 1 1 1 1 1 1 1 1 1 1	5 16.5 7 7.0 2 4.0 2 4.0 3 3.0 2 42.0 4 84.0 0 0.0 1 5.5 	34 7 10 6 6 7 3 3 42 84t 0 6 6 12 84t 19 45 15 45 15 45	0 0 0 0 0 0 0 0 0 0 0 0 0 0 0 0 0 0 0
09/14 at M 09/21 at M 10/15 at M 10/16 at M 10/16 at M 10/16 at M 11/16 at Ir 11/23 at S 11/30 at G 11/10 at S 12/14 at M 12/21 at M	Minnesota Jakland Kansas City Cincinnati Suffalo NY. Jets Chicago Denver Indianapolis Denver San Diego Miami NY. Jets Buffalo Baltimore Indianapolis Seattle Beason Deponent Pittsburgh Suffalo Jacksonville Jallas MY. Jets Suffalo Jacksonville Jallas Indianapolis Jacksonville Jallas MY. Jets Jallas Jacksonville Jallas Jacksonville Jallas MY. Jets Jacksonville Jallas Jacksonville Jacksonville Jallas Jacksonville Jacksonvi	S S S S S S S S S S S S S S S S S S S	6 10 4 5 9 4 1 9 5 11 7 8 9 9 9 9 26	81 84 23 35 91 44 489 50 89 48 141 88 8 II	13.5 8.4 5.8 7.0 10.1 11.0 14.0 9.9 10.0 8.1 6.9 17.6 6.9 12.6 12.6 12.6 12.6 12.1 10.8 8.8 8.8 10.6 30.0 8.3 10.9 8.3 10.9 8.8 8.8 10.6 8.8 8.8 10.6 8.8 8.8 8.8 10.6 8.8 8.8 8.8 8.8 8.8 8.8 8.8 8.8 8.8 8	44 15 7 14 20 16 14 26 14 16 17 69t 31 23 23 23 23 23 23 23 23 23 23 23 23 23	1 0 0 0 0 0 0 0 0 1 1 1 1 1 1 1 1 1 1 1	1 1 1 1 1 1 1 1 2 2 1 1 1 1 2 2 1 1 1 1	21 9 5 5	10.5 9.0 5.0 10.0 8.0 15.5 4.0 6.0 9.4 12.0 7.0 9.5 RUSHINIA 4V6 9.0 12.0	9 5	0 0 0 0 0 0 0 0 0 0 0 0	0	0 KIO	0.0	0 0	0	4 1 2 3 3 1 1 1 0 0 2 - 3 2 2 25 3 3 3 9 9 9 9 9 9 9 9 9 9 	1 66 299 0 40 0 7 2 2 143 0 5 0 5 0 5 0 5 0 5 0 5 0 5 0 5 0 5 0	6 16.5 7 7.0 0 2 4.0 0 2 4.0 0 2 4.0 0 0.0 1 5.5 5	34 7 10 6 6 7 3 3 42 84t 0 6 6 12 84t 19 45 15 45	0 0 0 0 0 0 0 0 0 0 0 0 0 0 0 0 0 0 0
09/14 at M 09/21 at M 10/05 at M 10/16 at M 10/16 at M 10/16 at Ir 11/1/2 at B 11/1/2 at M	Minnesota Jakland Kansas City Cincinnati Buffalo NY. Jets Chicago Denver Indianapolis Detroit Green Bay San Diego Miami NY. Jets Buffalo Baltimore Indianapolis Geattle Geattle Deproment Dittsburgh Dallas Indianapolis Juffalo Dallas Indianapolis Juffalo Dallas Indianapolis JY. Jets Juffalo Dallas Indianapolis JY. Jets Jy. Jy. Jets Jy. Jy. Jets Jy. Jy. Jets Jy. Jy. Jy. Jets Jy.	S S S S S S S S S S S S S S S S S S S	6 10 4 5 9 4 1 9 5 11 7 8 9 9 9 9 26 NO 11 11 18 8 4 6 6 7	81 84 23 35 91 44 14 89 50 89 972 74 98 109 281 120 50 50 50 74 98 97 109 281 120 50 50 50 50 50 50 50 50 50 50 50 50 50	13.5 8.4 5.8 8.4 7.0 10.1 11.0 11.0 11.0 12.6 nactive nactive 10.6 9.3 10.9 12.1 10.8 10.6 9.3 10.9 12.1 10.8 10.6 10.6 10.6 10.6 10.6 10.6 10.6 10.6	44 15 7 14 20 16 14 26 14 16 17 69t 31 69t 13 23 23 23 23 7 8 14 19 59t 14 19 59t 12 20 20 20 20 20 20 20 20 20 20 20 20 20	1 0 0 0 0 0 0 0 0 1 1 1 1 1 1 1 1 1 1 1	1 1 1 1 1 1 1 1 2 2 1 1 1 1 2 2 1 1 1 1	21 9 5 5	10.5 9.0 5.0 10.0 8.0 15.5 4.0 6.0 9.4 12.0 7.0 9.5 RUSHINIA 4V6 9.0 12.0	9 5	0 0 0 0 0 0 0 0 0 0 0 0	0	0 KIO	0.0	0 0	0	4 1 2 3 3 3 1 1 1 1 0 0 2 - 3 3 2 2 25 3 3 3 9 9 1 1 1 1 1 1 1 1 1 1 1 1 1 1 1 1 1 1 1	1 61 21 11 11 11 11 11 11 11 11 11 11 11 11	6 16.5 7 7.0 0 2 4.0 0 2 4.0 0 2 4.0 0 0.0 1 5.5 6.7 7 8.5 9 12.0 0 1 1 23.7 7 9.0 1 1 25.5 5 AVG - 2 2.0 3 8.0 2 2.0 3 8.0 7 13.5 7	34 7 10 6 7 3 42 84t 0 6 6 - 16 12 84t 19 45 15 45	0 0 0 0 0 0 0 0 0 0 0 0 0 0 0 0 0 0 0
09/14 at M 09/21 at C 10/12 at B 11/12 at B 11/12 at B 11/12 at D 11/12 at C	Minnesota Jakland Kansas City Cincinnati Juffalo Vir. Jets Chicago Denver Indianapolis Detroit Green Bay San Diego Miami Vir. Jets Buffalo Baltimore Indianapolis Geattle Leason OPPOMENT Pittsburgh Buffalo Jacksonville Dallas Indianapolis Vir. Jets Miami Vir. Jets Mismi Washington	S S S S S S S S S S S S S S S S S S S	6 10 4 5 9 4 1 9 5 11 7 8 9 9 9 9 26	81 84 23 35 91 44 489 50 89 48 141 88 8 II	13.5 8.4 5.8 8.4 7.0 10.1 11.0 9.9 10.0 8.1 16.6 9.3 10.9 10.1 10.6 9.3 10.9 12.1 10.8 8.8 8.8 8.8 6.6 30.0 8.3 10.8 6.1 1.0 11.0 11.0 11.0 11.0 11.0 11.0 1	44 15 7 14 20 16 14 26 14 16 17 69t 31 23 23 23 23 23 23 23 23 23 23 23 23 23	1 0 0 0 0 0 0 0 0 1 1 1 1 1 1 1 1 1 1 1	1 1 1 1 1 1 1 1 2 2 1 1 1 1 2 2 1 1 1 1	21 9 5 5	10.5 9.0 5.0 10.0 8.0 15.5 4.0 6.0 9.4 12.0 7.0 9.5 RUSHINIA 4V6 9.0 12.0	9 5	0 0 0 0 0 0 0 0 0 0 0 0	0	0 KIO	0.0	0 0	0	4 1 2 3 3 1 1 1 0 0 2 - 3 2 2 25 3 3 3 9 9 9 9 9 9 9 9 9 9 	1 66 299 0 40 0 7 2 2 143 0 5 0 5 0 5 0 5 0 5 0 5 0 5 0 5 0 5 0	6 16.5 7 7.0 0 2 4.0 0 2 4.0 0 2 4.0 0 0.0 1 5.5 6.7 7 8.5 9 12.0 0 1 1 23.7 7 9.0 1 1 25.5 5 AVG - 2 2.0 3 8.0 2 2.0 3 8.0 7 13.5 7	34 7 10 6 6 7 3 3 42 84t 0 6 6 12 84t 19 45 15 45	0 0 0 0 0 0 0 0 0 0 0 0 0 0 0 0 0 0 0
09/14 at M 09/21 at S 10/12 at S 10/12 at S 10/12 at S 11/12 at S 11/13 at S 12/14 at S	Minnesota Jakland Kansas City Cincinnati Juffalo Vir. Jets Chicago Denver Indianapolis Detroit Green Bay San Diego Miami Vir. Jets Buffalo Baltimore Indianapolis Geattle Leason OPPOMENT Pittsburgh Buffalo Jacksonville Dallas Indianapolis Vir. Jets Miami Vir. Jets Mismi Washington	S S S S S S S S S S S S S S S S S S S	6 10 4 5 9 4 1 1 9 5 11 7 8 7 9 9 26 8 9 9 11 11 11 8 4 6 6 7 7 7 7 7 7 7 7 7 7 7 7 7 7 7 7 7	81 84 23 35 91 44 14 89 91 48 141 88 8 141 88 8 141 88 8 109 972 281 74 98 109 97 50 50 54 81 55 53	13.5 8.4 5.8 7.0 10.1 11.0 14.0 9.9 10.0 8.1 16.9 17.6 12.6 nactive na	44 15 7 14 20 16 14 26 14 16 17 69t 31 23 23 23 23 23 23 23 23 23 23 23 23 23	1 0 0 0 0 0 0 0 0 1 1 1 1 1 1 1 1 1 1 1	1 1 1 1 1 1 1 1 2 2 1 1 1 1 2 2 1 1 1 1	21 9 5 5	10.5 9.0 5.0 10.0 8.0 15.5 4.0 6.0 9.4 12.0 7.0 9.5 RUSHINIA 4V6 9.0 12.0	9 5	0 0 0 0 0 0 0 0 0 0 0 0	0	0 KIO	0.0	0 0	0	4 1 2 3 3 3 1 1 1 1 0 0 2 - 3 3 2 2 25 3 3 3 9 9 1 1 1 1 1 1 1 1 1 1 1 1 1 1 1 1 1 1 1	1 61 21 11 11 11 11 11 11 11 11 11 11 11 11	6 16.5 7 7.0 0 2 4.0 0 2 4.0 0 2 4.0 0 0.0 1 5.5 6.7 7 8.5 9 12.0 0 1 1 23.7 7 9.0 1 1 25.5 5 AVG - 2 2.0 3 8.0 2 2.0 3 8.0 7 13.5 7	34 7 10 6 7 3 42 84t 0 6 6 - 16 12 84t 19 45 15 45	0 0 0 0 0 0 0 0 0 0 0 0 0 0 0 0 0 0 0
09/14 at M 09/21 at M 10/05 at M 10/16 at M 10/16 at M 10/16 at M 11/16 at Ir 11/13 at B 11/20 at S 11/20 at S 11/20 at S 11/20 at S 12/07 at S 12/07 at S 12/14 at M 12/21 at M 12/21 at M 12/21 at M 12/21 at M 12/22 at S 01/10 B 01/11 at D 09/10 P 09/10 A B 09/10 P 09/10 A B	Minnesota Jakland Kansas City Cincinnati Suffalo MY. Jets Chicago Denver Indianapolis Denver Miami MY. Jets Buffalo MY. Jets Buffalo Baltimore Indianapolis Seattle Beason DOPPONENT Pittsburgh Suffalo Jacksonville Jallas MY. Jets Miami MY. Jets My M	S S S S S S S S S S S S S S S S S S S	6 10 4 5 9 4 1 1 9 5 11 7 8 7 9 9 26 8 9 9 11 11 11 8 4 6 6 7 7 7 7 7 7 7 7 7 7 7 7 7 7 7 7 7	81 84 23 35 91 44 14 89 50 89 97 74 98 109 281 120 50 54 81 55 31	13.5 8.4 5.8 8.4 7.0 10.1 11.0 9.9 10.0 8.1 16.6 9.3 10.9 10.1 10.6 9.3 10.9 12.1 10.8 8.8 8.8 8.8 6.6 30.0 8.3 10.8 6.1 1.0 11.0 11.0 11.0 11.0 11.0 11.0 1	44 15 7 14 20 16 14 26 14 16 17 69t 31 23 23 23 23 23 23 23 23 23 23 23 23 23	1 0 0 0 0 0 0 0 0 1 1 1 1 1 1 1 1 1 1 1	1 1 1 1 1 1 1 1 2 2 1 1 1 1 2 2 1 1 1 1	21 9 5 5	10.5 9.0 5.0 10.0 8.0 15.5 4.0 6.0 9.4 12.0 7.0 9.5 RUSHINIA 4V6 9.0 12.0	9 5	0 0 0 0 0 0 0 0 0 0 0 0	0	0 KIO	0.0	0 0	0	4 1 2 3 3 3 1 1 1 1 0 0 2 - 3 3 2 2 25 3 3 3 9 9 1 1 1 1 1 1 1 1 1 1 1 1 1 1 1 1 1 1 1	1 61 21 11 11 11 11 11 11 11 11 11 11 11 11	6 16.5 7 7.0 0 2 4.0 0 2 4.0 0 2 4.0 0 0.0 1 5.5 6.7 7 8.5 9 12.0 6 7 15.9 15.9 15.9 15.9 15.9 15.9 15.9 15.9	34 7 10 6 7 3 42 84t 0 6 6 - 16 12 84t 19 45 15 45	0 0 0 0 0 0 0 0 0 0 0 0 0 0 0 0 0 0 0
09/14 at M 09/21 at C 10/12 at B 10/14 at B 10/14 at B 10/18 at B	Minnesota Jakland Kansas City Cincinnati Buffalo NY. Jets Chicago Jenver Indianapolis Jetroit Green Bay Jenver Jetroit Green Bay Jenver Jetroit Jesen Bay Jenver Jesen Bay Jenver Jesen Bay Jesen	S S S S S S S S S S S S S S S S S S S	6 10 4 5 9 4 1 1 9 5 11 7 8 7 9 9 26 8 9 9 11 11 11 8 4 6 6 7 7 7 7 7 7 7 7 7 7 7 7 7 7 7 7 7	81 84 423 355 91 444 144 89 500 89 48 141 88 81 16 16 16 16 17 977 85 120 500 50 54 81 555 53 16 16 16 16 16 16 16 16 16 16 16 16 16	13.5 8.4 4 5.8 8.4 7.0 10.1 11.0 14.0 9.9 10.0 8.1 16.6 12.6 6.0 12.6 8.8 8.8 10.6 30.0 8.3 10.8 11.6 11.0 13.3 nactive	44 15 7 14 20 16 14 26 14 16 17 69t 31 23 23 23 23 23 23 23 23 23 23 23 23 23	1 0 0 0 0 0 0 0 0 1 1 1 1 1 1 1 1 1 1 1	1 1 1 1 1 1 1 1 2 2 1 1 1 1 2 2 1 1 1 1	21 9 5 5	10.5 9.0 5.0 10.0 8.0 15.5 4.0 6.0 9.4 12.0 7.0 9.5 RUSHINIA 4V6 9.0 12.0	9 5	0 0 0 0 0 0 0 0 0 0 0 0	0	0 KIO	0.0	0 0	0	4 1 2 3 3 3 1 1 1 1 0 0 2 - 3 3 2 2 25 3 3 3 9 9 1 1 1 1 1 1 1 1 1 1 1 1 1 1 1	1 61 21 11 11 11 11 11 11 11 11 11 11 11 11	6 16.5 7 7.0 0 2 4.0 0 2 4.0 0 2 4.0 0 0.0 1 5.5 6.7 7 8.5 9 12.0 6 7 15.9 15.9 15.9 15.9 15.9 15.9 15.9 15.9	34 7 10 6 7 3 42 84t 0 6 6 - 16 12 84t 19 45 15 45	0 0 0 0 0 0 0 0 0 0 0 0 0 0 0 0 0 0 0

EDELMAN'S CAREER **GAME-BY-GAME** (CONT.)

		Ir	nactive																		
		Ir	nactive																		
		Ir	nactive																		
9/9	61	692	11.3	59t	7	3	23	7.7	12	0	0	0	0.0	0	0	10	1	81	8.1	19	0
S	10	100	10.0	14	0	1	11	11.0	11	0	-	-	-	-	-	-	-	-	-	-	-
S	7	53	7.6	19	0	-	-	-	-	-	-	-		-	-	1	0	16	16.0	16	0
2/2	17	153	9.0	19	0	1	11	11.0	11	0	0	0	0.0	0	0	1	0	16	16.0	16	0
	S S	S 10 S 7	9/9 61 692 S 10 100 S 7 53	S 7 53 7.6	Inactive Inactive	S S S S S	Inactive	Second	Inactive	Second Column Second Colum	Inactive	Second Column Second Colum	Section Sect	Section Sect	Inactive	Section Sect	Section Sect	Section Sect	Section Sect	Section Sect	Section Sect

				F	RECEIVII	VG				RUSHIN	G			KIC	K RETU	RNS			PL	INT R	ETURNS	5	
2016 OF	PPONENT I	P/S	NO	YDS	AVG	LG	TD	NO	YDS	AVG	LG	TD	NO	YDS	AVG	LG	TD	NO	FC	YDS	AVG	LG	TD
09/11 at Ari:	zona S	S	7	66	9.4	19	0	3	16	5.3	9	0	-	-	-	-		-	-	-	-	-	-
09/18 Mia	ami S	S	7	76	10.9	19	0	-	-		-	-	-	-	-	-		-	-	-	-	-	-
09/22 Ho	uston S	S	4	38	9.5	23	0	3	14	4.7	8	0		-	-	-	-	-	-	-		-	-
10/02 But	ffalo S	S	1	16	16.0	16	0	1	1	1.0	1	0	-	-	-	-		-	-	-	-	-	-
10/09 at Cle	eveland S	S	5	35	7.0	12	0	-	-		-	-	1	9	9.0	9	0	2	2	12	6.0	12	0
10/16 Cin	ncinnati S	S	4	30	7.5	13	0	1	8	8.0	8	0	1	16	16.0	16	0	3	0	49	16.3	23	0
10/23 at Pit	tsburgh S	S	9	60	6.7	11	0		-	-				-	-		-	2	0	22	11.0	12	0
10/30 at But	ffalo S	S	4	37	9.3	12t	1	1	0	0.0	0	0	-	-		-	-	2	0	19	9.5	10	0
11/13 Sea	attle S	S	7	99	14.1	33	0	-			-	-		-		-		-	-	-	-	-	-
11/20 at Sai	n Francisco S	S	8	77	9.6	21	1	2	12	6.0	7	0	-	-		-	-	-	-	-	-	-	-
11/27 at N.Y	. Jets S	S	8	83	10.4	24	0	-	-		-	-		-		-		-	-	-	-	-	-
12/04 Los	s Angeles S	S	8	101	12.6	32	0		-	-				-	-		-	-	-	-			
12/12 Ba	ltimore p	р	7	73	10.4	28	0	-	-	-	-	-	1	19	19.0	19	0	-	-	-	-	-	-
12/18 at De	nver p	p	6	75	12.5	17	0	-	-		-	-		-		-		3	3	21	7.0	16	0
12/24 N.Y	r. Jets r	p	5	89	17.8	35	0		-	-				-	-		-	2	0	12	6.0	8	0
01/01 at Mia	ami S	S	8	151	18.9	77t	1	1	6	6.0	6	0		-		-		1	2	0	0.0	0	0
2016 Totals	1	16/13	98	1106	11.3	77t	3	12	57	4.8	9	0	3	44	14.7	19	0	15	7	135	9.0	23	0
01/14 Ho	uston S	S	8	137	17.1	48	0	1	12	12.0	12	0		-	-		-	4	3	25	6.5	14	0
01/22 Pit	tsburgh S	S	8	118	14.8	41	1	-			-	-		-		-		0	2	0	0.0	0	0
02/05 Atla	anta S	S	5	87	17.4	27	0	1	2	2.0	2	0		-		-		3	2	40	13.3	26	0
2016 Postsea	son 3	3/3	21	342	16.3	48	1	2	14	7.0	12	0	0	0	0.0	0	0	7	7	66	9.5	26	0

2017 Season: Injured Reserve

12/13 at Houston

				F	RECEIVIN	IG				RUSHIN	IG			KIC	K RETUI	RNS			PL	INT R	ETURN	s	
2018	OPPONENT	P/S	NO	YDS	AVG	LG	TD	NO	YDS	AVG	LG	TD	NO	YDS	AVG	LG	TD	NO	FC	YDS	AVG	LG	TD
09/09	Houston			D	id Not Pl	ay																	
09/16 at	Jacksonville			D	id Not Pl	ay																	
09/23 at	Detroit			D	id Not Pl	ay																	
09/30	Miami			D	id Not Pl	ay																	
0/04	Indianapolis	S	7	57	8.1	13	0		-	-					-			2	0	20	10.0	15	0
0/14	Kansas City	S	4	54	13.5	21	1	1	7	7.0	7	0	-	-		-		-				-	
0/21 at	Chicago	S	5	36	7.2	11	1				-		-	-				2	1	3	1.5	3	0
0/29 at	Buffalo	S	9	104	11.6	26	0	2	13	6.5	7	0	-	-		-	-	0	1	0	0.0	0	0
1/04	Green Bay	S	6	71	11.8	33	0	2	28	14.0	17	0			-			1	4	0	0.0	0	0
1/11 at	Tennessee	S	9	104	11.6	30	0				-		-	-				2	1	30	15.0	18	0
1/25 at	N.Y. Jets	S	4	84	21.0	36	1		-	-					-			2	0	0	0.0	0	0
2/02	Minnesota	S	3	25	8.3	13	0	2	35	17.5	20	0	-	-		-		3	1	29	9.7	23	0
2/09 at	Miami	S	9	86	9.6	20	1		-	-					-			2	0	7	3.5	5	0
2/16 at	Pittsburgh	S	7	90	12.9	34	0				-		-	-				0	2	0	0.0	0	0
2/23	Buffalo	S	6	70	11.7	32t	1				-	-	-	-		-		2	0	37	18.5	25	0
2/30	N.Y. Jets	S	5	69	13.8	18	1	2	24	12.0	18	0			-			4	1	28	7.0	12	0
2018 Tota	ıls	12/12	2 74	850	11.5	42	7	9	107	11.9	20	0	0	0	0.0	0	0	20	11	154	7.7	25	0
01/13	L.A. Chargers	s S	9	151	16.8	35	0	1	7	7.0	7	0	-	-		-		5	1	37	7.4	16	0
01/20 at	Kansas City	S	7	96	13.7	20	0				-		-	-				3	1	38	12.7	14	0
02/03	L.A. Rams	S	10	141	14.1	27	0	1	8	8.0	8	0	-	-		-		2	1	2	1.0	7	0
2018 Pos	tspason	3/3	26	388	14.9	35	0	2	15	7.5	8	0	0	0	0.0	0	0	10	3	77	77	16	0



JERMAINE **ELUEMUNOR**



HT: 6-4 | WT: 335 | Born: 12/13/1994 | Exp. (NFL/Patriots): 3/1

PRONOUNCED eh-LOO-muh-nor CAREER TRANSACTIONS

Jermaine Eluemunor was acquired by the New England Patriots from the Baltimore Ravens in a trade on August 29, 2019 in exchange for undisclosed draft considerations... Originally drafted by Baltimore in the fifth round (159th overall) of the 2017 NFL Draft... Released by Baltimore (9/22/18)... Signed by Baltimore to the practice squad (9/25/18)... Signed by Baltimore to the 53-man roster from the practice squad (10/23/18).

SEASONAL REVIEWS

2019 (11/0, 0/0)

- Made his Patriots debut at left guard in the fourth quarter of the season-opening win vs. Pittsburgh (9/8). Came in following an injury to Marcus Cannon that shifted left quard Joe Thuney to the right tackle position.
- · Was inactive for the victory at Miami (9/15).
- Appeared at guard for the final snaps of the victory vs. the N.Y. Jets (9/22) and contributed on special teams.
- Appeared as a tackle-eligible tight end for blocking purposes on several snaps during the win at Buffalo (9/29).
- · Was active but did not play in the win at Washington (10/6).
- Saw action in the wins vs. N.Y. Giants (10/10), at N.Y. Jets (10/21) and vs. Cleveland (10/27) as an additional tackle-eligible.
- · Contributed on special teams in the loss at Baltimore (11/3).
- Provided contributions on offense as a tackle-eligible and special teams in the win at Philadelphia (11/17).
- · Contributed on special teams in the win vs. Dallas (11/24).
- · Was inactive in the loss at Houston (12/1).
- Contributed on special teams in the loss vs. Kansas City (12/8).
- Was inactive in the final three regular season games and the AFC Wild Card loss vs. Tennessee (1/4).

2018 (9/1, 1/0 - BALTIMORE)

- Played in nine games with one start. Played primarily on special teams but also saw action along the offensive line.
- Started his third-career game and first at left tackle vs. Pittsbugh (11/4).
- Inactive for the season's first two games. Spent the following weeks on Baltimore's practice squad and signed to the 53-man roster vs. Carolina (10/28).

EXTRA POINTS

 Eluemunor was born in London, England. He was originally exposed to American football while attending the first ever NFL game in London: the New York Giants vs. the Miami Dolphins. He began to play football after moving to the U.S. at the age of 14.

HONORS AND AWARDS

2017: PFWA All-Rookie Team

2017 (8/2 - BALTIMORE)

- Appeared in eight games with two starts, playing primarily at right guard.
- Selected to the PFWA All-Rookie Team.
- · Made his first career start at right guard vs. Chicago (10/15).
- Made his second career start at right guard at Minnesota (10/22).
- Was inactive for final six regular season games.

COLLEGE

- Appeared in 25 games with 12 starts at Texas A&M, playing both tackle and guard. Redshirted the 2014 season after transferring from Lackawanna (Scranton, PA).
- Selected second-team All-Northeast Conference for his performance at Lackawanna.

PERSONAL

- · Originally from London, England.
- Attended Morris Knolls (Rockaway, NJ) HS, where he played football for the first time.
- Wrestled in High School, compiling a record of 30-7 and reaching the New Jersey State Finals as a senior.



JAMES **FERENTZ**

🤝 **66** | OFFENSIVE LINE

HT: 6-2 | WT: 300 | Born: 6-5-1989 | Exp. (NFL/Patriots): 4/3

GP/GS (Playoffs): 37/2 (2/0) | Acq: FA-17 College: lowa | Hometown: lowa City, lowa



PRONOUNCED FAIR-ins CAREER TRANSACTIONS

James Ferentz was signed by the New England Patriots to the 53-man roster on Sept. 6, 2019 ... Originally signed by Houston as a rookie free agent (5/16/14) ... Released by Houston (8/30/14) ... Signed by Houston to the practice squad (9/1/14) ... Released by Houston (9/5/15) ... Claimed off waivers and awarded to Denver from Houston (9/6/15) ... Signed by Denver as a free agent (4/10/17) ... Released by Denver (5/10/17) ... Signed by New England as a free agent (5/18/17) ... Released by New England (9/2/17) ... Signed by New England to the practice squad (9/3/17) ... Signed by New England to a futures contract (2/6/18) ... Released by New England (9/2/18) ... Signed by New England to the practice squad (9/2/18) ... Signed by New England to the 53-man roster (11/3/18) ... Released by New England (8/31/19).

SEASONAL REVIEWS

2019 (15/2, 1/0)

- Appeared at guard for the final offensive series of the game in the season-opening victory vs. Pittsburgh (9/8).
- Appeared at guard for the final offensive series in the win at Miami (9/15) and for the win vs. the N.Y. Jets (9/22).
- Contributed on special teams in wins at Buffalo (9/29), at Washington (10/6) and vs. N.Y. Giants (10/10).
- Played at fullback in goal line sets in the win at the New York Jets (10/21).
- Started his first career game at right guard in place of an
- injured Shaq Mason in the win vs. Cleveland (10/27).

 Contributed on special teams in the loss at Baltimore (11/3).
- Was active but did not play in the win at Philadelphia (11/17).
- Played one snap on special teams in the win vs. Dallas (11/24).
- Subsituted into the game at center in the third quarter when OL Ted Karras exited the game due to injury and finished the game at the position in the loss at Houston (12/1). Also contributed on special teams.
- Started his second game of his career and his first at center due to OL Ted Karras being inactive due to injury in the loss vs. Kansas City (12/8).
- Contributed on special teams and saw snaps at right guard while filling in for Shaq Mason after Mason left the game late with an injury in the win at Cincinnati (12/15).
- Provided contributions on special teams in the win vs. Buffalo (12/21) and the loss vs. Miami (12/29).
- Saw action on special teams in the AFC Wild Card loss vs. Tennessee (1/4).

2018 (2/0, 0/0)

· Went to training camp with the Patriots and was released

prior to the start of the regular season.

- Started the season on the Patriots practice squad before being added to the 53-man roster on Nov. 3. Appeared in two regular season games as a reserve and was inactive for the final six games of the regular season and all three postseason contests.
- Made his Patriots debut with contributions on special teams in the win vs. Green Bay (11/4).

2017 (0/0, 0/0)

 Went to training camp with the Patriots and was released prior to the start of the regular season. Spent the season on the New England practice squad.

2016 (7/0 - DENVER)

- Appeared in seven games on offense and special teams as a reserve.
- · Was active but did not play in nine games.

2015 (14/0, 1/0 - DENVER)

- Played in 14 regular-season games, seeing action on offense and special teams.
- Appeared in one postseason contest and was active but did not play in two others, including Super Bowl 50.
- Was active, but did not play at Detroit (9/27) and vs. New England (11/29).
- Made his postseason debut in the AFC Championship game vs. New England (1/24).
- · Made his NFL debut vs. Baltimore (9/13).

2014 (0/0 - HOUSTON)

 Joined the Texans as a rookie free agent and spent his rookie season on the Houston practice squad.

COLLEGE

- Started 38-of-39 games played at the University of Iowa, including 38 consecutive games during his last three seasons (2010-12).
- Named to the Rimington Trophy (nation's top center) preseason watch list prior to his junior and senior seasons.
- Chosen as a second team All-Big Ten Conference selection by league coaches following his senior campaign.
- Started all 13 games and was named honorable-mention All-Big Ten as a junior.

PERSONAL

- Named first-team all-state as a junior and senior at lowa City (lowa) High School, where he helped his team advance to the state playoffs three consecutive years.
- · Lettered four times in wrestling.
- Father, Kirk, is the University of lowa's head football coach and his brother, Brian, is the current offensive coordinator for the Hawkeyes and former member of the Patriots coaching staff.



NICK **FOLK**2 | KICKER

HT: 6-1 | WT: 222 | Born: 11/5/1984 | Exp. (NFL/Patriots): 12/1

GP/GS (Playoffs): 161/0 (5/0) | **Acq:** FA -19

College: Arizona | Hometown: Sherman Oaks, Calif.



CAREER TRANSACTIONS

Nick Folk was signed by the New England Patriots as a free agent on Dec. 7, 2019... Originally drafted by Dallas in the sixth round (178th overall) of the 2007 NFL Draft ... Released by Dallas (12/22/09) ... Signed by N.Y. Jets as a free agent (2/23/10) ... Re-signed by N.Y. Jets as an unrestricted free agent (3/14/12) ... Re-signed by N.Y. Jets as an unrestricted free agent (3/14/12) ... Re-signed by N.Y. Jets as an unrestricted free agent (3/14/12) ... Released by N.Y. Jets (2/24/17) ... Signed by Tampa Bay as a free agent (3/20/17) ... Released by Tampa Bay (2/22/18) ... SIgned by New England (10/30/19) ... Released by New England (10/30/19) ... Released by New England (10/30/19) ... Released by New England (10/30/19) ...

SEASONAL REVIEWS

2019 (7/0, 1/0 - NEW ENGLAND)

- Signed with New England as a free agent on Oct. 30, 2019, was released on Nov. 29, 2019 and re-signed on Dec. 7, 2019...
- Spent the 2019 NFL offseason with the Arizona Hotshots of the Alliance of American Football
- Made his Patriots debut and made two-of-two field goals (22, 19 yards) and made both extra points he attempted in the loss at Baltimore (11/3).
- Made all three field goals he attempted (35, 22, 39 yards) in the win at Philadelphia (11/17).
- Converted on two-of-four field goal attempts (44, 42) and his only extra point attempt in heavy rain and winds in the win vs. Dallas (11/24).
- Returned to the team and made one field goal (29-yards) and one extra point with one blocked kick in the loss vs. Kansas City (12/8).
- Converted on both field goals (40,46) and all four extra points he attempted in the win at Cincinnati (12/15). His 46-yard field goal in the second quarter set a then season-long.
- Made all four kicks he attemped with three field goals (36, 51, 20) and one extra point in the win vs. Buffalo (12/21). His 51-yard field goal in the third quarter was a season-long for Folk and the Patriots as a team, and was Folk's longest made field goal since 2016.
- Connected on his only field goal attempt from 25-yards and added three extra points in the loss vs. Miami (12/29).
- Made both field goals (36, 21) he attempted and an extra point in the AFC Wild Card loss vs. Tennessee (1/4).

2017 (4/0 - TAMPA BAY)

- Played in four games for the Buccaneers and converted 6-of-11 field-goal attempts and 7-of-9 extra points before suffering a season-ending injury.
- Released by Tampa Bay on Feb. 22, 2018.

HONORS & AWARDS

2013: AFC Special Teams Player of the Week (Wk 1), AFC Special Teams Player of the Week (Wk 9)

2007: Pro Bowl, PFWA All-Rookie Team, NFC Special Teams Player of the Week (Wk 5)

2016 (16/0 - N.Y. JETS)

- Played in all 16 games and made 27-of-31 field goals and 24-of-26 extra points.
- · Had five games of three or more made field goals.
- Registered a season-high 13 points at Buffalo (9/15), including tying a season-high in four extra points.
- Connected on a season-long 51-yard field goal against New England (11/27).

2015 (8/0 - N.Y. JETS)

- Appeared in eight games for the Jets and converted 13-of-16 field goals and all 19 extra points.
- · Was placed on season-ending injured reserve on Nov. 10.
- Connected on all three field-goal attempt and both extra-point attempts for a season-high 11 points at New England (10/25), including a season-long 55-yard field goal.

2014 (16/0 - N.Y. JETS)

- Played in all 16 games and successfully made 32-of-39 field-goal attempts and all 23 extra points.
- · Had five games of three or more made field goals.
- Booted a season-long 55-yard field goal vs. Buffalo (10/26)
- Connected on a career-high five field-goal attempts and an extra point for a season-high 16 points at Minnesota (12/7).

2013 (16/0 - N.Y. JETS)

- Kicked in all 16 games for the Jets and converted 33-of-36 field-goal attempts and all 27 extra points for 126 points scored
- Earned two AFC Special Teams Player of the Week honors vs. Tampa Bay (9/8) and vs. New Orleans (11/3).
- · Had five games of three or more made field goals.
- Successfully booted an extra point and three field goals, including a late-game winner in the season-opening win vs. Tampa Bay (9/8). Was named AFC Special Teams Player of the Week.
- Posted a season-high 14 points on four field-goal attempts and two extra points vs. New Orleans (11/3), earning AFC Special Teams Player of the Week for his efforts.
- · Kicked a season-long 54-yard field goal at Carolina (12/15).

SINGLE-GAME CAREER HIGHS

REGULAR SEASON:

Extra Points Made: 6 vs. Buffalo (9/9/12)

vs. N.Y. Giants (9/9/07)

Extra Points Att: 6 vs. Buffalo (9/9/12)

vs. N.Y. Giants (9/9/07)

Field Goals Made: 5 at Minnesota (12/7/14)

vs. Minnesota (10/11/10)

Field Goals Att.: 5 at Minnesota (10/11/10)

vs. Minnesota (10/11/10)

Long: 56 at Denver (10/17/10) **Points:** 17 vs. Minnesota (11/10/10)

2012 (16/0 - N.Y. JETS)

- Played in all 16 games and converted 21-of-27 field goals and all 30 extra points attempted, finishing the season with 93 points.
- Tied a career-high with six extra points made and kicked two field goals in the season-opening win vs. Buffalo (9/9).
- Tallied a season-high 14 points by connecting on all four field-goal attempts and two extra points at New England (10/21). Kicked a season-long 54-yard field goal.

2011 (16/0 - N.Y. JETS)

- Kicked in all 16 games for the Jets and finished 19-of-25 on field goals and 44-of-44 on extra points for 101 points scored on the season.
- Posted a season-high 12 points scored on three field goals and three extra points made vs. Jacksonville (9/18).
- Booted a season-long 51-yard field goal in the win at Washington (12/4).

2010 (16/0, 3/0 - N.Y. JETS)

- Played in all 16 regular-season contests for the Jets and successfully converted 30-of-39 field goals and fall 37 extra points, tallying 127 points.
- Kicked in all three playoff games and converted 2-of-3 field goals and all eight extra-point attempts.
- Notched a single-game career-high 17 points after kicking five field goals and two extra points in the win vs. Minnesota (10/11). Five field goals made also tied a career high.
- · Booted a career-long 56-yard field goal at Denver (10/17).

2009 (14/0 - DALLAS)

- Appeared in 14 games for the Cowboys and converted 18of-28 field-goal attempts and all 36 extra points, finishing the season with 90 points.
- Tallied a season-high 13 points on three made field goals and four extra points in the win vs. Atlanta (10/25).
- · Released by Dallas on Dec. 22.

2008 (16/0 - DALLAS)

- Played in all 16 games for the Cowboys, scoring 102 points on 20-of-22 field goals and all 42 extra points attempted.
- Registered a season-high 15 points on four made field goals and three extra points in the win vs. San Francisco (11/23).

2007 (16/0, 1/0 - DALLAS)

- Kicked in all 16 regular-season games for Dallas as a rookie, posting a career-high 131 points on 26-of-31 field goals and 53-of-53 extra points.
- Successfully converted one field goal and two extra points in the Divisional Playoff loss vs. N.Y. Giants (1/13)
- Earned Pro Bowl honors and was named to the PFWA All-Rookie Team.
- Matched season-highs with 13 points scored at Miami (9/16), at Buffalo (10/8) and vs. Green Bay (11/29).
- Made his NFL debut and made a single-game career-high six extra points in the season-opening win vs. N.Y. Giants (9/9). Also made one field goal.
- Named NFC Special Teams Player of the Week for converting all four field-goal attempts and an extra points in the win at Buffalo (10/8).

COLLEGE

- Played collegiately at Arizona, where he made 30-of-47 field goals, with a long of 53 yards. Also went 79-of-81 on extra points.
- Earned first-team All-Pac 10 honors following his senior season in 2006.

PERSONAL

- Attended Notre Dame High School (Sherman Oaks, Calif.), where he was named to the All-California Interscholastic Federation Southern Section second-team kicker and firstteam punter.
- · Dual citizen of both the United States and Germany.
- Folk's mother is a direct descendant of William Bradford, an original Mayflower passenter and governor of Plymouth Colony.
- · Majored in marketing at Arizona.
- · Married to wife, Julianne.

NICK FOLK **STATISTICS**

POS: K HT: 6-1 WT: 222 LBS YEAR: 12TH ACQ: FA- 19 COLLEGE: ARIZONA BORN: 11/5/84

REGULAR SEASON STATISTICS -

							FII	ELD GO	DALS						PA	l <i>Ts</i>	
Year 2007	Team Cowboys	G 16	1-29 10-12	Pct 83.3	30-39 7-7	Pct 100.0	40-49 7-7	Pct 100.0	50 + 2-5	Pct. 40.0	Overall 26-31	Pct. 83.9	Lg 53	Made 53	Att 53	2-Pt 0	Pts. 131
2008	Cowboys	16	1-1	100.0	7-8	87.5	10-11	90.9	2-2	100.0	20-22	90.9	52	42	42	0	102
2009	Cowboys	14	6-7	85.7	6-7	85.7	5-12	41.7	1-2	50.0	18-28	64.3	51	36	36	0	90
2010	N.Y. Jets	16	11-12	91.7	10-16	62.5	3-6	50.0	2-5	40.0	30-39	76.9	56	37	37	0	127
2011	N.Y. Jets	16	5-6	83.3	6-6	100.0	5-7	71.4	3-6	50.0	19-25	76.0	51	44	44	0	101
2012	N.Y. Jets	16	7-8	87.5	6-8	75.0	5-7	71.4	3-4	75.0	21-27	77.8	54	30	30	0	93
2013	N.Y. Jets	16	8-8	100.0	10-11	90.9	12-14	85.7	3-3	100.0	33-36	91.7	54	27	27	0	126
2014	N.Y. Jets	16	13-13	100.0	7-7	100.0	9-13	69.2	3-6	50.0	32-39	82.1	55	23	23	0	119
2015	N.Y. Jets	8	2-2	100.0	6-6	100.0	3-6	50.0	2-2	100.0	13-16	81.3	55	19	19	0	58
2016	N.Y. Jets	16	12-13	92.3	10-11	90.9	3-3	100.0	2-4	50.0	27-31	87.1	51	24	26	0	105
2017	Buccaneers	4	2-2	100.0	1-2	50.0	2-5	40.0	1-2	50.0	6-11	54.5	50	7	9	0	25
2019	Patriots	7	6-6	100.0	3-3	100.0	4-7	57.1	1-1	100.0	14-17	82.3	51	12	12	0	54
Totals -	11 Years	161	83-90	92.2	83-92	90.2	68-98	69.4	25-42	59.5	259-322	80.4	56	352	356	0	1,131

Additional Statistics: Special Teams Tackles - Career (4); 2007 (1), 2008 (1), 2010 (1), 2016 (1).

POSTSEASON STATISTICS -

							FII	ELD GO	DALS						P/	lTs	
Year	Team	G	1-29	Pct	30-39	Pct	40-49	Pct	50+	Pct.	Overall	Pct.	Lg	Made	Att	2-Pt	Pts.
2007	Cowboys	1	0-0		1-1	100.0	0-0		0-0		1-1	100.0	34	2	2	0	5
2010	Jets	3	0-0		1-2	50.0	1-1	100.0	0-0		2-3	66.7	42	8	8	0	14
2019	Patriots	1	1-1	100.0	1-1	100.0	0-0		0-0		2-2	0.0	36	1	1	0	7
Totals -	3 Years	5	1-1	100.0	3-4	75.0	1-1	100.0	0-0		4-5	80.0	42	11	11	0	26



HJAITF **froholdt**

🤝 **64** | OFFENSIVE LINE

HT: 6-5 | WT: 310 | Born: 8/20/1996

Exp. (NFL/Patriots): Rookie | Acq: D4a-19 (118th) College: Arkansas | Hometown: Bradenton, Fla.

PRONOUNCED YELL-duh FROH-holdt **CAREER TRANSACTIONS**

Hjalte Froholdt was drafted by the New England Patriots in the fourth round (118th overall) of the 2019 NFL Draft.

2019 (0/0, 0/0)

Placed on injured reserve on Aug. 31, 2019.

COLLEGE

- · Appeared in 47 career games with 37 starts over four seasons at Arkansas.
- · Began collegiate career as a defensive lineman before making the switch to offensive line prior to his sophomore
- Earned 2018 Second Team All-SEC honors as a senior in 2018.
- · Named to the Fall SEC Academic Honor Roll in each of his four seasons at Arkansas.
- · Capped his collegiate career with 2,446 snaps on the offensive line, with 1.291 in pass protection, allowing just three sacks, all coming in 2016.

PERSONAL

· Posted 55 tackles, including 12.0 for loss, and 10 sacks during his senior season at IMG Academy in Florida.

EXTRA POINTS

- · With the selection of CB Joejuan Williams in the second round and OL Hjalte Froholdt in the fourth round, the Patriots drafted two players that were not born in the US. Williams was born in Toronto, Canada, and Froholdt was born in Svendborg, Denmark.
- · Helped IMG Academy finish 10-1 in just its second season of varsity football.
- · Also participated in track and field.
- · Started playing football competitively in the United States during his sophomore year of high school as a foreign exchange student in Ohio.
- Majored in applied exercise science at Arkansas.

· Froholdt is the second Denmark native to ever be drafted in the NFL, joining Pro Football Hall of Fame K Morten Andersen who was drafted by New Orleans in the fourth round of the 1982 draft.



MALIK **GANT**



🤝 **42** I DEFENSIVE BACK

HT: 6-2 | WT: 203 | Born: 5/29/1997 Exp. (NFL/Patriots): Rookie | Acq: FA-19

College: Marshall | Hometown: Washington, D.C.

PRONOUNCED mah-LEEK

CAREER TRANSACTIONS

Malik Gant was signed by the New England Patriots as a rookie free agent on May 2, 2019.

2019 (0/0, 0/0)

· Placed on injured reserve on Aug. 31, 2019.

COLLEGE

· Appeared in 13 games in 2018 as a redshirt junior and made 95 tackles while adding two interceptions and eight passes defensed.

- · Played in 12 games with 10 starts as a redshirt sophomore in 2017 and had a breakout season, finishing with 100 tackles and five passes defensed.
- · Appeared in all 12 games as a reserve safety as a redshirt freshman in 2016 and made six tackles.
- Redshirted his freshman season in 2015

PERSONAL

- · Starred at safety and cornerback at Woodson High School in Washington D.C., the same high school that produced former NFL quarterback Byron Leftwich.
- · Also competed in track and field in high school.



STEPHON **GILMORE**

🤝 **24** | CORNERBACK

HT: 6-1 | WT: 202 | Born: 9-19-1990 | Exp. (NFL/Patriots): 8/3 GP/GS (Playoffs): 113/111 (7/7) | Acq: UFA (BUF)-17 College: South Carolina | Hometown: Rock Hill, S.C.





PRONOUNCED steph-AHN CAREER TRANSACTIONS

Stephon Gilmore was signed by the New England Patriots as an unrestricted free agent from Buffalo on March 10, 2017 ... Originally drafted by Buffalo in the first round (10th overall) of the 2012 NFL Draft.

CAREER HIGHLIGHTS

- Selected to three Pro Bowls and two in consecutive years in 2018 and 2019.
- Became the first cornerback chosen as PFWA Defensive Player of the Year for his performance in 2019. Also selected to the PFWA All-NFL team in consective seasons for the 2018 and 2019 campaigns.
- Named a unanimous selection to the Associated Press All-Pro: First Team in 2019 after tying for the league-lead with six interceptions and returning two for touchdowns, registering 20 passes defensed for the second-consecutive season, forcing one fumble and making 53 tackles.
- Named Associated Press All-Pro: First Team after recording 20 passes defensed, two interceptions, 45 tackles and two forced fumbles in 2018.
- Voted the top corner in the NFL by his peers on the 2019 NFL Top 100 list.
- Intercepted a pass with under five minutes remaining to hault a threatening L.A. Rams drive and help secure a Patriots victory in Super Bowl LIII.
- Ranked second in the league with 20 passes defensed in 2018 and seventh in Patriots team history.
- Scored his only two career touchdowns on interception returns during the 2019 season, returning an interception 54-yards for a touchdown at Miami (9/15) and another for a 64-yard touchdown at Cincinnati (12/15).
- Set a career-high with six interceptions in 2019 after recording five with Buffalo in 2016.
- One of nine active players to record 20-plus passes defensed in multiple seasons in 2019. With 20 passes defensed in 2019, Gilmore became the 12th player and seventh currently active player to record 20-plus passes defensed in consecutive seasons in the NFL since 2000.

SEASONAL REVIEWS

2019 (16/16, 1/1)

- Selected to the AFC Pro Bowl for the third time in his career and second consecutive season.
- Chosen as PFWA Defensive Player of the Year and just became the third cornerback to win the award since it was founded in 1992. Joined Deion Sanders (1994) and Charles Woodson (2009) as the only corners to win the award.

HONORS & AWARDS

2019: Pro Bowl, Associated Press All-Pro: First Team, PFWA Defensive Player of the Year, PFWA All-NFL Team, PFWA All-AFC Team, AFC Defensive Player of the Month (October)

2018: Pro Bowl, Associated Press All-Pro: First Team, PFWA All-NFI Team

2016: Pro Bowl

- Named to the PFWA All-NFL team for the second-consective season. Also named a member of the PFWA All-AFC Team.
- Unanimously voted to the Associated Press All-Pro: First Team for the second time in his career after tying for the league-lead with six interceptions and returning two for touchdowns, registering 20 passes defensed for the second-consecutive season, forcing one fumble and making 53 tackles.
- · Named AFC Defensive Player of the Month in October.
- Started and contributed with six tackles in the season-opening victory vs. Pittsburgh (9/8).
- Was a key contributor on defense in a starting role at cornerback, making two tackles, an interception that he returned 54 yards for his first career touchdown and three passes defensed — one of which led to a third quarter interception by DB Devin McCourty in the victory at Miami (9/15).
- Recorded his second interception of the season and tied a career-high with five passes defensed vs. N.Y. Giants (10/10). Also registered three tackles in the victory.
- Grabbed his third interception of the season and second in consecutive games while adding one pass defense in the win at N.Y. Jets (10/21).
- Started and made four tackles with one pass defensed in the victory vs. Cleveland (10/27).
- Made two tackles and recorded one pass defensed in the win at Philadelphia (11/17).
- Grabbed his fourth interception of the season and added two passes defensed and five tackles in the win vs. Dallas (11/24). His second pass defensed came on a crucial second down when the Cowboys were throwing into the end zone while trailing by a tockdown in the fourth quarter. Also held Dallas WR Amari Cooper without a catch during the game, the first time that Cooper hadn't recorded a reception since joining the Cowboys.
- Recorded five tackles, one pass defensed and recovered a fumble forced by DB Devin McCourty in the third quarter of the loss vs. Kansas City (12/8). The fumble recovery led to a

Patriots field goal.

- Made two tackles and two interceptions with four passes defensed in the win at Cincinnati (12/15). Returned his second interception for a 64-yard touchdown while also marking his second pick-six of the season and his career, setting a new career-long interception return. Gilmore's two interception returns for touchdowns make him the first player to achieve the feat since Tedy Bruschi in 2003. His two interceptions in the game gave him six on the season, a new career-best, and was the first game as a Patriot he recorded multiple interceptions in a game. Gilmore last recorded two interceptions in a single game in 2016 at Cincinnati as a member of the Bills. Joined J.C. Jackson as the first pair of Patriot defenders to record multiple interceptions in the same game since 1986.
- Made one tackle and registered one pass defensed in win vs. Buffalo (12/21).
- Led the team with eight tackles and added one pass defensed in the loss vs. Miami (12/29). His pass defensed brought his total to 20 on the year, tying a career-best and making him the first Patriot since 2000 to record back-to-back seasons with 20 passes defensed.
- Started at corner and made two tackles in the AFC Wild Card loss vs. Tennessee (1/4).

2018 (16/16, 3/3)

- · Selected to his second career Pro Bowl.
- · Earned Associated Press All-Pro: First Team honors.
- Named to the PFWA All-NFL team for the first time in his career.
- Started all 16 regular season games at cornerback and posted 45 tackles, his first career sack, two forced fumbles, one fumble recovery, two interceptions and a career-high 20 passes defensed, which were second in the NFL behind Chicago's Kyle Fuller.
- Started all three postseason contests and totaled seven tackles, one forced fumble, two interceptions and five passes defensed.
- Started at cornerback in the season-opening victory vs.
 Houston (9/9) and finished with a team-high eight tackles total while adding two passes defensed and an interception in the end zone of QB Deshaun Watson.
- Started at cornerback and finished with three tackles while shadowing WR Davante Adams for most of the night, limiting him to six catches for just 40 yards in the victory vs. Green Bay (11/4). Also added a pass defensed and a key fumble recovery early in the fourth quarter of a tie game that led to a Patriots go-ahead touchdown on the ensuing offensive possession.
- Made the start at cornerback and finished with four tackles while also making his first-career sack when he dropped QB Marcus Mariota for a 7-yard loss in the game at Tennessee (11/11).
- Started at cornerback and finished with one tackle and two passes defensed, while also adding his second interception of the season when he picked off QB Josh McCown late in the second quarter of the win at the New York Jets (11/25)
- Started and was a key contributor on defense, making one tackle while adding two passes defensed and an intercep-

LOCK-DOWN DEFENDER

Gilmore finished second in the NFL with 20 passes defensed in 2018, establishing a single-season career-high. His previous best was 18 passes defensed in 2015 with Buffalo. He also became the sixth defensive back in team history to post 20 passes defensed in a single season.

2018 NFL PASSES DEFENSED LEADERS

Player	Team	Passes Defensed
Kyle Fuller	Chicago	21
Stephon Gilmore	New England	20
Kareem Jackson	Houston	17
Darius Slay	Detroit	16

MOST PASSES DEFENSED IN A SINGLE SEASON IN PATRIOTS HISTORY

Player	Passes Defensed
Ty Law (1998)	27
Asante Samuel (2006)	24
Maurice Hurst (1994)	23
Ty Law (2003)	23
Tyrone Poole (2003)	21
Stephen Gilmore (2018,19)	20

tion of QB Philip Rivers in the AFC Divisional Playoff win vs. L.A. Chargers (1/13).

- Started and made one tackle in the AFC Championship victory at Kansas City (1/20).
- Started at cornerback and finished with five tackles, three passes defensed, a forced fumble and an interception with under five minutes to play in the game with the Rams deep in New England territory during the Super Bowl LIII victory vs. L.A. Rams (2/3). Gilmore's interception helped preserve a one-score lead for the Patriots and returned possession to the offense, where they ultimately added a field goal to help put the game away. Gilmore played as part of a defense that held its opponent to a Super-Bowl record-tying low three points.

2017 (13/13, 3/3)

- Started all 13 regular-season games he appeared in and totaled 50 tackles, two interceptions and nine passes defensed.
- Started all three playoff games and posted 10 tackles and led the defense with six passes defensed, including the final fourth-down attempt by Jacksonville in the AFC Championship to secure a Super Bowl berth.
- Was inactive due to injury at N.Y. Jets (10/15), vs. Atlanta (10/22) and vs. L.A. Chargers (10/29).
- Started at cornerback in his Patriots debut and totaled four tackles and a pass defensed in the season opener vs. Kansas City (9/7).
- Started at cornerback and totaled four tackles, a pass defensed and made his first interception as a member of the Patriots that he returned 39 yards to the Texans 12-yard line to set up a Patriots touchdown in the win vs. Houston (9/24).
- Made his return to the starting lineup after missing three games due to injury and finished with three tackles and a pass defensed in the victory at Denver (11/12).

SHUTDOWN CORNER

Gilmore became one of nine active players to record 20-plus passes defensed in multiple seasons in 2019. With 20 passes defensed in 2019, Gilmore became the 12th player and seventh currently active player to record 20-plus passes defensed in consecutive seasons in the NFL since 2000.

2019 NFL PASSES DEFENSED LEADERS

Player	Team	Passes Defensed
Stephon Gilmore	New England	20
Carlton Davis	Tampa Bay	19
Logan Ryan	Tennessee	18

CONSECUTIVE SEASONS WITH 20+ PASSES DEFENSED SINCE 2000

Player	Passes Defensed
Ronde Barber (2001,02)	24, 20
Champ Bailey (2005, 06)	23, 21
Marcus Coleman (2002, 03)	22, 22
Kyle Fuller (2017, 18)*	22, 21
Stephen Gilmore (2018, 19)*	20, 20
Joe Haden (2013, 14)*	20, 20
Leon Hall (2008, 09)*	24, 24
Casey Hayward (2016, 17)*	20, 22
Marcus Peters (2015, 16)*	26, 20
Marcus Trufant (2003, 04)	20, 20
Troy Vincent (2000, 01)	22, 27
Tramon Williams (2010, 11)*	20, 22
	(*) denotes active players

- Started at cornerback and finished with one tackle and a pass defensed to go along with his second interception of the season in the victory vs. Miami (11/26).
- Started at cornerback and led the team with eight tackles to go along with a pass defensed in the victory at Pittsburgh (12/17).
- Started at corner and finished with five tackles and added two passes defensed, including a pass breakup on Jacksonville's final fourth-down attempt of the game in New England territory in the 24-20 AFC Championship victory vs. the Jaguars (1/21).

2016 (15/15 - BUFFALO)

- · Earned his first career Pro Bowl invitation.
- Started all 15 games he played in and recorded 48 tackles, a career-high five interceptions and 12 passes defensed.
- · Was inactive for the regular-season finale at N.Y. Jets (1/1).
- Made a season-high tying six tackles N.Y. Jets (9/15).
- Tallied two interceptions his first career multi-pick game - and added three tackles and four passes defensed vs. Arizona (9/25).
- Recorded two interceptions at Cincinnati (11/20), becoming the first Bill since Jairus Byrd in 2009 with two multiple pick games in one season. Added a season-high tying six tackles and three passes defensed.
- Recorded one tackle, one pass defensed and his fifth interception of the season vs. Pittsburgh (12/11), marking the most interceptions by a Bill in a single season since Jairus Byrd in 2012.
- Posted four tackles and one pass defensed vs. Miami (12/24), before leaving the game in overtime due to injury.

2015 (12/12 - BUFFALO)

- Started all 12 regular-season games he played in and produced 36 tackles, three interceptions and 18 passes defensed.
- Missed the final four games of the season due to injury.
 Was inactive at Philadelphia (12/13) and placed on injured reserve on Dec. 16 due to a shoulder injury.
- Recorded a season-high six tackles and tied a career high with four passes defensed in the season-opener vs. Indianapolis (9/13).
- Notched his first interception of the season and added two passes defensed and two tackles vs. N.Y. Giants (10/4).
- Made one tackle and sealed the game with an interception in the final minute at Tennessee (10/11). Also produced a game-high and tied a career-high with four passes defensed.
- Recorded his third interception of the season and made one tackle at New England (11/23).
- Made his 50th NFL start and posted five tackles with one pass defensed at Kansas City (11/29).
- Produced two tackles before leaving the game with a shoulder injury vs. Houston (12/6).

2014 (14/14 – BUFFALO)

- Started all 14 regular-season games he appeared in, recording 46 tackles, three interceptions, six passes defensed and one forced fumble
- Was inactive for the season opener at Chicago (9/7) and the season finale at New England (12/28).
- Recorded a season-high six solo tackles vs. San Diego (9/21).
- Recorded four tackles and his first interception of the season at Detroit (10/5). Also notched a pass defensed.
- Registered five tackles, one pass defensed and an interception at N.Y. Jets (10/26).
- Recorded three tackles, one pass defensed and a forced fumble vs. Kansas City (11/9).
- Posted three tackles, one pass defensed and an interception at Denver (12/7).
- Made one tackle before leaving the game due to injury at Oakland (12/21).

2013 (11/9 - BUFFALO)

- Played in 11 games and started nine after missing the first five with a wrist injury. Finished the season with 35 tackles, two interceptions and 10 passes defensed.
- Made his 2013 season debut and posted three tackles vs. Cincinnati (10/13).
- Made his first start of the season and recorded one tackle at New Orleans (10/27).
- Totaled a season-high seven tackles and added one pass defensed vs. Kansas City (11/3).
- Totaled two tackles and one pass defensed vs. N.Y. Jets (11/17). Helped pass defense yield a season-low 12 completions.
- Notched two tackles, his first interception of the season and two passes defensed at Tampa Bay (12/8).
- Posted an interception in his second consecutive game at Jacksonville (12/15) and added two tackles and one pass defensed.

 Posted three tackles and three passes defensed vs. Miami (12/22). Defense yielded a season-low 89 passing yards.

2012 (16/16 - BUFFALO)

- Started all 16 games of his rookie season. Made 61 tackles, one interception and led the team with 16 passes defensed.
- Became the first Bills rookie cornerback to start the season opener since Nate Odomes in 1987. Led Bills cornerbacks with five tackles and posted one forced fumble vs. N.Y. Jets (9/9).
- Tied for a team-high seven tackles and a team-high three passes defensed vs. Kansas City (9/16).
- Had a game-high four passes defensed and seven tackles vs. New England (9/30).
- Tied for the team-lead with six tackles at New England (11/11).
- Produced three tackles and a forced fumble vs. Miami (11/15). Turnover was converted into a field goal.
- Tied for the team-lead with six tackles at Indianapolis (11/25). Added two passes defensed and a forced fumble.
- Made his first career interception vs. St. Louis (12/9). Added two tackles and two passes defensed.

COLLEGE

- Started all 40 games he played in at South Carolina and posted 181 tackles with seven sacks, 15 stops for losses and five quarterback pressures. Also caused four fumbles and recovered four others. Had eight interceptions (one returned for TD) and 17 passes defensed.
- Gained 206 yards on 28 punt returns, 47 yards on two kickoff returns, 37 yards on seven carries, 68 yards on two-of-three pass completions and a blocked kick.
- Was a 2011 All-American first-team selection by The NFL Draft Report as a junior. Added All-SEC first-team honors and was named to the Paul Hornung Award Watch List, an honor given annually to the most versatile player in major

REGULAR SEASON DEFENSIVE STATISTICS

- college football by the Louisville Sports Commission and football legend Paul Hornung. Also received SEC Commissioner's Academic Honor Roll recognition. Started all 13 games at right cornerback, recording 46 tackles, one sack, four interceptions and three quarterback pressures.
- Earned All-American second-team honors from the NFL Draft Report and third-team accolades from the Associated Press, as the league's coaches selected him All-SEC firstteam as a sophomore in 2010. Started all 14 games at right cornerback and led the team with 79 tackles, three sacks, six stops behind the line of scrimmage, two QB pressures, a forced fumble and a fumble recovery. Also posted three interceptions, returning one for a touchdown.
- Earned Freshman All- America honors by Phil Steele, CollegeFootballNews.com and Scout.com. Also named Freshman All-SEC by the league's coaches. Started all 13 games at right cornerback and ranked fifth on the team with 56 tackles. Also registered three sacks and six stops for losses. Posted one interception, eight passes defensed and caused and recovered a pair of fumbles.

PERSONAL

- · Earned SEC academic honors as a sophomore and junior.
- Graduated from South Pointe High School in Rock Hill, S.C., in December 2008. Earned first-team All-State honors as a senior
- Named "Mr. Football" for the state of South Carolina while helping his team to a perfect 15-0 record and the South Carolina AAAA Division II title as a senior. Rushed for 1,331 yards and 23 touchdowns and passed for 1,771 yards with 14 scores.
- Married to Gabrielle and they have a son, Sebastian, and a daughter, Gisele.
- Majored in sport and entertainment management at South Carolina.

STEPHON GILMORE **STATISTICS**

POS: CB HT: 6-1 WT: 202 LBS YEAR: 8TH ACQ: UFA (BUF)-17 COLLEGE: SOUTH CAROLINA BORN: 9/19/90

INTERCEPTIONS **TACKLES** MISCELLANEOUS Year Team G/S TT UT Α s YDS NO YDS AVG LG TD PD FF FR YDS TD SPT Bills 9 2012 16/16 61 52 0.0 0.0 23 23.0 23 16 3 0 2013 Bills 11/9 35 30 5 0.0 0.0 2 0 0.0 0 n 10 0 1 0 0 0 2014 Bills 3 20.3 0 0 14/14 46 38 8 0.0 0.0 61 27 6 1 0 2015 Rills 36 0 3 29 18 0 0 0 12/12 36 0.0 0.0 33 11 0 0 0 0 2016 Rills 15/15 48 42 6 0.0 0.0 5 135 27.0 49 0 12 0 0 0 0 0 2017 Patriots 13/13 50 3 0.0 0.0 2 59 29.5 39 9 0 0 47 2018 Patriots 16/16 45 40 5 1.0 7.0 2 0.0 0 20 2 0 0 0 2019 Patriots 16/16 53 44 9 0.0 0.0 6 126 54.0 64t 2 20 n 1 0 Λ 0 Totals - 8 Years 113/111 374 329 45 1.0 7.0 24 437 17.8 64t 2 111 6 3 0 0

				TA	ACKL	ES			11	NTERC	EPTIC	NS		/	MISC	ELLAN	IEOU.	S
Year	Team	G/S	TT	UT	Α	S	YDS	NO	YDS	AVG	LG	TD	PD	FF	FR	YDS	TD	SPT
2017	Patriots	3/3	10	9	1	0.0	0.0	0	0	0.0	0	0	6	0	0	0	0	0
2018	Patriots	3/3	7	7	0	0.0	0.0	2	0	0.0	0	0	5	1	0	0	0	0
2019	Patriots	1/1	2	2	0	0.0	0.0	0	0	0.0	0	0	0	0	0	0	0	0
Totals -	3 Years	7/7	19	18	1	0.0	0.0	2	0	0.0	0	0	11	1	0	0	0	0

POSTSEASON DEFENSIVE STATISTICS



STEPHEN **GOSTKOWSKI**



HT: 6-1 | WT: 215 | Born: 1-28-1984 | Exp. (NFL/Patriots): 14/14 GP/GS (Playoffs): 204/0 (28/0) | Acq: D4b-06 (118th) College: Memphis | Hometown: Madison, Miss.



PRO BOWLS: 08, 13, 14, 15

SUPER BOWLS: 14, 16, 18

PRONOUNCED gost-COW-ski CAREER TRANSACTIONS

Stephen Gostkowski was re-signed by the New England Patriots as an unrestricted free agent on April 10, 2019 ... Originally drafted by the New England Patriots in the fourth round (118th overall) of the 2006 NFL Draft.

CAREER HIGHLIGHTS

- Currently the Patriots all-time leader with 1,775 career points and 374 field goals. Entered 2019 in 12th place on the NFL's all-time scoring list and 15th in field goals.
- Gostkowski has hit 374-of-428 career field goal attempts, and his 87.4 percent accuracy rate is the highest in Patriots history and is third-best in NFL history.
- Elected to the Pro Bowl four times (2008, 13-15), named Associated Press All-Pro First Team in 2008 and 2015 and AP All-Pro Second Team in 2014.
- With 151 points in 2015, Gostkowski became one of three players to lead the league in scoring for at least five seasons, and with 156 points in 2017, became the first player in NFL history with five separate 150-point seasons.
 - 153 in 2012
 - 158 in 2013
 - 156 in 2014
 - 151 in 2015 • 156 in 2017
- Has eclipsed 30 made field goals five times in his career, tied with David Akers and John Carney for second behind Justin Tucker's six for most 30 field-goal seasons in NFL history.
- Finished the 2013 season with a career-high and NFL-leading 158 points, surpassing Gino Cappelletti's team record of 155 set in 1964. The 158 points tied for fifth-most in NFL history among kickers.
- · Gostkowski broke his own Patriots single-season record

EXTRA POINTS

 Coming out of high school, Gostkowski received an athletic scholarship to pitch for the University of Memphis baseball team. He also made the football team as a walk-on and finished his college career as the team's all-time leading scorer with 369 points.

and led the NFL with 38 successful field goals in 2013, tied for sixth-most in NFL history.

- Became the first player in NFL history to reach the 1,000-point plateau in under 120 games (119).
- Gostkowski was perfect in the 2006 playoffs, connecting on all eight of his field goals, including a game-winning, 31yard boot with 1:10 remaining to seal the Patriots Divisional Playoff victory at San Diego (1/14/07).
- Gostkowski's 62-yard field goal at Oakland (11/19/17) in Mexico City was the longest field goal in his career and also the longest in franchise history.
- Gostkowski kicked the longest field goal in Patriots playoff history when he nailed a 50-yard attempt at San Diego (1/14/07).
- Gostkowski has made 25-of-35 from 50 yards or more and has the most 50-yard field goals in New England history.
 His 71.4% conversion rate is the fifth-highest in NFL history (min. 15 attempts) from that range.
- · Owns a team record 142-game scoring streak.
- Gostkowski is 106-of-111 (95.4 pct.) on fourth-quarter field goal attempts.
- Converted 478 consecutive extra points in the regular season from 2006-16, an NFL record.
- Is tied for second all-time with 39 postseason field goals and second on the overall points list with 205.
- Set a team record between 2014-15 connecting on 31 consecutive field goals.

5-TIME LEAGUE LEADER

Gostkowski led the NFL in scoring for the fourth straight season in 2015 and fifth time in his career. He is one of three players to lead the league in scoring for five seasons along with Don Hutson and Gino Cappelletti.

NFL RECORD FOR MOST SEASONS LEADING THE LEAGUE IN SCORING

- 5 Stephen Gostkowski, Patriots (2008, 2012-15)
- 5 Don Hutson, Packers (1940-44)
- 5 Gino Cappelletti, Patriots (1961, 1963-66)
- 3 Earl Clark, Portsmouth Spartans (1932), Lions (1935-36)
- 3 Pat Herrer, Chicago Cardinals (1947-49)
- 3 Paul Hornung, Packers (1959-61)

SEASONAL REVIEWS 2019 (4/0, 0/0)

- Contributed to the season-opening victory vs. Pittsburgh (9/8) by making all four of his field goal attempts and all three extra point attempts.
- Made a 28-yard field goal and four extra points in the win at Miami (9/15).
- Converted 3-of-4 extra point attempts and a 37-yard field goal in the win vs. the N.Y. Jets (9/22).
- Made a 23-yard field goal and 1-of-2 extra point attempts in the win at Buffalo (9/29).
- · Was placed on injured reserve on Oct. 2.

2018 (16/0, 3/0)

· Played in all 16 regular-season games and converted 27-of

EVEN STEPHEN

Since joining the Patriots as a fourth-round draft choice in 2006, Stephen Gostkowski has connected on 87.4 percent of his regular-season field goal attempts (374of-428), achieving the best field goal percentage in Patriots history.

PATRIOTS ALL-TIME LEADERS / FIELD GOAL PCT. (Minimum 50 Attempts) Years

FGM

FGA Pct.

Plaver

Adam Vinatieri

Adam Vinatieri

Plaver

Stephen Gostkowski	2006-19	374	428	.874
Adam Vinatieri	1996-05	263	321	.819
PATRIOTS SINGLE-S	EASON LE	EADERS	S / FGs	MADE
Player	Year	FGM	FGA	Pct.
Stephen Gostkowski	2013	38	41	.927
Stephen Gostkowski	2017	37	40	.925
Stephen Gostkowski	2008	36	40	.900
Stephen Gostkowski	2014	35	37	.946
Stephen Gostkowski	2015	33	36	.917
Tony Franklin	1986	32	41	.780

2004 PATRIOTS SINGLE-SEASON LEADERS / FIELD GOAL PCT.

1998

31

31

39 795

FGA

0 36 40 148

0 17 48 147

33 .939

Pct.

(Minimum 30 Attempts)

Year FGM

2014	35	3/	.946
2004	31	33	.939
2013	38	41	.927
2017	37	40	.925
2015	33	36	.917
2008	36	40	.900
2002	27	30	.900
SON LEAL	DERS/P	OINTS	SCORED
	DERS/P TD 2-PT		
		FG P	
Year 1	D 2-PT	FG P.	AT Pts.
Year 1 2013	<i>D 2-PT</i> 0 0 0 0	FG P. 38 4 37 4	<i>AT Pts.</i> 44 158
Year 7 2013 2017	<i>D 2-PT</i> 0 0 0 0	FG P. 38 4 37 4 35	AT Pts. 44 158 45 156
Year 1 2013 2017 2014	TD 2-PT 0 0 0 0 0 0	FG P. 38 4 37 4 35 25	AT Pts. 44 158 45 156 51 156
	2004 2013 2017 2015 2008	2004 31 2013 38 2017 37 2015 33 2008 36	2004 31 33 2013 38 41 2017 37 40 2015 33 36 2008 36 40

-32 field goal attempts and 49-of 50 extra points, good for fifth in the NFL with 130 points.

2008 0

1961

Stephen Gostkowski

Gino Cappelletti

- · Appeared in all three playoff contests and successfully converted five-of-six field goals and all 10 extra point at-
- Earned AFC Special Teams Player of the Month for October after converting 11-of-12 field goal attempts, 15-of-15 extra points and booting 17 touchbacks over a four-game span during the month.
- · Converted all five of his field goal attempts to tie a career-high, including a game-winning 28-yard attempt as

HONORS & AWARDS

2018: AFC Special Teams Player of the Month (October)

2017: AFC Special Teams Player of the Week (Week 11)

2016: AFC Special Teams Player of the Week (Week 1), AFC Special Teams Player of the Week (Wk 13)

2016: Pro Bowl. Associated Press All-Pro First Team. Sporting News All-Pro Team, Pro Football Writers Association All-NFL Team, AFC Special Teams Player of the Week (Week 10), AFC Special Teams Player of the Week (Week 7,) AFC Special Teams Player of the Month (September)

2014: Pro Bowl, Associated Press All-Pro Second Team

2013: Pro Bowl, AFC Special Teams Player of the Month (October)

2009: AFC Special Teams Player of the Week (Week 9)

2008: Pro Bowl, Associated Press All-Pro First Team, Pro Football Weekly/PFWA All-NFL Team, ESPN.com All-Pro Team, Sl.com All-Pro Team, Sporting News All-Pro Team, Dallas Morning News All-Pro Team, Pro Football Weekly/ PFWA All-AFC Team, AFC Special Teams Player of the Month (October)

SINGLE-GAME CAREER HIGHS

REGULAR SEASON:

Extra Points Made: 8 vs. Indianapolis (11/18/12) vs. Tennessee (10/18/09) at Buffalo (11/18/07) Extra Points Att: vs. Indianapolis (11/18/12) vs. Tennessee (10/18/09) at Buffalo (11/18/07) Field Goals Made: vs. Kansas City (10/14/18) vs. Cincinnati (10/5/14) Field Goals Att.: 6 vs. L.A. Chargers (10/29/17) at Oakland (11/19/17) Long: 62 Points: 19 vs. Kansas City (10/14/18) vs. Cincinnati (10/5/14)

time expired to give the Patriots the win vs. Kansas City (10/14). Also converted a 50-yard field goal with three minutes remaining to push the Patriots lead to seven before Kansas City tied the game on the next possession, leading to the game-winning kick by Gostkowski on the ensuing possession. Also made all four of his extra point attempts. His 19 points tied a single-game career high.

- · Converted field goal attempts of 34 and 32 yards and all three extra point attempts in the victory at the New York Jets (11/25).
- · Converted his lone field goal attempt of 47 yards and made all four extra point attempts in the AFC Championship victory at Kansas City (1/20).
- · Converted field goals of 42 and 41 yards, with the latter effectively icing the game with under two minutes left to play by extending the New England lead to two scores in the Super Bowl LIII victory vs. the Los Angeles Rams (2/3). Also converted his lone extra point attempt.

2017 (16/0, 3/0)

· Played in all 16 regular-season games and converted 37of-40 field goal attempts and 45-of-47 extra points, finishing second in the NFL in scoring with 156 points.

LEAGUE LEADER

Stephen Gostkowski led the NFL in 2013 with 158 total points, a single-season career-high, and tied for fifth-highest single-season total in league history by a kicker. Gostkowski's total also broke the previous team record of 155 points by Gino Cappelletti in 1964. He followed that performance with 156 points in 2014 and again in 2017, the ninth-highest total in NFL annals.

NFL RECORD FOR MOST POINTS BY A KICKER

156	Stephen Gostkowski (New England) in 2014
156	Stephen Gostkowski (New England) in 2017
157	Mike Vanderjagt (Indianapolis) in 2003
158	Greg Zuerlein (L.A. Rams) in 2017
158	Matt Bryant (Atlanta) in 2016
158	Stephen Gostkowski (New England) in 2013
161	Mark Moseley (Washington) in 1983
163	Jeff Wilkins (St. Louis) in 2003
164	Gary Anderson (Minnesota) in 1998
166	David Akers (San Francisco) in 2011

GOING LONG

Gostkowski is 25-of-35 from 50 yards or more, the fifth-highest conversion rate in NFL history and most conversions from that distance in team history.

HIGHEST FG PERCENTAGE FROM 50-PLUS YARDS

Player	Years	FGM	FGA	Pct.			
Robbie Gould	2005-19	29	38	76.3			
Matt Prater	2007-19	47	62	75.8			
Jeff Wilkins	1994-07	26	36	72.2			
Stephen Gostkowski	2006-19	25	35	71.4			
Justin Tucker	2012-19	39	55	70.9			
PATRIOTS RECORD FOR MOST 50-YARD FIELD GOALS							

Player Years FGM FGA Pct. Stephen Gostkowski 2006-19 25 35 71.4

 Stephen Gostkowski
 2006-19
 25
 35
 71.4

 Adam Vinatieri
 1996-2005
 8
 17
 47.1

 Tony Franklin
 1984-87
 3
 6
 50.0

- Appeared in all three postseason contests and converted three-of-five field goals and 11-of-12 extra points.
- Named AFC Special Teams Player of the Week following his performance in the Week 11 win at Oakland (11/19) in Mexico City, in which Gostkowski set a new franchise record by converting a 62-yard field goal.
- Converted all four field goal attempts vs. Carolina (10/1), including a then-franchise record 58-yard field goal at the end of the first half that was the longest field goal ever made at Gillette Stadium. Also made both extra point attempts
- Made four-of-six field goal attempts, including a 26-yarder with 1:08 left in the fourth quarter that gave the Patriots an eight-point lead in their victory over L.A. Chargers (10/29). Also converted his lone extra point attempt.
- Converted all three extra point attempts and all four field goal attempts, including a franchise record and career-long 62-yard field goal at the end of the first half of the Patriots 33-8 victory at Oakland (11/19) in Mexico City.

THIRD IN FG PERCENTAGE

Stephen Gostkowski's field goal percentage is third-highest among NFL kickers all-time.

BEST FIELD GOAL PERCENTAGE IN NFL HISTORY

Player	Years	FGM	FGA	Pct.	
Justin Tucker	2012-19	243	269	90.3	
Robbie Gould	2005-19	364	416	87.5	
Stephen Gostkowski	2006-19	374	428	87.4	
Will Lutz	2016-19	97	111	87.4	
Josh Lambo	2015-19	100	115	87.0	
Mike Vanderjagt	1998-06	230	266	86.5	
Dan Bailey	2011-19	210	243	86.4	
Nate Kaeding	2004-13	181	210	86.2	

Also converted a 51-yard attempt, marking the third time in his career he has successfully converted two 50-yard attempts in a single game. His 15 total points moved him into the top-20 all-time in total points. He was named Week 11's AFC Special Teams Player of the Week for his efforts.

2016 (16/0, 3/0)

- Played in all 16 regular-season games and converted 27of-32 field goals and 46-of-49 extra points.
- Appeared in all three postseason contests, converting all seven field goal attempts and seven-of-nine extra point attempts. His 28 points helped move him into third place on the all-time postseason scoring list with 160 points.
- Earned AFC Special Teams Player of the Week honors following his performances in a Week 1 victory at Arizona and Week 13 win vs. Los Angeles.
- Converted all three field goal attempts, including a 47-yarder, a 53-yarder and the game-winning 32-yarder, and connected on both extra point attempts in the season-opener at Arizona (9/11). Earned AFC Special Teams Plaver of the Week honors for his Week 1 performance.
- Finished the game with two successful field goal attempts, including a 51-yard field goal in the win at Buffalo (10/30).
 Was perfect on extra point attempts, converting all five tries and kickoff execution limited Buffalo's starting field position throughout the game.
- Made good on three-of-four field goal attempts in the win at N.Y. Jets (11/27), including a 41-yarder in the fourth quarter to pull within one point of the Jets in a 22-17 comeback victory. Also was successful on his lone extra point try.
- · Converted all four field goal attempts and both extra

GOSTKOWSKI'S GAME-WINNERS

Time Left	Distance	Final Score	Орр	Date
0:03, 4th	28	43-40	KC	10/14/18
3:44, 4th	32	23-21	ARZ	9/11/16
0:01, 4th 3:12, 4th	54 53	27-26 34-31	NYG HOU	11/15/15 12/1/13
1:56, OT	31	34-31	DEN	11/24/13
0:05, 4th	35	23-21	BUF	9/8/13
11:02, OT	48	29-26	NYJ	10/21/12
1:56, OT	35	23-20	BAL	10/17/10
1:10, 4th	31	24-21	SD	1/14/07*
*Postseasor	n game			

CONSECUTIVE SCORING RECORD

PATRIOTS RECORD FOR MOST CONSECUTIVE GAMES SCORING

142	Stephen Gostkowski (12/17/06 - 9/22/16)
101	Adam Vinatieri (11/24/96 - 12/29/02)
101	John Smith (9/28/75 - 10/2/80)

CONSECUTIVE EXTRA POINTS

Gostkowski is first in NFL history for most consecutive extra points made in the regular season.

MOST CONSECUTIVE KICKING POINTS AFTER TOUCHDOWN

478 Stephen Gostkowski, New England (2006-16)

422 Matt Stover, Baltimore (1996-2008), Indianapolis (2009)

371 Jason Elam, Denver (1993-2002)

371 Jeff Wilkins, St. Louis (1999-2007)

360 Jay Feely, Atlanta (2002-04), N.Y. Giants (2005-06), Miami (2007), N. Y. Jets (2008-09), Arizona (2010-13), Chicago (2014)

points vs. Los Angeles (12/4). Earned his second AFC Special Teams Player of the Week award of the season for his performance.

- Accounted for 10 of the Patriots 16 points in the win at Denver (12/18) after making good on three-of-three field goal attempts and succeeding on the game's lone extra point atternot.
- Became the 30th NFL player to reach 300 career field goals with a 29-yard field goal in the first quarter of the win vs. N.Y. Jets (12/24). Finished the day two-of-two on field goal attempts and made good on all five extra point attempts.
- Moved past Jerry Rice into sole possession of fourth place in most postseason points in NFL history after making good on two field goal attempts and four extra points to put up 10 total points in the Divisional Round victory vs. Houston (1/14). Also tied Adam Vinatieri with 26 field goals made in Patriots postseason history.
- Became the Patriots' all-time leader in postseason field goals after his 31-yard field goal in the first quarter of the AFC Championship game vs. Pittsburgh (1/22). Finished the day three-of-three on field goal attempts and three-offour on extra point attempts.
- Successfully converted field goals of 41 and 33 yards in Super Bowl LI vs. Atlanta (2/5) and kickoff duty limited Atlanta's field position throughout the game, especially in the fourth quarter. Moved into fourth all-time in postsea-

ALL-TIME LEADING SCORER

Gostkowski became the Patriots all-time leading scorer when he converted a 35-yard field goal attempt in the win vs. Miami (12/14/14).

MOST POINTS/PATRIOTS HISTORY

Player	Points		
Stephen Gostkowski (2006-present)	1,775		
Adam Vinatieri (1996-05)	1,158		
Gino Cappelletti (1960-70)	1,130		

FEWEST GAMES TO 1,000 POINTS

Stephen Gostkowski reached the 1,000 point mark in only his 119th career game. He is the only kicker in NFL history to reach 1,000 points in less than 120 games played.

KICKERS TO REACH 1,000 POINTS IN FEWEST GAMES

Player	Points	Games
Stephen Gostkowski	1,009	119
Mike Vanderjagt	1,004	126
Jason Elam	1,003	132
Ryan Longwell	1,002	136
Jan Stenerud	1,002	136

son field goals with 31, becoming one of only four players in NFL history with 30 postseason field goals.

2015 (16/0, 2/0)

- · Selected to his fourth career Pro Bowl.
- Earned Associated Press All Pro: First Team honors, named to the Sporting News All-Pro team and to the Pro Football Writers Association All-NFL team.
- Earned AFC Special Teams Player of the Month honors for September and AFC Special Teams Player of the Week following his performances in Week 7 and Week 10.
- Played in all 16 regular-season games and led the NFL in scoring (151 points) for the fourth consecutive season and fifth time in his career. Became the first player in NFL history with four seasons of 150 or more points and entered 2016 with an NFL record 463 consecutive extra points made.
- Moved past Adam Vinatieri (263) to become the Patriots all-time leader with 276 field goals and set a new team record by converting 31 consecutive field goals.
- Began the 2015 season by connecting on 22 straight field goal attempts, a career best. Ended when he missed a 54yard attempt vs. Buffalo (11/23). Adam Vinatieri holds the club record with 25 consecutive made field goals.
- Appeared in both playoff games, converting three-of-four extra point attempts and all four field goal attempts.
- Converted all six extra points and all three field goals in the win vs. Jacksonville (9/27).
- · Converted three-of-three field goals and all three extra

SIXTH IN SEASON FG RECORD

Stephen Gostkowski's 38 field goals in 2013 are tied for sixth most ever in a single season.

MOST FIELD GOALS MADE IN A SEASON/NEL HISTORY

ı	MIOST FIELD GOALS MADE IN A SEASON/NFL HISTORT							
	Player	Field Goals	Season					
	David Akers (SF)	44	2011					
	Neil Rackers (ARZ)	40	2005					
	Robbie Gould (SF)	39	2017					
	Olindo Mare (MIA)	39	1999					
	Jeff Wilkins (STL)	39	2003					
	Stephen Gostkowski (NE)	38	2013					
	Harrison Butker (KC)	38	2017					
	Justin Tucker (BAL)	38	2013, 16					
	Greg Zuerlein (LAR)	38	2017					

POSTSEASON PROWESS

Gostkowski continues to climb the NFL's all-time playoff scoring and appearances lists.

MOST KICKING POINTS IN THE POSTSEASON

1. Adam Vinatieri	238
2. Stephen Gostkowski	205
3. David Akers	175
4. Gary Anderson	153
5. Mason Crosby	137
6. George Blanda	115
7. Matt Stover	106

MOST POINTS IN THE POSTSEASON

1. Adam Vinatieri	238
2. Stephen Gostkowski	205
3. David Akers	175
4. Gary Anderson	153
5. Mason Crosby	137
6. Jerry Rice	132
7t. Emmitt Smith	126
7t. Thurman Thomas	126
9. George Blanda	115
10. Matt Stover	106

PATRIOTS WITH 100 OR MORE POINTS IN THE POSTSEASON

Stephen Gostkowski - 205 points (39 Field Goals, 88 PATs)
Adam Vinatieri - 117 points (26 Field Goals, 39 PATs)

MOST POSTSEASON APPEARANCES

1. Tom Brady	40
2. Adam Vinatieri	32
3. Jerry Rice	29
4. Stephen Gostkowski	28
5t. D.D. Lewis	27

point attempts in the win at Dallas (10/11), including a career-long 57-yarder that tied Adam Vinatieri's record for the longest field goal in team history.

- Converted two-of-two field goals and three-of-three extra points in the win at N.Y. Giants (11/15). Gostkowski's second field goal was from 54-yards with one second remaining in the game. The kick marked the seventh game-winning field goal of his career.
- Converted three-of-three extra points and a 47-yard field goal in the snow during the final seconds of the fourth quarter to send the game into overtime at Denver (11/29).
- Converted all four extra point attempts and executed a successful onside kick in the fourth quarter, marking the third successful onside kick of his career vs. Philadelphia (12/6).

2014 (16/0, 3/0)

- Named to his third career Pro Bowl and earned Associated Press All-Pro Second-Team honors after leading the league in points (156) and field goals made (35). Also set a team record with his 94.6 field goal percentage (35-of-37).
- Became the Patriots all-time leading scorer (1,165 points) after converting two-of-two field goals and five-of-five ex-

SUPER SCORING

Gostkowski played in his sixth Super Bowl in Super Bowl LIII, tying Mike Lodish (four with Buffalo and two with Denver) for the second-most Super Bowls played, behind the nine by Tom Brady. He pushed his scoring total to 33 points and seven field goals in six Super Bowl appearances.

MOST POINTS IN THE SUPER BOWL

1. Jerry Rice	48
2. Adam Vinatieri	34
3. Stephen Gostkowski	33
4. Emmitt Smith	30
5. James White	26
MOST FIELD GOALS	IN THE SUPER BOWL
1t. Stephen Gostkowski	7

tra points in the win vs. Miami (12/14).

1t Adam Vinatieri

3. Jeff Wilkins

 Connected on a career high five-of-five field goals and tacked on four-of-four extra points for a career-high 19 points in the win vs. Cincinnati (10/5).

7

4

- Converted three-of-four field goals, including a season-long 53-yarder, and tacked on four extra points in the win at Buffalo (10/12).
- Passed Gino Cappelletti for second on the Patriots all-time scoring list after converting two-of-two field goals and tacking on four-of-four extra points in the win vs. Detroit (11/23).
- Converted five-of-five extra points in the AFC Divisional win vs. Baltimore (1/10), becoming just the seventh player in NFL history with at least 100 kicking points in the postseason.
- Made a 21-yard field goal and tacked on six-of-six extra points in the AFC Championship Game win vs. Indianapolis (1/18), becoming just the 11th player to make at least 20 career postseason field goals.
- Converted four-of-four extra points in the Super Bowl XLIX win vs. Seattle (2/I) to tie Adam Vinatieri (117) for most postseason kicking points in Patriots history and move into fourth place on the NFL's all-time postseason kicking points list.
- Kicked touchbacks on all five kickoff attempts in the Super Bowl, becoming the first kicker in NFL history to prevent a kickoff return in a Super Bowl in NFL history.

30-PLUS FIELD GOAL SEASONS

Stephen Gostkowski is one of four players in NFL history to make 30 or more field goals in at least five different seasons after reaching 30 field goals for the fifth time in 2017.

20						
Player	Team	Years	Seasons			
Justin Tucker	BAL	2012-13, 15-18	6			
S. Gostkowski	NE	2008, 2013-15, 1	7 5			
J. Carney	NYG/NO/SD	1993-94, 99, 2002	, 08 5			
D. Akers	SF/PHI	2002, 2008-11	5			
Adam Vinatieri	IND/NE	1998, 2004, 13-14	4			
J. Feely	ARI/NYJ/NYG/ATL	2002, 05, 09, 13	4			
M. Stover	BAL	2000-01, 03, 05	4			

DISTANCE DOUBLE DOWN

Gostkowski is one of three players in NFL history to connect on a 50 and 60-yard field goal in the same game.

50 & 60-YARD FIELD GOALS IN THE SAME GAME

Player (Team)	Date (Opponent)	Distances
S. Gostkowski (NE)	11/19/17 (@ OAK*)	51 & 62
J. Tucker (BAL)	12/16/13 (@ DET)	53 & 61
G. Zuerlein (STL)	11/8/15 (@MIN)	53 & 61
G. Zuerlein (STL)	9/30/12 (vs. SEA)	58 & 60
*Mexico City		

2013 (16/0, 2/0)

- · Earned Pro Bowl honors for the second time in his career.
- Earned AFC Special Teams Player of the Month honors for October.
- Reached the 1,000 point mark in his 119th career game, the only player in NFL history to reach that mark in fewer than 120 games.
- Set a then career-high with 21 consecutive field goals made in 2013, falling just two games shy of Adam Vinatieri's franchise record.
- Played in all 16 regular-season games and finished first in the NFL with 158 total points, a single-season career high and a Patriots team record, surpassing the 155 total points scored by Gino Cappelletti in 1964. Became one of six players in NFL history to lead the league in scoring in three separate seasons.
- Converted 38-of-41 field goals, setting the franchise record for most field goals in a season. His 92.7 conversion rate was second-highest in team history. The 38 field goals tied for fifth-most in a single season in NFL history.
- Played in both playoff games and converted all six extra points and the lone field goal he attempted.
- Converted a career-high three game-winning field goal attempts:
 - · Week 1 at Buffalo
 - · Week 12 vs. Denver (OT)
 - · Week 13 at Houston
- Nailed a game-winning 35-yard field goal with: 05 left to give the Patriots a 23-21 season-opening win at Buffalo (9/8).
- Connected on all three field goal attempts vs. New Orleans (10/13), including a then career-long 54-yarder in the third quarter.
- Successfully converted three PATs and two field goal attempts at N.Y. Jets (10/20), including a 44-yard try with 16 seconds left to tie the score and send the game into overtime.
- Hit his third career regular season game-winning field goal in overtime vs. Denver (11/24) to cap a Patriots 34-31 comeback win. Also set a new team record by scoring in his 102nd straight game.
- Connected on a game-winning field goal for the second straight game and fourth time in his regular-season career at Houston (12/1). Ended his then career-long streak of 21 straight conversions when he missed a 55-yard attempt in the second quarter. It was the second-longest streak in a single season in team history.
- · Made his 200th career field goal vs. Cleveland (12/8) and

- reached 30 field goals in a season for the second time after setting the franchise record with 36 in 2008. Squibbed the first onside kick recovered by the Patriots since 1995, and first that led to a win since 1964, with 1:01 left that led to the game-winning touchdown. Gostkowski's 50-yard field goal in the fourth quarter was his 13th in 2013 of 40 or more yards to set a new team mark.
- Became the third player in team history to reach 1,000 points after two extra points in the first quarter at Baltimore (12/22), joining Adam Vinatieri (1,158) and Gino Cappelletti (1,130).
- Set a franchise record after increasing his totals to 158 points vs. Buffalo (12/29).
- Converted all six extra point attempts in the Divisional Playoff vs. Indianapolis (1/11) and was forced into punting duties for the first time in his career after Ryan Allen left in the second quarter with a shoulder injury and did not return. Finished with five punts for 209 yards (41.8 avg), including two 50-plus yard kicks.

2012 (16/0, 2/0)

- Finished the 2012 regular season with an NFL-best and then-career-high 153 points, connecting on all 66 extra point attempts and 29-of-35 field goals.
- Converted two key field goals in the overtime win vs. N.Y.
 Jets (10/21). The first was a 43-yard field goal to tie the
 game as time expired in regulation; the second was a
 48-yarder in overtime to give the Patriots a 29-26 lead and
 the eventual victory.
- Hit four-of-five field goal attempts vs. Arizona (9/16). Became the first player in Patriots history to connect on two 50-yard field goals in the same game when he drilled a 51-yarder in the third quarter and tied his career long with a 53-yarder in the fourth quarter.

2011 (16/0, 3/0)

- Played in all 16 games and finished the regular season 59for-59 on extra points and 28-for-33 on field goal attempts, scoring 143 points, fourth most in team history.
- Added six special teams tackles.
- Appeared in all three playoff games, kicking 10 extra points and successfully converting five field goal attempts.
- Connected on field goals from 36, 37 and a season-long 50 yards, accounting for a season-high 13 points in the 37-16 win at the N.Y. Jets (11/13).
- · Made two special teams tackles at the N.Y. Jets (11/13).
- Made a touchdown-saving special teams tackle during the third quarter of the Patriots 17-point come-from-behind win vs. Miami (12/24).
- · Made all three field goal attempts from 29, 35 and 24

CONSECUTIVE FG MADE RECORD

Gostkowski owns the franchise record with 31 consecutive made field goal attempts from 2014-15.

MOST CONSECUTIVE FIELD GOALS MADE IN PATRIOTS HISTORY

Player	Consec. FGs Mad	le Dates
S. Gostkowski	31	12/07/14-11/23/15
A. Vinatieri	25	11/24/96-11/09/97
A. Vinatieri	23	10/17/04-12/26/04
S. Gostkowski	21	09/22/13-11/24/13
S. Gostkowski	20	12/15/13-10/04/14

yards and both extra points in a three-point AFC Championship win vs. Baltimore (1/22).

2010 (8/0, 0/0)

- Played in the first eight games of the season, converting 10-of-13 field goal attempts and all 26 of his attempted extra points.
- Placed on injured reserve with a thigh injury on Nov. 10, 2010 after suffering the injury at Cleveland (11/7).
- Nailed a game-winning 35-yard field goal with 1:56 remaining in overtime vs. Baltimore (10/17), marking his first career game-winning overtime field goal in his first career opportunity. Gostkowski also made a 24-yard field goal to tie the game at 20 with 1:51 remaining in regulation against the Ravens and a 26-yard field goal in the first quarter.

2009 (16/0, 1/0)

- Kicked in all 16 games and connected on 26-of-31 field goals and 47-of-47 extra points for 125 total points.
- Named AFC Special Teams Player of the Week for Week 9
 vs. Miami (11/8) after tying his then-career-high with four field goals (30, 38, 34 and 40) in the Patriots 27-17 victory.
- Went over 100 points on the season with two field goals and two extra points against Carolina (12/13) and finished the season with 125 total points.
- Passed Stanley Morgan (408 points) to move into fifth place on the Patriots all-time scoring list during the victory vs. Atlanta (9/27) and finished the season with 513 total points to move into fourth place. Tied his career-high with four field goals in the win over the Falcons.
- Set a then-career-long with a 53-yard field goal at Denver (10/11), besting a 52-yard field goal he had vs. Chicago (11/26/06).
- His 47-yard field goal vs. Carolina (12/13) was the 100th field goal of his career.
- Tied a team record with eight extra points vs. Tennessee (10/18).
- Recovered a key fumble in the fourth quarter of the season-opener vs. Buffalo (9/14), diving on a Leodis McKelvin fumble on a kickoff return that was forced by Pierre Woods, giving the Patriots possession at the 31-yard line to help set up the go-ahead touchdown in a come-frombehind 25-24 Patriots win.

2008 (16/0)

- · Named to the Pro Bowl for the first time in his career.
- · Named to the Associated Press All-Pro First Team.
- Also selected as an All-Pro by ESPN.com, Sl.com, The Sporting News and Pro Football Weekly.
- Named AFC Special Teams Player of the Month for the month of October, when he made nine-of-10 field goal attempts.
- Set a Patriots single-season record and led the NFL with 36 field goals.
- Led the NFL with 148 points, the most by a Patriots player since the 1970 AFL-NFL merger and the second highest total in team history (Gino Cappelletti, 155 in 1964).
- Connected on 90 percent of his field goal tries (36-of-40), tying the third highest single-season field goal percentage in team history.
- Tied a single-game career high with four field goals attempted and made at N.Y. Jets (9/14) and equaled the mark in a snowstorm vs. Arizona (12/21).
- Set a then-single-game career high with 17 points (five extra point attempts and four field goals) vs. Arizona (12/21).

2007 (16/0, 3/0)

- Set a then-NFL record for extra point attempts while going a perfect 74-for-74.
- Finished with a then-career-high 137 points for the season while successfully making 21-of-24 field goal attempts in 2007.
- Set career-highs in extra points made and extra points attempted with eight in the Patriots' dominating 56-10 win at Buffalo (11/18).
- Tallied a season-high 12 points while going six-of-six on extra point attempts and two-of-two on field goal attempts at Dallas (10/14).
- Set career-highs in extra points made and attempted by going eight-of-eight in the Patriots rout at Buffalo (11/18).
- Tied a season-high with 12 points in the season finale at the N.Y. Giants (12/29), kicking a season high three field goals and knocking in three extra points to finish the season a perfect 74-for-74 in extra point attempts.
- Connected on all four extra point attempts while making one-of-two field goal tries in the Patriots win over Jacksonville in the AFC Divisional Playoff (1/12).

2006 (16/0, 3/0)

- Saw action in all 16 regular season contests and three postseason games.
- Made good on 20-of-26 field goals and 43-of-44 extra point opportunities in his rookie season.
- Made 18 of his last 21 field goal attempts in the regular season.
- Finished fifth in the AFC with 12 touchbacks.
- Connected on his first career NFL field goal from 32 yards out in the Patriots 19-17 victory over Buffalo (9/10).
- Connected on all eight of his field goal attempts in the 2006 postseason.
- Connected on all four field goal attempts and all of his extra point opportunities against Houston (12/17).
- Nailed a 48-yard field goal to give the Patriots a 3-0 lead in the second quarter at Jacksonville (12/24).
- Made good on all three field goal attempts and all four extra point opportunities in the Wild Card game vs. N.Y. Jets
- Gave the Patriots a 3-0 lead with a 50-yard field goal in the first quarter of the Divisional Playoff game at San Diego (1/14). Then connected on his first career game-winning field goal from 31 yards out to give the Patriots a 24-21 lead with 1:10 remaining in the fourth quarter at San Diego (1/14).
- In the AFC Championship Game at Indianapolis (1/21), gave the Patriots a 31-28 lead with a 28-yard field goal in the fourth quarter. Nailed a 43-yard field goal with 3:49 left to play in the game, giving the Patriots a 34-31 lead.

COLLEGE

- Finished his collegiate career placing 13th in NCAA Division 1-A history with 369 points and 14th with 70 successful field goals.
- His 369 career points set a Memphis record, shattering the old mark of 263 points by Joe Allison (1990-93).
- Made 70-of-92 field goals during his career, good for a 76.1 percent accuracy rate.
- Over his final two seasons, made 85.7 percent of his field goal attempts (42-of-49).
- Held the top three spots on the Tigers' single-season record list for points scored by a kicker, totaling 101 points in

2003, 108 in 2004 and 101 in 2005.

 His 44 successful extra points in 2003 topped the old school single-season record of 42 by John Cobb (1949), and his 48 extra points in 2004 broke the previous record of 44, which he had established a year earlier.

PERSONAL

- Stephen Carroll Gostkowski was born the son of Larry and Cindy Gostkowski on Jan. 28, 1984.
- Attended Madison (Miss.) Central High School, where he lettered for four years in football and soccer and three years in baseball.
- · Earned all-state honors in all three sports.
- · Completed his prep baseball career with a 16-2 record and

- a 1.00 ERA, leading Madison Central to the 2002 Mississippi state championship.
- Also holds the school record for the longest field goal at 55 yards.
- · Also played baseball at Memphis.
- Majored in exercise and sport science at Memphis.
- Stephen and his wife, Hallie, have two sons, Slayden Kyle and Gannon William, and a daughter, Lyla.

STEPHEN GOSTKOWSKI **STATISTICS**

POS: K HT: 6-1 WT: 215 LBS YEAR: 14TH ACQ: D4b-06 (118TH) COLLEGE: MEMPHIS BORN: 1/28/84

REGULAR SEASON STATISTICS -

							FIL	ELD G	OALS			PATs					
Year	Team	G	1-29	Pct		Pct	40-49	Pct	50+	Pct.		Pct.	_	Made	Att	2-Pt	Pts.
2006	Patriots	16	10-11	90.9	7-10	70.0	2-4	50.0	1-1	100.0	20-26	76.9	52	43	44	0	103
2007	Patriots	16	10-10	100.0	8-9	88.9	3-5	60.0	0-0		21-24	87.5	45	74	74	0	137
2008	Patriots	16	10-12	83.3	16-16	100.0	9-11	81.8	1-1	100.0	36-40	90.0	50	40	40	0	148
2009	Patriots	16	7-7	100.0	12-13	92.3	5-8	62.5	2-3	66.7	26-31	83.9	53	47	47	0	125
2010	Patriots	8	2-2	100.0	6-7	85.7	2-3	66.7	0-1	0.0	10-13	76.9	43	26	26	0	56
2011	Patriots	16	13-14	92.9	5-6	83.3	9-11	81.8	1-2	50.0	28-33	84.8	50	59	59	0	143
2012	Patriots	16	8-8	100.0	10-12	83.3	9-13	69.2	2-2	100.0	29-35	82.9	53	66	66	0	153
2013	Patriots	16	9-9	100.0	13-13	100.0	11-13	84.6	5-6	83.3	38-41	92.7	54	44	44	0	158
2014	Patriots	16	12-12	100.0	10-11	90.0	12-13	92.3	1-1	100.0	35-37	94.6	53	51	51	0	156
2015	Patriots	16	6-6	100.0	11-11	100.0	12-14	85.9	4-5	80.0	33-36	91.7	57	52	52	0	151
2016	Patriots	16	9-9	100.0	7-9	77.8	9-10	90.0	2-4	50.0	27-32	84.4	53	46	49	0	127
2017	Patriots	16	16-16	100.0	9-9	100.0	8-11	72.7	4-4	100.0	37-40	92.5	62	45	47	0	156
2018	Patriots	16	11-11	100.0	10-10	100.0	4-6	66.7	2-5	40.0	27-32	84.4	52	49	50	0	130
2019	Patriots	4	3-3	100.0	3-3	100.0	1-2	50.0	0-0	0.0	7-8	87.5	41	11	15	0	32
Totals -	14 Years	204	126-130	96.9	127-139	91.3	96-124	77.4	25-35	71.4	374-428	87.4	62	653	664	0	1,775

Additional Statistics: 1 Special Teams Fumble Recovery vs. Buffalo (9/14/09); Special teams tackles – Career (27); 2006 (3), 2007 (3), 2008 (2), 2009 (6), 2010 (1), 2011 (6), 2012 (3), 2013 (1), 2014 (2).

POSTSEASON STATISTICS

							FI	ELD GO	DALS						P/	Ts	
Year 2006	Team Patriots	G 3	1-29 3-3	Pct 100.0	30-39 2-2	Pct 100.0	40-49 2-2	Pct 100.0	50 + 1-1	Pct. 100.0	Overall 8-8	Pct. 100.0	Lg 50	Made 9	Att 9	2-Pt 0	Pts. 33
2007	Patriots	3	0-0		1-2	50.0	0-0		0-0		1-2	50.0	35	9	9	0	12
2009	Patriots	1	0-0	0.0	0-0	0.0	0-1	0.0	0-0	0.0	0-1	0.0	0	2	2	0	2
2010	Patriots	0	Injured Reserve														
2011	Patriots	3	4-4	100.0	1-1	100.0	0-0	0.0	0-0	0.0	5-5	100.0	35	10	10	0	25
2012	Patriots	2	1-1		3-3	100.0	0-0		0-0		4-4	100.0	38	6	6	0	18
2013	Patriots	2	0-0		0-0		1-1		0-0		1-1	100.0	47	6	6	0	9
2014	Patriots	3	1-1	100.0	0-0		0-0		0-0		1-1	100.0	21	15	15	0	18
2015	Patriots	2	0-0		2-2	100.0	2-2	100.0	0-0		4-4	100.0	46	3	4	0	15
2016	Patriots	3	2-2	100.0	2-2	0.00	3-3	100.0	0-0		7-7	100.0	47	7	9	0	28
2017	Patriots	3	1-2	50.0	1-1	100.0	1-1	100.0	0-1	0.0	3-5	60.0	45	11	12	0	20
2018	Patriots	3	1-1	100.0	1-1	100.0	3-4	75.0	0-0	0.0	5-6	100.0	47	10	10	0	25
2019	Patriots	0			In	njured Re	eserve										
Totals –	13 Years	28	13-14	92.8	13-14	92.8	12-14	85.7	1-2	50.0	39-44	88.6	50	88	92	0	205

Additional Statistics: 1 Special Teams Tackle vs. Houston (1/13/13); 1 Special Teams Tackle vs. Philadelphia (02/04/18). Punts – 5 for 209 YDS vs. Indianapolis (1/11/14), 41.8 AVG, 36.6 NET, 1 TB, 2 IN 20, 53 LG.

GOSTKOWSKI'S CAREER GAME-BY-GAME

2006	OPPONENT	ΧP	%		BLK	%	PTS	FGs (Missed)	11/08 Mian		100%	4-4		100%	13	30,38,34,40
09/10	Buffalo	2-2	100%	1-1	0	100%	5	32	11/15 at India	anapolis 4-4	100%	2-2	0 1	100%	10	31,36
09/17 at	t N.Y. Jets	3-3	100%	1-2	1	50%	6	20,(29b)	11/22 N.Y. J	Jets 4-4	100%	1-2	0	50%	7	26,(40)
09/24	Denver	1-1	100%	0-1	1	0%	1	(37b)		Orleans 2-2	100%	1-2		50%	5	36,(50)
		5-5			0							0-0	0	JU /0	3	30,(30)
			100%	1-2		50%	8	(48),24			100%		-		-	
10/08	Miami	2-2	100%	2-2	0	100%	8	31,31	12/13 Caro		100%	2-2		100%	8	48,47
10/22 at	t Buffalo	4-4	100%	0-0	0		4		12/20 at Buffa	alo 2-2	100%	1-1	0 1	100%	5	30
10/30 at	t Minnesota	4-4	100%	1-1	0	100%	7	23	12/27 Jacks	csonville 5-5	100%	0-0	0		5	
11/05	Indianapolis	2-2	100%	2-3	0	67%	8	49,(36),26	01/03 at Hous		100%	2-2	0 1	100%	9	51,43
11/12	N.Y. Jets	0-0	10070	2-2	0	100%	6	31,21	2009 Totals	47-47	100%	26-31		3.9%	125	31,13
			4000			100 %		31,21								
11/19 at	,	5-5	100%	0-0	0		5			imore 2-2	100%	0-1	0	0%	2	(44)
11/26	Chicago	2-2	100%	1-1	0	100%	5	52	2009 Postseaso	on 2-2	100%	0-1	0	0%	2	
12/03	Detroit	2-2	100%	2-2	0	100%	8	25,27								
12/10 at	t Miami	0-0		0-0	0		0	-	2010 OPP	PONENT XP	%	FG	BLK	%	PTS	FGs (Missed)
12/17	Houston	4-4	100%	4-4	0	100%	16	26,32,31,21		innati 5-5	100%	1-3	0	33%	8	32,(47),(56)
													-			
12/24 at		3-3	100%	1-2	0	50%	6	48,(49)	09/19 at N.Y.		100%	0-1	0	0%	2	(37)
12/31 at		4-5	80%	2-3	0	67%	10	28,26,(33)	09/26 Buffa		100%	1-1		100%	8	43
2006 Tot	tals	43-44	98%	20-26	2	76.9%	103		10/04 at Mian	mi 5-5	100%	2-2	0 1	100%	11	23,30
01/07	N.Y. Jets	4-4	100%	3-3	2	76.9%	13	20,40,28	10/17 Baltii	imore 2-2	100%	3-3	0 1	100%	11	38,24,35
01/14 at		1-1	100%	3-3	0	100%	10	50,34,31		Diego 2-2	100%	3-3		100%	11	40,35,35
01/14 at		4-4	100%	2-2	0	100%	10	28,43		nesota 4-4	100%	0-0	0	100 /0	4	40,33,33
								20,43					-		-	-
2006 Po	stseason	9-9	100%	8-8	0	100%	33		11/07 at Cleve		100%	0-0	0		1	
									11/14 at Pittsl		laced on					
2007	OPPONENT	ΧP	%	FG	BLK	%	PTS	FGs (Missed)	2010 Totals	26-26	100%	10-13	0.76	5.9%	56	
09/09 at		5-5	100%	1-1	0	100%	8	22								
					0				2011 OPP	ONENT XP	%	FG	BLK	%	PTS	FGs (Missed)
09/16	San Diego	5-5	100%	1-2	-	50%	8	(41),24								
09/23	Buffalo	5-5	100%	1-1	0	100%	8	24	09/12 at Mian		100%	1-2	•	50%	8	(48),20
10/01 at	t Cincinnati	4-4	100%	2-2	0	100%	10	31,36		Diego 3-3	100%	2-2		100%	9	22,47
10/07	Cleveland	4-4	100%	2-2	0	100%	10	20,25	09/25 at Buffa	alo 4-4	100%	1-1	0 1	100%	7	23
10/14 at	t Dallas	6-6	100%	2-2	0	100%	12	45,22	10/02 at Oakla	land 4-4	100%	1-1	0 1	100%	7	44
10/21 at		7-7	100%	0-0	0		7	10,22	10/09 N.Y.	Jets 3-3	100%	3-3	0 1	100%	12	44,24,28
								20	10/16 Dalla		100%	2-2		100%	8	31,26
10/28	Washington	7-7	100%	1-1	0	100%	10	36								
11/04 at	t Indianapolis	3-3	100%	1-1	0	100%	6	34		burgh 2-2	100%	1-2		50%	5	46,(42)
11/18 at	t Buffalo	8-8	100%	0-0	0		8		11/06 N.Y. (Giants 2-2	100%	2-3	0	67%	8	(27),32,45
11/25	Philadelphia	4-4	100%	1-2	0	50%	7	23,(32)	11/13 at N.Y	Jets 4-4	100%	3-3	0 1	100%	13	50,36,27
12/03 at		3-3	100%	2-2	0	100%	9	21,38	11/21 Kans	sas City 4-4	100%	2-2	0 1	100%	10	21,19
12/03 41		4-4	100%		0	67%				adelphia 5-5	100%	1-2		50%	8	(39),45
	Pittsburgh			2-3			10	(48),42,28			100%			100%	7	
12/16	N.Y. Jets	2-2	100%	2-2	0	100%				anapolis 4-4	100%	1-1				39
							8	26,34			4000					
12/23	Miami	4-4	100%	0-0	0		4	20,34	12/11 at Wash	hington 4-4	100%	2-2		100%	10	23,24
	Miami							37,45,37		ver 5-5	100%	2-2		100% 100%	10 11	23,24
12/23 12/29 at	Miami t N.Y. Giants	4-4 3-3	100% 100%	0-0 3-3	0	100%	4 12		12/11 at Wash	ver 5-5						21,34
12/23 12/29 at 2007 Tot	Miami t N.Y. Giants tals	4-4 3-3 74-74	100% 100% 100 %	0-0 3-3 21-24	0 0 0	 100% 87.5 %	4 12 137	37,45,37	12/11 at Wash 12/18 at Denv	ver 5-5 mi 3-3	100% 100%	2-2	0 1	100%	11	21,34 (51),45,42
12/23 12/29 at 2007 Tot 01/12	Miami t N.Y. Giants tals Jacksonville	4-4 3-3 74-74 4-4	100% 100% 100% 100%	0-0 3-3 21-24 1-2	0 0 0	 100% 87.5% 50%	4 12 137 7		12/11 at Wash 12/18 at Denv 12/24 Mian 01/01 Buffa	ver 5-5 mi 3-3 alo 5-5	100% 100% 100%	2-2 2-3 2-2	0 1 0 0 1	100% 67% 100%	11 9 11	21,34
12/23 12/29 at 2007 Tot 01/12 01/20	Miami t N.Y. Giants tals Jacksonville San Diego	4-4 3-3 74-74 4-4 3-3	100% 100% 100 % 100% 100%	0-0 3-3 21-24 1-2 0-0	0 0 0 0	100% 87.5% 50%	4 12 137 7 3	37,45,37	12/11 at Wash 12/18 at Denv 12/24 Mian 01/01 Buffa 2011 Totals	ver 5-5 mi 3-3 alo 5-5 59-59	100% 100% 100% 100 %	2-2 2-3 2-2 28-33	0 1 0 0 1 0 8 4	100% 67% 100% 4.8 %	11 9 11 143	21,34 (51),45,42 47,20
12/23 12/29 at 2007 Tot 01/12 01/20 02/03	Miami t N.Y. Giants tals Jacksonville San Diego N.Y. Giants	4-4 3-3 74-74 4-4 3-3 2-2	100% 100% 100% 100% 100% 100%	0-0 3-3 21-24 1-2 0-0 0-0	0 0 0 0	100% 87.5% 50% 	4 12 137 7 3 2	37,45,37	12/11 at Wash 12/18 at Denv 12/24 Mian 01/01 Buffa 2011 Totals 01/14 Denv	ver 5-5 mi 3-3 alo 5-5 59-59 ver 6-6	100% 100% 100% 100% 100%	2-2 2-3 2-2 28-33 1-1	0 1 0 0 1 0 8 4 0 1	100% 67% 100% 4.8% 100%	11 9 11 143 9	21,34 (51),45,42 47,20
12/23 12/29 at 2007 Tot 01/12 01/20 02/03	Miami t N.Y. Giants tals Jacksonville San Diego	4-4 3-3 74-74 4-4 3-3	100% 100% 100 % 100% 100%	0-0 3-3 21-24 1-2 0-0	0 0 0 0	100% 87.5% 50%	4 12 137 7 3	37,45,37	12/11 at Wash 12/18 at Denv 12/24 Mian 01/01 Buffa 2011 Totals 01/14 Denv 01/22 Baltin	ver 5-5 mi 3-3 alo 5-5 59-59 ver 6-6 imore 2-2	100% 100% 100% 100% 100% 100%	2-2 2-3 2-2 28-33 1-1 3-3	0 1 0 0 0 1 0 8 4 0 1	100% 67% 100% 4.8% 100%	11 9 11 143 9	21,34 (51),45,42 47,20 20 29,35,24
12/23 12/29 at 2007 Tot 01/12 01/20 02/03	Miami t N.Y. Giants tals Jacksonville San Diego N.Y. Giants	4-4 3-3 74-74 4-4 3-3 2-2	100% 100% 100% 100% 100% 100%	0-0 3-3 21-24 1-2 0-0 0-0	0 0 0 0	100% 87.5% 50% 	4 12 137 7 3 2	37,45,37	12/11 at Wash 12/18 at Denv 12/24 Mian 01/01 Buffa 2011 Totals 01/14 Denv 01/22 Baltin 02/05 N.Y. (ver 5-5 mi 3-3 alo 5-5 59-59 ver 6-6 imore 2-2 Giants 2-2	100% 100% 100% 100% 100% 100%	2-2 2-3 2-2 28-33 1-1 3-3 1-1	0 1 0 0 0 1 0 8 4 0 1 0 1	100% 67% 100% 4.8% 100% 100%	11 9 11 143 9 11 5	21,34 (51),45,42 47,20
12/23 12/29 at 2007 Tot 01/12 01/20 02/03	Miami t N.Y. Giants tals Jacksonville San Diego N.Y. Giants	4-4 3-3 74-74 4-4 3-3 2-2	100% 100% 100% 100% 100% 100%	0-0 3-3 21-24 1-2 0-0 0-0 1-2	0 0 0 0 0	100% 87.5% 50% 	4 12 137 7 3 2 12	37,45,37 (35),35 	12/11 at Wash 12/18 at Denv 12/24 Mian 01/01 Buffa 2011 Totals 01/14 Denv 01/22 Baltin	ver 5-5 mi 3-3 alo 5-5 59-59 ver 6-6 imore 2-2 Giants 2-2	100% 100% 100% 100% 100% 100%	2-2 2-3 2-2 28-33 1-1 3-3	0 1 0 0 0 1 0 8 4 0 1 0 1	100% 67% 100% 4.8% 100%	11 9 11 143 9	21,34 (51),45,42 47,20 20 29,35,24
12/23 12/29 at 2007 Tot 01/12 01/20 02/03 2007 Pos	Miami t N.Y. Giants tals Jacksonville San Diego N.Y. Giants estseason OPPONENT	4-4 3-3 74-74 4-4 3-3 2-2 9-9	100% 100% 100% 100% 100% 100% 100%	0-0 3-3 21-24 1-2 0-0 0-0 1-2	0 0 0 0 0	100% 87.5% 50% 50 %	4 12 137 7 3 2 12	37,45,37 (35),35 FGs (Missed)	12/11 at Wash 12/18 at Denv 12/24 Mian 01/01 Buffa 2011 Totals 01/14 Denv 01/22 Baltin 02/05 N.Y. (ver 5-5 mi 3-3 alo 5-5 59-59 ver 6-6 imore 2-2 Giants 2-2	100% 100% 100% 100% 100% 100%	2-2 2-3 2-2 28-33 1-1 3-3 1-1 5-5	0 1 0 0 1 0 8 4 0 1 0 1 0 1	100% 67% 100% 4.8% 100% 100%	11 9 11 143 9 11 5	21,34 (51),45,42 47,20 20 29,35,24
12/23 12/29 at 2007 Tot 01/12 01/20 02/03 2007 Pos 2008 09/07	Miami t N.Y. Giants tals Jacksonville San Diego N.Y. Giants istseason OPPONENT Kansas City	4-4 3-3 74-74 4-4 3-3 2-2 9-9 XP 2-2	100% 100% 100% 100% 100% 100% 100%	0-0 3-3 21-24 1-2 0-0 0-0 1-2 <i>FG</i>	0 0 0 0 0 0 0 0 BLK	100% 87.5% 50% 50%	4 12 137 7 3 2 12 PTS 5	37,45,37 (35),35 37	12/11 at Wash 12/18 at Denw 12/24 Mian 01/01 Buffa 2011 Totals 01/14 Denw 01/22 Baltii 02/05 N.Y. (2011 Postseaso	ver 5-5 mi 3-3 alo 5-5 59-59 ver 6-6 imore 2-2 Giants 2-2	100% 100% 100% 100% 100% 100%	2-2 2-3 2-2 28-33 1-1 3-3 1-1 5-5	0 1 0 0 1 0 8 4 0 1 0 1 0 1	100% 67% 100% 4.8% 100% 100%	11 9 11 143 9 11 5	21,34 (51),45,42 47,20 20 29,35,24 29
12/23 12/29 at 2007 Tot 01/12 01/20 02/03 2007 Pos 2008 09/07 09/14 at	Miami t N.Y. Giants tals Jacksonville San Diego N.Y. Giants sstseason OPPONENT Kansas City t N.Y. Jets	4-4 3-3 74-74 4-4 3-3 2-2 9-9 XP 2-2 1-1	100% 100% 100% 100% 100% 100% 100%	0-0 3-3 21-24 1-2 0-0 0-0 1-2 <i>FG</i> 1-1 4-4	0 0 0 0 0 0 0 0 BLK 0	100% 87.5% 50% 50% 8 100% 100%	4 12 137 7 3 2 12 PTS 5 13	37,45,37 (35),35 	12/11 at Wash 12/18 at Denv 12/24 Mian 01/01 Buffa 2011 Totals 01/14 Denv 01/22 Baltii 02/05 N.Y. (2011 Postseaso	ver 5-5 mi 3-3 alo 5-5 59-59 ver 6-6 imore 2-2 Giants 2-2 on 10-10	100% 100% 100% 100% 100% 100% 100%	2-2 2-3 2-2 28-33 1-1 3-3 1-1 5-5	0 1 0 0 1 0 84 0 1 0 1 0 1 0 1 BLK	100% 67% 100% 4.8% 100% 100% 100%	11 9 11 143 9 11 5 25	21,34 (51),45,42 47,20 20 29,35,24 29
12/23 12/29 at 2007 Tot 01/12 01/20 02/03 2007 Pos 2008 09/07 09/14 at 09/21	Miami t N.Y. Giants tals Jacksonville San Diego N.Y. Giants ststeason OPPONENT Kansas City t N.Y. Jets Miami	4-4 3-3 74-74 4-4 3-3 2-2 9-9 <i>XP</i> 2-2 1-1 1-1	100% 100% 100% 100% 100% 100% 100%	0-0 3-3 21-24 1-2 0-0 0-0 1-2 <i>FG</i> 1-1 4-4 2-2	0 0 0 0 0 0 0 0 0	100% 87.5% 50% 50% % 100% 100% 100%	4 12 137 7 3 2 12 PTS 5 13 7	37,45,37 (35),35 	12/11 at Wash 12/18 at Denv 12/24 Miann 12/24 Miann 2011 Totals 01/14 Denv 01/22 Baltin 02/05 N.Y. 2011 Postseaso 2012 OPP 09/09 at Ienn	ver 5-5 mi 3-3 alo 5-5 59-59 ver 6-6 imore 2-2 Giants 2-2 on 10-10 PONENT XP nessee 4-4	100% 100% 100% 100% 100% 100% 100%	2-2 2-3 2-2 28-33 1-1 3-3 1-1 5-5 FG 2-2	0 1 0 0 1 0 84 0 1 0 1 0 1 0 1 BLK 0 1	100% 67% 100% 4.8% 100% 100% 100%	11 9 11 143 9 11 5 25 <i>PTS</i>	21,34 (51),45,42 47,20 20 29,35,24 29 FGs (Missed) 25,31
12/23 12/29 at 2007 Tot 01/12 01/20 02/03 2007 Pos 2008 09/07 09/14 at 09/21 10/05 at	Miami t N.Y. Giants tals Jacksonville San Diego N.Y. Giants stseason OPPONENT KANSAS City t N.Y. Jets Miami t San Francisc	4-4 3-3 74-74 4-4 3-3 2-2 9-9 XP 2-2 1-1 1-1 0 3-3	100% 100% 100% 100% 100% 100% 100% 100%	0-0 3-3 21-24 1-2 0-0 0-0 1-2 FG 1-1 4-4 2-2 3-3	0 0 0 0 0 0 0 0 0 0	100% 87.5% 50% 50% 100% 100% 100% 100%	4 12 137 7 3 2 12 PTS 5 13 7	37,45,37 (35),35 	12/11 at Wash 12/18 at Denv 12/24 Mian 10/101 Buffe 2011 Totals 01/14 Denv 01/22 Baltiti 02/05 N.Y. 2011 Postseaso 2012 OPP 09/09 at Tenn 09/16 Arizo	ver 5-5 mi 3-3 alo 5-5 59-59 ver 6-6 imore 2-2 Giants 2-2 on 10-10 PONENT XP nessee 4-4 ona 0-0	100% 100% 100% 100% 100% 100% 100%	2-2 2-3 2-2 28-33 1-1 3-3 1-1 5-5 F6 2-2 4-5	0 1 0 0 1 0 84 0 1 0 1 0 1 0 1 0 1 0 1 0 1 0 1 0 1 0	100% 67% 100% 4.8% 100% 100% 100% 100% 100%	11 9 11 143 9 11 5 25 <i>PTS</i> 10 12	21,34 (51),45,42 47,20 20 29,35,24 29 <i>FGs (Missed)</i> 25,31 46,34,51,53,(42)
12/23 12/29 at 2007 Tot 01/12 01/20 02/03 2007 Pos 2008 09/07 09/14 at 09/21 10/05 at 10/12 at	Miami t N.Y. Giants tals Jacksonville San Diego N.Y. Giants stseason OPPONENT Kansas City t N.Y. Jets Miami t San Francisc t San Diego	4-4 3-3 74-74 4-4 3-3 2-2 9-9 XP 2-2 1-1 1-1 0 3-3 1-1	100% 100% 100% 100% 100% 100% 100% 100%	0-0 3-3 21-24 1-2 0-0 0-0 1-2 FG 1-1 4-4 2-2 3-3 1-2	0 0 0 0 0 0 0 0 0 0	100% 87.5% 50% 50% 50% 100% 100% 100% 100% 50%	4 12 137 7 3 2 12 PTS 5 13 7 12 4	37,45,37 (35),35 (35),35 	12/11 at Wash 12/18 at Denv 12/24 Denv 12/24 Buffic 2011 Totals 01/14 Denv 01/22 Baltii 02/05 N.Y. (2011 Postseaso 2012 OPP 09/09 at Tenn 09/16 Arizo 09/23 at Baltii	ver 5-5 mi 3-3 alo 5-5 59-59 ver 6-6 more 2-2 Giants 2-2 on 10-10 PONENT XP PONESSEE 4-4 ona 0-0 imore 3-3	100% 100% 100% 100% 100% 100% 100% 100%	2-2 2-3 2-2 28-33 1-1 3-3 1-1 5-5 FG 2-2 4-5 3-3	0 1 0 0 1 0 84 0 1 0 1 0 1 0 1 0 1 0 1 0 1 0 1 0 1 0	100% 67% 100% 4.8% 100% 100% 100% 100% 80% 100%	11 9 11 143 9 11 5 25 <i>PTS</i> 10 12 12	21,34 (51),45,42 47,20 20 29,35,24 29 FGs (Missed) 25,31 46,34,51,53,(42) 37,49,20
12/23 12/29 at 2007 Tot 01/12 01/20 02/03 2007 Pos 2008 09/07 09/14 at 09/21 10/05 at	Miami t N.Y. Giants tals Jacksonville San Diego N.Y. Giants stseason OPPONENT KANSAS City t N.Y. Jets Miami t San Francisc	4-4 3-3 74-74 4-4 3-3 2-2 9-9 XP 2-2 1-1 1-1 0 3-3	100% 100% 100% 100% 100% 100% 100% 100%	0-0 3-3 21-24 1-2 0-0 0-0 1-2 FG 1-1 4-4 2-2 3-3	0 0 0 0 0 0 0 0 0 0	100% 87.5% 50% 50% 100% 100% 100% 100%	4 12 137 7 3 2 12 PTS 5 13 7	37,45,37 (35),35 	12/11 at Wash 12/18 at Denv 12/24 Mian 10/101 Buffc 2011 Totals 01/14 Denv 01/22 Balti 02/05 N.Y. (2011 Postseaso 2012 OPP 09/09 at Tenn 09/16 Arizo 09/23 at Buffc 09/33 at Buffc	ver 5-5 mi 3-3 alalo 5-5 59-59 ver 6-6 more 2-2 Glants 2-2 on 10-10 PONENT XP nessee 4-4 no 0-0 nimore 3-3 alo 7-7	100% 100% 100% 100% 100% 100% 100% 100%	2-2 2-3 2-2 28-33 1-1 3-3 1-1 5-5 F6 2-2 4-5 3-3 1-3	0 1 0 0 1 0 84 0 1 0 1 0 1 0 1 0 1 0 1 0 1 0 1 0 1 0	100% 67% 100% 4.8% 100% 100% 100% 100% 33%	11 9 11 143 9 11 5 25 PTS 10 12 12 10	21,34 (51),45,42 47,20 20 29,35,24 29 FGs (Missed) 25,31 46,34,51,53,(42) 37,49,20 (49),(42),30
12/23 12/29 at 2007 Tot 01/12 01/20 02/03 2007 Pos 2008 09/07 09/14 at 09/21 10/05 at 10/12 at	Miami t N.Y. Giants tals Jacksonville San Diego N.Y. Giants stseason OPPONENT Kansas City t N.Y. Jets Miami t San Francisc t San Diego	4-4 3-3 74-74 4-4 3-3 2-2 9-9 XP 2-2 1-1 1-1 0 3-3 1-1	100% 100% 100% 100% 100% 100% 100% 100%	0-0 3-3 21-24 1-2 0-0 0-0 1-2 FG 1-1 4-4 2-2 3-3 1-2	0 0 0 0 0 0 0 0 0 0	100% 87.5% 50% 50% 50% 100% 100% 100% 100% 50%	4 12 137 7 3 2 12 PTS 5 13 7 12 4	37,45,37 (35),35 (35),35 	12/11 at Wash 12/18 at Denv 12/24 Denv 12/24 Buffic 2011 Totals 01/14 Denv 01/22 Baltii 02/05 N.Y. (2011 Postseaso 2012 OPP 09/09 at Tenn 09/16 Arizo 09/23 at Baltii	ver 5-5 mi 3-3 alalo 5-5 59-59 ver 6-6 more 2-2 Glants 2-2 on 10-10 PONENT XP nessee 4-4 no 0-0 nimore 3-3 alo 7-7	100% 100% 100% 100% 100% 100% 100% 100%	2-2 2-3 2-2 28-33 1-1 3-3 1-1 5-5 FG 2-2 4-5 3-3	0 1 0 0 1 0 84 0 1 0 1 0 1 0 1 0 1 0 1 0 1 0 1 0 1 0	100% 67% 100% 4.8% 100% 100% 100% 100% 80% 100%	11 9 11 143 9 11 5 25 <i>PTS</i> 10 12 12	21,34 (51),45,42 47,20 20 29,35,24 29 FGs (Missed) 25,31 46,34,51,53,(42) 37,49,20
12/23 12/29 at 2007 Tot 01/12 01/20 02/03 2007 Pos 2008 09/07 09/14 at 09/21 10/12 at 10/12 at 10/20	Miami t N.Y. Giants tals Jacksonville San Diego N.Y. Giants sstseason OPPONENT Kansas City t N.Y. Jets Miami t San Francisc t San Diego Denver St. Louis	4-4 3-3 74-74 4-4 3-3 2-2 9-9 XP 2-2 1-1 1-1 0 3-3 1-1 5-5 2-2	100% 100% 100% 100% 100% 100% 100% 100%	0-0 3-3 21-24 1-2 0-0 0-0 1-2 FG 1-1 4-4 2-2 3-3 1-2 2-2 3-3	0 0 0 0 0 0 0 0 0 0 0 0 0 0 0 0 0 0 0	100% 87.5% 50% 50% % 100% 100% 100% 100% 100% 100%	4 12 137 7 3 2 12 12 PTS 5 13 7 12 4 11 11	37,45,37 (35),35 	12/11 at Wash 12/18 at Denv 12/24 Mian 10/101 Buffc 2011 Totals 01/14 Denv 01/22 Balti 02/05 N.Y. (2011 Postseaso 2012 OPP 09/09 at Tenn 09/16 Arizo 09/23 at Buffc 09/33 at Buffc	ver 5-5 mi 3-3 alalo 5-5 59-59 ver 6-6 eimore 2-2 eiants 2-2 ton 10-10 PONENT XP nessee 4-4 ona 0-0 mimore 3-3 alalo 7-7 ver 4-4	100% 100% 100% 100% 100% 100% 100% 100%	2-2 2-3 2-2 28-33 1-1 3-3 1-1 5-5 F6 2-2 4-5 3-3 1-3	0 1 0 0 1 0 84 0 1 0 1 0 1 0 1 0 1 0 1 0 1 0 1 0 1 0	100% 67% 100% 4.8% 100% 100% 100% 100% 33%	11 9 11 143 9 11 5 25 PTS 10 12 12 10	21,34 (51),45,42 47,20 20 29,35,24 29 FGs (Missed) 25,31 46,34,51,53,(42) 37,49,20 (49),(42),30
12/23 at 2007 Tot 01/12 01/20 02/03 2007 Pos 2008 09/07 09/14 at 09/21 10/05 at 10/20 10/26 11/02 at 1	Miami t N.Y. Giants tals Jacksonville San Diego N.Y. Giants systeason OPPONENT Kansas City t N.Y. Jets Miami t San Francisc t San Diego Denver St. Louis t Indianapolis	4-4 3-3 74-74 4-4 3-3 2-2 9-9 XP 2-2 1-1 1-1 0 3-3 1-1 5-5 2-2 0-0	100% 100% 100% 100% 100% 100% 100% 100%	0-0 3-3 21-24 1-2 0-0 0-0 1-2 FG 1-1 4-4 2-2 3-3 1-2 2-2 3-3 3-3	0 0 0 0 0 0 0 0 0 0 0 0 0 0 0 0 0 0 0	100% 87.5% 50% 50% % 100% 100% 100% 100% 100% 100%	4 12 137 7 3 2 12 Prs 5 13 7 12 4 11 11 9	37,45,37 (35),35 (35),35 (35),35 (37),37,28,27 37,44 35,40,49 (48),47 31,40 30,27,41 29,35,25	12/11 at Wash 12/18 at Denv 12/24 Denv 12/24 Buffic 2011 Totals 01/14 Denv 01/22 Balti 02/05 N.Y. 2011 Postseaso 2012 OPP 09/09 at Tenn 09/16 Arizo 09/23 at Balti 09/30 at Buffe 10/07 Denv 10/14 at Seat	ver 5-5 mi 3-3 alao 5-5 5-5 59-59 ver 6-6 more 2-2 Glants 2-2 on 10-10 PONENT XP Penessee 4-4 ona 0-0 more 3-3 alo 7-7 ver 4-4 ttle 2-2	100% 100% 100% 100% 100% 100% 100% 100%	2-2 2-3 2-2 28-33 1-1 3-3 1-1 5-5 FG 2-2 4-5 3-3 1-3 1-1 3-3	0 1 0 0 1 0 84 0 1 0 1 0 1 0 1 0 1 0 1 0 1 0 1 0 1 0	100% 67% 100% 4.8% 100% 100% 100% 100% 33% 100% 100%	11 9 11 143 9 11 5 25 PTS 10 12 12 10 7	21,34 (51),45,42 47,20 20 29,35,24 29 FGs (Missed) 25,31 46,34,51,53,(42) 37,49,20 (49),(42),30 23 25,35,35
12/23 12/29 at 2007 Tot 01/12 01/20 02/03 2007 Pos 2008 09/07 09/14 at 10/12 at 10/20 10/26 11/02 at 11/02 at	Miami t N.Y. Giants tals Jacksonville San Diego N. Giants StSeason OPPONENT t Kansas City t N.Y. Jets Miami t San Fiancis t San Diego Denver St. Louis Indianapolis Buffalo	4-4 3-3 74-74 4-4 3-3 2-2 9-9 XP 2-2 1-1 1-1 0 3-3 1-1 5-5 2-2 0-0 2-2	100% 100% 100% 100% 100% 100% 100% 100%	0-0 3-3 21-24 1-2 0-0 0-0 1-2 FG 1-1 4-4 2-2 3-3 1-2 2-2 3-3 3-3 2-3	0 0 0 0 0 0 0 0 0 0 0 0 0 0 0 0 0 0 0	100% 87.5% 50% 50% % 100% 100% 100% 100% 100% 100% 100	4 12 137 7 3 2 12 PIS 5 13 7 12 4 11 11 9 8	37,45,37 (35),35 	12/11 at Wash 12/18 at Denv 12/24 bear 12/14 Denv 12/21 Balti 12/14 Denv 12/22 Balti 12/20 N.Y. 0 2011 Postseaso 2012 OPP 09/09 at Tenn 09/13 at Balti 10/07 Denv 10/14 at Seatt 10/21 N.Y	ver 5-5 mi 3-3 alo 5-5 5-5 5-5 yever 6-6 6 imore 2-2 Giants 2-2 yever 4-4 anna 6-0 imore 3-3 alo 7-7 ver 4-4 4tle 2-2 Jets 3-3 3-3	100% 100% 100% 100% 100% 100% 100% 100%	2-2 2-3 2-2 28-33 1-1 3-3 1-1 5-5 F6 2-2 4-5 3-3 1-3 1-1 3-3 2-2	0 1 0 1 0 84 0 1 0 1 0 1 0 1 0 1 0 1 0 1 0 1 0 1 0	100% 67% 100% 4.8% 100% 100% 80% 100% 80% 100% 100% 100% 100% 100% 100% 100%	11 9 11 143 9 11 5 25 PTS 10 12 12 10 7 11 9	21,34 (51),45,42 47,20 29,35,24 29 FGs (Missed) 46,34,51,53,42 37,49,20 (49),(42),30 23 25,35,35 43,48
12/23 12/29 at 2007 Tot 01/12 01/20 02/03 2007 Pos 2008 09/07 09/14 at 10/05 at 10/12 at 10/20 11/02 at 11/02 at 11/09 11/13	Miami t N.Y. Giants tals Jacksonville San Diego N.Y. Giants Stseason OPPONENT Kansas City t N.Y. Jets Miami t San Francisc t San Diego Denver St. Louis t Indianapolis Buffalo N.Y. Jets	4-4 3-3 74-74 4-4 3-3 2-2 9-9 XP 2-2 1-1 1-1 5-5 2-2 0-0 2-2 2-2	100% 100% 100% 100% 100% 100% 100% 100%	0-0 3-3 3-21-24 1-2 1-2 0-0 0-0 0-0 1-2 1-2 1-2 1-2 1-2 1-2 1-2 1-2 1-2 1-2	0 0 0 0 0 0 0 0 0 0 0 0 0 0 0 0 0 0 0	100% 87.5% 50% 50% * 100% 100% 100% 100% 100% 100% 100%	4 12 137 7 3 2 12 Prs 5 13 7 12 4 11 11 9 8 11	737,45,37 (35),35 (35),35 (35),35 (37),37 21,37,28,27 37,44 35,40,49 (48),47 31,40 30,27,41 29,35,25 32,(49),37 42,31,47	12/11 at Wash 12/18 at Denv 12/24 Menv 11/01 Buffa 2011 Totals 01/14 Denv 01/22 Baltin 02/05 N.Y. C 2012 OPP 09/09 at Tenn 09/16 Arizo 09/23 at Baltin 09/30 at Buffa 10/07 Denv 10/14 at Seatt 10/21 N.Y. C 10/28 at St. Le	ver 5-5 mi 3-3 alo 5-5 5-5 5-5 5-5 5-5 5-5 5-5 5-5 5-5 5-	100% 100% 100% 100% 100% 100% 100% 100%	2-2 2-3 2-2 28-33 1-1 3-3 1-1 5-5 F6 2-2 4-5 3-3 1-3 1-1 3-3 2-2 1-1	0 1 0 0 1 0 1 0 1 0 1 0 1 0 1 0 1 0 1 0	100% 67% 100% 4.8% 100% 100% 80% 100% 80% 100% 100% 50% 67%	11 9 11 143 9 11 5 25 PTS 10 12 12 10 7 11 9 9	21,34 (51),45,42 47,20 20,29,35,24 29 F6s (Missed) 25,31 46,34,51,53,42 37,49,20 (49),(42),33 23 25,35,35 43,48 26
12/23 at 2007 Tot 01/12 01/12 02/03 2007 Pos 2008 09/07 09/14 at 09/21 10/05 at 10/20 11/02 at 11/02 at 11/03 at 11/03 at 11/23 a	Miami t N.Y. Giants tals Jacksonville San Diego N.Y. Giants stseason OPPONENT Kansas City t N.Y. Jets Miami t San Diego Denver St. Louis t Indianapolis Buffalo N.Y. Jets t Miami	4-4 3-3 774-74 4-4 3-3 2-2 9-9 2-2 1-1 1-1 5-5 2-2 0-0 2-2 2-2 6-6	100% 100% 100% 100% 100% 100% 100% 100%	0-0 0 3-3 3 21-24 1-2 0-0 0-0 0-0 1-2 F66 1-1 1 4-4 4 2-2 2 2-2 3-3 3-3 3-3 3-3 3-3 3-3 3-3 3	0 0 0 0 0 0 0 0 0 0 0 0 0 0 0 0 0 0 0	100% 87.5% 50% 50% % 100% 100% 100% 100% 100% 10	4 12 137 7 3 2 12 PTS 5 13 7 12 4 11 11 9 8 11 12	37,45,37 (35),35 (35),35 37 21,37,28,27 37,44 35,40,49 (48),47 31,40 30,27,41 29,35,25 32,(49),37 42,31,47 30,30	12/11 at Wash 12/18 at Denv 12/24 Denv 10/101 Buffa 2011 Totals 02/12 Baltin 02/12 Baltin 02/12 W.Y. 2011 Postseaso 09/13 at Baltin 09/13 at Buffa 10/14 at Seatt 10/21 N.Y. 10/14 buffa 10/14 buffa 10/17 Buffa 10/18 buffa 10/18 buffa 10/19 Buffa 1	ver 5-5 mi 3-3 mi 3-3 mi 3-8 m	100% 100% 100% 100% 100% 100% 100% 100%	2-2 2-3 2-2 28-33 1-1 3-3 1-1 5-5 FG 4-5 3-3 1-1 3-3 2-2 1-1 3-3 3-3 3-3 3-3 3-3 3-3 3-3 3-3 3-3	0 1 1 0 0 0 1 0 1 0 1 0 1 0 1 0 1 0 1 0	100% 67% 100% 44.8% 100% 100% 80% 100% 80% 100% 33% 100% 100% 50% 67% 100%	11 9 11 143 9 11 5 25 Prs 10 12 12 10 7 7 11 9 9 13	21,34 (51),45,42 47,20 29,35,24 FGS (Missed) 25,31 46,34,5153,42 37,49,20 (49),421,30 25,35,35 43,48 26 43,48,27
12/23 12/29 at 2007 Tot 01/12 01/20 02/03 2007 Pos 2008 09/07 09/14 at 10/05 at 10/12 at 10/20 11/02 at 11/02 at 11/09 11/13	Miami t N.Y. Giants tals Jacksonville San Diego N.Y. Giants Stseason OPPONENT Kansas City t N.Y. Jets Miami t San Francisc t San Diego Denver St. Louis t Indianapolis Buffalo N.Y. Jets	4-4 3-3 74-74 4-4 3-3 2-2 9-9 XP 2-2 1-1 1-1 5-5 2-2 0-0 2-2 2-2	100% 100% 100% 100% 100% 100% 100% 100%	0-0 3-3 3-21-24 1-2 1-2 0-0 0-0 0-0 1-2 1-2 1-2 1-2 1-2 1-2 1-2 1-2 1-2 1-2	0 0 0 0 0 0 0 0 0 0 0 0 0 0 0 0 0 0 0	100% 87.5% 50% 50% * 100% 100% 100% 100% 100% 100% 100%	4 12 137 7 3 2 12 Prs 5 13 7 12 4 11 11 9 8 11	737,45,37 (35),35 (35),35 (35),35 (37),37 21,37,28,27 37,44 35,40,49 (48),47 31,40 30,27,41 29,35,25 32,(49),37 42,31,47	12/11 at Wash 12/18 at Denv 12/24 Denv 12/24 Buff 2011 Totals 01/14 Denv 01/22 Balti 02/05 N.Y. 0 2011 Postseaso 2012 OPP 09/09 at Tenn 09/16 Aren 09/13 at Balti 10/07 Denv 10/14 at Seatt 10/21 N.Y. 1 10/28 at St. Le 11/18 lindia	ver 5-5 mi 3-3 mi 3-3 mi 3-5 mi 3-5 mi 3-5 mi 3-5 mer 6-6 mi 2-2 mi 10-10 **POMENT XP** **POMENT XP	100% 100% 100% 100% 100% 100% 100% 100%	2-2 28-33 1-1 3-3 1-1 5-5 FG 2-2 4-5 3-3 1-1 1 3-3 2-2 1-1 3-3 1-2 1-2 1-2 1-2 1-2 1-2 1-2 1-2 1-2 1-2	0 1 1 0 84 0 1 1 0 1 0 1 1 1 1 1 1 1 1 1 1 1 1 1 1 1 1 1 1 1 1	100% 67% 100% 44.8% 100% 100% 80% 100% 80% 100% 33% 100% 100% 50% 67% 100% 50%	11 9 11 143 9 11 5 25 Prs 10 12 12 10 7 7 11 9 9 13 11	21,34 (51),45,42 47,20 20,29,35,24 29 F6s (Missed) 25,31 46,34,51,53,42 37,49,20 (49),(42),33 23 25,35,35 43,48 26
12/23 at 2007 Tot 01/12 01/12 01/12 02/03 2007 Pos 2008 09/07 09/14 at 09/21 10/05 at 10/12 at 11/09 11/13 11/23 at 11/2	Miami t N.Y. Giants tals Jacksonville San Diego N.Y. Giants stseason OPPONENT t N.Y. Jets Miami t San Francisc t San Diego Denver St. Indianapolis t Indianapolis Buffalo N.Y. Jets Miami prittsburgh	4-4 3-3 774-74 4-4 3-3 2-2 9-9 2-2 1-1 1-1 5-5 2-2 0-0 2-2 2-2 6-6	100% 100% 100% 100% 100% 100% 100% 100%	0-0 0 3-3 3 21-24 1-2 0-0 0-0 0-0 1-2 F66 1-1 1 4-4 4 2-2 2 2-2 3-3 3-3 3-3 3-3 3-3 3-3 3-3 3	0 0 0 0 0 0 0 0 0 0 0 0 0 0 0 0 0 0 0	100% 87.5% 50% 50% % 100% 100% 100% 100% 100% 10	4 12 137 7 3 2 12 PTS 5 13 7 12 4 11 11 9 8 11 12	37,45,37 (35),35 (35),35 (35),35 (37),37,28,27 37,44 35,40,49 (48),47 31,40 30,27,41 29,35,25 32,(49),37 42,31,47 30,30 29,(27)	12/11 at Wash 12/18 at Denv 12/24 Denv 10/101 Buffa 2011 Totals 02/12 Baltin 02/12 Baltin 02/12 W.Y. 2011 Postseaso 09/13 at Baltin 09/13 at Buffa 10/14 at Seatt 10/21 N.Y. 10/14 buffa 10/14 buffa 10/17 Buffa 10/18 buffa 10/18 buffa 10/19 Buffa 1	ver 5-5 mi 3-3 mi 3-3 mi 3-5 mi 3-5 mi 3-5 mi 3-5 mer 6-6 mi 2-2 mi 10-10 **POMENT XP** **POMENT XP	100% 100% 100% 100% 100% 100% 100% 100%	2-2 2-3 2-2 28-33 1-1 3-3 1-1 5-5 FG 4-5 3-3 1-1 3-3 2-2 1-1 3-3 3-3 3-3 3-3 3-3 3-3 3-3 3-3 3-3	0 1 1 0 0 0 1 0 1 0 1 0 1 0 1 0 1 0 1 0	100% 67% 100% 44.8% 100% 100% 80% 100% 80% 100% 33% 100% 100% 50% 67% 100%	11 9 11 143 9 11 5 25 Prs 10 12 12 10 7 7 11 9 9 13	21,34 (51),45,42 47,20 29,35,24 FGS (Missed) 25,31 46,34,5153,42 37,49,20 (49),421,30 25,35,35 43,48 26 43,48,27
12/23 12/29 at 2007 Tot 01/12 01/20 02/03 2007 Pos 2008 09/07 09/14 at 10/20 at 10/20 at 11/02 at 11/09 11/13 at 11/23 at 11/20 at 12/27 a	Miami t N.Y. Giants tals Jacksonville San Diego N.Y. Giants systeason OPPONENT Kansas City t N.Y. Jets Miami t San Francisc t San Diego Denver St. Louis t Indianapolis Buffalo N.Y. Jets t Miami pittsburgh t Seattle	4.4 3.3 74-74 4.4 3.3 2.2 9-9 XP 2.2 1.1 1.1 0 3.3 1.1 5.5 2.2 0.0 2.2 2.2 2.2 6.6 6.1 1.1	100% 100% 100% 100% 100% 100% 100% 100%	0-0 3-3 3-3 21-24 1-2 0-0 0-0 1-2 F66 1-1 4-4 4-2-2 2-2 3-3 3-3 3-3 3-3 2-3 2-3 3-3 3-3	0 0 0 0 0 0 0 0 0 0 0 0 0 0 0 0 0 0 0	100% 87.5% 50% 50% * 100% 100% 100% 100% 100% 100% 100%	4 12 137 7 3 2 12 PTS 5 13 7 12 4 11 11 19 8 8 11 12 4 10	37,45,37 (35),35 (35),35 37 21,37,28,27 37,44 35,40,49 (48),47 31,40 30,27,41 29,35,25 32,(49),37 42,31,47 30,30	12/11 at Wash 12/18 at Denv 12/12 denv 11/10 Buffa 2011 Totals 10/1/2 Baltin 10/1/2 Baltin 10/1/2 OPP 2012 OPP 10/1/2 Arizo 10/1/2 Ariz	ver 5-5 mi 3-3 alo 5-5 5 59-59 ver 6-6 6 imore 2-2 Glants 2-2 on 10-10 PONENT XP POISSEE 4-4 ona 0-0 alo 7-7 ver 4-4 4 ttle 2-2 yes 1-2 1-2 1-2 1-2 1-2 1-2 1-2 1-2 1-2 1-2	100% 100% 100% 100% 100% 100% 100% 100%	2-2 2-3 2-2 28-33 1-1 3-3 1-1 5-5 F6 2-2 4-5 3-3 1-1 3-3 2-2 2 1-1 3-3 3-2 2-2 0-1	0 1 1 0 84 0 1 1 0 1 0 1 1 1 1 1 1 1 1 1 1 1 1 1 1 1 1 1 1 1 1	100% 67% 100% 100% 100% 100% 100% 80% 100% 80% 100% 50% 67% 100% 0%	11 9 11 143 9 11 5 25 10 12 12 10 7 11 9 9 13 11 7	21,34 (51),45,42 47,20 20 29,35,24 29 F6s (Missed) 25,31 46,34,515,34(2) 37,49,20 (49),4(2),33 25,35,35 43,48,27 (36),31 (39)
12/23 at 2007 Tot 01/12 01/20 02/03 2007 Pos 200	Miami t N.Y. Giants tals Jacksonville San Diego N.Y. Giants stseason OPPONENT Asnasa City t N.Y. Jets Miami t San Francisc t San Diego Denver St. Louis t Indianapolis Buffalo N.Y. Jets Miami Pittsburgh t Seattle t Oakland	4-4 3-3 74-74 4-4 3-3 2-2 9-9 2-2 1-1 1-1 1-1 5-5 2-2 0-0 2-2 2-2 2-2 6-6 1-1 1-1 1-1	100% 100% 100% 100% 100% 100% 100% 100%	0-0 3-3 3-3 21-24 1-2 0-0 0-0 1-2 F66 1-1 4-4 4-2-2 2-3-3 3-3 3-3 3-2-2 1-2 3-3 0-0 0-0	0 0 0 0 0 0 0 0 0 0 0 0 0 0 0 0 0 0 0	100% 50% 50% 50% 100% 100% 100% 100% 100	4 12 137 7 3 2 12 PTS 5 13 7 12 4 11 11 9 8 11 12 4 10 7	37,45,37 (35),35 	12/11 at Wash 12/18 at Denv 12/24 Denv 10/101 Buffa 2011 Totals 02/105 N.Y. (2011 Postseaso 2012 OPP 09/109 at Ienn 09/103 at Buffa 09/30 at Buffa 10/07 Denv 10/14 at Seatt 10/21 N.Y. (10/28 at St. L. (11/11 Buffa 1/1/20 at Mian	ver 5-5 mi 3-3 mi 3-3 mi 3-3 mi 3-5 m	100% 100% 100% 100% 100% 100% 100% 100%	2-2 2-3 2-2 28-33 1-1 3-3 1-1 5-5 F66 2-2 4-5 3-3 1-1 3-3 2-2 1-1 3-3 3-1-2 0-1 3-4	0 1 1 0 0 1 0 1 0 1 0 1 0 1 0 1 0 1 0 1	100% 67% 100% 44.8% 100% 100% 80% 100% 80% 100% 33% 100% 100% 50% 67% 100% 50%	11 9 11 143 9 11 5 25 25 10 12 12 10 7 11 9 9 13 11 7 11	21,34 (51),45,42 47,20 20,35,24 29,35,24 25,31 46,34,51,53,42] 37,49,20 (49),(42),30 23 25,35,35 43,48 26 43,48,27 (36),31
12/23 at 2007 Tot 01/12 01/20 02/03 2007 Pos 2008 09/07 09/14 at 10/20 at 10/20 at 11/02 at 11/02 at 11/02 at 11/23 at 11/30 12/07 at 12/14 at 12/21	Miami t N.Y. Giants tals Jacksonville San Diego N.Y. Giants stseason OPPONENT t N.Y. Jets Miami t San Francis t San Francis t San Diego Denver St. Louis t Indianapolis Buffalo N.Y. Jets Miami pittsburgh t Seattle t Oakland Oakland Arizona	4-4 3-3 774-74 4-4 3-3 2-2 9-9 1-1 1-1 1-1 5-5 5-2 2-2 0-0 2-2 2-2 6-6 1-1 1-1 1-7 7-7 5-5	100% 100% 100% 100% 100% 100% 100% 100%	0-0 3-3 3-3 21-24 1-2 0-0 0-0 0-1 1-2 F66 1-1 1-1 4-4 4-2 2-2 3-3 3-3 3-3 3-3 2-2 1-2 1-2 3-3 3-3 3-3 3-3 3-3 3-3 3-3 3-3 3-3 3	0 0 0 0 0 0 0 0 0 0 0 0 0 0 0 0 0 0 0	100% 50% 50% 100% 100% 100% 100% 100% 10	4 12 137 7 3 2 2 12 PIS 5 5 13 7 12 4 11 11 19 8 8 11 11 12 4 4 10 7 17 17	37,45,37 (35),35	12/11 at Wash 12/18 at Denv 12/24 Denv 10/101 Suffe 2011 Totals 01/14 Denv 01/12 Balti 02/05 N.Y. 2011 Postseaso 2012 OPP 09/09 at Tenn 09/16 Arizo 09/23 at Balti 10/07 Denv 10/14 at Seatt 10/21 N.Y. 10/28 at St. Le 11/11 M.Y. 11/18 India 11/12 at M.Y. 12/10 at Miss	ver 5-5 mi 3-3 mi 3-3 mi 3-8 mi 3-8 mi 3-8 mi 2-2 ci Giants 2-2 ci Giant	100% 100% 100% 100% 100% 100% 100% 100%	2-2 2-3 2-2 28-33 1-1 3-3 1-1 5-5 F66 2-2 4-5 3-3 3-1 1-1 3-3 2-2 1-1 3-3 1-2 0-1 3-4 0-0	0 1 1 0 0 1 0 0 1 0 0 1 0 0 1 0 0 0 0 0	100% 67% 100% 44.8% 100% 100% 100% 80% 100% 80% 100% 50% 67% 100% 50% 67% 100%	11 9 11 143 9 11 5 25 Prs 10 12 12 10 7 11 9 9 13 11 7 11 6	21,34 (51),45,42 47,20 20,35,24 29,35,24 25,31 46,34,51,53,42) 37,49,20 (49),(42),30 23,25,35,35 43,48 26 43,48,27 (36),31 (39) (49),43,32,20
12/23 at 2007 Tot 01/12 01/20 02/03 2007 Po: 2008 09/07 10/12 at 10/20 at 10/26 11/02 at 11/03 at 12/14 at 12/21 at 12/28 at 12/27 at 12/28 at 12/28 at 12/28 at 12/27 at 12/28 at 12/2	Miami t N.Y. Giants tals Jacksonville San Diego N.Y. Giants Stseason OPPONENT Kansas City t N.Y. Jets Miami t San Francisc t San Diego Denver St. Louis t Indianapolis Buffalo N.Y. Jets t Miami prittsburgh t Seattle t Oakland Arizona t Buffalo	4-4 3-3 774-74 4-4 3-3 2-2 9-9 1-1 1-1 0 3-3 1-1 5-5 5-5 2-2 0-0 2-2 2-2 6-6 1-1 1-7 7-7 5-5 1-1	100% 100% 100% 100% 100% 100% 100% 100%	0-0 3-3 3-3 21-24 1-2 0-0 0 0-0 1-2 F66 1-1 1-1 4-4 4-2 2-2 3-3 3-3 3-3 3-3 3-3 3-3 3-3 3-3 3	0 0 0 0 0 0 0 0 0 0 0 0 0 0 0 0 0 0 0	100% 87.5% 50% % 100% 100% 100% 100% 100% 100% 1	4 12 137 7 3 2 2 12 PTS 5 13 7 7 12 4 11 11 12 4 10 7 7 7 7 7	37,45,37 (35),35 	12/11 at Wash 12/18 at Denv 12/12 Mina 12/12 Mina 12/12 Baltin 12/14 Baltin 12/14 Baltin 12/14 Baltin 12/14 Baltin 12/14 Baltin 12/16 San I 12/16 San I 12/14 Baltin 12/16 San I 12/	ver 5-5 mi 3-3 alo 5-5 5 59-59 ver 6-6 6 Glants 2-2 con 10-10 PONENT XP Potessee 4-4 ona 0-0 on one of the	100% 100% 100% 100% 100% 100% 100% 100%	2-2 2-3 2-2 28-33 1-1 3-3 3 1-1 5-5 5 FG 2-2 4-5 3-3 3 1-1 3-3 3-1 2-2 0-1 3-4 0-0 2-2	0 1 1 0 0 1 0 0 1 0 1 0 1 0 1 0 1 0 1 0	100% 67% 100% 4.8% 100% 100% 100% 80% 100% 80% 100% 100% 67% 100% 67% 100% 67% 100%	11 9 11 143 9 11 5 25 PTS 10 12 12 10 7 7 11 9 9 13 11 7 7 11 6 10	21,34 (51),45,42 47,20 20,35,24 29 FGS (Missed) 25,31 46,34,515,34(2) 37,49,20 (49),427,30 23,25,35,35 43,48 26 43,48,27 (36),31 (39) (49),43,32,20 -32,41
12/23 at 2007 Tot 01/12 01/20 02/03 2007 Pos 2008 09/07 09/14 at 10/20 at 10/20 at 11/02 at 11/02 at 11/02 at 11/23 at 11/30 12/07 at 12/14 at 12/21	Miami t N.Y. Giants tals Jacksonville San Diego N.Y. Giants Stseason OPPONENT Kansas City t N.Y. Jets Miami t San Francisc t San Diego Denver St. Louis t Indianapolis Buffalo N.Y. Jets t Miami prittsburgh t Seattle t Oakland Arizona t Buffalo	4-4 3-3 774-74 4-4 3-3 2-2 9-9 1-1 1-1 1-1 5-5 5-2 2-2 0-0 2-2 2-2 6-6 1-1 1-1 1-7 7-7 5-5	100% 100% 100% 100% 100% 100% 100% 100%	0-0 3-3 3-3 21-24 1-2 0-0 0-0 0-1 1-2 F66 1-1 1-1 4-4 4-2 2-2 3-3 3-3 3-3 3-3 2-2 1-2 1-2 3-3 3-3 3-3 3-3 3-3 3-3 3-3 3-3 3-3 3	0 0 0 0 0 0 0 0 0 0 0 0 0 0 0 0 0 0 0	100% 50% 50% 100% 100% 100% 100% 100% 10	4 12 137 7 3 2 2 12 PIS 5 5 13 7 12 4 11 11 19 8 8 11 11 12 4 4 10 7 17 17	37,45,37 (35),35	12/11 at Wash 12/18 at Denv 12/24 Denv 10/101 Buffa 2011 Totals 02/105 M.Y. (2012 OPP 09/103 at Balti 09/30 at Buffa 10/104 at Seatt 11/11 Buffa 11/12 at Mian 12/10 at Jack	ver 5-5 mi 3-3 mi 3-3 mi 3-8 m	100% 100% 100% 100% 100% 100% 100% 100%	2-2 2-3 2-2 28-33 1-1 3-3 3-1 1-1 5-5 FG 2-2 4-5 3-3 1-3 1-1 3-3 2-2 2-1 1-1 3-3 3-1 2-2 2-3 3-3 3-3 3-3 3-3 3-3 3-3 3-3 3-3	0 1 1 0 0 1 0 0 0 1 0 0 1 0 0 1 0 0 1 0 0 0 0 0 0 0 0 0 0 0 0 1 0	100% 67% 100% 44.8% 100% 100% 100% 80% 100% 80% 100% 50% 67% 100% 50% 67% 100%	11 9 11 143 9 11 5 25 Prs 10 12 12 10 7 11 9 9 13 11 1 6 6 10 11	21,34 (51),45,42 47,20 20,35,24 29,35,24 25,31 46,34,51,53,42) 37,49,20 (49),(42),30 23,25,35,35 43,48 26 43,48,27 (36),31 (39) (49),43,32,20
12/23 at 2007 Tot 01/12 01/20 02/03 2007 Po: 2008 09/07 10/12 at 10/20 at 10/26 11/02 at 11/03 at 12/14 at 12/21 at 12/28 at 12/27 at 12/28 at 12/28 at 12/28 at 12/27 at 12/28 at 12/2	Miami t N.Y. Giants tals Jacksonville San Diego N.Y. Giants Stseason OPPONENT Kansas City t N.Y. Jets Miami t San Francisc t San Diego Denver St. Louis t Indianapolis Buffalo N.Y. Jets t Miami prittsburgh t Seattle t Oakland Arizona t Buffalo	4-4 3-3 774-74 4-4 3-3 2-2 9-9 1-1 1-1 0 3-3 1-1 5-5 5-5 2-2 0-0 2-2 2-2 6-6 1-1 1-7 7-7 5-5 1-1	100% 100% 100% 100% 100% 100% 100% 100%	0-0 3-3 3-3 21-24 1-2 0-0 0 0-0 1-2 F66 1-1 1-1 4-4 4-2 2-2 3-3 3-3 3-3 3-3 3-3 3-3 3-3 3-3 3	0 0 0 0 0 0 0 0 0 0 0 0 0 0 0 0 0 0 0	100% 87.5% 50% % 100% 100% 100% 100% 100% 100% 1	4 12 137 7 3 2 2 12 PTS 5 13 7 7 12 4 11 11 12 4 10 7 7 7 7 7	37,45,37 (35),35	12/11 at Wash 12/18 at Denv 12/24 benv 12/24 Balti 10/10 Buffa 2011 Totals 10/12 Balti 10/22 Balti 10/20 at Balti 10/31 at Balti 10/31 at Seat 10/31 at Seat 10/31 at Seat 11/11 Buffa 11/12 at N.Y. 12/10 at Mian 12/10 Hous 12/10 San I 12/13 at Jacks 12/33 at Jacks	ver 5-5 mi 3-3 mi 3-3 mi 3-8 mi 3-2 mi 3-1 m	100% 100% 100% 100% 100% 100% 100% 100%	2-2 2-3 2-2 28-33 1-1 3-3 1-1 5-5 F66 2-2 4-5 3-3 1-3 1-1 3-3 3-2 2-2 0-1 3-4 0-0 0-2 2-3 3-3 0-0	0 1 1 0 1 0 1 0 1 0 1 0 1 1 0 1 1 0 1	100% 67% 100% 4.8% 100% 100% 100% 80% 100% 80% 100% 50% 67% 100% 67% 100% 67%	11 9 11 143 9 11 5 25 25 25 10 12 12 10 7 11 9 9 13 11 7 7 11 6 6 10 11 4	21,34 (51),45,42 47,20 20,35,24 29 FGS (Missed) 25,31 46,34,515,34(2) 37,49,20 (49),427,30 23,25,35,35 43,48 26 43,48,27 (36),31 (39) (49),43,32,20 -32,41
12/23 at 2007 Tot 01/12 01/20 02/03 2007 Po: 2008 09/07 10/12 at 10/20 at 10/26 11/02 at 11/03 at 12/14 at 12/21 at 12/28 at 12/27 at 12/28 at 12/28 at 12/28 at 12/27 at 12/28 at 12/2	Miami t N.Y. Giants tals Jacksonville San Diego N.Y. Giants Stseason OPPONENT Kansas City t N.Y. Jets Miami t San Francisc t San Diego Denver St. Louis t Indianapolis Buffalo N.Y. Jets t Miami prittsburgh t Seattle t Oakland Arizona t Buffalo	4-4 3-3 774-74 4-4 3-3 2-2 9-9 1-1 1-1 0 3-3 1-1 5-5 5-5 2-2 0-0 2-2 2-2 6-6 1-1 1-7 7-7 5-5 1-1	100% 100% 100% 100% 100% 100% 100% 100%	0-0 3-3 3-3 21-24 1-2 0-0 0 0-0 1-2 F66 1-1 1-1 4-4 4-2 2-2 3-3 3-3 3-3 3-3 3-3 3-3 3-3 3-3 3	0 0 0 0 0 0 0 0 0 0 0 0 0 0 0 0 0 0 0	100% 87.5% 50% % 100% 100% 100% 100% 100% 100% 1	4 12 137 7 3 2 2 12 PTS 5 13 7 7 12 4 11 11 12 4 10 7 7 7 7 7	37,45,37 (35),35	12/11 at Wash 12/18 at Denv 12/24 Denv 10/101 Buffa 2011 Totals 02/105 M.Y. (2012 OPP 09/103 at Balti 09/30 at Buffa 10/104 at Seatt 11/11 Buffa 11/12 at Mian 12/10 at Jack	ver 5-5 mi 3-3 mi 3-3 mi 3-8 m	100% 100% 100% 100% 100% 100% 100% 100%	2-2 2-3 2-2 28-33 1-1 3-3 3-1 1-1 5-5 FG 2-2 4-5 3-3 1-3 1-1 3-3 2-2 2-1 1-1 3-3 3-1 2-2 2-3 3-3 3-3 3-3 3-3 3-3 3-3 3-3 3-3	0 1 1 0 1 0 1 0 1 0 1 0 1 1 0 1 1 0 1	100% 67% 100% 4.8% 100% 100% 100% 80% 100% 80% 100% 100% 67% 100% 67% 100% 67% 100%	11 9 11 143 9 11 5 25 Prs 10 12 12 10 7 11 9 9 13 11 1 6 6 10 11	21,34 (51),45,42 47,20 20,35,24 29 FGS (Missed) 25,31 46,34,515,34(2) 37,49,20 (49),427,30 23,25,35,35 43,48 26 43,48,27 (36),31 (39) (49),43,32,20 -32,41
12/23 at 22/29 at 22/29 at 2007 Tot 01/12 01/20 02/03 2007 Pos 2008 09/07 09/14 at 00/20 10/20 10/20 10/20 11/02 at 11/03 11/23 at 11/23 at 11/207 at 12/14 at 12/21 at 2008 Tot 2009	Miami t N.Y. Giants tals Jacksonville San Diego N.Y. Giants Stseason OPPONENT Kansas City t N.Y. Jets Miami t San Francisc t San Diego Denver St. Louis t Indianapolis Buffalo N.Y. Jets t Miami prittsburgh t Seattle t Oakland Arizona t Buffalo tals	4-4 3-3 74-74 4-4 3-3 2-2 9-9 2-2 1-1 1-1 1-5-5 2-2 2-2 2-2 2-2 6-6 1-1 1-1 7-7 5-5 1-1 40-40 XP	100% 100% 100% 100% 100% 100% 100% 100%	0-0 3-3 3-3 21-24 1-2 0-0 0-0 1-2 2-2 3-3 3-3 3-3 3-2 3-2 3-3 3-3 36-40 F66	0 0 0 0 0 0 0 0 0 0 0 0 0 0 0 0 0 0 0	100% 87.5% 50% 50% % 100% 100% 100% 100% 100% 67% 100% 67% 100% 67% 100% 8	4 12 137 7 7 3 2 2 12 12 PTS 5 13 7 12 4 4 11 11 11 9 8 8 11 12 4 4 10 7 7 17 7 7 148 PTS	737,45,37 (35),35	12/11 at Wash 12/18 at Denv 12/24 benv 12/24 Balti 10/10 Buffa 2011 Totals 10/12 Balti 10/22 Balti 10/20 at Balti 10/31 at Balti 10/31 at Seat 10/31 at Seat 10/31 at Seat 11/11 Buffa 11/12 at N.Y. 12/10 at Mian 12/10 Hous 12/10 San I 12/13 at Jacks 12/33 at Jacks	ver 5-5 mi 3-3 alol 5-5 5 5 5 5 5 5 5 5 5 5 5 5 5 5 5 5 5	100% 100% 100% 100% 100% 100% 100% 100%	2-2 2-3 2-2 28-33 1-1 3-3 1-1 5-5 F66 2-2 4-5 3-3 1-3 1-1 3-3 3-2 2-2 0-1 3-4 0-0 0-2 2-3 3-3 0-0	0 1 1 0 8 4 0 1 1 0 1 1 0 1 1 1 1 1 1 1 1 1 1 1 1	100% 67% 100% 4.8% 100% 100% 100% 80% 100% 80% 100% 50% 67% 100% 67% 100% 67%	11 9 11 143 9 11 5 25 25 25 10 12 12 10 7 11 9 9 13 11 7 7 11 6 6 10 11 4	21,34 (51),45,42 47,20 20,35,24 29 FGS (Missed) 25,31 46,34,515,34(2) 37,49,20 (49),427,30 23,25,35,35 43,48 26 43,48,27 (36),31 (39) (49),43,32,20 -32,41
12/23 at 2007 Tot 01/12 01/20 02/03 2007 Pos 2008 09/07 09/14 at 10/12 at 10/12 at 11/02 at 1	Miami t N.Y. Giants tals Jacksonville San Diego N.Y. Giants stseason OPPONENT Kansas City t N.Y. Jets Miami t San Francisc t San Diego Denver St. Louis t Indianapolis Buffalo N.Y. Jets t Miami Pittsburgh t Seattle t Oakland Arizona t Buffalo tals	4-4 3-3 74-74 4-4 4-3 3-3 2-2 9-9 2-2 1-1 1-1 5-5 2-2 0-0 2-2 2-2 2-6-6 1-1 1-1 1-7 7-7 5-5 1-1 40-40 XP 1-1 1-1 1-1 1-1 1-1 1-1 1-1 1-	100% 100% 100% 100% 100% 100% 100% 100%	0-0 0 3-3 3 21-24 1-2 0-0 0 0-0 1-2 1-2 1-2 1-2 1-2 1-2 1-2 1-2 1-2 1-2	0 0 0 0 0 0 0 0 0 0 0 0 0 0 0 0 0 0 0	100% 50% 50% 100% 100% 100% 100% 100% 10	4 12 137 7 7 3 2 12 12 Prs 5 13 7 7 12 4 4 11 11 11 12 4 10 7 7 7 148 Prs 7	7,45,37 (35),35 (35),35 (35),35 (37),37,28,27 (37,44 (35,40,49) (48),47 (31,40 (30,27,41 (29,35,25 (32,(49),37 42,31,47 30,30 29,(27) 38,35,24,30 33,(26),23	12/11 at Wash 12/18 at Denv 12/12 denv 11/10 Buffa 2011 Totals 02/105 M.Y. (2012 OPP 2012 OPP 2012 OPP 2013 at Balti 09/30 at Buffa 10/01 d at Seatt 11/11 Buffa 11/18 India 11/12 at St. Lc 11/11 Buffa 11/12 at M.Y. (12/10 at Mian 12/21 at Jack 12/10 Main 12/21 at Jack 12/21 bush	ver 5-5 mi 3-3 mi 3-3 mi 3-8 m	100% 100% 100% 100% 100% 100% 100% 100%	2-2 2-3 2-2 28-33 1-1 3-3 3-1 1-1 3-3 3-1 1-1 3-3 3-1 1-1 3-3 3-1 2-2 1-1 3-4 4-5 2-2 3-3 3-2 2-2 3-2 3	0 1 1 0 8 4 0 1 1 0 1 1 0 1 1 1 1 1 1 1 1 1 1 1 1	100% 67% 100% 1.8% 100% 100% 100% 100% 80% 100% 67% 100% 67% 100% 67% 100% 2.9% 100%	11 9 11 143 9 11 5 25 Prs 10 12 12 10 7 7 11 6 10 11 4 4 153 11	21,34 (51),45,42 47,20 29,35,24 29 F6s (Missed) 25,31 46,34,5153,42 37,49,20 (49),42),30 25,35,35 43,48 26 43,48,27 (30),31 (39) (49),43,32,20
12/23 at 2007 Tot 01/12 01/20 02/03 09/07 10/05/20 at 10/12 at 10/20 at 11/20 at 11/	Miami t N.Y. Giants tals Jacksonville San Diego N.Y. Giants stseason OPPONENT Kansas City t N.Y. Jets Miami t San Francis t San Diego Denver St. Louis t Indianapolis Buffalo N.Y. Jets t Miami Pittsburgh t Seattle t Oakland Arizona t Buffalo t Buffalo t N.Y. Jets	4-4 3-3 74-74 4-4 3-3 2-2 9-9 XP 2-2 2-1-1 1-1 1-1 5-5 2-2 0-0 2-2 2-2 2-2 2-2 2-2 1-1 1-1 1-1 1-1 1-1	100% 100% 100% 100% 100% 100% 100% 100%	0-0 0 3-3 3 21-24 1-2 0-0 0-0 0-0 1-2 F66 1-1 1-1 4-4 4-2 2-2 2-2 3-3 3-3 2-2 2-2 1-2 1-2 3-3 3-3 3-4 0-0 4-4 3-3 3-3 3-4 0-0 6-2 3-3 3-3 3-3 3-3 3-3 3-4 0-0 6-2 3-3 3-3 3-3 3-3 3-3 3-3 3-3 3-3 3-3 3	0 0 0 0 0 0 0 0 0 0 0 0 0 0 0 0 0 0 0	100% 50% 50% 100% 100% 100% 100% 50% 100% 67% 100% 67% 100% 67% 100% 67% 100% 67% 100%	4 12 137 7 7 3 2 2 12 Prs 5 13 7 7 12 4 4 11 11 12 4 4 10 7 7 7 148 Prs 7 9	37,45,37 (35),35 (35),35 (35),35 (37),37,28,27 (37,44 (35,40,49 (48),47 (31,40 (30,27,41 29,35,25 32,(49),37 42,31,47 30,30 29,(27) 50,42,27 38,35,24,30 33,(26),23	12/11 at Wash 12/18 at Denv 12/24 Denv 10/101 Buffa 2011 Totals 01/12 Baltin 01/12 Baltin 02/05 N.Y. 2011 Postseaso 2012 OPP 09/09 at Tenn 09/13 at Baltin 10/21 Arizo 10/14 at Seat 10/21 Buffa 11/18 India 11/12 at N.Y. 12/10 at Mian 12/10 Hous 12/10 San Hous 12/13 Mian 2012 Totals 01/13 Hous 01/101 Baltin 12/13 at Hous 12/10 Baltin 12/13 at Jack 12/13 Baltin 12/13 Baltin 14/13	ver 5-5 mi 3-3 mi 3-3 mi 3-3 mi 3-5 mi 3-5 mi 2-2 ci Giants 2-2 ci Giant	100% 100% 100% 100% 100% 100% 100% 100%	2-2 2-3 2-2 2-2 28-33 1-1 1 3-3 3 1-1 1 3-3 3 1-2 1-1 3-4 0-1 0-1 2-2 3-3 0-2 0-2 2-3 2-2 2-2 2-2 2-2 2-2 2-3 3 2-2 2-2	0 1 1 0 1 0 1 0 1 0 1 0 1 0 1 0 1 0 1 0	100% 67% 100% 4.8% 100% 100% 100% 100% 100% 100% 100% 100% 67% 100% 67% 100% 100%	11 9 11 143 9 11 5 25 12 12 12 12 10 7 7 11 6 10 11 14 4 153 11 7	21,34 (51),45,42 47,20 20,35,24 29 FGS (Missed) 25,31 46,34,51,53,42) 37,49,20 (49),(42),30 23 25,35,36 43,48 26 43,48,27 (30),31 (39) (49),43,32,20
12/23 at 22/29 at 22/29 at 2007 Tot 01/12 01/20 02/03 2007 Pos-2008 09/07 09/14 at 00/20 10/20 10/20 11/02 at 11/02 at 11/02 at 11/03 11/23 at 11/23 at 12/21 at 12/21 at 2008 Tot 2009 09/14 09/20 at 09/27 at 12/14 09/20 at 12/14 at 12/21 at 2008 Tot 2009 09/14 09/20 at 12/21 at 2008 Tot 2009 09/14 09/27 at 12/21 at 2008 Tot 2009 09/14 09/20 at 12/21 at 2008 Tot 2009 at	Miami t N.Y. Giants tals Jacksonville San Diego N.Y. Giants N.Y. Giants With Common Common Any. Giants With Common OPPOMENT Kansas City t N.Y. Jets Miami t San Francisc t San Diego Denver St. Louis t Indianapolis Buffalo t N.Y. Jets t Miami prittsburgh t Seattle t Oakland Arizona t Buffalo tals OPPOMENT Buffalo t N.Y. Jets Atlanta	4-4 3-3 74-74 4-4 4-3 3-2 2-2 9-9 	100% 100% 100% 100% 100% 100% 100% 100%	0-0 0 3-3 21-24 1-24 1-24 1-24 1-24 1-24 1-24 1-2	0 0 0 0 0 0 0 0 0 0 0 0 0 0 0 0 0 0 0	100% 887.5% 50% * 100% 100% 100% 100% 100% 100% 67% 100% 100% 100% 90.0%	4 12 137 7 3 2 12 12 PFS 5 13 7 7 12 4 11 11 12 4 10 7 7 148 PFS 7 9 14	7,45,37 (35),35	12/11 at Wash 12/18 at Denv 12/12 denv 11/10 Buffa 2011 Totals 02/105 M.Y. (2012 OPP 2012 OPP 2012 OPP 2013 at Balti 09/30 at Buffa 10/01 d at Seatt 11/11 Buffa 11/18 India 11/12 at St. Lc 11/11 Buffa 11/12 at M.Y. (12/10 at Mian 12/21 at Jack 12/10 Main 12/21 at Jack 12/21 bush	ver 5-5 mi 3-3 mi 3-3 mi 3-3 mi 3-5 mi 3-5 mi 2-2 ci Giants 2-2 ci Giant	100% 100% 100% 100% 100% 100% 100% 100%	2-2 2-3 2-2 28-33 1-1 3-3 3-1 1-1 3-3 3-1 1-1 3-3 3-1 1-1 3-3 3-1 2-2 1-1 3-4 4-5 2-2 3-3 3-2 2-2 3-2 3	0 1 1 0 1 0 1 0 1 0 1 0 1 0 1 0 1 0 1 0	100% 67% 100% 1.8% 100% 100% 100% 100% 80% 100% 67% 100% 67% 100% 67% 100% 2.9% 100%	11 9 11 143 9 11 5 25 Prs 10 12 12 10 7 7 11 6 10 11 4 4 153 11	21,34 (51),45,42 47,20 29,35,24 29 F6s (Missed) 25,31 46,34,5153,(42) 37,49,20 (49),(42),30 25,35,35 43,48 26 43,48,27 (30),31 (39) (49),43,32,20
12/23 at 2007 Tot 01/12 01/20 02/03 2007 Pos 2008 09/07 09/14 at 10/12 at 10/12 at 11/02 at 11/02 at 11/02 at 11/03 at 11/21 12/14 at 12/21 at 12/21 at 12/21 at 12/21 at 12/21 at 12/21 at 12/28 at 12/21 at 12/29 09/27 09/20 at 09/27 10/04	Miami t N.Y. Giants tals Jacksonville San Diego N.Y. Giants Stseason OPPONENT Kansas City t N.Y. Jets Miami t San Francisc t San Diego Denver St. Louis t Indianapolis Buffalo N.Y. Jets t Miami Pittsburg t Oakland Arizona t Buffalo tals OPPONENT Buffalo t N.Y. Jets Atlanta Baltimore	4-4 3-3 74-74 4-4 4-3 3-2 9-9 XP 2-2 1-1 1-1 5-5 2-2 0-0 0-2 2-2 2-2 2-2 2-2 2-6-6 1-1 1-1 1-7 7-7 5-5 1-1 1-1 0-3 1-1 1-1 1-7 7-7 1-1 1-1 1-1 1-1	100% 100% 100% 100% 100% 100% 100% 100%	0-0 0-3 3 21-24 1-2 1-2 1-2 1-2 1-2 1-2 1-2 1-2 1-2 1-2	0 0 0 0 0 0 0 0 0 0 0 0 0 0 0 0 0 0 0	100% 50% 50% % 100% 100% 100% 100% 100% 67% 100% 67% 90.0% % 67% 100%	4 12 137 7 3 2 12 12 Prs 5 13 7 7 12 2 4 11 11 12 4 10 7 7 148 Prs 7 9 14 9	7,45,37 (35),35 (35),35 (35),35 (35),35 (37),37,28,27 (37,44 (31,40 (48),47 (31,40 (30,27,41 (29,35,25 (32,(49),37 42,31,47 30,30 (29,(27) 38,35,24,30 (33,(26),23 (41),20,28 (45,25,29 21,32,22,33 32,33	12/11 at Wash 12/18 at Denv 12/24 Denv 10/101 Buffa 2011 Totals 01/12 Baltin 01/12 Baltin 02/05 N.Y. 2011 Postseaso 2012 OPP 09/09 at Tenn 09/13 at Baltin 10/21 Arizo 10/14 at Seat 10/21 Buffa 11/18 India 11/12 at N.Y. 12/10 at Mian 12/10 Hous 12/10 San Hous 12/13 Mian 2012 Totals 01/13 Hous 01/101 Baltin 12/13 at Hous 12/10 Baltin 12/13 at Jack 12/13 Baltin 12/13 Baltin 14/13	ver 5-5 mi 3-3 mi 3-3 mi 3-3 mi 3-5 mi 3-5 mi 2-2 ci Giants 2-2 ci Giant	100% 100% 100% 100% 100% 100% 100% 100%	2-2 2-3 2-2 2-2 28-33 1-1 1 3-3 3 1-1 1 3-3 3 1-2 1-1 3-4 0-1 0-1 2-2 3-3 0-2 0-2 2-3 2-2 2-2 2-2 2-2 2-2 2-3 3 2-2 2-2	0 1 1 0 1 0 1 0 1 0 1 0 1 0 1 0 1 0 1 0	100% 67% 100% 4.8% 100% 100% 100% 100% 100% 100% 100% 100% 67% 100% 67% 100% 100%	11 9 11 143 9 11 5 25 12 12 12 12 10 7 7 11 6 10 11 14 4 153 11 7	21,34 (51),45,42 47,20 29,35,24 29 F6s (Missed) 25,31 46,34,5153,(42) 37,49,20 (49),(42),30 25,35,35 43,48 26 43,48,27 (30),31 (39) (49),43,32,20
12/23 at 22/29 at 22/29 at 2007 Tot 01/12 01/20 02/03 2007 Pos-2008 09/07 09/14 at 00/20 10/20 10/20 11/02 at 11/02 at 11/02 at 11/03 11/23 at 11/23 at 12/21 at 12/21 at 2008 Tot 2009 09/14 09/20 at 09/27 at 12/14 09/20 at 12/14 at 12/21 at 2008 Tot 2009 09/14 09/20 at 12/21 at 2008 Tot 2009 09/14 09/27 at 12/21 at 2008 Tot 2009 09/14 09/20 at 12/21 at 2008 Tot 2009 at	Miami t N.Y. Giants tals Jacksonville San Diego N.Y. Giants Stseason OPPONENT Kansas City t N.Y. Jets Miami t San Francisc t San Diego Denver St. Louis t Indianapolis Buffalo N.Y. Jets t Miami Pittsburg t Oakland Arizona t Buffalo tals OPPONENT Buffalo t N.Y. Jets Atlanta	4-4 3-3 74-74 4-4 4-3 3-2 2-2 9-9 	100% 100% 100% 100% 100% 100% 100% 100%	0-0 0 3-3 21-24 1-24 1-24 1-24 1-24 1-24 1-24 1-2	0 0 0 0 0 0 0 0 0 0 0 0 0 0 0 0 0 0 0	100% 887.5% 50% * 100% 100% 100% 100% 100% 100% 67% 100% 100% 100% 90.0%	4 12 137 7 3 2 12 12 PFS 5 13 7 7 12 4 11 11 12 4 10 7 7 148 PFS 7 9 14	7,45,37 (35),35	12/11 at Wash 12/18 at Denv 12/24 Denv 10/101 Buffa 2011 Totals 01/12 Baltin 01/12 Baltin 02/05 N.Y. 2011 Postseaso 2012 OPP 09/09 at Tenn 09/13 at Baltin 10/21 Arizo 10/14 at Seat 10/21 Buffa 11/18 India 11/12 at N.Y. 12/10 at Mian 12/10 Hous 12/10 San Hous 12/13 Mian 2012 Totals 01/13 Hous 01/101 Baltin 12/13 at Hous 12/10 Baltin 12/13 at Jack 12/13 Baltin 12/13 Baltin 14/13	ver 5-5 mi 3-3 mi 3-3 mi 3-3 mi 3-5 mi 3-5 mi 2-2 ci Giants 2-2 ci Giant	100% 100% 100% 100% 100% 100% 100% 100%	2-2 2-3 2-2 2-2 28-33 1-1 1 3-3 3 1-1 1 3-3 3 1-2 1-1 3-4 0-1 0-1 2-2 3-3 0-2 0-2 2-3 2-2 2-2 2-2 2-2 2-2 2-3 3 2-2 2-2	0 1 1 0 1 0 1 0 1 0 1 0 1 0 1 0 1 0 1 0	100% 67% 100% 4.8% 100% 100% 100% 100% 100% 100% 100% 100% 67% 100% 67% 100% 100%	11 9 11 143 9 11 5 25 12 12 12 12 10 7 7 11 6 10 11 14 4 153 11 7	21,34 (51),45,42 47,20 29,35,24 29 F6s (Missed) 25,31 46,34,5153,(42) 37,49,20 (49),(42),30 25,35,35 43,48 26 43,48,27 (30),31 (39) (49),43,32,20
12/23 at 2007 Tot 01/12 01/20 02/03 2007 Pos 2008 09/07 09/14 at 10/12 at 10/12 at 11/02 at 11/02 at 11/02 at 11/03 at 11/21 12/14 at 12/21 at 12/21 at 12/21 at 12/21 at 12/21 at 12/21 at 12/28 at 12/21 at 12/29 09/27 09/20 at 09/27 10/04	Miami t N.Y. Giants tals Jacksonville San Diego N.Y. Giants Stseason OPPONENT Kansas City t N.Y. Jets Miami t San Francisc t San Diego Denver St. Louis t Indianapolis Buffalo N.Y. Jets t Miami Pittsburg t Oakland Arizona t Buffalo tals OPPONENT Buffalo t N.Y. Jets Atlanta Baltimore	4-4 3-3 74-74 4-4 4-3 3-2 9-9 XP 2-2 1-1 1-1 5-5 2-2 0-0 0-2 2-2 2-2 2-2 2-2 2-6-6 1-1 1-1 1-7 7-7 5-5 1-1 1-1 0-3 1-1 1-1 1-7 7-7 1-1 1-1 1-1 1-1	100% 100% 100% 100% 100% 100% 100% 100%	0-0 0-3 3 21-24 1-2 1-2 1-2 1-2 1-2 1-2 1-2 1-2 1-2 1-2	0 0 0 0 0 0 0 0 0 0 0 0 0 0 0 0 0 0 0	100% 50% 50% % 100% 100% 100% 100% 100% 67% 100% 67% 90.0% % 67% 100%	4 12 137 7 3 2 12 12 Prs 5 13 7 7 12 2 4 11 11 12 4 10 7 7 148 Prs 7 9 14 9	37,45,37 (35),35	12/11 at Wash 12/18 at Denv 12/24 Denv 10/101 Buffa 2011 Totals 01/12 Baltin 01/12 Baltin 02/05 N.Y. 2011 Postseaso 2012 OPP 09/09 at Tenn 09/13 at Baltin 10/21 Arizo 10/14 at Seat 10/21 Buffa 11/18 India 11/12 at N.Y. 12/10 at Mian 12/10 Hous 12/10 San Hous 12/13 Mian 2012 Totals 01/13 Hous 01/101 Baltin 12/13 at Hous 12/10 Baltin 12/13 at Jack 12/13 Baltin 12/13 Baltin 14/13	ver 5-5 mi 3-3 mi 3-3 mi 3-3 mi 3-5 mi 3-5 mi 2-2 ci Giants 2-2 ci Giant	100% 100% 100% 100% 100% 100% 100% 100%	2-2 2-3 2-2 2-2 28-33 1-1 1 3-3 3 1-1 1 3-3 3 1-2 1-1 3-4 0-1 0-1 2-2 3-3 0-2 0-2 2-3 2-2 2-2 2-2 2-2 2-2 2-3 3 2-2 2-2	0 1 1 0 1 0 1 0 1 0 1 0 1 0 1 0 1 0 1 0	100% 67% 100% 4.8% 100% 100% 100% 100% 100% 100% 100% 100% 67% 100% 67% 100% 100%	11 9 11 143 9 11 5 25 12 12 12 12 10 7 7 11 6 10 11 14 4 153 11 7	21,34 (51),45,42 47,20 29,35,24 29 F6s (Missed) 25,31 46,34,5153,(42) 37,49,20 (49),(42),30 25,35,35 43,48 26 43,48,27 (30),31 (39) (49),43,32,20
12/23 at 22/29 at 2007 Tot 01/12 01/20 02/03 2007 Pos-2008 09/07 09/14 at 09/21 10/25 at 10/22 at 10/26 11/02 at 11/02 at 11/03 at 12/14 at 12/21 at 2008 Tot 20/20 at 09/27 09/14 09/20 at 09/27 10/04 10/11 at 10/18	Miami t N.Y. Giants tals Jacksonville San Diego N.Y. Giants N.Y. Giants With Common Common Any. Giants OPPONENT Kansas City t N.Y. Jets Miami t San Francisc t San Diego Denver St. Louis t Indianapolis Buffalo N.Y. Jets t Miami Pittsburgh t Seattle t Oakland Arizona t Buffalo tals OPPONENT Buffalo t N.Y. Jets tAltanta Baltimore t Denver	4-4 3-3 74-74 4-4 4-3 3-2 2-2 9-9 XP 2-2 1-1 1-1 1-5 5-5 2-2 2-0 0-0 2-2 2-2 2-2 1-1 1-1 1-1 1-7 7-7 5-5 1-1 1-1 40-40 XP 1-1 1-1 1-1 1-1 1-1 1-1 1-1 1-	100% 100% 100% 100% 100% 100% 100% 100%	0-0 (3-3 a) 21-24 (1-2 (1-2 (1-2 (1-2 (1-2 (1-2 (1-2 (1-2	0 0 0 0 0 0 0 0 0 0 0 0 0 0 0 0 0 0 0	100% 87.5% 50% 50% 100% 100% 100% 100% 100% 100%	4 12 137 7 7 3 2 12 12 Prs 5 13 7 7 12 4 4 11 11 12 4 10 7 7 148 Prs 7 9 14 9 5 5 11	7,45,37 (35),35 (35),35 (35),35 (35),35 (37),37,28,27 (37,44 (31,40 (48),47 (31,40 (30,27,41 (29,35,25 (32,(49),37 42,31,47 30,30 (29,(27) 38,35,24,30 (33,(26),23 (41),20,28 (45,25,29 21,32,22,33 32,33	12/11 at Wash 12/18 at Denv 12/24 Denv 10/101 Buffa 2011 Totals 01/12 Baltin 01/12 Baltin 02/05 N.Y. 2011 Postseaso 2012 OPP 09/09 at Tenn 09/13 at Baltin 10/21 Arizo 10/14 at Seat 10/21 Buffa 11/18 India 11/12 at N.Y. 12/10 at Mian 12/10 Hous 12/10 San Hous 12/13 Mian 2012 Totals 01/13 Hous 01/101 Baltin 12/13 at Hous 12/10 Baltin 12/13 at Jack 12/13 Baltin 12/13 Baltin 14/13	ver 5-5 mi 3-3 mi 3-3 mi 3-3 mi 3-5 mi 3-5 mi 2-2 ci Giants 2-2 ci Giant	100% 100% 100% 100% 100% 100% 100% 100%	2-2 2-3 2-2 2-2 28-33 1-1 1 3-3 3 1-1 1 3-3 3 1-2 1-1 3-4 0-1 0-1 2-2 3-3 0-2 0-2 2-3 2-2 2-2 2-2 2-2 2-2 2-3 3 2-2 2-2	0 1 1 0 1 0 1 0 1 0 1 0 1 0 1 0 1 0 1 0	100% 67% 100% 4.8% 100% 100% 100% 100% 100% 100% 100% 100% 67% 100% 67% 100% 100%	11 9 11 143 9 11 5 25 12 12 12 12 10 7 7 11 6 10 11 14 4 153 11 7	21,34 (51),45,42 47,20 29,35,24 29 F6s (Missed) 25,31 46,34,5153,(42) 37,49,20 (49),(42),30 25,35,35 43,48 26 43,48,27 (30),31 (39) (49),43,32,20
12/23 at 22/29 at 2007 Tot 01/12 01/20 02/03 2007 Pos-2008 09/07 09/14 at 09/21 10/25 at 10/22 at 10/26 11/02 at 11/02 at 11/03 at 12/14 at 12/21 at 2008 Tot 20/20 at 09/27 09/14 09/20 at 09/27 10/04 10/11 at 10/18	Miami t N.Y. Giants tals Jacksonville San Diego N.Y. Giants stseason OPPONENT Kansas City t N.Y. Jets Miami t San Diego Denver St. Louis t San Diego Denver St. Louis t Indianapolis Buffalo N.Y. Jets t Miami Pittsburgh t Seattle t Oakland Arizona t Buffalo t M.Y. Jets Atlanta	4-4 3-3 74-74 4-4 3-3 2-2 9-9 XP 2-2 2-2 1-1 1-1 1-1 5-5 2-2 2-2 6-6 6-1 1-1 1-7-7 5-5 1-1 40-40 XP 1-1 1-0 0-2 2-2 3-3 3-2 2-2 8-8 8-8	100% 100% 100% 100% 100% 100% 100% 100%	0-0 0 3-3 3 21-24 1-2 1-2 1-2 1-2 1-2 1-2 1-2 1-2 1-2 1-2	0 0 0 0 0 0 0 0 0 0 0 0 0 0 0 0 0 0 0	100% 87.5% 50% 50% 100% 100% 100% 100% 100% 100%	4 12 137 7 3 2 12 12 Prs 5 13 7 7 12 4 4 11 11 12 4 4 10 7 7 17 148 Prs 7 9 14 9 5	37,45,37 (35),35	12/11 at Wash 12/18 at Denv 12/24 Denv 10/101 Buffa 2011 Totals 01/12 Baltin 01/12 Baltin 02/05 N.Y. 2011 Postseaso 2012 OPP 09/09 at Tenn 09/13 at Baltin 10/21 Arizo 10/14 at Seat 10/21 Buffa 11/18 India 11/12 at N.Y. 12/10 at Mian 12/10 Hous 12/10 San Hous 12/13 Mian 2012 Totals 01/13 Hous 01/101 Baltin 12/13 at Hous 12/10 Baltin 12/13 at Jack 12/13 Baltin 12/13 Baltin 14/13	ver 5-5 mi 3-3 mi 3-3 mi 3-3 mi 3-5 mi 3-5 mi 2-2 ci Giants 2-2 ci Giant	100% 100% 100% 100% 100% 100% 100% 100%	2-2 2-3 2-2 2-2 28-33 1-1 1 3-3 3 1-1 1 3-3 3 1-2 1-1 3-4 0-1 0-1 2-2 3-3 0-2 0-2 2-3 2-2 2-2 2-2 2-2 2-2 2-3 3 2-2 2-2	0 1 1 0 1 0 1 0 1 0 1 0 1 0 1 0 1 0 1 0	100% 67% 100% 4.8% 100% 100% 100% 100% 100% 100% 100% 100% 67% 100% 67% 100% 100%	11 9 11 143 9 11 5 25 12 12 12 12 10 7 7 11 6 10 11 14 4 153 11 7	21,34 (51),45,42 47,20 29,35,24 29 F6s (Missed) 25,31 46,34,5153,42 37,49,20 (49),42),30 25,35,35 43,48 26 43,48,27 (30),31 (39) (49),43,32,20

GOSTKOWSKI'S CAREER **GAME-BY-GAME** (CONT.)

2013 09/08																	-		
		OPPONENT	XP	%	FG		%	PTS	FGs (Missed)	2016		OPPONENT	ХP	%		BLK	%	PTS	FGs (Missed)
	at		2-2	100%	3-3	0	100%	11	48,33,35		at	Arizona	2-2	100%	3-3	0	100%	11 7	47,53,32
9/12		N.Y. Jets	1-1	100%	2-3	-	67%	7	21,30,(43)	09/18		Miami	4-4	100%	1-2	-	50%	-	34,(39)
)9/22)9/29	at	Tampa Bay Atlanta	2-2 3-3	100% 100%	3-3 3-3	0	100%	11 12	53,46,33 48.22.49	09/22 10/02		Houston Buffalo	3-3 0-0	100%	2-2 0-1	0	100%	9	24,25 (48)
0/06	at	Cincinnati	0-0	N/A	3-3 2-2	0	100%	6	40,22,49		at	Cleveland	4-4	100%	1-2	0	50%	7	(50),31
10/00	αι	New Orleans		100%	3-3	0	100%	12	35,54,23	10/05	αι	Cincinnati	3-4	75%	2-2	0	100%	9	46,31
10/13	at I	V.Y. Jets	3-3	100%	2-2	0	100%	9	39,44		at	Pittsburgh	3-4	75%	0-0	0	10070	3	40,31
10/27	ati	Miami	3-3	100%	2-2	0	100%	9	34,48		at at	Buffalo	5-5	100%	2-2	0	100%	11	51.32
1/03		Pittsburgh	7-7	100%	2-2	0	100%	13	20,32	11/13	ut	Seattle	3-3	100%	1-1	0	100%	6	30
1/18	at	Carolina	2-2	100%	2-2	0	100%	8	42.26		at	San Francisco		75%	1-1	0	100%	6	38
11/24	ut	Denver	4-4	100%	2-2	0	100%	10	31,31		at	N.Y. Jets	1-1	100%	3-4	0	75%	10	28,(39),29,41
12/01	at	Houston	4-4	100%	2-3	0	67%	10	(55),53,53	12/04	uı	Los Angeles	2-2	100%	4-4	0	100%	14	28,48,45,45
12/08	uı	Cleveland	1-1	100%	2-2	0	100%	7	33,50	12/12		Baltimore	4-4	100%	0-0	0		4	
12/15	at	Miami	2-2	100%	2-3	0	67%	8	22,(48),23		at	Denver	1-1	100%	3-3	0	100%	10	45,40,21
12/22	at	Baltimore	5-5	100%	2-2	0	100%	11	45,42	12/24		N.Y. Jets	5-5	100%	2-2	0	100%	11	29,22
12/29		Buffalo	2-2	100%	4-4	0	100%	14	43,35,29,35	01/01 a	at	Miami	3-3	100%	2-3	0	100%	9	40,26,(52)
2013 1	Tota		44-44	100%	38-41	0	92.7	158		2016 To	otal	s	46-49	93.9%	27-32	0	84.4%	127	., .,(. ,
01/11		Indianapolis	5-5	100%	0-0	0	N/A	5		01/14		Houston	4-4	100%	2-2	0	100%	10	19,43
01/19	at	Denver	1-1	100%	1-1	0	100%	4	47	01/22		Pittsburgh	3-4	75%	3-3	0	100%	12	31,47,26
2013 I	Post	season	6-6	100%	1-1	0	100%	9		02/05		Atlanta	0-1	0%	2-2	0	100%	6	41,33
	_									2016 Pc	osts	season	7-9	77.8%	7-7	0	100%	28	
2014		OPPONENT	XP	%	FG		%	PTS	FGs (Missed)		_								
09/07	at	Miami	2-2	100%	2-2	0	100%	8	45,47	2017		OPPONENT	ХP	%	FG	BLK	%	PTS	FGs (Missed)
09/14	at	Minnesota	3-3	100%	3-3	0	100%	12	48,47,27	09/07		Kansas City	3-3	100%	2-2	0	100%	9	25,32
09/21		Oakland	1-1	100%	3-3	0	100%	10	21,20,36		at	New Orleans	3-4	75%	3-3	0	100%	12	28,24,27
09/29	at	Kansas City	2-2	100%	0-0	0	N/A	2		09/24		Houston	4-4	100%	0-0	0		4	
10/05		Cincinnati	4-4	100%	5-5	0	100%	19	48,19,23,47,35	10/01		Carolina	3-3	100%	3-3	0	100%	12	41,35,58
	at	Buffalo	4-4	100%	3-4	0	75%	13	(36),42,53,40		at	Tampa Bay	1-1	100%	4-4 1-2	0	100%	13	27,23,45,48
10/16		N.Y. Jets	3-3	100%	2-2	0	100%	9	39,36		at	N.Y. Jets	3-3	100% 100%	3-3	0	50% 100%	6 11	(47),28
10/26		Chicago	6-6	100%	3-3	0	100%	15	23,27,39	10/22		Atlanta	2-2			-			29,21,38
11/02		Denver	4-4	100%	3-3	0	100%	13	49,29,45	10/29 11/12 a	at	L.A. Chargers Denver	1-1 5-5	100% 100%	4-6 2-2	0	67% 100%	11	25,36,(43),43,(43), 6 25,28
11/16	at	Indianapolis		100%	0-0	0	N/A	6	25.42		at at	Oakland	3-3	100%	4-4	0	100%	15	62,51,40,29
11/23		Detroit	4-4	100%	2-2	0	100%	10	35,43	11/26	αι	Miami	5-5	100%	0-0	0	100 /0	5	02,31,40,23
11/30	at	Green Bay	3-3	100%	0-1	0	100%	3	(47)		at	Buffalo	2-2	100%	3-3	0	100%	8	50,31,39
12/07 12/14	at	San Diego Miami	2-2 5-5	100% 100%	3-3 2-2	0	100%	11 11	22,22,38 35.36		at at	Miami	2-2	100%	2-2	0	100%	8	46,33
12/14	at	N.Y. Jets	2-2	100%	1-1	0	100%	5	24		at	Pittsburgh	1-2	50%	2-2	0	100%	7	32,46
12/21	αι	Buffalo	0-0	100 /0	3-3	0	100%	9	24,44,35	12/24	ut	Buffalo	4-4	100%	3-3	0	100%	13	21,40,34
12/28 2014 1	Total		51-51	100%	35-37	•	94.6%	156	24,44,33	12/31		N.Y. Jets	3-3	100%	1-1	0	100%	6	21, 10,01
01/10	IUla	Baltimore	5-5	100%	0-0	0	N/A	5		2017 To	tal		45-47	95.7	37-40	0	92.5	156	
01/18			3 3		1-1		100.0%	9	21	01/13		Tennessee	5-5	100%	0-1	0	0%		(53)
			6-6	100%					21			1 1 20	3-3		1-1			3	
		Indianapolis Seattle		100%			N/A	4		01/21		Jacksonville		100%	1-1	0	100%	5 6	31
	Post	Seattle season	6-6 4-4 15-15	100% 100% 100 %	0-0 1-1	0	N/A 100.0%	4 18	-	01/21 02/04		Philadelphia	3-4	75%	2-3	0	67%	6 9	31 26,(26),45)
2014 I	Post	Seattle	4-4 15-15	100% 100 %	0-0	0 0 1	100.0%	18	-		osts	Philadelphia						6	
2014 I 2015	Post	Seattle season OPPONENT	4-4 15-15 <i>XP</i>	100% 100 %	0-0 1-1	0 01 BLK		18 PTS	FGs (Missed)	02/04 2017 P d	osts	Philadelphia season	3-4 11-12	75% 91.7	2-3 3-5	0 0	67% 60 %	6 9 20	26,(26),45)
2014 I 2015 09/10		Seattle season OPPONENT Pittsburgh	4-4 15-15 <i>XP</i> 4-4	100% 100% % 100%	0-0 1-1 <i>FG</i> 0-0	0 01 BLK 0	% 	18 <i>PTS</i> 4	-	02/04 2017 P d	osts	Philadelphia season OPPONENT	3-4 11-12 <i>XP</i>	75% 91.7 %	2-3 3-5	0 0	67% 60%	6 9 20 <i>PTS</i>	26,(26),45) FGs (Missed)
2014 I 2015 09/10 09/20		Seattle season OPPONENT Pittsburgh Buffalo	4-4 15-15 <i>XP</i> 4-4 4-4	100% 100% % 100% 100%	0-0 1-1 <i>FG</i> 0-0 4-4	0 01 BLK 0 0	% 100%	18 PTS 4 16	46,21,50,25	02/04 2017 Po 2018 09/09		Philadelphia season OPPONENT Houston	3-4 11-12 XP 3-3	75% 91.7 % 100%	2-3 3-5 FG 2-2	0 0 BLK 0	67% 60% % 100%	6 9 20 <i>PTS</i> 9	26,(26),45) FGs (Missed) 39, 35
2014 I 2015 09/10 09/20 09/27	at	Seattle season OPPONENT Pittsburgh Buffalo Jacksonville	4-4 15-15 XP 4-4 4-4 6-6	100% 100% % 100% 100% 100%	0-0 1-1 FG 0-0 4-4 3-3	0 01 BLK 0 0 0	% 100% 100%	18 PTS 4 16 15	46,21,50,25 46,20,46	02/04 2017 Po 2018 09/09 09/16	at	Philadelphia season OPPONENT Houston Jacksonville	3-4 11-12 <i>XP</i> 3-3 2-2	75% 91.7 % 100% 100%	2-3 3-5 FG 2-2 2-3	0 0 BLK 0 0	67% 60% % 100% 67%	6 9 20 <i>PTS</i> 9 8	26,(26),45) FGs (Missed) 39, 35 (54),29,46
2014 I 2015 09/10 09/20 09/27 10/11	at at	Seattle season OPPONENT Pittsburgh Buffalo Jacksonville Dallas	4-4 15-15 XP 4-4 4-4 6-6 3-3	100% 100% % 100% 100% 100% 100%	0-0 1-1 <i>FG</i> 0-0 4-4 3-3 3-3	0 01 BLK 0 0 0	% 100% 100% 100%	18 PTS 4 16 15 12	46,21,50,25 46,20,46 49,57,34	02/04 2017 Po 2018 09/09 09/16 a 09/23 a		Philadelphia season OPPONENT Houston Jacksonville Detroit	3-4 11-12 <i>XP</i> 3-3 2-2 1-1	75% 91.7 % 100% 100% 100%	2-3 3-5 FG 2-2 2-3 1-1	0 0 BLK 0 0 0	67% 60% % 100% 67% 100%	6 9 20 PTS 9 8 4	26,(26),45) FGs (Missed) 39,35 (54),29,46 36
2015 09/10 09/20 09/27 10/11 10/18	at	Seattle season OPPONENT Pittsburgh Buffalo Jacksonville Dallas Indianapolis	4-4 15-15 XP 4-4 4-4 6-6 3-3 4-4	100% 100% % 100% 100% 100% 100%	0-0 1-1 FG 0-0 4-4 3-3 3-3 2-2	0 01 BLK 0 0 0 0	% 100% 100% 100% 100%	18 PTS 4 16 15 12 10	46,21,50,25 46,20,46 49,57,34 40,35	2017 Po 2017 Po 2018 09/09 09/16 a 09/23 a 09/30	at	Philadelphia season OPPONENT Houston Jacksonville Detroit Miami	3-4 11-12 XP 3-3 2-2 1-1 5-5	75% 91.7 % 100% 100% 100% 100%	2-3 3-5 FG 2-2 2-3 1-1 1-1	0 0 BLK 0 0 0	67% 60% % 100% 67% 100% 100%	6 9 20 PTS 9 8 4 8	26,(26),45) FGs (Missed) 39, 35 (54),29,46 36 20
2014 I 2015 09/10 09/20 09/27 10/11 10/18 10/25	at at	Seattle season OPPONENT Pittsburgh Buffalo Jacksonville Dallas Indianapolis N.Y. Jets	4-4 15-15 XP 4-4 4-4 6-6 3-3 4-4 3-3	100% 100% % 100% 100% 100% 100% 100%	0-0 1-1 FG 0-0 4-4 3-3 3-3 2-2 3-3	0 01 BLK 0 0 0 0	% 100% 100% 100% 100% 100%	18 PTS 4 16 15 12 10 12	46,21,50,25 46,20,46 49,57,34 40,35 38,46,24	02/04 2017 Po 2018 09/09 09/16 a 09/23 a 09/30 10/04	at	Philadelphia season OPPONENT Houston Jacksonville Detroit Miami Indianapolis	3-4 11-12 XP 3-3 2-2 1-1 5-5 5-5	75% 91.7 % 100% 100% 100% 100% 100%	2-3 3-5 F6 2-2 2-3 1-1 1-1	0 0 BLK 0 0 0 0	67% 60% % 100% 67% 100% 100%	6 9 20 PTS 9 8 4 8	26,(26),45) FGs (Missed) 39, 35 (54),29,46 36 20 45
2014 I 2015 09/10 09/20 09/27 10/11 10/18 10/25 10/29	at at	Seattle season OPPONENT Pittsburgh Buffalo Jacksonville Dallas Indianapolis N.Y. Jets Miami	4-4 15-15 XP 4-4 4-4 6-6 3-3 4-4 3-3 4-4	100% 100% % 100% 100% 100% 100% 100% 10	0-0 1-1 FG 0-0 4-4 3-3 3-3 2-2 3-3 2-2	0 01 BLK 0 0 0 0 0	% 100% 100% 100% 100% 100% 100%	18 PTS 4 16 15 12 10 12 10	46,21,50,25 46,20,46 49,57,34 40,35 38,46,24 52,36	02/04 2017 Po 2018 09/09 09/16 a 09/23 a 09/30 10/04 10/14	at at	Philadelphia season OPPONENT Houston Jacksonville Detroit Miami Indianapolis Kansas City	3-4 11-12 XP 3-3 2-2 1-1 5-5 5-5 4-4	75% 91.7 % 100% 100% 100% 100% 100%	2-3 3-5 FG 2-2 2-3 1-1 1-1 1-1 5-5	0 0 BLK 0 0 0 0 0	67% 60% % 100% 67% 100% 100% 100%	6 9 20 PTS 9 8 4 8 8 19	26,(26),45) FGs (Missed) 39, 35 (54),29,46 36 20 45 48,24,39,50,28
2014 I 2015 09/10 09/20 09/27 10/11 10/18 10/25 10/29 11/08	at at at	Seattle season OPPONENT Pittsburgh Buffalo Jacksonville Dallas Indianapolis N.Y. Jets Miami Washington	4-4 15-15 XP 4-4 4-4 6-6 3-3 4-4 3-3 4-4 3-3	100% 100% 100% 100% 100% 100% 100% 100%	0-0 1-1 FG 0-0 4-4 3-3 3-3 2-2 3-3 2-2 2-2	0 01 BLK 0 0 0 0 0 0	% 100% 100% 100% 100% 100% 100% 100%	18 PTS 4 16 15 12 10 12 10 9	46,21,50,25 46,20,46 49,57,34 40,35 38,46,24 52,36 21,21	02/04 2017 Po 2018 09/09 09/16 a 09/23 a 09/30 10/04 10/14 10/21 a	at at	Philadelphia season OPPONENT Houston Jacksonville Detroit Miami Indianapolis Kansas City Chicago	3-4 11-12 XP 3-3 2-2 1-1 5-5 5-5 4-4 5-5	75% 91.7 % 100% 100% 100% 100% 100% 100%	2-3 3-5 FG 2-2 2-3 1-1 1-1 5-5 1-1	0 0 BLK 0 0 0 0 0 0	67% 60% % 100% 67% 100% 100% 100%	6 9 20 PTS 9 8 4 8 8 19	26,(26),45) F6s (Missed) 39, 35 (54),29,46 36 20 45 48,24,39,50,28 29
2014 I 2015 09/10 09/20 09/27 10/11 10/18 10/25 10/29 11/08 11/15	at at	Seattle season OPPONENT Pittsburgh Buffalo Jacksonville Dallas Indianapolis N.Y. Jets Miami Washington N.Y. Giants	4-4 15-15 XP 4-4 4-4 6-6 3-3 4-4 3-3 4-4 3-3 3-3	100% 100% 100% 100% 100% 100% 100% 100%	0-0 1-1 FG 0-0 4-4 3-3 3-3 2-2 3-3 2-2 2-2 2-2	0 01 BLK 0 0 0 0 0 0	100.0% % 100% 100% 100% 100% 100% 100% 100%	18 PTS 4 16 15 12 10 12 10 9 9	46,21,50,25 46,20,46 49,57,34 40,35 38,46,24 52,36 21,21 31,54	02/04 2017 Po 2018 09/09 09/16 a 09/23 a 09/30 10/04 10/14 10/21 a 10/29 a	at at	Philadelphia season OPPONENT Houston Jacksonville Detroit Miami Indianapolis Kansas City Chicago Buffalo	3-4 11-12 XP 3-3 2-2 1-1 5-5 5-5 4-4 5-5 1-1	75% 91.7 % 100% 100% 100% 100% 100% 100% 100%	2-3 3-5 FG 2-2 2-3 1-1 1-1 5-5 1-1 4-5	0 0 BLK 0 0 0 0 0 0	67% 60% % 100% 67% 100% 100% 100% 100% 80%	6 9 20 PTS 9 8 4 8 8 19 8	26,(26),45) F6s (Missed) 39, 35 (54),29,46 36 20 45 48,24,39,50,28 29 25,40,38,(50),25
2014 I 2015 09/10 09/20 09/27 10/11 10/18 10/25 10/29 11/08 11/15 11/23	at at at	Seattle season OPPONENT Pittsburgh Buffalo Jacksonville Dallas Indianapolis N.Y. Jets Miami Washington N.Y. Giants Buffalo	4-4 15-15 XP 4-4 4-4 6-6 3-3 4-4 3-3 4-4 3-3 2-2	100% 100% 100% 100% 100% 100% 100% 100%	0-0 1-1 FG 0-0 4-4 3-3 3-3 2-2 3-3 2-2 2-2 2-2 2-2	0 01 BLK 0 0 0 0 0 0 0	100.0% % 100% 100% 100% 100% 100% 100% 100% 67%	18 PTS 4 16 15 12 10 12 10 9 9 8	46,21,50,25 46,20,46 49,57,34 40,35 38,46,24 52,36 21,21 31,54 35,(54),35	02/04 2017 Po 2018 09/09 09/16 a 09/23 a 09/30 10/04 10/14 10/21 a 10/29 a 11/04	at at at	Philadelphia season OPPONENT Houston Jacksonville Detroit Miami Indianapolis Kansas City Chicago Buffalo Green Bay	3-4 11-12 XP 3-3 2-2 1-1 5-5 5-5 4-4 5-5 1-1 4-4	75% 91.7 % 100% 100% 100% 100% 100% 100% 100% 1	2-3 3-5 F6 2-2 2-3 1-1 1-1 5-5 1-1 4-5	0 0 BLK 0 0 0 0 0 0 0	67% 60% % 100% 67% 100% 100% 100% 100% 100% 100%	6 9 20 PTS 9 8 4 8 8 19 8 13 7	26,(26),45) FGs (Missed) 39, 35 (54),29,46 36 20 45 48,24,39,50,28 29 25,40,38,(50),25 28
2014 I 2015 09/10 09/20 09/27 10/11 10/25 10/29 11/08 11/15 11/23 11/29	at at at	Seattle season OPPONENT Pittsburgh Buffalo Jacksonville Dallas Indianapolis N.Y. Jets Miami Washington N.Y. Giants Buffalo Denver	4.4 15-15 XP 4.4 4.4 6-6 3-3 4.4 3-3 4.4 3-3 2-2 3-3	100% 100% 100% 100% 100% 100% 100% 100%	0-0 1-1 FG 0-0 4-4 3-3 3-3 2-2 3-3 2-2 2-2 2-2 2-3 1-1	0 011 BLK 0 0 0 0 0 0 0 0 0 0 0 0 0 0 0 0 0 0 0	100.0% % 100% 100% 100% 100% 100% 100% 100%	18 PTS 4 16 15 12 10 12 10 9 9 8 6	46,21,50,25 46,20,46 49,57,34 40,35 38,46,24 52,36 21,21 31,54	02/04 2017 Po 2018 09/09 09/16 a 09/23 a 09/30 10/04 10/14 10/21 a 10/29 a 11/04 11/11 a	at at at at	Philadelphia season OPPONENT Houston Jacksonville Detroit Miami Indianapolis Kansas City Chicago Buffalo Green Bay Tennessee	3-4 11-12 XP 3-3 2-2 1-1 5-5 5-5 4-4 5-5 1-1 4-4 1-1	75% 91.7 % 100% 100% 100% 100% 100% 100% 100%	2-3 3-5 F6 2-2 2-3 1-1 1-1 5-5 1-1 4-5 1-1	0 0 0 0 0 0 0 0 0 0 0 0 0	67% 60% 100% 67% 100% 100% 100% 100% 80% 100% 50%	9 20 PTS 9 8 4 8 8 19 8 13 7 4	26,(26),45) FGs (Missed) 39, 35 (54),29,46 36 20 45 48,24,39,50,28 29 25,40,38,(50),25 28 52,(52)
2014 I 2015 09/10 09/20 09/27 10/11 10/18 10/29 11/08 11/15 11/23 11/23 11/29 12/06	at at at	Seattle season OPPONENT Pittsburgh Buffalo Jacksonville Dallas N.Y. Jets Miami Washington N.Y. Giants Buffalo Denver Philadelphia	4-4 15-15 XP 4-4 4-4 6-6 3-3 4-4 3-3 4-4 3-3 2-2 3-3 4-4	100% 100% 100% 100% 100% 100% 100% 100%	0-0 1-1 FG 0-0 4-4 3-3 3-3 2-2 3-3 2-2 2-2 2-2 2-2 2-3 1-1 0-0	011 BLK 0 0 0 0 0 0 0 0 0 0 0 0 0 0 0 0 0 0 0	% 100% 100% 100% 100% 100% 100% 100% 1	18 PTS 4 16 15 12 10 12 10 9 9 8 6 4	46,21,50,25 46,20,46 49,57,34 40,35 38,46,24 52,36 21,21 31,54 35,(54),35 47	02/04 2017 Po 2018 09/09 09/16 a 09/23 a 09/30 10/04 10/14 10/21 a 10/29 a 11/04 11/11 a	at at at	Philadelphia season OPPONENT Houston Jacksonville Detroit Miami Indianapolis Kansas City Chicago Buffalo Buffalo Green Bay Tennessee N.Y. Jets	3-4 11-12 XP 3-3 2-2 1-1 5-5 5-5 4-4 5-5 1-1 4-4 1-1 3-3	75% 91.7 % 100% 100% 100% 100% 100% 100% 100%	2-3 3-5 FG 2-2 2-3 1-1 1-1 5-5 1-1 4-5 1-1 1-2 2-2	0 0 BLK 0 0 0 0 0 0 0	67% 60% 100% 67% 100% 100% 100% 100% 50% 100%	6 9 20 PIS 9 8 4 4 8 8 19 8 13 7 4 9	26,(26),45) F6s (Missed) 39, 35 (54),29,46 36 20 45 48,24,39,50,28 29 25,40,38,(50),25 28 52,(52) 34,32
2014 I 2015 09/10 09/20 09/27 10/11 10/18 10/25 10/29 11/08 11/15 11/23 11/29 12/06 12/13	at at at	Seattle season OPPONENT Pittsburgh Buffalo Jacksonville Dallas Indianapolis N.Y. Jets Miami Washington N.Y. Giants Buffalo Denver Philadelphia Houston	4.4 15-15 XP 4.4 4.4 6-6 3-3 4.4 3-3 4.4 3-3 2-2 3-3 4.4 3-3	100% 100% 100% 100% 100% 100% 100% 100%	0-0 1-1 FG 0-0 4-4 3-3 3-3 2-2 3-3 2-2 2-2 2-2 2-3 1-1 0-0 2-2	011 BLK 0 0 0 0 0 0 0 0 0 0 0 0 0 0 0 0 0 0 0	% 100% 100% 100% 100% 100% 100% 100%	18 PTS 4 16 15 12 10 12 10 9 9 8 6 4 9	46,21,50,25 46,20,46 49,57,34 40,35 38,46,24 52,36 21,21 31,54 35,(54),35 47 	02/04 2017 Po 2018 09/09 09/16 a 09/23 a 09/30 10/04 10/14 10/21 a 11/04 11/11 a 11/25 a 12/02	at at at at	Philadelphia season OPPONENT Houston Jacksonville Detroit Miami Indianapolis Kansas City Chicago Buffalo Green Bae N.Y. Jets Minnesota	3-4 11-12 XP 3-3 2-2 1-1 5-5 5-5 4-4 5-5 1-1 4-4 1-1	75% 91.7 % 100% 100% 100% 100% 100% 100% 100% 1	2-3 3-5 F6 2-2 2-3 1-1 1-1 5-5 1-1 4-5 1-1 1-2 2-2	0 0 0 8LK 0 0 0 0 0 0 0 0 0 0 0	67% 60% 100% 67% 100% 100% 100% 100% 80% 100% 50%	9 20 PTS 9 8 4 8 8 19 8 13 7 4	26,(26),45) F6s (Missed) 39, 35 (54),29,46 36 20 45 48,24,39,50,28 29 25,40,38,(50),25 28 52,(52) 34,32 20,(48)
2014 I 2015 09/10 09/20 09/27 10/11 10/18 10/25 10/29 11/08 11/15 11/23 11/29 12/06 12/13 12/20	at at at at	Seattle season OPPONENT Pittsburgh Buffalo Jacksonville Dallas Indianapolis N.Y. Jets Miami Washington N.Y. Giants Buffalo Denver Philadelphia Houston Tennessee	4-4 15-15 XP 4-4 4-4 6-6 3-3 4-4 3-3 4-4 3-3 2-2 3-3 4-4 3-3 3-3	100% 100% 100% 100% 100% 100% 100% 100%	0-0 1-1 FG 0-0 4-4 3-3 3-3 2-2 3-3 2-2 2-2 2-2 2-3 1-1 0-0 2-2 4-5	011 BLK 0 0 0 0 0 0 0 0 0 0 0 0 0 0 0 0 0 0 0	100.0% % 100% 100% 100% 100% 100% 100%	18 PTS 4 16 15 12 10 12 10 9 9 8 6 6 4 9 15	46,21,50,25 46,20,46 49,57,34 40,35 38,46,24 52,36 21,21 31,54 35,(54),35 47 43,49 43,48	02/04 2017 Po 2018 09/09 09/16 a 09/23 a 09/30 10/04 10/14 10/12 a 11/04 11/11 a 11/25 a 12/02 12/09 a	at at at at at at	Philadelphia season OPPONENT Houston Jacksonville Detroit Miami Indianapolis Kansas City Chicago Buffalo Green Bay Tennessee N.Y. Jets Minnesota Miami	3-4 11-12 XP 3-3 2-2 1-1 5-5 5-5 4-4 5-5 1-1 4-4 1-1 3-3 3-3 3-3	75% 91.7 % 100% 100% 100% 100% 100% 100% 100% 1	2-3 3-5 F6 2-2 2-3 1-1 1-1 5-5 1-1 4-5 1-1 1-2 2-2 1-2 2-3	0 0 0 0 0 0 0 0 0 0 0 0 0 0 0 0 0 0 0	67% 60% 100% 67% 100% 100% 100% 100% 50% 100% 50% 67%	6 9 20 PTS 9 8 4 8 8 8 19 8 13 7 4 9 9 6 9	26,(26),45) 39,35 (54),29,46 20 45 48,24,39,50,28 29,25,40,38,(50),25 34,32 20,(48) (42),32,22
2014 I 2015 09/10 09/20 09/27 10/11 10/18 10/25 10/29 11/08 11/15 11/23 11/29 12/06 12/13 12/20 12/27	at at at at	Seattle season OPPONENT Pittsburgh Burfalo Jacksonville Dallas Indianapolis N.Y. Jets Miami Washington N.Y. Giants Buffalo Denver Philadelphia Houston Tennessee N.Y. Jets	4-4 15-15 XP 4-4 4-4 6-6 3-3 4-4 3-3 3-3 2-2 3-3 4-4 3-3 3-3 2-2 2-2	100% 100% % 100% 100% 100% 100% 100% 100% 100% 100% 100% 100% 100% 100%	0-0 1-1 FG 0-0 4-4 3-3 3-3 2-2 3-3 2-2 2-2 2-2 2-2 2-3 1-1 0-0 2-2 4-5 2-2	011 BLK 0 0 0 0 0 0 0 0 0 0 0 0 0 0 0 0 0 0 0	100.0% % 100% 100% 100% 100% 100% 100%	18 PTS 4 16 15 12 10 12 10 9 9 8 6 4 9 15 8	46,21,50,25 46,20,46 49,57,34 40,35 38,46,24 52,36 21,21 31,54 35,(54),35 47 	02/04 2017 Po 2018 09/09 09/16 a 09/23 a 09/30 10/04 10/12 10/29 a 11/04 11/11 a 11/25 a 12/09 a 12/16 a	at at at at at	Philadelphia season OPPONENT Houston Jacksonville Detroit Miami Indianapolis Kansas City Chicago Buffalo Green Bay Tennessee N.Y. Jets Minnesota Miami Pittsburgh	3-4 11-12 XP 3-3 2-2 1-1 5-5 5-5 4-4 5-5 1-1 4-4 1-1 3-3 3-3 3-3 3-4 1-1	75% 91.7 % 100% 100% 100% 100% 100% 100% 100% 1	2-3 3-5 F6 2-2 2-3 1-1 1-1 5-5 1-1 4-5 1-1 1-2 2-2 1-2 2-3 1-1	0 0 0 0 0 0 0 0 0 0 0 0 0 0 0 0 0 0 0	67% 60% % 100% 67% 100% 100% 100% 100% 50% 100% 50% 67% 100%	6 9 20 PTS 9 8 4 8 8 8 13 7 4 4 9 6 6 9 4	26,(26),45) FGS (Missed) 39,35 (54),29,46 30,63 20 45 48,24,39,50,28 29 25,40,38,(50),25 34,32 20,(48) (42),32,22 33
2014 I 2015 09/10 09/20 09/27 10/11 10/18 10/25 10/29 11/08 11/15 11/23 11/29 12/06 12/13 12/20 12/27 01/03	at at at at at at	Seattle season OPPONENT Pittsburgh Buffalo Jacksonville Dallas Indianapolis N.Y. Jets Miami Washington N.Y. Giants Buffalo Denver Philadelphia Houston Tennessee N.Y. Jets Miami	444 115-15 XP 444 4-44 6-66 3-3 4-44 3-3 3-3 2-2 3-3 4-4 3-3 3-3 2-2 1-1	100% 100% % 100% 100% 100% 100% 100% 10	0-0 1-1 FG 0-0 4-4 3-3 3-3 2-2 2-2 2-2 2-2 2-3 1-1 0-0 0-0 2-2 4-5 2-2 1-2	0 01 01 01 01 01 01 01 01 01 01 01 01 01	100.0%	18 PTS 4 16 15 12 10 12 10 9 9 8 8 6 4 4 9 9 15 8 4	46,21,50,25 46,20,46 49,57,34 40,35 38,46,24 52,36 21,21 31,54 35,(54),35 47 43,49 43,48	02/04 2017 Po 2018 09/09 09/16 a 09/23 a 09/30 10/04 10/14 10/21 a 11/04 11/11 a 11/25 a 12/02 12/09 a 12/16 a	at at at at at at	Philadelphia season OPPONENT Houston Jacksonville Detroit Miami Indianapolis Kansas City Chicago Buffalo Green Bay Tennessee N.Y. Jets Minnesota Miami	3-4 11-12 XP 3-3 2-2 1-1 5-5 5-5 4-4 5-5 1-1 4-4 1-1 3-3 3-3 3-3 3-4 1-1 3-3	75% 91.7 % 100% 100% 100% 100% 100% 100% 100% 1	2-3 3-5 FG 2-2 2-3 1-1 1-1 1-1 5-5 1-1 1-1 2-2 2-2 1-2 1-1 1-1	0 0 0 0 0 0 0 0 0 0 0 0 0 0 0 0 0 0 0	67% 60% % 100% 67% 100% 100% 100% 30% 100% 50% 67% 100% 67% 100%	6 9 20 PTS 9 8 4 8 8 8 19 8 13 7 4 9 9 6 9	26,(26),45) FGS (Missed) 39,35 (54),29,46 36 20 45 48,24,39,50,28 29 25,40,38,(50),25 34,32 34,32 34,32 24
2014 I 2015 2015 209/20 209/27 20/11 20/18 20/29	at at at at at at	Seattle season OPPONENT Pittsburgh Buffalo Jacksonville Dallas Indianapolis N.Y. Jets Miami Washington N.Y. Giants Buffalo Denver Philadelphia Houston Tennessee N.Y. Jets Miami Is	444 444 446-66 3-33 444 3-3 444 3-3 3-3 2-2 3-3 444 3-3 3-3 2-2 1-1 52-52	100% 100% % 100% 100% 100% 100% 100% 10	0-0 1-1 F6 0-0 0 0-0 4-4 4-3-3 3-3 3-2-2 2-2-2 2-2 2-2 2-2 2-3 3-1-1 0-0 0 2-2 4-5-5 2-2 2-1-2 33-36	0 01 01 01 01 01 01 01 01 01 01 01 01 01	100.0% % 100% 100% 100% 100% 100% 100% 1	18 PTS 4 16 15 12 10 12 10 9 9 8 8 6 4 4 9 15 15 8 4 151	46,21,50,25 46,20,46 49,57,34 40,35 38,46,24 52,36 21,21 31,54 35,(54),35 47 43,49 43,48 43,(48),36,42,32 34,(46)	02/04 2017 Po 2018 09/09 09/16 a 09/23 a 09/30 10/04 10/12 10/29 a 11/04 11/11 a 11/25 a 12/09 a 12/16 a	at at at at at at at	Philadelphia season OPPONENT Houston Jacksonville Detroit Miami Indianapolis Kansas City Chicago Buffalo Green Bay Tennessee N.Y. Jets Minnesota Miami Pittsburgh Buffalo N.Y. Jets	3-4 11-12 XP 3-3 2-2 1-1 5-5 5-5 4-4 5-5 1-1 4-4 1-1 3-3 3-3 3-3 3-4 1-1	75% 91.7 % 100% 100% 100% 100% 100% 100% 100% 1	2-3 3-5 F6 2-2 2-3 1-1 1-1 5-5 1-1 4-5 1-1 1-2 2-2 1-2 2-3 1-1	0 0 0 0 0 0 0 0 0 0 0 0 0 0 0 0 0 0 0	67% 60% % 100% 67% 100% 100% 100% 100% 50% 100% 50% 67% 100%	6 9 20 20 PTS 9 8 4 8 8 13 7 4 4 9 6 6 9 4 6 6	26,(26),45) FGS (Missed) 39,35 (54),29,46 30,60 20 45,48,24,39,50,28 29 25,40,38,(50),25 28,52,(52) 34,32 20,(48) (42),32,22 33
2014 I 2015 2015 209/20 209/20 209/27 10/11 10/18 10/25 10/29 11/08 11/15 11/23 11/29 12/20 12/27 201/03 2015 1	at at at at at at at	Seattle season OPPONENT Pittsburgh Buffalo Jacksonville Dallas N.Y. Jets Miami Indianapolis N.Y. Giants Buffalo Denver Philadelphia Houston Tennessee N.Y. Jets Miami Is Kansas City	444 444 446-666 3-33 444 3-3 3-3 3-3 2-2 3-3 444 3-3 3-3 2-2 1-1 552-52 3-3	100% 100% % 100% 100% 100% 100% 100% 100	0-0 1-1 F6 0-0 0-0 4-4 4-3-3 3-3-3 2-2 2-2-2 2-2 2-2 2-3 1-1 1-1 0-0 2-2 2-1 2-2 2-1 2-2 3-3-3 6-2 2-2 2-2 2-3 3-3-3 6-2 2-2 2-2 2-2 2-3 3-3-3 6-2 2-2 2-2 2-2 2-3 3-3-3 6-2 2-2 2-2 2-2 2-2 2-2 3-3-3 3-3 6-2 2-2 2-2 2-2 2-2 2-2 2-2 3-3-3 6-2 2-2 2-2 2-2 2-2 2-2 2-2 2-2 2-2 2-2	0 011 BLK 0 0 0 0 0 0 0 0 0 0 0 0 0 0 0 0 0 0 0	1000.0% % 100% 100% 100% 100% 100% 100% 1	18 Prs 4 16 15 12 10 12 10 9 9 8 6 4 4 9 15 8 4 4 151 9	46,21,50,25 46,20,46 49,57,34 40,35 38,46,24 52,36 21,21 31,54 35,(54),35 47 43,49 43,48 43,48 43,48,38,42,32 34,(46)	02/04 2017 Pc 2018 09/09 09/16 6 09/23 a 09/30 10/04 10/14 10/21 a 11/04 11/11 1 11/25 a 12/02 12/09 a 12/16 a 12/23 12/23	at at at at at at at	Philadelphia season OPPONENT Houston Jacksonville Detroit Miami Indianapolis Kansas City Chicago Buffalo Green Bay Tennessee N.Y. Jets Minnesota Miami Pittsburgh Buffalo NIFI. Jets S	3-4 11-12 XP 3-3 2-2 1-1 5-5 5-5 4-4 5-5 1-1 4-4 1-1 3-3 3-3 3-4 1-1 3-3 5-5 49-50	75% 91.7 % 100% 100% 100% 100% 100% 100% 100%	2-3 3-5 FG 2-2 2-3 1-1 1-1 1-1 1-1 1-1 1-1 1-1 1-1 1-1 1	0 0 0 0 0 0 0 0 0 0 0 0 0 0 0 0 0 0 0	67% 60% % 100% 67% 100% 100% 100% 80% 100% 50% 67% 100% 100% 100%	6 9 20 PTS 9 8 4 8 8 8 19 8 13 7 4 4 9 6 6 8	26,(26),45) F6s (Missed) 39,35 (54),29,46 40,45 48,24,39,50,28 29 25,40,38,(50),25 34,32 34,32 34,32 24 (42),32,72
2014 I 2015 099/10 099/20 099/27 10/11 10/18 10/25 10/29 11/08 11/15 11/23 11/29 12/20 12/27 01/03 2015 1 01/16	at at at at at at at at	Seattle season OPPONENT Pittsburgh Buffalo Jacksonville Dallas Indianapolis N.Y. Jets Miami Washington V.Y. Giants Buffalo Denver Philadelphia Houston Tennessee N.Y. Jets Miami Is Kansas City Denver	4.4 15-15 XP 4.4 4.4 4.4 4.3 3.3 4.4 3.3 3.3 4.4 3.3 3.3	100% 100% 100% 100% 100% 100% 100% 100%	0-0 1-1 F6 0-0 0 0-0 4-4 4-3-3 3-3 3-2-2 2-2-2 2-2 2-2 2-2 2-3 3-1-1 0-0 0 2-2 4-5-5 2-2 2-1-2 33-36	0 011 BLK 0 0 0 0 0 0 0 0 0 0 0 0 0 0 0 0 0 0 0	100% %	18 Prs 4 16 15 12 10 12 10 9 9 8 6 6 4 9 15 8 4 151 9 6	46,21,50,25 46,20,46 49,57,34 40,35 38,46,24 52,36 21,21 31,54 35,(54),35 47 43,49 43,48 43,(48),36,42,32 34,(46)	02/04 2017 Pc 2018 09/09 09/16 a 09/30 10/04 10/12 a 10/29 a 11/04 11/15 a 12/02 12/02 12/09 12/16 a 12/16 a 12/16 a 12/16 a 12/18 b	at at at at at at at	Philadelphia season OPPONENT Houston Jacksonville Detroit Miami Indianapolis Kansas City Chicago Buffalo Green Bay Tennessee N.Y. Jets Minnesota Miami Pittsburgh Buffalo N.Y. Jets	3-4 11-12 XP 3-3 2-2 1-1 5-5 5-5 4-4 5-5 1-1 4-4 1-1 3-3 3-3 3-4 1-1 3-3 5-5 49-50	75% 91.7 % 100% 100% 100% 100% 100% 100% 100% 1	2-3 3-5 F6 6 2-2 2-3 1-11 1-1 1-1 1-2 2-2 1-2 2-3 1-1 1-1 1-1 1-1 27-32	0 0 0 0 0 0 0 0 0 0 0 0 0 0 0 0 0 0 0	67% 60% % 100% 67% 100% 100% 100% 100% 50% 67% 100% 100% 100%	6 9 20 PTS 9 8 4 8 8 8 13 7 4 9 6 6 8 8 130	26,(26),45) FGS (Missed) 39, 35 (54),29,46 20 45 48,24,39,50,28 29 25,40,38,(50),25 34,32 20,(48) (42),32,22 24 38
2014 I 2015 09/10 09/20 09/27 10/11 10/18 10/25 10/29 11/08 11/15 11/23 11/29 12/06 12/13 12/20 01/16 01/16	at at at at at at at at	Seattle season OPPONENT Pittsburgh Buffalo Jacksonville Dallas N.Y. Jets Miami Indianapolis N.Y. Giants Buffalo Denver Philadelphia Houston Tennessee N.Y. Jets Miami Is Kansas City	444 444 446-666 3-33 444 3-3 3-3 3-3 2-2 3-3 444 3-3 3-3 2-2 1-1 552-52 3-3	100% 100% % 100% 100% 100% 100% 100% 100	0-0 1-1 FG 6 0-0 0 0-0 0-4 4 4 3-3 3-3 3-2 2 2-2 2-2 2-2 2-2 2-3 3-1-1 0-0 0 2-2 2-2 2-2 3-3 3-36 6 2-2 2-2 2-2 2-2 2-2 2-2 2-2 3-3 3-36 6 2-2 2-2 2-2 2-2 3-1 1-1 1-1 1-1 1-1 1-1 1-1 1-1 1-1 1-1	0 011 BLK 0 0 0 0 0 0 0 0 0 0 0 0 0 0 0 0 0 0 0	1000.0% % 100% 100% 100% 100% 100% 100% 1	18 Prs 4 16 15 12 10 12 10 9 9 8 6 4 4 9 15 8 4 4 151 9	46,21,50,25 46,20,46 49,57,34 40,35 38,46,24 52,36 21,21 31,54 35,(54),35 47 43,49 43,48 43,48 43,48,38,42,32 34,(46)	02/04 2017 Pc 2018 09/09 09/16 a 09/30 10/04 10/14 10/21 a 10/29 a 11/04 11/15 a 12/02 12/09 a 12/16 a 12/16 a 12/16 a 12/16 a 12/16 a 12/16 a 12/18 a 12	at at at at at at at	Philadelphia season OPPONENT Houston Jacksonville Detroit Miami Indianapolis Kansas City Chicago Buffalo Green Bay Tennessee N.Y. Jets Minnesota Miami Pittsburgh Buffalo N.Y. Jets S L.A. Chargers	3-4 11-12 XP 3-3 3-3 2-2 1-1 5-5 5-5 4-4 5-5 1-1 4-4 1-1 3-3 3-3 4-1 1-3 3-3 5-5 49-50 5-5 5-5	75% 91.7 % 100% 100% 100% 100% 100% 100% 100%	2-3 3-5 F6 6 2-2 2-3 1-1 1-1 1-1 1-2 2-2 2-3 1-1 1-1 1-1 1-1 2-2 2-2 2-3 1-1 1-1 1-1 1-1 1-1 2-7-32 2-2 2-3 1-1 1-1 1-1 1-1 1-1 1-1 1-1 1-1 1-1 1	0 0 0 0 0 0 0 0 0 0 0 0 0 0 0 0 0 0 0	67% 60% % 100% 67% 100% 100% 100% 80% 100% 50% 67% 100% 67% 100% 67% 100%	6 9 20 PTS 9 8 4 4 8 8 8 13 7 4 4 9 6 6 8 8 130 11	26,(26),45) F6s (Missed) 39,35 (54),29,46 40,45 48,24,39,50,28 29,25,40,38,(50),25 34,32,22 20,(48) (42),32,72 33 33 43,22 24,43 38 28,30



LAWRENCE **GUY**

💎 93 | DEFENSIVE LINE

HT: 6-4 | WT: 315 | Born: 3/17/1990 | Exp. (NFL/Patriots): 9/3

GP/GS (Playoffs): 112/65 (12/8) | **Acq:** UFA-BAL (17) College: Arizona State | Hometown: Las Vegas, Nev.



CAREER TRANSACTIONS

Lawrence Guy was signed by New England as an unrestricted free agent from Baltimore on March 13, 2017 ... Originally drafted by Green Bay in the seventh round (233rd overall) of the 2011 NFL Draft ... Released by Green Bay (8/31/12) ... Signed by Green Bay to the practice squad (9/3/12) ... Signed by Indianapolis to the 53-man roster from the Green Bay practice squad (10/17/12) ... Released by Indianapolis (8/31/13) ... Signed by Indianapolis as a free agent (9/24/13) ... Released by Indianapolis (10/7/13) ... Claimed off waivers and awarded to San Diego from Indianapolis (10/8/13) ... Released by San Diego (9/23/14) ... Claimed off waivers and awarded to Baltimore from San Diego (9/24/13) ... Re-signed by Baltimore as an unrestricted free agent (3/19/15).

SEASONAL REVIEWS

2019 (16/16, 1/1)

- · Started on the defensive line and contributed with two tackles in the season-opening victory vs. Pittsburgh (9/8).
- · Started on the defensive line and finished with three tackles total in the victory at Miami (9/15).
- Finished with four tackles total in a starting role on the defensive line during the win vs. the N.Y. Jets (9/22).
- · Contributed in a starting role on the defensive line with four tackles in the win at Buffalo (9/29).
- · Started and made two tackles during the victory at Washington (10/6).
- · Registered two tackles during the victory vs. N.Y. Giants (10/10).
- Recorded four tackles in the win at N.Y. Jets (10/21).
- · Was a key contributor on defense in the victory vs. Cleveland (10/27). Made four tackles in the game and forced a fumble in the first quarter that was returned for a touchdown by Dont'a Hightower. Also hauled in his first career interception in the first quarter when he picked off QB Baker Mayfield, setting the Patriots offense up at the 15-yard line
- · Started and made four tackles in the loss at Baltimore (11/3). Also recorded his first sack of the season in the first quarter and added two tackles for loss, and two quarterback hits. Recovered a fumble that was forced by Kyle Van Noy at the 19-yard line in the second quarter that led to a Patriots field goal.
- · Started and made three tackles, one tackle for loss and recovered a fumble forced by DL Danny Shelton at the Eagles 22-yard line to set up a second-quarter field goal in the win at Philadelphia (11/17).
- · Made eight tackles in the win vs. Dallas (11/24).

EXTRA POINTS

· In 2016, Lawrence and his wife lost a baby to a miscarriage and sought comfort from Now I Lay Me Down to Sleep, an organization that helped him and his wife heal from the loss of their unborn child.

"It's one of those stigmas that you want to keep to yourself," said Guy. "You don't want to share and this organization helps you pretty much heal and gives you the resources throughout the process."

In 2017, Guy took the opportunity to provide public support for Now I Lay Me Down to Sleep by donning the organization's logo and colors on one cleat during the "My Cause, My Cleats" initiative in November.

In 2018, Guy participated in "My Cause, My Cleats" again by supporting My Life, My Choice, which fights against human trafficking and Show Your Soft Side, an organization dedicated to helping stop the abuse of cats and dogs.

Lawrence has overcome learning challenges associated with dyslexia and dyscalculia, which went undiagnosed until he arrived on campus at Arizona State.

VIDEO FEATURES

- . In this ESPN feature, see how Lawrence has not let his learning challenges define him.
- Get to know more about Lawrence off the field in this episode of "Tilted."
- Led the team with seven tackles in the loss at Houston (12/1).
- · Started and made two tackles in the loss vs. Kansas City
- Made three tackles in the win at Cincinnati (12/15).
- Made six tackles and one sack in win vs. Buffalo (12/21). Was an essential part of a defensive line that limited Buffalo to just 92 total rushing vards in the game.
- · Recorded three tackles with one sack for an eight-yard loss in the loss vs. Miami (12/29). The start marked the first season in his career that Guy has started all 16 games.
- · Started at defensive tackle and made two tackles with one quarterback hit in the AFC Wild Card loss vs. Tennessee (1/4).

2018 (16/15, 3/3)

· Played in all 16 regular-season contests with 15 starts and led the Patriots defensive line with a career-high 59 tackles, one sack and one forced fumble.

- Started all three playoff games and posted six tackles and a half-sack.
- Tied a season-high with six tackles and had a key fourth quarter forced fumble of RB Aaron Jones with the game tied at 17, leading to a Patriots touchdown on the ensuing possession during the victory vs. Green Bay (11/4).
- Finished with six tackles total in a starting role on the defensive line in the game at Pittsburgh (12/16).
- Started at defensive tackle and finished with three tackles while also adding his first sack of the season when he dropped QB Sam Darnold for a 9-yard loss in the win vs. the New York Jets (12/30).
- Started and made three tackles, while also adding a halfsack of QB Patrick Mahomes in the AFC Championship victory at Kansas City (1/20).
- Started at defensive tackle and made two tackles as part of a defensive unit that surrendered only three points in the Super Bowl LIII victory vs. the Los Angeles Rams (2/3).

2017 (16/15, 3/3)

- Played in all 16 regular-season games with 15 starts and registered 58 tackles, one sack and one pass defensed.
 Also blocked a field goal.
- Started all three postseason contests and totaled 14 tackles and his first career postseason sack.
- Totaled four tackles in a reserve role at defensive end while also contributing on special teams in the season opener vs. Kansas City (9/7).
- Made his first start as a Patriot on the defensive line and contributed with three tackles in the victory at New Orleans (9/17).
- Contributed with three tackles in the victory vs. Houston (9/24). Assisted on the tackle of RB Lamar Miller on thirdand-1 late in the fourth quarter that prevented a Houston first down, forcing them to settle for a field goal and allowed the Patriots to gain possession down one score on their final game-winning touchdown drive.
- Started on the defensive line and contributed with five tackles, while also being a key contributor on special teams with a blocked first quarter field goal attempt by Nick Novak in the victory vs. L.A. Chargers (10/29).
- Started and finished with a season-high seven tackles, while adding his first sack as a Patriot when he took down QB Ben Roethlisberger for a 3-yard loss in the win at Pittsburgh (12/17).
- Started at defensive tackle and finished with six tackles total and a 5-yard sack of QB Blake Bortles in the AFC Championship victory vs. Jacksonville (1/21).
- Made the start at defensive tackle and contributed with six tackles in Super Bowl LII vs. Philadelphia (2/4).

2016 (16/10 - BALTIMORE)

- Played in all 16 regular-season games with 10 starts and finished with 28 tackles, one sack, one forced fumble and one fumble recovery.
- Registered three tackles and a sack in the win at Jacksonville (9/25).
- · Posted one tackle and a forced fumble vs. Oakland (10/2).
- Had a season-high five tackles at N.Y. Giants (10/16).

 Notched one tackle and a fumble recovery vs. Cincinnati (11/27).

2015 (16/10 - BALTIMORE)

- Posted 46 tackles and 4½ sacks for the NFL's eighthranked defense (337.4 ypq).
- Started and posted seven tackles for a defense that allowed 86 rushing yards vs. Cincinnati (9/27).
- Notched a career-high two sacks and six tackles vs. Cleveland (10/11).
- Posted five tackles and added one sack at San Francisco (10/18).
- Blocked an extra point, one of an NFL-high five blocked kicks by Baltimore in 2015 (tied, Oakland), and posted one tackle in the win vs. St. Louis (11/22).
- Registered five tackles and a game-high 1½ sacks at Cincinnati (1/3).

2014 (3/0 - SAN DIEGO)

 Saw action in three games for the Chargers and did not accrue any statistics before being released on Sept. 23.

2014 (11/1, 2/0 - BALTIMORE)

- Joined Baltimore after being claimed off waivers on Sept.
 24 and appeared in 11 regular-season games with one start and notched 16 tackles, one pass defensed and one fumble recovery.
- Saw action in both postseason contests, contributing one tackle.
- Saw his first action as a Raven and netted one tackle at Indianapolis. (10/5).
- Recorded one tackle and his first-career fumble recovery in the victory vs. Tennessee (11/9).
- Started and posted six tackles in the 20-10 victory in the regular-season finale vs. Cleveland (12/28).

2013 (2/0 - INDIANAPOLIS)

- Went to training camp with Indianapolis and was released prior to the start of the regular season. Was re-signed to the active roster prior to the Week 3 contest. Played in two games, netting three tackles and one pass defensed before being released on Oct. 7. Made four tackles, defensed one pass and blocked a field goal.
- Registered three tackles and one pass defensed vs. Seattle (10/6). Also blocked a field goal attempt that was returned 61 yards for a touchdown by Delano Howell.

2013 (10/0, 2/0 - SAN DIEGO)

- Joined San Diego on Oct. 8 after being claimed off waivers and appeared in 10 regular-season games and totaled 16 tackles and three passes defensed.
- Appeared in two postseason contests as a reserve and posted two tackles.
- Netted two tackles and one pass defensed that led to a Chargers interception return for a touchdown at Washington (11/3). Also blocked a Redskins field goal attempt.

2012 (9/2, 1/1 - INDIANAPOLIS)

- Started the year on Green Bay's practice squad before being added to the Indianapolis 53-man roster on Oct. 17.
- Played in nine regular-season games with two starts and contributed 18 tackles and his first-career sack.

- Started and played in his first-career postseason contest and tallied four tackles in the Wild Card game at Baltimore (1/6).
- Started and collected two tackles, including his first career sack in the regular-season finale vs. Houston (12/30).
- Started his first career game and posted eight tackles at Kansas City (12/23).

2011 (0/0, 0/0 - GREEN BAY)

Placed on injured reserve on Sept. 3 due to an injury suffered during the preseason.

COLLEGE

 Totaled 122 tackles, including 23 tackles for a loss and eight sacks, in 35 games (31 starts) at Arizona State, becoming a three-time honorable mention All-Pac-10 selection (2008-10). Earned first-team Freshman All-America honors and the Bill Kajikawa Sun Devil Award (most outstanding freshman).

PERSONAL

- Attended Las Vegas Western High School, where he recorded 238 tackles, 30½ sacks and three fumble recoveries in three years.
- Totaled 102 tackles, 15½ sacks and one fumble recovery as a senior in 2007.
- · Majored in education and sociology at Arizona State.
- Lawrence and wife, Andrea, have a daughter, Adriana, and a son, Lawrence Thomas Guy II.

LAWRENCE GUY **STATISTICS**

POS: DL HT: 6-4 WT: 315 LBS YEAR: 9^{TH} ACQ: UFA (BAL)-17 COLLEGE: ARIZONA STATE BORN: 3/17/90

REGULAR SEASON DEFENSIVE STATISTICS -

				1	ACKI	.ES			II	NTERC	EPTIO	NS		MISCELLANEOUS					
Year 2011	Team Packers	G/S	TT li	UT njured	A Rese	s rve	YDS	NO	YDS	AVG	LG	TD	PD	FF	FR	YDS	TD	SPT	
2012	Colts	9/2	18	12	6	1.0	8.0	0	0	0.0	0	0	0	0	0	0	0	0	
2013	Colts	2/0	4	3	1	0.0	0.0	0	0	0.0	0	0	1	0	0	0	0	0	
2013	Chargers	10/0	16	9	7	0.0	0.0	0	0	0.0	0	0	3	0	0	0	0	0	
2014	Chargers	3/0	0	0	0	0.0	0.0	0	0	0.0	0	0	0	0	0	0	0	0	
2014	Ravens	11/1	16	2	14	0.0	0.0	0	0	0.0	0	0	1	0	1	0	0	0	
2015	Ravens	16/6	46	29	17	4.5	20.5	0	0	0.0	0	0	1	0	0	0	0	0	
2016	Ravens	16/10	28	14	14	1.0	9.0	0	0	0.0	0	0	0	1	1	0	0	0	
2017	Patriots	16/15	58	34	24	1.0	3.0	0	0	0.0	0	0	1	0	0	0	0	0	
2018	Patriots	16/15	59	25	34	1.0	9.0	0	0	0.0	0	0	0	1	0	0	0	0	
2019	Patriots	16/16	61	36	25	3.0	21.0	1	0	5.0	0	0	1	0	2	0	0	0	
Totals	– 9 Years	110/63	304	164	142	11.5	70.5	1	0	5.0	0	0	8	2	4	0	0	0	

Additional Statistics: Blocked Field Goals: (3); 1 vs. Seattle (10/6/13); 1 at Washington (11/3/13); 1 vs. L.A. Chargers (10/29/17). 1 Blocked Extra Point vs. St. Louis (11/22/15).

POSTSEASON DEFENSIVE STATISTICS

			TACKLES						- II	NTERCL	EPTIO	NS		M	IISCEI	LLANE	OUS	
Year 2011	Team Packers	G/S	TT Inj	UT jured F	A Reserv	s /e	YDS	NO	YDS	AVG	LG	TD	PD	FF	FR	YDS	TD	SPT
2012	Colts	1/1	4	2	2	0.0	0.0	0	0	0.0	0	0	0	0	1	0	0	0
2013	Chargers	2/0	2	1	1	0.0	0.0	0	0	0.0	0	0	0	0	0	0	0	0
2014	Ravens	2/0	1	0	1	0.0	0.0	0	0	0.0	0	0	0	0	0	0	0	0
2017	Patriots	3/3	14	9	5	1.0	5.0	0	0	0.0	0	0	0	0	0	0	0	0
2018	Patriots	3/3	6	3	3	0.5	1.5	0	0	0.0	0	0	0	0	0	0	0	0
2019	Patriots	1/1	2	2	0	0.0	0.0	0	0	0.0	0	0	0	0	0	0	0	0
Totals -	- 7 Years	12/8	29	17	12	1.5	6.5	0	0	0.0	0	0	0	0	1	0	0	0



DURON HARMON



HT: 6-1 | WT: 205 | Born: 1/24/1991 | Exp. (NFL/Patriots): 7/7 GP/GS (Playoffs): 111/29 (16/6) | Aca: D3b-13 (91st)

College: Rutgers | **Hometown:** Magnolia, Del.

SUPER BOWLS: 14, 16, 18

CAREER TRANSACTIONS

Duron Harmon re-signed with the New England Patriots as an unrestricted free agent on March 10, 2017 ... Originally drafted by New England in the third round (91st overall) of the 2013 NFL Draft.

SEASONAL REVIEWS 2019 (16/8, 1/0)

- Contributed in a reserve role at defensive back and finished with two tackles in the season-opening victory vs. Pittsburgh (9/8).
- Contributed on defense in a reserve role as part of a unit that surrendered just 184 yards of total offense and finished with two tackles in the victory at Miami (9/15).
- Made two tackles and added a pass defensed in the win vs. the N.Y. Jets (9/22).
- · Contributed defensively in the win at Buffalo (9/29).
- Made his first start of the season and finished with two tackles in the victory at Washington (10/6).
- Saw action as a key reserve, recording his first interception of the season along with one pass defensed and two tackles vs. N.Y. Giants (10/10).
- Started in place of injured S Patrick Chung and recorded his second interception of the season and added one pass defensed in the win at the New York Jets (10/21).
- Contributed on defense and made two tackles in the win vs. Cleveland (10/27).
- · Made two tackles in the loss at Baltimore (11/3).
- Made one tackle in the win at Philadelphia (11/17). Saw significant playing time at safety due to an injury to S Patrick Chung, Played the majority of snaps at safety.
- Started at defensive back for the third time during the season and recorded two tackles in the win vs. Dallas (11/24).
- Started at defensive back for the fourth time during the 2019 campaign and made one tackle in the loss at Houston (12/1).
- Made his fifth start of the season at defensive back and made one tackle in the loss vs. Kansas City (12/8).
- Made his sixth start of the season at defensive back and recorded one tackle in the win at Cincinnati (12/15).
- Started at safety for the seventh time during the season and made one tackle in win vs. Buffalo (12/21).
- Started at safety and made three tackles in the loss vs. Miami (12/29). Set a career-high with his eight starts during the regular season.
- Was a key contributor on defense, making two tackles and recording his fourth-career postseason interception in the fourth quarter of the AFC Wild Card loss vs. Tennessee

VIDEO FEATURES

 Duron does his part to juggle a hectic family life with his life as a professional football player. Learn more about how he balances his family and football lives in this feature.

(1/4). Tied Ty Law for third-most playoff interceptions in team history and recorded his 13th career interception in the fourth-quarter (including regular season and postseason)

2018 (16/6, 3/0)

- Played in all 16 regular-season contests with six starts and tallied a career-high 38 tackles and led the defense for the second straight season with four interceptions. Also recovered one fumble and defensed four passes.
- Appeared as a reserve in all three playoff games, including the Super Bowl LIII victory over the L.A. Rams (2/3). Did not accrue any statistics.
- Contributed at safety with two tackles and recovered a fumble in the third quarter that led to a Patriots touchdown on the ensuing possession in the game at Jacksonville (9/16).
- Started at safety in place of an injured Patrick Chung and finished with a season-high eight tackles at Detroit (9/23).
- Contributed in the secondary with three tackles, a pass defensed and an interception of QB Patrick Mahomes in the end zone at the end of the first half that helped preserve a two-score lead for the Patriots in the victory vs. Kansas City (10/14).
- Made one tackle and added an interception late in the fourth quarter of QB Kirk Cousins off of a tipped pass in the end zone that helped seal the game for the Patriots in the victory vs. Minnesota (12/2). Also added a pass defensed.
- Started in the nickel defense and made one tackle, while also being a key contributor on defense with two interceptions of OB Ben Roethlisberger in the game at Pittsburgh (12/16). Has notched five interceptions in five career regular season games against the Steelers.
- Made his third start of the season at defensive back and recorded two tackles and a quarterback hit in the win vs. Dallas (11/24).

2017 (16/3, 3/1)

- · Named a co-captain for the first time in his career.
- Played in all 16 regular-season games with three starts two as a nickelback and one at safety. Totaled 23 tackles, led the team with a career-high four interceptions and defensed seven passes.

- Appeared in all three playoff contests with one start and registered six tackles, one interception and one pass defensed.
- Started at safety and totaled two tackles, a pass defensed and an interception of QB Deshaun Watson in the end zone on the final play that sealed the 36-33 victory vs. Houston (9/24).
- Contributed at safety and finished with a season-high four tackles while adding a pass defensed in the victory vs. Atlanta (10/22).
- Recorded his second interception of the season when he picked off a deep pass from QB Derek Carr that was deflected by DB Jonathan Jones in the 33-8 victory at Oakland (11/19) in Mexico City. Also added one tackle and a pass defensed.
- Contributed in a reserve role at defensive back and finished with one tackle, while adding a pass defensed and his third interception of the season with under two minutes to play to help seal the game in the 35-17 win vs. Miami (11/26).
- Intercepted QB Ben Roethlisberger in the end zone after a deflection by DB Eric Rowe with nine seconds left to play to seal the 27-24 victory at Pittsburgh (12/17). Also added one tackle and a pass defensed.
- Started at safety in the nickel defense and finished with five tackles, a second-quarter interception deep in Patriots territory he returned for 8 yards, and a pass defensed in Super Bowl LII vs. Philadelphia (2/4).

2016 (16/4, 3/3)

- Played in all 16 regular-season games with four starts in a nickel defense and tallied 27 total tackles, one interception, two passes defensed, one forced fumble, two special teams tackles and one fumble recovery on special teams.
- Started all three playoff games in a nickel defense and totaled six tackles, one interception and one pass defensed.
- Picked off QB Ryan Tannehill in the end zone with nine seconds to play to secure the win vs. Miami (9/18). Also had one tackle and one pass defensed.
- Recovered a fumble forced by Brandon Bolden on a kickoff that set up a touchdown run by Jacoby Brissett in the first quarter of the win vs. Houston (9/22).
- Finished tied for second-highest on the team with a season-high six tackles in the win at San Francisco (11/20).
 Also forced a fumble in the first quarter.
- Picked off quarterback Brock Osweiler for a 31-yard return in the Divisional Round victory vs. Houston (1/14). Added one tackle and a pass defensed in the win.

2015 (16/5, 2/2)

- Played in all 16 regular-season contests with five starts two games (vs. TEN 12/20 and at NYJ 12/27) at safety in place of an injured Devin McCourty and three in nickel defense. Recorded 19 tackles, a career-high three interceptions, five passes defensed and one special teams tackle.
- Started both playoff games at defensive back and registered one pass breakup.

HONORS & AWARDS

2017: Team Captain

THE CLOSER

Throughout his six NFL seasons, Duron Harmon has shown a knack for notching late-game interceptions. Of his 21 career picks, 13 have come in the fourth quarter, with six of those occurring during the final two minutes of the second half.

4TH QUARTER INTERCEPTIONS

Date	Opponent	Result										
10/27/13	vs. MIA	W, 27-17										
11/3/13	vs. PIT	W, 55-31										
1/10/15*	vs. BAL	W, 35-31*										
9/10/15	vs. PIT	W, 28-21										
10/29/15	vs. MIA	W, 36-7										
9/18/16	vs. MIA	W, 31-24										
1/14/17*	vs. HOU	W, 34-16*										
9/24/17	vs. HOU	W, 36-33										
11/26/17	vs. MIA	W, 35-17										
12/17/17	at PIT	W, 27-24										
12/2/18	vs. MIN	W, 24-10										
12/16/18	at PIT	L, 10-17										
1/4/20*	vs. TEN	L, 20-13										

INTERCEPTIONS IN THE FINAL 2 MINUTES

Date	Opponent	Time Remaining
10/27/13	vs. MIA	0:55
01/10/15*	vs. BAL	1:46*
9/18/16	vs. MIA	0:09
9/24/17	vs. HOU	0:03
11/26/17	vs. MIA	1:54
12/17/17	at PIT	0:09

* Playoff Game

HARMON INTERCEPTION NOTES:

Ten of 17 occurred in the 4th guarter.

(13 of 21 including postseason)

Five of 17 occurred in the final two minutes of a game.

· (Six of 20 including postseason)

Five of 17 occurred in the end zone.

• (Four of 20 including postseason)

Nine of 17 occurred inside the Patriots red zone.

· (12 of 20 including postseason)

Thirteen of 17 occurred inside the Patriots 35-yard line.

• (16 of 20 including postseason)

Five of 17 have occurred against Miami.

· (Four of five against Ryan Tannehill)

Ten of 17 have occurred against either Miami or Pittsburgh.
Eleven of 17 have occurred at Gillette Stadium.

- · (14 of 21 including postseason)
- Started at defensive back as part of the nickel defense and registered his first interception of the season when he picked off Ben Roethlisberger in the season-opening win vs. Pittsburgh (9/10).
- Played in nickel situations and on special teams at Buffalo (9/20) and tallied an interception in his second straight

game.

- Nabbed his third interception of the season vs. Miami (10/29) and made one tackle.
- Started at safety and recorded a season-high five tackles at N.Y. Jets (12/27).
- Contributed on special teams and defense, posting one tackle in the win vs. N.Y. (10/25).

2014 (16/0, 3/0)

- Played in all 16 regular-season games as a reserve and posted 12 tackles, one interception, one pass defensed, one fumble recovery and one special teams tackle.
- Appeared in all three playoff contests as a sub and made one tackle, one interception and defensed one pass.
- Recovered a fumble forced by Kyle Arrington in the win vs. Cincinnati (10/5), setting up a Patriots field goal.
- Played as part of the dime package in the win at Buffalo (10/12), posting a season-high three tackles.
- Recorded his first interception of the season when he picked off Ryan Tannehill and returned it 60 yards to the Dolphins 8-yard line in the win vs. Miami (12/14).
- Intercepted a Joe Flacco pass in the end zone with 1:39 left to preserve the Patriots 35-31 lead and ultimately clinch the AFC Divisional win vs. Baltimore (1/10). It was his first career postseason interception.

2013 (15/3, 2/0)

- Played in 15 regular-season games and made three starts, registering 30 tackles, two interceptions and four passes defensed.
- · Appeared as a reserve in both playoff contests.

- Was inactive at Buffalo (9/8).
- Played in his first NFL game, appearing mainly on special teams vs. N.Y. Jets (9/12). Also registered his first career tackle on defense
- Intercepted his first career pass vs. Miami (10/27) late in the fourth quarter to help seal the win for New England.
- Came on in relief of Steve Gregory at safety vs. Pittsburgh (11/3) after Gregory left in the third quarter with a thumb injury and did not return. Made four tackles and intercepted a pass for the second straight game, returning the pick 42 yards that led to a Patriots touchdown two plays later.
- Made his first career start in place of injured Steve Gregory at safety at Carolina (11/18).
- Started his second consecutive game at safety vs. Denver (11/24) and compiled a career-high 11 tackles.
- Started the regular-season finale vs. Buffalo (12/29) in place of injured Devin McCourty and made three tackles.

COLLEGE

- Earned All-Big-East First Team honors as a junior and senior
- · Started 27-of-50 games in his college career.

PERSONAL

- Born Jan. 24, 1991.
- 2008 Gatorade State Player of the Year in Delaware.
- Duron and wife, Christine, have three sons, Chris, Dallas and Captain.
- · Majored in labor studies at Rutgers.

DURON HARMON STATISTICS

POS: DB HT: 6-1 WT: 205 LBS YEAR: 7TH ACQ: D3b-13 (91ST) COLLEGE: RUTGERS BORN: 1/24/91

REGULAR SEASON DEFENSIVE STATISTICS

			TACKLES							NTERCE	PTIC	NS		٨	IISCE	LLAN	EOUS	;
Year	Team	G/S	TT	UT	Α	S	YDS	NO	YDS	AVG	LG	TD	PD	FF	FR	YDS	TD	SPT
2013	Patriots	15/3	30	23	7	0.0	0.0	2	44	22.0	42	0	4	0	0	0	0	0
2014	Patriots	16/0	12	8	4	0.0	0.0	1	60	60.0	60	0	1	0	1	0	0	1
2015	Patriots	16/5	19	13	6	0.0	0.0	3	50	16.7	30	0	5	0	0	0	0	1
2016	Patriots	16/4	27	22	5	0.0	0.0	1	0	0.0	0	0	2	1	1	0	0	2
2017	Patriots	16/3	23	16	7	0.0	0.0	4	12	3.0	12	0	7	0	0	0	0	0
2018	Patriots	16/6	38	32	6	0.0	0.0	4	0	0.0	0	0	4	0	1	0	0	0
2019	Patriots	16/8	24	18	6	0.0	0.0	2	27	13.5	27	0	4	0	0	0	0	0
Totals	– 7 Years	111/29	173	132	41	0.0	0.0	17	193	11.4	60	0	27	1	3	0	0	4

Additional Statistics: 1 Special Teams Fumble Recovery vs. Houston (9/22/16).

POSTSEASON DEFENSIVE STATISTICS

				TA	ACKL	ES			11	ITERCE	PTIC	NS		٨	1ISCE	LLAN	EOUS	;
Year 2013	Team Patriots	G/S 2/0	77 0	UT 0	A 0	S 0.0	YDS 0.0	NO	YDS 0	AVG 0.0	LG 0	TD	PD 0	FF 0	FR 0	YDS 0	TD	SPT 0
2014	Patriots	3/0	1	1	0	0.0	0.0	1	0	0.0	0	0	1	0	0	0	0	0
2015	Patriots	2/2	0	0	0	0.0	0.0	0	0	0.0	0	0	1	0	0	0	0	0
2016	Patriots	3/3	6	3	3	0.0	0.0	1	31	31.0	0	0	1	0	0	0	0	0
2017	Patriots	3/0	6	4	2	0.0	0.0	1	8	8.0	8	0	1	0	0	0	0	0
2018	Patriots	3/0	0	0	0	0.0	0.0	0	0	0.0	0	0	0	0	0	0	0	0
2019	Patriots	1/0	2	2	0	0.0	0.0	1	0	0.0	0	0	1	0	0	0	0	0
Totals -	- 7 Years	15	10	5	0.0	0.0	4	39	13.0	8	0	5	0	0	0	0	0	

HARMON'S CAREER GAME-BY-GAME

		•••			•	•	_	_	•	•	_	_		4				•										
2013 OPPONEN	T P/S	TT	UT	Α	S	YDS	INT	YDS	PD	FF	FRS	PT	01/	10		Baltimore	р	1	1	0	-		1	0	1		-	-
09/08 at Buffalo					- 1	nactiv	/e						01/	18		Indianapolis	p	0	0	0	-	-			-			-
09/12 N.Y. Jets	р	1	1	0	-	-	-		-	-	-	-	02/	01		Seattle	p	0	0	0	-	-			-	-	-	-
09/22 Tampa Bay	p	1	0	1						-		-	20	14 Pc	ost	season	3/0	1	1	0	0.0	0.0	1	0	1	0	0	0
09/29 at Atlanta	р	0	0	0		-	-		-	-	-	-	_	_	_					_								
10/06 at Cincinnati	р	1	0	1		-	-		-	-	-	-	20	15		OPPONENT	P/S	TT	UT	Α	s	YDS	INT	YDS	PD	FF	FRS	PT
10/13 New Orlean	is p	1	1	0	-	-	-		-	-	-	-	09/	10		Pittsburgh	S	3	2	1	-	-	1	0	1	-	-	-
10/20 at N.Y. Jets	р	1	1	0		-		-	1	-	-	-	09/	20	at	Buffalo	р	0	0	0		-	1	20	1			-
10/27 Miami	р	0	0	0	-	-	1	2	1	-	-	-	09/	27		Jacksonville	p	1	1	0	-	-			-	-	-	-
11/03 Pittsburgh	p	4	3	1			1	42	1	-		-	10/	11	at	Dallas	р	0	0	0					1			
11/18 at Carolina	S	3	2	1		-		-	-	-	-	-	10/	18	at	Indianapolis	S	2	2	0		-			-			-
11/24 Denver	S	11	8	3	-	-	-		-	-	-	-	10/	25		N.Y. Jets	р	1	1	0	-	-			-	-	-	-
12/01 at Houston	р	2	2	0								-	10/	29		Miami	р	1	0	1			1	30	2			-
12/08 Cleveland	р	0	0	0	-	-	-		-	-	-	-	11/0	8(Washington	р	1	0	1	-	-			-	-	-	-
12/15 at Miami	р	0	0	0		-	-		-	-	-	-	11/1	5	at	N.Y. Giants	p	1	1	0	-	-			-	-		
12/22 at Baltimore	p	2	2	0					1			-	11/2	23		Buffalo	р	0	0	0					-			-
12/29 Buffalo	S	3	3	0		-		-	-	-	-	-	11/2	9	at	Denver	р	0	0	0		-			-			-
2013 Totals	15/3	30	23	7	0.0	0.0	2	44	4	0	0	0	12/	06		Philadelphia	S	3	3	0		-			-			-
01/11 Indianapoli	s p	0	0	0		-		-	-	-	-	-	12/	13	at	Houston	р	0	0	0		-			-			-
01/19 at Denver	p	0	0	0	-	-	-	-	-		-	-	12/	20		Tennessee	S	0	0	0	-	-	-	-	-		-	-
2013 Postseason	2/0	0	0	0	0.0	0.0	0	0	0	0	0	0	12/	27	at	N.Y. Jets	S	5	3	2	-	-	-	-	-		-	1
				_	_								01/	03	at	Miami	p	1	0	1	-	-	-	-	-		-	-
2014 OPPONEN	T P/S	TT	UT	Α	S	YDS	INT	YDS	PD	FF	FRS	PΤ	20	15 To	otal	S	16/5	19	13	6	0.0	0.0	3	50	5	0	0	1
09/07 at Miami	p	1	0	1					-	-	-	-	01/	16		Kansas City	S	0	0	0					1	-		-
09/14 at Minnesota	р	1	0	1	-	-	-	-	-	-	-	-	01/	24	at	Denver	S	0	0	0	-	-	-	-	-	-	-	-
09/21 Oakland	p	0	0	0					-	-	-	-	20	15 P	ost	season	2/2	0	0	0	0.0	0.0	0	0	1	0	0	0
09/29 at Kansas City	р	2	2	0	-	-	-	-	-	-	-	-	_		_													
10/05 Cincinnati	p	0	0	0					-	-	1	1	20			OPPONENT	P/S	TT	UT	Α	S	YDS	INT	YDS	PD	FF	FRS	PT
10/12 at Buffalo	p	3	2	1	-	-	-	-	-	-	-	-	09/		at	Arizona	p	1	1	0	-	-	-	-	-	-	-	-
10/16 N.Y. Jets	p	1	1	0	-	-	-	-	-	-	-	-	09/			Miami	p	1	1	0	-	-	1	0	1	-	-	-
10/26 Chicago	p	1	1	0	-	-	-	-	-	-	-	-	09/			Houston	S	1	1	0	-	-	-	-	-	-	1	-
11/02 Denver	p	0	0	0	-	-	-	-	-	-	-	-	10/			Buffalo	p	0	0	0	-	-	-	-	-	-	-	-
11/16 at Indianapoli	s p	0	0	0	-	-	-	-	-	-	-	-			at	Cleveland	p	1	1	0	-	-	-	-	-	-	-	-
11/23 Detroit	p	0	0	0	-	-	-	-	-	-	-	-	10/			Cincinnati	S	3	3	0	-	-	-	-	-	-	-	-
11/30 at Green Bay	p	0	0	0	-	-	-	-	-	-	-	-			at	Pittsburgh	p	2	0	2	-	-	-	-	-	-	-	-
12/07 at San Diego	p	1	1	0	-	-	-	-	-	-	-	-	10/	30	at	Buffalo	p	1	1	0	-	-	-	-	-	-	-	-
12/14 Miami	p	0	0	0	-	-	1	60	1		-	-	11/1			Seattle	S	2	1	1	-	-	-	-	-	-	-	-
12/21 at N.Y. Jets	p	1	1	0	-		-	-	-			-	11/2			San Francisco	p	6	6	0	-		-	-	-	1	-	-
12/28 Buffalo	p	1	0	1	-	-	-	-	-	-	-	-	11/2		at	N.Y. Jets	p	0	0	0	-	-	-	-	-	-	-	-
2014 Season	16/0	12	8	4	0.0	0.0	1	60	1	0	0	1	12/)4		Los Angeles	р	2	1	1	-		-	-	-	-	-	-

HARMON'S CAREER **GAME-BY-GAME** (CONT.)

12/12	Baltimore	р	3	2	1	-	-	-	-	-	-	-	1	01/13		Tennessee	p	0	0	0	-	-	-	-	-	-	-	-
12/18 at	Denver	p	1	1	0	-	-	-	-	-		-		01/21		Jacksonville	p	1	1	-	-	-	-	-	-	-	-	-
12/24	N.Y. Jets	S	3	3	0	-	-	-	-	-		-		02/04	1	Philadelphia	S	5	3	2	-	-	1	8	1	-	-	-
01/01 at	Miami	p	0	0	0	-	-	-	-	-	-	-	1	2017	Pos	tseason	3/1	6	4	2	0.0	0.0	1	8	1	0	0	0
2016 Tota	ıls	16/8	27	22	5	0.0	0.0	1	0	1	1	1	2	. —	_				_									
01/14	Houston	S	1	0	1	-	-	1	31	1		-		2018	3	OPPONENT	P/S	π	UT	· A	S	YDS	INT	YDS	PD	FF	FR S	PT
01/22	Pittsburgh	S	2	0	2	-	-	-	-	-	-	-		09/0	9	Houston	p	3	2	1	-	-	-	-	-	-	-	-
02/05	Atlanta	S	3	3	0	-	-	-	-	-		-		09/16	at	Jacksonville	p	2	2	0	-	-	-	-	-	-	1	-
2016 Pos	tseason	3/3	6	3	3	0.0	0.0	1	31	1	0	0	0	09/2	at	Detroit	S	8	7	1	-	-	-	-	-	-	-	-
					-									09/3)	Miami	p	0	0			-	-	-	-	-	-	-
2017	OPPONENT	P/S	TT	UT	Α	5	YDS	INT	YDS	PD	FF	FR.	SPI	10/04	ļ	Indianapolis	p	2	1	1		-	-	-	-	-	-	-
09/07	Kansas City	S	0	0	0	-	-	-	-	-	-	-		10/14		Kansas City	p	3	3	0	-	-	1	0	1	-	-	-
09/17 at	New Orleans	S	3	2	1	-	-			-	-	-		10/21	at	Chicago	S	1	1	0		-	-	-	-	-	-	-
09/24	Houston	S	2	2	0	-	-	1	12	1	-	-		10/29	at	Buffalo	p	0	0	0		-	-	-	-	-	-	-
10/01	Carolina	p	2	2	0	-	-			-	-	-		11/04		Green Bay	p	3	2	1		-	-	-	-	-	-	-
10/05 at	Tampa Bay	p	1	0	1	-	-	-	-	1	-	-		11/11	at	Tennessee	S	3	3	0	-	-	-	-	-	-	-	-
10/15 at	N.Y. Jets	p	3	2	1	-	-	-	-	1	-	-		11/25	at	N.Y. Jets	p	5	4	- 1	-	-	-	-	-	-	-	-
10/22	Atlanta	p	4	1	3	-	-			1	-	-		12/02		Minnesota	p	1	1	0		-	1	0	1	-	-	-
10/29	L.A. Chargers	p	0	0	0	-	-	-	-	-	-	-		12/09	at	Miami	S	2	2	0	-	-	-	-	-	-	-	-
11/12 at	Denver	p	2	2	0	-	-	-	-	-	-	-		12/16	at	Pittsburgh	S	1	1	0	-	-	2	0	2	-	-	-
11/19 at	0akland	p	1	1	0	-	-	1	0	1	-	-		12/23		Buffalo	p	1	1	0		-	-	-	-	-	-	-
11/26	Miami	p	1	1	0	-	-	1	0	1	-	-		12/30)	N.Y. Jets	S	3	2	1	-	-	-	-	-	-	-	-
12/03 at	Buffalo	p	0	0	0	-	-			-	-	-		2018	Tota	ıls	16/6	38	32	6	0.0	0.0	4	0	4	0	1	0
12/11 at	Miami	p	1	1	0	-	-			-	-	-		01/13		L.A. Chargers	p	0	0	0		-	-	-	-	-	-	-
12/17 at	Pittsburgh	p	1	1	0	-	-	1	0	1	-	-		01/20	at	Kansas City	p	0	0	0	-	-	-	-	-	-	-	-
12/24	Buffalo	p	2	1	1	-	-	-	-		-	-		02/0	at	L.A. Rams	p	0	0	0	-	-	-	-	-	-	-	-
12/31	N.Y. Jets	p	0	0	0	-	-	-	-		-	-		2018	Pos	tseason	0	0	0	0.0	0.0	0	0	0	0	0	0	0
2017 Tota	ıls	16/3	23	16	7	0.0	0.0	4	12	7	0	0	0)														



DAMIEN **HARRIS**

🦈 **37** | RUNNING BACK

HT: 5-11 | **WT:** 213 | **Born:** 2/11/1997 | **Exp. (NFL/Patriots):** Rookie |

GP/GS (Playoffs): 2/0 (0/0) | Acq: D3b-19 (87th) College: Alabama | Hometown: Richmond, Ky.

PRONOUNCED day-MEE-en CAREER TRANSACTIONS

Damien Harris was drafted by the New England Patriots in the third round (87th overall) of the 2019 NFL Draft.

SEASONAL REVIEWS

2019 (2/0, 0/0)

- Was inactive for the season-opening victory vs. Pittsburgh (9/8) and for the win at Miami (9/15).
- Made his NFL debut on special teams during the win vs. the N.Y. Jets (9/22).
- Was inactive for wins at Buffalo (9/29), at Washington (10/6) and vs. N.Y. Giants (10/10).
- Saw his first career offensive snaps as a reserve in the win at the New York Jets (10/21). Carried the ball four times for 12 yards in the fourth quarter of the game.
- Was inactive for the final nine games of the regular season and the AFC Wild Card loss vs. Tennessee (1/4).

COLLEGE

- Totaled 3,070 career yards to rank eighth all-time at Alabama and make him one of just eight backs in program history to eclipse the 3,000-yard mark.
- Averaged 6.4 yards per carry on 477 carries for his career to set the Alabama all-time career mark (minimum 400 rushes).
- Registered nine 100-yard performances for his career, including two in 2018, to tie for ninth in UA annals.
- Selected to the All-SEC second team by the conference coaches as a senior.

EXTRA POINTS

- RB Damien Harris is the 14th player from Alabama to be drafted by the Patriots.
- Accumulated a team-leading 876 yards with nine scores on a team-high 150 carries for an average of 5.8 yards per tote as a senior.
- Alabama's leading rusher for a second consecutive season, finishing with 1,000 yards on only 135 carries, after tallying a team-high 1,037 yards in as a junior in 2017.
- Earned the role as the Tide's primary tailback in 2016 following the departure of Heisman Trophy winner Derrick Henry. Rushed 146 times for a team-leading 1,037 yards with two rushing scores. Added 14 catches for 99 yards and two touchdowns to average 7.1 yards per catch.

PERSONAL

- · Was 2013 Gatorade Kentucky Player of the Year.
- Finished his high school career with the second-most touchdowns in state history (122 total; 113 rushing) and the 11th-most rushing yards (6,748)
- A knee injury limited Harris to 1,474 yards and 23 TDs in seven games during the 2014 season.,
- Rushed for 2,621 yards and 42 touchdowns as a junior in 2013

DAMIEN HARRIS **STATISTICS**

POS: RB HT: 5-11 WT: 213 LBS YEAR: ROOKIE ACQ: D3b-19 (87TH) COLLEGE: ALABAMA BORN: 2/11/97

REGULAR SEASON OFFENSIVE STATISTICS

					RUSHING				RECEIVING	9		
Year	Team	G/S	NO	YDS	AVG	LG	TD	NO	YDS	AVG	LG	TD
2019	Patriots	2/0	4	12	3.0	13	0	0	0	0.0	0	0
Totals – 1 Year 2/0			4	12	3.0	13	0	0	0	0.0	0	0

POSTSEASON OFFENSIVE STATISTICS

RUSHING										RECEIVING	G		
Year	Team	G/S	NO	YDS	AVG	LG	TD	NO	YDS	AVG	LG	TD	
2019	Patriots	0/0		I	nactive								
Totals	– 1 Year	0/0	0	0	0.0	0	0	0	0	0.0	0	0	



N'KEAL **HARRY**

15 | WIDE RECEIVER

HT: 6-4 | WT: 225 | Born: 12/17/1997 | Exp. (NFL/Patriots): Rookie | GP/GS (Playoffs): 7/5 (1/1) | Acq: D1a-19 (32nd)
College: Arizona State | Hometown: Chandler, Ariz.

PRONOUNCED nuh-KEEL CAREER TRANSACTIONS

N'Keal Harry was drafted by the New England Patriots in the first round (32nd overall) of the 2019 NFL Draft.

SEASONAL REVIEWS

2019 (7/5, 1/1)

- · Placed on injured reserve on Sept. 2.
- Activated to the 53-man roster from injured reserve on Nov. 2.
- · Was inactive in the loss at Baltimore (11/3).
- Made his Patriots debut and hauled in three passes for 18 yards while also contributing on the punt return team in the win at Philadelphia (11/17). Made his first career reception on an 11-yard pass from Tom Brady to gain a first down on a second-and-10 attempt in the second quarter.
- Made his first career start and caught one pass for a 10yard touchdown in the win vs. Dallas (11/24). His first quarter touchdown was the first of his career and made him the 75th different player to catch a touchdown pass from Tom Brady, extending his NFL record. Also lined up on special teams during punt return situations.
- Started at wide receiver for the second consecutive week and did not accrue any statistics in the loss at Houston (12/1).
- Caught one pass for 12 yards in the loss vs. Kansas City (12/8).
- Started his third game of the season at wide receiver and made two receptions for 15 yards and one touchdown, along with carrying the ball for the first time in his career, registering two carries for 22 yards in the win at Cincinnati (12/15).
- Started his fourth career game and caught two passes for 21 yards and carried the ball twice for 18 yards in the win vs. Buffalo (12/21).
- Started his fifth game of the season and made three catches for 29 yards and added one carry of nine yards in the loss vs. Miami (12/29). Made an 18-yard reception in the second quarter that set a new career-long and helped the Patriots offense move inside the Dolphins 10-yard line.
- Started at wide receiver in his first career playoff appearance and caught two passes for 21 yards while carrying the ball once for seven yards in the AFC Wild Card loss vs. Tennessee (1/4).

COLLEGE

 Appeared in 37 career games over three seasons at Arizona State and hauled in 213 receptions for 2,889 total yards and 22 touchdowns. Also registered 23 career rushing

EXTRA POINTS

 N'Keal Harry was the first wide receiver drafted by the Patriots in the first round since the team picked WR Terry Glenn with the seventh overall pick in 1996.

attempts for 144 yards and three touchdowns.

- Named to Pac-12 All-Conference team at wide receiver (first team) and return specialist (second team) as a junior in 2018. Returned nine punts for 152 yards with one touchdown in 2018.
- Leaves Arizona State as third in program history in both career receptions and career receiving yards.

PERSONAL

- Earned a five-star rating from Rivals.com, tabbed as the top prospect in the state of Arizona. Was No.1 wide receiver prospect ranked by ESPN.
- Finished high school career with 119 catches for 2,715 yards receiving and 25 touchdowns. Won state title in 2014.
- Averaged 21 points and 10 rebounds per game during his career as a varsity basketball player.

NOTES

- Harry is the highest drafted wide receiver by New England in the Bill Belichick era.
- The Patriots have drafted four wide receivers in the second round under Belichick with WR Aaron Dobson in 2013, Chad Jackson in 2006, Bethel Johnson in 2003 and Deion Branch in 2002.
- Harry is the second wide receiver ever drafted by New England out of Arizona State. The Patriots drafted WR Devin Lucien in the seventh round out of Arizona State in 2016.
- The Patriots have now selected seven wide receivers in the first round of the draft in team history.
- Harry is the second of two wide receivers taken in the first round of the 2019 NFL Draft. Baltimore selected WR Marquise Brown with the 24th overall pick.
- Harry is now the third wide receiver that was drafted in the first round on the Patriots. Demaryius Thomas was originally drafted by Denver in the first round of the 2010 NFL Draft with the 22nd overall pick, and Phillip Dorsett was originally a first round draft pick by Indianapolis in the 2015 NFL Draft with the 29th overall pick.
- Was college teammates with 2018 sixth-round draft pick LB Christian Sam.

N'KEAL HARRY **STATISTICS**

POS: WR HT: 6-4 WT: 225 LBS YEAR: ROOKIE ACQ: D1-19 (32ND) COLLEGE: ARIZONA STATE BORN: 12/17/97

				F	RECEIVING	ì				RUSHING		
Year	Team	G/S	NO	YDS	AVG	LG	TD	NO	YDS	AVG	LG	TD
2019	Patriots	7/5	12	105	8.8	18	2	5	49	9.8	18	0
Totals	– 1 Year	7/5	12	105	8.8	18	2	5	49	9.8	18	0
POST.	SEASON O	FFENSIVI	STATIS	TICS —								
					RECEIVING	;				RUSHING		

				F	RECEIVING	j			RUSHING			
Year	Team	G/S	NO	YDS	AVG	LG	TD	NO	YDS	AVG	LG	TD
2019	Patriots	1/1	2	21	10.5	14	1	7	7.0	7	0	
Totals -	– 1 Year	1/1	2	21	10.5	14	0	1	7	7.0	7	0



DONT'A **HIGHTOWER**



HT: 6-3 | WT: 260 | Born: 3/12/1994 | Exp. (NFL/Patriots): 8/8 GP/GS (Playoffs): 102/99 (16/16) | Acq: D1b-12 (25th) College: Alabama | Hometown: Lewisburg, Tenn.





PRONOUNCED don-TAY CAREER TRANSACTIONS

Dont'a Hightower was re-signed by the New England Patriots as an unrestricted free agent on March 16, 2017 ... Originally drafted by New England in the first round (25th overall) of the 2012 NFL Draft.

SEASONAL REVIEWS

2019 (15/15, 1/1)

- Selected to the AFC Pro Bowl team for the second time in his career and first time since 2016..
- · Named a co-captain for the third time in his career.
- Started at linebacker and contributed defensively with six total tackles in the season-opening victory vs. Pittsburgh (9/8).
- Started at linebacker and finished with three tackles as part of a dominant defensive unit that surrendered only 184 yards of total offense in the victory at Miami (9/15).
- Finished with three tackles and combined with DL Adam Butler for a half-sack for a 3-yard loss during the victory vs. N.Y. Jets (9/22).
- · Was inactive due to injury for the win at Buffalo (9/29).
- Finished as the team's leading tackler with eight total stops, while also adding 1½ sacks and a pass defensed in the victory at Washington (10/6).
- Started and made three tackles with one quarterback hit during the victory vs. N.Y. Giants (10/10). Left the game due to an injury late in the game.
- Started and recorded one tackle with one pass defensed in the win at N.Y. Jets (10/21).
- Started at linebacker and made three tackles in the win vs. Cleveland (10/27). Also recovered a fumble that was forced by Lawrence Guy in the first quarter and returned it 26 yards for a touchdown. The touchdown was the second of his career and first since his first career game with the Patriots, Sept. 3, 2012 at Tennessee.
- Started at linebacker and led the team with 13 tackles and one tackle for loss in the loss at Baltimore (11/3).
- Recorded one sack and three quarterback hits in the win at Philadelphia (11/17).
- Made six tackles and added a pass defensed in the win vs. Dallas (11/24).
- Registered six tackles and one sack in the loss at Houston (12/1).
- · Recorded five tackles in the loss vs. Kansas City (12/8).
- Played in his 100th career game and made three tackles in the win at Cincinnati (12/15).

EXTRA POINTS

- Hightower first drew recognition his sophomore year of high school when the team's starting running back quit the team. In the last four games of the season, Hightower rushed for over 1,000 yards and seven touchdowns. After growing to 6'2" prior to his junior year, Hightower was moved to linebacker and tight end. He collected 98 tackles, two sacks, and seven forced fumbles at LB; at TE, he caught 18 passes for 253 yards and four touchdowns. Having grown to 6'3" as a senior, Hightower again switched positions, playing defensive end. After recording 168 tackles (14 for loss), five forced fumbles, five interceptions and four fumble recoveries, he was named 3A Mr. Football Lineman of the Year and Defensive Most Valuable Player in 2007.
- Hightower and Russell Maryland (two national championships at University of Miami and three Super Bowl Championships with Dallas) are the only two players in NFL history with multiple national championships and Super Bowl titles.

VIDEO FEATURES

- Dont'a used his platform in "My Cause, My Cleats" to raise awareness for single parent households after being raised by a single mother.
- Started and made five tackles with 1.5 sacks and one pass defensed in the win vs. Buffalo (12/2). His 1.5 sacks marks the second game of the season where Hightower recorded multiple sacks and the fourth such game of his career.
- Made six tackles and recorded one quarterback hit in the loss vs. Miami (12/29).
- Led the team with nine tackles including one tackle-forloss and one quarterback hit in the AFC Wild Card loss vs. Tennessee (1/4).

2018 (15/15, 3/3)

- Started all 15 regular-season games he appeared in and totaled 48 tackles, one sack, one fumble recovery, one interception, one pass defensed and blocked one punt.
- Started all three postseason contests and posted six tackles, two sacks and one pass defensed en route to victory over the L.A. Rams (2/3) in Super LIII.
- Was inactive due to injury at Buffalo (10/29).
- Started at linebacker and contributed with two tackles as well as a fumble recovery on a mishandled handoff by QB Deshaun Watson on the Texans opening offensive drive that led to a Patriots touchdown on the ensuing posses-

sion of the season-opening victory vs. Houston (9/9).

- Started and finished with two tackles and a first-quarter interception of QB Patrick Mahomes that was returned 27 yards to the Chiefs 4-yard line in the victory vs. Kansas City (10/14). The Patriots scored a touchdown on the ensuing play to take the lead.
- Started at linebacker and was a key contributor with four tackles, while also making an impact on special teams where he blocked a third-quarter punt that was returned 29 yards for a touchdown by LB Kyle Van Noy in the victory at Chicago (10/21). It was the first blocked punt returned for a touchdown by the Patriots since 1996. He was named AFC Special Teams Player of the Week for his efforts.
- Made the start at linebacker and finished with two tackles, while also adding a first quarter sack of QB Ryan Tannehill for a 9-yard loss in the game at Miami (12/9).
- Started at linebacker and was a key contributor defensively as part of a unit that surrendered only three points in the Super Bowl LIII victory vs. the Los Angeles Rams (2/3). Finished with two tackles, two sacks of QB Jared Goff for a total of 15 yards lost and a pass defensed in the win.

2017 (5/5, 0/0)

- · Named a co-captain for the second-consecutive season.
- Started all five regular-season games he appeared in and totaled 14 tackles and two sacks before suffering a season-ending injury and being placed on injured reserve on Nov. 7.
- Was inactive at New Orleans (9/17), vs. Houston (9/24) and vs. L.A. Chargers (10/29) due to injury.
- Started at defensive end in the nickel defense and totaled two tackles before exiting the game in the third quarter due to injury vs. Kansas City (9/7).
- Started at linebacker and contributed with two tackles while adding a sack of QB Cam Newton for a 12-yard loss vs. Carolina (10/1).
- Made the start at linebacker and tied for the team lead with seven tackles while also adding a sack of QB Josh McCown for a 7-yard loss in the win at N.Y. Jets (10/15).
- Started at linebacker and finished with one tackle before exiting the game in the fourth quarter due to injury in the win vs. Atlanta (10/22).

2016 (13/13, 3/3)

- · Named a co-captain for the first time.
- · Selected to his first career Pro Bowl.
- Started all 13 regular-season games he played in and registered 65 tackles, 2½ sacks, two passes defensed, a forced fumble and one safety.
- Started all three playoff contests and totaled 13 tackles, one sack and one forced fumble.

HONORS & AWARDS

2019: Team Captain, Pro Bowl

2018: AFC Special Teams Player of the Week (Week 7)

2017: Team Captain, AFC Special Teams Player of the Week (Week 7)

2016: Team Captain, Pro Bowl, Associated Press All Pro Second Team, PFWA All-AFC Team, AFC Defensive Player of the Week (Week 6)

MR. FEBRUARY

Hightower has made two Super-Bowl altering plays during his career and was part of a record-setting performance in another.

- In Super Bowl XLIX vs. Seattle, Hightower made a crucial tackle on Seahawks RB Marshawn Lynch at the 1-yard line the play before CB Malcolm Butler intercepted Seattle OB Russell Wilson to seal the victory in the waning moments.
- New England trailed the Atlanta Falcons, 28-12, midway through the fourth quarter when Hightower stripsacked Falcons OB Matt Ryan at the Atlanta 25-yard line. The fumble was recovered by the Patriots and the turnover led to a touchdown that helped spark the record comeback in Super Bowl LI.
- Led a defensive unit in the Super Bowl LIII win over the L.A. Rams (2/3/19). Hightower recorded two sacks and a pass defensed as part of a stifling defense that became the second team in Super Bowl history to hold its opponent to just three points.
- Was inactive due to injury vs. Miami (9/18), vs. Houston (9/22) and vs. N.Y. Jets (12/24).
- · Notched two double-digit tackle games in 2016:
 - Week 6 vs. Cincinnati (13)
 - Week 10 vs. Seattle (10)
- Sacked QB Andy Dalton in the end zone for an 8-yard loss and safety in the win vs. Cincinnati (10/16). Also led the team with 13 total tackles and was named AFC Defensive Player of the Week for his Week 6 performance.
- Finished with a team-leading 10 total tackles to mark his 15th career 10-plus tackle game vs. Seattle (11/13).
- Led the team with eight total tackles in the Divisional Round victory vs. Houston (1/14).
- Totaled two tackles and had a key third-down strip-sack of Atlanta quarterback Matt Ryan with less than 10 minutes to play in regulation of Super Bowl LI (2/5) that led to a Patriots scoring drive that cut the team's deficit to one possession and aided their 25-point comeback victory.

2015 (12/12, 2/2)

- Started all 12 regular-season games he played in and recorded 62 tackles, 3½ sacks, two passes defensed and one fumble recovery.
- Started both postseason contests and registered 12 tackles, two passes defensed and one fumble recovery.
- · Was inactive for four games due to injury.
- Posted a season-high 13 tackles and a half-sack at Buffalo (9/20).
- Recorded four tackles and a nine-yard sack on Brandon Weeden in the win at Dallas (10/11) before leaving the game with an injury.
- Returned to action after missing the previous game due to injury and finished with 10 solo tackles and recovered a fumble after Chandler Jones strip-sacked Ryan Fitzpatrick in the first quarter of the win vs. the New York Jets (10/25).
- Recorded three tackles before leaving the game with a knee injury in the second quarter at Denver (11/29).

 Returned to action after missing two games with an injury and recorded two tackles and one pass defensed, before leaving the game in the third quarter with a knee injury in the win vs. Tennessee (12/20).

2014 (12/12, 3/3)

- Started all 12 regular-season games he played in and finished second on the team with 92 tackles, a career-high six sacks, two passes defensed and one forced fumble. Took over the defensive communication role after Jerod Mayo was lost for the season due to injury in October.
- · Started all three playoff games and compiled 16 tackles.
- Was inactive vs. Cincinnati (10/5), at Buffalo (10/12), at San Diego (12/7) and vs. Buffalo (12/28) due to injury.
- Recorded his first career two-sack game in the win at Minnesota (9/14), taking down Matt Cassel twice for a total loss of 22 yards. Also posted eight tackles.
- Returned from injury to start at linebacker and played every defensive snap in the win vs. N.Y. Jets (10/16), finishing with a season-high 13 tackles and one sack.
- Posted 10 tackles, including three for losses, and one sack for a loss of 9 yards at Green Bay (11/30).
- Returned from injury to start at linebacker and played every defensive snap in the win vs. Miami (12/14), finishing with eight tackles, a half-sack and his first career forced fumble.
- Played every defensive snap and led the team with 11 tackles and one sack for a 10-yard loss in the win at N.Y. Jets (12/21).
- Posted eight tackles, including two for losses, in the AFC Divisional win vs. Baltimore (1/10).
- Started at linebacker and played every defensive snap in the Super Bowl XLIX win vs. Seattle (2/1), finishing with five tackles. Stopped Marshawn Lynch at the 1-yard line with one minute left to play in the game, preventing a go-ahead touchdown. Malcolm Butler intercepted Russell Wilson on the next play to seal the 28-24 win.

2013 (16/14, 2/2)

- Played in all 16 regular-season games with 14 starts and led the team with 137 tackles, one sack and three passes defensed.
- Finished first on the team with seven double-digit tackle performances.
- Started both playoff games and compiled 16 tackles and his first career interception.
- Took over defensive play-calling duties after Jerod Mayo was placed on injured reserve.
- Registered a career-high 16 tackles at N.Y. Jets (10/20).
- Posted 10 stops vs. Miami (10/27). Also registered his first sack of the season, a 9-yard loss on third down that led to a missed field goal.

- Achieved double-digit tackle totals for the fifth time, with 14 tackles vs. Cleveland (12/8). Eclipsed 100 tackles on the season for the first time
- Posted six tackles at Baltimore (12/22) and defensed a first quarter pass that was intercepted by teammate Logan Ryan and led to a Patriots touchdown.
- Led the defense with eight tackles and made his first career interception in the Divisional Playoff victory vs. Indianapolis (1/11).

2012 (14/13, 2/2)

- Earned the starting linebacker job out of training camp and went on to appear in 14 games with 13 starts, compiling 75 tackles, four sacks, three passes defensed and two fumble recoveries - one of which he returned for a touchdown in his first NFL game at Tennessee (9/9).
- Started both playoff games and accumulated six tackles.
- · Was inactive due to injury at Seattle (10/14) and vs. Denver (10/7).
- Tallied a career-high 10 tackles and defensed one pass vs.
 San Francisco (12/16).
- Compiled seven tackles and a key third-down sack in the fourth quarter of the win at Jacksonville (12/23).
- Finished with four tackles and a key third-quarter fumble recovery on the Patriots' goal line to preserve the shutout in the win vs. Miami (12/30).

COLLEGE

- Was one of two true freshmen to start for the Crimson Tide in 2008 and earned Freshman All-America honors, as he finished fourth on the team with 64 tackles (26 solos) with 2½ stops for loss, a pair of fumble recoveries and one forced fumble.
- Granted a medical redshirt in 2009 after being limited to just four games due to a knee injury.
- Started 42-of-44 games at Alabama 26 at weak-side linebacker and 16 at middle linebacker.
- Recorded 234 tackles (101 solos), including five sacks for minus 30 yards, 21 stops for losses of 67 yards and 25 quarterback pressures. Also had a pair of forced fumbles, two fumble recoveries, seven pass deflections, a 29-yard interception return and a blocked kick.
- A finalist for the Chuck Bednarik, Butkus and Lombardi Awards, Hightower was a consensus All-America and unanimous All-SEC first-team selection in 2011.

PERSONAL

- · Born Qualin Dont'a Hightower on March 12, 1990.
- · Majored in general studies at Alabama.

DONT'A HIGHTOWER **STATISTICS**

POS: LB HT: 6-3 WT: 260 LBS YEAR: 8TH ACQ: D1b-12 (25TH) COLLEGE: ALABAMA BORN: 3/12/90

REGULAR SEASON	DEFENSIVE	STATISTICS -
----------------	-----------	--------------

					TACKL	.ES			11	ITERC	EPTIC	NS		- 1	MISC	ELLAN	EOU:	S
Year	Team	G/S	TT	UT	Α	S	YDS	NO	YDS	AVG	LG	TD	PD	FF	FR	YDS	TD	SPT
2012	Patriots	14/13	75	51	24	4.0	21.0	0	0	0.0	0	0	3	0	2	6t	1	0
2013	Patriots	16/14	137	85	52	1.0	9.0	0	0	0.0	0	0	3	0	0	0	0	0
2014	Patriots	12/12	92	69	23	6.0	50.5	0	0	0.0	0	0	2	1	0	0	0	0
2015	Patriots	12/12	62	53	9	3.5	26.5	0	0	0.0	0	0	2	0	1	0	0	0
2016	Patriots	13/13	65	31	34	2.5	21.5	0	0	0.0	0	0	2	1	0	0	0	0
2017	Patriots	5/5	14	12	2	2.0	19.0	0	0	0.0	0	0	0	0	0	0	0	0
2018	Patriots	15/15	48	24	24	1.0	9.0	1	27	27.0	27	0	1	0	1	0	0	0
2019	Patriots	15/15	72	48	24	5.5	42.5	0	0	0.0	0	0	3	0	1	26t	1	0
Totals -	- 8 Years	102/99	565	372	200	25.5	198.5	1	27	27.0	27	0	16	2	5	32	2	0

Additional Statistics: Safety vs. Cincinnati (10/16/16); 6-yard Fumble Return for TD at Tennessee (9/9/12). 1 Blocked Punt at Chicago (10/21/18).

POSTSEASON DEFENSIVE STATISTICS –

				1	ACKL	ES			//	ITERCI	EPTIC	ONS		- 1	MISC	ELLAN	EOU.	S
Year	Team	G/S	TT	UT	Α	S	YDS	NO	YDS	AVG	LG	TD	PD	FF	FR	YDS	TD	SPT
2012	Patriots	2/2	6	4	2	0.0	0.0	0	0	0.0	0	0	0	0	0	0	0	0
2013	Patriots	2/2	16	10	6	0.0	0.0	1	3	3.0	3	0	1	0	0	0	0	0
2014	Patriots	3/3	16							0.0	0	0	0	0	0	0	0	0
2015	Patriots	2/2	12	7	5	0.0	0.0	0	0	0.0	0	0	2	0	1	0	0	0
2016	Patriots	3/3	13	9	4	1.0	0	0	0.0	0	0	0	1	0	0	0	0	
2017	Patriots	0/0		Inj	ured Re	eserve												
2018	Patriots	3/3	6	5	1	2.0	15.0	0	0	0.0	0	0	1	0	0	0	0	0
2019	Patriots	1/1	9	8	1	0.0	0.0	0	0	0.0	0	0	0	0	0	0	0	0
Totals -	8 Years	16/16	78	53	25	3.0	26.0	1	3	3.0	3	0	4	1	1	0	0	0

HIGHTOWER'S CAREER GAME-BY-GAME

			_						_	•		_		_			•	•	_							
2012 OPPONENT	P/S	π	UT	Α	S	YDS	INT	YDS	PD	FF	FR SI	T	12/08	3	Cleveland	S	14	10	4	-	-		-			
09/09 at Tennessee	S	5	5	0	-	-	-	-	-		1	-	12/15	at	Miami	S	13	9	4	-	-	-	-	-	-	
09/16 Arizona	S	8	5	3	-	-	-	-	-	-	-		12/22	at	Baltimore	S	13	7	6	-		-	-	1	-	
09/23 at Baltimore	S	6	5	1	-		-	-	-	-	-	-	12/29)	Buffalo	S	7	5	2		-		-	-		
09/30 at Buffalo	S	2	2	0	1.0	0.0	-	-	-	-	-	-	2013	Tota	als	16/14	137	85	52	1.0	9.0	0	0	3	0	0
10/07 Denver			Ir	acti	ve								01/11		Indianapolis	S	8	3	5			1	3	1		
10/14 at Seattle			Ir	acti	ve										Denver	S	8	7	1				Ī	Ċ		
10/21 N.Y. Jets	р	9	6	3	1.0	10.0	-	-	-	-	-	-			tseason	2/2	16	10	6	0.0	0.0	1	3	1	0	0
10/28 at St. Louis	S	4	1	3	-	-	-	-	-		-	-	2010	,,,,,	Licuson				_	0.0	0.0		_		•	•
11/11 Buffalo	S	5	3	2			-	-	-		-		2014	,	OPPONENT	P/S	TT	IIT	А	s	YDS	INT	vnc	DП	EE	E
11/18 Indianapolis	S	2	1	1	-		-	-	1	-	-	-			Miami	5	2	1	1	,	IUS	1111	כעו	Fν	rr	-
11/22 at N.Y. Jets	S	4	3	1	1.0	6.0	-	-	-		-	-			Minnesota	S	8	8	0	2.0	22.0	-	-	1	-	
12/02 at Miami	S	2	1	1			-	-	-		-		09/14		Oakland	S	8	6	2	2.0	22.0	-	-		-	
12/10 Houston	S	7	5	2	-		-	-	-	-	-	-				-	8 4	4	0	-	-	-	-	-	-	
12/16 San Francisco	S	10	7	3	-	-	-	-	1		-	-			Kansas City	S	4		-	-	-	-	-	-	-	
12/23 at Jacksonville	S	7	5	2	1.0	5.0	-	-	1		-		10/05		Cincinnati				nacti							
12/30 Miami	S	4	2	2	-	-	-	-	-		1	-	10/12						nacti							
2012 Totals	14/13	75	51	24	4.0	21.0	0	0	3	0	2	0	10/16		N.Y. Jets	S	13	9	4	1.0	1.0	-	-	-	-	
01/13 Houston	S	3	2	1			-	-	-		-		10/26		Chicago	S	8	6	2	0.5	3.0	-	-	-	-	
01/20 Baltimore	S	3	2	1	-	-	-	-	-		-	-	11/02		Denver	S	6	6	0	-	-	-	-	-	-	
2012 Postseason	2/2	6	4	2	0.0	0.0	0	0	0	0	0	0	11/16			S	5	5	0	-	-	-	-	1	-	
													11/23		Detroit	S	9	7	2	-	-	-	-	-	-	
2013 OPPONENT	P/S	TT	UT	Α	S	YDS	INT	YDS	PD	FF	FR SI	PΤ	11/30		Green Bay	S	10	4	6	1.0	9.0	-	-	-	-	
09/08 at Buffalo	р	4	3	1	-		-	-	-	-	-	-			San Diego			l	nacti							
09/12 N.Y. Jets	S	10	7	3	-	-	-	-	-		-	-	12/14		Miami	S	8	4	4	0.5	5.5	-	-	-	1	
09/22 Tampa Bay	S	5	3	2	-	-	-	-	-	-	-		12/21	at	N.Y. Jets	S	11	9	2	1.0	10.0	-	-	-	-	
09/29 at Atlanta	S	11	5	6	-		-	-	-	-	-	-	12/28	3	Buffalo			- I	nacti	ve						
10/06 at Cincinnati	S	7	2	5	-	-	-	-	-		-	-	2014	Tota	als	12/12	92	69	23	6.0	50.5	0	0	2	1	(
10/13 New Orleans	р	0	0	0	-		-	-	-	-	-	-	01/10		Baltimore	S	8	4	4	-	-	1	0	1	-	
10/20 at N.Y. Jets	S	16	10	6	-		-	-	-	-	-	-	01/18		Indianapolis	S	3	3	0	-	-	-	-	-	-	
10/27 Miami	S	12	7	5	1.0	9.0	-	-	-	-	-	-	02/0	1	Seattle	S	5	3	2	-	-	-	-	-	-	
11/03 Pittsburgh	S	4	4	0		-	-	-	1	-	-	-	2014	Pos	tseason	3/3	16	10	2	0.0	0.0	1	0	1	0	(
11/18 at Carolina	S	5	3	2		-	-	-	-	-	-	-														
11/24 Denver	5	9	5	4																						

HIGHTOWER'S CAREER GAME-BY-GAME (CONT.)

2045			D/C					VDC		vnc				
2015 09/10		OPPONENT	P/S	π 8	UT 7	A 1	5 1.0	4DS		YDS	rD	rr	rR:	SPI
09/10		Pittsburgh Buffalo	5	13	9	4	0.5	3.5	-	-			-	-
09/20	аl	Jacksonville	5	13	1	0	0.5	3.5	-	-	-	-	-	-
10/11			5	4	4	0	1.0	9.0	-	-	-	-	-	-
10/11	at at	Dallas	2	4	-	u nacti		9.0	-	-	-	-	-	-
10/18	аl	Indianapolis N.Y. Jets	S	11	10	nacu 1	ve -						1	
			5			0		-	-	-	1		1	-
10/29 11/08		Miami	5	3	3	0	1.0	8.0	-	-	1		-	-
		Washington	-			•	-	-	-	-	-	-	-	-
11/15	at		S	8	8	0	-	-	-	-	-	-	-	-
11/23		Buffalo	S	3	3	0	-	-	-	-	-		-	-
11/29	at		S	3	2	1	-	-	-	-	-		-	-
12/06		Philadelphia				nacti								
12/13	at		_			nacti	ve							
12/20		Tennessee	S	2	1	1	-	-	-	-	1	-	-	-
12/27			S	5	4	1	-	-	-	-	-	-	-	-
01/03						nacti					_			_
2015	Tota		12/12		53	9		26.5	6	0	2	0	1	0
01/16		Kansas City	S	6	2	4	-	-	-	-	1	-	1	-
		Denver	S	6	5	1	-	-	-	-	1	-	-	-
2015	Pos	tseason	2/2	12	7	5	0.0	0.0	0	0	2	0	1	0
2016		OPPONENT	P/S	π	UT	А	s	YDS	INT	YDS	PD	FF	FR:	SPI
09/11	at	Arizona	S	1	1	0	-	-	-	-	-	-	-	-
09/18		Miami			- I	nacti	ve							
09/22		Houston			- I	nacti	ve							
10/02		Buffalo	S	8	3	5	-		-	-	1	-	-	
10/09	at	Cleveland	S	1	0	1	-	-			-	-	-	
10/16		Cincinnati	S	13	3	10	1.5	12.5	-	-		-	-	-
10/23	at	Pittsburgh	S	4	3	1	-	-	-	-		-	-	-
10/30	at	Buffalo	S	6	4	2	-	-	-	-			-	
11/13		Seattle	S	10	6	4	-	-	-	-	1		-	
11/20	at	San Francisco	S	6	5	1	1.0	9.0	-	-		1	-	
11/27	at	N.Y. Jets	S	3	2	1	-	-	-	-			-	
12/04		Los Angeles	S	2	1	1		-					-	
12/12		Baltimore	S	7	1	6	-	-	-	-			-	
12/18	at	Denver	S	3	1	2	-	-					-	
12/24		N.Y. Jets		-	i li	nacti	ve							
01/01	at	Miami	S	1	1	0	٠.	-					-	
2016	Tota	als	13/13	65	31	34	2.5	21.5	0	0	2	1	0	0
01/14		Houston	5	8	5	3					-	Ċ		
01/22		Pittsburgh	S	3	2	1		-					-	
02/05		Atlanta	S	2	2	0	1.0	11.0				1		

2017		OPPONENT	P/S	П	UT	Α	S	YDS	INT	YDS	PD	FF	FR:	SPT
09/07		Kansas City	S	2	1	1	-	-	-	-	-		-	-
09/17	at	New Orleans			- 1	nacti	ve							
09/24		Houston			- I	nacti	ve							
10/01		Carolina	S	2	2	0	1.0	12.0	-	-	-	-	-	-
10/05	at	Tampa Bay	S	2	2	0	-	-	-	-	-	-	-	-
10/15	at	N.Y. Jets	S	7	6	1	1.0	7.0	-	-	-	-	-	-
10/22		Atlanta	S	1	1	0	-		-	-	-	-	-	-
10/29		L.A. Chargers			- I	nacti	ve							
11/12	at	Denver			P	lace	d on i	njured	rese	rve (1	1/7)			
2017			5/5	14	12	2	2.0	19.0	0	0	0	0	0	0
2017	Pos	tseason: Injur	ed Rese	erve										
2018		OPPONENT	P/S	π	UT	А	s	YDS	INT	YDS	PD	FF	FR	SPT
09/09		Houston	S	2	0	2		-			-		1	-
09/16	at	Jacksonville	S	4	3	1		-			-		-	-
09/23	at	Detroit	S	5	3	2		-					-	-
09/30		Miami	S	2	1	1	-	-	-	-	-		-	-
10/04		Indianapolis	S	5	2	3	-	-	-	-	-		-	-
10/14		Kansas City	S	2	0	2	-	-	1	27	1		-	-
10/21	at	Chicago	S	4	4	0	-	-	-	-	-	-	-	-
10/29	at	Buffalo			- 1	nacti	ve							
11/04		Green Bay	S	4	2	2	-	-	-	-	-	-	-	-
11/11	at	Tennessee	S	4	3	1	-	-	-	-	-	-	-	-
11/25	at	N.Y. Jets	S	1	0	1	-	-	-	-	-	-	-	-
12/02		Minnesota	S	5	2	3	-	-	-	-	-	-	-	-
12/09		Miami	S	2	2	0	1.0	9.0						
12/16	at	Pittsburgh	S	3	2	1	-	-	-	-	-	-	-	-
12/23		Buffalo	S	2	0	2	-	-	-	-	-	-	-	-
12/30		N.Y. Jets	S	3	0	3	-	-	-	-	-	-	-	-
2018	Tota		15/15		24	24	1.0	9.0	1	27	1	0	1	0
01/13		L.A. Chargers	S	2	2	0	-	-	-	-	-	-	-	-
		Kansas City	S	2	1	1			-	-	-	-	-	-
		L.A. Rams	S	2	2	0	2.0	15.0			1	-	-	-
2018	Pos	tseason	3/3	6	5	1	2.0	15.0	0	0	1	0	0	0



RYAN **IZZO**



HT: 6-5 | WT: 255 | Born: 12/1/1995 | Exp. (NFL/Patriots): 2/2

GP/GS (Playoffs): 6/4 (0/0) | **Acq:** D7c-18 (250th) **College:** Florida State | **Hometown:** Sparta, N.J.



CAREER TRANSACTIONS

Ryan Izzo was drafted by the New England Patriots in the seventh round (250th overall) of the 2018 NFL Draft.

SEASONAL REVIEWS

2019 (6/4, 0/0)

- Started at tight end in his NFL debut after missing the entire 2018 season due to injury and made one reception for three yards in the season-opening victory vs. Pittsburgh (9/8).
- Contributed in a reserve role on offense but was not targeted in the passing game during the victory at Miami (9/15).
- Started and made a career-long 41-yard reception during the victory vs. the N.Y. Jets (9/22).
- · Started at tight end in the victory at Buffalo (9/29).
- Scored his first career touchdown on a 10-yard pass from QB Tom Brady, finishing the game with two catches for 39 yards in the win at Washington (10/6).
- Started and hauled in two receptions for 31 yards, including a 20-yard gain vs. N.Y. Giants (10/10).
- Was inactive due to injury in the wins N.Y. Jets (10/21) and vs. Cleveland (10/27).
- · Was active but did not play in the loss at Baltimore (11/3).
- Was inactive for the final seven games of the regular season and the AFC Wild Card loss vs. Tennessee (1/4).

2018 (0/0, 0/0)

 Suffered an injury during training camp and was placed on injured reserve prior to the start of the regular season.

COLLEGE

- Appeared in 41 games with 37 starts and totaled 54 career receptions for 761 yards and six touchdowns.
- His 761 receiving yards rank third in program history among tight ends, and receptions total is fifth.
- Started all 13 games as a redshirt junior and totaled career-highs with 20 receptions for 317 yards and three touchdowns.
- Started all 13 games as a redshirt sophomore and finished with 19 receptions for 227 yards and one touchdown.
- Appeared in all 13 games with 11 starts in his first full season as a redshirt freshman. Led all tight ends with 14 receptions for 210 yards and two touchdowns.
- Appeared in two games as a true freshman before missing the rest of the season due to injury. Made one reception for 7 yards. Was granted a medical redshirt.

PERSONAL

· Attended Pope John XXIII High School in Sparta, N.J.

RYAN IZZO **STATISTICS**

POS: TE HT: 6-5 WT: 255 LBS YEAR: 2ND ACQ: D7c-18 COLLEGE: FLORIDA STATE BORN: 12/1/95

REGU	REGULAR SEASON RECEIVING STATISTICS Year Team G/S REC YDS AVG LG TD														
Year 2018	Team Patriots	G/S 0/0		YDS ed Reserve	AVG	LG	TD								
2019	Patriots	6/4	6	19.0	41	1									
Totals -	- 2 Years	6/4	6	19.0	41	1									
POSTS	SEASON RE	ECEIVING S	TATISTICS —												
Year 2018	Team Patriots	G/S 0/0	REC Injure	YDS ed Reserve	AVG	LG	TD								
2019	Patriots	0/0		Inactive											
Totals -	- 2 Years	0/0	0	0	0.0	0	0								



J.C. **Jackson**



HT: 6-1 | WT: 198 | Born: 11/17/1995 | Exp. (NFL/Patriots): 2/2

GP/GS (Playoffs): 29/11 (4/2) | **Acq:** FA-18

College: Maryland | Hometown: Immokalee, Fla.



CAREER TRANSACTIONS

J.C. Jackson was signed by the New England Patriots as a rookie free agent on May 11, 2018.

SEASONAL REVIEWS 2019 (16/6, 1/1)

- Contributed on defense with one tackle in the season-opening victory vs. Pittsburgh (9/8).
- Appeared in a reserve role in the secondary and made two tackles total while adding a pass breakup in the victory at Miami (9/15).
- Contributed on both defense and special teams during the win vs. the N.Y. Jets (9/22).
- Was a standout performer in the victory at Buffalo (9/29), stuffing the stat sheet with two tackles, two passes defensed, two interceptions and a blocked punt in the first quarter that was returned 11 yards for a touchdown by Matthew Slater. He intercepted QB Josh Allen in the first quarter on a pass deep in New England territory, returning it 19 yards, before adding his second interception of Allen in the third quarter that set the offense up with solid field position. He became the first player since 1989 to have two interceptions and a punt block in the same game.
- Finished with two tackles in the win at Washington (10/6).
- · Recorded one tackle vs. N.Y. Giants (10/10).
- Saw action as a key reserve in the win at the N.Y. Jets (10/21).
- Contributed on defense and made one tackle in the win vs. Cleveland (10/27).
- · Made one tackle in the loss at Baltimore (11/3).
- Made three tackles and one pass defensed in the win at Philadelphia (11/17).
- Made his first start of the season at corner due to an injury to CB Jason McCourty in the win vs. Dallas (11/24). Made four tackles in the game.
- Made his second start of the season at corner in place of the injured CB Jason McCourty and recorded one tackle and one quarterback hit in the loss at Houston (12/1).
- Made his second consecutive start and third of the season, recording two tackles and interceptinf a pass in the loss vs. Kansas City (12/8). His first quarter interception marked his third of the season, tying his season-high from his rookie year in 2018.
- Started his third consecutive game and fourth of the season in the win at Cincinnati (12/15). Recorded three tackles and three passes defensed with two interceptions in the

- game, marking his second game of the season with two interceptions and setting a new career-best with five interceptions on the year. Along with Stephon Gilmore, became the first pair of Patriots teammates to record multiple interceptions in the same game for the first time since 1986.
- Started his fourth consecutive game and fifth of the season at corner, registering a team-high six tackles and two
 passes defensed in the win vs. Buffalo (12/21). Jackson's
 second pass defensed came on a key fourth down for Buffalo on fourth-and-goal to end their final drive of the game
 and preserve a Patriots victory.
- Made a career-high sixth start of the season and registered seven tackles in the loss vs. Miami (12/29).
- Started at corner and made one tackle with one pass defensed in the AFC Wild Card loss vs. Tennessee (1/4).

2018 (13/5, 3/1)

- Made the 53-man roster as a rookie free agent and appeared in 15 regular-season games with five starts. Totaled 24 tackles and finished tied for second on the team with three interceptions. Also defensed six passes.
- Played in all three postseason contests with one start and notched seven tackles and two passes defensed.
- Was inactive for the season-opener vs. Houston (9/9), at Jacksonville (9/16) and vs. Kansas City (10/14).
- Made his NFL debut as a reserve defensive back and tallied one tackle in the game at Detroit (9/23).
- Contributed as a reserve defensive back and made one pass defensed as well as his first-career interception on a fourth-quarter pass from QB Ryan Tannehill in the victory vs. Miami (9/30).
- Saw extended time as a nickel cornerback and finished with one tackle, a pass defensed and a third quarter interception of QB Mitchell Trubisky during the victory at Chicago (10/21).
- Made his first-career start as the nickel cornerback and contributed with four tackles and a pass defensed in the victory vs. Minnesota (12/2). Jackson swatted a fourth quarter pass attempt from QB Kirk Cousins in the end zone that was intercepted by DB Duron Harmon and helped seal the Patriots victory.
- Started at cornerback and contributed with a second-quarter interception of QB Josh Allen that he returned 9 yards in the win vs. Buffalo (12/23).
- Started at corner and finished with a team and career-high seven tackles and adding a pass defensed in the win vs. the New York Jets (12/30).

 Contributed on defense with four tackles and two passes defensed in the AFC Divisional Playoff win vs. L.A. Charqers (1/13).

COLLEGE

- Began his collegiate career at Florida and suffered an injury in the season-opener. Took a medical redshirt and transferred to Riverside Community College for one season where he registered 25 tackles, two forced fumbles and one fumble recovery in six games.
- Appeared in 24 games over two seasons at Maryland (2016-17) and registered 80 tackles, four interceptions, 13 passes defensed, one fumble recovery and one forced fumble

PERSONAL

- · Full name is Jerald Christopher Jackson.
- Was a two-way player at wide receiver and defensive back who helped lead Immokalee to a FHSAA Class 5A semifinal appearance as a senior.
- Totaled 3,109 yards on 133 catches with 31 touchdowns during his career at Immokalee (Fla.) High School.
- · Totaled 103 tackles on defense in his career.
- · Played in the Under Armour All-America Game in 2013.

J.C. JACKSON STATISTICS

POS: DB HT: 6-1 WT: 198 LBS YEAR: 2ND ACQ: FA-18 COLLEGE: MARYLAND BORN: 11/17/95

REGULAR SEASON DEFENSIVE STATISTICS

				T/	4CKL	.ES			11	ITERCE	PTIC	ONS		- 1	MISC	ELLANI	EOUS	i
Year	Team	G/S						NO	YDS	AVG	LG	TD	PD	FF	FR	YDS	TD	SPT
2018	Patriots	13/5	24	22	2	0.0	0.0	3	9	3.0	9	0	6	0	0	0	0	0
2019	Patriots	16/6					5	39	7.8	19	0	10	0	0	0	0	0	
Totals	– 2 Years	29/11	60	51	9	0.0	0.0	8	48	6.0	19	0	16	0	0	0	0	0

Additional Statistics: 1 Punt Block vs. Buffalo (9/29/19).

POSTSEASON DEFENSIVE STATISTICS -

				TA	4CKL	ES			11	ITERCI	PTIC	ONS		- 1	MISC.	ELLAN	EOUS	í	
Year	Team	G/S	TT	TT UT A S YDS N 7 5 2 0.0 0.0						AVG	LG	TD	PD	FF	FR	YDS	TD	SPT	
2018	Patriots	3/1	7	5	2	0.0	0.0	0	0	0.0	0	0	2	0	0	0	0	0	
2019	Patriots	1/1	1	1	0	0.0	0.0	0	0	0.0	0	0	1	0	0	0	0	0	
Totals -	- 2 Years	4/2	8	6	2	0.0	0.0	0	0	0.0	0	0	3	0	0	0	0	0	

JACKSON'S CAREER GAME-BY-GAME

2018		OPPONENT	P/S	TT	UT	Α	S	YDS	INT	YDS	PD	FF	FR	SPT	11/25	at	N.Y. Jets	р	1	1	0	-	-	-	-			-	-
09/09		Houston			In	active	е								12/02		Minnesota	S	4	4	0	-	-	-	-	1		-	-
09/16 a	ıt	Jacksonville			In	active	е								12/09	at	Miami	S	0	0	0	-	-	-	-			-	-
09/23 a	ıt	Detroit	p	1	1	0	-	-			-	-	-		12/16	at	Pittsburgh	S	6	6	0	-	-			1	-	-	-
09/30		Miami	p	0	0	0	-	-	1	0	1	-	-	-	12/23		Buffalo	S	0	0	0	-	-	1	9	1	-	-	-
10/04		Indianapolis	p	0	0	0	-	-	-	-	-		-	-	12/30		N.Y. Jets	S	7	5	2	-	-	-	-	1		-	-
10/14		Kansas City			In	active	е								2018	Tota	ıls	13/5	24	22	2	0.0	0.0	3	9	6	0	0	0
10/21 a	ıt	Chicago	p	1	1	0	-	-	1	0	1	-	-		01/13		L.A. Charger	s p	4	3	1	-	-			2	-	-	-
10/29 a	ıt	Buffalo	p	2	2	0	-	-	-	-	-	-	-	-	01/20	at	Kansas City	S	1	1	0	-	-	-	-	-	-	-	-
11/04		Green Bay	p	1	1	0	-	-			-	-	-		02/03	at	L.A. Rams	p	2	1	1	-	-			-	-	-	-
11/11 a	ıt	Tennessee	n	1	1	0	-		-		-		-	-	2018	Pos	tseason	3/1	7	5	2	0.0	0.0	0	0	2	0	0	0



JAKOB **Johnson**

🔫 47 | FULLBACK

HT: 6-3 | WT: 255 | Born: 12/15/1994 | Exp. (NFL/Patriots): 1/1

GP/GS (Playoffs): 4/3 (0/0) | **Acq:** FA-19

College: Tennessee | Hometown: Stuttgart, Germany

PRONOUNCED YAH-kob CAREER TRANSACTIONS

Jakob Johnson was signed by the New England Patriots to the 53-man roster from the practice squad on Sept. 19, 2019 ... Originally signed by the New England Patriots as a free agent as part of the NFL's International Player Pathway program (4/8/19) ... Released by New England (8/31/19) ... Signed by New England to the practice squad (9/1/19).

SEASONAL REVIEWS

2019 (4/3, 0/0)

- Made his NFL debut as part of the NFL's International Player Pathway Program in the win vs. the N.Y. Jets (9/22).
- Made his first NFL start at fullback and contributed with lead-blocking duties in the win at Buffalo (9/29).
- Made his first career reception on a 5-yard catch while also contributing with lead-blocking duties in the win at Washington (10/6).
- Started at fullback and left the game with an injury in the victory vs. N.Y. Giants (10/10).
- · Placed on injured reserve on October 14, 2019.

2018 (12 - STUTTGART SCORPIONS)

 Appeared in 12 games for the Stuttgart Scorpions of the German Football League as a tight end and totaled 43 receptions for 474 yards and four touchdowns.

COLLEGE

- Began his collegiate career at Tennessee as a linebacker before making the move to tight end as a sophomore.
- Appeared in 47 games over four seasons and caught three passes for 23 yards as a tight end on offense and made 24 total tackles on defense. Also returned two kickoffs for 25 yards.
- Earned SEC Academic Honor Roll honors for three straight seasons from 2014-16.

PERSONAL

- Played one season of high school football at Jean Ribault High School in Jacksonville, Fla., helping the Trojans to a 7-4 record
- Recorded 112 tackles and six sacks in his first season of American football en route to earning Second Team All-Coast by the Florida Union Times in 2013.
- Wore No. 44 to honor high school teammate who passed away.
- Majored in kinesiology at Tennessee.

JAKOB JOHNSON STATISTICS

POS: FB HT: 6-3 WT: 255 LBS YEAR: 1 ACQ: FA-19 COLLEGE: TENNESSEE BORN: 12/15/94

REGULAR SEASON OFFENSIVE STATISTICS RUSHING RECEIVING NO YDS NO YDS Year Team G/S AVG LG TD AVG LG TD 2019 **Patriots** 4/0 0 0.0 0 5.0 0 Totals - 1 Year 4/0 0 0 0 5 5.0 5 0 POSTSEASON OFFENSIVE STATISTICS

					RUSHING					RECEIVING	G	
Year	Team	G/S	NO	YDS	AVG	LG	TD	NO	YDS	AVG	LG	TD
2019	Patriots	0/0			Inju	ired Rese	rve					
Totals -	– 1 Year	0/0	0	0	0.0	0	0	0	0	0.0	0	0



JONATHAN **JONES**



HT: 5-10 | WT: 190 | Born: 9/20/1993 | Exp. (NFL/Patriots): 4/4 GP/GS (Playoffs): 63/18 (8/2) | Acq: FA-16

GP/GS (Playoffs): 63/18 (8/2) | Acq: FA-16 College: Auburn | Hometown: Carrollton, Ga.



CAREER TRANSACTIONS

Jonathan Jones was re-signed by the New England Patriots as a restricted free agent on April 16, 2019 ... Originally signed by New England as a rookie free agent (5/6/16).

SEASONAL REVIEWS

2019 (15/8, 1/0)

- Started as the nickel corner and contributed on defense with three total tackels and two passes defensed in the season-opening victory vs. Pittsburgh (9/8).
- Started as the nickel corner and finished with four total tackles and a pass defensed in the victory at Miami (9/15).
- Made one tackle in a starting role at the nickel corner position during the victory vs. the N.Y. Jets (9/22).
- Started at the nickel corner position and finished with five total tackles in the victory at Buffalo (9/29).
- Contributed defensively with three tackles while also forcing a fumble in the victory at Washington (10/6).
- Started at nickel corner and recorded a team-best four tackles with two passes defensed during the victory vs. N.Y. Giants (10/10).
- Saw play time as a key reserve and led the team in tackles with five, adding one special teams tackle in the win at N.Y.
 Jets (10/21).
- Started at nickel corner and made seven tackles in the win vs. Cleveland (10/27). Also forced a fumble to stop a scoring threat on a chasedown tackle of RB Nick Chubb to negate a 44-yard gain. He forced the fumble at the New England six-yard line and Devin McCourty recovered the ball for the Patriots at the four-yard line.
- · Made one tackle in the loss at Baltimore (11/3).
- Started at safety due to S Patrick Chung being inactive due to injury in the win at Philadelphia (11/17). Made two tackles in the game.
- Contributed on defense as a key reserve, making three tackles and one pass defensed in the win vs. Dallas (11/24).
 His pass defensed came on a third down attempt for Dallas in the first quarter.
- Played as a key reserve on defense, recording three tackles and two passes defensed in the loss at Houston (12/1). His two passes defensed moved his season total to nine, setting a new career-high.
- Started at defensive back and made five tackles in the loss vs. Kansas City (12/8).
- Made one tackle in the win at Cincinnati (12/15). Exited the game late due to injury.
- · Was inactive due to injury in the win vs. Buffalo (12/21).
- · Returned to the lineup after missing the previous game

due to injury and made four tackles in the loss vs. Miami (12/29).

 Was a key contributor on defense, making four tackles and recording one pass defensed in the AFC Wild Card loss vs. Tennessee (1/4).

2018 (16/5, 3/2)

- Played all 16 regular-season games with five starts and tallied a career-high 50 tackles, 1½ sacks, tied for second on the team with three interceptions, defensed seven passes and forced one fumble. Also contributed on special teams with six tackles.
- Appeared in all three postseason games with two starts and made 10 tackles, notched his first career playoff sack and defensed one pass.
- Started at defensive back in the nickel defense and finished with a team-leading and season-high eight tackles as part of a secondary that held QB Ryan Tannehill to 100 yards passing in the win vs. Miami (9/30).
- Made the start as the nickel cornerback and was a key contributor with five tackles and two passes defensed, while also adding a fourth quarter interception of QB Andrew Luck that was returned deep into Colts territory during the win vs. Indianapolis (10/4). Sony Michel scored on the ensuing offensive play to give the Patriots a three-score lead late in the game.
- Contributed as a reserve nickel cornerback and finished with two tackles, a pass defensed and an interception of QB Mitchell Trubisky in the fourth quarter of the victory at Chicago (10/21).
- Saw limited snaps defensively, finishing with one tackle, while contributing mostly on special teams in the win vs. Minnesota (12/2). Added an interception of QB Kirk Cousins that was returned for 6 yards on the Vikings final offensive drive
- Contributed on defense with five tackles and a 7-yard sack of QB Ben Roethlisberger in the game at Pittsburgh (12/16), while also making special teams contributions, combining with Rex Burkhead in an acrobatic effort to keep a Patriot punt out of the end zone, allowing Ramon Humber to down the kick at the 1-yard line.
- Saw limited snaps on defense but contributed with two tackles and forced fumble that was recovered by LB Albert McClellan in the win vs. the New York Jets (12/30).
- Started as the nickel cornerback and finished with a teamhigh eight tackles while adding a sack for a 2-yard loss in the Super Bowl LIII victory vs. the Los Angeles Rams (2/3). Jones was part of a defense that held the Rams to a Super Bowl record-tying low of three points.

2017 (16/4, 1/0)

- Played in all 16 regular-season games with four starts in nickel defense and posted 36 tackles, one sack, one interception and eight passes defensed. Also tallied eight special teams tackles.
- Played as a reserve in the Divisional Playoff win vs. Tennessee and made one tackle on defense and another on special teams before exiting the game in the fourth quarter due to injury.
- · Was placed on injured reserve on Jan. 17, 2018.
- Contributed on defense as a reserve where he totaled two tackles and two passes defensed, including breaking up a would-be second quarter touchdown to WR Ted Ginn that forced the Saints to settle for a field goal, and preventing a long completion to Saints WR Brandon Coleman in the victory at New Orleans (9/17).
- Contributed at defensive back with two passes defensed and sealed the game with his first career interception on a Philip Rivers pass intended for the end zone with no time left on the clock in the 21-13 win vs. L.A. Chargers (10/29). Also contributed on special teams with one tackle.
- Made his first start of the season at defensive back and helped contribute with five tackles and a pass defensed, including a tipped pass that led to an interception of QB Derek Carr by DB Duron Harmon in the victory at Oakland (11/19) in Mexico City.
- Made his second start of the year as a defensive back and led the team in tackles with nine, while also recording the first sack of his career when he dropped QB Matt Moore for a 15-yard loss in the win vs. Miami (11/26). Also recovered a muffed punt by the Patriots that maintained possession for a drive that led to a Patriots touchdown.

2016 (16/1, 3/0)

 Made the team as a rookie free agent and played in all 16 regular-season games with one start in a nickel defense.
 Utilized mainly as a special teams contributor. Registered six tackles, one pass defensed, eight special teams tackles, one forced fumble and one fumble recovery on special teams

- Played in all three playoff games as a reserve and posted four special teams tackles.
- Made his NFL debut and totaled one special teams tackle in the win at Arizona (9/11).
- Recorded his first career defensive tackle in the win at Cleveland (10/9).
- Totaled two special teams tackles in the win at N.Y. Jets (11/27).
- Recorded two total defensive tackles in the win vs. Baltimore (12/12).
- Made his first NFL start in the Patriots nickel defense in the win at Denver (12/18). Recovered a muffed punt to set up a Patriots scoring drive in the first quarter.
- Recorded one special teams tackle and forced one fumble on special teams in the win at Miami (1/1).
- Made his NFL postseason debut in the Divisional Round game vs. Houston (1/14).
- Led the team with three special teams tackles in the AFC Championship game vs. Pittsburgh (1/22).
- Played as a reserve in Super Bowl LI vs. Atlanta (2/5) and made a key tackle on a late-game kickoff that forced the Falcons to start a drive at their own 10-yard line.

COLLEGE

- Four-year starter at cornerback for Auburn, played in 45 games over four seasons and accumulated 129 tackles, seven interceptions, 26 passes defensed, two forced fumbles and two fumble recoveries.
- Ranked ninth nationally as a junior with six interceptions in 2014

PERSONAL

- · Born Sept. 20, 1993, to Stacey and Sharon Jones.
- · Majored in business administration at Auburn.

JONATHAN JONES **STATISTICS**

POS: DB HT: 5-10 WT: 190 LBS YEAR: 4TH ACQ: FA-16 COLLEGE: AUBURN BORN: 9/20/93

REGULAR SEASON DEFENSIVE STATISTICS

				7	ACKL	ES			//	ITERCI	PTIO	NS		٨	1ISC	ELLAN	EOU:	5
Year	Team	G/S	TT	UT	Α	S	YDS	NO	YDS	AVG	LG	TD	PD	FF	FR	YDS	ΤD	SPT
2016	Patriots	16/1	6	5	1	0.0	0.0	0	0	0.0	0	0	1	0	0	0	0	8
2017	Patriots	16/4	36	33	3	1.0	15.0	1	6	6.0	6	0	8	0	0	0	0	8
2018	Patriots	16/5	50	39	11	1.5	11.0	3	34	11.3	28	0	7	1	0	0	0	6
2019	Patriots	15/8	51	38	13	0.0	0.0	0	0	0.0	0	0	9	1	0	0	0	1
Totals -	- 4 Years	63/18	143	115	28	2.5	26.0	4	40	10.0	28	0	25	2	0	0	0	23

Additional Statistics: 2 Special Teams Fumble Recoveries - at Denver (12/18/16), vs. Miami (11/26/17); 1 Special Teams Forced Fumble at Miami (1/1/16).

POSTSEASON DEFENSIVE STATISTICS —

				T,	4CKLI	ES			IN	TERCE	EPTIO	NS		٨	<i>MISCE</i>	ELLAN	IEOUS	j
Year	Team	G/S	TT	UT	Α	S	YDS	NO	YDS	AVG	LG	TD	PD	FF	FR	YDS	TD	SPT
2016	Patriots	3/0	0	0	0	0.0	0.0	0	0	0.0	0	0	0	0	0	0	0	4
2017	Patriots	1/0	1	1	0	0.0	0.0	0	0	0.0	0	0	0	0	0	0	0	1
2018	Patriots	3/2	10	8	2	1.0	2.0	0	0	0.0	0	0	1	0	0	0	0	0
2019	Patriots	1/0	4	3	1	0.0	0.0	0	0	0.0	0	0	1	0	0	0	0	0
Totals -	- 4 Years	8/2	15	12	3	1.0	2.0	0	0	0.0	0	0	2	0	0	0	0	5

JONES' CAREER **GAME-BY-GAME**

			_			_							-			_		_	_				_						
2016	OPPONENT	P/S	π	UT	Α	s	YDS	INT	YDS	PD	FF	FR	SPT	11/20	i		Miami	S	9	9	0	1.0	15.0		-	-		1	
09/11 at	Arizona	p	0	0	0		-	-			-	-	1	12/0	3 a	at	Buffalo	S	2	1	1		-	-			-		2
09/18	Miami	p	0	0	0	-	-	-	-	-	-	-	-	12/11	â	at	Miami	S	2	2	0	-	-	-		-	-	-	-
09/22	Houston	p	0	0	0	-	-	-	-	-	-	-	-	12/17	â	at	Pittsburgh	p	0	0	0	-	-	-	-	-	-	-	1
10/02	Buffalo	p	0	0	0	-	-	-		-	-	-		12/2	1		Buffalo	p	0	0	0	-	-	-		-	-	-	-
10/09 at	Cleveland	p	1	1	0		-	-		1	-	-		12/3	1		N.Y. Jets	p	3	3	0		-	-			-		2
10/16	Cincinnati	p	0	0	0	-	-	-		-	-	-	1	201	To	tal	s	16/4	36	33	3	1.0	15.0	1	6	8	0	1	8
10/23 at	Pittsburgh	p	0	0	0		-	-			-	-		01/1	3		Tennessee	p	1	1	0		-	-			-		1
10/30 at	Buffalo	p	0	0	0	-				-	-	-		01/2	1		Jacksonville	Place	d on i	injure	d res	serve	(1/17)						
11/13	Seattle	р	0	0	0	-	-	-		-	-	-		201	Po	sts	eason	1/0	1	1	0	0.0	0.0	0	0	0	0	0	1
11/20 at	San Francisco	p p	0	0	0	-				-	-	-	1	_															
11/27 at	N.Y. Jets	р	0	0	0	-	-	-		-	-	-	2	201	3		OPPONENT	P/S	TT	UT	Α	S	YDS	INT	YDS	PD	FF	FR S	SPT
12/04	Los Angeles	p	0	0	0		-	-			-	-	1	09/0	9		Houston	S	2	0	2		-	-		2	-		2
12/12	Baltimore	p	2	2	0	-	-	-		-	-	-		09/1	ŝâ	at	Jacksonville	p	3	2	1	-	-	-		-	-	-	-
12/18 at	Denver	S	3	2	1	-				-	-	-		09/2	3 a	at	Detroit	p	4	4	0	-		-		1	-	-	-
12/24	N.Y. Jets	p	0	0	0	-				-	-	-	1	09/3	0		Miami	Š	8	5	3	-		-		-	-	-	-
01/01 at	Miami	p	0	0	0	-				-	-	-	1	10/0	4		Indianapolis	S	5	5	0	-		1	28	2	-	-	-
2016 Tota	als	16/1	6	5	1	0.0	0.0	0	0	0	0	0	8	10/14	ļ		Kansas City	S	3	2	1	-	-	-		-	-	-	1
01/14	Houston	р	0	0	0	-	-	-		-	-	-		10/2	l a	at	Chicago	p	2	2	0	-	-	1	0	1	-	-	-
01/22	Pittsburgh	p	0	0	0	-				-	-	-	3	10/2) a	at	Buffalo	p	2	2	0	-		-		-	-	-	1
02/05	Atlanta	р	0	0	0	-	-	-		-	-	-	1	11/04	ļ		Green Bay	Š	4	3	1	-	-	-		-	-	-	-
2016 Pos	tseason	3/0	0	0	0	0.0	0.0	0	0	0	0	0	4	11/11	â	at	Tennessee	p	1	1	0	-		-		-	-	-	-
					_	_								11/2	ia	at	N.Y. Jets	p	3	2	1		-	-			-		-
2017	OPPONENT	P/S	TT	UT	Α	S	YDS	INT	YDS	PD	FF	FR	SPT	12/0	2		Minnesota	p	1	1	0	-	-	1	6	1	-	-	-
09/07	Kansas City	p	0	0	0		-	-			-	-	1	12/0) a	at	Miami	p	2	1	1	0.5	4.0	-			-		1
09/17 at	New Orleans	p	2	2	0		-	-		2	-	-		12/10	ia	at	Pittsburgh	p	5	5	0	1.0	7.0	-			-		-
09/24	Houston	p	3	3	0	-	-	-		-	-	-		12/2	3		Buffalo	p	3	3	0	-	-	-		-	-	-	1
10/01	Carolina	p	2	2	0		-	-			-	-	1	12/3)		N.Y. Jets	p	2	1	1		-	-			1		-
10/05 at	Tampa Bay	p	1	1	0	-	-	-		1	-	-		201	3 To	tal	s	16/5	50	39	11	1.5	11.0	3	34	7	1	0	6
10/15 at	N.Y. Jets	p	2	2	0	-				-	-	-	1	01/13	3		L.A. Chargers	p	0	0	0	-		-		-	-	-	-
10/22	Atlanta	р	1	0	1	-	-	-		1	-	-		01/2) a	at	Kansas City	Š	2	2	0	-	-	-		1	-	-	-
										2				02/0	n -		L.A. Rams	c	0	6	2	4.0	2.0						
10/29	L.A. Chargers	p	0	0	0	-	-	- 1	6		-	-	-	02/0	J c	H	L.A. Kams	S	8	b		1.0	2.0	-	-	-	-		
10/29 11/12 at		p p	0 4	0 3	0 1	-		1	b -	1		-					L.A. Kams season	3/2	10	8		1.0		0	0	1	0	0	0



TED **Karras**

🦈 **75** | Offensive Line

HT: 6-4 | WT: 305 | Born: 3-15-1993 | Exp. (NFL/Patriots): 3/3 GP/GS (Playoffs): 60/19 (10/1) | Acq: D6c-16 (221st)

College: Illinois | Hometown: Indianapolis, Ind.



PRONOUNCED CARE-us CAREER TRANSACTIONS

Ted Karras was signed by the New England Patriots to the 53-man roster from the practice squad on Sept. 7, 2017... Originally drafted by New England in the sixth round (221st overall) of the 2016 NFL Draft ... Released by New England (9/2/17) ... Signed by New England to the practice squad (9/3/17).

SEASONAL REVIEWS

2019 (15/15, 1/1)

- Started at center through the first twelve games of the season after David Andrews was placed on injured reserve prior to the start of the regular season.
- Exited the game due to injury and did not return in the loss at Houston (12/1).
- · Was inactive due to injury for the loss vs. Kansas City (12/8).
- Returned from injury and re-joined the starting lineup at center in the win at Cincinnati (12/15). Also started in the win vs. Buffalo (12/21) and the loss vs. Miami (12/29).
- Started at center for the first time in the postseason during the AFC Wild Card loss vs. Tennessee (1/4).

2018 (13/2, 3/0)

- Played in 13 regular-season games with two starts at right guard. Also contributed heavily on special teams throughout the season.
- · Appeared in all three postseason contests as a reserve.
- Was inactive vs. Miami (9/30), vs. Indianapolis (10/4) and vs. Kansas City (10/14).
- Replaced an injured Shaq Mason at right guard in the third guarter of the win at Buffalo (10/29).
- Started at right guard in place of an injured Shaq Mason in the victory vs. Green Bay (11/4) and at Tennessee (11/11).
- Contributed on special teams and replaced an injured Shaq Mason at guard for several snaps in the AFC Divisional Playoff win vs. L.A. Chargers (1/13).
- Appeared on special teams in the AFC Championship (1/20) and Super Bowl LIII (2/3) victories.

2017 (16/2, 3/0)

- Appeared in all 16 regular-season games with two starts at center. Contributed mostly on special teams.
- Appeared in all three postseason contests as a reserve, playing mainly on special teams.
- Made his first career start at center due to an injury to David Andrews and played every offensive snap of the win at

EXTRA POINTS

- Ted Karras became the seventh member of his family to play football in the Big Ten, including his great-uncle, Alex Karras. Alex won the Outland Trophy as a defensive tackle at lowa and was named to the Pro Bowl four times in the NFL with the Detroit Lions before going into acting, including a starring role in the 1980's sitcom "Webster."
 - Grandfather, Ted Karras, played defensive tackle at Indiana and five of his nine seasons in the NFL with the Chicago Bears, helping the Bears to the 1963 World Championshio.
 - Father, Ted Karras Jr. (now the coach at Walsh University), was a defensive tackle at Northwestern and played briefly with the Washington Redskins.
 Earned a Super Bowl as a replacement player following the 1987 NFL lockout.
 - Great-uncle, Paul Karras, played at lowa; great-uncle, Lou Karras, played at Purdue and three seasons with the Washington Redskins; uncle, Tony Karras, played at Northwestern.
- On top of a bachelor's degree in communications and a master's in recreation, sport and tourism, Ted is pursuing his MBA from Indiana University thanks to an NFLPA program that provides tuition assistance for players navigating a busy NFL schedule.

Oakland (11/19) in Mexico City.

 Made his second straight start at center in place of the injured David Andrews in the win vs. Miami (11/26).

2016 (16/1, 3/0)

- Appeared in all 16 regular-season games with one start at right guard. Also played on special teams.
- Started at right guard in the season-opening win at Arizona (9/11), alternating with Shaq Mason.
- Played on special teams in all three postseason contests, including Super Bowl LI.

COLLEGE

- · Made 43 career starts along the offensive line at Illinois.
- Was a two-time All-Big Ten honoree: third team in 2015 and honorable mention in 2014.
- Was a three-time Academic All-Big Ten selection (2012, 2014 & 2015).
- Was a team captain as a senior in 2015 and was the team's Illini Warrior Effort Award winner.
- Named All-Big Ten third team by the media and All-Big Ten honorable mention by the coaches as a senior in 2015.
- Named Honorable mention All-Big Ten and Academic All-Big Ten honoree as a junior in 2014.
- Played at right guard in every game as a sophomore in 2013 but the season-opener against Southern Illinois, which he missed due to injury, starting 10 games.
- Earned Illinois Point Award as top Offensive Lineman at annual postseason banquet.
- Started at right guard in all 12 games as a redshirt freshman in 2012 and was an Academic All-Big Ten honoree.
- · Redshirted the 2011 season.

VIDEO FEATURES

- Ted followed in the steps of his family by playing football, but also by acting. Ted recently played the role of Roy Anderson in "The Office: A Musical Parody."
- Take a trip back to school with Ted as <u>he pursues a</u> grad degree in this video feature.

PERSONAL

- Earned bachelor's degree in communication from Illinois in December 2014 and was enrolled in the recreation, sport and tourism master's program.
- · Married wife, Rachel, in the 2018 offseason.



PATRIDTS

CODY KESSLER



HT: 6-1 | WT: 215 | Born: 5/11/1993 | Exp. (NFL/Patriots): 4/1 GP/GS (Playoffs): 17/12 (0/0) | Acq: FA-19

College: USC | Hometown: Bakersfield, Calif.

CAREER TRANSACTIONS

Cody Kessler was signed by the New England Patriots as a free agent on October 28, 2019 ... Originally drafted by Cleveland in the third round (93rd overall) of the 2016 NFL Draft ... Traded from Cleveland to Jacksonville for a 2019 seventh-round draft pick (3/28/18)... Waived by Jacksonville (5/9/19)... Signed by Philadelphia as a free agent (5/13/19)... Released by Philadelphia (8/30/19)... Signed by New England as a free agent (9/25/19)... Released by New England (10/16/19).

SEASONAL REVIEWS

2019 (0/0, 0/0)

- Attended training camp and spent the preseason in Philadelphia prior to his release (8/30).
- Signed by New England to the 53-man roster on Sept. 25, 2019. Released by New England on Oct. 16, 2019 and resigned on Oct. 28.
- · Was inactive for 10 games.

2018 (5/4 - JACKSONVILLE)

- Played in five games with four starts and accumulated 709 yards passing with two touchdowns and two interceptions.
- Played and finished the game with a career-best 75.0% completion percentage against Indanapolis (12/2). Also

recorded his first career win as a starting quarterback in the contest.

- Set a career-high in passing attempts (43) at Tennessee (12/6).
- Recorded career-highs in rushing attempts (6), rushing yards (68) and rushing long (21) against Washington (12/16).

2017 (3/0 - CLEVELAND)

- Saw action in three games with no starts, completing 11-of-23 passes for 126 yards and an interception.
- · Inactive for 10 games throughout the course of the season.

2016 (9/8 - CLEVELAND)

- Played in nine games with eight starts, recording career-highs in completions (128), attempts (195), passing yards (1,380), completion percentage (65.6%) and touchdowns (six).
- Set Browns rookie records for passer rating (92.3), completion percentage (65.6%) and fewest interceptions thrown (2).
- Complete 21-of-33 (63.6%) attempts for 244 yards in his NFL debut at Miami (9/25).
- · Recorded a career-high in completions with 28 at Wash-

ington (10/2).

- Set several career-best marks at Tennessee (10/16): passing yards (336), yards-per-attempt (8.2) passing touch-downs (2) and passer rating (105.3).
- Recorded a career-long completion of 44 yards against Dallas (11/6).

COLLEGE

- Played in 51 games with 41 starts at USC. Completed 851of-1,261 (67.5%) attempts for 10,339 yards, 88 touchdowns and 19 interceptions.
- Ranks third in school history for career touchdowns and completions, fourth in passing yards.
- Named All-Pac-12 honorable mention in his sophomore, junior and senior seasons for his performance on the field.

PERSONAL

 Grew up in Bakersfield, Calif. and attended Centennial High School. Earned All-America honors as a senior, throwing for 2,831 yards and 36 touchdowns with only two interceptions on the season.

CODY KESSLER STATISTICS

POS: QB HT: 6-1 WT: 215 LBS YEAR: 4TH ACQ: FA-19 COLLEGE: USC BORN: 5/11/93

REGULAR SEASON PASSING STATISTICS -

Year	Team	G/S	Att	Стр	Yds	Yds/Att	Pct	TD	TD %	Int	Int %	Lg	Sacks	Rating
2016	Browns	9/8	195	128	1,380	7.1	65.6	6	3.1	2	1.0	44	21/140	92.3
2017	Browns	3/0	23	11	126	5.5	47.8	0	0.0	1	4.3	31	6/48	46.6
2018	Jaguars	5/4	131	85	709	5.4	64.9	2	1.5	2	1.5	35	22/149	77.4
2019	Patriots	0/0				Inactive								
Totals	4 Years	17/12	349	224	2,215	6.3	64.2	8	2.3	5	1.4	44	49/337	83.7

POSTSEASON PASSING STATISTICS

Year	Team	G/S	Att	Стр	Yds 1	/ds/Att	Pct	TD	TD %	Int	Int %	Lg	Sacks	Rating
2019	Patriots	0/0			li	nactive								
Totals	1 Year	0/0	0	0	0	0.0	0.0	0	0.0	0	0.0	0	0/0	0.0



BRANDON KING 36 | LINEBACKER

HT: 6-2 | WT: 220 | Born: 6/8/1993 | Exp. (NFL/Patriots): 5/5

GP/GS (Playoffs): 57/0 (11/0) | **Acq:** FA-15 **College:** Auburn | **Hometown:** Alabaster, Ala.

SUPER BOWLS: 16, 18

CAREER TRANSACTIONS

Brandon King was signed by the New England Patriots to the 53-man roster from the practice squad on Oct. 10, 2015 ... Originally signed by New England as a rookie free agent (5/8/15) ... Released by New England (9/5/15) ... Signed to the Patriots practice squad (9/8/15).

SEASONAL REVIEWS

2019 (0/0, 0/0)

· Placed on injured reserve on Aug. 25, 2019.

2018 (15/0, 3/0)

- Played all 15 regular-season games as a reserve, contributing mostly on special teams with 11 tackles.
- Appeared in all three postseason contests as a reserve and made one special teams tackle.
- · Was inactive due to injury vs. Buffalo (12/23).
- Made two special teams tackles in the victory at Chicago (10/21).

EXTRA POINTS

- King showed his positional versatility while playing collegiately at Auburn. He began his career playing safety and linebacker before switching to defensive end for the second half of his senior season.
- Contributed on special teams with three special teams tackles in the win at Buffalo (10/29).
- Made one tackle on special teams in the AFC Championship victory at Kansas City (1/20).

2017 (13/0, 3/0)

- Played in 13 regular-season contests as a reserve, playing mainly on special teams. Contributed eight special teams tackles. Also forced a special teams safety on a punt return tackle in the end zone during a Week 8 win vs. L.A. Chargers.
- Appeared in all three playoff games as a reserve on special teams and posted two special teams tackles.

- Was inactive vs. Carolina (10/1), at Miami (12/11) and at Pittsburgh (12/17) due to injury.
- Contributed with a special teams tackle of WR Travis Benjamin for a safety on a second-quarter punt return that gave the Patriots the lead in their eventual victory vs. L.A. Chargers (10/29).
- Made two special teams tackles in the win at Denver (11/12).
- Contributed with one special teams tackle in the Divisional Playoff victory vs. Tennessee (1/13).
- Added one special teams tackle in Super Bowl LII vs. Philadelphia (2/4).

2016 (16/0, 3/0)

- Played all 16 regular-season games, mainly on special teams. Made one tackle on defense and nine on special teams.
- Appeared in all three playoff games and made one special teams tackle.
- Made his first tackle of the season on defense in the win at Buffalo (10/30).
- Totaled two special teams tackles in the win vs. Los Angeles (12/4).
- Recorded two special teams tackles in the win vs. Baltimore (12/12).
- Totaled one special teams tackle in the Divisional Round game vs. Houston (1/14).

2015 (13/0, 2/0)

- Began the season on the practice squad before being added to the 53-man roster on Oct. 10.
- Was one of three rookie free agents, along with David Andrews and Justin Coleman, to be a major contributor on the 53-man roster.
- Appeared in 13 regular-season games and contributed mainly on special teams, posting 12 tackles. Also forced one fumble on a punt return.

VIDEO FEATURES

- Get to know more about Brandon off the field in this episode of "Tilted."
- Appeared in both postseason contests and recorded two special teams tackles.
- Contributed heavily on special teams, posting two special teams tackles and forcing a Leodis McKelvin fumble on a punt return in the third quarter of the win vs. Buffalo (11/23), recovered by Jonathan Freeny at the 30-yard line.
- Recorded two special teams tackles in the AFC Championship at Denver (1/24).

COLLEGE

- Played two seasons at Auburn after transferring from Highland Community College.
- Began his tenure at Auburn as a safety in 2013 then converted to defensive end for the second half of his senior season in 2014.

PERSONAL

- · Born June 8, 1993, to Angela and Chris King.
- · Majored in public administration at Auburn.
- · Brandon and wife, Marisa, have a son, Kayden.

BRANDON KING **STATISTICS**

POS: LB HT: 6-2 WT: 220 LBS YEAR: 5TH ACQ: FA-15 COLLEGE: AUBURN BORN: 6/8/93

REGULAR SEASON DEFENSIVE STATISTICS

				T/	ICKL	ES			IN	ITERCI	EPTIO	NS		M	IISCE	LLAN	EOUS	;
Year	Team	G/S	TT	UT	Α	S	YDS	NO	YDS	AVG	LG	TD	PD	FF	FR	YDS	TD	SPT
2015	Patriots	13/0	0	0	0	0.0	0.0	0	0	0.0	0	0	0	0	0	0	0	12
2016	Patriots	16/0	1	1	0	0.0	0.0	0	0	0.0	0	0	0	0	0	0	0	9
2017	Patriots	13/0	0	0	0	0.0	0.0	0	0	0.0	0	0	0	0	0	0	0	8
2018	Patriots	15/0	0	0	0	0.0	0.0	0	0	0.0	0	0	0	0	0	0	0	11
2019	Patriots	0/0		In	jured	Reserve	e											
Totals	– 5 Years	57/0	1	1	0	0.0	0.0	0	0	0.0	0	0	0	0	0	0	0	40

Additional Statistics: 1 Special Teams Forced Fumble vs. Buffalo (11/23/15); Special Teams Safety vs. L.A. Chargers (10/29).

POSTSEASON DEFENSIVE STATISTICS

				T/	ICKL	ES			11	NTERC	EPTIO	NS		M	IISCE	LLAN	EOUS	i
Year 2015	Team Patriots	G/S 2/0	77	UT 0	A 0	S 0.0	YDS 0.0	NO	YDS 0	AVG 0.0	LG	TD	PD 0	FF	FR	YDS 0	TD	SPT
2016	Patriots	3/0	0	0	0	0.0	0.0	0	0	0.0	0	0	0	0	0	0	0	1
2017	Patriots	3/0	0	0	0	0.0	0.0	0	0	0.0	0	0	0	0	0	0	0	2
2018	Patriots	3/0	0	0	0	0.0	0.0	0	0	0.0	0	0	0	0	0	0	0	1
2019	Patriots	0/0		In	jured	Reserv	е											
Totals -	- 5 Years	11/0	0	0	0	0.0	0.0	0	0	0.0	0	0	0	0	0	0	0	7

KING'S CAREER GAME-BY-GAME

								_						-
2015		OPPONENT	P/S		UT	Α		YDS						
09/27		Jacksonville	Signe		53-m		oster	from	the p	ractio	e sq	uad	10/10	
10/11	at	Dallas	p	0	0	0	-	-	-	-	-	-	-	2
10/18	at	Indianapolis	p	0	0	0	-	-	-	-	-	-	-	2
10/25		N.Y. Jets	p	0	0	0	-	-	-	-	-	-	-	-
10/29		Miami	p	0	0	0	-	-	-	-	-	-	-	1
11/08		Washington	p	0	0	0	-	-	-	-	-	-	-	1
11/15	at	N.Y. Giants	p	0	0	0	-	-	-	-	-	-	-	-
11/23		Buffalo	p	0	0	0	-	-	-	-	-	-	-	2
11/29	at	Denver	p	0	0	0	-	-	-	-	-	-	-	1
12/06		Philadelphia	p	0	0	0	-	-	-	-	-	-	-	1
12/13	at	Houston	p	0	0	0	-	-	-	-	-	-	-	1
12/20		Tennessee	p	0	0	0	-	-	-	-	-	-	-	1
12/27	at	N.Y. Jets	p	0	0	0	-	-	-	-	-	-	-	-
01/03	at	Miami	p	0	0	0	-	-	-	-	-	-	-	-
2015	Tota	-	13/0	•	0	0	0.0	0.0	0	0	0	0	0	12
01/16		Kansas City	p	0	0	0	-	-	-	-	-	-	-	-
01/24		Denver	p	0	0	0	-	-	-	-	-	-	-	2
2015 I	Post	season	2/0	0	0	0	0.0	0.0	0	0	0	0	0	2
2016		OPPONENT	P/S	π	UT	А	s	YDS	INT	YDS	PD	FF	FR	SPT
0 9/11	at	Arizona	p	0	0	0	-				٠.	٠.		
09/18	u	Miami	D	0	0	0	-	-		-				-
09/22		Houston	D	0	0	0	-	-		-				-
10/02		Buffalo	D	0	0	0	-	-		-				-
10/09	at	Cleveland	D	0	0	0	-	-		-				-
10/16		Cincinnati	D	0	0	0	-	-		-				2
10/23	at	Pittsburgh	p	0	0	0	-	-	-	-		-		-
10/30	at	Buffalo	D.	1	1	0	-	-		-				1
11/13		Seattle	р	0	0	0	-	-	-	-		-		-
11/20	at	San Francisco	р	0	0	0	-	-	-	-		-		1
11/27	at	N.Y. Jets	р	0	0	0	-	-	-	-		-		1
12/04		Los Angeles	р	0	0	0	-	-		-		-		2
12/12		Baltimore	р	0	0	0	-	-	-	-	-	-	-	2
12/18	at	Denver	p	0	0	0	-	-	-	-	-	-	-	-
12/24		N.Y. Jets	р	0	0	0	-	-	-	-	-	-	-	1
01/01	at	Miami	р	0	0	0	-	-	-	-	-	-	-	-
2016	Tota	s	16/0	1	1	0	0.0	0.0	0	0	0	0	0	9
01/14		Houston	p	0	0	0	-	-	-	-	-	-	-	1
01/22		Pittsburgh	p	0	0	0	-	-	-	-	-	-	-	-
02/05		Atlanta	p	0	0	0	-	-	-	-	-	-	-	-
2016 I	Post	season	3/0	0	0	0	0.0	0.0	0	0	0	0	0	1
				-	-	-			-	-	-	-	-	

2017		OPPONENT	P/S	TT	UT	Α	S	YDS	INT	YDS	PD	FF	FR:	SPT
09/07		Kansas City	p	0	0	0	-	-	-	-	-	-	-	1
09/17	at	New Orleans	p	0	0	0	-	-	-	-	-	-	-	-
09/24		Houston	p	0	0	0	-	-	-	-	-	-	-	-
10/01		Carolina				activ	e							
10/05	at	Tampa Bay	p	0	0	0	-	-	-	-	-	-	-	-
10/15	at	N.Y. Jets	p	0	0	0	-	-	-	-	-	-	-	1
10/22		Atlanta	p	0	0	0	-	-	-	-	-	-	-	1
10/29		L.A. Chargers	p	0	0	0	-	-	-	-	-	-	-	1
11/12	at	Denver	p	0	0	0	-	-	-	-	-	-	-	2
11/19	at	0akland	p	0	0	0	-	-	-	-	-	-	-	-
11/26		Miami	p	0	0	0	-	-	-	-	-	-	-	-
12/03	at	Buffalo	p	0	0	0	-	-	-	-	-	-	-	1
12/11	at	Miami				activ								
12/17	at	Pittsburgh				activ	e							
12/24		Buffalo	p	0	0	0	-	-	-	-	-	-	-	1
12/31		N.Y. Jets	p	0	0	0	-	-	-	-	-	-	-	-
2017	[otal	-	13/0	-	0	0	0.0	0.0	0	0	0	0	0	8
01/13		Tennessee	p	0	0	0	-	-	-	-	-	-	-	1
01/21		Jacksonville	p	0	0	0	-	-	-	-	-	-	-	-
02/04		Philadelphia	p	0	0	0	-	-	-	-	-	-	-	1
2017	Post	season	3/0	0	0	0	0.0	0.0	0	0	0	0	0	2
2018		OPPONENT	P/S	π	UT	Α	s	YDS	INT	YDS	PD	FF	FR.	SPT
2018 09/09		OPPONENT Houston	P/S	π	UT 0	A	5	YDS -	INT	YDS -	PD	FF	FR.	SPT 1
	at		- , -		٠.		S		INT - -	YDS -	PD -	<i>FF</i>	FR.	
09/09 09/16 09/23	at at	Houston	р	0	0	0	<i>s</i>		INT - -	YDS - -	PD - -	<i>FF</i> - -	FR:	1
09/09 09/16		Houston Jacksonville	p p	0	0	0	<i>s</i>					-	-	1
09/09 09/16 09/23 09/30 10/04		Houston Jacksonville Detroit Miami Indianapolis	p p p	0 0 0 0	0 0	0 0 0 0	S					-	-	1 1 - 1
09/09 09/16 09/23 09/30 10/04 10/14		Houston Jacksonville Detroit Miami Indianapolis Kansas City	p p p	0 0 0 0 0	0 0 0 0 0 0	0 0 0 0 0	<i>s</i>					-	-	1 1 - 1 1
09/09 09/16 09/23 09/30 10/04		Houston Jacksonville Detroit Miami Indianapolis	p p p p	0 0 0 0	0 0 0 0 0	0 0 0 0		-		-				1 1 1 1 2
09/09 09/16 09/23 09/30 10/04 10/14 10/21 10/29	at	Houston Jacksonville Detroit Miami Indianapolis Kansas City	p p p p p	0 0 0 0 0 0 0	0 0 0 0 0 0 0	0 0 0 0 0 0		-		-				1 1 - 1 1 2 2
09/09 09/16 09/23 09/30 10/04 10/14 10/21	at	Houston Jacksonville Detroit Miami Indianapolis Kansas City Chicago	p p p p p	0 0 0 0 0 0	0 0 0 0 0 0 0	0 0 0 0 0 0								1 1 1 1 2
09/09 09/16 09/23 09/30 10/04 10/14 10/21 10/29 11/04 11/11	at	Houston Jacksonville Detroit Miami Indianapolis Kansas City Chicago Buffalo Green Bay Tennessee	P P P P P P	0 0 0 0 0 0 0 0	0 0 0 0 0 0 0 0 0 0	0 0 0 0 0 0 0 0 0		-						1 1 - 1 1 2 2
09/09 09/16 09/23 09/30 10/04 10/14 10/21 10/29 11/04 11/11 11/25	at at at	Houston Jacksonville Detroit Miami Indianapolis Kansas City Chicago Buffalo Green Bay	p p p p p p	0 0 0 0 0 0 0	0 0 0 0 0 0	0 0 0 0 0 0 0		-						1 1 - 1 1 2 2
09/09 09/16 09/23 09/30 10/04 10/14 10/21 10/29 11/04 11/11 11/25 12/02	at at at	Houston Jacksonville Detroit Miami Indianapolis Kansas City Chicago Buffalo Green Bay Tennessee	P P P P P P P	0 0 0 0 0 0 0 0	0 0 0 0 0 0 0 0 0 0	0 0 0 0 0 0 0 0 0		-		-				1 1 1 1 2 2 1 1
09/09 09/16 09/23 09/30 10/04 10/14 10/21 10/29 11/04 11/11 11/25	at at at	Houston Jacksonville Detroit Miami Indianapolis Kansas City Chicago Buffalo Green Bay Tennessee N.Y. Jets	P P P P P P P P P P P P P P P P	0 0 0 0 0 0 0 0 0	0 0 0 0 0 0 0 0 0 0	0 0 0 0 0 0 0 0		-						1 1 1 1 1 2 2 1 1
09/09 09/16 09/23 09/30 10/04 10/14 10/21 10/29 11/04 11/11 11/25 12/02	at at at at	Houston Jacksonville Detroit Miami Indianapolis Kansas City Chicago Buffalo Green Bay Tennessee N.Y. Jets Minnesota	p p p p p p p p p p p p p p p p p p p	0 0 0 0 0 0 0 0 0 0	0 0 0 0 0 0 0 0 0 0 0	0 0 0 0 0 0 0 0		-						1 1 - - 1 1 2 2 1 1
09/09 09/16 09/23 09/30 10/04 10/14 10/21 10/29 11/04 11/11 11/25 12/02 12/09 12/16 12/23	at at at at at	Houston Jacksonville Detroit Miami Indianapolis Kansas City Chicago Buffalo Green Bay Tennessee N.Y. Jets Minnesota Miami	p p p p p p p p p p p p p p p p p p p	0 0 0 0 0 0 0 0 0 0 0	0 0 0 0 0 0 0 0 0 0 0 0 0 0 0 0	0 0 0 0 0 0 0 0 0								1 1 1 1 1 2 2 1 1 1
09/09 09/16 09/23 09/30 10/04 10/14 10/21 10/29 11/04 11/11 11/25 12/02 12/09 12/16	at at at at at	Houston Jacksonville Detroit Miami Indianapolis Kansas City Chicago Buffalo Green Bay Tennessee N.Y. Jets Minnesota Miami Pittsburgh	p p p p p p p p p p p p p p p p p p p	0 0 0 0 0 0 0 0 0 0 0	0 0 0 0 0 0 0 0 0 0 0 0 0 0 0 0	0 0 0 0 0 0 0 0 0 0								1 1 1 1 1 2 2 1 1 1
09/09 09/16 09/23 09/30 10/04 10/14 10/21 10/29 11/04 11/11 11/25 12/02 12/09 12/16 12/23	at at at at at at	Houston Jacksonville Detroit Miami Indianapolis Kansas City Chicago Buffalo Green Bay Tennessee N.Y. Jets Minnesota Miami Pittsburgh Buffalo N.Y. Jets	p p p p p p p	0 0 0 0 0 0 0 0 0 0 0 0	0 0 0 0 0 0 0 0 0	0 0 0 0 0 0 0 0 0 0								1 1 1 1 1 2 2 1 1 1
09/09 09/16 09/23 09/30 10/04 10/14 10/21 10/29 11/04 11/11 11/25 12/02 12/09 12/16 12/23 12/30	at at at at at at	Houston Jacksonville Detroit Miami Indianapolis Kansas City Chicago Buffalo Green Bay Tennessee N.Y. Jets Minnesota Miami Pittsburgh Buffalo N.Y. Jets	p p p p p p p p p p p p p p p p p p p	0 0 0 0 0 0 0 0 0 0 0 0	0 0 0 0 0 0 0 0 0 0 0 0 0 0	0 0 0 0 0 0 0 0 0 0 0 0 0 0		-						1 1 1 2 2 1 1 1 1 1 1
09/09 09/16 09/23 09/30 10/04 10/14 10/21 10/29 11/04 11/11 11/25 12/02 12/09 12/16 12/23 12/30 2018	at at at at at at	Houston Jacksonville Detroit Miami Indianapolis Kansas City Chicago Buffalo Green Bay Tennessee N.Y. Jets Minmesota Miami Pittsburgh Buffalo Surghas	p p p p p p p p p	0 0 0 0 0 0 0 0 0 0 0 0 0 0 0 0	0 0 0 0 0 0 0 0 0 0 0 0 0 0 0 0 0 0 0	0 0 0 0 0 0 0 0 0 0 0 0 0 0 0		-						1 1 1 2 2 1 1 1 1 1 1
09/09 09/16 09/23 09/30 10/04 10/14 10/21 10/29 11/04 11/11 11/25 12/02 12/09 12/16 12/23 12/30 2018 01/13	at at at at at at at at at	Houston Jacksonville Detroit Miami Indianapolis Kansas City Chicago Buffalo Green Bay Tennessee N.Y. Jets Minnesota Miami N.Y. Jets Buffalo N.Y. Jets L.A. Chargers	p p p p p p p p p	0 0 0 0 0 0 0 0 0 0 0 0 0 0 0 0	0 0 0 0 0 0 0 0 0 0 0 0 0 0 0 0 0 0 0	0 0 0 0 0 0 0 0 0 0 0 0 0 0 0		0.0					0	1 1 1 2 2 1 1 1 - 1 1 - 1 1 - 1 1 - 1 1 - 1 1 - 1 1 - 1 1 - 1 1 1 - 1



MATT **Lacosse**

🤝 **83** | TIGHT END

HT: 6-6 | WT: 255 | Born: 9/21/1992 | Exp. (NFL/Patriots): 4/1 GP/GS (Playoffs): 33/14 (1/0) | Acq: FA-19

College: Illinois | Hometown: Naperville, Ill.

<u>PRONOUNCED la-COSS</u> CAREER TRANSACTIONS

Matt LaCosse was signed by the New England Patriots as a free agent on March 15, 2019 ... Originally signed by N.Y. Giants as a rookie free agent (5/7/15) ... Released by N.Y. Giants (8/4/15) ... Signed by N.Y. Jets as a free agent (8/25/15) ... Released by N.Y. Jets (8/30/15) ... Signed by N.Y. Giants to the practice squad (11/4/15) ... Signed by N.Y. Giants to the 53-man roster from the practice squad (12/25/15) ... Released by N.Y. Giants (11/11/17) ... Signed by N.Y. Giants to the practice squad (11/4/17) ... Signed by Denver to the 53-man roster from the N.Y. Giants practice squad (12/12/17).

SEASONAL REVIEWS 2019 (11/8, 1/0)

- Was active but did not play in the season-opening victory vs. Pittsburgh (9/8).
- Made his Patriots debut in a starting role at tight end and hauled in two passes for 33 yards in the win at Miami (9/15).
- · Was inactive for the win vs. the N.Y. Jets (9/22).
- Saw limited snaps offensively in the win at Buffalo (9/29).
- Started at tight end and made one catch for 22 yards in the win at Washington (10/6).
- Started at tight end and did not accrue any statistics vs. N.Y. Giants (10/10).
- Was inactive due to injury in the wins at N.Y. Jets (10/21), vs. Cleveland (10/27) and the loss at Baltimore (11/3).
- Returned to action after missing three games due to injury and recorded two receptions for three yards in the win at Philadelphia (11/17).
- Made one reception for five yards in the win vs. Dallas (11/24).
- Started at tight and and made one reception for 24 yards in the loss at Houston (12/1). His 24-yard reception set a new season-best.
- Started and made two catches for 14 yards in the loss vs. Kansas City (12/8).
- Started at tight end and made three receptions for 22 yards in the win at Cincinnati (12/15).
- Started and made one catch for an eight-yard touchdown in the first quarter of the win vs. Buffalo (12/21). The touchdown reception was the first for LaCosse as a Patriot and the second of his career. LaCosse became the 76th player to catch a touchdown pass from Tom Brady on the connection
- Started at tight end and did not accrue any statistics in the loss vs. Miami (12/29).
- · Saw his first career postseason action and contributed of-

SINGLE-GAME CAREER HIGHS

REGULAR SEASON:

Receptions: 5 vs. L.A. Chargers (12/30/18)
Receiving Yards: 44 vs. Houston (11/4/18)

Receiving TDs: 1 vs. Buffalo (12/21/19)

Long: 44 vs. Houston (11/4/18)

vs. Pittsburgh (11/25/18)

fensively and played limited snaps on special teams in the AFC Wild Card loss vs. Tennessee (1/4).

2018 (15/5 - DENVER)

- Played in 15 games with five starts and compiled 24 receptions for 250 yards and one touchdown.
- Was inactive due to injury at Oakland (12/24).
- Made his first start of the season at L.A. Chargers (11/18) and caught one pass for 9 yards.
- Caught three passes for 34 yards and his first career touchdown vs. Pittsburgh (11/25).

2017 (2/0 - DENVER)

- Joined the Broncos 53-man roster form the Giants practice squad on Dec. 12 and played in two games.
- · Did not accrue any statistics.

2017 (3/1 - N.Y. GIANTS)

 Appeared in three games with one start before being released on Nov. 11 and added to the practice squad on Nov.
 14. Did not accrue any statistics.

2016 (0/0, 0/0 - N.Y. GIANTS)

 Suffered an injury in the preseason and spent the year on injured reserve.

2015 (2/0 - N.Y. GIANTS)

- Spent time on the Giants practice squad before being added to the 53-man roster on Dec. 25.
- Posted three receptions for 22 yards in his NFL debut at Minnesota (12/27).

COLLEGE

- Played in 47 games at Illinois and finished with 38 receptions for 397 yards and six touchdowns.
- Played 13 games as a senior and posted 14 receptions for 117 yards and three touchdowns.
- Appeared in 12 games as a junior and caught 20 passes for 237 yards and three touchdowns.

PERSONAL

 Attended North High School in Naperville, Ill., where he was named to the The Champaign News-Gazette All-State team

MATT LACOSSE **STATISTICS**

POS: TE HT: 6-6 WT: 255 LBS YEAR: 4TH ACQ: FA-19 COLLEGE: ILLINOIS BORN: 9/21/92

REGU	LAR SEASOI	N RECEIVII	VG STATISTIC	cs ——				
Year 2015	Team N.Y. Giants	G/S 2/0	REC 3	YDS 22	AVG 7.3	LG 10	TD 0	
2016	N.Y. Giants	0/0	Injure	ed Reserve				
2017	N.Y. Giants	3/1	0	0	0.0	0	0	
2017	Broncos	2/0	0	0	0.0	0	0	
2018	Broncos	15/5	24	250	10.4	44	1	
2019	Patriots	11/8	13	131	10.0	24	1	
Totals	– 4 Years	33/14	40	403	10.0	44	2	
POST:	SEASON REC	CEIVING ST	TATISTICS —					
Year 2016	Team N.Y. Giants	G/S 0/0	REC Injure	<i>YDS</i> ed Reserve	AVG	LG	TD	
2019	Patriots	1/0	0	0	0.0	0	0	
Totals	– 2 Years	1/0	0	0	0.0	0	0	

LACOSSE'S CAREER GAME-BY-GAME

2015 OPPONENT	P/S	NO	YDS	AVG	LG	TD	2018	OPPONENT	P/S	NO	YDS	AVG	LG	TD
12/27 at Minnesota	р	3	22	7.3	10	0	09/09	Seattle	р	-	-	-	-	-
01/03 Philadelphia	р			-	-	-	09/16	Oakland	р	-	-	-	-	-
2015 Totals	2/0	3	22	7.3	10	0	09/23 at	Baltimore	р		-		-	
							10/01	Kansas City	p	1	17	17.0	17	0
2016 Season: Injured Re	serve						10/07 at	N.Y. Jets	p	2	19	9.5	11	0
							10/14	L.A rams	p	1	7	7.0	7	0
2017 OPPONENT	P/S	NO	YDS	AVG	LG	TD	10/18 at	Arizona	p	1	12	12.0	12	0
10/15 at Denver	р	_		-	-	-	10/28 at	Kansas City	p	4	29	7.8	8	0
10/22 Seattle	S						11/04	Houston	р	1	44	11.0	44	0
	-			-	-	-	11/18 at	L.A. Chargers	S	1	9	9.0	9	0
11/05 L.A. Rams	р	-	-	-	-	-	11/25	Pittsburgh	р	3	34	11.3	17	1
12/24 at Washington	p	-	-	-	-	-	12/02 at	Cincinnati	S	-			-	-
12/13 Kansas City	р	-	-	-	-	-	12/09 at	San Francisco	S	1	3	3.0	3	0
2017 Totals	5/1	0	0	0.0	0	0	12/15	Cleveland	S	4	43	10.8	14	0
							12/24 at	Oakland	In	active				
							12/30	L.A. Chargers	S	5	33	6.6	12	0
							2019 Tota		1E/E	24	250	10.4	44	4



SHAQ MASON

🤝 **69** | OFFENSIVE LINE

HT: 6-1 | WT: 310 | Born: 8/28/1993 | Exp. (NFL/Patriots): 5/5 GP/GS (Playoffs): 75/70 (12/12) | Acq: D4c-15 (131st) College: Georgia Tech | Hometown: Columbia, Tenn.



CAREER TRANSACTIONS

Shaq Mason was drafted by the New England Patriots in the fourth round (131st overall) of the 2015 NFL Draft.

CAREER HIGHLIGHTS

- Has started at right guard in three consecutive Super Bowl games, earning victories in Super Bowl LI vs. Atlanta and LIII vs. the Los Angeles Rams.
- Key contributor for an offense that has finished in the top-10 in total offense during each of his four seasons (2015-sixth; 2016-fourth; 2017-first; 2018-fifth).

SEASONAL REVIEWS

2019 (15/15, 1/1)

- Started at right guard through each of the first seven victories of the season.
- Was inactive due to injury in the win vs. Cleveland (10/27).
- Returned to the starting lineup at right guard in the loss at Baltimore (11/3).
- Started at right guard in the win at Philadelphia (11/17), the win vs. Dallas (11/24), and the losses at Houston (12/1) and vs. Kansas City (12/8).
- Started at right guard and exited late in the game due to injury in the win at Cincinnati (12/15).

2018 (14/14, 3/3)

- Started at right guard in all 14 games he appeared in, missing two games due to injury.
- Started at right guard in all three postseason contests, including the Super Bowl LIII victory vs. the Los Angeles Rams (2/3).

2017 (16/16, 3/3)

- Started at right guard in all 16 regular-season games as part of an offense that led the NFL in total offense and passing yards and finished second in scoring.
- Started at right guard in all three postseason contests, including Super Bowl LII vs. Philadelphia (2/4).

2016 (16/15, 3/3)

- Played in all 16 regular-season games, starting the final 15 at right quard.
- · Started all three postseason contests at right guard.
- Rotated in at right guard with Ted Karras in the win at Arizona (9/11).
- Made his first NFL regular-season start at right guard and rotated back in with Ted Karras in the win vs. Miami (9/18).

2015 (14/10, 2/2)

 Played in 14 regular-season games with 10 starts at left guard. Also saw limited action at fullback in short-yardage situations.

EXTRA POINTS

 Shaq's full name is Shaquille Olajuwon Mason, given to him by his mother as an ode to former NBA greats Shaquille O'Neal and Hakeem Olajuwon.

VIDEO FEATURES

- · Get to know Shaq off the field in this episode of "Tilted."
- Rotated in at left guard with Josh Kline in games where he did not start.
- Started both playoff contests at right guard after Tre' Jackson was placed on injured reserve.
- Was inactive due to injury vs. N.Y. Jets (10/25) and vs. Miami (10/29)
- Made his first career start at left guard in the win at Buffalo (9/20).
- Started at left guard and took snaps at fullback in goal-line situations in the win vs. Washington (11/8). Despite injuries and changes to the rotation, the Patriots rushed for 161 yards and did not allow a sack in the game.
- Made his postseason debut starting at right guard in the playoff victory vs. Kansas City (1/16).
- Started at right guard, playing every offensive snap, in the AFC Championship at Denver (1/24).

COLLEGE

 Earned numerous accolades in his college career, including 2014 First Team All-America honors by USA Today. Was also named to the 2014 All-ACC Team by ESPN, the 2013 All-ACC First Team by Sporting News and won ACC Offensive lineman of the Week on four separate occasions.

PERSONAL

- Full name is Shaquille Olajuwon Mason, but goes by "Shaq."
- · Mother is Alicia McGuire and has one sibling, Dee James.
- Helped Columbia Central to a runner-up finish in Tennessee 5A playoffs in 2009 and state championship in 2010.
- Named all-state and all-district in 2009 and 2010 and was selected to play in the Tennessee East-West All-Star Game.
- Majored in business administration at Georgia Tech.



DEVIN **McCourty**

32 | DEFENSIVE BACK

HT: 5-10 | WT: 195 | Born: 8/13/1987 | Exp. (NFL/Patriots): 10/10 GP/GS (Playoffs): 155/155 (23/23) | Acq: D1-10 (27th)

College: Rutgers | Hometown: Nyack, N.Y.

PRO BOWLS: 10, 14, 16, 17



CAREER TRANSACTIONS

Devin McCourty was re-signed by the New England Patriots as an unrestricted free agent on March 10, 2015 ... Originally drafted by New England in the first round (27th overall) of the 2010 NFL Draft.

CAREER HIGHLIGHTS

- · Has been named a defensive captain nine times (2011-19).
- Selected to his first Pro Bowl in his first season, becoming the fourth Patriots player to be selected as a rookie (Mike Haynes, 1976; John Stephens, 1988; Curtis Martin, 1995).
- Also earned Pro Bowl honors in 2014, 2016 and 2017.
- Earned Associated Press All-Pro Second Team honors at safety in 2013 and 2016 and Second Team All-Pro honors as a rookie in 2010 when he played cornerback, joining Pro Football Hall of Famers Rod Woodson and Ronnie Lott as the only NFL players to earn All-Pro honors at both safety and cornerback.
- His seven interceptions in 2010 are the second-most by a Patriots rookie in franchise history and tied for second in the NFL in 2010.
- Has started every NFL game that he has played in, regular season and playoffs.
- Began his pro career at cornerback (2010-11) before playing corner and safety in 2012 and making the full transition to safety in 2013.
- Became one of just seven players in NFL history to start in at least five Super Bowls, joining Tom Brady (9), Patrick Chung (5), Matt Light (5), Charles Haley (5), Cornelius Bennett (5) and John Elway (5).

SEASONAL REVIEWS 2019 (16/16, 0/0)

- · Named a co-captain for the ninth straight year.
- · Named AFC Defensive Player of the Month (September).
- Started and finished with six total tackles, two passes defensed and added a fourth-quarter interception in the end zone of OB Ben Roethlisberger in the season-opening victory vs. Pittsburgh (9/8). The interception was the 22nd of his career, moving him into a 10th place tie with Asante Samuel on the franchise all-time interceptions list.
- Started at safety and was a key contributor on defense, making two tackles while adding a pass defensed and a third-quarter interception of a Ryan Fitzpatrick pass in the victory at Miami (9/15).
- Started and made an interception that was returned for 24 yards while also adding a pass defensed in the win vs. N.Y. Jets (9/22). It was his third straight game with an interception and the second time in his career he has ac-

EXTRA POINTS

- After being selected by the Patriots in the first round of the 2010 NFL Draft, CB Devin McCourty became part of a select group in league history. McCourty's identical twin brother, Jason, joined the Patriots in 2018 for his 10th NFL season. The two became the 12th set of twins to play in the NFL. In Week 1 of 2018, they became the first set of twins to play together on the same team since 1926 when Gene and Tom Golsen suited up together for the Louisville Colonels. Shaquill and Shaquem Griffin of Seattle also accomplished the unique occurrence in Week 1 of 2018.
- Devin and Jason were cornerbacks in the Rutgers secondary from 2005-08. Devin redshirted for the 2005 season and was a year behind his brother in eligibility. Devin became the second twin to suit up for the Patriots, after CB Kato Serwanga was a member of the team from 1998-2000. His twin brother, Jason, played for San Francisco and Minnesota from 1999-2001. According to McCourty's mother, the two can only be told apart by tiny scars on their faces left by chickenpox. For their wives, the twins' season together has been a dream come true.
- In 2013, Devin and twin brother, Jason, partnered with Embrace Kids Foundation and launched "Tackle Sickle Cell," a campaign that aims to educate the public, increase blood donations and raise money and awareness for the fight against sickle cell disease.
- During the 2016 offseason, Devin and Jason were enshrined in the Rutgers University Hall of Distinguished Alumni. This past offseason, Devin and Jason were invited back to deliver the commencement address to the 2019 Rutgers University graduating class.

VIDEO FEATURES

- Take a trip back home to New Jersey with Devin and Jason and see why their "Tackle Sickle Cell" campaign is so personal to them in this feature video.
- In the 2019 off-season, Devin and Jason returned to Rutgers University to <u>deliver a commencement</u> <u>speech</u> and were surprised with honorary degrees.
- When Devin's twin brother, Jason, joined the Patriots in the 2018 off-season, it also reunited their wives, Michelle and Melissa McCourty. Get to know "The Tale of Two McCourtys" in this exclusive feature.

complished the feat after going three straight games with a pick as a rookie in 2010.

 Tied a franchise record with an interception in his fourth consecutive game to go along with five tackles and a pass

ROOKIE LEADER

Devin McCourty tied for second in the NFL and led all rookies with seven interceptions in 2010. The seven interceptions by a Patriots rookie are second to the eight recorded by Mike Haynes in 1976.

MOST INTERCEPTIONS BY A PATRIOTS ROOKIE

Player	Interceptions	Year
Mike Haynes	8	1976
Devin McCourty	7	2010

2010 NFL INTERCEPTION LEADERS

Player (Team)	Interceptions
Ed Reed (Baltimore)	8
Devin McCourty (New England)	7
Troy Polamalu (Pittsburgh)	7
Asante Samuel (Philadelphia)	7

defensed in the win at Buffalo (9/29). His first-quarter interception of QB Josh Allen led to the Patriots lone offensive touchdown drive of the game and made him the first player since 2003 to record an interception in each of his team's first four games of the season.

- Started and recorded his fifth interception of the season, also finished with three tackles and one pass defensed in the win at N.Y. Jets (10/21). His fifth interception of the year marked the third time he's recorded five-plus interceptions in a season during his career (2010, 2012).
- Started at safety and made one tackle along with recovering a fumble forced by Jonathan Jones in the first quarter in the win vs. Cleveland (10/27).
- · Made seven tackles in the loss at Baltimore (11/3).
- Recorded four tackles and one pass defensed in the win at Philadelphia (11/17).
- Made his 150th career start, recording four tackles and forcing a fumble in the win vs. Dallas (11/24).
- Made a game-high nine tackles in the loss vs. Kansas City (12/8). Forced a fumble in the third quarter that was recovered by CB Stephon Gilmore and led to a Patriots field goal.
- Made a team-high six tackles in the win vs. Buffalo (12/21).
- Made five tackles in the AFC Wild Card loss vs. Tennessee (1/4).

2018 (16/16, 3/3)

- · Named a co-captain for the eighth straight year.
- Started all 16 regular-season games and finished with 77 tackles, four passes defensed, an 84-yard interception return for a touchdown, a forced fumble and two fumble recoveries. Also added five special teams tackles.
- Started all three postseason contests and totaled 12 tackles with two passes defensed.
- Made the start at safety and helped lead a secondary that held QB Ryan Tannehill to just 100 yards passing, while also adding three tackles in the win vs. Miami (9/30).
- Started and finished with a team-high 14 tackles, while also recovering a fumble he forced himself by stripping RB Jordan Wilkins of the ball in the third quarter of the victory vs. Indianapolis (10/4).

HONORS & AWARDS

2019: Team Captain, AFC Defensive Player of the Month (September)

2018: Team Captain

2017: NFL Pro Bowl, Team Captain

2016: Associated Press All-Pro: Second Team, PFWA All-

AFC Team, Pro Bowl, Team Captain

2015: Team Captain

2014: Team Captain, NFL Pro Bowl, Pro Football Writer's

Association All-AFC Team

2013: Team Captain, Associated Press All-Pro: Second

Team

2012: Team Captain, AFC Special Teams Player of the

Week (Wk 7)

2011: Team Captain

2010: Pro Bowl, Associated Press All-Pro: Second Team, Peter King's Sl.com All-Pro, Pro Football Weekly/PFWA All Rookie Team, The Sporting News All-Pro Team

- Started at safety and made two tackles while also adding a game-changing, 84-yard interception return for a touchdown that helped seal a victory for the Patriots in the matchup at Buffalo (10/29). McCourty leapt in front of a late fourth quarter pass by QB Derek Anderson with the Patriots holding an 18-6 lead, which effectively sealed the victory by giving the Patriots a three-score lead with less than six minutes remaining in the game.
- Started and finished with a game-high seven tackles and as part of a secondary that limited the Vikings passing attack to just 201 yards in the win vs. Minnesota (12/2). Also added a special teams tackle.
- Started and made two tackles, a pass defensed and recovered a fumble before exiting the game in the third quarter due to injury in the win vs. the New York Jets (12/30). McCourty's second quarter fumble recovery led to a New England touchdown drive that opened up a three-score lead and put the game out of reach.
- Started and finished with a team-high seven tackles while also adding two passes defensed in the AFC Divisional Playoff victory vs. L.A. Chargers (1/13).
- Made the start at safety and finished with two total tackles in the Super Bowl LIII victory vs. the Los Angeles Rams (2/3).

2017 (16/16, 3/3)

- Named a co-captain for the seventh-straight year.
- · Earned his fourth career Pro Bowl invitation.
- Started all 16 regular-season games and tied a career-high with 94 tackles, notched one sack and one interception, defensed five passes and recovered one fumble. Also had three special teams tackles and returned two kickoffs for 15 yards.
- Started all three postseason contests and posted 17 tackles and two passes defensed.
- Started at safety and led the team with 10 tackles and added a fumble recovery on the opening drive of the season-opener vs. Kansas City (9/7).
- · Started at safety and totaled 10 tackles in the victory while

SUPER BOWL STARTER

With his start at safety in Super Bowl LIII vs. the Los Angeles Rams, Devin McCourty joined six other players in NFL history to start at least five Super Bowls.

MOST STARTS IN A SUPER BOWL

Player	SB Starts
Tom Brady	9
Patrick Chung	5
Devin McCourty	5
Matt Light	5
Cornelius Bennett	5
John Elway	5
Charles Haley	5

playing every defensive snap of the win vs. Houston (9/24).

- Made the start at safety and led the team with a season-high 11 tackles in the victory at Tampa Bay (10/5).
- Totaled five tackles while also adding a pass defensed and an interception of QB Josh McCown in the victory at N.Y. Jets (10/15).
- Started and tied for the team lead with seven tackles, while also adding an 11-yard sack of QB Jay Cutler at Miami (12/11)
- Started at safety and finished with seven tackles and added two passes defensed in Super Bowl LII vs. Philadelphia (2/4).

2016 (16/16, 3/3)

- · Named a co-captain for the sixth straight year.
- Selected to his third career Pro Bowl and earned Associated Press All Pro: Second Team honors for the third time in his career.
- Started all 16 regular-season games and totaled 78 tackles, one interception, seven passes defensed, one forced fumble, one fumble recovery and five special teams tackles. Also returned two kickoffs for 9 yards.
- Started all three playoff games and posted 14 tackles, one interception and one pass defensed.
- Led the team with nine tackles and one special teams tackle after making the start at safety in the season-opening win at Arizona (9/11).
- Recorded his first interception of the season and added a pass defensed as well as four total tackles in the win vs. Baltimore (12/12).
- Recovered a fumble by wide receiver Jordan Norwood with 23 seconds remaining to secure the win at Denver (12/18). Finished the game with five tackles and one pass defensed.

ELITE ALL-PRO COMPANY

Devin McCourty earned Associated Press All-Pro Second Team honors at safety for his performance in 2013 and 2016. He also earned Second Team All-Pro Honors as a rookie in 2010 when he played cornerback. McCourty joins Pro Football Hall of Famers Rod Woodson and Ronnie Lott as the only NFL players to earn All-Pro honors at both safety and cornerback.

- Combined for a team-leading seven tackles and forced a key fourth-quarter fumble of RB Damien Williams at the New England 9-yard line that was recovered by LB Shea McClellin and returned 69 yards to help put the game away in the victory at Miami (I/I).
- Picked off a Houston pass in the third quarter of the Divisional Round victory vs. Houston (1/14) to mark his second postseason interception. Added five total tackles and one pass defensed.

2015 (14/14, 2/2)

- · Named a co-captain for the fifth straight year.
- Started all 14 regular-season games he played and amassed 63 tackles, one sack, one interception, five passes defensed and two special teams tackles.
- Started both postseason contests and posted seven tackles and two passes defensed.
- Was inactive vs. Tennessee (12/20) and at N.Y. Jets (12/27) due to injury.
- Made his first interception of the season when he picked off Blake Bortles in the second quarter of the win vs. Jacksonville (9/27) and returned it for 27 yards.
- Started at safety, playing every defensive snap, and recorded a season-high nine tackles in the win at Indianapolis (10/18).
- Recorded three tackles on defense and one on special teams in the win vs. Miami (10/29). Also sacked Ryan Tannehill for a 13-yard loss, the second sack of his career and first since his rookie season.

2014 (16/16, 3/3)

- · Named a co-captain for the fourth straight year.
- Earned his second career Pro Bowl invitation and was named to the Pro Football Writer's Association All-AFC Team.
- Started all 16 regular-season games at safety and registered 72 tackles, two interceptions, six passes defensed, one forced fumble, two fumble recoveries and two special teams tackles.
- Started all three postseason contests and posted nine tackles, one interception, three passes defensed and one special teams tackle.
- Returned a first-quarter interception 60 yards to the Vikings 1-yard line to set up a Patriots touchdown in the win at Minnesota (9/14). It is the longest interception return of his career; the previous long was a 50-yard return as a rookie in 2010 at Detroit (11/25) on Thanksgiving Day.

RECORD RETURNING

Devin McCourty had a 104-yard kickoff return for a touchdown in the first quarter vs. the Jets (10/21/12), the second longest kickoff return in team history. Ellis Hobbs has the longest in team history with a 108-yard return for a touchdown at the New York Jets on Sept. 9, 2007. He was named AFC Special Teams Player of the Week for his performance.

LONGEST KICKOFF RETURN IN PATRIOTS HISTORY

Ellis Hobbs 108TD at N.Y. Jets (9/9/07) **Devin McCourty** 104TD vs. N.Y. Jets (10/21/12)

- Intercepted Andrew Luck at the Patriots 22-yard line and returned it 10 yards in the win at Indianapolis (11/16). Also posted three tackles.
- Started at safety and tallied a season-high nine tackles at Green Bay (11/30).
- Registered three tackles, two passes defensed, one special teams stop and his first career postseason interception in the AFC Divisional win vs. Baltimore (1/10).
- Started at safety and played 52 of 53 defensive snaps in the Super Bowl XLIX win vs. Seattle (2/1), finishing the game with five tackles.

2013 (15/15, 2/2)

- · Named a co-captain for the third straight year.
- Earned Associated Press All-Pro Second Team honors for the second time.
- Started 15 regular-season games and registered 75 tackles, one interception, nine passes defensed, two forced fumbles, one fumble recovery and two special teams tackles. Also returned seven kickoffs for 132 yards.
- Started both playoff contests and compiled nine tackles and one special teams tackle.
- Was inactive for the regular-season finale vs. Buffalo (12/29) due to injury.
- Made three tackles, defensed a pass and returned a first-quarter fumble, the first fumble recovery of his career, 44 yards that led to a Patriots field goal vs. N.Y. Jets (9/12).
- Registered a season-high 12 tackles at Atlanta (9/29), the fifth double-digit tackle effort of his career. Also forced a fumble that went out of bounds.
- Made double-digit tackles (11) for the second straight game at Cincinnati (10/6) and forced a fumble. Also stepped in on kickoffs for an injured Leon Washington, returning three kicks for 74 yards.
- Compiled five tackles vs. Miami (10/27) and initiated a fourth-quarter interception by tipping an errant Ryan Tannehill pass along the sideline to Marquice Cole, who hauled in the interception.
- Tallied five tackles and a first-quarter interception vs. Pittsburgh (11/3) that set up a Patriots touchdown on the ensuing play.
- Started at safety at Baltimore (12/22) and left in the third quarter with a head injury and did not return. Made three tackles and defensed two passes before leaving the game.
- Led the defense with nine tackles in the AFC Championship Game at Denver (1/19).

2012 (16/16, 2/2)

- Elected a defensive co-captain by his teammates for the second consecutive season. Played both cornerback and safety and was utilized as a kick returner.
- Started all 16 regular-season games and accumulated 89 tackles, five interceptions, 13 passes defensed and two forced fumbles - one on defense, one on special teams. Also returned 27 kickoffs for 654 yards and his first career touchdown - a 104-yard return vs. N.Y. Jets (10/21).
- Started both playoff games and compiled 15 tackles and one special teams tackle.
- · Began the season as the starter for the first six games at

- left cornerback, and moved to a starter at safety for the next eight games with the injuries to Patrick Chung and the acquisition of Aqib Talib. Moved back to start at left cornerback for the final two regular-season contests due to injuries in the secondary.
- Three of his five interceptions came in the Patriots end zone to stop a driving opponent: vs. Buffalo (11/11), vs. Houston (12/10) and vs. San Francisco (12/16).
- Started at cornerback, was second on the team with seven tackles and led the team with two passes defensed in the season-opening win at Tennessee (9/9).
- Led the defense with four passes defensed at Baltimore. (9/23). Also made seven tackles.
- Started and made six tackles and intercepted two passes in the win at Buffalo (9/30). McCourty returned the second pick 34 yards, deep into Bills territory and the offense converted the turnover into a touchdown. It was the second two-interception game of his career.
- Returned a first quarter kickoff 104 yards for a touchdown, marking the second-longest kickoff return in Patriots history, a key play in the Patriots overtime win vs. N.Y. Jets (10/21). Forced to start at safety due to injuries in the secondary and made three tackles.
- Started his third straight game at safety and registered a season-high nine tackles, intercepted a Bills pass to seal the win on the final drive and forced a fumble on the goal line vs. Buffalo (11/11).
- Compiled a season-high tying nine tackles on defense and forced a fumble on special teams that was returned by Julian Edelman for a touchdown in the win at N.Y. Jets (11/22).
- Had a key interception in the win over Houston (12/10) in the Patriots end zone in the first quarter that led to a Patriots touchdown.
- Picked off a pass in the end zone for the second straight week vs. San Francisco (12/16) to accompany his four tackles.
- Shifted to left cornerback due to injuries in the secondary for the win at Jacksonville (12/23) and made five tackles.

2011 (14/14, 3/3)

- Started all 14 of the games he played, missing two due to injury. Finished the season with 94 tackles, two interceptions, 13 passes defensed and five special teams tackles.
- · Saw limited action at safety.
- · Started all three playoff games and made 19 tackles.
- Recorded his first interception of the season at the Patriots 2-yard line on a deep Matt Moore pass. Added nine tackles and a career-high four passes defensed vs. Miami (12/24).
- Started Super Bowl XLVI vs. N.Y. Giants (2/5) and made seven tackles.

2010 (16/16, 1/1)

- Selected to his first Pro Bowl, becoming the fourth Patriots player to be selected as a rookie (Mike Haynes, 1976; John Stephens, 1988; Curtis Martin, 1995).
- · Named to the Associated Press All-Pro Second Team.
- Started all 16 regular-season games and the playoff game vs. N.Y. Jets (1/16).
- · Finished his rookie season with 83 tackles, one sack,

17 passes defensed (tied for seventh in the league), two forced fumbles and a team-high seven interceptions - the second-most by a Patriots rookie behind Mike Haynes (eight in 1976). The seven interceptions tied for second in the NFL.

- Played in and started his first NFL game in the season opener vs. Cincinnati (9/12), recording six tackles and a pass defensed.
- Registered his first NFL interception at San Diego (10/24) on a Philip Rivers pass in the second quarter.
- Made a game-changing interception vs. Minnesota (10/31)
 off a Brett Favre pass intended for Percy Harvin at the Patriots 26-yard line and returned it 37 yards. He also broke
 up a potential 59-yard touchdown pass from Favre to Harvin as well as a goal-line pass to Greg Lewis in the fourth
 quarter in a 28-18 win.
- Intercepted a Peyton Manning pass vs. Indianapolis (11/21) in the third quarter at the Patriots 39-yard line and batted down another Manning pass in the first quarter in a 31-28 win
- Recorded two interceptions on Thanksgiving at Detroit (11/25), picking off a Shaun Hill pass in the third quarter and returning it 23 yards to the Detroit 26-yard line, resulting in a Patriots touchdown four plays later. Also intercepted Hill in the fourth quarter, returning it 50 yards to the Detroit 12-yard line, setting up another Patriots touchdown.
- Registered an interception for the third consecutive game vs. N.Y. Jets (12/6) after picking off Mark Sanchez at the New England 6-yard line in the third quarter.
- Forced a Johnny Knox fumble at Chicago (12/12) in the second quarter that Gary Guyton recovered and returned 35 yards for a touchdown in a 36-7 win.
- Recorded his first career sack vs. Green Bay (12/19), bringing down Matt Flynn for a 4-yard loss on first down in the fourth quarter, starting off a defensive series in which the Patriots forced a key three-and-out while trailing 27-24 in a 31-27 win. Finished with two passes defensed and 11 tackles, including a stop of John Kuhn for no gain on secondand-goal from the 1-yard line in the fourth quarter, helping to force a Packers field goal.
- Forced a Ryan Fitzpatrick fumble on a 14-yard scramble that was recovered by Eric Moore at the New England 37yard line at Buffalo (12/26).
- Intercepted a Chad Henne pass vs. Miami (1/2) on the fifth play of the game at the Patriots 47-yard line.

COLLEGE

- Started 39-of-52 games at cornerback at Rutgers, recording 238 tackles (149 solos) with a 4-yard sack, 14 stops for minus-34 yards, two pressures, two forced fumbles and five fumble recoveries.
- Deflected 27 passes and intercepted six more for 105 yards in returns (17.5 avg.) and two touchdowns. Also blocked seven kicks (six punts, one field goal) for 102 yards in returns, as six blocks led to Rutgers scoring drives.
- His 49 tackles on special teams were the most by a Big East player during the span of the 2006-09 seasons.
- His two interception returns for touchdowns are tied for seventh on the conference season-record list.
- His 98-yard kickoff return vs. UConn in 2009 tied Hall Conors (vs. Maryland in 1998) for the third-longest kickoff return in school history.
- Academic All-Big East Conference in 2006 and 2007.
- Earned The NFL Draft Report All-American and All-Big East Conference first-team honors, becoming the first conference player to earn that honor at two different positions in the same year (cornerback and special teams) as a senior.
- First-team All-Big East Conference selection by the NFL Draft Report as a junior.

PERSONAL

- Attended Saint Joseph's (Montvale, N.J.) High School, where he and Jason were inducted into the school's hall of fame in the 2015 offseason.
- His twin brother, Jason, was a teammate and fellow cornerback at Saint Joseph's High School and Rutgers. He was selected in the sixth round of the 2009 NFL Draft by the Tennessee Titans.
- Was an all-league first-team defensive back in his final two seasons as he played alongside his twin brother.
- After his senior campaign, he was one of nine Rutgers recruits to play in the 2005 New York/New Jersey Governor's Bowl at Rutgers Stadium.
- Also lettered in basketball, starting at point guard for a team that compiled a 26-2 record during his senior season
- Devin and wife, Michelle, have a daughter, Londyn and a son, Brayden.
- · Majored in sociology at Rutgers.

DEVIN McCOURTY STATISTICS

POS: DB HT: 5-10 WT: 195 YEAR: 10™ ACQ: D1-10 (27™) COLLEGE: RUTGERS BORN: 8/13/87

REG	ULAR SI	EASON	DEF	ENS	IVE .	STA	TISTI	cs –															
				7	ACKI	LES			11	VTERC	EPTIC	ONS		MI	SCEL	LAN	IEOL	JS		KICI	RETU	URNS	
Year	Team	G/S	TT	UT	Α	S	YDS	NO	YDS	AVG	LG	TD	PD	FF	FR 1	YDS	TD	SPT	NO	YDS	AVG	LG	TD
2010	Patriots	16/16	83	71	12	1.0	4.0	7	110	15.7	50	0	17	2	0	0	0	12	0	0	0.0	0	0
2011	Patriots	14/14	94	71	23	0.0	0.0	2	38	19.0	38	0	13	0	0	0	0	5	1	24	24.0	24	0
2012	Patriots	16/16	89	63	26	0.0	0.0	5	53	10.6	34	0	13	2	0	0	0	3	27	654	24.2	104t	1
2013	Patriots	15/15	75	59	16	0.0	0.0	1	0	0.0	0	0	9	2	1	44	0	2	7	132	18.9	27	0
2014	Patriots	16/16	72	54	18	0.0	0.0	2	70	35.0	60	0	6	1	0	0	0	2	1	27	27.0	27	0
2015	Patriots	14/14	63	50	13	1.0	13.0	1	27	27	0	0	6	0	0	0	0	2	2	0	0.0	0	0
2016	Patriots	16/16	78	64	14	0.0	0.0	1	0	0.0	0	0	7	1	1	0	0	5	2	9	4.5	0	0
2017	Patriots	16/16	94	77	17	1.0	11.0	1	0	0.0	0	0	5	0	1	0	0	3	2	15	7.5	12	0
2018	Patriots	16/16	77	55	22	0.0	0.0	1	84	84.0	84t	1	4	1	2	0	0	5	0	0	0.0	0	0
2019	Patriots	16/16	60	46	14	0.0	0.0	5	49	9.8	19	0	7	2	1	0	0	0	0	0	0.0	0	0
Totals	– 10 Years	155/155	785	612	175	3.0	28.0	26	431	16.6	84t	1	87	11	6	44	0	39	42	861	20.5	104t	1
					_																		

Additional Statistics: 1 Special Teams Forced Fumble at N.Y. Jets (11/22/12).

POSTSE	4SON	DEFENSIVE	STATISTICS

				T	4CKI	.ES			11	VTERC	EPTIC	ONS		MIS	CEL	LAN	IEOU	IS		KICI	K RETU	IRNS	;
Year	Team	G/S	TT	UT	Α	S	YDS	NO	YDS	AVG	LG	TD	PD	FF	FR Y	'DS	TD	SPT	NO	YDS	AVG	LG	TD
2010	Patriots	1/1	2	2	0	0.0	0.0	0	0	0.0	0	0	0	0	0	0	0	1	0	0	0.0	0	0
2011	Patriots	3/3	19	14	5	0.0	0.0	0	0	0.0	0	0	0	0	0	0	0	0	0	0	0.0	0	0
2012	Patriots	2/2	15	10	5	0.0	0.0	0	0	0.0	0	0	0	0	0	0	0	1	6	121	20.2	29	0
2013	Patriots	2/2	9	9	0	0.0	0.0	0	0	0.0	0	0	0	0	0	0	0	1	0	0	0.0	0	0
2014	Patriots	3/3	9	7	2	0.0	0.0	1	0	0.0	0	0	3	0	0	0	0	1	0	0	0.0	0	0
2015	Patriots	2/2	7	5	2	0.0	0.0	0	0	0.0	0	0	2	0	0	0	0	0	0	0	0.0	0	0
2016	Patriots	3/3	14	8	6	0.0	0.0	1	4	4.0	4	0	1	0	0	0	0	0	0	0	0.0	0	0
2017	Patriots	3/3	17	15	2	0.0	0.0	0	0	0.0	0	0	2	0	0	0	0	0	0	0	0.0	0	0
2018	Patriots	3/3	12	9	3	0.0	0.0	0	0	0.0	0	0	2	0	0	0	0	0	0	0	0.0	0	0
2019	Patriots	1/1	5	4	1	0.0	0.0	0	0	0.0	0	0	0	0	0	0	0	0	0	0	0.0	0	0
Totals	- 10 Years	23/23	109	83	26	0.0	0.0	2	4	2.0	4	0	10	0	0	0	0	4	6	121	20.2	29	0

McCourty's career **game-by-game**

2010 OPPONENT	P/S	TT	UT	Α	S	YDS	INT	YDS	PD	FF	FR:	SPT	10/30 at	Pittsburgh	S	11	7	4	-	-	-	-	-	-	-	-
09/12 Cincinnati	S	6	6	0	-	-	-	-	1		-	1	11/06	N.Y. Giants	S	6	4	2	-	-	-	-	-	-	-	-
09/19 at N.Y. Jets	S	3	1	2		-	-	-	-	-	-	1	11/13 at	N.Y. Jets	S	3	3	0		-	-	-		-	-	1
09/26 Buffalo	S	5	5	0		-	-	-	-	-	-	-	11/21	Kansas City					- 1	nactiv	9					
10/04 at Miami	S	7	4	3	-	-	-	-	1		-	1	11/27 at	Philadelphia					- 1	nactiv	9					
10/17 Baltimore	S	5	4	1		-	-	-	1	-	-	-	12/04	Indianapolis	S	4	4	0		-	-	-		-	-	
10/24 at San Diego	S	3	3	0		-	1	0	1	-	-	-	12/11 at	Washington	S	9	7	2		-	-	-	3	-	-	1
10/31 Minnesota	S	5	5	0	-	-	1	37	3		-	1	12/18 at	Denver	S	4	4	0	-	-	-	-	1	-	-	1
11/07 at Cleveland	S	7	6	1		-	-	-	-	-	-	-	12/24	Miami	S	9	5	4		-	1	0	5	-	-	
11/14 at Pittsburgh	S	10	9	1		-	-	-	1	-	-	2	01/01	Buffalo	S	7	5	2		-	1	38	1	-	-	
11/21 Indianapolis	S	5	5	0	-	-	1	0	2	-	-	-	2011 Tot	als	14/14	94	71	23	0	0	2	38	13	0	0	5
11/25 at Detroit	S	4	3	1	-	-	2	73	2	-	-	4	01/14	Denver	S	7	5	2	-	-	-	-	-	-	-	-
12/06 N.Y. Jets	S	2	2	0	-	-	1	0	1		-	1	01/22	Baltimore	S	5	3	2	-	-	-	-	-	-	-	-
12/12 at Chicago	S	4	4	0	-	-	-	-	1	1	-	-	02/05	N.Y. Giants	S	7	6	1	-	-	-	-	-	-	-	-
12/19 Green Bay	S	11	9	2	1.0	4.0			- 1			-	2011 Pos	stseason	3/3	19	14	5	0.0	0.0	0	0	0	0	0	0
12/13 Green bay	J	- 11	•	-	1.0	1.0									0,0		• • •	•		0.0	•	۰	۰	۰	۰	۰
12/26 at Buffalo	S	5	4	1	-	-		-	÷	1		-						_		0.0	_	_	_	_	Ů	_
12/26 at Buffalo 01/02 Miami	S	5	-	1	-	-	1	0	2	1	-	1	2012	OPPONENT	P/S	π		A		YDS	_	_	_	-	-	_
12/26 at Buffalo 01/02 Miami 2010 Totals	S	5	-	1 0 12	1.0	4.0	1 7	0 110	_	1 - 2		1 12	2012 09/09 at	OPPONENT	P/S S	π 7		_			_	_	_	-	-	_
12/26 at Buffalo 01/02 Miami 2010 Totals 01/16 N.Y. Jets	S S 16/16 S	5 1 83 2	4 1 71 2	1 0 12 0	1.0	4.0	1 7	0 110	_	1 2	0		2012 09/09 at 09/16	OPPONENT Tennessee Arizona	P/S	7	UT 5 2	A 2 2		YDS	INT	YDS	PD	-	-	_
12/26 at Buffalo 01/02 Miami 2010 Totals	S S 16/16	5	4 1 71	1 0 12 0	-	-	1 7 0	0 110	_	2 . 0	0		2012 09/09 at 09/16 09/23 at	OPPONENT Tennessee Arizona Baltimore	P/S S	7	UT 5	A		YDS	INT	YDS - -	PD 2 . 4	-	FR S	_
12/26 at Buffalo 01/02 Miami 2010 Totals 01/16 N.Y. Jets 2010 Postseason	S S 16/16 S 1/1	5 1 83 2	4 1 71 2	1 0 12 0	1.0	4.0	_	0	17	0	0	12 1 1	2012 09/09 at 09/16 09/23 at 09/30 at	OPPONENT Tennessee Arizona Baltimore Buffalo	P/S S S S S	7	UT 5 2	A 2 2		YDS	INT	YDS	PD 2 . 4	-	FR S	SPT -
12/26 at Buffalo 01/02 Miami 2010 Totals 01/16 N.Y. Jets 2010 Postseason 2011 OPPONENT	S S 16/16 S 1/1	5 1 83 2 2	4 1 71 2 2 2	1 0 12 0 0	1.0	4.0	_	0	17 0	0 FF	0 0	12 1 1	2012 09/09 at 09/16 09/23 at 09/30 at 10/07	OPPONENT Tennessee Arizona Baltimore Buffalo Denver	P/S S S S S S	7 4 7 6 4	UT 5 2 7 6 4	A 2 2 0 0 0		YDS	INT -	YDS - -	PD 2 . 4	-	FR S	SPT -
12/26 at Buffalo 01/02 Miami 2010 Totals 01/16 N.Y. Jets 2010 Postseason 2011 OPPONENT 09/12 at Miami	S S 16/16 S 1/1	5 1 83 2 2 77 11	4 1 71 2 2 2 UT 10	1 0 12 0 0	1.0	4.0	_	0	17 0	0 FF	0 0	12 1 1	2012 09/09 at 09/16 09/23 at 09/30 at 10/07 10/14 at	OPPONENT Tennessee Arizona Baltimore Buffalo Denver Seattle	P/S S S S S S S	7 4 7 6 4 5	UT 5 2 7 6 4 5	A 2 2 0 0 0 0 0		YDS	INT -	YDS - -	PD 2	FF	FR S	SPT -
12/26 at Buffalo 01/02 Miami 2010 Totals 01/16 N.Y. Jets 2010 Postseason 2011 OPPONENT 09/12 at Miami 09/18 N.Y. Jets	S S 16/16 S 1/1	5 1 83 2 2 2 77 11 2	4 1 71 2 2 2 UT 10 2	1 0 12 0 0	1.0	4.0	INT	0 YDS	17 0	0 FF	0 0	12 1 1	2012 09/09 at 09/16 09/23 at 09/30 at 10/07 10/14 at 10/21	OPPONENT Tennessee Arizona Baltimore Buffalo Denver Seattle N.Y. Jets	P/S S S S S S	7 4 7 6 4 5 3	UT 5 2 7 6 4 5 3	A 2 2 0 0 0		YDS	INT -	YDS - - - 34	PD 2	FF	FR S	SPT -
12/26 at Buffalo 01/02 Miami 2010 Totals 01/16 N.Y. Jets 2010 Postseason 2011 OPPONENT 09/12 at Miami 09/18 N.Y. Jets 09/25 at Buffalo	S S 16/16 S 1/1 P/S S S	5 1 83 2 2 2 77 11 2 8	4 1 71 2 2 2 UT 10 2 8	1 0 12 0 0 1 1 0 0 0 0 0	1.0	4.0	INT	0 YDS	17 0	0 FF	0 0	12 1 1	2012 09/09 at 09/16 09/23 at 09/30 at 10/07 10/14 at 10/21 10/28 at	OPPONENT Tennessee Arizona Baltimore Buffalo Denver Seattle N.Y. Jets St. Louis	P/S S S S S S S S S S S S S S S S S S S	7 4 7 6 4 5 3	5 2 7 6 4 5 3	A 2 2 0 0 0 0 0 1		YDS	INT -	YDS 34	PD 2	FF	FR S	SPT -
12/26 at Buffalo 01/02 Miami 2010 Totals N.Y. Jets 2010 Postseason 2011 OPPONENT 09/12 at Miami 09/18 N.Y. Jets 09/25 at Buffalo 10/02 at Oakland	S S 16/16 S 1/1 P/S S S S	5 1 83 2 2 2 77 11 2 8 9	4 1 71 2 2 2 UT 10 2	1 0 12 0 0 0	1.0	4.0	INT	0 YDS	17 0 PD 2	0 FF	0 0	12 1 1 5 <i>PT</i>	2012 09/09 at 09/16 09/23 at 09/30 at 10/07 10/14 at 10/21 10/28 at 11/11	OPPONENT Tennessee Arizona Baltimore Buffalo Denver Seattle N.Y. Jets St. Louis Buffalo	P/S S S S S S S S S S S S S S S S S S S	7 4 7 6 4 5 3 9	5 2 7 6 4 5 3 2	A 2 2 0 0 0 0 0 1 6		YDS	INT -	YDS - - - 34	PD 2	FF	FR S	SPT -
12/26 at Buffalo 01/02 Miami 2010 Totals 01/16 N.Y. Jets 2010 Postseason 2011 OPPONENT 09/12 at Miami 09/18 N.Y. Jets 09/25 at Buffalo	S S 16/16 S 1/1 P/S S S	5 1 83 2 2 2 77 11 2 8	4 1 71 2 2 2 UT 10 2 8	1 0 12 0 0 1 1 0 0 0 0 0	1.0	4.0	INT	0 YDS	17 0 PD 2	0 FF	0 0	12 1 1 5 <i>PT</i>	2012 09/09 at 09/16 09/23 at 09/30 at 10/07 10/14 at 10/21 10/28 at 11/11 11/18	OPPONENT Tennessee Arizona Baltimore Buffalo Denver Seattle N.Y. Jets St. Louis	P/S S S S S S S S S S S S S S S S S S S	7 4 7 6 4 5 3	5 2 7 6 4 5 3	A 2 2 0 0 0 0 0 1		YDS	INT -	YDS 34	PD 2	FF	FR S	SPT -

12/02 at	Miami	S	6	2	4									2016	OPPONENT	D/C	π	UT	Α	c	YDS	INT	vnc	DП	EE :	D CD	r
12/02 at 12/10	Houston	S	5	5	0	-		1	19	1				09/11 at		F/3	9	8	1 1	٠	נטו		נטו	עו	arı	K SP	
12/16	San Francisco		4	2	2		-	1	0	1			1	09/18	Miami	S	1	1	0		-			1			'
12/23 at	Jacksonville	S	5	3	2		-		-	-	-			09/22		S	4	3	1		-						
12/30	Miami	S	4	4	0	-	-	-	-	-	-		-	10/02	Houston Buffalo	S	7	7	0		-	-	-	-	-	•	
2012 Tot		16/16		63	26	0.0	0.0	5	53	13	2	0	3		Cleveland	S	5	5	0		-		-	-	-	•	
01/13	Houston	S	7	6	1	-	-	-	-	-	-	-	1	10/05 at	Cincinnati	S	7	6	1		-		-	1	-	•	
01/20 2012 Bar	Baltimore stseason	S 2/2	8 15	4 10	4	0.0	0.0	0	0	0	0	0	1			S	4	3	1						-	•	
2012 FU	stseason	212	10	10	3	0.0	0.0	U	·	U	U	v		10/23 at	Pittsburgh Puffalo	S	4	4	0		-		-	1	-	Ţ.,	1
2013	OPPONENT	P/S	π	UT	Α	s	YDS	INT	YDS	PD	FF	FRS	PT	11/13	Seattle	S	6	3	3		-		-		-	٠.	
09/08 at	Buffalo	S	3	2	1	-	-	-	-				-		San Francisco	S	6	5	1					-	-		
09/12	N.Y. Jets	S	3	2	1	-	-	-	-	2		1	-	11/27 at		S	3	3	0	į.	Ċ	Ċ					
09/22	Tampa Bay	S	2	1	1	-	-	-	-	1	:	-	-	12/04	Los Angeles	S	0	0	0					2			
09/29 at		S	12 11	10 9	2	-	-	-	-	-	1	-	-	12/04	Baltimore	S	4	3	1	į.		1	0	1	-		
10/06 at 10/13	Cincinnati New Orleans	S	4	3	1	- 1	-	- :			!	Ċ		12/12 at		S	5	4	1	Ċ	Ċ			1		1	
	N.Y. Jets	S	7	5	2		_			2				12/24	N.Y. Jets	S	6	3	3								
10/27	Miami	S	5	4	1		-			1			1	01/01 at		S	7	6	1					-	1		
11/03	Pittsburgh	S	5	5	0		-	1	0	1	-	-	1	2016 Tot		16/16	78	64	14	0.0	0.0	1	0	7	1	1 3	į
11/18 at	Carolina	S	2	2	0	-	-	-	-	-	-	-	-	01/14	Houston	5	5	1	4	0.0	0.0	1	4	1	•		
11/24	Denver	S	3	2	1	-	-	-	-	-	-	-	-	01/22	Pittsburgh	S	4	3	1								
12/01 at 12/08	Houston Cleveland	S	5 4	5 2	0	-	-	-	-	-	•	•	-	02/05	Atlanta	S	5	4	1								
12/00 12/15 at		S	6	5	1		-		į.		i	i		2016 Po		3/3	14	8	6	0.0	0.0	1	4	1	0	0 ()
	Baltimore	S	3	2	1		-			2		-						_	_						_		
12/29	Buffalo			li	nactiv	/e								2017	OPPONENT	P/S	π	UT	Α	S	YDS	INT	YDS	PD	FF !	R SP	ľ
2013 Tot	tals	15/15	75	59	16	0.0	0.0	1	0	9	2	1	2	09/07	Kansas City	S	10	9	1	-	-		-	2	-	1	
2044	ODDONENT	D/C		117	_	_	VDC	INIT	VDC	20		-n	·nr	09/17 at	New Orleans	S	5	4	1	-	-		-	1	-	- '	1
2014 09/07 at	OPPONENT Miami	P/3 S	π 7	UT 4	A 3	S	YDS	INI	YDS	עץ	rr .	rks	1	09/24	Houston	S	10	9	1					-	-		
	Minnesota	S	1	0	1		-	1	60	1	Ċ	i		10/01	Carolina	S	5	3	2	-	-		-	-	-	-	
09/21	Oakland .	S	3	3	0	-	-	-						10/05 at	Tampa Bay	S	11	11	0				-	-	-		
09/29 at	Kansas City	S	5	4	1	-	-	-	-	1		-	-	10/15 at	N.Y. Jets	S	5	4	1	-	-	1	0	1	-	-	
10/05	Cincinnati	S	1	0	1	-	-	-	-	1	-	-	1	10/22	Atlanta	S	6	5	1				-	-	-		
10/12 at		S	6	5	1	-	-	-	-	-	1	-	-	10/29	L.A. Chargers	S	5	4	1				-	-	-		
10/16 10/26	N.Y. Jets Chicago	S	3	3	0	-	-	-	-	-	-	-	-	11/12 at	Denver	S	4	4	0				-	-	-		
11/02	Denver	S	3	2	1						Ċ	Ī		11/19 at	0akland	S	0	0	0	-	-	-	-	-	-	-	
	Indianapolis		3	3	0		-	1	10	1				11/26	Miami	S	3	0	3	-	-	-	-	-	-	- '	1
11/23	Detroit	S	7	6	1	-	-	-	-	-		-	-	12/03 at	Buffalo	S	5	3	2	-	-	-	-	1	-	-	
	Green Bay	S	9	8	1	-	-	-	-	-	-	-	-	12/11 at	Miami	S	7	7	0	1.0	11.0	-	-	-	-	-	
12/07 at		S	4	4	0	-	-	-	-	1	-	-	-	12/17 at	Pittsburgh	S	5	3	2	-	-	-	-	-	-	-	
12/14	Miami		5	3	2	-	-	-	-	1	-	-	-		Buffalo	S	6	5	- 1						-	-	
	M V Lote	S			2									12/24	DUIIdio						-	-	-				
	N.Y. Jets Ruffalo	S	8	5	3			-			•			12/31	N.Y. Jets	S	7	6	1	-	-	-		-	-	- '	
12/28	Buffalo	S S	8 4	2	2	0.0	0.0	2	- - 70	- 6			2	12/31 2017 Tot	N.Y. Jets	S 16/16	7 94	77	17	1.0	- 11.0	1	0	5	0	1 3	
12/28 2014 Tot	Buffalo als	S S 16/16	8 4 72	2 54		0.0	0.0	2 1	70 0	- 6 2	1	0	2 1	12/31 2017 Tot 01/13	N.Y. Jets als Tennessee	S 16/16 S	7 94 4	77 3	17	1.0	- 11.0	1	0	5	0		
12/28 2014 Tot 01/10	Buffalo t als Baltimore	S S 16/16 S	8 4 72 3	2 54 2	2 18 1	0.0	0.0		70 0	2	1 .		2 1	12/31 2017 Tot 01/13 01/21	N.Y. Jets als Tennessee Jacksonville	S 16/16 S S	7 94 4 6	77 3 6	17 1 0	1.0	- 11.0 -	1	0	-	0		
12/28 2014 Tot	Buffalo als	S S 16/16	8 4 72	2 54	2 18	0.0	0.0				-	-		12/31 2017 Tot 01/13 01/21 02/04	N.Y. Jets als Tennessee Jacksonville Philadelphia	S 16/16 S S S	7 94 4 6 7	77 3 6 6	17 1 0			•	-	- 2	-	1 3	-
12/28 2014 Tot 01/10 01/18 02/01	Buffalo t als Baltimore Indianapolis	S S 16/16 S S	8 4 72 3 1	2 54 2 1	2 18 1 0	0.0	-			2	-	-		12/31 2017 Tot 01/13 01/21	N.Y. Jets als Tennessee Jacksonville Philadelphia	S 16/16 S S	7 94 4 6	77 3 6	17 1 0	1.0		1 0	0	-	-		-
12/28 2014 Tot 01/10 01/18 02/01	Buffalo tals Baltimore Indianapolis Seattle	S S 16/16 S S S	8 4 72 3 1 5	2 54 2 1 4	2 18 1 0	-	-	1		1	-	-	1	12/31 2017 Tot 01/13 01/21 02/04 2017 Pos	N.Y. Jets als Tennessee Jacksonville Philadelphia	S 16/16 S S S 3/3	7 94 4 6 7	77 3 6 6 15	17 1 0 1 2	0.0	0.0	0	0	2	0	1 3	3
12/28 2014 Tot 01/10 01/18 02/01	Buffalo tals Baltimore Indianapolis Seattle	S S 16/16 S S S	8 4 72 3 1 5	2 54 2 1 4 7	2 18 1 0	0.0	-	1 1	0 - - 0	1 - 3	0	0	1 1	12/31 2017 Tot 01/13 01/21 02/04 2017 Pos	N.Y. Jets als Tennessee Jacksonville Philadelphia stseason	S 16/16 S S S 3/3	7 94 4 6 7 17	77 3 6 6 15	17 1 0 1 2			•	0	2	0	1 3	3 -
12/28 2014 Tot 01/10 01/18 02/01 2014 Pos	Buffalo tals Baltimore Indianapolis Seattle stseason	S 16/16 S S S 3/3	8 4 72 3 1 5 9	2 54 2 1 4 7	2 18 1 0 1 2	0.0	0.0	1 1	0 - - 0	1 - 3	0	0	1 1	12/31 2017 Tot 01/13 01/21 02/04 2017 Pos	N.Y. Jets als Tennessee Jacksonville Philadelphia	S 16/16 S S S 3/3	7 94 4 6 7	77 3 6 6 15	17 1 0 1 2	0.0	0.0	0	0	2	0	1 3 - - 0 (3 -
12/28 2014 Tot 01/10 01/18 02/01 2014 Pos 2015 09/10 09/20 at	Buffalo tals Baltimore Indianapolis Seattle stseason OPPONENT Pittsburgh Buffalo	S S 16/16 S S S 3/3 P/S S	8 4 72 3 1 5 9 77 5 6	2 54 2 1 4 7 UT 3 5	2 18 1 0 1 2	0.0	0.0	1 1	0 - - 0	1 - 3	0	0	1 1	12/31 2017 Tot 01/13 01/21 02/04 2017 Pos 2018 09/09	N.Y. Jets als Tennessee Jacksonville Philadelphia itseason OPPONENT Houston Jacksonville	S 16/16 S S S 3/3 P/S S	7 94 4 6 7 17 π 6	77 3 6 6 15 UT 2	17 1 0 1 2 A 4 0 1	0.0	0.0	0	0	2	0	1 3 - - 0 (3 -
12/28 2014 Tot 01/10 01/18 02/01 2014 Pos 2015 09/10	Buffalo tals Baltimore Indianapolis Seattle stseason OPPONENT Pittsburgh	S S 16/16 S S 3/3 P/S S S	8 4 72 3 1 5 9 77 5 6 1	2 54 2 1 4 7 UT 3 5	2 18 1 0 1 2 2 4 2 1 0	0.0	0.0	1 1	0 - - 0	1 - 3	0	0 FR S	1 - 1 SPT	12/31 2017 Tot 01/13 01/21 02/04 2017 Pos 2018 09/09 09/16 at 09/23 at 09/30	N.Y. Jets als Tennessee Jacksonville Philadelphia itseason OPPONENT Houston Jacksonville Detroit Miami	S 16/16 S S S 3/3 P/S S S S	7 94 4 6 7 17 77 6 4 5 3	77 3 6 6 15 UT 2 4 4 0	17 1 0 1 2 A 4 0 1 3	0.0	0.0	0	0	2	0	1 3 - - 0 (3 -
12/28 2014 Tot 01/10 01/18 02/01 2014 Pos 2015 09/10 09/20 at 09/27 10/11 at	Buffalo tals Baltimore Indianapolis Seattle stseason OPPONENT Pittsburgh Buffalo Jacksonville Dallas	S S 16/16 S S S 3/3 P/S S S S	8 4 72 3 1 5 9 77 5 6 1 8	2 54 2 1 4 7 UT 3 5 1 7	2 18 1 0 1 2 2 4 2 1 0 1	0.0	0.0	1 - 1 INT -	0 - 0 <i>YDS</i>	2 1 - 3 PD	0	0 FR S	1 - 1 SPT	12/31 2017 Tot 01/13 01/21 02/04 2017 Po: 2018 09/09 09/16 at 09/23 at 09/30 10/04	N.Y. Jets als Tennessee Jacksonville Philadelphia stseason OPPONENT Houston Jacksonville Detroit Miami Indianapolis	S 16/16 S S 3/3 P/S S S S S	7 94 4 6 7 17 π 6 4 5 3 14	77 3 6 6 15 07 2 4 4 0 11	17 1 0 1 2 A 4 0 1 3 3 3	0.0	0.0	0	0	2	0	1 3	7
12/28 2014 Tot 01/10 01/18 02/01 2014 Pos 2015 09/10 09/20 at 09/27 10/11 at 10/18 at	Buffalo als Baltimore Indianapolis Seattle stseason OPPONENT Pittsburgh Buffalo Jacksonville Dallas Indianapolis	S S 16/16 S S S 3/3 P/S S S S S	8 4 72 3 1 5 9 7T 5 6 1 8 9	2 54 2 1 4 7 UT 3 5 1 7	2 18 1 0 1 2 1 2 1 0 1 2 1 2	0.0	0.0	1 - 1 INT -	0 - 0 <i>YDS</i>	2 1 - 3 PD - 1	0	0 FR S	1 - 1 SPT	12/31 2017 Tot 01/13 01/21 02/04 2017 Po: 2018 09/09 09/16 at 09/30 10/04 10/14	N.Y. Jets als Tennessee Jacksonville Philadelphia ttseason OPPONENT Houston Jacksonville Detroit Miami Indianapolis Kansas City	S 16/16 S S S 3/3 P/S S S S S S	7 94 4 6 7 17 77 6 4 5 3 14 3	3 6 6 15 UT 2 4 4 0 11 3	17 1 0 1 2 2 A 4 0 0 1 3 3 0 0	0.0	0.0	0	0	2	0	1 3 - - 0 (7
12/28 2014 Tot 01/10 01/18 02/01 2014 Pos 2015 09/10 09/20 at 09/27 10/11 at 10/18 at	Buffalo als Baltimore Indianapolis Seattle stseason OPPONENT Pittsburgh Buffalo Jacksonville Dallas Indianapolis N.Y. Jets	S S 16/16 S S S S 3/3 P/S S S S S S	8 4 772 3 1 5 9 77 5 6 1 8 9 4	2 54 2 1 4 7 UT 3 5 1 7 7	2 18 1 0 1 2 1 0 1 2 1 0 1 2 2 1 0 1 2 1 2 1	0.0 S	7DS	1 - 1 INT -	0 - 0 <i>YDS</i>	2 1 - 3 PD - 1	0	0 FR S	1	12/31 2017 Tot 01/13 01/21 02/04 2017 Po: 2018 09/09 09/16 at 09/23 at 09/30 10/04 10/14 10/21 at	N.Y. Jets als Tennessee Jacksonville Philadelphia atseason OPPONENT Houston Jacksonville Detroit Miami Indianapolis Kansas City Chicago	S 16/16 S S S 3/3 P/S S S S S S	7 94 4 6 7 17 77 6 4 5 3 14 3 4	3 6 6 15 UT 2 4 4 0 11 3 4	17 1 0 1 2 A 4 0 1 3 3 3	0.0	0.0	0 INT	90 YDS	2	0	1 3	3 - - 1 - - 1
12/28 2014 Tot 01/10 01/18 02/01 2014 Pos 2015 09/10 09/20 at 09/27 10/11 at 10/18 at 10/25 10/29	Buffalo als Baltimore Indianapolis Seattle stseason OPPONENT Pittsburgh Buffalo Jacksonville Dallas Indianapolis N.Y. Jets Miami	S S 16/16 S S S S 3/3 P/S S S S S S S S S S S S S S S S S S S	8 4 72 3 1 5 9 77 5 6 1 8 9 4 3	2 54 2 1 4 7 UT 3 5 1 7 7 2 3	2 18 1 0 1 2 1 0 1 2 2 1 0 1 2 0 0	0.0 S	0.0	1 - 1 INT -	0 - 0 <i>YDS</i>	2 1 - 3 PD - 1	0	0 FR S	1 - 1 SPT	12/31 2017 Tot 01/13 01/21 02/04 2017 Po: 2018 09/09 09/16 at 09/30 10/04 10/14	N.Y. Jets als Tennessee Jacksonville Philadelphia ttseason OPPONENT Houston Jacksonville Detroit Miami Indianapolis Kansas City	S 16/16 S S S 3/3 P/S S S S S S	7 94 4 6 7 17 77 6 4 5 3 14 3	3 6 6 15 UT 2 4 4 0 11 3	17 1 0 1 2 2 A 4 0 1 3 3 0 0 0	0.0	0.0	0	0	PD	0	1 3	3 - - 1 - - 1
12/28 2014 Tot 01/10 01/18 02/01 2014 Pos 2015 09/10 09/20 at 09/27 10/11 at 10/25 10/29 11/08	Buffalo als Baltimore Indianapolis Seattle stseason OPPONENT Pittsburgh Buffalo Jacksonville Dallas Indianapolis N.Y. Jets Miami Washington	S S S S S S S S S S S S S S S S S S S	8 4 72 3 1 5 9 77 5 6 1 8 9 4 3 4	2 54 2 1 4 7 7 UT 3 5 1 7 7 2 3 3 3	2 18 1 0 1 2 2 1 0 1 2 2 0 1 2 0 1	0.0 S	7DS	1 - 1 INT -	0 - 0 <i>YDS</i>	2 1 - 3 PD - 1	0	0 FR S	1	12/31 2017 Tot 01/13 01/21 02/04 2017 Po: 2018 09/09 09/16 at 09/33 10/04 10/14 at 10/29 at 11/04	N.Y. Jets als Tennessee Jacksonville Philadelphia itseason OPPONENT Houston Jacksonville Detroit Miami Indianapolis Kansas City Chicago Buffalo	S 16/16 S S S S 3/3 P/S S S S S S S	7 94 4 6 7 17 77 6 4 5 3 14 3 4 2	3 6 6 15 UT 2 4 4 0 11 3 4 2	17 1 0 1 2 2 A 4 0 1 3 3 0 0 0 0	0.0	0.0	0 INT	90 YDS	PD	0	1 3	3
12/28 2014 Tot 01/10 01/18 02/01 2014 Pos 2015 09/10 09/20 at 09/27 10/11 at 10/25 10/29 11/08 11/15 at	Buffalo als Baltimore Indianapolis Seattle stseason OPPONENT Pittsburgh Buffalo Jacksonville Dallas Indianapolis N.Y. Jets Miami Washington N.Y. Giants	S S S S S S S S S S S S S S S S S S S	8 4 72 3 1 5 9 77 5 6 1 8 9 4 3 4 3	2 54 2 1 4 7 7 07 3 5 1 7 7 7 2 3 3 3	2 18 1 0 1 2 1 0 1 2 2 0 1 2 0 1 0 0 1 0 0 0 0	0.0 S	7DS	1 - 1 INT -	0 - 0 <i>YDS</i>	2 1 - 3 7 PD 1 1 1	0	0 FR S	1	12/31 2017 Tot 01/13 01/21 02/04 2017 Po: 2018 09/09 09/16 at 09/23 at 09/30 10/04 10/14 10/21 at 10/29 at 11/04 11/11 at 11/25 at	N.Y. Jets als Tennessee Jacksonville Philadelphia itseason OPPONENT Houston Jacksonville Detroit Miami Indianapolis Kansas City Chicago Buffalo Green Bay Tennessee N.Y. Jets	S 16/16 S S S S S S S S S S S S S S S S S S S	7 94 4 6 7 17 77 6 4 5 3 14 3 4 2 4 4 5	77 3 6 6 15 UT 2 4 4 0 11 3 4 2 2 4 4	17 1 0 1 2 2 A 4 0 0 1 3 3 0 0 0 0 2 0 1 1	0.0	0.0	0 INT	90 YDS	PD	0	1 3	3 - - 1 - 1 - 1
12/28 2014 Tot 01/10 01/18 02/01 2014 Pos 2015 09/10 09/20 at 09/27 10/11 at 10/18 at 10/25 10/29 11/08 11/15 at 11/23	Buffalo als Baltimore Indianapolis Seattle stseason OPPONENT Pittsburgh Buffalo Jacksonville Dallas Indianapolis N.Y. Jets Miami Washington N.Y. Giants Buffalo	S S S S S S S S S S S S S S S S S S S	8 4 72 3 1 5 9 77 5 6 1 8 9 4 3 4 3 1	2 54 2 1 4 7 7 3 5 1 7 7 2 3 3 3 3 1 1	2 18 1 0 1 2 2 1 0 0 1 0 0 0	0.0 S	7DS	1 - 1 INT -	0 - 0 <i>YDS</i>	2 1 - 3 PD - - 1 1 - - - 1 - - 1	FF	0 FR 5	1	12/31 2017 Tot 01/13 01/21 02/04 2017 Po: 2018 09/09 09/16 at 09/23 at 09/30 10/04 10/14 10/21 at 11/04 11/11 at 11/25 at	N.Y. Jets als Tennessee Jacksonville Philadelphia itseason OPPONENT Houston Jacksonville Detroit Miami Indianapolis Kansas City Chicago Buffalo Green Bay Tennessee N.Y. Jets Minnesota	S 16/16 S S S S S S S S S S S S S S S S S S S	7 94 4 6 7 17 17 6 4 5 3 14 3 4 2 4 4 5 7	77 3 6 6 15 UT 2 4 4 0 11 3 4 2 2 4 4 5 5	177 1 0 1 2 2 4 4 0 0 1 3 3 0 0 0 0 2 0 1 2	0.0	0.0	0 INT	90 YDS	PD	0	1 3	3 - - 1 - 1 - 1
12/28 12/214 Tot 01/10 01/10 01/18 02/01 01/18 02/01 01/18 02/01 09/20 01/10 0	Buffalo als Baltimore Indianapolis Seattle stseason OPPONENT Pittsburgh Buffalo Jacksonville Dallas Indianapolis N.Y. Jets Miami Washington N.Y. Giants Buffalo Denver	S S S S S S S S S S S S S S S S S S S	8 4 72 3 1 5 9 77 5 6 1 8 9 4 3 3 4 3 1 4	2 54 2 1 4 7 7 UT 3 5 1 7 7 2 3 3 3 3 1 4	2 18 1 0 1 2 2 1 0 1 2 2 0 1 0 0 0 0 0 0 0 0	0.0 S	7DS	1 - 1 INT -	0 - 0 <i>YDS</i>	2 1 - 3 7 PD 1 1 1	0	0 FR S	1	12/31 2017 Tot 01/13 01/21 02/04 2017 Po: 2018 09/09 09/16 at 09/23 at 09/30 10/04 10/14 10/21 at 11/02 11/04 11/11 at 11/25 at 12/02 12/09 at	N.Y. Jets als Tennessee Jacksonville Philadelphia ttseason OPPONENT Houston Jacksonville Detroit Miami Indianapolis Kansas City Chicago Buffalo Green Bay Tennessee N.Y. Jets Miami Miamota Miami	S 16/16 S S S S S S S S S S S S S S S S S S S	7 94 4 6 7 17 17 6 4 5 3 14 3 4 4 5 7 7 7	77 3 6 6 15 UT 2 4 4 0 111 3 4 2 2 4 4 5 5 5	177 1 0 1 2 2 4 4 0 0 1 3 3 0 0 0 0 2 0 1 2 2 2	0.0	0.0	0 INT	90 YDS	PD	0	1 3	3 - - 1 - 1 - 1
12/28 12/14 Tot 101/10 101/18 102/01 1009/20 1009/20 1009/20 1009/20 1009/20 1009/25 100/29 11/08 111/23 111/29 111/29 112/06	Buffalo als Baltimore Indianapolis Seattle stseason OPPONENT Pittsburgh Buffalo Jacksonville Dallas N.Y. Jets Miami Washington N.Y. Giants Buffalo Denver Philadelphia	S S S S S S S S S S S S S S S S S S S	8 4 4 72 3 1 5 9 77 5 6 6 1 8 9 4 3 3 4 4 3 1 4 7	2 54 2 1 4 7 7 UT 3 5 1 7 7 2 3 3 3 3 1 4 3 3	2 18 1 0 1 2 2 1 0 0 1 2 2 0 0 1 0 0 0 0 0 0	0.0 S	7DS	1 - 1 INT -	0 - 0 <i>YDS</i>	2 1 - 3 PD - - 1 1 - - - 1 - - 1	FF	0 FR 5	1	12/31 2017 Tot 01/13 01/21 02/04 2017 Po: 2018 09/09 09/16 at 09/33 at 09/33 at 10/04 10/14 10/29 at 11/04 11/11 at 11/25 at 12/02 12/09 12/06 at	N.Y. Jets als Tennessee Jacksonville Philadelphia ttseason OPPONENT Houston Jacksonville Detroit Miami Indianapolis Kansas City Chicago Buffalo Green Bay Tennessee N.Y. Jets Minnesota Miami Pittsburgh	S 16/16 S S S S S S S S S S S S S S S S S S S	7 94 4 6 7 17 17 6 4 5 3 14 3 4 4 2 4 4 4 5 7 7 5	77 3 6 6 15 UT 2 4 4 0 111 3 4 2 2 4 4 4 5 5 5 3	177 1 0 1 2 2 4 4 0 0 0 0 2 0 0 1 2 2 2 2 2	0.0	0.0	0 INT	90 YDS	PD	0	1 3	3 - - 1 - 1 - 1
12/28 2014 Tot 101/10 01/18 2014 Tot 101/10 01/18 201/10 101/18 201/10 101/18 201/10 101/19 201/10 101/19 201/10/29 201/20/20/20/20/20/20/20/20/20/20/20/20/20/	Buffalo als Baltimore Indianapolis Seattle stseason OPPONENT Pittsburgh Buffalo Jacksonville Dallas Indianapolis N.Y. Jets Miami Washington N.Y. Giants Buffalo Denver Philadelphia Houston	S S S S S S S S S S S S S S S S S S S	8 4 72 3 1 5 9 77 5 6 1 8 9 4 3 3 4 3 1 4	2 54 2 1 4 7 7 UT 3 5 1 7 7 2 3 3 3 3 1 4	2 18 1 0 1 2 2 1 0 1 2 2 0 1 0 0 0 0 0 0 0 0	0.0 S S	0.0 YDS	1 INT	0 - 0 <i>YDS</i>	2 1 - 3 PD - - 1 1 - - - 1 - - 1	FF	0 FR 5	1	12/31 2017 Tot 01/13 01/21 02/04 2017 Po: 2018 09/09 09/16 at 09/23 at 09/30 10/04 10/14 10/21 at 11/02 11/04 11/11 at 11/25 at 12/02 12/09 at	N.Y. Jets als Tennessee Jacksonville Philadelphia ttseason OPPONENT Houston Jacksonville Detroit Miami Indianapolis Kansas City Chicago Buffalo Green Bay Tennessee N.Y. Jets Miami Miamota Miami	S 16/16 S S S S S S S S S S S S S S S S S S S	7 94 4 6 7 17 17 6 4 5 3 14 3 4 4 5 7 7 7	77 3 6 6 15 UT 2 4 4 0 111 3 4 2 2 4 4 5 5 5	177 1 0 1 2 2 4 4 0 0 1 3 3 0 0 0 0 2 0 1 2 2 2	0.0	0.0	0 INT	90 YDS	PD	0	1 3	3 - - 1 - 1 - 1
12/28 2014 Tot 101/10 101/18 2014 Tot 101/10 101/18 2015 101/19 20	Buffalo als Baltimore Indianapolis Seattle stseason OPPONENT Pittsburgh Buffalo Jacksonville Dallas Indianapolis N.Y. Jets Miami Washington N.Y. Giants Buffalo Denver Philadelphia Houston Tennessee	S S S S S S S S S S S S S S S S S S S	8 4 4 72 3 1 5 9 77 5 6 6 1 8 9 4 3 3 4 4 3 1 4 7	2 54 2 1 4 7 7 UT 3 5 1 7 7 2 3 3 3 3 1 4 3 3	2 18 1 0 1 2 2 1 0 0 1 2 2 0 0 1 0 0 0 0 0 0	5 0.0 5 	0.0 YDS	1	0 - 0 <i>YDS</i>	2 1 - 3 PD - - 1 1 - - - 1 - - 1	FF	0 FR 5	1	12/31 2017 Tot 01/13 01/21 02/04 2017 Po: 2018 09/09 09/16 at 09/23 01/04 10/14 10/29 at 11/02 at 11/25 at 12/02 12/09 at 12/16 at 12/23 12/30 2018 Tot	N.Y. Jets als Tennessee Jacksonville Philadelphia itseason OPPONENT Houston Jacksonville Detroit Miami Indianapolis Kansas City Chicago Buffalo Green Bay Tennessee N.Y. Jets Minnesota Miami Pittsburgh Buffalo N.Y. Jets suffalo N.Y. Jets Suffalo Suffalo N.Y. Jets	S 16/16 S S S S S S S S S S S S S S S S S S S	7 94 4 6 7 17 17 6 4 5 3 14 3 4 4 5 7 7 5 2 2 2 77	3 6 6 15 UT 2 4 4 0 11 3 4 2 2 4 4 5 5 5 3 2 0 555	177 1 0 0 1 2 2 4 4 0 0 0 0 0 0 0 1 2 2 2 2 2 2 2 2 2 2 2 2	0.0	0.0	0 INT	90 YDS	PD	0	1 3	3
12/28 2014 Tot 2011/10 2011/18 2014 Tot 2011/18 2014 Pos 2015 209/10 209/27 209/20 2014 Tot 209/27 209/20 2014 2014 2014 2014 2014 2014 2014 20	Buffalo als Baltimore Indianapolis Seattle stseason OPPONENT Pittsburgh Buffalo Jacksonville Dallas Indianapolis N.Y. Jets Miami Washington N.Y. Giants Buffalo Denver Philadelphia Honnessee N.Y. Jets	S S S S S S S S S S S S S S S S S S S	8 4 4 72 3 1 5 9 77 5 6 1 8 9 4 3 3 1 4 7 1	2 54 2 1 4 7 3 5 1 7 7 2 3 3 3 3 1 4 4 3 1 1 7	2 18 1 0 1 2 1 0 1 2 2 0 1 0 0 0 0 0 0 0 0 0	5 0.0 5 	0.0 YDS	1	0 - 0 <i>YDS</i>	2 1 - 3 PD - - 1 1 - - - 1 - - 1	FF	0 FR 5	1	12/31 2017 Tot 01/13 01/21 02/04 2017 Po: 2018 09/09 09/16 at 09/33 10/04 10/14 at 10/21 at 11/02 at 11/02 at 12/02 12/09 at 12/13 2018 Tot 01/13	N.Y. Jets als Tennessee Jacksonville Philadelphia ttseason OPPONENT Houston Jacksonville Detroit Miami Indianapolis Kansas City Chicago Buffalo Green Bay Tennessee N.Y. Jets Minnesota Miami N.Y. Jets als L.A. Chargers	S 16/16 S S S S S S S S S S S S S S S S S S S	7 94 4 6 7 17 17 6 4 5 3 14 3 4 2 2 4 4 4 5 7 7 5 2 2 2 77 7	77 3 6 6 15 UT 2 4 4 4 0 11 3 4 4 2 2 4 4 4 5 5 5 3 2 0 555 5	177 1 0 1 2 2 4 4 0 0 1 3 3 0 0 0 0 2 0 1 2 2 2 2 2 2 2 2 2	0.0	0.0	0 IINT	9 YDS	PD 1 1 1 1 1	0 FF 1	1 3	3
12/28 2014 Tot 201/10 101/10 201/18 2014 Tot 201/10 101/18 2015 2015 2015 2015 2016 2017 2017 2017 2017 2017 2017 2017 2017	Buffalo als Baltimore Indianapolis Seattle stseason OPPONENT Pittsburgh Buffalo Jacksonville Dallas Indianapolis N.Y. Jets Miami Washington N.Y. Giants Buffalo Denver Philadelphia Houston Tennenssee N.Y. Jets Miami	S S S S S S S S S S S S S S S S S S S	8 4 4 72 3 1 5 9 77 5 6 1 8 9 4 3 3 1 4 7 1 7	2 54 2 1 4 7 7 3 5 1 7 7 2 3 3 3 3 1 4 3 3 1 7 7	2 18 1 0 1 2 2 1 0 0 1 2 2 2 0 0 1 0 0 0 4 0 0 0 0	1.0 	O.O YDS 13.0	1	0 0 YDS 27 	2 1 - 3 PD - - 1 1 - - - 1 2 -	FF	0 FR S	1	12/31 12/31 2017 Tot 01/13 01/20 4 2017 Po: 2018 09/99 09/16 at 09/30 10/04 10/14 10/21 at 11/25 at 12/02 12/09 at 12/16 at 12/23 12/30 2018 Tot 01/13 01/20 at 11/30 4	N.Y. Jets als Tennessee Jacksonville Philadelphia itseason OPPONENT Houston Jacksonville Detroit Miami Indianapolis Kansas City Chicago Buffalo Green Bay Tennessee N.Y. Jets Minnesota Miami Pittsburgh Buffalo N.Y. Jets L.A. Chargers Kansas City	S 16/16 S S S S S S S S S S S S S S S S S S S	7 94 4 6 7 17 17 6 4 5 3 14 3 4 4 4 5 7 7 5 5 2 2 77 7 3	77 3 6 6 6 15 UT 2 4 4 0 0 11 3 4 4 2 2 4 4 4 5 5 3 2 2 0 55 5 3	177 1 0 1 2 2 4 4 0 0 0 0 2 0 0 1 2 2 2 2 2 0 0 2 2 2 0 0 0 1 0 0 0 0	0.0	0.0	0 IINT	9 YDS	PD 1 1 1 1 1	0 FF 1	1 3	3
12/28 2014 Tot 201/10 1/10 1/18 2014 Tot 2014 Pos 2015 2015 2015 2015 2015 2015 2015 2015	Buffalo als Baltimore Indianapolis Seattle stseason OPPONENT Pittsburgh Buffalo Jacksonville Dallas N.Y. Jets Miami Washington N.Y. Giants Buffalo Denver Philadelphia Houston Tenenseee N.Y. Jets Miami	S S S S S S S S S S S S S S S S S S S	8 4 4 72 3 1 5 9 9 77 5 6 1 8 9 4 3 3 4 4 3 1 4 7 7 1 63	2 54 2 1 4 7 7 3 5 1 7 7 2 3 3 3 3 1 4 3 3 1 5 5 0 5 0	2 18 1 0 1 2 2 1 0 0 1 2 2 0 0 1 0 0 0 4 0 0 13	1.0 	0.0 YDS	1	0 - 0 <i>YDS</i>	2 1 - 3 PD - - 1 1 1 - - - 1 2 - -	FF	0 FR 5	1	12/31 2017 Tot 01/13 01/21 02/04 2017 Po: 2018 09/09 09/16 at 09/23 01/04 10/14 10/21 at 11/25 at 12/02 12/16 at 12/23 12/30 2018 Tot 01/13 01/20 at 02/03 a	N.Y. Jets als Tennessee Jacksonville Philadelphia itseason OPPONENT Houston Jacksonville Detroit Miami Indianapolis Kansas City Chicago Buffalo Green Bay Miami Pittsburgh Buffalo N.Y. Jets Minnesota Miami Pittsburgh Buffalo LA. Chargers LA. Chargers LA. Rams	S 16/16 S S S S S S S S S S S S S S S S S S S	7 94 4 6 7 17 6 4 5 3 14 3 4 4 4 5 7 7 7 5 2 2 2 77 7 3 2	77 3 6 6 6 15 UT 2 4 4 0 0 11 3 4 4 2 2 4 4 4 5 5 3 2 2 0 55 5 3 1	177 1 0 1 2 2 4 4 0 0 1 3 3 3 0 0 0 0 2 0 1 1 2 2 2 2 0 2 2 2 0 1 1 2 2 2 0 1 1	0.0	0.0	0 INT	84t	PD 1 1 1 1 4 2	0 FF 1	1 3 0 ((FR SP)	3
12/28 2014 Tot 201/10 1/10 1/10 1/10 1/10 1/10 1/10 1/	Buffalo als Baltimore Indianapolis Seattle stseason OPPONENT Pittsburgh Buffalo Jacksonville Dallas Indianapolis N.Y. Jets Miami Washington N.Y. Giants Buffalo Denver Philadelphia Houston Tennessee N.Y. Jets Miami tals Kansas City	S S S S S S S S S S S S S S S S S S S	8 4 4 72 3 1 5 9 9 77 5 6 1 8 9 4 3 3 4 4 3 1 1 4 7 1 1 63 5	2 54 2 1 4 7 7 UT 3 5 5 1 7 7 2 3 3 3 3 1 4 4 3 1 50 3	2 18 1 0 1 2 2 1 0 0 0 0 4 0 0 0 13 2	1.0 	0.0 YDS 13.0 13.0 13.0	1	0 0 YDS 27 	2 1 - 3 7 PD - - 1 1 - - - 1 2 - - - - 1 2 - - - - -	FF	0 FR S	1	12/31 12/31 2017 Tot 01/13 01/20 4 2017 Po: 2018 09/99 09/16 at 09/30 10/04 10/14 10/21 at 11/25 at 12/02 12/09 at 12/16 at 12/23 12/30 2018 Tot 01/13 01/20 at 11/30 4	N.Y. Jets als Tennessee Jacksonville Philadelphia itseason OPPONENT Houston Jacksonville Detroit Miami Indianapolis Kansas City Chicago Buffalo Green Bay Miami Pittsburgh Buffalo N.Y. Jets Minnesota Miami Pittsburgh Buffalo LA. Chargers LA. Chargers LA. Rams	S 16/16 S S S S S S S S S S S S S S S S S S S	7 94 4 6 7 17 17 6 4 5 3 14 3 4 4 4 5 7 7 5 5 2 2 77 7 3	77 3 6 6 6 15 UT 2 4 4 0 0 11 3 4 4 2 2 4 4 4 5 5 3 2 2 0 55 5 3	177 1 0 1 2 2 4 4 0 0 0 0 2 0 0 1 2 2 2 2 2 0 0 2 2 2 0 0 0 1 0 0 0 0	0.0	0.0	0 IINT	9 YDS	PD 1 1 1 1 4 2	0 FF 1	1 3	3
12/28 12/21 Tot 2011 Tot 2011 Tot 2011 Tot 2011 Tot 2011 Tot 2015 Tot 2015 Tot 2011 Tot 2015 Tot 2011 Tot 2015 Tot 2011 Tot 2015 Tot 2011	Buffalo als Baltimore Indianapolis Seattle stseason OPPONENT Pittsburgh Buffalo Jacksonville Dallas Indianapolis N.Y. Jets Miami Washington N.Y. Giants Buffalo Denver Philadelphia Houston Tennessee N.Y. Jets Miami tals Kansas City	S S S S S S S S S S S S S S S S S S S	8 4 4 72 3 1 5 9 9 77 5 6 1 8 9 4 3 3 4 4 3 1 4 7 7 1 63	2 54 2 1 4 7 7 3 5 1 7 7 2 3 3 3 3 1 4 3 3 1 5 5 0 5 0	2 18 1 0 1 2 2 1 0 0 0 0 4 0 0 0 13 2 0	0.00 S	O.O YDS 13.0	1	0 0 YDS 27 	2 1 - 3 PD - - 1 1 - - - 1 2 - - - 1 1 2 - - - 1	FF	0 FR 5	1 - 1 - 1 0	12/31 2017 Tot 01/13 01/21 02/04 2017 Po: 2018 09/09 09/16 at 09/23 01/04 10/14 10/21 at 11/25 at 12/02 12/16 at 12/23 12/30 2018 Tot 01/13 01/20 at 02/03 a	N.Y. Jets als Tennessee Jacksonville Philadelphia itseason OPPONENT Houston Jacksonville Detroit Miami Indianapolis Kansas City Chicago Buffalo Green Bay Miami Pittsburgh Buffalo N.Y. Jets Minnesota Miami Pittsburgh Buffalo LA. Chargers LA. Chargers LA. Rams	S 16/16 S S S S S S S S S S S S S S S S S S S	7 94 4 6 7 17 6 4 5 3 14 3 4 4 4 5 7 7 7 5 2 2 2 77 7 3 2	77 3 6 6 6 15 UT 2 4 4 0 0 11 3 4 4 2 2 4 4 4 5 5 3 2 2 0 55 5 3 1	177 1 0 1 2 2 4 4 0 0 1 3 3 3 0 0 0 0 2 0 1 1 2 2 2 2 0 2 2 2 0 1 1 2 2 2 0 1 1	0.0	0.0	0 INT	84t	PD 1 1 1 1 4 2	0 FF 1	1 3 0 ((FR SP)	3



JASON McCourty



HT: 5-11 | WT: 195 | Born: 8/13/1987 | Exp. (NFL/Patriots): 11/2 GP/GS (Playoffs): 150/126 (3/3) | Acq: TR (CLE)-18

College: Rutgers | Hometown: Nyack, N.Y.

SUPER BOWLS: 18

CAREER TRANSACTIONS

Jason McCourty was re-signed by the New England Patriots as an unrestricted free agent on March 14, 2019 ... Originally drafted by Tennessee in the sixth round (203rd overall) of the 2009 NFL Draft ... Released by Tennessee (4/13/17) ... Signed by Cleveland as a free agent (5/17/17) ... Acquired by New England from Cleveland along with a 2018 seventh-round selection (219th overall) in a trade in exchange for a 2018 sixth-round draft selection (3/15/18).

SEASONAL REVIEWS 2019 (12/10, 0/0)

- Started at cornerback and finished with a team-leading seven tackles and three passes defensed in the season-opening victory vs. Pittsburgh (9/8).
- Started at cornerback and finished with four tackles as part of a defensive unit that surrendered just 184 yards total in the victory at Miami (9/15).
- Finished with four tackles as a starting cornerback in the win vs. the N.Y. Jets (9/22).
- Contributed defensively with seven tackles and a pass defensed, while also adding his first interception of the season that was returned 16 yards in the victory at Washington (10/6).
- Made three tackles on defense while adding another on special teams in a starting role at cornerback in the win vs. N.Y. Giants (10/10).
- Started at corner and made three tackles with one pass defensed in the loss at Baltimore (11/3).
- Made two tackles and recorded one pass defensed in the win at Philadelphia (11/17).
- Was inactive due to injury in four games and the AFC Wild Card loss vs. Tennessee (1/4). Returned from injury to the lineup in the loss vs. Kansas City (12/8) and the win vs. Buffalo (12/21).

2018 (16/12, 3/3)

- Started at cornerback in 12-of-16 regular-season games, finishing with 68 total tackles, one interception, ten passes defensed and a forced fumble. Also added two special teams tackles.
- Started all three postseason contests in his postseason debut, totaling 10 tackles and four passes defensed. Broke up a would-be touchdown reception by WR Brandin Cooks in the Super Bowl LIII victory vs. the Los Angeles Rams (2/3) as part of a defensive unit that held the Los Angeles offense to just three total points after they entered the game averaging 32.9 points per game.
- · Made his Patriots debut and saw limited snaps on defense,

EXTRA POINTS

- Jason joined the Patriots in the 2018 offseason, and in Week 1 along with twin brother, Devin, became just the third set of twins in NFL history to play together on the same field. Gene and Tom Golsen played together for the 1926 Louisville Colonels. Shaquill and Shaquem Griffin of Seattle also accomplished the unique occurrence in Week 1 of 2018. For their wives, the twins' season together has been a dream come true.
- In 2013, Jason and Devin partnered with Embrace Kids Foundation and launched "Tackle Sickle Cell," a campaign that aims to educate the public, increase blood donations and raise money and awareness for the fight against sickle cell disease.
- In 2014, Jason was voted Tennessee's Walter Payton Man of the Year, an award that recognizes an NFL player for his excellence on and off the field.
- During the 2016 offseason, Jason and Devin were enshrined in the Rutgers University Hall of Distinguished Alumni. This past offseason, Devin and Jason were invited back to their alma mater to deliver the commencement address to the Rutgers University 2019 graduating class.

while adding a pass defensed on QB Deshaun Watson's Hail Mary attempt to close out the season-opening victory vs. Houston (9/9). Also contributed on special teams with one special teams tackle. Along with twin brother, Devin, became just the third set of twins in NFL history to play together on the same field when they lined up next to each other during the Patriots opening kickoff.

- Saw his first extensive time of the season at cornerback where he finished with five tackles, while also adding a special teams tackle at Jacksonville (9/16).
- Made the start at cornerback in place of an injured Eric Rowe and finished with six tackles at Detroit (9/23).
- Started at cornerback and finished with three tackles as part of a secondary that limited QB Ryan Tannehill to just 100 yards passing in the victory vs. Miami (9/30).
- Started at cornerback and helped hold the Vikings passing attack to just 201 yards, finishing with six total tackles in the victory vs. Minnesota (12/2).
- Led the team with a team-high nine tackles in a starting role at Pittsburgh (12/16).
- Contributed in a reserve role on defense but was a major contributor, making three tackles, two passes defensed and two key turnovers in the win vs. Buffalo (12/23). Jason forced a fumble on a completed pass to TE Jason

VIDEO FEATURES

- Take a trip back home to New Jersey with Jason and Devin and see why their "Tackle Sickle Cell" campaign is so important to them in this feature video.
- In the 2019 off-season, Jason and Devin returned to Rutgers University to <u>deliver a commencement</u> speech and were surprised with honorary degrees.
- When Jason joined his twin brother, Devin, on the Patriots in the 2018 off-season, it also reunited their wives, Melissa and Michelle McCourty. Get to know "The Tale of Two McCourtys" in this exclusive feature.

Croom deep in New England territory that was recovered by DL Malcom Brown in the third quarter and added a fourth-quarter interception of QB Josh Allen.

- Started in his postseason debut and finished with five tackles and a pass defensed in the AFC Divisional Playoff victory vs. L.A. Chargers (1/13).
- Started at corner and made five total tackles as well as two pass breakups in the Super Bowl LIII victory vs. the Los Angeles Rams (2/3). Had a third quarter pass breakup of a would-be touchdown for WR Brandin Cooks that kept the Rams out of the end zone, forcing them to settle for a field goal that tied the game.

2017 (14/14 - CLEVELAND)

- Started all 14 games he appeared in and totaled 65 tackles and three interceptions - one of which was returned for a touchdown. Also defensed 14 passes and forced two fumbles.
- Was inactive due to injury vs. Tennessee (10/22) and at Minnesota (10/29).
- Posted four tackles and intercepted his first pass of the season at Baltimore (9/17).
- Posted five tackles and had an interception vs. N.Y. Jets (10/8).
- Had an interception for the second straight game and third
 of the season and returned the pick 56 yards for a touchdown at Houston (10/15) in the fourth quarter. Also made
 one tackle.
- Registered a season high 10 tackles vs. Green Bay (12/10).

2016 (14/14 - TENNESSEE)

- Started all 14 games he appeared in and registered 67 tackles, two interceptions, 12 passes defensed and one fumble recovery. Also posted two special teams tackles.
- Recorded interceptions in back-to-back weeks at Houston (10/2) and at Miami (10/9).
- Led the team with 11 tackles and defensed two passes vs. Jacksonville (10/27).

2015 (4/4 - TENNESSEE)

- · Voted team captain for the third time.
- Was inactive for the first three games of the season and for Week 9 due to injury. Started the next four games and posted 15 tackles and one pass defensed before being placed on injured reserve on Nov. 15.

2014 (16/16 - TENNESSEE)

 Started all 16 games at cornerback and led the team with three interceptions and 13 passes defensed. Recorded 85

- tackles, two forced fumbles and returned a fumble recovery for a touchdown.
- Tied a career-high with two interceptions and collected three tackles at Kansas City (9/7).
- Tied for the team lead with 11 tackles vs. Jacksonville (10/12). Added a forced fumble and one pass defensed.
- Notched seven tackles at Houston (11/30) and forced a fumble when he stripped Texans WR Andre Johnson of the ball and returned it 62 yards for a touchdown.
- · Tied for the team lead with 10 tackles vs. N.Y. Giants (12/7).

2013 (16/16 - TENNESSEE)

- · Voted team captain for the second time in his career.
- Started all 16 games at cornerback and tallied 85 tackles, three interceptions, 11 passes defensed, one forced fumble and a returned fumble recovery for a touchdown.
- Posted a season-high nine tackles at Seattle (10/13) and returned a fumble 77 yards for a touchdown on a Seahawks field goal attempt at the end of the first half. Also forced one fumble.

2012 (16/16 - TENNESSEE)

- · Voted team captain for the first time in his career.
- Started all 16 games at cornerback and tallied 92 tackles, a career high four interceptions, 15 passes defensed, one forced fumble and one fumble recovery. Also returned one kickoff for 14 yards.
- Tied a season high with nine tackles at Minnesota (10/7).
- Totaled five tackles, one interception, two passes defensed and set up Tennessee's first score by recovering a blocked punt at the Steelers 1-yard line.
- Led the team with nine tackles, forced a fumble, recovered a fumble and defensed one pass at Miami (11/11).
- Tied a career high with two interceptions while posting five tackles and two passes defensed vs. N.Y. Jets (12/17).
- Tallied nine tackles at Green Bay (12/23).

2011 (15/15 - TENNESSEE)

- Started all 15 games he played in and totaled a career high 103 tackles, his first career sack, two interceptions, 13 passes defensed, one forced fumble and one fumble recovery. Also recovered a blocked punt in the end zone for his first career touchdown.
- · Was inactive vs. New Orleans (12/11) due to injury.
- Posted five tackles, his first career sack, one forced fumble and one pass defensed in the season-opener at Jacksonville (9/11).
- Recorded a single game career-high 14 tackles at Pittsburgh (10/9). Also defensed one pass.
- Tallied seven tackles, one pass defensed and recovered a blocked punt and in the end zone for his first career touchdown vs. Indianapolis (10/30).
- Made eight tackles and a recorded a team-high three passes defensed at Houston (1/1).

2010 (12/6 - TENNESSEE)

- Played in 12 games with six starts and recorded 44 tackles, two interceptions and 10 passes defensed. Also made three special teams tackles.
- Was inactive due to injury vs. Denver (10/3), at Dallas

- (10/10), at Jacksonville (10/18) and vs. Philadelphia (10/24).
- Posted a season-high eight tackles in the season opener vs. Oakland (9/12). Also defensed one pass.
- Recorded four tackles and his first career interception at N.Y. Giants (9/26).
- Tallied two tackles and an interception in his second straight game at San Diego (10/31).

2009 (15/3 - TENNESSEE)

- Played in 15 games with three starts as a rookie and tallied 22 tackles on defense and forced a fumble while registering eight tackles on special teams. Also returned three kickoffs for 72 yards (24.0 avg.)
- Was inactive vs. Buffalo (11/15).
- Made his first career start and made four tackles at Jacksonville (10/4).
- Started at cornerback and recorded a season-high eight tackles vs. Indianapolis (10/11).

COLLEGE

- Appeared in 43 games with 33 starts at Rutgers, totaling 150 tackles, two interceptions, 20 passes defensed, two fumble recoveries and a 25.8-yard average on 17 kickoff returns.
- Named team captain as a senior in 2008 and started all 13 games at cornerback. Tallied 52 tackles, six passes defensed, one fumble recovery and a team-high two interceptions. Averaged 26.2 yards per kickoff return, good for second-best in Big East play.

- As a junior in 2007, totaled 44 tackles, including three for loss and recorded a team-best 12 passes defensed in his second full-season as a starter.
- Earned a starting spot at cornerback as a sophomore in 2006 and appeared in 12 games. Finished with 45 tackles, including four for loss, two passes defensed and a fumble recovery.
- Played in nine games as a true freshman in 2005, primarily on special teams.

PERSONAL

- McCourty and his wife, Melissa, have two daughters, Liana and Kai, and a son, Kaiden.
- Attended St. Joseph's (Montvale, N.J.) High School, where he earned all-state honors from the Associated Press and Newark Star-Ledger as a senior and was also named allleague. Also named to MSG High School Heisman Team. Helped the New York team to victory in the 2005 Governor's Bowl.
- · Majored in information technology at Rutgers.

JASON McCOURTY **STATISTICS**

POS: CB HT: 5-11 WT: 195 LBS YEAR: 11TH ACQ: TR (CLE-18) COLLEGE: RUTGERS BORN: 8/13/87

REGULAR SEASON DEFENSIVE STATISTICS

				7	ACKL	ES			11	ITERC	EPTIC	ONS		- 1	MISC	ELLAN	EOUS	5
Year	Team	G/S	TT	UT	Α	S	YDS	NO	YDS	AVG	LG	TD	PD	FF	FR	YDS	TD	SPT
2009	Titans	15/3	22	18	4	0.0	0.0	0	0	0.0	0	0	0	1	0	0	0	8
2010	Titans	12/6	44	34	10	0.0	0.0	2	11	5.5	11	0	10	0	0	0	0	3
2011	Titans	15/15	103	83	20	1.0	10.0	2	52	26.0	30	0	13	1	1	0	0	0
2012	Titans	16/16	92	73	19	0.0	0.0	4	29	7.3	28	0	15	1	1	0	0	0
2013	Titans	16/16	65	54	11	0.0	0.0	0	0	0.0	0	0	11	1	1	77t	1	0
2014	Titans	16/16	85	77	8	0.0	0.0	3	0	0.0	0	0	11	2	1	62t	1	0
2015	Titans	4/4	15	10	5	0.0	0.0	0	0	0.0	0	0	1	0	0	0	0	0
2016	Titans	14/14	67	59	8	0.0	0.0	2	7	3.5	6	0	12	0	1	0	0	2
2017	Browns	14/14	65	54	11	0.0	0.0	3	59	19.7	56t	1	14	2	0	0	0	0
2018	Patriots	16/12	68	53	15	0.0	0.0	1	0	0.0	0	0	10	1	0	0	0	2
2019	Patriots	12/10	39	31	8	0.0	0.0	1	16	16.0	0	0	6	0	0	0	0	1
Totals -	– 11 Years	150/126	665	546	119	1.0	10.0	18	174	9.7	56t	1	103	9	5	139	2	16

Additional Statistics: 4 Kickoff Returns for 86 Yards (21.5 avg.). Recovered Blocked Punt in the End Zone for TD vs. Indianapolis (10/30/11).

POSTSEASON DEFENSIVE STATISTICS

				T/	<i>ACKL</i>	ES			- 11	<i>ITERC</i>	EPTI	ons		1	MISC	ELLAN	IEOU	S	
Year	Team	G/S	TT	UT	Α	S	YDS	NO	YDS	AVG	LG	TD	PD	FF	FR	YDS	TD	SPT	
2018	Patriots	3/3	10	9	1	0.0	0.0	0	0	0.0	0	0	4	0	0	0	0	0	
2019	Patriots	0/0				li	nactive												
Totals -	- 2 Years	3/3	10	9	1	0.0	0.0	0	0	0.0	0	0	4	0	0	0	0	0	



JAKOBI **MEYERS**

🦈 **16** | WIDE RECEIVER

HT: 6-2 \mid WT: 200 \mid Born: 11/9/1996 \mid Exp. (NFL/Patriots): Rookie \mid

GP/GS (Playoffs): 14/1 (0/0) | **Acq:** FA-19

College: North Carolina State | Hometown: Lithonia, Ga.

CAREER TRANSACTIONS

Jakobi Meyers was signed by the New England Patriots as a rookie free agent on May 2, 2019.

SEASONAL REVIEWS 2019 (14/1, 0/0)

- Saw limited snaps offensively but made his first career reception in the first quarter on a 22-yard completion from QB Tom Brady in the season-opening victory vs. Pittsburgh (9/8).
- Was inactive for the victory at Miami (9/15).
- Caught two passes for 38 yards in a reserve role during the victory vs. the N.Y. Jets (9/22).
- Saw an increase in playing time due to an injury to Josh Gordon and Phillip Dorsett missing the game due to injury. Caught four passes for a total of 54 yards in the victory over N.Y. Giants (10/10).
- Caught all five passes he was targeted on and picked up 47 yards receiving in the win at N.Y. Jets (10/21).
- Made his first career start and saw extensive playing time due to injuries to WR Phillip Dorsett II and WR Mohamed Sanu Sr in the win vs. Dallas (11/24). Caught four passes for a career-best 74 receiving yards, including a career-long 32-vard reception in the second guarter.
- Contributed at wide receiver and caught three passes for 46 yards in the loss at Houston (12/1).
- Made one catch for 35 yards on a pass from James White in the fourth quarter in the loss vs. Kansas City (12/8).

- Was a key contributor at wide receiver, seeing extended playing time after Julian Edelman left the game due to injury, recording three receptions for 25 yards in the win vs. Buffalo (12/21).
- Was active but did not play in the AFC Wild Card loss vs. Tennessee (1/4).

COLLEGE

- Appeared in 31 games over three seasons and finished his career with 168 receptions for 1,932 yards and nine touchdowns.
- Appeared in 12 games a redshirt junior in 2018 and hauled in 92 passes for 1,047 yards and four touchdowns.
- Played in 12 games as a redshirt sophomore in 2017 and totaled 63 receptions for 727 yards and five touchdowns.
- Converted to wide receiver as a redshirt freshman in 2016 and appeared in seven games, making 13 catches for 158 yards.
- · Redshirted his freshman year in 2015 as a quarterback.

PERSONAL

- Played quarterback at Arabia Mountain High School, as well as basketball and baseball.
- From same hometown (Lithonia, Ga.) as fellow Patriots rookie Terez Hall.
- · Majored in Sport Management at North Carolina State.

JAKOBI MEYERS **STATISTICS**

POS: WR HT: 6-2 WT: 200 LBS YEAR: ROOKIE ACQ: FA-19 COLLEGE: N.C. STATE BORN: 11/9/96

REGULAR SEASON OFFENSIVE STATISTICS

0/0

				F	RECEIVING					RUSHING		
Year	Team	G/S	NO	YDS	AVG	LG	TD	NO	YDS	AVG	LG	TD
2019	Patriots	14/1	26	359	13.8	35	0	0	0	0.0	0	0
Totals	– 1 Year	14/1	26	359	13.8	35	0	0	0	0.0	0	0
POST:	SEASON O	FFENSIVE	STATIS	TICS —								
POST	SEASON O	FFENSIVE	SIAIIS		RECEIVING					RUSHING		
POST: Year	SEASON O	FFENSIVI G/S	STATIS NO		RECEIVING AVG	LG	TD	NO	YDS	RUSHING AVG	LG	TD

0.0

Totals - 1 Year



SONY MICHEL

🦈 **26** | RUNNING BACK

HT: 5-11 | WT: 215 | Born: 2/17/1995 | Exp. (NFL/Patriots): 2/2 GP/GS (Playoffs): 29/22 (4/2) | Acq: D1b-18 (31st)

College: Georgia | Hometown: Plantation, Fla.



PRONOUNCED SO-nee mih-SHELL CAREER TRANSACTIONS

Sony Michel was drafted by the New England Patriots in the first round (31st overall) of the 2018 NFL Draft.

SEASONAL REVIEWS

2019 (16/14, 1/0)

- Started and was the team's leading rusher with 21 carries for 85 yards and a 1-yard touchdown run on the opening possession of the victory at Miami (9/15).
- Rushed nine times for 11 yards and added a 5-yard touchdown run during the victory vs. N.Y. Jets (9/22).
- Started at running back and rushed 17 times for 63 yards in the win at Buffalo (9/29).
- Finished with 19 carries for 91 yards and a touchdown, while also adding three receptions for 32 yards in the victory at Washington (10/6).
- Rushed 22 times for 86 yards while adding two catches for 27 yards, including a career-long 19-yard reception, in the win vs. N.Y. Giants (10/10).
- Set a regular season career-high with three rushing touchdowns on 19 carries, picking up 42 rushing yards in the win at N.Y. Jets (10/21). Scored his three touchdowns on a three-yard run in the first quarter and one-yard runs in the second and fourth quarters.
- Started at running back and rushed 21 times for 74 yards in the win vs. Cleveland (10/27).

RECORD-SETTING POSTSEASON

Michel set the NFL postseason record for most rushing touchdowns by a rookie in a single postseason with six, and finished second behind Terrell Davis (8) for the most rushing touchdowns in a single postseason.

MOST POSTSEASON RUSH TDS BY A ROOKIE

Player	Team	Year	TD
Sony Michel	NE	2018	6
Tony Dorsett	DAL	1977	4
William Floyd	SF	1994	4
Leonard Fournette	JAX	2017	4
Jamal Lewis	BAL	2000	4
Norm Standlee	CHI	1977	4
MOST RUSH TD	S IN A SING	SLE POSTSEASON	
Player	Team	Year	TD

Norm Standiee	СПІ	13//	4
MOST RUSI	H TDS IN A SING	LE POSTSEAS	ON
Player	Team	Year	TD
Terrell Davis	DEN	1997	8
Sony Michel	NE	2018	6
Larry Csonka	MIA	1973	6
Franco Harris	PIT	1974	6
John Riggins	WAS	1983	6
Gerald Riggs	WAS	1991	6
Emmitt Smith	DAL	1995	6
Ricky Watters	SF	1993	6

EXTRA POINTS

- In 2018, Sony Michel and Isaiah Wynn became the first college teammates picked in the first round in New England's draft history. They were also the first college teammates to be picked in the first round by the same team since 2005, when CB Carlos Rodgers (9th overall) and QB Jason Campbell (25th overall) out of Auburn were drafted by Washington.
- In 2018, Sony participated in the NFL's "My Cause, My Cleats" initiative to help raise awareness for the disaster relief efforts in Haiti, where both his parents and sister were born.
- Started at running back and carried the ball 20 times for 85 yards with a long of 17 yards in the win vs. Dallas (11/24).
- Started at running back and finished with 19 attempts for 89 yards and added one reception for 14 yards in the win at Cincinnati (12/15).
- Started and rushed 21 times for a season-high 96 yards with a long of 25 yards in the win vs. Buffalo (12/21).
- Started and carried 18 times for 74 yards and one touchdown in the loss vs. Miami (12/29). His second quarter touchdown run gave him seven on the season, setting a new career-high.
- Was a key offensive contributor, carrying the ball 14 times for 61 rushing yards with a long of 25 yards and catching two passes for nine receiving yards in the AFC Wild Card loss vs. Tennessee (1/4).

2018 (13/8, 3/2)

- Started eight of the 13 games he appeared in, missing three games due to injury, and finished his rookie campaign with 931 yards rushing on 209 carries with six touchdowns. Also added seven receptions for 50 yards and returned four kickoffs for 77 yards.
- Started two of three postseason contests and rushed for 336 yards on 71 carries, adding six rushing touchdowns, including the lone score on a 2-yard touchdown run late in the fourth quarter to give the Patriots the lead in the Super Bowl LIII victory vs. the Los Angeles Rams (2/3). His six postseason rushing touchdowns set an NFL record for the most rushing touchdowns by a rookie in a single postseason and is second to Terrell Davis (8) for the most rushing touchdowns overall in a single postseason.
- Eclipsed 100 yards rushing four times in the regular season:
 - Week 4 vs. Miami (112)
 - · Week 6 vs. Kansas City (106)
 - Week 12 at N.Y. Jets (133)
 - · Week 16 vs. Buffalo (116)

- Eclipsed 100 yards rushing twice in the postseason and finished with 94 yards in the Super Bowl LIII victory vs. the Los Angeles Rams (2/3).
 - · AFC Divisional Playoff vs. L.A. Chargers (129)
 - AFC Championship at Kansas City (113)
- Made his NFL debut and rushed 10 times for 34 yards while also adding a 7-yard reception on his first offensive play in the first quarter of the game at Jacksonville (9/16).
- Started and rushed 25 times for a game-high 112 yards, including his first career touchdown on a 10-yard scamper in the fourth quarter of the victory vs. Miami (9/30). Became the first Patriots rookie to rush for 100 yards since Brandon Bolden rushed for 137 yards at Buffalo on Sept. 20, 2012.
- Rushed 24 times for 106 yards and two touchdowns, marking his first career two-touchdown performance in the victory vs. Kansas City (10/14). It was his third-straight game of 90-plus yards rushing, becoming just the fifth running back in Patriots history and first since Robert Edwards in 1998 to have three or more 90-yard games in his rookie season.
- Started and rushed 21 times for a career-high 133 yards and a touchdown, while adding two receptions for 12 yards in the victory at the New York Jets (11/25).
- Rushed 24 times for 129 yards with three rushing touchdowns in the AFC Divisional Playoff win vs. L.A. Chargers (1/13). Became just the second rookie running back in Patriots history to score a postseason touchdown, and also had a career-long 40-yard run in the second quarter and added one reception for nine yards.
- Started and was a key factor on offense, rushing 29 times for 113 yards with two touchdowns in the AFC Championship victory at Kansas City (1/20).
- Started and rushed 18 times for 94 yards and scored the game's lone touchdown on a 2-yard run in the fourth quarter that was ultimately the difference in the game in the Super Bowl LIII victory vs. the Los Angeles Rams (2/3).

COLLEGE

 Finished his career third on UGA's all-time rushing list with 3,638 yards, having passed both Garrison Hearst and Todd Gurley.

- Ranks 16th among all-time rushers in SEC history.
- · Notched eleven 100-yard games in his career.
- · Finished his career with 33 rushing touchdowns.
- · Named a team captain for his junior and senior seasons.
- Finished as the Bulldogs' second-leading rusher with 1,227 yards on just 156 carries as a senior in 2017.
- Named Offensive MVP of the Rose Bowl with four touchdowns, tying a Bulldog bowl record for points scored and touchdowns. On his 75-yard rushing touchdown, Michel set a new Georgia bowl record for longest rushing touchdown and eclipsed 1,000 yards on a season for the second time. Also scored the game-winning touchdown in double overtime, setting a new career-high of 181 yards on just 11 carries
- Played in 12 games as a junior, making two starts, and finished as the team's No. 2 rusher with 840 yards on 152 carries (5.5 avg.). Was also the Bulldogs fourth-leading receiver with 20 catches and 110 yards.
- Played in 13 games with six starts and was voted team's offensive MVP as a sophomore. Ran for 1,161 rushing yards and eight touchdowns on 219 attempts; 13th time a Bulldog rushed for 1,000 yards in a season. Also tallied 26 receptions for 270 yards and three scores.
- Played in eight games as a freshman, making one start and posted 410 rushing yards and 5 touchdowns on 64 carries.

PERSONAL

- Was a 2013 American Family Insurance USA Today All-USA First Team and All-USA Florida Team. Also named USA Today Florida Football Player of the Year and a member of Florida's Class 5A All-State First Team.
- · Majored in communication studies at Georgia.
- Played in the U.S. Army All-American Game.
- Rushed for 1,833 yards and 24 touchdowns as a senior in high school.

SONY MICHEL **STATISTICS**

POS: RB HT: 5-11 WT: 215 LBS YEAR: 2ND ACQ: D1b-18 (31ST) COLLEGE: GEORGIA BORN: 2/17/95

REGULAR SEASON OFFENSIVE STATISTICS

					RUSHING	RECEIVING										
Year	Team	G/S	NO	YDS	AVG	LG	TD	NO	YDS	AVG	LG	TD				
2018	Patriots	13/8	209	931	4.5	34t	6	7	50	7.1	13	0				
2019	Patriots	16/14	247	912	3.7	26	6	11	89	8.1	19	0				
Totals	– 2 Years	29/22	456	1,843	4.0	34t	12	18	139	7.7	19	0				

 $\textbf{Additional Statistics:}\ 2018: 4\ \mathsf{Kickoff}\ \mathsf{Returns}\ \mathsf{for}\ \mathsf{77}\ \mathsf{yards}.$

POSTSEASON OFFENSIVE STATISTICS

					RUSHING	RECEIVING								
Year	Team	G/S	NO	YDS	AVG	LG	TD	NO	YDS	AVG	LG	TD		
2018	Patriots	3/2	71	336	4.7	40	6	1	9	9.0	9	0		
2019	Patriots	1/0	14	61	4.4	25	0	2	9	4.5	7	0		
Totals	– 2 Years	4/2	85	397	4.7	40	6	3	18	6.0	9	0		

MICHEL'S CAREER GAME-BY-GAME

				Rl	JSHIN	IG			RE	CEIVI	NG		11/25	at	N.Y. Jets	S	21	133	6.3	33	1	2	12	6.0	8	0
2018	OPPONENT	P/S	NO	YDS	AVG	LG	TD	NO	YDS	AVG	LG	TD	12/02		Minnesota	S	17	63	3.7	8	0	1	7	7.0	7	0
09/09	Houston		- I	nactiv	е								12/09	at	Miami	S	20	57	2.9	9	0	-	-	-	-	-
09/16 at	Jacksonville	p	10	34	3.4	15	0	1	7	7.0	7	0	12/16	at	Pittsburgh	p	13	59	4.5	13	0	-	-	-	-	-
09/23 at	Detroit	S	14	50	3.6	12	0	1	-1	-1.0	-1	0	12/23		Buffalo	p	18	116	6.4	19	1	-	-	-	-	-
09/30	Miami	S	25	112	4.5	23	1	-	-	-			12/30		N.Y. Jets	S	14	50	3.6	14	0	-	-	-	-	-
10/04	Indianapolis	p	18	98	5.4	34t	1	1	12	12.0	12	0	2018	Tota	ls	13/8	209	931	4.5	34t	6	7	50	7.1	13	0
10/14	Kansas City	S	24	106	4.4	15	2	-	-	-	-	-	01/13		L.A. Chargers	р	24	129	5.4	40	3	1	9	9.0	9	0
10/21 at	Chicago	S	4	22	5.5	18	0	1	13	13.0	13	0	01/20	at	Kansas City	S	29	113	3.9	11	2	-	-	-	-	-
10/29 at	Buffalo		- I	nactiv	e								02/03		L.A. Rams	S	18	94	5.2	26	1	-	-	-	-	-
																										•
11/04	Green Bay		l l	nactiv	e								2018	Post	season	3/2	/1	336	4.7	40	6	1	9	9.0	9	U



MARSHALL **NEWHOUSE**



HT: 6-4 | WT: 330 | Born: 9/29/1988 | Exp. (NFL/Patriots): 10/1

GP/GS (Playoffs): 129/81 (7/3) | **Acq:** FA-19

College: Texas Christian | Hometown: Dallas, Texas



CAREER TRANSACTIONS

Marshall Newhouse was signed by the New England Patriots as a free agent on Sept. 11, 2019 ... Originally drafted by Green Bay in the fifth round (169th overall) of the 2010 NFL Draft ... Signed by Cincinnati as an unrestricted free agent from Green Bay (3/21/14) ... Signed by N.Y. Giants as an unrestricted free agent from Cincinnati (3/12/15) ... Signed by Oakland as an unrestricted free agent from Cincinnati (3/12/15) ... Released by Oakland (3/12/18) ... Signed by Buffalo as a free agent (3/20/18) ... Acquired by Carolina in a trade from Buffalo in exchange for a 2021 draft selection (9/26/18) ... Signed by New Orleans as a free agent (5/22/19) ... Released by New Orleans (9/1/19).

SEASONAL REVIEWS

2019 (15/9, 1/0)

- Signed by the New England Patriots as a free agent on Sept. 11, 2019
- Made his Patriots debut and started at right tackle for an injured Marcus Cannon before switching over to left tackle following an injury to starter Isaiah Wynn in the victory at Miami (9/15).
- Started at left tackle for an injured Isaiah Wynn in the victory vs. N.Y. Jets (9/22).
- Started at left tackle in the wins at Buffalo (9/29), at Washington (10/6), vs. N.Y. Giants (10/10), at N.Y. Jets (10/21), vs. Cleveland (10/27), the loss at Baltimore (11/3) and the win at Philadelphia (11/17).
- Contributed as an additional tackle-eligible and saw limited snaps at right tackle in place of Marcus Cannon during one series in the second quarter of the win vs. Dallas (11/24).
- Saw action as an additional tackle-eligible and on special teams in the AFC Wild Card loss vs. Tennessee (1/4).

2018 (11/2 - CAROLINA)

- · Acquired by Carolina in a trade from Buffalo on Sept. 25.
- · Appeared in 11 regular-season games with two starts at left

tackle for the Panthers.

- · Was active but did not play vs. N.Y. Giants (10/7).
- · Made his first start of the season vs. New Orleans (12/17).

2018 (3/0 - BUFFALO)

Played in three games as a reserve for the Bills before being traded to the Panthers.

2017 (14/14 - OAKLAND)

- Started at right tackle in all 14 games he appeared in for the Raiders.
- Was inactive vs. Kansas City (10/19) and vs. New England (11/19) in Mexico City.
- Part of an offensive line that surrendered 24 sacks on the year, tied for third fewest in the NFL.

2016 (10/6, 1/1 - N.Y. GIANTS)

- Played in 10 regular-season games with six starts, playing both guard and tackle.
- Started at right tackle in the NFC Wild Card loss at Green Bay (1/8).
- Was inactive for five games due to injury and at Cleveland (11/27).

2015 (14/14 - N.Y. GIANTS)

- Started at right tackle in all 14 games he played in for the Giants as part of an offensive line that helped the Giants finish sixth in the NFL in scoring and eighth in total offense, while QB Eli Manning set a franchise record for completions.
- Was inactive vs. N.Y. Jets (12/6) and vs. Philadelphia (1/3).

2014 (15/5, 1/0 - CINCINNATI)

- Appeared in 15 games with five starts three at right tackle and two as an extra offensive lineman.
- Played as a reserve in the Wild Card Playoff loss at Indianapolis (1/4).
- Started as an extra offensive lineman at Cleveland (12/14) as part of a line that helped the team rush for 244 yards,

the highest total by the Bengals since 2004.

2013 (15/2, 1/0 - GREEN BAY)

- Played in 15 regular-season games with two starts at right tackle for the Packers.
- Appeared as a reserve in the NFC Wild Card Playoff loss at San Francisco (1/5).
- · Was inactive vs. Atlanta (12/8).

2012 (16/16, 2/2 - GREEN BAY)

- Started all 16 regular-season games at right tackle for the Packers as one of only two players to play every offensive snap as the team finished fifth in the NFL in scoring.
- Started at right tackle for both Packers playoff contests.

2011 (16/13, 1/0 - GREEN BAY)

- Played in all 16 regular-season games with 13 starts for the Packers, starting 10 at left tackle and three at right tackle as part of a line that helped set franchise records for points, total net yards, net passing yards and fewest giveaways. Helped block for QB Aaron Rodgers, who was named NFL MVP by the Associated Press, setting an NFL single-season record for passer rating.
- Made his NFL debut vs. New Orleans (9/8), appearing on special teams.
- Made his first NFL start vs. Denver (10/2), opening at right tackle.
- · Made his first career start at left tackle vs. St. Louis (10/16).
- Appeared in the postseason for the first time as a reserve in the NFL Divisional Playoff vs. N.Y. Giants (1/15).

2010 (0/0, 0/0 - GREEN BAY)

 Was inactive for the first 14 games of the season before suffering an injury at practice. Was placed on injured reserve on Dec. 31.

COLLEGE

- Appeared in 52 games at TCU during his college career, starting every game but one at left tackle over his final three seasons.
- As a senior, was part of a team that posted the school's first undefeated regular season in 71 years as well as its first-ever BCS bowl bid. Appeared in all 13 games with 12 starts and earned first-team All-MWC.
- Started all 13 contests at left tackle as a junior for the second consecutive season. Earned second-team All-MWC.
- Started all 13 games at left tackle as a sophomore, earning honorable mention All-MWC.
- · Played in all 13 games as a freshman.

PERSONAL

- Attended Lake Highlands HS in Dallas, Texas, earning firstteam All-District 10-5A honors as a senior.
- Two-year letterman in football, also lettered in track and field, weightlifting and wrestling.
- · Was the 2006 UIL Texas state shot put champion.
- Majored in advertising and public relations with a minor in art



GUNNER OLSZEWSKI



HT: 6-0 | WT: 190 | Born: 11/26/1996 | Exp. (NFL/Patriots): Rookie | GP/GS (Playoffs): 8/0 (0/0) | Acq: FA-19

College: Bemidji State | Hometown: Alvin, Texas

PRONOUNCED O-sheh-ski CAREER TRANSACTIONS

Gunner Olszewski was signed by the New England Patriots as a rookie free agent on May 23, 2019.

SEASONAL REVIEWS

2019 (8/0, 0/0)

- Made his NFL debut in a reserve role, contributing mostly on special teams by handling punt return duties with two returns for 35 yards in the season-opening victory vs. Pittsburgh (9/8). Played one snap on offense.
- Saw limited snaps offensively but returned three punts for a season-high 49 yards in the victory at Washington (10/6).
- Saw an increase in playing time due to to injuries to Josh Gordon and Phillip Dorsett. Made the first catch of his career on a 5-yard pass from Tom Brady in the second quarter and added a second catch later in the game while

returning one punt for 10 yards while to total 34 yards in the win vs. N.Y. Giants (10/10). Also made a special teams tackle.

 Was inactive due to injury in the loss at Baltimore (11/3) and the win at Philadelphia (11/17).

COLLEGE

- Invited to New England's rookie mini camp following a workout at the University of Minnesota Pro Day.
- Played defensive back throughout college career before making the switch to wide receiver in pursuit of an NFL career
- Named Northern Sun Intercollegiate Conference (NSIC) Defensive Player of the Year and voted BSU's Defensive and Special Teams MVP following his senior season in 2018, totaling 63 tackles, three interceptions and four pass breakups. Also returned 16 punts for 269 yards.

- Played in all 11 games as a junior in 2017 and was named NSIC North Division All-Conference First Team Defense after making 67 tackles, a sack, one interception and a team-leading seven pass break-ups.
- Appeared in 11 games and totaled 95 tackles, three interceptions and 10 pass break-ups as a sophomore in 2016.
 Broke the Bemidji State University record for punt returns (7) and punt return yards (194) in a game vs. Minnesota Crookston on Nov. 12 and was named NSIC Special Teams Player of the Week.
- Played in all 11 games and was named NSIC Newcomer of the Year after posting 85 tackles, five pass break-ups, a forced fumble and seven interceptions as a true freshman in 2015. Also returned 24 punts for 209 yards.

PERSONAL

- Father, Eric, played minor league baseball as a pitcher for the Atlanta Braves organization.
- Earned varsity letters in both football and baseball at Alvin High School (Texas).
- Holds his high school's record for tackles in a season (150) as well as career tackles (270) and career interceptions (7).

GUNNER OLSZEWSKI STATISTICS

POS: WR HT: 6-0 WT: 190 LBS YEAR: ROOKIE ACQ: FA-19 COLLEGE: BEMIDJI STATE BORN: 11/26/96

REGULAR SEASON OFFENSIVE STATISTICS

				RE	CEIVII	NG			R	USHIN	IG			KICI	(RET	JRN	S		Pl	UNT R	ETUR	NS	
Year	Team	G/S	NO	YDS	AVG	LG	TD	NO	YDS	AVG	LG	TD	NO	YDS	AVG	LG	TD	NO	FC	YDS	AVG	LG	TD
2019	Patriots	8/0	2	34	17.0	29	0	0	0	0.0	0	0	0	0	0.0	0	0	20	16	179	8.9	22	0
Totals	– 1 Year	8/0	2	34	17.0	29	0	0	0	0.0	0	0	0	0	0.0	0	0	20	16	179	8.9	22	0

Additional Statistics: 2019: 1 Special Teams Tackle.

POSTSEASON OFFENSIVE STATISTICS

				RE	CEIVII	VG			R	USHIN	IG			KICK	(RET	JRN:	S		Pl	JNT R	ETUR	NS	
Year	Team	G/S	NO	YDS	AVG	LG	TD	NO	YDS	AVG	LG	TD	NO	YDS	AVG	LG	TD	NO	FC	YDS	AVG	LG 1	D
2019	Patriots	0/0				- 1	njure	ed Re	eserve														
Totals	– 1 Year	0/0	0	0	0.0	0	0	0	0	0.0	0	0	0	0	0.0	0	0	0	0	0	0.0	0	0



DEREK RIVERS

₹ 95 | DEFENSIVE END

HT: 6-5 | WT: 250 | Born: 5/9/1994 | Exp. (NFL/Patriots): 3/3 GP/GS (Playoffs): 6/0 (1/0) | Acq: D3a-17 (83rd)

College: Youngstown State | Hometown: Kinston, N.C.



CAREER TRANSACTIONS

Derek Rivers was drafted by the New England Patriots in the third round (83rd overall) of the 2017 NFL Draft.

SEASONAL REVIEWS

2019 (0/0, 0/0)

· Placed on injured reserve on Aug. 31, 2019.

2018 (6/0, 1/0)

- Appeared in six regular-season games and made two tackles while adding one sack for a loss of 10 yards.
- Was active for two of three postseason contests, appearing in a reserve role in the Divisional Playoff victory vs. L.A. Chargers (1/13).
- Made his NFL debut and saw limited snaps as a reserve defensive end at Detroit (9/23).
- · Contributed as a reserve defensive end and made one

EXTRA POINTS

 Derek was born in Maine and his family moved to North Carolina when he was five months old. He still has family in Maine and has visited them numerous times.

tackle in the win at Chicago (10/21).

- Contributed in a reserve role on the defensive line and made one tackle while also being credited with the first sack of his career when he dropped QB Sam Darnold for a 10-yard loss in the win vs. the New York Jets (12/30).
- Contributed in a reserve role as an edge rusher in the AFC Divisional Playoff win vs. L.A. Chargers (1/13).
- Was active but did not play in the AFC Championship victory at Kansas City (1/20) and was inactive for the Super Bowl

LIII victory vs. the Los Angeles Rams (2/3).

2017 (0/0, 0/0)

 Suffered an injury during training camp and was placed on injured reserve prior to the start of the regular season.

COLLEGE

- Was a two-time All-American and three-time first-team All-Missouri Valley Football Conference selection.
- Finished career with 173 career tackles (119 solo), 56½ tackles for loss, 41 sacks, 47 QB pressures, three forced fumbles, four fumble recoveries and one pass defensed in 49 games (37 starts).
- Set school record 41 sacks and ranks in the top-five in FCS history.

PERSONAL

- Played linebacker and tight end at Kinston. Was an all-conference selection on defense.
- Also played basketball. As a senior, Vikings were 26-4 and won the NCHSAA 2A Championship by defeating Waxhaw Cuthbertson, 58-55 in the finals.
- · Parents are John Rivers and Mary Leinonen.
- · Majored in business at Youngstown State.
- Married to wife, Lauren, and welcomed a son, Luke, in the 2019 offseason.

DEREK RIVERS **STATISTICS**

POS: DE HT: 6-5 WT: 250 LBS YEAR: 3RD ACQ: D3a-17 (83RD) COLLEGE: YOUNGSTOWN STATE BORN: 5/9/94

REGU	LAR SEAS	JN DEFE	NSIVI	ESIAII	SIICS													
				1	TACKL	ES			//	ITERC	EPTI	ons		N	IISCE	LLANI	EOUS	
Year 2017	Team Patriots	G/S 0/0	TT	UT Inji	A ured R	S eserve	YDS	NO	YDS	AVG	LG	TD	PD	FF	FR	YDS	TD	SPT
2018	Patriots	6/0	2	2	0	1.0	10.0	0	0	0.0	0	0	0	0	0	0	0	0
2019	Patriots	0/0		Inj	ured R	eserve	9											
Totals	– 3 Years	6/0	2	2	0	1.0	10.0	0	0	0.0	0	0	0	0	0	0	0	0
POST	SEASON D	EFENSI	/E STA	TISTIC	s—													
				7	TACKL	ES			//	ITERC	EPTI	ons		N	IISCE	LLANI	ous	
Year 2017	Team Patriots	G/S 0/0	TT	UT Inj	A ured R	s eserve	YDS	NO	YDS	AVG	LG	TD	PD	FF	FR	YDS	TD	SPT
2018	Patriots	1/0	0	0	0	0.0	0.0	0	0	0.0	0	0	0	0	0	0	0	0
2019	Patriots	0/0		Inj	ured R	eserve	9											

RIVERS' CAREER **GAME-BY-GAME**

2017 Sea	son: Injured R	eserve												11/11	at	lennessee				- 1	nacti	ve						
				_	_									11/25	at	N.Y. Jets				- 1	nacti	ve						
2018	OPPONENT	P/S	TT	UT	Α	S	YDS	INT	YDS	PD	FF	FR	SPT	12/02		Minnesota				- 1	nacti	ve						
09/09	Houston				Ir	active	е							12/09	at	Miami				- 1	nacti	ve						
09/16 at	Jacksonville				In	activ	е							12/16	at	Pittsburgh				- 1	nacti	ve						
09/23 at	Detroit	р	0	0	0	-	-	-	-	-	-	-	-	12/23		Buffalo				- 1	nacti	ve						
09/30	Miami				Ir	activ	е							12/30		N.Y. Jets	p	1	1	0	1.0	10.0	0	0	0	0	0	0
10/04	Indianapolis				Ir	activ	е							2018	Tota	ıls	6/0	2	2	0	1.0	10.0	0	0	0	0	0	0
10/14	Kansas City	р	0	0	0	-	-	-	-	-	-	-	-	01/13		L.A. Chargers	p	0	0	0	0	0.0	0	0	0	0	0	0
10/21 at	Chicago	p	1	1	0	-	-	-	-	-	-	-	-	01/20	at	Kansas City				[oid No	t Play						
10/29 at	Buffalo	р	0	0	0	-	-	-	-	-	-	-	-	02/03		L.A. Rams				- 1	nacti	ve						
11/04	Green Bay	р	0	0	0	-	-	-	-	-	-	-	-	2018	Pos	tseason	1/0	0	0	0	0.0	0.0	0	0	0	0	0	0



ELANDON **ROBERTS**



HT: 6-0 | WT: 238 | Born: 4/22/1994 | Exp. (NFL/Patriots): 4/4 GP/GS (Playoffs): 60/33 (10/7) | Acq: D6b-15 (214th) College: Houston | Hometown: Port Arthur, Texas.



PRONOUNCED EE-lan-don CAREER TRANSACTIONS

Elandon Roberts was drafted by the New England Patriots in the sixth round (214th overall) of the 2016 NFL Draft.

SEASONAL REVIEWS

2019 (16/3, 1/1)

- Elected as a co-captain by his teammates for the first time in his career
- Started at linebacker and finished with five tackles in the victory at Miami (9/15).
- Made four tackles and added a pass defensed in a starting role at linebacker during the win vs. the N.Y. Jets (9/22).
- Contributed on defense with one tackle in the win at Buffalo (9/29).
- Started and finished with four tackles and a pass defensed in the victory at Washington (10/6).
- Started at linebacker and made one tackle in the win at N.Y. Jets (10/21). Also played fullback in goal line situations and provided lead bocks for Sony Michel on his second and fourth quarter touchdowns, helping the running back score a regular-season career-high three touchdowns in the game.
- Made four tackles in the loss at Baltimore (11/3).
- Recorded his first sack of the season in the win at Philadelphia (11/17). Also provided contributions at fullback on offense in the game.
- Played a season-high 21 snaps at fullback, providing key blocks for a Patriots rushing attack that gained 143 yards on the ground in the win vs. Buffalo (12/21). Also contributed ed on defense and special teams in the game.
- Contributed in all three phases of the game, making one tackle on defense in the loss vs. Miami (12/29). Roberts also contributed offensively, making his first career reception and taking it 38-yards for a Patriots touchdown in the third quarter. Roberts became only the third defensive player in franchise history to score an offensive touchdown, joining Mike Vrabel and John Tanner. Roberts is the 77th different player to catch a touchdown from Tom Brady, extending his NFL record. Roberts also became just the sixth Patriot since 2000 to catch a touchdown on his first career reception and the first defensive player to catch a touchdown since Vrabel in 2007.
- Made the start at linebacker and contributed on offense at fullback in the AFC Wild Card loss vs. Tennessee (1/4). Recorded three tackles on defense while providing lead-blocking duties on offense as well as carrying the ball for his first career rushing attempt in the game. Also saw limited snaps on special teams.

VIDEO FEATURES

· Get to know Elandon off the field in this episode of "Tilted."

2018 (16/11, 3/1)

- Started at linebacker in 11 of 16 regular-season games and finished with 63 tackles, one sack, four passes defensed while adding two special teams tackles.
- Appeared in all three postseason contests, making one start, and finished with seven total tackles.
- Contributed in a reserve role at linebacker and combined for three tackles, while also adding two special teams tackles in the season-opening victory vs. Houston (9/9).
- Made the start at linebacker and finished with six total tackles in the victory vs. Indianapolis (10/4).
- Started at linebacker and tied for the team-high in tackles with seven while also adding a pass defensed in the victory vs. Kansas City (10/14).
- Made the start at linebacker and contributed with six total tackles while also adding a pass defensed in the victory at Buffalo (10/29).
- Finished with six total tackles and a 7-yard sack of QB Marcus Mariota in a reserve role at linebacker during the game at Tennessee (11/11).
- Started at linebacker in the AFC Divisional Playoff victory vs. the Los Angeles Chargers (1/13) and made three tackles.
- Made one tackle as a reserve linebacker in the Super Bowl LIII victory vs. the Los Angeles Rams (2/3) as part of a defensive unit that held the high-powered Rams offense to just three points despite entering the game averaging 32.9 points per game.

2017 (15/14, 3/3)

- Appeared in 15 regular-season games with 14 starts and notched 67 tackles, two sacks, one pass defensed and one fumble recovery.
- Started all three postseason contests and made 15 tackles.
- · Was inactive due to injury for the victory vs. Atlanta (10/22).
- Started at linebacker and finished tied for the team lead with eight tackles in the victory at New Orleans (9/17).
- Started at linebacker and finished with a season-high nine tackles in the victory vs. Houston (9/24).
- Started at linebacker and finished with five tackles and his first-career fumble recovery when DL Trey Flowers stripped the ball from RB Jonathan Stewart deep in New England territory vs. Carolina (10/1).
- · Returned to the starting lineup at linebacker after missing

- a game due to injury and finished tied for the team lead with six tackles in the victory vs. L.A. Chargers (10/29).
- Started and was a key contributor on defense with four tackles, while also recording the first two sacks of his career with a 3-yard sack of QB Matt Moore in the third quarter to go along with a 10-yard sack in the fourth quarter of the win vs. Miami (11/26).
- Started and tied for the team lead with seven tackles at Miami (12/11).
- Started at linebacker and finished with six tackles in Super Bowl LII vs. Philadelphia (2/4).

2016 (13/5, 3/2)

- Played in 13 regular-season games with five starts and notched 44 tackles and one forced fumble. Also assisted on one special teams tackle.
- Appeared in all three playoff contests with two starts and posted seven tackles.
- Was inactive in the season-opening win at Arizona (9/11), vs. Buffalo (10/2) and was active but did not play vs. Houston (9/22).
- Made his NFL debut and recorded one tackle in the win vs. Miami (9/18).
- Made his first NFL start in the win vs. Cincinnati (10/16), becoming the fifth 2016 Draft pick to start a game in 2016 and sixth Patriots rookie to start, and tied for second-highest on the team with seven tackles.
- Led the team with 11 tackles in the win vs. N.Y. Jets (12/24) in addition to forcing a fumble in the second quarter that was recovered by Malcolm Butler. The turnover led to a Patriots field goal.
- Started at linebacker and led the team with seven tackles in the win at Miami (1/1).
- Made his NFL postseason debut in the Divisional Round game vs. Houston (1/14) and totaled three tackles in a start at linebacker.

COLLEGE

- During his three-year career at Houston, played in 34 games and totaled 175 tackles, seven sacks, one interception, two forced fumbles, five passes defensed and 23½ tackles for loss.
- Named to 2015 first team America Athletic Conference after leading the conference with 142 total tackles.
- Started his collegiate career at Morgan State and played one season before transferring to Houston.
- Appeared in 12 games as a junior in 2014 at linebacker and on special teams and made 26 tackles, one sack and 3½ tackles for loss
- Saw action in eight games as a backup middle linebacker and on special teams and had seven tackles as sophomore in 2013
- As a freshman in 2012 at Morgan State, finished the season with 107 tackles to lead team and finish second in the Mid-Eastern Athletic Conference. The tackle total marked the second-best single-season effort in program history. Also had nine tackles for loss, two sacks, one interception and two pass breakups. Was named to the All-MEAC second team.

PERSONAL

- Was also a member of the track and field team at Port Arthur (Texas) High School.
- Brother, Jeremiah, played football at lowa and brother, Calvin, played football at Oklahoma State.
- Majored in sociology at Houston.
- Married wife, Tori, in the 2019 offseason. The couple has a daughter, Carter.

ELANDON ROBERTS STATISTICS

POS: LB HT: 6-0 WT: 238 LBS YEAR: 4TH ACQ: D6b-16 (214TH) COLLEGE: HOUSTON BORN: 4/22/94

REGULAR SEASON DEFENSIVE STATISTICS

				7	TACKL	ES			I٨	ITERCI	EPTIO	NS		- 1	MISC	ELLAN	EOUS	
Year	Team	G/S	TT	UT	A	_	YDS			AVG				FF		YDS	TD S	SPT
2016	Patriots	13/5	44	25	19	0.0	0.0	0	0	0.0	0	0	0	1	0	0	0	1
2017	Patriots	15/13	67	45	22	2.0	13.0	0	0	0.0	0	0	1	0	1	0	0	0
2018	Patriots	16/11	63	30	33	1.0	7.0	0	0	0.0	0	0	4	0	0	0	0	2
2019	Patriots	16/3	29	20	4	1.0	11.0	0	0	0.0	0	0	2	0	0	0	0	1
Totals	- 4 Years	60/33	203	120	83	4.0	31.0	0	0	0.0	0	0	7	1	1	0	0	4

Additional Statistics: 1 Reception for a 38-yard Touchdown vs. MIA (12/29/19).

POSTSEASON DEFENSIVE STATISTICS

				T	ACKLI	ES			I٨	ITERCE	PTIO	NS		- 1	MISC	ELLAN	EOUS	
Year	Team	G/S	TT	UT	Α	S				AVG			PD			YDS	TD S	SPT
2016	Patriots	3/2	7	5	2	0.0	0.0	0	0	0.0	0	0	0	0	0	0	0	0
2017	Patriots	3/3	15	7	8	0.0	0.0	0	0	0.0	0	0	0	0	0	0	0	0
2018	Patriots	3/1	7	6	1	0.0	0.0	0	0	0.0	0	0	0	0	0	0	0	0
2019	Patriots	1/1	3	2	1	0.0	0.0	0	0	0.0	0	0	0	0	0	0	0	0
Totals -	- 4 Years	10/7	32	20	12	0.0	0.0	0	0	0.0	0	0	0	0	0	0	0	0

Additional Statistics: 1 Carry for 0 Yards vs. Tennessee (1/4/20).

ROBERTS' CAREER GAME-BY-GAME

2016	OPPONENT	P/S	TT	UT	Α	s	YDS	INT Y	DS	PD	FF	FR	s si	PΤ	12/03	3 a	at Buffalo	S		3	3 3	3 3 0	3 3 0 -	3 3 0	3 3 0	3 3 0	3 3 0	3 3 0	3 3 0
09/11 a	nt Arizona			ı	nacti	ve									12/11	а	at Miami	S		7	7 5	7 5 2	7 5 2 -	7 5 2	7 5 2	7 5 2	7 5 2	7 5 2	7 5 2
09/18	Miami	р	1	0	1	٠.	-		-	-					12/17	a	at Pittsburgh	S		6	6 2	6 2 4	624 -	6 2 4	6 2 4	6 2 4	6 2 4	6 2 4	6 2 4
19/22	Houston			0	id No	ot Pla	v								12/24		Buffalo	S	6		2	2 4	2 4 -	2 4	2 4	2 4	2 4	2 4	2 4
0/02					nacti		,								12/31		N.Y. Jets	S	2		1	1 1	1 1 -	1 1	11	 1 1	1 1	1 1	11
	it Cleveland	р	7		1	٠.									2017			15/14	_	45	2	,	220	2 2.0 3.5	2 2 0 3 5 0	22035 0 0	2 2 0 3 5 0 0 1	, 2 2 0 3 5 0 0 1 0	2 2 0 3 5 0 0 1 0 1
	Cincinnati	S	6	1	5										01/13		Tennessee	S	2		-0								
	it Pittsburgh	р	1	1	0										01/21		Jacksonville	S	7	3	4								
	it Buffalo	S	5	4	1												Philadelphia	S	6	2	4								
	Seattle	S	4	1	3	-	-	-	-	-				-			ostseason	3/3	15	7	8			0.0	0.0 0	0.0 0 0	00 0 0 0	00 0 0 0 0	00 0 0 0 0 0
	seattie it San Francisco	-	1	0	ა 1	-	-		-	-	-		-	-	2017	r	ostseason	3/3	13	,	۰	0.0		0.0	0.0 0	0.0 0 0	0.0 0 0 0	0.0 0 0 0 0	0.0 0 0 0 0
	it N.Y. Jets		1	1	0	-	-		-	-	-		-	-	201	,	OPPONENT	P/S	77	UT	А	-		vnc	VDC INT	VDC INT VDC	VDC INT VDC DD	VDC INT VDC DD EE	YDS INT YDS PD FF FR
		p			-	-	-	-	-	-	-	-		-								3		כעז	ואו כעז	כעד ואו כעד	עץ כעז ואו כעז	דו עץ כעז ואו כעז	אז זז עץ כעז ואו כעז
	Los Angeles	p	0	0	0	-	-	-	-	-	-		-	1			Houston	p	3	0	3	-		-					
	Baltimore	p	0	0	0	-	-	-	-	-	-		-	-		-	at Jacksonville	S	1	1	0	-		-					
	it Denver	S	0	0	0	-	-	-	-	-	-		-	-			at Detroit	S	7	4	3	-		-					
	N.Y. Jets	p	11	5	6	-	-	-	-	-	1		-	-			Miami	S	3	1	2	-		-			1	1 -	1
.,	ıt Miami	S	7	-	1	-	-	-	-	-			-	-			Indianapolis	S	6	3	3	-		-					
2016 To	otals	13/5	44	25	19	0.0	0.0	0	0	0	1	0)	1	10/14	H	Kansas City	S	7	2	5	-		-			1	1 -	1
11/14	Houston	S	3	1	2	-	-	-	-	-	-		-	-	10/21	l a	at Chicago	S	2	1	1	-					1	1 -	1
1/22	Pittsburgh	S	2	2	0		-	-	-	-	-			-	10/29) a	at Buffalo	S	0	0	0	-		-			1	1 -	1
2/05	Atlanta	р	2	2	0		-	-	-	-	-		-	-	11/04	1	Green Bay	р	0	0	0	-		-					
016 Pc	ostseason	3/2	7	5	2	0.0	0.0	0	0	0	0	0)	0	11/11	а	at Tennessee	p	6	4	2	1.0	7	0.	.0 -	.0	.0	.0	'.0
															11/25	i a	at N.Y. Jets	S	5	3	2			-					
017	OPPONENT	P/S	TT	UT	Α	S	YDS	INT Y	DS	PD	FF	FR	S SF	PΤ	12/02	2	Minnesota	S	5	2	3	-		-					
9/07	Kansas City	р	0	0	0		-		-	-			-	-	12/09) a	at Miami	S	2	1	1								
9/17 a	it New Orleans	S	8	7	1		-	-	-	-				-	12/16	i a	at Pittsburgh	р	1	1	0	-							
9/24	Houston	S	9	6	3		-	-	-	-				-	12/23	3	Buffalo	s	3	2	1	-							
0/01	Carolina	S	5	4	1			-				1	1		12/30)	N.Y. Jets	D	6	1	5	-							
0/05 a	it Tampa Bay	S	3	3	0										2018	3 To	otals	16/11	63	30	33	1.0		7.0	7.0 0	7.0 0 0	7.0 0 0 4	7.0 0 0 4 0	7.0 0 0 4 0 0
	it N.Y. Jets	S	0	0	0		_										L.A. Chargers	S	3	2	1								
0/22		-	-	- 1	ıacti	VΡ											at Kansas City	p	3	3	0								
	L.A. Chargers	S	6	5	1	٠.											L.A. Rams	p	1	1	0								
	it Denver	S	4	1	3												ostseason	3/1	7	6	-	0.0		n n	0.0 0	00 0 0	0.0 0 0 0	0.0 0 0 0 0	00 0 0 0 0 0
	it Oakland	S	4	3	1					1	-				2010	,,,	0313043011	3,1	,	٠	٠	0.0		0.0	0.0 0	0.0 0 0	0.0 0 0 0	0.0 0 0 0 0	0.0 0 0 0 0 0
	nt Odkidilu Miami	S	4	3	1	2 0	12.0	-	-	- 1	-			-															
11/26	MIGIII	2	4	3	1	2.0	13.0		•	-	-			-															



D'ANGELO **ROSS**41 | DEFENSIVE BACK

HT: 5-9 | **WT:** 190 | **Born:** 10/29/1996 **Exp. (NFL/Patriots):** Rookie | **Acq:** FA-19

College: New Mexico | Hometown: La Puente, Calif.

CAREER TRANSACTIONS

D'Angelo Ross was signed by the New England Patriots as a rookie free agent on May 2, 2019.

2019 (0/0, 0/0)

· Placed on injured reserve on Aug. 13, 2019.

COLLEGE

- Appeared in 23 games over his junior and senior seasons at New Mexico after transferring from Fullerton College (Calif.)
- Played in all 12 games a senior in 2018 and made 57 tackles, one interception, a forced fumble and broke up six passes.
- Played in all 12 games a junior in 2017, starting 11 at cornerback, and made 28 tackles and leading the team with 11 passes defensed.

Named First Team All-SCFA National Division in junior college at Fullerton College. Recorded 45 tackles, 15 pass breakups and made six interceptions as a sophomore. Helped lead team to California Junior College Championship.

PERSONAL

- · Full name is D'Angelo Julius Skyler Ross.
- Graduated with a degree in business administration in December 2018.
- · Son of Daniel and Wendy Ross and is one of five children.
- Has two brothers D.J. and Eddie and two sisters Natasha and Kymberlee.



MOHAMED **SANU SR**.



HT: 6-2 | WT: 210 | Born: 8/22/1989 | Exp. (NFL/Patriots): 8/1

GP/GS (Playoffs): 118/92 (9/8) | Acq: TR (ATL)-19 College: Rutgers | Hometown: South Brunswick, N.J.

CAREER TRANSACTIONS

Mohamed Sanu Sr. was acquired by the New England Patriots in a trade with the Atlanta Falcons in exchange for a 2020 second-round draft pick on Oct. 23, 2019... Originally drafted by Cincinnati in the third round (83rd overall) of the 2012 NFL Draft ... Signed by Atlanta as an unrestricted free agent from Cincinnati (3/11/16).

CAREER HIGHLIGHTS

- Has played in 110 regular-season games with 86 starts during his eight-year career and totaled 377 receptions for 4,300 yards and 25 receiving touchdowns.
- Completed 7-of-8 pass attempts for 233 yards and four touchdowns for a perfect 158.3 passer rating during his career. Has thrown long touchdown passes of 73 and 51 yards.
- Has accrued 40 rushing attempts for 215 yards and two touchdowns over his first eight seasons.
- Became the first NFL player since New England's David Patten in 2001 to log a reception of 75-plus yards and a completion of 50-plus yards in the same game vs. Atlanta (9/14/14).

SEASONAL REVIEWS

2019 (8/6, 1/1 - NEW ENGLAND)

- Acquired by New England in a trade with the Atlanta Falcons for draft considerations on Oct. 23, 2019.
- Made his Patriots debut and caught two balls for 23 yards in the victory vs. Cleveland (10/27). Caught his first pass as a Patriot on a four-yard gain to convert on a fourth-down attempt in the second quarter.
- Made his first start as a Patriot and tied a career-best with 10 receptions and gained 81 yards in the loss at Baltimore (11/3). Also hauled in his first touchdown reception as a Patriot on a 4-yard pass from Tom Brady in the second quarter, becoming the 74th player to catch a touchdown pass from Brady on the play. Also returned punts in the game.
- Made two receptions for four yards in the win at Philadelphia (11/17). Also carried the ball once for eight yards and returned three punts for 23 yards, gaining his first positive yardage on punt returns for the Patriots. Returned punts for the second straight game due to an injury to WR Gunner Olszewski.
- · Was inactive due to injury for the win vs. Dallas (11/24).
- Returned from injury and made his second start at wide receiver, catching three passes for 14 yards in the loss at Houston (12/1). Also returned punts during the game, taking back one for six yards and fair catching three others.
- Made three receptions for a team-high 35 yards and converted two first downs with catches on third down in the loss vs. Miami (12/29). Also fielded one punt for a sev-

SINGLE-GAME CAREER HIGHS

REGULAR SEASON:

 Receptions
 10 at Baltimore (11/3/19)

 vs. Carolina (10/12/14)

 Receiving Yards
 125 vs. Baltimore (10/26/14)

 Longest Reception
 76t vs. Atlanta (9/14/14)

 Receiving TDs
 2 vs. Oakland (11/25/12)

 at Indianapolis (11/24/16)

	SAI	NU	'S PASSING	G
Game	Play Result		Intended Receiver	Quarterback Rating
at WAS (9/23/12)	73-yard TD		A.J. Green	158.3
vs. CLE (11/17/13)	25-yard gair	1	Giovani Bernard	118.8
vs. ATL (9/14/14)	50-yard gair	1	Brandon Tate	118.8
vs. TEN (9/21/14)	18-yard TD		Andy Dalton	158.3
at TB (11/30/14)	11-yard gain		A.J. Green	112.5
vs. TB (11/26/17)	51-yard TD		Julio Jones	158.3
vs. BAL (12/2/18)	Incompletion	n	Julio Jones	39.6
at TB (12/30/18)	5-yard TD		Matt Ryan	158.3
Totals:				
Comp/ Att	Yds	TDs	Long	Rating
7/8 (87.5%)	233	4	73t	158.3

en-yard return and fair caught two more.

 Started at wide reciever and caught one pass for an 11-yard gain in the AFC Wild Card loss vs. Tennessee (1/4). Also returned one punt for 23 yards to set the Patriots offense up in Titans territory late in the game.

2019 (7/6 - ATLANTA)

- Started six of the seven games he appeared in for Atlanta, recording 33 receptions for 313 receiving yards and one touchdown on the season.
- Hauled in a season-high nine receptions for 91 yards vs. Tennessee (9/29).

2018 (16/16 – ATLANTA)

- Started all 16 games and gained a career-high 838 receiving yards on 66 receptions and scored four touchdowns on the year. Also totaled seven rushing attempts for 44 yards and completed 1-of-2 pass attempts for 5 yards and a touchdown.
- Recorded a season-best 111 receiving yards on six receptions with a long of 36 yards vs. Cincinnati (9/30).
- Scored on the second-longest receiving touchdown of his career when he found the end zone on a 43-yard reception at Pittsburgh (10/7).
- Hauled in a season-high seven receptions for 90 yards in a win at Tampa Bay (12/30). Also threw his sixth career touchdown pass on as many completions on a 5-yard

throw.

 Rushed for 29 yards at Carolina (12/23), setting a new career-best for rushing yards in a game. Also caught five passes for 81 yards and a touchdown in the game.

2017 (15/15, 2/2 - ATLANTA)

- Started all 15 regular-season games he played in and recorded a career-high 67 receptions for 703 receiving yards and a career-best five touchdowns. Also rushed four times for 10 yards and completed his lone pass attempt for a 51yard touchdown.
- Started in both Falcons playoff contests and caught seven passes for 125 yards.
- · Was inactive vs. Miami (10/15) due to injury.
- Posted a season-best 85 receiving yards on five catches in a win vs. Green Bay (9/17).
- Hauled in a season-high eight catches for 64 yards in a win vs. Tampa Bay (11/26). Recorded his fifth career touchdown pass on as many completions on a 51-yard completion.
- Set a postseason career-high with 75 receiving yards on four receptions in an NFC Wild Card Playoff win at Los Angeles (1/6).

2016 (15/15, 3/3 - ATLANTA)

- Started all 15 regular season contests he appeared in and posted 59 receptions for 653 yards and four touchdowns. Also had one rushing attempt for 5 yards.
- Started all three playoff games, including Super Bowl Ll vs.
 New England and caught 11 passes for 121 yards and two touchdowns. Also rushed once for 7 yards.
- Was inactive at L.A. Rams (12/11) due to injury..
- Hauled in five passes for 80 yards and one touchdown in his Falcons debut vs. Tampa Bay (9/11).
- Recorded season-highs with nine receptions for 84 yards and a touchdown vs. Green Bay (10/30).
- Hauled in five passes for 52 receiving yards and scored one touchdown in the NFC Championship Game victory vs. Green Bay (1/22).
- Caught two passes for 25 yards in Super Bowl LI vs. New England (2/5).

2015 (16/4, 1/0 - CINCINNATI)

- Played in all 16 regular-season games with four starts and recorded 33 receptions for 394 receiving yards. Also set career-highs with 10 rushing attempts for 71 yards and two touchdowns.
- Caught three passes for 17 receiving yards in an AFC Wild Card Playoff loss vs. Pittsburgh (1/9).
- Gained a season-best 84 receiving yards on four receptions in a win vs. Kansas City (10/4).
- Recorded a season-high five receptions for 69 receiving yards in a win vs. Seattle (10/11).
- Scored on his first career rushing touchdown on a 25-yard run in a win vs. Cleveland (11/5). Also recorded three receptions for 25 receiving yards in the game.
- Found the end zone on his second career rushing touchdown on a 6-yard rush and caught three passes for 29 yards at Denver (12/28).

2014 (16/13, 1/1 - CINCINNATI)

- Played in all 16 regular-season games with 13 starts and posted 56 receptions for 790 receiving yards and five touchdowns and rushed seven times for 51 yards. Also completed three pass attempts for 79 yards and a touchdown.
- Started at wide receiver in the Wild Card Playoff loss at Indianapolis (1/4) and caught three passes for 31 yards.
- Caught a career-long 76-yard touchdown pass in a win vs. Atlanta (9/14). Had a total of three receptions for 84 yards and one touchdown in the game.
- Hauled in five receptions for 44 yards and completed and threw his second career touchdown pass - an 18-yard strike - in a win vs. Tennessee (9/21).
- Hauled in a then career-high 120 receiving yards on a career-best 10 receptions and one touchdown in a tie vs. Carolina (10/12).
- Recorded a new career-high in receiving yards with 125 on five receptions in a win vs. Baltimore (10/26). Also recorded 27 rushing yards on two attempts in the game, giving him 152 all-purpose yards on the day and setting a career-best.

2013 (16/14, 1/1 - CINCINNATI)

- Played in all 16 regular-season games with 14 starts and finished the year with 47 receptions for 455 receiving yards and two touchdowns. Also accrued 16 yards rushing on four attempts and completed one pass for 25 yards.
- Recorded one reception for 13 yards in an AFC Wild Card Playoff loss vs. San Diego (1/5).
- Gained a season-best 68 receiving yards on four catches in a win vs. Green Bay (9/22).
- Caught a season-high six passes for 62 receiving yards at Miami (10/31).

2012 (9/3 - CINCINNATI)

- Appeared in nine contests with three starts, recording 16 receptions for 154 yards and four receiving touchdowns as a rookie. Also totaled 15 yards rushing on five attempts and completed one pass attempt for a 73-yard touchdown.
- · Was inactive for seven games.
- Threw 73-yard touchdown pass on his first career attempt in a win at Washington (9/23).
- Scored his first-career receiving touchdown on a 10-yard reception in a win vs. the N.Y. Giants (11/11). Finished the game with four receptions for 47 yards and the score.
- Caught five passes for 29 yards and a career-high two touchdowns in a win vs. Oakland (11/25).

COLLEGE

- Played at Rutgers for three years (2009-11), catching a Big East record 210 passes for 2,263 receiving yards and 12 touchdowns in 38 career games. Also passed for 207 yards with four touchdowns and rushed for 653 yards with nine touchdowns.
- Broke Larry Fitzgerald's Big East record of 92 receptions in a season with 115 receptions as a senior in 2011. Also set a Big East record with 16 receptions vs. Ohio University and tied for the second-most in conference history with 13 receptions vs. North Carolina and Army.

PERSONAL

- Attended South Brunswick High School where he played wide receiver, quarterback, safety and punted in three varsity seasons.
- · His parents are natives of Sierra Leone in West Africa.
- · Majored in labor studies at Rutgers.

MOHAMED SANU SR. **STATISTICS**

POS: WR HT: 6-2 WT: 210 LBS YEAR: 8TH ACQ: TR -19 COLLEGE: RUTGERS BORN: 8/22/89

REGULAR SEASON OFFENSIVE STATISTICS -

				F	RECEIVING	;				RUSHING		
Year	Team	G/S	NO	YDS	AVG	LG	TD	NO	YDS	AVG	LG	TD
2012	Bengals	9/3	16	154	9.6	34	4	5	15	3.0	7	0
2013	Bengals	16/14	47	455	9.7	32	2	4	16	4.0	9	0
2014	Bengals	16/13	56	790	14.1	76t	5	7	51	7.3	26	0
2015	Bengals	16/4	33	394	11.9	52	0	10	71	7.1	25t	2
2016	Falcons	15/15	59	653	11.1	59	4	1	5	5.0	5	0
2017	Falcons	15/15	67	703	10.5	25	5	4	10	2.5	4	0
2018	Falcons	16/16	66	838	12.7	44t	4	7	44	6.3	24	0
2019	Falcons	7/6	33	313	9.5	28	1	2	3	1.5	2	0
2019	Patriots	8/6	26	207	8.0	22	1	1	8	8.0	8	0
Totals	– 8 Years	118/92	403	4,507	11.2	76t	26	41	223	5.4	26	2

Additional Statistics: Career Passing: 7-of-8 Passing for 233 yards and 4 Touchdowns; Kick Returns: 1 Kickoff Return for 2 Yards at ARI (11/22/2015); Punt Returns: 1 Punt Return for 2 Yards vs. TEN (9/29/2019); 3 Punt Returns for 23 Yards, 1 Fair Catch at PHI (11/17/2019); 1 Punt Return Fair Catch vs. KC (12/15/2019); 1 Punt Return for 1 Yard, 1 Fair Catch at CIN (12/15/2019); 3 Punt Returns for 17 Yards, 1 Fair Catch vs. BUF (12/21/2019); 1 Punt Return for 7 Yards, 2 Fair Catches vs. MIA (12/29/2019).

POSTSEASON OFFENSIVE STATISTICS

				F	RECEIVING	;				RUSHING		
Year	Team	G/S	NO	YDS	AVG	LG	TD	NO	YDS	AVG	LG	TD
2013	Bengals	1/1	1	13	13.0	13	0	0	0	0	0	0
2014	Bengals	1/1	3	31	10.3	11	0	0	0	0	0	0
2015	Bengals	1/0	3	17	5.7	8	0	0	0	0	0	0
2016	Falcons	3/3	11	121	11.0	22	2	1	7	7.0	7	0
2017	Falcons	2/2	7	125	17.9	52	0	0	0	0	0	0
2019	Patriots	1/1	1	11	11.0	0	0	0	0	0	0	0
Totals	– 6 Years	9/8	26	318	12.3	52	0	1	7	7.0	7	0

Additional Statistics: Kick Returns: 1 Kickoff Return for 9 Yards vs. GB (1/22/2017). Punt Returns: 1 Punt Return for 23 Yards, 2 Fair Catches vs. Tennessee (1/4/20).



DANNY **SHELTON**

71| DEFENSIVE LINE

HT: 6-2 | WT: 345 | Born: 8/20/1993 | Exp. (NFL/Patriots): 5/2 GP/GS (Playoffs): 75/60 (3/2) | Acq: TR (CLE)-18 College: Washington | Hometown: Auburn, Wash.



CAREER TRANSACTIONS

Danny Shelton was signed by the New England Patriots as an unrestricted free agent on May 20, 2019 ... Originally drafted by Cleveland in the first round (12th overall) of the 2015 NFL Draft ... Acquired by New England from Cleveland along with a 2018 fifth-round draft selection (159th overall) in a trade in exchange for a 2019 third-round draft selection (3/15/18).

SEASONAL REVIEWS

2019 (16/14, 1/1)

- Started at defensive tackle and finished with one tackle while adding a sack, his first as a Patriot, for a 7-yard loss in the victory at Miami (9/15).
- Started and contributed defensively with six total tackles during the victory vs. N.Y. Jets (9/22).
- Made three tackles and added a sack for a 7-yard loss in a starting role during the win at Washington (10/6).
- Started at defensive tackle and made six tackles in the loss at Baltimore (11/3).
- Started and tied for the team-lead (Terrence Brooks) with seven tackles in the win at Philadelphia (11/17). Also forced a fumble while sacking Eagles QB Carson Wentz. The fumble was recovered by DL Lawrence Guy at the Philadelphia 22-yard line and led to a second-quarter field goal.
- Started at defensive tackle and registered six tackles in the win at Cincinnati (12/15). Combined with Ja'Whaun Bentley on a fourth-down stop in the second quarter that inside linebackers coach Jerod Mayo described as the turning point of the game and led to the game-tying field goal.
- Started at defensive tackle and made six tackles in the loss vs. Miami (12/29).
- Started at defensive tackle and finished second on the team with seven tackles in the AFC Wild Card loss vs. Tennessee (1/4).

2018 (13/1, 2/1)

- Played in 13 regular-season games with one start and finished with 21 tackles.
- Appeared in two postseason contests with one start. Made two tackles.
- Was inactive vs. Minnesota (12/2), at Miami (12/9), at Pittsburgh (12/16) and for the AFC Championship Game at Kansas City (1/21).
- Made his Patriots debut as a reserve defensive tackle and contributed with a season-high tying four tackles in the season-opening victory vs. Houston (9/9).

EXTRA POINTS

- Danny's given name is Danny Sailieupumoni Shelton. His middle name means, "search for the truth." His family calls him Saili, a shortened version of his middle name.
- Tied a season-high with four tackles as a reserve defensive lineman at Detroit (9/23).
- Made his first start as a Patriot at defensive tackle in place of an injured Malcom Brown and finished with three tackles in the victory vs. Kansas City (10/14).
- Contributed in a reserve role on the defensive line and made two tackles in the Super Bowl LIII victory vs. the Los Angeles Rams (2/3).

2017 (14/14 - CLEVELAND)

- Started all 14 games he appeared in and totaled 33 tackles and one pass defensed.
- Was inactive due to injury vs. Cincinnati (10/1) and vs. Green Bay (12/10).

2016 (16/16 - CLEVELAND)

- Started all 16 games and led all Browns defensive linemen with a career-high 59 tackles, while posting 1½ sacks.
- Named finalist for Polynesian Pro Football Player of the Year.
- Registered a career-high eight tackles at Tennessee (10/16). Also earned his first career sack.

2015 (16/15 - CLEVELAND)

- · Started 15 of 16 games as a rookie and made 36 tackles.
- · Made NFL debut at N.Y. Jets (9/13), notching two tackles.

COLLEGE

- Played in 53 career games at Washington and totaled 208 tackles and 11½ sacks.
- Was the only player in the nation in 2014 to earn first-team All-America honors and first-team Academic All-America honors.
- Started all 14 games as a senior and became the first Washington player to earn Academic All-American First-Team honors since 1991. Finished with 93 tackles, nine sacks and led the nation with five fumble recoveries.
- Named to Pac-12 All-Academic first team and All-Pac-12 honorable mention as a junior, starting in all 13 games.
 Totaled 59 tackles and two sacks on the season.
- Started all 13 games as a sophomore, totaling 45 tackles on the year. Was the recipient of Pac-12 All Academic first-

team honors and All-Pac-12 honorable mention.

- Played in all 13 games as a true freshman and posted 11 tackles on the year.
- Also threw shot put for the Washington track & field team in 2012 and 2013, placing ninth and 11th at the Pac-12 Championships, respectively.

PERSONAL

- · Family refers to him as Saili.
- Changed his jersey number from 71 to 55 after his rookie season to honor legendary Polynesian Junior Seau and his late brother Skeevie, who both wore 55.
- Danny and wife, Mara, have a son, Crue. Also have four registered emotional support dogs - Moni, Juicy, Mojo and Juju.
- · Brother, Kevin, played defensive end at Idaho from 2013-16.
- Traveled to Tahiti where he studied colonialism abroad during his junior and senior years at Washington.
- Attended Auburn High School in Auburn, Wash. Was a 4A all-state first-team selection as a senior in 2010 and a junior in 2009. Named both the South Puget Sound League 4A North's Offensive Lineman of the Year and Defensive

- Lineman of the Year twice. Also named First-team All-SPSL selection for offensive and defensive line as a sophomore, junior and senior.
- Also threw shot put for the track & field team and wrestled.
 Won the state 4A shot put championship as a senior.
- · Majored in anthropology at Washington.

DANNY SHELTON **STATISTICS**

POS: DL HT: 6-2 WT: 345 LBS YEAR: 5TH ACQ: TR (CLE)-18 COLLEGE: WASHINGTON BORN: 8/20/93

REGULAR SEASON DEFENSIVE STATISTICS

					TACKL	ES			IN	TERC	EPTIC	ONS			MISC	ELLAN	EOUS	;
Year	Team	G/S	TT	UT	Α	S	YDS	NO		AVG		TD	PD	FF	FR	YDS	TD	SPT
2015	Browns	16/15	36	19	17	0.0	0.0	0	0	0.0	0	0	0	0	0	0	0	0
2016	Browns	16/16	59	32	27	1.5	13.0	0	0	0.0	0	0	0	0	0	0	0	0
2017	Browns	14/14	33	20	13	0.0	0.0	0	0	0.0	0	0	1	0	0	0	0	0
2018	Patriots	13/1	21	10	11	0.0	0.0	0	0	0.0	0	0	0	0	0	0	0	0
2019	Patriots	16/14	59	25	29	3.0	24.0	0	0	0.0	0	0	0	1	0	0	0	0
Totals	– 5 Years	75/60	208	112	97	4.5	37.0	0	0	0.0	0	0	1	1	0	0	0	0

POSTSEASON DEFENSIVE STATISTICS

				7	'ACKL	ES			IN	TERC	EPTI (ONS			MISC	ELLAN	EOUS	5
Year	Team	G/S	TT	UT	Α	S	YDS	NO	YDS	AVG	LG	TD	PD	FF	FR	YDS	TD	SPT
2018	Patriots	2/1	2	2	0	0.0	0.0	0	0	0.0	0	0	0	0	0	0	0	0
2019	Patriots	1/1	7	5	2	0.0	0.0	0	0	0.0	0	0	0	0	0	0	0	0
Totals -	– 2 Years	3/2	9	7	2	0.0	0.0	0	0	0.0	0	0	0	0	0	0	0	0



JOHN **SIMON**

🤝 **55** | Defensive end

HT: 6-2 | WT: 260 | Born: 10/14/1990 | Exp. (NFL/Patriots): 7/2

GP/GS (Playoffs): 81/36 (5/2) | **Acq:** FA-18

College: Ohio State | Hometown: Youngstown, Ohio



CAREER TRANSACTIONS

John Simon was signed by the New England Patriots as a free agent on Sept. 26, 2018 ... Originally drafted by Baltimore in the fourth round (129th overall) of the 2013 NFL Draft ... Released by Baltimore (8/30/14) ... Signed by Baltimore to the practice squad (8/31/14) ... Signed by Houston to the 53-man roster from the Baltimore practice squad (10/7/14) ... Signed by Indianapolis as an unrestricted free agent from Houston (3/10/17) ... Released by Indianapolis (9/1/18).

SEASONAL REVIEWS

2019 (16/12, 1/1)

- Started along the defensive line and contributed with two tackles and a pass defensed in the season-opening victory vs. Pittsburgh (9/8).
- Contributed in a reserve role on defense and finished with one tackle while adding a sack and a pass defensed in the victory at Miami (9/15).
- Started and made five tackles in the victory vs. N.Y. Jets (9/22).
- Started and contributed with five tackles, a pass defensed and a sack of QB Josh Allen for a 5-yard loss in the win at Buffalo (9/29).
- Started and contributed with two tackles, a pass defensed and an interception in the first quarter of the win vs. N.Y. Giants (10/10). His interception marked the second of his career when he picked off a first quarter throw by QB Daniel Jones.
- Played as a key reserve, recording three tackles, one sack, one forced fumble and one quarterback hit in the win at N.Y. Jets (10/21).
- Started and recorded five tackles in the loss at Houston (12/1).
- Registered three tackles with one sack in the win vs. Buffalo (12/21).
- Started along the defensive line and registered five tackles in the AFC Wild Card loss vs. Tennessee (1/4).

2018 (11/2, 3/1)

- Went to training camp with Indianapolis but was released prior to the start of the regular season.
- Appeared in 11 regular-season games with two starts on the defensive line, and finished with 17 total tackles and two sacks for a combined loss of 18 yards after joining the Patriots in late September.
- Contributed in all three postseason contests, making one start, and finished with four tackles and a half-sack of QB Patrick Mahomes in the AFC Championship victory at Kansas City (1/20).

- Made his first appearance as a Patriot after being signed earlier in the week and contributed on defense with five total tackles and recorded a 10-yard sack of QB Ryan Tannehill in the fourth quarter of the win vs. Miami (9/30).
- Made his first start as a Patriot after missing two games due to injury and contributed with two tackles during the victory at Buffalo (10/29).
- Contributed in a reserve role on defense, making one tackle and adding a fourth-quarter sack of QB Ryan Tannehill for an 8-yard loss at Miami (12/9).
- Made two tackles in a reserve role on defense in the AFC Divisional Playoff win vs. L.A. Chargers (1/13).
- Contributed in a reserve role on defense and added one pass defense in the Super Bowl LIII victory vs. the L.A. Rams (2/3).

2017 (9/9 - INDIANAPOLIS)

- Started nine games for the Colts, recording 27 tackles, three sacks and one interception returned for a touchdown.
- · Placed on injured reserve on Dec. 5.
- Made the start at defensive end vs. Arizona (9/17) and recorded five tackles and one sack.
- Notched one sack for the second consecutive game in the win vs. Cleveland (9/24).
- Recorded one sack, a season-high 11 total tackles and returned an interception for a touchdown at Tennessee (10/16)

2016 (11/5, 0/0 - HOUSTON)

- Played in 11 games, notching a career-high 51 tackles, two passes defensed, 3½ sacks and four tackles for loss.
- · Was inactive for both postseason contests.
- Started at defensive end vs. Chicago (9/11) and made six tackles and one sack.
- Recorded 1½ sacks and six total tackles in the win vs. Kansas City (9/18).
- Notched a season-high nine tackles vs. Indianapolis
- · Made eight tackles in the win vs. Detroit (10/30).
- Started at Jacksonville (11/13) and made one sack, six tackles and two tackles for loss.

2015 (16/8, 1/0 - HOUSTON)

 Played in all 16 games for the only time in his career, recording 49 tackles and a career-high five sacks. Also played a major role on special teams, recording seven tackles and one fumble recovery.

- Appeared in the first postseason contest of his career vs.
 Kansas City (1/9) and made eight tackles.
- Started at defensive end and recorded four tackles vs. Kansas City (9/13).
- Made six tackles and one sack in a reserve role at Miami (10/25).
- Matched his season-high with six tackles vs. Tennessee (11/1).
- · Recorded two tackles and one sack at Indianapolis (12/20).

2014 (11/0 - HOUSTON)

- Began the season on Baltimore's practice squad before being signed by Houston and appeared in 11 games, recording nine tackles, one pass defensed and 1.5 sacks. Also added six special teams tackles.
- Notched one sack and two tackles in his season debut vs. Indianapolis (10/9).
- · Added one tackle and a half-sack vs. Philadelphia (11/2).
- Made a season-high three tackles vs. Tennessee (11/30).

2013 (7/0 - BALTIMORE)

- Appeared in seven games in a special teams role and made four special teams tackles.
- Made his NFL debut vs. Cleveland (9/15) and recorded a special teams tackle.
- Ended his rookie season vs. New England (12/22) and made a special teams tackle.

COLLEGE

- Played in 50 career games with 37 starts at Ohio State, totaling 154 tackles. 20½ sacks and 10 passes defensed.
- Named the Big Ten Defensive Player of the Year in 2012 following his senior season.
- Became just the eighth player in school history to be named a two-time captain.

PERSONAL

- Played at Cardinal Mooney High School and was a twotime all-state honoree.
- Northeast Ohio's defensive player of the year after a senior season where he notched 148 tackles, 11 sacks and three forced fumbles
- Helped lead Cardinal Mooney to three state title games and a regional semifinals appearance.
- · Married to wife, Brittany, and has two sons.

JOHN SIMON STATISTICS

POS: DE HT: 6-2 WT: 260 LBS YEAR: 7TH ACQ: FA-18 COLLEGE: OHIO STATE BORN: 10/14/90

REGULAR SEASON DEFENSIVE STATISTICS

				T.	ACKI	.ES		INTERCEPTIONS						MISCELLANEOUS					
Year	Team	G/S	TT	UT	Α	S	YDS	NO	YDS	AVG	LG	TD	PD	FF	FR	YDS	TD	SPT	
2013	Ravens	7/0	0	0	0	0.0	0.0	0	0	0.0	0	0	0	0	0	0	0	4	
2014	Texans	11/0	9	4	5	1.5	5.0	0	0	0.0	0	0	1	0	0	0	0	3	
2015	Texans	16/8	49	36	13	5.0	28.0	0	0	0.0	0	0	0	0	1	0	0	3	
2016	Texans	11/5	51	32	19	3.5	19.0	0	0	0.0	0	0	2	1	0	0	0	0	
2017	Colts	9/9	42	27	15	3.0	15.0	1	26	26.0	26t	1	1	0	0	0	0	1	
2018	Patriots	11/2	17	8	9	2.0	18.0	0	0	0.0	0	0	0	0	0	0	0	0	
2019	Patriots	16/12	43	27	16	4.0	24.0	1	6	6.0	6	0	3	1	0	0	0	0	
Totals -	– 7 Years	81/36	211	134	77	19.0	109.0	2	32	16.0	26t	1	7	2	1	0	0	11	

POSTSEASON DEFENSIVE STATISTICS

				T	4CKL	ES			II	NTERC	NS		MISCELLANEOUS							
Year	Team	G/S	TT	UT	Α	S	YDS	NO	YDS	AVG	LG	TD	PD	FF	FR	YDS	TD	SPT		
2015	Texans	1/0	8	5	3	0.0	0.0	0	0	0.0	0	0	0	0	0	0	0	0		
2018	Patriots	3/1	4	1	3	0.5	1.5	0	0	0.0	0	0	1	0	0	0	0	0		
2019	Patriots	1/1	5	4	1	0.0	0.0	0	0	0.0	0	0	0	0	0	0	0	0		
Totals -	- 3 Years	5/2	17	10	7	0.5	15	0	0	0.0	0	0	1	0	0	0	0	0		



MATTHEW **SLATER**



HT: 6-0 | WT: 205 | Born: 9/9/1985 | Exp. (NFL/Patriots): 12/12 GP/GS (Playoffs): 173/3 (24/1) | Acq: D5-08 (153rd) College: UCLA | Hometown: Anaheim, Calif.





CAREER TRANSACTIONS

Matthew Slater was re-signed by New England as an unrestricted free agent on March 21, 2018 ... Originally drafted by the New England Patriots in the fifth round (153rd overall) of the 2008 NFL Draft.

CAREER HIGHLIGHTS

- Named to his eighth career Pro Bowl as a special teams player in 2019, surpassing Steve Tasker (1987, 90-95) for the most special teams Pro Bowl honors in NFL history.
- Named to seven straight Pro Bowls from 2011 to 2017 as a special teams player.
- Named to the Associated Press All-Pro: First Team for the second time in his career in 2019. His first selection came in 2016. Also earned Associated Press All-Pro: Second Team honors in 2017.
- Named AFC Special Teams Player of the Week for his performance in Week 12 of the 2019 season, when he recorded his first career punt block.
- · Elected special teams captain by teammates from 2011-19.
- Has played wide receiver, safety and a major role on special teams in his 11 NFL seasons.
- Led the team in special teams tackles three straight seasons: 21 in 2010, 17 in 2011, 20 in 2012. Missed four games due to injury in 2013 and still finished second on the team with 14 special teams tackles, just one behind the team leader. Again led the team with 14 special teams tackles in 2014 and 17 in 2015. Has led the team in this category in five of his first 10 seasons.
- Has finished with double-digit special teams tackles in eight of his 11 total seasons in the NFL.
- Moved past Larry Izzo (17) to became the Patriots all-time leader in postseason special teams tackles with 20 after finishing with two tackles in the Divisional Playoff victory vs. the Los Angeles Chargers (1/13).

SEASONAL REVIEWS 2019 (16/0, 1/0)

2013 (10/0, 1/0)

- Elected special teams captain by his teammates for the ninth consecutive season.
- Named to his eighth career Pro Bowl as a special teams player and surpassed Steve Tasker (1987, 90-95) for the most special teams Pro Bowl honors in NFL history.
- Named Associated Press All-Pro: First Team for the second time in his career.
- Selected as a member of the PFWA All-NFL and All-AFC teams for his role on special teams.
- Contributed mostly on special teams with two special teams tackles while also seeing four snaps offensively in a

EXTRA POINTS

- Matthew has been active in various children's ministry programs at his hometown church and he hopes to pursue seminary study in his post-football career.
- Matthew and his father, Jackie Slater, who enjoyed a 20-year career as an offensive tackle with the Rams organization, share a unique bond as father and son as well as two accomplished NFL players.

VIDEO FEATURES

 Matthew and his father, Jackie Slater, found themselves at odds prior to the Super Bowl LIII matchup between Matthew's Patriots and Jackie's Rams in this exclusive feature.

blocking role during goal-line situations in the win at Miami (9/15).

- Contributed mostly on special teams during the win vs.
 N.Y. Jets (9/22) including downing a fourth-quarter punt on the 1-vard line.
- Scored his first career touchdown when he returned a blocked punt by DB J.C. Jackson 11 yards for a touchdown in the victory at Buffalo (9/29). Also added a special teams tackle.
- Played as a key special teams contributor, making one special teams tackle and recovering a fumble in the win at N.Y. Jets (10/21).
- Contributed on special teams and recorded one special teams tackle in the victory vs. Cleveland (10/27).
- Contributed on special teams in the loss at Baltimore (11/3).
- Contributed on special teams in the win at Philadelphia (11/17). Also played one snap on offense during a kneeldown at the end of the first half and one snap on defense during the Eagles final Hail Mary attempt at the end of regulation.
- Played on special teams and blocked his first career punt that was recovered by DB Nate Ebner at the Dallas 12-yard line to help set up the Patriots only touchdown in the win vs. Dallas (11/24). Named AFC Special Teams Player of the Week for his performance in the game. His Player of the Week honor marked the first of his career.
- Contributed on special teams in the loss at Houston (12/1).
- Made a season-high two special teams tackles in the loss vs. Kansas City (12/8).
- Made one special teams tackle in the win at Cincinnati (12/15). Also used his speed at the gunner position to influence a muffed punt in the second quarter that was recovered by Justin Bethel and set up a Patriots field goal.

SPECIAL TEAMS LEADER

Matthew Slater became the Patriots all-time leader in postseason special teams tackles after finishing with two tackles in the 2018 Divisional Playoff vs. the Los Angeles Chargers (01/13/19).

PATRIOTS ALL-TIME LEADING POSTSEASON SPECIAL TEAMS TACKLERS

Player	Special Teams Tackles
Matthew Slater	21
Larry Izzo	17
Eric Alexander	13
Matt Chatham	13
Je'Rod Cherry	12

 Provided key contributions on special teams and made one special teams tackle in the AFC Wild Card loss vs. Tennessee (1/4).

2018 (16/0, 3/0)

- Elected special teams captain by his teammates for the eighth consecutive season.
- Played in all 16 regular-season games as prominent member across special teams units and finished with eleven tackles
- Appeared in all three postseason contests and notched three special teams tackles.
- Contributed on special teams with one special teams tackle in the season-opening victory vs. Houston (9/9), one special teams tackle at Jacksonville (9/16) and one at Detroit (9/23).
- Contributed mostly on special teams while also appearing on offense during the final kneel-downs of the victory at Buffalo (10/29).
- Appeared on offense during a goal line situation but contributed mostly on special teams where he finished with two special teams tackles in the win vs. Green Bay (11/4).
- Contributed on special teams with two special teams tackles in the win vs. Buffalo (12/23). Also had a partially-blocked punt late in the fourth quarter.
- Made two special teams tackles, becoming the Patriots all-time leader in postseason special teams tackles, during the victory vs. L.A. Chargers in the AFC Divisional Playoff (1/13).
- Made one tackle on special teams in the Super Bowl LIII victory vs. the Los Angeles Rams (2/3) and also downed a third quarter punt on the Rams' 2-yard line. Was a key special teams contributor in a game that featured 14 total punts, as field position became an integral part of the

PRO BOWLS A FAMILY AFFAIR

Matthew Slater was voted to his seventh straight Pro Bowl in 2017. His father, Jackie Slater, went to seven Pro Bowls. The Slater family's 15 combined Pro Bowls are the second most among father-son contingents to have been voted to at least one Pro Bowl each.

MOST FATHER AND SON PRO BOWL SELECTIONS

Players	Pro Bowls
Archie (2), Peyton (14) and Eli Manning (3)	19
Jackie (7) and Matthew Slater (8)	15

lowest scoring Super Bowl of all-time in the Patriots 13-3 victory.

2017 (9/0, 3/0)

- Elected special teams captain by his teammates for the seventh consecutive season.
- Was voted to the Pro Bowl as a special teamer for the seventh straight year, matching Steve Tasker (1987, 90-95) for most special teams Pro Bowl honors in NFL history. Became the only special teamer to earn seven consecutive Pro Bowl honors.
- Named to the Associated Press All-Pro: Second Team and the Pro Football Writers Association All-AFC Team as a special teamer.
- Played in nine regular-season games as a reserve, appearing mostly on special teams and made seven tackles.
- Appeared in all three playoff contests as a reserve and posted two special teams tackles.
- · Was inactive for seven games due to injury.
- Made his first appearance of the season after returning from injury and contributed on special teams in the victory at Tampa Bay (10/5).
- Contributed on special teams with two tackles in the win at Denver (11/12).
- Appeared on offense for the final kneel downs of the game and contributed on special teams with a special teams tackle in the Divisional Playoff victory vs. Tennessee (1/13).
- Contributed on special teams with tackle in the AFC Championship victory vs. Jacksonville (1/21).

2016 (13/0, 3/0)

- Elected special teams captain by his teammates for the sixth consecutive season.
- Was voted to the Pro Bowl for the sixth straight year as a special teamer and named to the Associated Press All Pro: First Team for the first time in his career.
- Played in 13 regular-season games, mainly on special teams and made six tackles. Had one rushing attempt for five yards and returned three kickoffs for 52 yards.
- Appeared in all three playoff games and made two special teams tackles
- · Was inactive due to injury in the win at N.Y. Jets (11/27), vs.

HALL OF FAME FATHER

Matthew Slater is one of 10 sons of Hall of Fame members to be drafted in NFL history.

HALL OF FAME FATHERS WITH SONS DRAFTED IN THE NFL
Jackie Slater (class of 2001) – son, Matthew Slater (NE)

Bobby Bell (class of 1983) - son, Bobby Bell (NYJ)

Tony Dorsett (class of 1994) - son, Anthony Dorsett (HOU)

Bob Griese (class of 1990) – son, Brian Griese (DEN)

Russ Grimm (class of 2010) - son, Cody Grimm (TB)

Howie Long (class of 2000) - son, Chris Long (STL)

son, Kyle Long (CHI)

Bruce Matthews (class of 2007) – son, Jake Matthews (ATL)
Don Shula (class of 1997) – son, Mike Shula (TB)
Kellen Winslow (class of 1995) – son, Kellen Winslow (CLE)

2019 NFW FNGI AND PATRIOTS | PATRIOTS COM

Los Angeles (12/4) and vs. N.Y. Jets (12/24).

- Registered a season-high two special teams tackles vs. Buffalo (10/2).
- Recorded the second rushing attempt of his career and his first since 2009 on a five-yard run in the win at Cleveland (10/9).
- Totaled two special teams tackles in the Divisional Playoff win vs. Houston (1/14).
- Was a key contributor on special teams during the team's victory over Atlanta in Super Bowl LI (2/5).

2015 (16/0, 2/0)

- Elected special teams captain by his teammates for the fifth consecutive season.
- Was voted to the Pro Bowl for the fifth straight year as a special teamer.
- Played primarily on special teams in all 16 regular-season games and led the Patriots with 17 special teams tackles.
- Played in both playoff contests and made one special teams tackle.
- Continued to see limited action on offense while contributing heavily on special teams. Also posted one defensive tackle on a fake punt in the win vs. Jacksonville (9/27).
- Saw limited action on offense and recorded a season-high four special teams tackles in the win vs. Washington (11/8).
- Contributed on special teams and recorded two special teams tackles in the win at N.Y. Giants (11/15).
- Contributed on special teams, recording one special teams tackle in the AFC Championship at Denver (1/24).

2014 (16/0, 3/0)

- Elected special teams captain by his teammates for the fourth consecutive season.
- Was voted to the Pro Bowl for the fourth straight year as a special teamer.
- Elected to the Pro Football Writer's Association All-NFL Team.
- Played primarily on special teams in all 16 regular-season games and led the Patriots with 14 special teams tackles.
 Also returned two kickoffs for 44 yards.
- Played in all three playoff games and made two special teams tackles.
- Led the team with three special teams stops in the win vs.
 Oakland (9/21), including a tackle on PR T.J. Carrie for a 1-yard loss on a punt return. Also returned his first kickoff of the season for 26 yards.
- Led the team with three special teams tackles at Kansas City (9/29), helping to limit PR Frankie Hammond to 3 yards on two returns.
- Made two solo special teams tackles in the win vs. Cincinnati (10/5), bringing his career total to 100 tackles on special teams.
- Led the team with two special teams tackles in the win at N.Y. Jets (12/21).
- Recorded one special teams tackle in the Super Bowl XLIX win vs. Seattle (2/1). Was also on the field for the final two kneel down plays.

HONORS & AWARDS

2019: Team Captain, Pro Bowl, Associated Press All-Pro: First Team, PFWA All-NFL Team, PFWA All-AFC Team, AFC Special Teams Player of the Week (Week 12)

2018: Team Captain

2017: Team Captain, Pro Bowl, Associated Press All-Pro: Second Team, PFWA All-AFC Team

2016: Team Captain, Bart Starr Award Winner, Pro Bowl, Associated Press All-Pro: First Team, PFWA All-NFL Team, PFWA All-AFC Team

2015: Team Captain, Pro Bowl

2014: Team Captain, Pro Bowl, Pro Football Writer's Association All-NFL Team

2013: Team Captain, Pro Bowl, Pro Football Writer's Association All-NFL Team

2012: Team Captain, Pro Bowl

2011: Team Captain, Pro Bowl

2013 (12/0, 2/1)

- Elected special teams captain by his teammates for the third consecutive season.
- Elected to the Pro Bowl for the third straight year as a special teamer.
- Played in 12 regular-season games and finished second on the team with 14 special teams tackles. Also returned two kickoffs for 10 yards.
- Played in both playoff contests and made one start at wide receiver vs. Indianapolis in the Divisional Playoff (1/11). Led the team with three special teams tackles.
- Was inactive due to injury vs. Tampa Bay (9/22), at Atlanta (9/29), at Cincinnati (10/6) and vs. New Orleans (10/13).
- Returned to action at N.Y. Jets (10/20) after missing four games with an injury and made one special teams tackle.
- Made his first career postseason start at wide receiver vs. Indianapolis (1/11) and notched two special teams tackles.

2012 (16/0, 2/0)

- Elected special teams captain by his teammates for the second consecutive season.
- Elected to his second straight Pro Bowl as a special teams player.
- Played in all 16 regular-season games and both playoff games and led the team with 20 special teams tackles.
 Also compiled two kickoff returns for 39 yards in the regular season and one kickoff return for 19 yards in the playoffs
- Made three special teams tackles in the win at Miami (12/2), including one on the Dolphins' first drive when Miami muffed a punt and Slater made the stop deep in the Dolphins territory.

2011 (16/3, 3/0)

- Elected special teams captain by his teammates for the first time.
- Earned his first career Pro Bowl invitation as a special teams player.
- Appeared in all 16 regular-season games and made three

- starts on defense at safety. Finished with 10 tackles, a team-high 17 special teams tackles, one forced fumble and registered one reception for 46 yards on offense.
- Appeared in all three postseason games, primarily on special teams and made one tackle.
- Recorded his first NFL reception, a 46-yard pass from Tom Brady in the first quarter at Miami (9/12). Also made one special teams tackle and returned a kickoff 22 yards.
- Made his first career start vs. Indianapolis (12/4), opening the game at safety and making seven tackles and forcing a fumble that the Patriots recovered, leading to a touchdown in the win.
- Also started at safety at Washington (12/11) and at Denver (12/18).

2010 (15/0, 1/0)

- Played in 15 regular-season games and the playoff game and finished the season with a career-high and team-leading 21 tackles on special teams.
- Saw time at wide receiver as well as on special teams (two tackles) against the Bills (9/26).
- Recorded a season-high four special teams tackles against vs. N.Y. Jets (12/6).

2009 (14/0, 1/0)

- Played in 14 regular-season games and finished with 11 kickoff returns for 269 yards, seven special teams tackles and one rushing attempt for 6 yards.
- Played in a reserve role at wide receiver and on special teams coverage units in the postseason game vs. Baltimore (1/10). Had two kickoff returns for 46 yards and one special teams tackle.
- Was inactive for the first two games due to an injury suffered during the preseason.
- Majority of his playing time was on special teams as a kickoff returner and on the kickoff coverage, punt and punt coverage teams.
- Had his first NFL offensive touch at Buffalo (12/20) with a 6-yard gain on an end around in the second quarter.
- Had a career-high 35-yard kickoff return in the regular-season finale at Houston (1/3).

2008 (14/0)

- Played in 14 games and was inactive for two contests, while finishing second on the team with 13 special teams tackles as a rookie.
- · Made his NFL debut vs. Kansas City (9/7).
- Led the team in special teams tackles once at Seattle (12/7) and tied for the team lead in special teams tackles twice vs. Kansas City (9/7) and at Oakland (9/14).

- Made one special teams tackle and had one kickoff return for 28 yards vs. Denver (10/20).
- Led the team with three special teams tackles, including two solo stops at Seattle (12/7).
- Tied for the team lead with two special teams tackles at Oakland (12/14).
- Saw action at wide receiver, safety and on special teams coverage and return units vs. Arizona (12/21).

COLLEGE

- Played at UCLA for four seasons from 2004-07 after redshirting in 2003.
- In 2007, was named to the first-team All-Pacific-10 conference team as a kick returner and named to Sl.com's All-America Team as a kick returner.
- Slater's three touchdowns in 2007 set new UCLA and Pac-10 records for kickoff return touchdowns in a season and a career
- He tied for the national lead with three touchdowns on kickoff returns in 2007.
- His average of 29.0 is the highest in UCLA history among players with at least 20 kickoff returns in a season.
- He appeared in all 13 games as a junior in 2006 and excelled on kick coverage.
- As a reserve wide receiver in 2005, he saw action in two games.

PERSONAL

- Matthew Wilson Slater was born the son of Jackie and Annie Slater on Sept. 9, 1985.
- Lettered in football for two seasons at Servite High School in Anaheim, Calif.
- As a senior, he caught 39 passes for 707 yards and five touchdowns.
- A standout performer in track, finishing second (tied) at the CIF State meet in the 100m (10.67) and fourth in the 200m (21.39)
- His father is a former Los Angeles Ram and NFL Hall of Fame offensive lineman.
- · Has one brother, David.
- Enjoys participating in children's ministries with his church in his spare time.
- Was an honor roll student at UCLA and majored in political
 science.
- Matthew and his wife, Shahrzad, have two sons, Jeremiah and Noah, and a daughter, Hannah.

MATTHEW SLATER **STATISTICS**

POS: WR HT: 6-0 WT: 205 LBS YEAR: 12TH ACQ: D5-08 (153RD) COLLEGE: UCLA BORN: 9/9/85

REGULAR SEASON OFFENSIVE STATISTICS

				R	ECEIVII	IG			KIC	K RETU	RNS	SPECIAL TEAMS TACKLES		
Year	Team	G/S	NO	YDS	AVG	LG	TD	NO	YDS	AVG	LG	TD	NO	
2008	Patriots	14/0	0	0	0.0	0	0	11	155	14.1	31	0	13	
2009	Patriots	14/0	0	0	0.0	0	0	11	269	24.5	35	0	7	
2010	Patriots	15/0	0	0	0.0	0	0	0	0	0.0	0	0	21	
2011	Patriots	16/3	1	46	46.0	46	0	4	68	17.0	22	0	17	
2012	Patriots	16/0	0	0	0.0	0	0	2	39	19.5	20	0	20	
2013	Patriots	12/0	0	0	0.0	0	0	2	10	5.0	10	0	14	
2014	Patriots	16/0	0	0	0.0	0	0	2	44	22.0	26	0	14	
2015	Patriots	16/0	0	0	0.0	0	0	0	0	0.0	0	0	17	
2016	Patriots	13/0	0	0	0.0	0	0	3	52	17.0	15	0	6	
2017	Patriots	9/0	0	0	0.0	0	0	0	0	0.0	0	0	7	
2018	Patriots	16/0	0	0	0.0	0	0	0	0	0.0	0	0	11	
2019	Patriots	16/0	0	0	0.0	0	0	0	0	0.0	0	0	8	
Totals -	-12 Years	173/3	1	46	46.0	46	0	35	637	18.2	35	0	155	

Additional Statistics: 11 Defensive Tackles: 1 Forced Fumble vs. Indianapolis (12/4/11). Rushes: 2 for 11 yards. 1 Return Touchdown on Blocked Punt at Buffalo (9/29/19). 1 Fumble Recovery at N.Y. Jets (10/23/19); 1 Blocked Punt vs. DAL (11/24/19).

POSTSEASON OFFENSIVE STATISTICS -

				R	ECEIVII	IG			KIC	K RETUR	NS	SPECIAL TEAMS TACKLES		
Year	Team	G/S	NO	YDS	AVG	LG	TD	NO	YDS	AVG	LG	TD	NO	
2009	Patriots	1/0	0	0	0.0	0	0	2	46	23.0	26	0	1	
2010	Patriots	1/0	0	0	0.0	0	0	0	0	0.0	0	0	1	
2011	Patriots	3/0	0	0	0.0	0	0	0	0	0.0	0	0	4	
2012	Patriots	2/0	0	0	0.0	0	0	0	1	19.0	19	0	1	
2013	Patriots	2/1	0	0	0.0	0	0	0	0	0.0	0	0	3	
2014	Patriots	3/0	0	0	0.0	0	0	0	0	0.0	0	0	2	
2015	Patriots	2/0	0	0	0.0	0	0	0	0	0.0	0	0	1	
2016	Patriots	3/0	0	0	0.0	0	0	0	0	0.0	0	0	2	
2017	Patriots	3/0	0	0	0.0	0	0	0	0	0.0	0	0	2	
2018	Patriots	3/0	0	0	0.0	0	0	0	0	0.0	0	0	3	
2019	Patriots	1/0	0	0	0.0	0	0	0	0	0.0	0	0	1	
Totals -	-11 Years	24/1	0	0	0.0	0	0	3	65	21.7	26	0	21	



JARRETT **STIDHAM**

🦈 **4** | QUARTERBACK

HT: 6-3 | WT: 215 | Born: 8/8/1996 | Exp. (NFL/Patriots): Rookie

GP/GS (Playoffs): 3/0 (0/0) | **Acq:** D4b-19 (133rd) **College:** Auburn | **Hometown:** Stephenville, Texas

PRONOUNCED STID-um CAREER TRANSACTIONS

Jarrett Stidham was drafted by the New England Patriots in the fourth round (133rd overall) of the 2019 NFL Draft.

SEASONAL REVIEWS

2019 (3/0, 0/0)

- Made his NFL debut late in the victory vs. the N.Y. Jets (9/22) and completed 2-of-3 passes for 14 yards and an interception.
- Appeared for the final offensive series of the win at Washington (10/6) and attempted one pass.

COLLEGE

- Career totals at Auburn: 470-739 (63.6) for 5,952 yards passing, 36 touchdowns and 11 interceptions.
- Posted five 300-yard passing games at Auburn and 17 200-yard passing games.
- Holds the Auburn record with 162 pass attempts without an interception.
- · Team captain as a senior.
- Was a student at McLennan Community College during the fall of 2016
- Played the 2015 season at Baylor, where he was 75-109 passing for 1,265 yards and 12 TD as a true freshman.

PERSONAL

- Registered career passing totals of 6,516 yards and 80 TD; career rushing of 1,790 yards and 29 scores at Stephenville (Texas) High School.
- Earned all-district honors in basketball and also ran track.
- Received his bachelor's degree from the College of Liberal Arts

NOTES

The Patriots drafted QB Jarrett Stidham in the fourth-round
of the draft out of Auburn. He is the 46th quarterback to
be drafted by the Patriots and the 11th quarterback to be
drafted by Bill Belichick with New England.

JARRETT STIDHAM **STATISTICS**

POS: QB HT: 6-3 WT: 215 LBS YEAR: ROOKIE ACQ: D4b-19 (133RD) COLLEGE: AUBURN BORN: 8/8/96

REGULAR SEASON STATISTICS

					PAS.	SING				RUSI	HING	
Year	Team	GP/GS	CMP	ATT	TD	YDS	INT	LG	ATT	YDS	TD	LG
2019	Patriots	3/0	2	4	0	14	1	0	2	-2	0	-1
Totals:	1 Year	3/0	2	4	0	14	1	0	2	-2	0	-1
POSTS	SEASON S	TATISTICS	·									
					PAS.	SING				RUSI	HING	
Year	Team	GP/GS	CMP	ATT	TD	YDS	INT	LG	ATT	YDS	TD	LG
2019	Patriots	0/0	0	0	0	0	0	0	0	0	0	0
Totals:	1 Year	0/0	0	0	0	0	0	0	0	0	0	0



JOE **THUNEY**62 | OFFENSIVE LINE

HT: 6-5 + WT: 308 + Born: 11/18/1992 + Exp. (NFL/Patriots): 4/4

GP/GS (Playoffs): 64/64 (10/10) | **Acq:** D3a-16 (78th)

College: North Carolina State | Hometown: Centerville, Ohio

SUPER BOWLS: 16, 18

PRONOUNCED TOO-nee

CAREER TRANSACTIONS

Joe Thuney was drafted by the New England Patriots in the third round (78th overall) of the 2016 NFL Draft.

CAREER HIGHLIGHTS

- Became the first player in NFL history to start in the Super Bowl in each of his first three seasons in the NFL, starting at left quard in Super Bowls LI, LII and LIII.
- Named a member of the Associated Press All-Pro Second Team for his performance in 2019.
- Starter at left guard in every game over the past four seasons for an offense that finished in the top-10 in total offense three consecutive seasons (2018-fifth; 2017-first, 2016-fourth).

SEASONAL REVIEWS

2019 (16/16, 1/1)

- · Named Associated Press All-Pro Second Team.
- Started at left guard but switched over to right tackle for the first time in his career following an injury to Marcus Cannon in the season-opening victory vs. Pittsburgh (9/8).
- · Started at left guard in each of the next 15 games.
- Started at left guard in the AFC Wild Card loss vs. Tennessee (1/4). The start marked Thuney's 10th career postseason start.

2018 (16/16, 3/3)

- Started at left guard in all 16 regular season games and played every offensive play.
- Started at left guard in all three postseason contests, including the Super Bowl LIII victory vs. the Los Angeles Rams (2/3).

2017 (16/16, 3/3)

- Started at left guard in all 16 games of the regular season as part of an offense that led the NFL in total offense and passing yards and finished second in scoring.
- Started at left guard in all three postseason contests, including Super Bowl LII vs. Philadelphia (2/4).

2016 (16/16, 3/3)

- Earned a starting position along the offensive line coming out of training camp and started all 16 regular-season games at left quard.
- Started at left guard for all three playoff contests, including Super Bowl Ll vs. Atlanta (2/5).
- Made his first career start and NFL debut at left guard in the win at Arizona (9/11).

HONORS & AWARDS

2019: Associated Press All-Pro: Second Team

VIDEO FEATURES

Get to know Joe off the field in this episode of "Tilted."

COLLEGE

- Played in 41 career games along the offensive line at North Carolina State.
- Named a first-team All-American by USA Today, the first Wolfpack offensive lineman to earn All-America honors since Outland Trophy winner Jim Ritcher in 1979. Also a first-team All-ACC performer on the media team, he was the first Wolfpack offensive lineman to earn that honor since 2003.
- Started games at four of the five positions on the offensive line: left tackle, left guard, right guard and right tackle.
- Earned Academic All-ACC honors and named to the 2014-15 Academic Honor Roll.
- Did not allow a sack in 589 snaps during 2015 ACC play from his left tackle spot.

PERSONAL

- Was a member of two D4 state championship teams at Archbishop Alter (Ohio) High School.
- Voted Greater Catholic League Lineman of the Year as a senior in 2010.
- Also played basketball, where he started for two years and led his conference in rebounding as a junior.
- · Served as president of his senior class in high school.
- Earned his degree from NC State prior to his junior campaign in 2014.



KYLE **VAN NOY**



HT: 6-3 | WT: 250 | Born: 3/26/1991 | Exp. (NFL/Patriots): 6/4 GP/GS (Playoffs): 81/51 (11/7) | Acq: TR (DET)-16 College: Brigham Young | Hometown: Reno, Nev.



CAREER TRANSACTIONS

Kyle Van Noy was acquired by the New England Patriots along with a 2017 seventh-round draft pick from Detroit in a trade in exchange for a 2017 sixth-round draft pick on Oct. 26, 2016 ... Originally drafted by Detroit in the second round (40th overall) of the 2014 NFL Draft.

SEASONAL REVIEWS

2019 (15/14, 1/1)

- Was inactive for the season-opening victory vs. Pittsburgh (9/8) due to the birth of his first child.
- Contributed with three total tackles, combined with DL Chase Winovich for a half-sack and added a pass defensed in the victory vs. the N.Y. Jets (9/22).
- Started and was a major contributor defensively finishing with a team-high eight tackles, two sacks for a combined 17 yards lost, two forced fumbles and a quarterback hit on QB Matt Barkley on the last defensive possesion of the game that led to the Jamie Collins interception that sealed the win at Buffalo (9/29). Was named AFC Defensive Player of the week for his efforts.
- Started at linebacker and finished with two tackles, a sack and scored his third career touchdown when he recovered a fumble forced by LB Jamie Collins and returned it 22 yards for a touchdown in the fourth quarter of the win vs. N.Y. Giants (10/10).
- Started at linebacker and led the team with five tackles and one fumble recovery in the win at N.Y. Jets (10/21).
- Started at linebacker and recorded one sack for a nineyard loss in the victory vs. Cleveland (10/27).
- Started at linebacker and recorded six tackles, one quarterback hit and forced a fumble that was recovered by Lawrence Guy at the 19-yard line in the second quarter in the loss at Baltimore (11/3).
- Started at linebacker and made five tackles and one sack with two quarterback hits in the win at Philadelphia (11/17).
 His second-quarter sack marked his 5 1/2 sack on the season, tying a career-best.
- Made three tackles and one sack in the loss at Houston (12/1).
 His first quarter sack marked his 6 1/2 sack on the season, setting a new career-high and besting his 5 1/2 sacks in 2017.
- Started at linebacker and made five tackles in the loss vs. Kansas City (12/8).
- Started at linebacker and made two tackles in the win at Cincinnati (12/15).
- Started his 50th career game and registered four tackles with one tackle for loss in the win vs. Buffalo (12/21).
- · Started and made six tackles in the loss vs. Miami (12/29).

EXTRA POINTS

• Kyle Van Noy and his wife, Marissa, started a Go-FundMe campaign to raise funds for their initiatives relating to National Foster Care Month. The Van Noys aim to raise enough funds to provide Christmas for 53 families in Boston and 53 in their hometown of Provo, Utah each holiday season. "This is a mission that's so close to our hearts," Van Noy said. "I was adopted as an infant and Marissa's father and younger brother were both adopted as well. We are totally committed to doing anything we can to help make a difference in the lives of foster children."

VIDEO FEATURES

- See why supporting foster children and adoption initiatives are important to Kyle and his wife, Marissa, in this feature on "All Access."
- Get to know more about Kyle off the field in this episode of "Tilted."
- Started at linebacker and registered five tackles with one sack that resulted in a fumble recovered by the Titans in the AFC Wild Card loss vs. Tennessee (1/4).

2018 (16/16, 3/3)

- Started at linebacker in all 16 regular-season games and set a career-high in tackles with a team-leading 89, while adding 3½ sacks, an interception, a forced fumble and two fumble recoveries. Also scored two touchdowns on recoveries with the first coming on a 29-yard return of a blocked punt by LB Dont'a Hightower at Chicago (10/21) and the second coming on a forced fumble by DL Adam Butler vs. the N.Y. Jets (12/30) that was returned 46 yards by Van Noy for a touchdown.
- Started at linebacker in all three postseason contests, including the Super Bowl LIII victory vs. the Los Angeles Rams, and contributed with a team-leading 17 tackles, three sacks, a pass defensed and a forced fumble. Also added a tackle on special teams.
- Made the start at linebacker and led the team wits six tackles, while also adding a pass defensed and an acrobatic fourth-quarter interception that gave the Patriots possession in the Jaguars' territory during the game at Jacksonville (9/16).
- Made the start at linebacker and totaled three tackles and a fumble recovery on an errant snap in the second quarter that gave the Patriots possession deep in Dolphins territory during the victory vs. Miami (9/30). James White scored on a 22-yard touchdown run on the very next play that helped break the game open with a 17-0 Patriot lead.

- Made the start at linebacker and finished with six tackles total, while also contributing on special teams with his first-career touchdown when he returned a blocked punt by LB Dont'a Hightower 29 yards to give the Patriots the lead in the third quarter of the victory at Chicago (10/21).
- Started at linebacker and was a key contributor with a team-high eight tackles, while also adding two sacks for a total of 14 yards lost and forcing a third quarter fumble of QB Derek Anderson that resulted in possession for the Patriots deep in the opponent's territory during the victory at Buffalo (10/29).
- Made the start at linebacker and finished with a team-high 12 tackles, while also adding another tackle on special teams in the matchup at Tennessee (11/11).
- Started at linebacker and made three tackles while also contributing with a 46-yard fumble return for a touchdown of a forced fumble by DL Adam Butler in the third quarter of the win vs. the New York Jets (12/30).
- Started at linebacker and finished with a team-high 10 tackles, while also notching two sacks of QB Patrick Mahomes for a combined loss of 29 yards in the AFC Championship victory at Kansas City (1/20).
- Started at linebacker and made three tackles, one sack of QB Jared Goff for a 14-yard loss and one tackle on special teams in the Super Bowl LIII victory vs. the Los Angeles Rams (2/3) as part of a defensive effort that held the high-powered Los Angeles offense to just three points despite averaging 32.9 points per game.

2017 (13/12, 3/3)

- Played in 13 regular-season games with 12 starts at linebacker and posted 73 tackles and finished second on the team with 5½ sacks. Also defensed two passes.
- Started all three playoff games and registered 16 tackles, one sack, forced one fumble and defensed one pass.
- Was inactive due to injury at Miami (12/11), at Pittsburgh (12/17) and vs. Buffalo (12/24).
- Started at linebacker and led the team with 11 tackles, while playing every defensive snap in the win vs. Houston (9/24).
- Started and totaled seven tackles while also adding his first sack of the season vs. Carolina (10/1).
- Started at linebacker and tied for the team lead with seven tackles, including two for a loss, while also registering two sacks for a total loss of 12 yards, marking the first two-sack game of his career in the victory at N.Y. Jets (10/15).
- Started at linebacker and tied for the team lead with seven tackles, including two for a loss in the victory vs. Atlanta (10/22). Tackled WR Taylor Gabriel for a 5-yard loss in the fourth quarter on an Atlanta fourth-down attempt from the Patriots 1-yard line to keep the Falcons off the scoreboard until late in the fourth quarter.
- Made the start at linebacker and finished tied for the team lead with six tackles, including one tackle for a loss, while also adding a pass defensed in the victory vs. L.A. Charqers (10/29).
- Started at linebacker and led the team with five tackles in the win at Denver (11/12).
- Started at linebacker and totaled six tackles and an 8-yard sack of QB Matt Moore before exiting the game due to injury in the fourth quarter of the win vs. Miami (11/26).

- Appeared as a reserve linebacker and finished with three tackles and a half sack for a 10-yard loss, while adding a pass defensed in the win at Buffalo (12/3).
- Returned to the starting lineup at linebacker after missing three games due to injury and did not accrue any statistics in the win vs. N.Y. Jets (12/31).
- Started at linebacker and finished with a team-high nine tackles, a 9-yard sack of QB Blake Bortles on Jacksonville's final last-minute drive and a pass defensed in the AFC Championship victory vs. the Jaguars (1/21).
- Made the start at linebacker and finished with five tackles total in Super Bowl LII vs. Philadelphia (2/4).

2016 (7/2, 3/0 - NEW ENGLAND)

- Played in seven regular-season games with two starts and registered 27 tackles, one sack, one interception, two passes defensed, one forced fumble and two special teams tackles.
- Appeared in all three playoff games as a reserve and posted seven tackles, a half-sack, one pass defensed and one forced fumble.
- Was inactive for the victory at Buffalo (10/30) and in the game vs. Seattle (11/13) immediately after joining the team.
- Made his Patriots debut totaling three tackles and a sack in the win at San Francisco (11/20).
- Made his first start as a Patriot at linebacker and combined for two tackles in the win at N.Y. Jets (11/27).
- Picked off quarterback Jared Goff for his first career NFL interception in the win vs. Los Angeles (12/4). Added four defensive tackles and one tackle on special teams.
- Combined for six tackles and forced a game-sealing fumble recovered by Devin McCourty that contributed to the win at Denver (12/18).
- Finished second on the team with seven tackles in the win vs. N.Y. Jets (12/24).
- Finished with four total tackles and had a forced fumble recovered by Rob Ninkovich that led to a Patriots touchdown in the third quarter of the victory vs. Pittsburgh in the AFC Championship Game (1/22).
- Contributed on defense as a reserve with one tackle and a half sack in the win over Atlanta in Super Bowl LI (2/5).

2016 (7/7 - DETROIT)

- Started the first seven games of the season at linebacker for the Lions while also seeing limited action on special teams before being traded to New England on Oct. 26.
- Recorded 23 total tackles and one pass defensed through the first seven games of the 2016 campaign.

2015 (15/0 - DETROIT)

- Finished his second NFL season with seven total tackles, his first career sack and three special teams tackles.
- · Registered his first career sack vs. Minnesota (10/25).
- Recorded two tackles and one special teams tackle vs. Philadelphia (11/26).

2014 (8/0 - DETROIT)

- Began the season on the reserve/injured designated for return list before being activated to the roster on Nov. 3.
- Finished his rookie campaign with four solo tackles and two special teams tackles.

 Registered a special teams tackle in his rookie debut in Week 10 vs. Miami (11/9).

COLLEGE

- Finished his four-year career at Brigham Young with 226 tackles (153 solo), 26 sacks (192 yards), 11 forced fumbles, four fumble recoveries and three blocked kicks in 52 career games with 36 starts.
- Named a semifinalist for the Bednarik Award and Butkus Award as a senior in 2013 after finishing second in voting for National Defensive Player of the Year honors by CBS Sports.
- Was an All-American selection by Yahoo Sports, Phil Steele, Sports Illustrated, NFL.com and CBS Sports.
- Started all 13 games as a senior at weak-side linebacker and ranked 21st in the nation with a team-high 17.5 tackles for loss, the sixth-highest total in school history.

PERSONAL

- Attended McQueen (Reno, Nev.) High School where he earned first team all-state honors. Received a four-star grade from Rivals.com and was rated as the 24th-best athlete in the nation
- Earned all-conference honors in track, competing in the 4x100, 4x200 and 4x400 relays.
- · Son of Layne and Kelly Van Noy.
- Married to wife, Marissa, and welcome a baby boy, Trae, in 2019.
- · Majored in communications with a minor in history at BYU.

KYLE VAN NOY **STATISTICS**

POS: LB HT: 6-3 WT: 250 LBS YEAR: 6TH ACQ: TR (DET)-16 COLLEGE: BYU BORN: 3/26/91

REGULAR SEASON DEFENSIVE STATISTICS

				TACKLES					INTERCEPTIONS						MISCELLANEOUS					
Year	Team	G/S	TT	UT	Α	S	YDS	NO	YDS	AVG	LG	TD	PD	FF	FR	YDS	TD	SPT		
2014	Lions	8/0	6	6	0	0.0	0.0	0	0	0.0	0	0	0	0	0	0	0	2		
2015	Lions	15/0	10	8	2	1.0	1.0	0	0	0.0	0	0	0	0	0	0	0	1		
2016	Lions	7/7	23	21	2	0.0	0.0	0	0	0.0	0	0	1	0	0	0	0	3		
2016	Patriots	7/2	27	9	18	1.0	8.0	1	0	0.0	0	0	2	1	0	0	0	2		
2017	Patriots	13/12	73	58	15	5.5	33.5	0	0	0.0	0	0	2	0	0	0	0	0		
2018	Patriots	16/16	89	54	35	3.5	28.0	1	0	0.0	0	0	2	1	2	46t	1	3		
2019	Patriots	15/14	55	39	16	6.5	42.5	0	0	0.0	0	0	3	3	2	0	0	0		
Totals	– 6 Years	81/51	283	195	38	17.5	113.0	2	0	0.0	0	0	10	5	4	46	1	11		

Additional Statistics: 1 Touchdown on a Blocked Punt Fumble Recovery Return at Chicago (10/21/18). 1 Touchdown on a Fumble Recovery of 22 yards vs. New York Giants (10/10/19).

POSTSEASON DEFENSIVE STATISTICS

				T/	ICKL	ES		INTERCEPTIONS						MISCELLANEOUS				
Year 2015	Team Lions	G/S 1/0	TT 0	UT 0	A 0	S 0.0	YDS 0.0	NO	YDS 0	AVG 0.0	LG 0	TD 0	PD 0	FF 0	FR 0	YDS 0	TD	SPT 0
2016	Patriots	3/0	7	6	1	0.5	4.5	0	0	0.0	0	0	1	1	0	0	0	0
2017	Patriots	3/3	16	11	5	1.0	9.0	0	0	0.0	0	0	1	1	0	0	0	0
2018	Patriots	3/3	17	15	2	3.0	43.0	0	0	0.0	0	0	1	1	0	0	0	1
2019	Patriots	1/1	5	4	1	1.0	5.0	0	0	0.0	0	0	0	1	0	0	0	0
Totals -	- 5 Years	11/7	45	36	9	5.5	61.5	0	0	0.0	0	0	3	4	0	0	0	1



BEN **WATSON**



HT: 6-3 | WT: 255 | Born: 12/18/1980 | Exp. (NFL/Patriots): 16/7 **GP/GS (Playoffs):** 205/143 (13/8) | **Acq:** FA-19

College: Georgia | Hometown: Rock Hill, S.C.



CAREER TRANSACTIONS

Benjamin Watson was signed by the New England Patriots as a free agent on May 10, 2019 ... Originally drafted by New England in the first round (32nd overall) of the 2004 NFL Draft ... Signed by Cleveland as an unrestricted free agent from New England (3/12/10) ... Signed by New Orleans as an unrestricted free agent from Cleveland (3/18/18) ... Signed by Baltimore as an unrestricted free agent from New Orleans (3/10/16) ... Signed by New Orleans as an unrestricted free agent from Baltimore (3/29/18).

SEASONAL REVIEWS

2019 (10/8, 1/0 - NEW ENGLAND)

- · Started at tight end for the Patriots for the first time since his last appearance on Jan. 10, 2010 (vs. Baltimore) after spending the first six seasons of his career with the team. Made three receptions for 18 yards in the win at N.Y. Jets (10/21).
- Started at tight end and made one reception for 26 yards in the win vs. Cleveland (10/27).
- · Started at tight end and made four receptions for 28 yards in the loss at Baltimore (11/3).
- · Started and made three receptions for 52 yards in the win at Philadelphia (11/17).
- · Played in his 200th career game and started at tight end in the win vs. Dallas (11/24).
- · Was a key contributor offensively, catching three passes for 38 yards including a 21-yard catch to convert a thirddown in the AFC Wild Card loss vs. Tennessee (1/4).

2018 (16/4, 1/0 - NEW ORLEANS)

- · Appeared in all 16 regular-season games with four starts and caught 35 passes for 400 yards and two touchdowns.
- · Played as a reserve and caught one pass for 12 yards in the NFC Divisional Playoff win vs. Philadelphia (1/13).
- · Was inactive due to injury for the NFC Championship Game vs. L.A. Rams (1/20).

2017 (16/12 - BALTIMORE)

- · Appeared in all 16 games with 12 starts and posted a team-leading 61 receptions for 522 yards with four touchdowns. Was tied for the team lead with four receiving touchdowns and second on the team in receiving yards.
- · Recorded a season-high eight receptions for season-high 91 yards, surpassing 5,000 career yards vs. Cleveland (9/17).
- · Posted seven receptions for 61 yards in season finale vs. Cincinnati (12/31).

SINGLE-GAME CAREER HIGHS

REGULAR SEASON:

Receptions 10 vs. Atlanta (10/15/15) at Miami (12/5/10) Receiving Yards: 147 vs. N.Y. Giants (11/1/15) Receiving TDs: 2 Four Times. Most Recent: at Dallas (11/18/12) Longest: 46t vs. N.Y. Giants (11/1/15)

2016 (0/0 - BALTIMORE)

· Missed the entire 2016 season due to injury.

2015 (16/9 – NEW ORLEANS)

- · Appeared in all 16 games with nine starts and set career-highs with 74 catches and 825 receiving yards and matched a career-best 6 touchdown receptions.
- · Posted a single-game career-best 147 yards and one touchdown on a game-high nine receptions, including a career-long 46-yard grab vs. N.Y. Giants (11/11).
- · Notched his second-career 10-catch game for 127 receiving yards and one touchdown vs. Atlanta (10/15).

2014 (16/9 - NEW ORLEANS)

- · Played in all 16 contests with nine starts and caught 20 passes for 136 yards and two touchdowns.
- Hauled in five passes for 43 yards, setting season-highs in both categories vs. Tampa Bay (10/5).

2013 (15/7, 2/2 - NEW ORLEANS)

- · Played in 15 regular-season games with seven starts and totaled 19 passes for 226 yards and two touchdowns.
- · Started both postseason contests and posted two receptions for 27 yards.

2012 (16/14 - CLEVELAND)

- Played in all 16 games with 14 starts and tallied 49 receptions for 501 yards and three touchdowns.
- Recorded four receptions for 47 yards and tied career-high with two touchdowns at Dallas (11/18).
- · Registered six receptions for season-high 80 yards at Oakland (12/2).

2011 (13/11 - CLEVELAND)

- · Played in 13 games with 11 starts and caught 37 passes for 410 yards and two touchdowns.
- · Hauled in season-high six receptions for 48 yards and a touchdown vs. Tennessee (10/2).

2010 (16/16 - CLEVELAND)

- Started all 16 games and led the team in all three receiving categories with 68 receptions for 763 yards and three touchdown receptions.
- Became first Browns tight end to lead Browns in receiving yards since Ozzie Newsome (711) in 1985.

2009 (16/7, 1/0)

- Played in all 16 regular-season games with seven starts and posted 29 receptions for 404 yards and five touchdowns.
- Appeared as a reserve in the AFC Wild Card vs. Baltimore (1/10) and caught one pass for 3 yards.
- Recorded a season-high six receptions for 77 yards and matched a career-high with two touchdowns vs. Buffalo (9/14).

2008 (14/9)

- Played in 14 games with nine starts and finished with 22 receptions for 209 yards and five touchdowns.
- · Was inactive vs. Kansas City (9/7) and at N.Y. Jets (9/14).
- Tallied season-highs with eight receptions for 88 yards and a touchdown vs. N.Y. Jets (11/13).

2007 (12/8, 3/3)

- Appeared in 12 regular-season contests with eight starts and tallied 36 receptions for 389 yards and a career-high six touchdowns
- Started all three playoff games and totaled three receptions for 20 yards and three touchdowns
- Was inactive due to injury at Miami (10/21), vs. Washington (10/28), vs. N.Y. Jets (12/16) and vs. Miami (12/23).
- Posted season-highs with six receptions for 107 yards and two touchdowns vs. Cleveland (10/7).
- Caught two passes for 12 yards and two touchdowns in the AFC Divisional Playoff win vs. Jacksonville (1/12).

2006 (13/13, 3/2)

- Started all 13 regular-season games he played in and recorded 49 receptions for 643 yards and three touchdowns.
- Played in all three postseason games with two starts and caught 10 passes for 81 yards.
- Was inactive due to injury for the final three regular-season games.
- Led the Patriots with 95 receiving yards on seven receptions with one touchdown at Minnesota (10/30).
- · Led team with five receptions and 74 yards and a touch-

- down at Green Bay (11/19)
- Tied for the team lead with six receptions for a team-high 87 yards and one touchdown vs. Chicago (11/26).
- Led team with five receptions for 48 yards in AFC Championship at Indianapolis (1/21).

2005 (15/9, 2/2)

- Played in 15 games with nine starts and finished with 29 receptions for 441 yards and four touchdowns.
- Started both postseason contests and caught five passes for 91 yards and one touchdown.
- · Was inactive due to injury vs. Tampa Bay (12/17).
- Snared his first career touchdown on a 33-yard pass from Tom Brady against Atlanta (10/9).
- Led the team with 66 receiving yards on four receptions against New Orleans (11/20).
- Led the team with five receptions and 91 receiving yards, including a 63-yard touchdown in the Wild Card Playoff against Jacksonville (1/7), marking the longest touchdown reception in Patriots playoff history.
- In a losing effort in the Divisional Playoff game at Denver, (1/14), made a spectacular effort play, when he ran down Broncos CB Champ Bailey on a 100-yard interception return at the Patriots 1-yard line, preventing him from scoring a touchdown.

2004 (1/1, 0/0)

- Started the only game he played in as a rookie in the season opener vs. Indianapolis (9/9) and caught two passes for 16 yards.
- Was inactive due to injury at Arizona (9/19) before being placed on injured reserve on Sept. 29.

COLLEGE

- Registered 73 receptions for 945 receiving yards and seven touchdowns during collegiate career. Began career at Duke (1999), catching eight passes for 93 yards and a touchdown.
- As three-year letterman at the University of Georgia (2001-03), recorded 65 receptions for 852 yards and six touchdowns.
- · Served as offensive team captain as senior.
- Named preseason All-America and All-Southeastern Conference selection as senior. Posted 23 receptions for 324 yards and two scores as senior.
- Started 13 games as junior, registering 31 catches for 341 yards and three touchdowns.

PERSONAL

- Attended Northwestern (Rock Hill, S.C.) HS and recorded 31 receptions for 515 yards and five touchdowns as a senior and led team to state championship as junior.
- Traveled to Israel with Patriots Chairman & CEO Robert Kraft and a group from the greater Boston area in 2008.
- In 2007, traveled with a small group of NFL players on a USO tour visiting U.S. military bases in Iraq and Afghanistan.
- · Traveled to China as Patriots ambassador.
- Member of both the National Honor Society and the Fellowship of Christian Athletes in high school.
- With his wife, Kirsten, created the One More Foundation which is dedicated to spreading the love and hope of Jesus Christ to one more soul.

- Annually the Watson family and his foundation have hosted the "The Big BENefit" which provided gift cards to 25 families selected by the New Orleans Family Justice Center for a shopping spree from 2013-15 and was conducted in 2016 and 2017 in Baltimore during his tenure there.
- Hosts an annual football clinic in his hometown of Rock Hill that also helps benefit providing meals to impoverished families living in Africa.
- A two-time Walter Payton Man of the Year Finalist, being selected as the club nominee from the Saints (2015) and the Ravens (2017).
- Graduated with a bachelor's degree in finance from the Terry School of Business at Georgia.
- · Ben and his wife, Kristen, have seven children.

BEN WATSON **STATISTICS**

POS: TE HT: 6-3 WT: 255 LBS YEAR: 16TH ACQ: FA-19 COLLEGE: GEORGIA BORN: 12/18/80

REGU	REGULAR SEASON RECEIVING STATISTICS													
Year 2004	Team Patriots	G/S 1/1	REC 2	YDS 16	AVG 8.0	LG 14	TD 0							
2005	Patriots	15/9	29	441	15.2	35	4							
2006	Patriots	13/13	49	643	13.1	40	3							
2007	Patriots	12/8	36	389	10.8	35	6							
2008	Patriots	14/9	22	209	9.5	29	2							
2009	Patriots	16/7	29	404	13.9	36	5							
2010	Browns	16/16	68	763	11.2	44	3							
2011	Browns	13/11	37	410	11.1	34t	2							
2012	Browns	16/14	49	501	10.2	27	3							
2013	Saints	15/7	19	226	11.9	32	2							
2014	Saints	16/8	20	136	6.8	15t	2							
2015	Saints	16/16	74	825	11.1	46	6							
2016	Ravens	0/0	Inj	ured Reserve										
2017	Ravens	16/12	61	522	8.6	33t	4							
2018	Saints	16/4	35	400	11.4	32	2							
2019	Patriots	10/8	17	173	10.2	26	0							
Totals -	– 16 Years	205/143	547	6,058	11.1	46	44							

Additional Statistics: 2 Rushing Attempts for 10 Yards; 1 Kickoff Return for 1 Yard.

Year 2005	Team Patriots	G/S 1/1	REC 5	YDS 91	AVG 18.2	LG 63	<i>TD</i> 1
2006	Patriots	3/2	10	81	8.1	19	0
2007	Patriots	3/3	3	20	6.7	9	2
2009	Patriots	1/0	1	3	3	3	0
2013	Saints	2/2	2	27	13.5	27	0
2018	Saints	1/0	1	12	12	12	0
2019	Patriots	1/0	3	38	12.7	21	0
Totals	– 7 Years	13/8	25	272	10.9	63	3

WATSON'S CAREER GAME-BY-GAME

					•						-			_		
2004	OPPONENT	P/S	NO	YDS	AVG	LG	TD	12/23		Miami			Inactive			
09/08	Indianapolis	S	2	16	8.0	14	0			N.Y. Giants	S	4	38	9.5	21	0
09/19 at		DI I		Inactive	(0.120)			2007	Iota		12/8	36	389	10.8	35	6
10/03 at 2004 Tota		1/1	on inji	ured reserve 16	(9/29) 8.0	14	0	01/12 01/20		Jacksonville San Diego	S S	2	12 8	6.0 8.0	9t 8	2
2004 1018	313	1/1		10	8.0	14	U	02/03		N.Y. Giants	S			0.0		
2005	OPPONENT	P/S	NO	YDS	AVG	LG	TD		Post	tseason	3/3	3	20	6.7	9t	2
09/08	Oakland	S	2	55	27.5	35	0		_							
09/18 at	Carolina	S	1	7	7.0	7	0	2008		OPPONENT	P/S	NO	YDS	AVG	LG	TD
09/25 at	Pittsburgh	S	1	10	10.0	10	0	09/07		Kansas City			Inactive			
10/02	San Diego	p	1	23	23.0	23	0	09/14	at	N.Y. Jets			Inactive			
10/09 at	Atlanta	S	1	33	33.0	33t	1	09/21		Miami	p	1	6	6.0	6	
10/16 at	Denver	p	1	6	6.0	6	0	10/05	at	San Francisco	S	2	11	5.5	7	
10/30	Buffalo	р	-	-	-	-	-	10/12	at	San Diego	p	-	-	-	-	-
11/07	Indianapolis	S	3	36	12.0	23	0	10/20		Denver	p	3	40	13.3	29	0
11/13 at 11/20	Miami New Orleans	p p	3	37 66	12.3 16.5	17t 29	2	10/26 11/02	at	St. Louis Indianapolis	S	1	13 14	13.0 4.7	13 9	0
	Kansas City	S	3	14	4.7	10	0	11/02	αι	Buffalo	D D	1	7	7.0	7	0
12/04	N.Y. Jets	S	2	43	21.5	25	0	11/13		N.Y. Jets	S	8	88	11.0	14	1
12/11 at		р	3	35	11.7	14	0	11/23	at	Miami	р	1	16	16.0	16	0
12/17	Tampa Bay			Inactive				11/30		Pittsburgh	S	1	12	12.0	12	0
12/26 at	N.Y. Jets	S	2	37	18.5	23	0	12/07	at	Seattle	S	1	2	2.0	2t	1
01/01	Miami	S	2	39	19.5	30	1	12/14	at	Oakland	S	-	-	-	-	-
2005 Tota	als	15/9	29	441	15.2	35	4	12/21		Arizona	S	-	-	-	-	-
								12/28	at	Buffalo	S	-	-	-	-	-
01/07	Jacksonville	S	5	91	18.2	63t	1	2008	Tota	ıls	14/9	22	209	9.5	29	2
01/14 at		S 2/2	5	91	18.2	63t	1	2000		ОВВОИГИТ	P/S		VDC	41/0	10	70
2005 Pos	rzeazon	2/2	<u> </u>	91	10.2	031	'	2009 09/14		OPPONENT Buffalo	P/3	NO	YDS 77	AVG 12.8	<i>LG</i> 18t	TD 2
2006	OPPONENT	P/S	NO	YDS	AVG	LG	TD	09/14	at	N.Y. Jets) D	3	23	7.7	10	0
09/10	Buffalo	S	3	50	16.7	34	0	09/27	uı	Atlanta	S	1	23	23.0	23	0
09/17 at	N.Y. Jets	S	3	39	13.0	23	0	10/04		Baltimore	р	2	51	25.5	34	0
09/24	Denver	S	5	54	10.8	17	0	10/11	at	Denver	S	2	13	6.5	7t	1
10/01 at	Cincinnati	S	1	35	35.0	35	0	10/18		Tennessee	р	-	-	-	-	
10/08	Miami	S	4	33	8.3	15	0	10/25	at	Tampa Bay	S	1	35	35.0	35t	1
10/22 at	Buffalo	S	5	60	12.0	20	0	11/08		Miami	p	4	49	12.3	23	0
10/30 at 11/05	Minnesota Indianapolis	S S	7 4	95 54	13.6 13.5	40 25	1 0	11/15	at	Indianapolis	S	1	36	36.0	36	0
11/12	N.Y. Jets	S	2	16	8.0	25 10	0	11/22		N.Y. Jets	p	-	-	-	-	-
11/19 at		S	5	74	14.8	36	1	11/30	at	New Orleans	p	2	14	7.0	11	0
11/26	Chicago	S	6	87	14.5	40	1	12/06	at	Miami Carolina	S	3	37	12.2	18	1
12/03	Detroit	S	3	41	13.7	23	0	12/13 12/20	at	Buffalo	p p	3	31	12.3	10	'
12/10 at	Miami	S	1	5	5.0	5	0	12/27	αι	Jacksonville	D A	1	14	14.0	14	0
12/17	Houston			Inactive				01/03	at	Houston	D	3	32	10.7	14	0
12/24 at	Jacksonville			Inactive				2009			16/7	29	404	13.9	36	5
12/31 at 2006 Tota		13/13	49	Inactive 643	13.1	40	3	01/10		Baltimore	р	1	3	3.0	3	0
01/07	N.Y. Jets	13/13 p	49	24	6.0	10	0	2009	Post	tseason	1/0	1	3	3.0	3	0
01/14 at		S	1	9	9.0	9	0		_							
	Indianapolis	S	5	48	9.6	19	0	2010		OPPONENT	P/S	NO	YDS	AVG	LG	TD
2006 Pos		3/2	10	81	8.1	19	0	09/12	at	Tampa Bay	S	3	16	5.3	10	0
								09/19		Kansas City	S	4	62	15.5	44	0
2007	OPPONENT	P/S	NO	YDS	AVG	LG	TD	09/26	at	Baltimore	S	5	47 60	9.4	20 21	1
09/09 at		S	2	9	4.5	5t	1	10/03 10/10		Cincinnati Atlanta	S S	6 5	45	10.0 9.0	14	0
09/16	San Diego	S	5	49	9.8	14	1	10/10	at	Pittsburgh	ς	6	88	14.7	23	1
09/23	Buffalo	S	2	17	8.5	9	1	10/1/	at	New Orleans	S	1	18	18.0	18	0
10/01 at	Cincinnati	S	2	12	6.0	7	0	11/07	uı	New England	S	1	24	24.0	24	0
10/07 10/14 at	Cleveland Dallas	p S	6	107 28	17.8 28.0	35 28	2	11/14		N.Y. Jets	S	5	74	14.8	19	0
10/14 at 10/21 at	Miami	2	- 1	Inactive	28.0	28	U	11/21	at	Jacksonville	S	-	-	-	-	
10/21 at	Washington			Inactive				11/28		Carolina	S	4	40	10.0	21	0
11/04 at	Indianapolis	р	2	10	5.0	6	0	12/05	at	Miami	S	10	100	10.0	22	1
11/18 at	Buffalo	D	3	43	14.3	25	1	12/12	at	Buffalo	S	1	8	8.0	8	0
11/25	Philadelphia	р	3	17	5.7	6	0	12/19	at	Cincinnati	S	7	92	13.1	24	0
12/03 at	Baltimore	S	2	26	13.0	23	0	12/26		Baltimore	S	3	22	7.3	10	0
12/09	Pittsburgh	S	4	33	8.3	15	0	01/02		Pittsburgh	S	7	67	9.6	13	0
12/16	N.Y. Jets			Inactive				2010	ıota	IS	16/16	68	763	11.2	44	3

WATSON'S CAREER **GAME-BY-GAME** (CONT.)

															/	
2011	OPPONENT	P/S	NO	YDS	AVG	LG	TD	11/09		San Francisco	S	1	13	13.0	13	0
09/11	Cincinnati	S	3	45	15.0	34t	1	11/16		Cincinnati	p	-	-	-	-	-
09/18 at	Indianapolis	S	2	16	8.0	9	0	11/24		Baltimore	S	1	4	4.0	4	0
09/25	Miami	p	5	64	12.8	17	0		at	Pittsburgh	p	1	15	15.0	15t	1
10/02	Tennessee	S	6	48	8.0	18	1	12/07		Carolina	S	2	8	4.0	7t	1
10/16 at	0akland	S	3	35	11.7	18	0		at	Chicago	S	1	5	5.0	5	0
10/23	Seattle	S	1	5	5.0	5	0	12/21		Atlanta	S	1	2	2.0	2	0
10/30 at	San Francisco	S	3	64	21.3	29	0		at .	Tampa Bay	S	2	18	9.0	12	0
11/06 at	Houston	S	2	26	13.0	13	0	2014 To	tal	S	16/8	20	136	6.8	15t	2
11/13	St. Louis	S	3	30	10.0	22	0									
11/20	Jacksonville	S	2	18	9.0	10	0	2015		OPPONENT	P/S	NO	YDS	AVG	LG	TD
11/27 at		S	2	14	7.0	10	0		at	Arizona	S	3	19	6.3	8	0
12/04	Baltimore	p	3	34	11.3	15	0	09/20		Tampa Bay	S	2	12	6.0	8	0
12/08 at	Pittsburgh	S	2	11	5.5	6	0		at	Carolina	S	4	42	10.5	20	0
12/18 at	Arizona			Inactive				10/04		Dallas Philadelphia	S	3	30 36	10.0	21 21	0
12/24 at 01/01	Baltimore			Inactive Inactive				10/11 a	at	Atlanta	S	3 10	36 127	12.0 12.7	28	1
2011 Total	Pittsburgh	13/11	37	410	11.1	34	2		at	Indianapolis	S	4	59	14.8	26 25	0
2011 10101	15	13/11	31	410	11.1	34	2	11/01	αι	N.Y. Giants	S	9	147	16.3	46	1
2012	OPPONENT	P/S	NO	YDS	AVG	LG	TD	11/08		Tennessee	S	5	60	12.0	19	0
09/09	Philadelphia	p	2	9	4.5	6	0		at	Washington	S	3	19	6.3	8	0
09/16 at	Cincinnati	S	1	27	27.0	27	0		at	Houston	S	4	53	13.3	26	0
09/23	Buffalo	S	4	15	3.8	9	0	12/06	uı	Carolina	S	4	38	9.5	14t	1
09/27 at	Baltimore	S	5	52	10.4	17	0		at	Tampa Bay	S	7	70	10.0	26	0
10/07 at	N.Y. Giants	S	1	1	1.0	1	0	12/21		Detroit	S	6	49	8.2	11	1
10/14	Cincinnati	S	2	6	3.0	3t	1	12/27		Jacksonville	S	1	5	5.0	5	0
10/21 at	Indianapolis	S	3	36	12.0	25	0	01/03	at	Atlanta	S	6	59	9.8	22	1
10/28	San Diego	S	1	14	14.0	14	0	2015 To	otal	s	16/16	74	825	11.1	46	6
11/04	Baltimore	S	2	22	11.0	11	0			on: Injured Res						
11/18 at	Dallas	S	4	47	11.8	17t	2		_							
11/25	Pittsburgh	S	3	26	8.7	13	0	2017		OPPONENT	P/S	NO	YDS	AVG	LG	TD
12/02 at	Oakland	S	6	80	13.3	22	0	09/10 a	at	Cincinnati	S	-	-	-	-	-
12/09	Kansas City	S	3	43	14.3	23	0	09/17		Cleveland	S	8	91	11.4	23	0
12/16	Washington	S	2	12	6.0	8	0	09/24 a	at	Jacksonville	S	3	12	4.0	6t	1
12/23 at	Denver	p	3	47	15.7	19	0	10/01		Pittsburgh	S	5	43	8.6	11	0
12/30 at	Pittsburgh	S	7	64	9.1	15	0	10/08 a	at	Oakland	S	2	2	1.0	4	0
										CI.						
2012 Total	IS	16/14	49	501	10.2	27	3	10/15		Chicago	S	6	28	4.7	13	0
2012 Iota	Is	16/14	49	501	10.2	27	3		at	Unicago Minnesota	5	6 5	28 38	4.7 7.6	13 20	0
2013	OPPONENT	P/S	NO	YDS	AVG	LG	TD	10/22 a	at	Minnesota Miami	S S	5 2	38 6	7.6 3.0	20 4	0 1
2013 09/08	OPPONENT Atlanta							10/22 a 10/26 11/05 a	at at	Minnesota Miami Tennessee	S	5 2 7	38 6 41	7.6 3.0 5.9	20 4 16	0 1 0
2013 09/08 09/15 at	OPPONENT Atlanta Tampa Bay	P/S S p	NO 3	YDS 31	AVG 10.3	LG 16	TD 0	10/22 a 10/26 11/05 a 11/19 a		Minnesota Miami Tennessee Green Bay	S S S	5 2 7 1	38 6 41 33	7.6 3.0 5.9 33.0	20 4 16 33	0 1 0 0
2013 09/08 09/15 at 09/22	OPPONENT Atlanta Tampa Bay Arizona	P/S S p S	NO 3 - 1	YDS 31 - 14	AVG 10.3 - 14.0	LG 16 -	7 D 0 - 0	10/22 a 10/26 11/05 a 11/19 a 11/27	at	Minnesota Miami Tennessee Green Bay Houston	S S S P S	5 2 7 1 3	38 6 41 33 29	7.6 3.0 5.9 33.0 9.7	20 4 16 33 16	0 1 0 0
2013 09/08 09/15 at 09/22 09/30	OPPONENT Atlanta Tampa Bay Arizona Miami	P/S S p S p	NO 3	YDS 31	AVG 10.3	LG 16	TD 0	10/22 a 10/26 11/05 a 11/19 a 11/27 12/03	at at	Minnesota Miami Tennessee Green Bay Houston Detroit	S S P S p	5 2 7 1	38 6 41 33	7.6 3.0 5.9 33.0	20 4 16 33	0 1 0 0
2013 09/08 09/15 at 09/22 09/30 10/06 at	OPPONENT Atlanta Tampa Bay Arizona Miami Chicago	P/S S p S p p	NO 3 - 1 1	YDS 31 - 14 4	AVG 10.3 - 14.0 4.0	16 - 14 4t	7 <i>D</i> 0 - 0 1	10/22 a 10/26 11/05 a 11/19 a 11/27 12/03 12/10 a	at at	Minnesota Miami Tennessee Green Bay Houston Detroit Pittsburgh	S S S P S P	5 2 7 1 3 3	38 6 41 33 29 24	7.6 3.0 5.9 33.0 9.7 8.0	20 4 16 33 16 18	0 1 0 0 0 1
2013 09/08 09/15 at 09/22 09/30 10/06 at 10/13 at	OPPONENT Atlanta Tampa Bay Arizona Miami Chicago New England	P/S S p S p p p	NO 3 - 1 1 - 3	YDS 31 - 14 4 - 61	AVG 10.3 - 14.0 4.0 - 10.3	16 14 4t 32	7D 0 - 0 1 - 0	10/22 a 10/26 11/05 a 11/19 a 11/27 12/03 12/10 a 12/17 a	at at	Minnesota Miami Tennessee Green Bay Houston Detroit Pittsburgh Cleveland	S S S P S P S	5 2 7 1 3 3	38 6 41 33 29 24 - 74	7.6 3.0 5.9 33.0 9.7 8.0	20 4 16 33 16 18 -	0 1 0 0 0 1 -
2013 09/08 09/15 at 09/22 09/30 10/06 at 10/13 at 10/27	OPPONENT Atlanta Tampa Bay Arizona Miami Chicago New England Buffalo	P/S S p S p p p S	NO 3 - 1 1	YDS 31 - 14 4	AVG 10.3 - 14.0 4.0	16 - 14 4t	7 <i>D</i> 0 - 0 1	10/22 a 10/26 11/05 a 11/19 a 11/27 12/03 12/10 a 12/17 a 12/23	at at	Minnesota Miami Tennessee Green Bay Houston Detroit Pittsburgh Cleveland Indianapolis	S S P S P S P S	5 2 7 1 3 3 - 4 5	38 6 41 33 29 24 - 74 40	7.6 3.0 5.9 33.0 9.7 8.0	20 4 16 33 16 18 - 33t	0 1 0 0 0 1 - 1
2013 09/08 09/15 at 09/22 09/30 10/06 at 10/13 at 10/27 11/03 at	OPPONENT Atlanta Tampa Bay Arizona Miami Chicago New England Buffalo N.Y. Jets	P/S S P S P P S S S S	NO 3 - 1 1 - 3 3	YDS 31 - 14 4 - 61 45	AVG 10.3 - 14.0 4.0 - 10.3 15.0	16 16 14 4t - 32 17	7D 0 - 0 1 - 0 0 0 - 0 0 - 0 0 - 0 0 - 0 0 - 0 0 - 0 0 - 0 0 - 0	10/22 a 10/26 11/05 a 11/19 a 11/27 12/03 12/10 a 12/17 a 12/23 12/31	at at at	Minnesota Miami Tennessee Green Bay Houston Detroit Pittsburgh Cleveland Indianapolis Cincinnati	S S S P S P S P S	5 2 7 1 3 3 - 4 5 7	38 6 41 33 29 24 - 74 40 61	7.6 3.0 5.9 33.0 9.7 8.0 - 18.5 8.0 8.7	20 4 16 33 16 18 - 33t 15	0 1 0 0 0 1 - 1 0
2013 09/08 09/15 at 09/22 09/30 10/06 at 10/13 at 10/27 11/03 at 11/10	OPPONENT Atlanta Tampa Bay Arizona Miami Chicago New England Buffalo N.Y. Jets Dallas	P/S S p S p p p S	NO 3 - 1 1 - 3	YDS 31 - 14 4 - 61 45 - 5	AVG 10.3 - 14.0 4.0 - 10.3	16 14 4t 32	7D 0 - 0 1 - 0	10/22 a 10/26 11/05 a 11/19 a 11/27 12/03 12/10 a 12/17 a 12/23	at at at	Minnesota Miami Tennessee Green Bay Houston Detroit Pittsburgh Cleveland Indianapolis Cincinnati	S S P S P S P S	5 2 7 1 3 3 - 4 5	38 6 41 33 29 24 - 74 40	7.6 3.0 5.9 33.0 9.7 8.0	20 4 16 33 16 18 - 33t	0 1 0 0 0 1 - 1
2013 09/08 09/15 at 09/22 09/30 10/06 at 10/13 at 10/27 11/03 at 11/10	OPPONENT Atlanta Tampa Bay Arizona Miami Chicago New England Buffalo N.Y. Jets Dallas San Francisco	P/S S p S p p S p S S S S	NO 3 - 1 1 - 3 3 -	YDS 31 - 14 4 - 61 45 - Inactive	AVG 10.3 - 14.0 4.0 - 10.3 15.0 - 5.0	16 16 14 4t - 32 17 -	7D 0 0 0 1 0 0 0 0 0 0 0 0 0 0 0 0 0 0 0	10/22 at 10/26 11/05 at 11/19 at 11/27 12/03 12/10 at 12/23 12/31 2017 To	at at at	Minnesota Miami Tennessee Green Bay Houston Detroit Pittsburgh Cleveland Indianapolis Cincinnati	S S S P S P S P S P	5 2 7 1 3 3 - 4 5 7 61	38 6 41 33 29 24 - 74 40 61 522	7.6 3.0 5.9 33.0 9.7 8.0 - 18.5 8.0 8.7	20 4 16 33 16 18 - 33t 15 13 33	0 1 0 0 0 1 - 1 0 0 4
2013 09/08 09/15 at 09/22 09/30 10/06 at 10/13 at 10/27 11/03 at 11/10 11/17 at	OPPONENT Atlanta Tampa Bay Arizona Miami Chicago New England Buffalo N.Y. Jets Dallas San Francisco Atlanta	P/S S p S p p p p S S S S	NO 3 - 1 1 - 3 3	YDS 31 - 14 4 - 61 45 - 5	AVG 10.3 - 14.0 4.0 - 10.3 15.0	16 16 14 4t - 32 17	7D 0 - 0 1 - 0 0 0 - 0 0 - 0 0 - 0 0 - 0 0 - 0 0 - 0 0 - 0 0 - 0	10/22 at 10/26 11/05 at 11/19 at 11/27 12/03 12/10 at 12/17 at 12/23 12/31 2017 To	at at at	Minnesota Miami Tennessee Green Bay Houston Detroit Pittsburgh Cleveland Indianapolis Cincinnati S OPPONENT	S S S P S P S P S P P S P	5 2 7 1 3 3 - 4 5 7 61	38 6 41 33 29 24 - 74 40 61 522	7.6 3.0 5.9 33.0 9.7 8.0 - 18.5 8.0 8.7 8.6	20 4 16 33 16 18 - 33t 15 13 33	0 1 0 0 0 1 - 1 0 0 4
2013 09/08 09/15 at 09/22 09/30 10/06 at 10/13 at 11/10 11/17 11/21 at 12/02 at	OPPONENT Atlanta Tampa Bay Arizona Miami Chicago New England Buffalo N.Y. Jets Dallas San Francisco Atlanta Seattle	P/S S p S p p p S S S p	NO 3 - 1 1 - 3 3 3 - 1 1 - 1 - 1 1 1 1 1 1 1 1 1 1 1 - 1 1 - 1 - 1 1 1 -	YDS 31 - 14 4 - 61 45 - 5 Inactive	10.3 14.0 4.0 - 10.3 15.0 - 5.0	16 - 14 4t - 32 17 - 5	7D 0 0 - 0 1 - 0 0 0 - 0 1 - 0	10/22 a 10/26 11/05 a 11/19 a 11/27 12/03 12/10 a 12/17 a 12/23 12/31 2017 To	at at at	Minnesota Miami Tennessee Green Bay Houston Detroit Pittsburgh Cleveland Indianapolis Cincinnati s OPPONENT Tampa Bay	S S S P P S P 16/12	5 2 7 1 3 3 - 4 5 7 61	38 6 41 33 29 24 - 74 40 61 522 YDS	7.6 3.0 5.9 33.0 9.7 8.0 - 18.5 8.0 8.7 8.6	20 4 16 33 16 18 - 33t 15 13 33	0 1 0 0 0 0 1 - 1 0 0 4
2013 09/08 09/15 at 09/22 09/30 10/06 at 10/13 at 11/10 11/17 11/21 at 12/02 at 12/08	OPPONENT Atlanta Tampa Bay Arizona Miami Chicago New England Buffalo N.Y. Jets Dallas San Francisco Atlanta Seattle Carolina	P/S S P S P P S S P P P S S S S S	NO 3 - 1 1 - 3 3 3 - 1 1 - 1 1 - 1 1	YDS 31 - 14 4 - 61 45 - 5 Inactive 1 - 20	10.3 14.0 4.0 - 10.3 15.0 - 5.0 1.0	26 16 - 14 4t - 32 17 - 5 1t - 20	7D 0 0 - 0 1 - 0 0 1 - 0 0	10/22 a 10/26 11/05 a 11/19 a 11/27 12/03 12/10 a 12/17 a 12/23 12/31 2017 To 2018 09/09 09/16	at at at at	Minnesota Miami Tennessee Green Bay Houston Detroit Pittsburgh Cleveland Indianapolis Cincinnati S OPPONENT Tampa Bay Cleveland	S S S S P P S S P P 16/12 PP/S S S S	5 2 7 1 3 3 - 4 5 7 61	38 6 41 33 29 24 - 74 40 61 522 YDS 44	7.6 3.0 5.9 33.0 9.7 8.0 - 18.5 8.0 8.7 8.6	20 4 16 33 16 18 - 33t 15 13 33 46 21 8	0 1 0 0 0 1 - 1 0 0 4 7 7 7 7 9 9 9 9 9 9 9 9 9 9
2013 09/08 09/15 at 09/20 10/06 at 10/13 at 10/27 11/03 at 11/10 11/17 11/21 at 12/02 at 12/08 12/15 at	OPPONENT Atlanta Tampa Bay Arizona Miami Chicago New England Buffalo N.Y. Jets Dallas San Francisco Atlanta Seattle Carolina St. Louis	P/S S p S p p p S S S S S p	NO 3 - 1 1 - 3 3 3 - 1 1 - 1 2	YDS 31 - 14 4 - 61 45 - 5 Inactive 1 - 20 12	AVG 10.3 - 14.0 4.0 - 10.3 15.0 - 5.0 1.0 - 20.0 6.0	26 16 - 14 4t - 32 17 - 5	7D 0 - 0 1 - 0 0 1 - 0 0 0 0 0 0 0 0 0 0 0	10/22 a 10/26 11/05 a 11/19 a 11/27 12/03 12/10 a 12/17 a 12/31 12/31 12/31 2017 To 2018 09/09 09/16 09/23 a	at at at at otal	Minnesota Miami Tennessee Green Bay Houston Detroit Pittsburgh Cleveland Indianapolis Cincinnati S OPPONENT Tampa Bay Cleveland Atlanta	S S S S P S P S P T6/12 P/S S S S S	5 2 7 1 3 3 3 - 4 5 7 61	38 6 41 33 29 24 - 74 40 61 522 YDS 44 19	7.6 3.0 5.9 33.0 9.7 8.0 - 18.5 8.0 8.7 8.6 11.0 6.3 14.2	20 4 16 33 16 18 - 33t 15 13 33 16 21 8 27	0 1 0 0 0 1 - 1 0 0 4 TD 0
2013 09/08 09/15 at 09/22 09/30 10/06 at 10/13 at 10/27 11/03 at 11/10 11/17 11/21 at 12/02 at 12/15 at 12/12 at	OPPONENT Atlanta Atlanta Tampa Bay Arizona Miami Chicago New England Buffalo N.Y. Jets Dallas San Francisco Atlanta Seattle Carolina Carolina	P/S S p S p p p S S S S p p p p p p p p p	NO 3 - 1 1 - 3 3 3 - 1 1 - 1 2 2 2	YDS 31 - 14 4 - 61 45 - 5 Inactive 1 - 20 12 26	AVG 10.3 - 14.0 4.0 - 10.3 15.0 - 5.0 1.0 - 20.0 6.0 13.0	16 - 14 4t - 32 17 - 5 1t - 20 8 22	7D 0 - 0 1 - 0 0 0 0 0 0 0 0 0 0 0 0 0 0 0	10/22 a 10/26 11/05 a 11/19 a 11/27 12/03 12/10 a 12/17 a 12/23 12/31 2017 To 2018 09/09 09/16 09/23 a 09/30 a	at at at at	Minnesota Miami Tennessee Green Bay Houston Detroit Pittsburgh Cleveland Indianapolis Cincinnati S OPPONENT Tampa Bay Cleveland Atlanta N.Y. Giants	S S S P S P S P T6/12 P/S S S S P P	5 2 7 1 3 3 3 4 5 7 61 NO 4 3 5	38 6 41 33 29 24 - 74 40 61 522 YDS 44 19 71 23	7.6 3.0 5.9 33.0 9.7 8.0 - 18.5 8.0 8.7 8.6 AVG 11.0 6.3 14.2 23.0	20 4 16 33 16 18 - 33t 15 13 33 16 21 8 27 23	0 1 0 0 0 1 - 1 0 0 4 TD 0 0
2013 09/08 09/15 at 09/22 09/30 10/06 at 10/13 at 10/27 11/03 at 11/17 11/10 at 12/02 at 12/08 12/15 at 12/22 at 12/22 at	OPPONENT Atlanta Atlanta Tampa Bay Arizona Miami Chicago New England Buffalo N.Y. Jets Dallas San Francisco Atlanta Seattle Carolina St. Louis Carolina Tampa Bay	P/S S p S p p p p S S S p p p S S S S S S	NO 3	YDS 31 14 4 61 45 5 Inactive 1 20 12 26 7	10.3 14.0 4.0 10.3 15.0 5.0 1.0 20.0 6.0 13.0 7.0	16 - 14 4t - 32 17 - 5 1t - 20 8 22 7	7D 0 - 0 1 - 0 0 0 0 0 0 0 0 0	10/22 a 10/26 11/05 a 11/19 a 11/27 12/03 12/10 a 12/17 a 12/23 12/31 2017 To 2018 09/09 09/16 09/23 a 09/30 a 10/08	at at at at otal	Minnesota Miami Tennessee Green Bay Houston Detroit Pittsburgh Cleveland Indianapolis Cincinnati S OPPOMENT Tampa Bay Cleveland Atlanta N.Y. Giants Washington	S S S P S P S P T 16/12 P P/S S S S P S S S S P S S S S P S S S S	5 2 7 7 1 3 3 3 - 4 5 7 61 MO 4 3 5 1 4	38 6 41 33 29 24 - 74 40 61 522 YDS 44 19 71 23 30	7.6 3.0 5.9 33.0 9.7 8.0 - 18.5 8.0 8.7 8.6 AVG 11.0 6.3 14.2 23.0 7.5	20 4 16 33 16 18 - 33t 15 13 33 L6 21 8 27 23 9	0 1 0 0 0 1 1 0 0 4 7D 0 0 0
2013 09/08 09/15 at 09/12 09/30 10/06 at 10/13 at 11/10 11/17 11/21 at 12/02 at 12/08 12/15 at 12/22 at 12/22 2 2013 Total	OPPONENT Atlanta Tampa Bay Arizona Miami Chicago New England Buffalo N.Y. Jets Dallas San Francisco Atlanta St. Louis Carolina Tampa Bay Is	P/S S P S P P S S S S S P P P S S S S P P S	NO 3 - 1 1 - 3 3 - 1 1 - 1 2 2 1 19	YDS 31 - 14 4 - 61 45 - 5 Inactive 1 - 20 12 26 7 226	### AVG 10.3	16 16 14 4t 32 17 5 1t 20 8 22 7 32	7D 0 - 0 1 - 0 0 0 0 0 0 0 0 2	10/22 a 10/26 11/05 a 11/19 a 11/27 a 12/13 a 12/10 a 12/17 a 12/23 12/31 2017 To 2018 09/09 09/16 09/23 a 09/30 a 10/08 10/21 a 10/21	at at at at at at at	Minnesota Miami Tennessee Green Bay Houston Detroit Cleveland Indianapolis Cincinnati S OPPOMENT Tampa Bay Cleveland Atlanta N.Y. Giants Washington Baltimore	S S S P S P S P P S S S S S P S S P S S S P S S S P S S S S P S S S S P S S P S S S P S S S P S S S P S S S P S P S S P S S P S P S S P S P S S P S P S S P S P S P S P S P S S P S	5 2 7 1 3 3 3 4 5 7 61 NO 4 3 5	38 6 41 33 29 24 - 74 40 61 522 YDS 44 19 71 23	7.6 3.0 5.9 33.0 9.7 8.0 - 18.5 8.0 8.7 8.6 AVG 11.0 6.3 14.2 23.0	20 4 16 33 16 18 - 33t 15 13 33 16 21 8 27 23	0 1 0 0 0 1 - 1 0 0 4 TD 0 0
2013 09/08 09/15 at 09/22 09/30 10/06 at 10/13 at 10/17 11/10 11/17 11/21 at 12/02 at 12/08 12/15 at 12/22 at 12/29 2013 Total 01/04 at	OPPONENT Atlanta Tampa Bay Arizona Miami Chicago New England Buffalo N.Y. Jets Dallas San Francisco Atlanta Scattle Carolina St. Louis Carolina Tampa Bay Is Philadelphia	P/S S P S P P P S S S S S S S S	NO 3	YDS 31 14 4 61 45 5 Inactive 1 20 12 26 7	10.3 14.0 4.0 10.3 15.0 5.0 1.0 20.0 6.0 13.0 7.0	16 - 14 4t - 32 17 - 5 1t - 20 8 22 7	7D 0 - 0 1 - 0 0 0 0 0 0 0 0 0	10/22 a 10/26 11/05 a 11/05 a 11/19 a 11/27 a 12/13 a 12/17 a 12/23 12/31 2017 To 2018 09/09 09/16 09/23 a 09/30 a 10/21 a 10/28 a 10/	at at at at otal	Minnesota Miami Tennessee Green Bay Houston Detroit Cleveland Indianapolis Cincinnati S OPPONENT Tampa Bay Cleveland Atlanta N.Y. Giants Washington Minnesota	S S S P S P S P P S S S S S P P S S S S	5 2 7 1 3 3 3 4 5 7 61 MO 4 3 5 1 4 6 6	38 6 41 33 29 24 - 74 40 61 522 YDS 44 19 71 23 30 43	7.6 3.0 5.9 33.0 9.7 8.0 - 18.5 8.0 8.7 8.6 AVG 11.0 6.3 14.2 23.0 7.5 7.2	20 4 16 33 16 18 - 33t 15 13 33 26 21 8 27 23 9 15	0 1 0 0 0 1 1 0 0 4 7D 0 0 0 0 1 1 0 0 0 0 0 0 0 0 0 0 0 0 0
2013 objects at 09/08 09/15 at 09/15 at 09/22 09/30 10/06 at 10/17 11/17 11/21 at 12/02 at 12/05 at 12/15 at 12/12 at 12/29 2013 Total 01/04 at 01/11 at	OPPONENT Atlanta Tampa Bay Arizona Miami Chicago New England Buffalo N.Y. Jets Dallas San Francisco Atlanta Seattle Carolina Tampa Bay Is Philadelphia Seattle Seattle	P/S S P S P P S S S S S S S S S S S S S	NO 3	YDS 31 - 14 4 - 61 45 - 5 Inactive 1 - 20 12 26 7 226 27	AVG 10.3 14.0 4.0 - 10.3 15.0 - 5.0 1.0 - 20.0 6.0 13.0 7.0 11.9 27.0	LG 16 14 4t - 32 17 - 5 1t - 20 8 22 7 32 27	7D 0 0 0 0 0 0 0 0 0 0 0 0 0 0 0 0 0 0 0	10/22 a 10/26 11/05 a 11/19 a 11/19 a 12/10 a 12/17 a 12/17 a 12/23 12/31 2017 To 2018 09/09 09/16 09/23 a 09/30 a 10/08 10/21 a 10/22 a 11/04	at at at at at at at	Minnesota Miami Tennessee Green Bay Houston Detroit Pittsburgh Cincinnati S OPPONENT Tampa Bay Cleveland Atlanta N.Y. Giants Washington Baltimore Minnesota L.A. Rams	S S S P S S P P S S S S S S P P S S S S	5 2 7 1 3 3 3 - 4 5 7 61 NO 4 3 5 1 4 6 6 - 3	38 6 41 33 29 24 - 74 40 61 522 YDS 44 19 71 23 30 43 - 62	7.6 3.0 5.9 33.0 9.7 8.0 - 18.5 8.0 8.7 8.6 11.0 6.3 14.2 23.0 7.5 7.2 -	20 4 16 33 16 18 - 33t 15 13 33 16 21 8 27 23 9 15 -	0 1 0 0 0 1 1 - 1 0 0 4 *** *** *** *** *** *** *** *** *
2013 09/08 09/15 at 09/22 09/30 10/06 at 10/13 at 10/17 11/10 11/17 11/21 at 12/02 at 12/08 12/15 at 12/22 at 12/29 2013 Total 01/04 at	OPPONENT Atlanta Tampa Bay Arizona Miami Chicago New England Buffalo N.Y. Jets Dallas San Francisco Atlanta Seattle Carolina Tampa Bay Is Philadelphia Seattle Seattle	P/S S P S P P P S S S S S S S S	NO 3 - 1 1 - 3 3 - 1 1 - 1 2 2 1 19	YDS 31 - 14 4 - 61 45 - 5 Inactive 1 - 20 12 26 7 226	### AVG 10.3	16 16 14 4t 32 17 5 1t 20 8 22 7 32	7D 0 - 0 1 - 0 0 0 0 0 0 0 0 2	10/22 a 10/26 11/05 a 11/19 a 11/19 a 12/10 a 12/10 a 12/11 a 12/17 a 12/17 to 2018 to 10/08 10/08 10/21 a 10/08 10/21 a 10/28 a 11/04 11/11 a	at at at at at at at	Minnesota Miami Tennessee Green Bay Houston Detroit Pittsburgh Cleveland Indianapolis Cincinnati S OPPONENT Tampa Bay Cleveland Atlanta N.Y. Giants Washington Baltimore Minnesota L.A. Rams Cincinnati	S S S P S P S S P S S S S P S S P P S S P P S S P P S S S P P S S S S P	5 2 7 1 3 3 3 4 5 7 61 MO 4 3 5 1 4 6 6	38 6 41 33 29 24 - 74 40 61 522 YDS 44 19 71 23 30 43	7.6 3.0 5.9 33.0 9.7 8.0 - 18.5 8.0 8.7 8.6 AVG 11.0 6.3 14.2 23.0 7.5 7.2	20 4 16 33 16 18 - 33t 15 13 33 26 21 8 27 23 9 15	0 1 0 0 0 1 1 0 0 4 7D 0 0 0 0 1 1 0 0 0 0 0 0 0 0 0 0 0 0 0
2013 09/08 09/15 at 09/22 09/30 10/06 at 10/13 at 10/27 11/03 at 11/17 11/21 at 12/02 at 12/29 12/29 2013 Total 01/04 at 01/11 at 2013 Post	OPPONENT Atlanta Tampa Bay Arizona Miami Tampa Bay Arizona Miami Chicago New England Buffalo N.Y. Jets Dailas San Francisco Atlanta St. Louis Carolina Tampa Bay Is Philadelphia Seattle season	P/S S P S P P S S S S S S S S S S S S S	NO 3	YDS 31 - 14 4 - 61 45 - 5 Inactive 1 - 20 12 26 7 226 27	### AV6 10.3 14.0 4.0 - 10.3 15.0 - 5.0 1.0 - 20.0 6.0 13.0 7.0 11.9 27.0 27.0	16 16 - 14 4t - 32 17 - 5 1t - 20 8 22 7 32 27	1D 0 0 0 0 0 0 0 0 0 0 0 0 0 0 0 0 0 0 0	10/22 a 10/26 11/05 a 11/19 a 11/17 12/03 12/10 a 12/17 a 12/23 12/31 2017 To 2018 09/09 09/16 09/23 a 09/30 a 10/21 a 10/28 a 11/04 11/11 a	at at at at at at at	Minnesota Miami Tennessee Green Bay Houston Detroit Cleveland Indianapolis Cincinnati S OPPOMENT Tampa Bay Cleveland Atlanta N.Y. Giants Washington Baltimore Minnesota L.A. Rams Cincinnati Philadelphia	S S S P S S P T 16/12 S S S S P S P P P P P P P P P P P	5 2 7 1 3 3 3 4 5 7 61 MO 4 3 5 1 1 4 6 6 -	38 6 41 33 29 24 - 74 40 61 522 YDS 44 19 71 23 30 43 - 62 1	7.6 3.0 5.9 33.0 9.7 8.0 - 18.5 8.0 8.7 8.6 AVG 11.0 6.3 14.2 23.0 7.5 7.2 - 20.7 1.0	20 4 16 33 16 18 - 33t 15 13 33 27 21 8 27 23 9 15 - 32 15 - 13 16 17 18 18 18 18 18 18 18 18 18 18 18 18 18	0 1 0 0 0 0 1 - 1 0 0 4 4 7 0 0 0 0 0 0 0 0 0 0 0 0 0 0 0
2013 on 9/08 on 9/08 on 9/08 on 9/09/22 on 9/30 on 10/06 at 10/13 at 10/27 11/03 at 11/10 at 12/02 at 12/08 at 12/15 at 12/12 at 12/15 at 12/12 at 12/12 at 12/13 on 10/104 at 01/11 at 2013 Post-2014	OPPONENT Atlanta Tampa Bay Arizona Miami Tampa Bay Arizona Miami Chicago New England Buffalo N.Y. Jets Dallas San Francisco Atlanta Scattle Carolina Tampa Bay Is Philadelphia Seattle Seattle Seatson OPPONENT	P/S S P P P S S S S S 15/7 S S 2/2	NO 3	YDS 31 - 14 4 - 61 45 - 5 Inactive 1 - 20 12 26 7 226 27 - 27	AVG 10.3 - 14.0 - 4.0 - 10.3 15.0 - 5.0 - 20.0 6.0 13.0 7.0 7.0 27.0 AVG	LG 16 - 14 4t - 32 17 - 5 1t - 20 8 22 7 32 27 - 27	7D 0 0 0 0 0 0 0 0 0 0 0 0 0 0 0 0 0 0 0	10/22 a 10/26 11/05 a 11/19 a 11/19 11/27 12/03 12/10 a 12/17 12/23 12/31 2017 To 2018 09/09 09/16 09/23 a 09/30 a 10/08 10/08 10/08 10/08 11/04 11/11 11/18 11/22	at at at at at at at at	Minnesota Miami Tennessee Green Bay Houston Detroit Cleveland Indianapolis Cincinnati S OPPONENT Tampa Bay Cleveland Atlanta N.Y. Giants Washington Baltimore Minnesota L.A. Rams Cincinnati Atlanta	S S S P S P S S S S S P P S S S S P P S S P	5 2 7 1 3 3 3 - 4 5 7 61 NO 4 3 5 1 4 6 6 - 3 1 1	38 6 41 33 29 24 - 74 40 61 522 YDS 44 19 23 30 43 - 62 1	7.6 3.0 5.9 33.0 9.7 8.0 - 18.5 8.0 8.7 8.6 11.0 6.3 14.2 23.0 7.5 7.2 -	20 4 16 33 16 18 - 33t 15 13 33 16 21 8 27 23 9 15 -	0 1 0 0 0 1 1 - 1 0 0 4 *** *** *** *** *** *** *** *** *
2013 09/08 09/15 at 09/22 09/30 10/06 at 10/17 11/17 11/21 at 12/02 at 12/02 at 12/29 2013 Total 01/04 at 01/11 at 2013 Post-2014 09/07 at	OPPONENT Atlanta Chicago Chicago Chicago N.Y. Jets Dallas San Francisco Atlanta Seattle Carolina Tampa Bay Is Philadelphia Seattle Seasson OPPONENT Atlanta Atlanta	P/S S P P P P S S S S P P P S S S S P P P P S S S P P P P S S S P P P P S S S P P P P S S S P P P P S S S P P P P S S S P P P P S S S P P P P S S S P P P P S S S P P P P S S S P P P P S S S P P P P S S S P P P P S S S P P P P S S S P P P P S S S P P P P P S S S P	NO 3	YDS 31 - 14 4 - 61 45 - 5 Inactive 1 - 20 7 226 7 227	### AVE 0.0	16 16 16 14 14 14 15 17 17 17 18 18 18 12 17 18 18 18 18 18 18 18 18 18 18 18 18 18	7D 0 0 0 0 0 0 0 0 0 0 0 0 0 0 0 0 0 0 0	10/22 at 10/25 11/05 11/	at at at at at at at at	Minnesota Miami Tennessee Green Bay Houston Detroit Pittsburgh Ciceveland Indianapolis Cincinnati S OPPONENT Tampa Bay Cleveland Atlanta N.Y. Giants Washington Baltimore Minnesota L.A. Rams Cincinnati Philadelphia Atlanta Dallas	S S S P S P T 16/12 P P/S S S P P P P P P P P P P P P P P P	5 2 7 1 3 3 3 - 4 5 7 61 MO 4 3 5 1 4 6 - 1 4 6 - 1 1 1 1 1 1 1 1 1 1 1 1 1 1 1 1 1 1	38 6 41 33 29 24 4 40 61 522 YDS 44 19 71 23 30 43 - 62 1 1 - 20 - 20	7.6 3.0 5.9 33.0 9.7 8.0 8.6 8.7 8.6 AVG 11.0 6.3 14.2 23.0 7.5 7.2 20.7 1.0 20.0	20 4 16 33 33 16 18 33 15 13 33 21 8 27 23 9 15 - - - - - - - - - - - - -	0 1 0 0 0 0 1 1 - 1 0 0 4 4 7 0 0 0 0 0 0 0 0 0 0 0 0 0 0 0
2013 on 9/08 on 9/08 on 9/08 on 9/09/22 on 9/30 on 10/06 at 10/13 at 10/27 11/03 at 11/10 at 12/02 at 12/08 at 12/15 at 12/12 at 12/15 at 12/12 at 12/12 at 12/13 on 10/104 at 01/11 at 2013 Post-2014	OPPONENT Atlanta Tampa Bay Arizona Miami Chicago New England Buffalo N.Y. Jets Dallas San Francisco Atlanta St. Louis Carolina St. Louis Carolina Tampa Bay Is Philadelphia Seattle Season OPPONENT Atlanta Cleveland	P/S S P P P S S S S S 15/7 S S 2/2	NO 3 - 1 1 1 - 3 3 3 - 1 1 1 2 2 1 1 19 1 1 - 1 1 1 1 1 1 1 1 1 1 1 1 1	YDS 31 - 14 4 - 61 45 - 5 Inactive 1 - 20 12 26 7 226 27 - 27	AVG 10.3 - 14.0 - 4.0 - 10.3 15.0 - 5.0 - 20.0 6.0 13.0 7.0 7.0 27.0 AVG	LG 16 - 14 4t - 32 17 - 5 1t - 20 8 22 7 32 27 - 27	7D 0 0 0 1 0 0 0 0 0 0 0 0 0 0 0 0 0 0 0	10/22 a 10/26 11/05 a	at at at at at at at at	Minnesota Miami Tennessee Green Bay Houston Detroit Cleveland Indianapolis Cincinati S OPPOMENT Tampa Bay Cleveland Atlanta N.Y. Giants N.Y. Giants N.Y. Giants L.A. Rainet Atlanta Dallas Landat Atlanta Dallas Tampa Bay	S S S P S P S S P S S P S S P P S S P P S S P P S S P P S S P	5 2 7 1 3 3 3 4 5 7 61 MO 4 3 5 1 1 4 6 6 -	38 6 41 33 329 24 4 40 61 522 YD5 44 41 91 1 23 30 43 -	7.6 3.0 5.9 33.0 9.7 8.0 - 18.5 8.0 8.7 8.6 AVG 11.0 6.3 14.2 23.0 7.5 7.2 - 20.7 1.0	20 4 16 33 16 18 - 33t 15 13 33 27 21 8 27 23 9 15 - 32 15 - 13 16 17 18 18 18 18 18 18 18 18 18 18 18 18 18	0 1 0 0 0 0 1 - 1 0 0 4 4 7 0 0 0 0 0 0 0 0 0 0 0 0 0 0 0
2013 09/08 09/15 at 09/22 09/30 10/06 at 10/13 at 10/27 11/03 at 11/10 11/17 11/21 at 12/02 at 12/22 at 12/29 2013 Total 01/04 at 01/11 at 2013 Post	OPPONENT Atlanta Chicago Chicago Chicago N.Y. Jets Dallas San Francisco Atlanta Seattle Carolina Tampa Bay Is Philadelphia Seattle Seasson OPPONENT Atlanta Atlanta	P/S S P P P P S S S S P P P P S S S S P P P P S S S P P P P S S S P P P P S S S P P P P S S S P P P P S S S P P P P S S S P P P P S S S P P P P S S P P P P S S P P P P S S P P P P S S P P P P S S P P P P S S P P P P S S P P P P P S S P P P P P S S P P P P P S S P P P P P S S P P P P P S S P P P P P S S P P P P P S S P	NO 3 3 - 1 1 - 3 3 3 - 1 1 - 1 2 2 1 1 1 1 1 1 1 1 1 1 1 1 1	YDS 31 - 14 4 - 61 45 - 5 Inactive 1 - 20 12 26 7 226 27 - 27	### AVE 10.3 14.0 4.0 10.3 15.0 5.0 20.0 6.0 13.0 7.0 11.9 27.0 4VE 4VE 4VE 4VE 4VE 4VE 4VE 4V	LG 16 16 14 41 17 17 18 18 18 18 18 18 18 18 18 18 18 18 18	7D 0 0 0 0 0 0 0 0 0 0 0 0 0 0 0 0 0 0 0	10/22 a 10/26 11/05 a	at at at at at at at at	Minnesota Miami Tennessee Green Bay Houston Detroit Pittsburgh Ciceveland Indianapolis Cincinnati S OPPONENT Tampa Bay Cleveland Atlanta N.Y. Giants Washington Baltimore Minnesota L.A. Rams Cincinnati Philadelphia Atlanta Dallas	S S S P S S P P S S S S P P P P P P P P	5 2 7 1 3 3 3 4 5 7 61 MO 4 3 5 5 1 4 6 6 - 3 1 1 1 1 1 1 1 1 1 1 1 1 1 1 1 1 1 1	38 6 41 33 29 24 4 40 61 522 YDS 44 19 71 23 30 43 - 62 1 1 - 20 - 20	7.6 3.0 9.7 8.0 18.5 8.0 8.7 8.6 AVG 11.0 6.3 14.2 23.0 7.5 7.2 1.0 20.0 8.0	20 4 16 33 33 16 18 - 33 33 15 13 33 21 8 27 23 29 15 - 21 - 22 23 24 25 27 27 27 27 27 27 27 27 27 27	0 1 0 0 0 0 1 1 - 1 0 0 0 4 4 7 0 0 0 0 0 1 0 0 0 0 0 0 0 0 0 0 0 0 0
2013 09/08 09/15 at 09/22 09/30 10/06 at 10/27 11/03 at 11/17 11/21 at 12/02 at 12/29 12/29 2013 Total 01/04 at 01/11 at 2013 Post 2014 09/07 at 09/14 at 09/07 at 09/14 at	OPPONENT Atlanta Tampa Bay Arizona Miami Chicago New England Buffalo N.Y. Jets Dallas San Francisco Atlanta Scattle Carolina St. Louis Carolina Tampa Bay Is Philadelphia Scattle Seeason OPPONENT Atlanta Minnesota	P/S S P P P S S S S P P S S S 2/2	NO 3 3 - 1 1 1 - 3 3 3 3 - 1 1 1 2 2 1 1 1 1 1 1 1 1 1 1 1 1 1 1	YDS 31 - 14 4 - 61 45 - 5 Inactive 1 - 20 22 6 7 226 27 - 27 YDS 0 4 10	### AVE 10.3 14.0 4.0 4.0 10.3 15.0 5.0 1.0 6.0 13.0 7.0 27.0 4VE 0.0 0.0 10.0 10.0	16 16 - 14 4t - 32 17 - 5 5 1t - 20 28 8 22 27 - 27 16 0 4 10	7D 0 0 0 1 1 - 0 0 0 0 0 0 0 0 0 0 0 0 0 0	10/22 at 10/26 11/05 at 11/05 at 11/05 at 11/05 at 11/05 at 11/07 at 12/03 at 12/17 to 12/03 at 12/07 to 10/08 at 11/07	at at at at at at at at	Minnesota Miami Tennessee Green Bay Houston Detroit Cleveland Indianapolis Cincinnati S OPPOMENT Tampa Bay Cleveland Atlanta N.Y. Giants Washington Baltimore Minnesota L.A. Rams Cincinnati Philadelphia Atlanta Dallas Tampa Bay Carolina	S S S P S P S S P S S P S S P P S S P P S S P P S S P P S S P	5 2 7 1 3 3 3 4 5 7 61 MO 4 3 5 1 4 6 6 - 3 1 1 - 1 1 - 3 1 1	38 6 41 33 29 24 40 61 522 YD5 44 19 71 23 30 43 - 62 20 - 24 24 28	7.6 3.0 9.7 8.0 9.7 8.0 18.5 8.0 8.7 8.6 4W6 11.0 7.5 7.2 20.0 20.0 28.0	20 4 16 33 16 18 - 33t 15 13 33 34 27 23 9 15 - 20 - 11 28	0 1 0 0 0 0 1 1 0 0 0 4 4 7D 0 0 0 0 0 1 0 0 0 0 0 0 0 0 0 0 0 0 0
2013 on 10/10/20 at 10/10/20 at 12/10/20 at 10/10/20 a	OPPONENT Atlanta Tampa Bay Arizona Miami Tampa Bay Arizona Miami Nimido New England Buffalo N.Y. Jets Dallas San Francisco Atlanta Scattle Carolina Tampa Bay Is Philadelphia Seattle Seasson OPPONENT Atlanta Cleveland Minnesota Dallas	P/S S S P P S S S S S P P P S S S S P P P S S S S P P P S S S P P P S S S P P P S S P P S S P P S S P P S S P P S S P P S S P P P S S P P S P S P P S S P P S S P P S P S P P S S P P S P P S S P P S P P S P S P P S P P S P P S P P S P P S P P S P P S P P S P P S P P S P P S P P S P P S P P S P P S P P S P P P S P P S P P P S P P P S P P P P S P P P P S P	NO 3 - 1 1 - 3 3 - 1 1 - 1 2 2 1 19 1 - 1 NO 1 1 1 1 1 1 1 1 1 1 1 1 1 1 1 1 1	YDS 31 - 14 4 - 61 45 - 5 Inactive 1 - 20 12 26 7 27 27 YDS 0 4 10 7	### AV6 10.3 14.0 4.0 10.3 15.0 20.0 13.0 7.0 27.0 #### AV6 0.0 4.0 7.0 7.0	16 16 16 14 14 14 15 17 17 18 18 18 18 18 18 18 18 18 18 18 18 18	7D 0 0 0 0 0 0 0 0 0 0 0 0 0 0 0 0 0 0 0	10/22 at 10/25 11/05 11/	at at at at at at at at at	Minnesota Miami Tennessee Green Bay Houston Detroit Pittsburgh Cleveland Indianapolis Cincinnati S OPPONENT Tampa Bay Cleveland Atlanta N.Y. Giants Washington Baltimore Minnesota L.A. Rams Cincinnati Philadelphia Atlanta Dallas Tampa Bay Carolina	S S S P S P S S P S S S S P P S S P	5 2 7 1 3 3 - 4 5 7 61 MO 4 3 5 5 1 4 6 6 - 3 1 1 - 3 1 1 1	38 6 41 33 29 24 40 61 522 YDS 44 19 71 23 30 62 1 - 20 - 24 28 6 6	7.6 3.0 5.9 33.0 9.7 8.0 18.5 8.0 8.7 8.6 11.0 23.0 7.5 7.2 20.7 1.0 20.0 28.0 6.0	20 4 16 33 16 18 - 33t 15 13 33 LG 21 8 27 23 9 15 - 32 1 - 20 - 11 28 6	0 1 0 0 0 0 1 1 0 0 4 7 0 0 0 0 0 1 1 0 0 0 0 0 0 0 0 0 0 0 0
2013 09/08 09/15 at 09/22 09/30 at 10/06 at 10/13 at 10/27 11/03 at 11/10 11/17 11/21 at 12/02 at 12/08 12/15 at 12/22 at 12/29 2013 Total 01/04 at 01/11 at 2013 Post 2014 09/21 09/21 09/21 at 10/05	OPPONENT Atlanta Tampa Bay Arizona Miami Chicago New England Buffalo N.Y. Jets Dallas San Francisco Atlanta Scattle Carolina St. Louis Carolina St. Louis Carolina St. Louis Carolina Carolina Carolina Atlanta Ceveland Minnesota Dallas Tampa Bay San Francisco	P/S S P P P S S S S S P P P S S S S P P P S S S S P P P S S S S P P P S S P P P S S P P P S S P P P S S P P P S S P P P S S P P P S S P P P P S S P	NO 3 - 1 1 - 3 3 - 1 1 - 1 2 2 1 19 1 - 1 1 NO 1 1 1 5	YDS 31 - 14 4 - 61 45 - 5 Inactive 1 - 20 12 26 7 226 27 YDS 0 4 10 7 43	### 10.3 14.0 4.0 10.3 15.0 - 20.0 6.0 13.0 7.0 11.9 27.0 #### 27.0 #### 40.0 4.0 10.0 8.6	LG 16 16 14 4 11 14 17 17 17 18 18 18 18 18 18 18 18 18 18 18 18 18	7D 0 0 0 0 0 0 0 0 0 0 0 0 0 0 0 0 0 0 0	10/22 a 10/26 f 10/27 a 10/27	at at at at at at at at at	Minnesota Miami Tennessee Green Bay Houston Detroit Pittsburgh Cleveland Indianapolis Cincinnati S OPPONENT Tampa Bay Cleveland Atlanta N.Y. Giants Washington Baltimore Minnesota L.A. Rams Cincinnati Philadelphia Atlanta Dallas Tampa Bay Carolina	S S S P S P S S S S P P S S P P P P P P	5 2 7 1 3 3 3 - 4 5 7 61 MO 4 3 5 5 1 4 6 6 - 3 1 1 - 1 3 1 1 2	38 6 41 33 29 24 40 15 522 YD5 44 19 71 1 23 30 43 - 20 0 - 24 28 6 6 29	7.6 3.0 9.7 8.0 9.7 8.0 18.5 8.0 8.7 8.6 AVG 11.0 6.3 14.2 23.0 1.0 . 20.0 20.0 28.0 28.0 14.5	20 4 16 33 31 16 18 27 21 23 3 1 1 - 20 20 11 28 6 6 18	0 1 0 0 0 0 1 1 0 0 4 7D 0 0 0 0 0 1 1 0 0 0 0 0 0 0 0 0 0 0 0



JAMES WHITE

🤝 **28** | RUNNING BACK

HT: 5-10 | WT: 205 | Born: 2/3/1992 | Exp. (NFL/Patriots): 6/6 GP/GS (Playoffs): 78/13 (12/3) | Acq: D4b-14 (130th)
College: Wisconsin | Hometown: Ft. Lauderdale, Fla.

SUPER BOWLS: 14, 16, 18

CAREER TRANSACTIONS

James White was drafted by the New England Patriots in the fourth round (130th overall) of the 2014 NFL Draft.

CAREER HIGHLIGHTS

- Through the 2019 season with the most receiving touchdowns (24) by a running back in the NFL since 2015.
- Holds three Super Bowl records, all earned in Super Bowl Ll vs. Atlanta:
 - Most receptions in a Super Bowl (14)
 - Most points scored in a Super Bowl (20)
 - Most touchdowns in a Super Bowl (3)
- Set a career-high and franchise record by a running back for receptions (87) and receiving yards (751) in 2018.
- Recorded double-digit receptions in a game four times in the regular season and twice more in the postseason:
 - Week 13, Dec. 6, 2015 vs. Philadelphia (10)
 - · Super Bowl LI, Feb. 5, 2017 vs. Atlanta (14)
 - Week 4, Oct. 1, 2017 vs. Carolina (10)
 - Week 5, Oct. 4, 2018 vs. Indianapolis (10)
 - · Week 8, Oct. 29, 2018 at Buffalo (10)
 - Divisional Playoff, Jan. 13, 2019 vs. L.A. Chargers (15)
- Is a three-time Super Bowl champion following victories in Super Bowls XLIX, LI and LIII with the Patriots.

SEASONAL REVIEWS

2019 (15/1, 1/1)

- Elected an offensive co-captain by his teammates for the second consecutive season.
- Contributed in both the run and pass game, rushing four times for 26 yards while adding five receptions for 56 yards in the season-opening victory vs. Pittsburgh (9/8).
- Rushed three times for 10 yards and contributed in the pass-game with three catches for 19 yards, including a 10yard touchdown reception in the fourth quarter of the win at Miami (9/15).
- Missed the win vs. the N.Y. Jets (9/22) due to the birth of bis con
- Was the team's leading receiver in the win at Buffalo (9/29) with eight receptions for 57 yards. His eight receptions moved him into second place all-time in franchise history for receptions by a running back, surpassing Tony Collins.
- Rushed six times for 26 yards while adding six catches for 46 yards in the victory at Washington (10/6).
- Caught nine passes for 46 yards, moving into third place on the franchise's all-time receiving yards list for running backs, passing Tony Collins (2,356) with 2,388 total, in the win vs. N.Y. Giants (10/10).
- · Caught seven passes for 59 yards in the win at N.Y. Jets (10/21).

EXTRA POINTS

- James White and Cincinnati Bengals running back Giovani Bernard have been close friends for a long time. Bernard lost his mother at a young age, and his father lost his business and eventually the family home when he was in high school. Their only option for shelter was a car. That's when White's parents intervened and the two running backs lived together for their senior year of high school.
 - "I consider [White] my brother. There was never a time that I didn't consider him that," Bernard told the *Providence Journal*. "His family did so much for me."

The Whites had a spare bedroom because their eldest son, Tyrone Jr., was away at college.

- "He was pretty much like my brother. We treated him like family and still do," White said.
- Rushed twice for four yards and caught four passes for 75 yards with a season-long of 59 vs. Cleveland (10/27).
 Recprded his third-career 50-plus yard reception and passed Larry Gannon (2,502) to move into second place in frachise history with 2,522 receiving yards on his 59-yard reception in the third quarter. Kevin Faulk (3,701) sits in first place in franchise history for receiving yards by a running back
- Started at running back and rushed nine times for 38 yards in the loss at Baltimore (11/3). Scored his first rushing touchdown of the season and added two receptions for 46 yards in the game.
- Rushed 14 times for a career-best 79 yards including a career-long 32-yard rush in the third quarter and caught eight passes for 98 yards with two receiving touchdowns in the loss at Houston (12/f). White's 177 total yards marked a career-high and his two touchdown receptions marked the third time in his career that he accomplished the feat. Also reached 300 career receptions in the game, becoming the sixth fastest running back in NFL history to reach 300 receptions by reaching the mark in 74 games.
- Carried the ball six times for 33 yards with a long of 19 yards and caught the ball five times for 27 yards in the loss vs. Kansas City (12/8). Completed his first career pass to WR Jakobi Meyers for a 35-yard gain in the fourth quarter to move the ball into Kansas City territory. Returned one kick for 21 yards.
- Rushed three times for 13 yards including a 13-yard gain to extend a drive that the Patriots scored a touchdown to extend their lead to 10 on in the third quarter of the win at Cincinnati (12/15). Also added a team-best three receptions for 49 yards and one touchdown receiving. With his first quarter receiving touchdown on a 23-yard pass from Tom Brady, White joined Chuck Foreman (MIN) and Brian West-

brook (PHI) as the only running backs in NFL history with 23 receiving touchdowns through their first six seasons.

- Carried the ball twice for four yards and added three receptions for 33 yards with one touchdown in the fourth quarter of the loss vs. Miami (12/29). His receiving touchdown brought his career total to 24, breaking a tie with Brian Westbrook and Chuck Foreman for the most receiving touchdowns by a running back in their first six seasons in NFL history.
- Started at running back and led the team with five receptions for 62 receiving yards while running the ball once 14 yards in the AFC Wild Card loss vs. Tennessee (1/4).

2018 (16/3, 3/1)

- Elected an offensive co-captain by his teammates for the first time in his career.
- Played in all 16 regular-season games with three starts, rushing 94 times for 425 yards (4.5 avg.) with five touchdowns, while setting a team single-season record for receptions by a running back with 87 catches for 751 yards receiving with seven touchdowns. His 751 yards are a team record for receiving yards by a running back, as are his seven receiving touchdowns by a running back.
- Appeared in all three postseason contests, making one start, and contributed with 20 receptions for 151 yards while also rushing eight times for 27 yards.
- Totaled 112 yards of offense with eight carries for 44 yards, including a career-long 22-yard touchdown run in the second quarter that helped open up the first-half lead in the victory vs. Miami (9/30). Also added a game-high eight receptions for 68 yards and a 14-yard touchdown reception

S.B. RECORD SETTER

James White set a Super Bowl record with 14 receptions for 110 yards. The previous high was 13 receptions by WR Demaryius Thomas of Denver in Super Bowl XLVII.

MOST RECEPTIONS IN A SUPER BOWL

14 James White - Super Bowl LI

13 Demaryius Thomas - Super Bowl XLVII

11 Dan Ross - Super Bowl XVI

11 Jerry Rice - Super Bowl XXIX

11 Wes Welker - Super Bowl XLII

11 Shane Vereen - Super Bowl XLIX

White also set a Super Bowl record by scoring 20 points with two rushing touchdowns, one touchdown reception and one two-point conversion.

MOST POINTS SCORED IN A SUPER BOWL

20 James White - Super Bowl LI

18 Roger Craig - Super Bowl XIX

18 Jerry Rice - Super Bowl XXIV

18 Ricky Watters - Super Bowl XXIX

18 Terrell Davis - Super Bowl XXXII

MOST TOUCHDOWNS IN A SUPER BOWL

3 James White, Super Bowl LI - (2 rushing and 1 receiving)

3 Roger Craig, Super Bowl XIX – (1 rushing, 2 receiving)

3 Jerry Rice, Super Bowl XXIV - (3 receiving)

3 Ricky Watters, Super Bowl XXIX - (1 rushing, 2 receiving)

3 Terrell Davis, Super Bowl XXXII - (3 rushing)

SINGLE-GAME CAREER HIGHS

REGULAR SEASON:

Rushing Attempts: 14 at Houston (12/1/19) Rushing Yards: at Houston (12/1/19) Rushing TDs: 2 vs. Green Bay (11/4/18) Longest: 32 at Houston (12/1/19) Receptions: Four Times, Most Recent: at Buffalo (10/29/18) Receiving Yards: 115 vs. Philadelphia (12/3/15)

Receiving TDs: 2 at Houston (12/1/19)

Chicago (10/21/18) vs. Cincinnati (10/16/16)

Longest: 68 at Miami (1/3/16)

in the third quarter.

- Started and was a key component of the passing attack, catching a game-high 10 passes for 77 yards and a touchdown during the victory vs. Indianapolis (10/4).
- Carried the ball 11 times for 40 yards and was a key figure in the passing game, catching eight balls for 57 yards and two touchdowns during the victory at Chicago (10/21).
- Was a key contributor on offense as one of only two active running backs on the 46-man roster, and rushed eight times for 15 yards and a touchdown, while also tying a regular season career-high with 10 receptions for 79 yards in the win at Buffalo (10/29). His 1-yard touchdown run in the fourth quarter was the Patriots lone offensive touchdown of the night and pushed the lead to two scores late in the game to help seal the victory.
- Rushed nine times for a career-high 73 yards, including a career-long 27-yard rush in the third quarter of the win at N.Y. Jets (11/25). Also added one reception for 5 yards.
- Rushed four times for 30 yards and added four receptions for 39 yards, including a 17-yard touchdown reception in the win vs. N.Y. Jets (12/30). It was his seventh touchdown reception of the season, tying RB Larry Garron for the most touchdown receptions by a Patriots running back in a sindle season.
- Started and caught a career-high 15 passes for a total of 97 yards, tying an NFL postseason record for the most receptions in a game, during the AFC Divisional Playoff victory vs. L.A. Chargers (1/13).
- Contributed out of the backfield with six carries for 23 yards and added four receptions for 49 yards in the AFC Championship victory at Kansas City (1/20).
- Contributed in a reserve role with one reception for 5 yards, while also rushing twice for 4 yards in the Super Bowl LIII victory vs. the Los Angeles Rams (2/3).

2017 (14/4, 3/0)

- Played in 14 regular-season games with four starts, posted 43 rushing attempts for 171 yards (4.0 avg.) and caught 56 passes for 429 yards and three touchdowns.
- Appeared in all three playoff contests as a reserve, tallied 14 rushing attempts for 60 yards (4.3 avg.) and three touchdowns and caught nine passes for 72 yards and one touchdown.

- Was inactive due to injury in the win vs. Buffalo (12/24) and in the win vs. N.Y. Jets (12/31).
- Rushed twice for 11 yards and was a key contributor in the passing game where he led the team in receptions with eight catches for 85 yards in the victory at New Orleans (9/17).
- Made his first start of the season and led the team in receptions, tying a regular-season career-high in receptions with 10 catches for 47 yards while also rushing once for 7 yards vs. Carolina (10/1).
- Rushed four times for 19 yards as part of a rushing attack that had a season-high 162 yards on the ground. Added a team-high five receptions for 28 yards, including a 2-yard touchdown reception from QB Tom Brady with less than 30 seconds remaining in the first half to give the Patriots a 17-0 lead at the break in the 23-7 win vs. Atlanta (10/22).
- Was a key figure in the passing game, hauling in five receptions for a game-high 85 yards, while adding one carry for 2 yards in the win vs. L.A. Chargers (10/29).
- Contributed in a reserve role at running back with two carries for 7 yards, while also adding three catches for 11 yards, including a 6-yard touchdown reception in the victory at Denver (11/12).
- Started and caught three passes out of the backfield for 11 yards, including a 3-yard touchdown reception at Miami

(12/11).

- Returned to action after missing the final two regular-season games due to injury in the Divisional Playoff victory vs.
 Tennessee (1/13) and rushed four times for 11 yards and a touchdown, while also adding four receptions for 29 yards and another touchdown. His two-touchdown performance was the second multi-score game of his postseason career, making him one of only three Patriots players with at least two multi-score games in the postseason along with RB LeGarrette Blount and TE Rob Gronkowski.
- Appeared in a reserve role at running back and rushed three times for 4 yards and a touchdown, and added three receptions for 22 yards in the AFC Championship victory vs. Jacksonville (1/21).
- Rushed seven times for 45 yards, including a career-long 26-yard touchdown run, while also adding two catches for 21 yards in Super Bowl LII vs. Philadelphia (2/4).

2016 (16/4, 3/0)

Played in all 16 regular-season games with four starts, registered 39 rushing attempts for 166 yards (4.3 avg.) and finished second on the team with 60 receptions for 551 yards and five touchdowns. Also returned two kickoffs for 28 yards. His five receiving touchdowns were tied for most among NFL running backs (Theo Riddick, Detroit) and 60 receptions were third at his position.

CAREER DAY

James White set regular-season career highs with 10 receptions and 115 receiving yards vs. Philadelphia (12/6/15). White's 115 receiving yards were the second-highest such total for a Patriots running back since the 1970 AFL-NFL merger, trailing only Shane Vereen's team-record 153 receiving yards vs. Cleveland on Dec. 8, 2013. White matched his 2015 performance twice last season with 10 receptions in a game vs. Indianapolis on Oct. 4, 2018 and again at Buffalo on Oct. 29, 2018.

PATRIOTS HISTORY / MOST RECEIVING YARDS IN A GAME BY A RUNNING BACK

Player	Date	Opponent	Receiving Yards
Shane Vereen	12/8/13	vs. Cleveland	153
Dick Christy	11/4/60	vs. Oakland	124
Joe Johnson	11/25/60	vs. Houston	123
James White	12/6/15	vs. Philadelphia	115
Larry Garron	12/11/66	at Houston	113
Tony Collins	10/27/85	at Tampa Bay	109
Kevin Faulk	11/10/02	at Chicago	109
Kevin Faulk	11/23/03	at Houston	108
Billy Lott	10/22/61	vs. Buffalo	108

PATRIOTS HISTORY / MOST RECEPTIONS IN A GAME BY A RUNNING BACK

Player	Date	Opponent	Receptions
Shane Vereen	12/8/13	vs. Cleveland	12
Tony Collins	11/29/87	vs. Philadelphia	11
Kevin Faulk	9/3/00	vs. Tampa Bay	11
Leroy Thompson	11/13/94	vs. Minnesota	11
James White	12/6/15	vs. Philadelphia	10
James White	10/1/17	vs. Carolina	10
James White	10/4/18	vs. Indianapolis	10
James White	10/29/18	at Buffalo	10
Tony Collins	11/16/86	at L.A. Rams	10

SUPER BOWL SCORER

James White has played in three Super Bowls and scored four touchdowns (three rushing, one receiving). His four touchdowns overall are tied for thirdmost in Super Bowl games and three rushing touchdowns are tied for fifth-most.

MOST SUPER BOWL TOUCHDOWNS OVERALL

Player	Touchdowns	Games
Jerry Rice	8	4
Emmitt Smith	5	3
James White	4	3
Roger Craig	4	3
John Elway	4	5
Franco Harris	4	4
Thurman Thomas	4	4

MOST SUPER BOWL RUSHING TOUCHDOWNS

Touchdowns	Games
5	3
4	5
4	4
4	4
3	3
3	2
	5 4 4 4 3

- His 60 regular-season receptions were the most by a Patriots running back since Leroy Thompson (65) in 1994.
- Appeared in all three postseason games, totaled seven rushing attempts for 29 yards (4.1 avg.) and two touchdowns and caught 18 passes for 137 yards and two scores.
 Also successfully converted a two-point attempt.
- Caught two touchdown passes in the win vs. Cincinnati (10/16) - a 15-yard pass in the second quarter and a 4-yard pass in the third quarter - to mark the first two-touchdown reception game of his career, and his second career two-touchdown game overall. Finished the day with a team-high eight receptions for 47 yards and also rushed for 19 yards on seven attempts.
- Totaled two receptions for 32 yards, including a 19-yard touchdown in the win at Pittsburgh (10/23).
- Tallied six receptions for 63 yards and a touchdown in the win at San Francisco (11/20).
- Rushed twice for 3 yards and added three receptions for 81 yards, including a season-long 61-yard catch and run that helped set up a Patriots touchdown in the win vs. Baltimore (12/12). Also returned one kick for 18 yards.
- Caught three passes for 32 yards and a touchdown in addition to 14 rushing yards on one attempt in the win vs. N.Y.
 Jets (12/24).
- Caught a 19-yard touchdown pass from Tom Brady in the Divisional Playoff win vs. Houston (1/14).
- Set a Super Bowl record for receptions with 14 that helped erase a 25-point deficit in the comeback victory over Atlanta in Super Bowl LI (2/5). Totaled 110 yards receiving to go along with 29 yards rushing on six attempts and was involved in several key scoring plays throughout the come-

VERY RECEPTIVE

James White's 20 touchdown receptions by a running back since 2015 are most in the NFL over that span.

RB WITH THE MOST RECEIVING TDs SINCE 2015

Player	Team	Receiving TDs		
James White	New England	24		
Christian McCaffrey	Carolina	15		
David Johnson	Arizona	15		
Austin Ekeler	L.A. Chargers	14		

back. Caught a 5-yard touchdown pass that kick-started the comeback in the third quarter, converted a critical two-point conversion on a direct snap out of the backfield that cut the deficit to one possession with less than six minutes to play in the fourth quarter, and rushed for another touch-down with just 57 seconds left in regulation that put the team in position to tie the game with another two-point conversion. Then scored the game-winning touchdown in overtime on a 2-yard run that capped the comeback and captured the Super Bowl LI victory. His 20 points are also a single-game Super Bowl record.

2015 (14/1, 2/1)

- Played in 14 regular-season contests with one start, posted 22 rushing attempts for 56 yards and two touchdowns.
 Also registered 40 receptions for 410 yards (10.3 avg.) and four touchdowns.
- · Appeared in both playoff contests with one start and reg-

RECORD-SETTING SEASON

James White set or tied four single-season franchise receiving records for a running back with his 87 receptions, 751 receiving yards and seven receiving touchdowns in 2018.

MOST RECEPTIONS IN A SEASON BY PATRIOTS RB

Player	Year	Receptions
James White	2018	87
Tony Collins	1986	77
James White	2019	72
Leroy Thompson	1994	65
James White	2016	60
Kevin Faulk	2008	58
James White	2017	56

MOST REC. YARDS IN A SEASON BY PATRIOTS RB

Player	Year	Receiving Yards
James White	2018	751
Tony Collins	1986	684
James White	2019	645
James White	2016	551

SINGLE-SEASON RB TD REC. IN PATRIOTS HISTORY

Player	Year	Receiving TDs							
James White	2018	7							
Larry Garron	1964	7							
Billy Lott	1961	6							

- istered six rushing attempts for 16 yards and seven receptions for 84 yards (12.0 avg.).
- Was inactive at Buffalo (9/20) and vs. Washington (11/8).
- Made his first NFL start, rushing twice for 4 yards and catching three passes for 26 yards in the win vs. N.Y. Jets (10/25).
- Scored his first NFL touchdowns on a 20-yard pass in the second quarter and a 6-yard rush in the third quarter in the win vs. Buffalo (11/23). Totaled two rushes for 14 yards and two receptions for 32 yards in the game.
- Set a career-high with 10 receptions for 115 yards and a 4-yard touchdown vs. Philadelphia (12/6). White's 115 receiving yards were the fourth-most in Patriots history by a running back in a game.
- Led the team in receptions with seven catches for 71 yards, including a 30-yard touchdown in the win vs. Tennessee (12/20).
- Rushed twice for four yards and caught five passes for 28 yards, including a 9-yard touchdown with 1:55 left in the fourth quarter, forcing the game into overtime at N.Y. Jets (12/27).
- Led the team with 63 receiving yards on two catches and also rushed three times for 5 yards at Miami (1/3).
- Made his first postseason start in the AFC Championship at Denver (1/24), where he rushed five times for 11 yards and caught five passes for 45 yards.

2014 (3/0, 0/0)

- Played in three regular-season games and tallied 38 yards rushing on nine carries (4.2 avg.) and five receptions for 23 yards.
- Was inactive for 13 regular-season games and all three playoff contests.
- Made his NFL debut at Kansas City (9/29), carrying three times for 21 yards and posting three receptions for 15 yards.
- Rushed six times for 17 yards and fell on a Tom Brady fumble in the win vs. Chicago (10/26).
- · Caught two passes for 8 yards vs. Buffalo (12/28).

COLLEGE

 Played in 52 games with 12 starts and finished career ranked fourth all-time at Wisconsin with 4,015 rushing yards and third all-time at UW in rushing touchdowns (45), which is tied for the eighth-most in Big Ten history. Also ranks third all-time at UW in total touchdowns (48), the ninth-most by a Big Ten player.

- Finished career ranked fourth all-time at UW with 5,450 all-purpose yards and set UW record for career average per rushing attempt at 6.24 yards per carry, the fifth-best mark in Big Ten history.
- With 1,052 rushing yards as a freshman and 1,444 as a senior, became eighth player in school history with multiple 1,000-yard rushing seasons.
- In 2013, combined with RB Melvin Gordon (1,609) to set FBS single-season record for rushing yards by teammates at 3,053 yards.
- Finished with 18 career 100-yard rushing games, tied for the sixth-most in school history.
- Recorded the longest run in school history with 93-yard touchdown on UW's first play from scrimmage vs. Indiana (11/16/13).
- Set school record for receiving yards by a running back with 670 for his career.

PERSONAL

- Rushed 319 times for 2,568 yards and 38 touchdowns and totaled 65 receptions for 473 yards and eight touchdowns in his St. Thomas Aguinas (Fla.) High School career.
- Named first-team all-county as a senior, compiling 136 rushes for 1,145 yards and 15 touchdowns and caught 24 passes for 253 yards and five touchdowns.
- Named all-county second-team as a junior after rushing for 18 touchdowns and 960 yards on 127 carries and catching 17 passes for 184 yards and three touchdowns.
- Named honorable mention all-county as a sophomore, rushing for 463 yards and five touchdowns on 56 carries.
- · Also lettered in baseball.
- Relative, Santana Moss, played in the NFL for the Washington Redskins.
- Relative, Craig White, played football at the University of Minnesota.
- Studied agricultural and life sciences with a focus in communication at Wisconsin.
- Married wife, Diana, in the 2018 offseason and welcomed their first child. Xzavier. in 2019.

JAMES WHITE STATISTICS

POS: RB HT: 5-10 WT: 205 LBS YEAR: 6TH ACQ: D4b-14 (130TH) COLLEGE: WISCONSIN BORN: 2/3/92

REGULAR SEASON OFFENSIVE STATISTICS-

			RUSHING						RECEIVING				
Year 2014	<i>Team</i> Patriots	G/S 3/0	NO 9	YDS 38	AVG 4.2	LG 11	TD 0	NO 5	YDS 23	AVG 4.6	LG 11	TD 0	
2015	Patriots	14/1	22	56	2.5	8	2	40	410	10.3	68	4	
2016	Patriots	16/4	39	166	4.3	16	0	60	551	9.2	61	5	
2017	Patriots	14/4	43	171	3.9	10	0	56	429	7.7	27	3	
2018	Patriots	16/3	94	425	4.5	27t	5	87	751	8.6	42	7	
2019	Patriots	15/1	67	263	3.9	32	1	72	645	9.0	59	5	
Totals -	- 6 Years	78/13	274	1,119	4.1	32	8	320	2,809	8.8	68	24	

Additional Statistics: 2 Kickoff Returns for 28 yards in 2016. 2 Kickoff Returns for 41 yards in 2019. 1 Pass Completion for 35 yards vs. Kansas City (12/8/19).

POSTSEASON OFFENSIVE STATISTICS -

			RUSHING						RECEIVING					
Year 2014	Team Patriots	G/S 0/0	NO	YDS	AVG Inactive	LG	TD	NO	YDS	AVG	LG	TD		
2015	Patriots	2/1	6	16	2.7	8	0	7	84	12.0	29	0		
2016	Patriots	3/0	7	29	4.1	10	2	18	137	7.6	28t	2		
2017	Patriots	3/0	14	60	4.3	26t	3	9	72	8.0	15	1		
2018	Patriots	3/1	8	27	3.4	9	0	20	151	7.6	30	0		
2019	Patriots	1/1	1	14	14.0	14	0	5	62	12.4	29	0		
Totals	– 6 Years	12/3	36	146	4.1	26t	5	59	506	8.6	30	3		

WHITE'S CAREER **GAME-BY-GAME**

99.07 at Mamil minactive 1.0	
99.07 at Mamiles of Ma	OPPOMENT
9907 at Miami Inactive	OPPOMENT P/S NO YDS AVG L6 TD NO YDS AVG L6 TD NO YDS AVG L6 L6
900	
900	
9907 at Miami	1000 1000
9907 at Miami mactive	
9907 at Miami Inactive Inacti	
9/07 at Miami miantive	
9/07 at Miami mactive 1	
907 at Miami Inactive 1	
907 at Miami Inactive 10/10 10/1	
907 at Miami Inactive 907 at Miami Inactive 908 90	OPPONENT PS NO YDS AVG LG TD NO YDS AVG L
9907 at Miami Inactive 9007 at Miami Inactive 9017 at Miamsota 1008 at Miamsota 1009 at Mansa City 9018 at Mansa City 9	
9907 at Miami Inactive 90907 at Miami Inactive 90907 at Miams 100907 at Miams 100907 at Miams 100907 at Mew Orleans 9 10 38 3.8 10 0 3 3 0 10 0 2 910 20 20 20 20 20 20 20	
9/07 at Miami Inactive 10/07 Kansas City 09/17 Kansassas 09/17 Kansassas 09/17 Kansassas 0	
9/07 at Miami Inactive 9/07 at Miami Inactive 9/07 at Miams 10/08 at Miamsota 10/08 at Miamsot	OPPONENT 1 1 1 1 1 1 1 1 1
9907 at Miami Inactive	
9/07 at Miami Inactive 1	OPPONENT P/S NO YDS AVG L6 TD NO YDS AVG
9/07 at Miami Inactive 9/07 at Miami Inactive 9/08 Marsas City 9/10 38 3.8 10 0 3 3 10 0 26 9/14 at Minnesota Inactive 9/17 at New Orleans 9/18 at Marsas City 9/18 3 21 17 0 10 11 11 10 11 11	OPPONENT P/S NO YDS AVG G TD NO YDS AV
9/07 at Miami Inactive 9/07 at Miami Inactive 9/07 at Miams 10 0 3 3 0 0 0 2 9/14 at Minnesota Inactive 9/17 at New Orleans p 2 11 5.5 7 0 8 85 10.6 2 9/15 Okland Inactive 9/17 at New Orleans p 2 11 5.5 7 0 8 85 10.6 2 9/17 at New Orleans p 2 11 5.5 7 0 8 85 10.6 2 9/18 at Karsas City p 3 21 7.0 11 0 3 15 5.0 11 0 9/19 at Karsas City p 3 21 7.0 11 0 3 15 5.0 11 0 9/19 at Karsas City p 3 21 7.0 11 0 3 15 5.0 11 0 9/19 at Karsas City p 3 21 7.0 11 0 3 15 5.0 11 0 9/19 at Karsas City p 3 21 7.0 10 47 47 9 9/10 at Cincinnati Inactive 9 3 21 7.0 10 47 47 9 9/10 at Salidian polis Inactive 9 4 12 4 8 8 0 5 28 5.0 16 9/10 at Salidian polis Inactive 9 10 12 2 0 2 0 5 85 17.0 27 9/10 at Salidian polis Inactive 9 10 12 2 0 2 0 5 85 17.0 27 9/10 at Salidian polis Inactive 9 10 12 2 0 2 0 5 85 17.0 27 9/10 at Salidian polis Inactive 9 10 12 2 0 2 0 5 85 17.0 27 9/10 at Salidian polis Inactive 9 10 12 2 0 2 0 0 0 0 0 9/10 at Salidian polis Inactive 9 10 12 12 12 12 12 12 12	074 d Miami
9/07 at Miami Inactive 09/07 at Miami Inactive 09/07 at Miams 09	074 d Miami
907 at Miami Inactive 907 at Miami Inactive 909 10 38 3.8 10 0 3 30 10 0 26 914 at Minnesota Inactive 909 10 10 10 10 10 10 1	074 OPPONENT P/S NO YDS AVG LG TD NO YDS AVG TD TD NO YDS AVG TD NO YDS AVG TD NO YDS AVG TD NO YD
1070 at Miami mactive mactiv	OFFICIAL OPPONENT P/S NO YDS AVG C TO NO YDS AVG
9/07 at Miami Inactive 9/07 at Miami Inactive 9/07 at Miams 10 0 3 3 0 0 0 26 9/14 at Minnesota Inactive 9/17 at New Orleans p 2 11 5.5 7 0 8 85 10.6 2 9/15 Oakland Inactive 9/17 at New Orleans p 2 11 5.5 7 0 8 85 10.6 2 9/17 Oakland Inactive 9/18 Oakland Oakl	074 OPPONENT PIS NO YDS AVG LG TD NO YDS AVG
9/07 at Miami Inactive 9/07 at Miami Inactive 9/07 at Miami Inactive 9/07 at Miams 10 0 3 3 0 0 0 26 9/14 at Minnesota Inactive 9/07 at Mew Orleans p 2 11 5.5 7 0 8 85 10.6 2 9/19 at Kansas City p 3 21 7.0 11 0 3 15 5.0 11 0 9/19 at Kansas City p 10 38 3.8 10 0 3 30 10.0 26 9/19 at Kansas City p 3 21 7.0 11 0 3 15 5.0 11 0 9/19 at Kansas City p 3 21 7.0 10 11 11.0 11 11.0 9/19 at Kansas City p 3 21 7.0 10 11 11.0 9/19 at Kansas City p 10 38 3.8 10 0 3 30 10.0 9/17 at Mew Orleans p 2 11 5.5 7 0 8 85 10.6 9/17 at Mew Orleans p 2 11 5.5 7 0 8 85 10.6 9/17 at Mew Orleans p 2 11 5.5 7 0 10 9/17 at Mew Orleans p 2 11 5.5 7 0 10 9/17 at Mew Orleans p 2 11 5.5 7 0 8 85 10.6 9/17 at Mew Orleans p 2 11 2 11 9/18 at Buffalo 10 2 3 15 5.0 11 9/18 at Buffalo 10 2 3 15 5.0 11 9/18 at Miami 10 10 10 10 9/18 at Miami 10 10 9/18 at Miami 10 10 9/18 at Miami 10 10 9/1	OPPONENT P/S NO YDS AVG G TD NO YDS AVG TD N
9/07 at Miami Inactive 9/07 at Miami Inactive 9/07 at Miams 10 0 3 3 0 0 0 26 9/14 at Minnesota Inactive 9/07 at Mew Orleans p 2 11 5.5 7 0 8 85 10.6 2 9/15 at Kansas City p 3 21 7.0 11 0 3 15 5.0 11 0 9/17 at Mew Orleans p 2 11 5.5 7 0 8 85 10.6 2 9/18 at Kansas City p 3 21 7.0 11 0 3 15 5.0 11 0 9/19 at Kansas City p 3 21 7.0 10 47 47 9 9/10 at Kansas City p 3 21 7.0 11 0 3 15 5.0 11 0 9/17 at Mew Orleans p 2 11 5.5 7 0 8 85 10.6 2 9/18 at Kansas City p 3 21 7.0 10 11 11 11 11 9/19 at Kansas City p 3 21 7.0 10 21 11 0 9/17 at Mew Orleans p 2 11 5.5 7 0 8 85 10.6 2 9/18 at Kansas City p 3 21 7.0 10 11 11 11 9/19 at Kansas City p 3 21 12 11 0 10 9/18 at Minemesta 11 11 11 9/19 at Kansas City p 10 38 3.8 10 0 3 3 0 0.0 9/18 at Kansas City p 3 21 12 11 10 9/19 at Kansas City p 10 38 3.8 10 0 3 3 0 0.0 9/17 at Mew Orleans p 2 11 5.5 7 0 8 85 10.6 9/18 at Kansas City p 10 38 3.8 10 0 0 3 3 0 0.0 9/17 at Mew Orleans p 2 11 5.5 7 0 8 85 10.6 9/18 at Kansas City p 10 12 11 11 9/19 at Kansas City p 10 12 11 10 9/18 at Kansas City p 10 12 11 11 11 9/19 at Kansas City p 10 13 13 13 9/18 at Kansas City p 10 11 11 11 9/18 at Kansas City p 10 12 11 11 11 9/18 at Kansas City p 10 12 11 11 11 9/18 at Kansas City p 10 12 11 11 9/18 at Kansas City p 10 12 11 11 11 9/18 at Kansas City p 10 12 11 11 11 9/18 at Kansas City p 10 12 11 11 11 9/18 at Kansas City p 10 12 11 11 11 9/18 at Kansas City p 10 12 11 11 11 9/18 at Kansas City p 12 11 11 11 9/18 at Kansas City p 12 11 11 12 9/18 at Kansas City p	OPPONENT P/S NO YDS AVG G TO NO YDS AVG TO NO YDS AVG G TO NO YDS AVG TO NO YDS AVG G TO NO YDS AVG TO NO YDS AVG G TO NO YDS AVG
9/07 at Miami Inactive 9/07 at Miami Inactive 9/07 at Miams 10 0 0 3 0 10.0 26 9/14 at Minnesota Inactive 9/07 at Minnesota 9/07 at Mew Orleans p 2 11 5.5 7 0 8 85 10.6 2 4 9/12 Oakland Inactive 9/12 Oakland Oa	OPPONENT P/S NO YDS AVG G TO NO YDS AVG TO NO YDS AVG G TO NO YDS AVG TO NO YDS AVG G TO NO YDS AVG TO NO YDS AVG TO NO YDS AVG G TO NO YDS AVG TO NO YDS AVG G TO NO YDS AVG TO NO YD
9/07 at Miami Inactive 9/07 at Miami Inactive 9/07 at Miami Inactive 9/07 at Miami New Orleans p 10 38 3.8 10 0 3 30 10.0 26 9/14 at Minnesola Inactive 9/07 at Mew Orleans p 2 11 5.5 7 0 8 85 10.6 2 9/07 at Kansas City p 3 21 7.0 11 0 3 15 5.0 11 0 9/07 at Kansas City p 10 38 3.8 10 0 3 30 10.0 26 9/07 at Kansas City p 3 21 7.0 11 0 3 15 5.0 11 0 9/07 at Kansas City p 3 21 7.0 12 0 12 9/07 at Buffalo Inactive 9 10/01 Carolina 5 1 7 7.0 7 0 10 47 47 79 9/07 at Buffalo Inactive 9 10/05 12 12 12 12 9/07 at Green Bay Inactive 9 10/02 12 12 12 12 9/07 at San Diego Inactive 9 10/02 12 12 12 9/07 at San Diego Inactive 9 10/02 12 12 12 9/07 at San Diego Inactive 9 10/02 12 13 13 3 3 3 10.0 0 9/07 at San Diego Inactive 9 10/02 12 13 13 13 7 9/07 at San Diego Inactive 9 10/02 12 13 13 13 13 7 9/07 at San Diego Inactive 9 10/02 12 13 13 13 13 7 9/07 at San Diego Inactive 9 10/02 12 13 13 13 13 13 13 1	OPPONENT P/S NO YDS AVG G TD NO YDS AVG G TD NO YDS AVG G TD NO YDS AVG TD N
9/07 at Miami Inactive 09/07 Kansas City 0 10 38 3.8 10 0 3 30 10.0 26 9/14 at Minnesota Inactive 09/07 at New Orleans 09/17 at New Orleans 09/18 at New Orleans 09/1	OPPONENT P/S NO YDS AVG G TO NO YDS AVG G TO NO YDS AVG G TO NO YDS AVG TO N
9/07 at Miami Inactive 9/07 at Miami Inactive 9/07 at Miams 10 0 0 0 0 0 0 0 0 0 0 0 0 0 0 0 0 0	OPPONENT P/S NO YDS AVG G TO NO YDS AVG G TO NO YDS AVG G TO NO YDS AVG TO N
9/07 at Miami Inactive 9/07 at Miami Inactive 9/07 at Miams 10 10 38 3.8 10 0 3 3 10 0 26 9/14 at Minnesola Inactive 9/07 at New Orleans p 2 11 5.5 7 0 8 85 10.6 2 9/15 at Kansas City p 3 21 7.0 11 0 3 15 5.0 11 0 10/01 9/17 at New Orleans p 2 11 5.5 7 0 8 85 10.6 2 9/18 at Kansas City p 3 21 7.0 11 0 3 15 5.0 11 0 10/01 9/19 at Kansas City p 3 21 7.0 10 47 47 9 9/10 by at Kansas City p 3 21 7.0 10 47 47 9 9/10 at Kansas City p 3 21 7.0 10 47 47 9 9/10 at Kansas City p 3 21 7.0 10 47 47 9 9/10 at Kansas City p 3 21 7.0 10 47 47 9 9/10 at Miami 10 10 10 10 10 9/10 at My. Jets Inactive 10/15 10/22 10 10/25 9/10 at Green Bay 10 2 2 0 5 85 10 9/10 at Green Bay 10 10 10 10 10 10 10 9/10 at Green Bay 10 10 10 9/10 at Green Bay 10 10 10 10 9/10 at Green Bay 10 10 10 10 9/10 at Green Bay 10 10 10 9/10 at Green Bay 10 10 10 10 10 9/10 at Green Bay 10 10 10 10 10 9/10 at Green Bay 10 10 10 10 10 10 9/10 at Green Bay 10 10 10 10 10 10 10 1	OPPONENT PS NO YDS AVG G TD NO YDS AVG
9/07 at Miami Inactive	OPPONENT P/S NO YDS AVG G TO NO YDS AVG G TO NO YDS AVG G TO NO YDS AVG TO N
9/07 at Miami Inactive 09/07 Kansas City 0 10 38 3.8 10 0 3 30 10.0 26 9/14 at Minnesota Inactive 09/07 Kansas City 0 10 38 3.8 10 0 3 30 10.0 26 9/15 20 20 20 20 20 20 20 2	OPPONENT P/S NO YDS AVG G TO NO YDS AVG G TO NO YDS AVG G TO NO YDS AVG TO N
9/07 at Miami Inactive 09/07 at Memoreta 1 Inactive 09/07 at New Orleans p 2 1 11 5.5 7 0 8 8 51 0.6 24 9/21 0akland 1 Inactive 09/24 Houston p 5 17 3.4 6 0 1 11 11.0 11.0 1	OPPONENT P/S NO YDS AVG G TD NO YDS AVG TD NO YDS AVG G TD NO YDS AVG TD NO YDS AVG G TD NO YDS AVG TD NO YD
9/07 at Miami Inactive 09/07 at Miami Inactive 09/07 at Miams City p 10 38 3.8 10 0 3 3 0 10.0 26 9/14 at Minnesola 9/12 Oakland 0akland 0akland 1nactive 09/17 at New Orleans p 2 11 5.5 7 0 8 85 10.6 2 4 9/12 Oakland 1nactive 09/12 At Houston p 5 17 3.4 6 0 1 11 11.0 11 9/12 at Kansas City p 3 21 7.0 11 0 3 15 5.0 11 0 10/01 Carolina S 1 7 7.0 7 0 10 47 47 9 9/10 Cincinnati Inactive 10/05 at Tampa Bay p 2 3 15 5.0 12 0 7 57 8.1 24 9/12 at Buffalo Inactive 10/05 at Tampa Bay p 2 3 3 7.7 9 0 4 22 5.5 16 10/12 at Buffalo Inactive 10/05 at Tampa Bay p 2 3 3 7.7 9 0 4 22 5.5 16 10/16 M.Y. Jets Inactive 10/12 Atlanta p 4 19 4.8 8 0 5 28 5.6 16 10/16 Cincinago p 6 17 2.8 4 0 10/29 La. Chargers p 1 2 2 0 2 0 5 85 17.0 27 10/10 Denver Inactive 11/12 at Denver p 2 7 3.5 4 0 3 11 3.7 8	OPPONENT P/S NO YDS AVG G TO NO YDS AVG G TO NO YDS AVG G TO NO YDS AVG TO N
9/07 at Miami Inactive 9/07 at Miami Inactive 9/07 at Miams 1/08 at	074 OPPONENT P/S NO YDS AVG C
9/07 at Miami Inactive 09/07 at New Orleans p 2 1 15.5 7 0 8 85 10.6 24 9/14 at Minnesota Inactive 09/17 at New Orleans p 2 1 15.5 7 0 8 85 10.6 24 9/21 Oakland Inactive 09/24 Houston p 5 17 3.4 6 0 1 111.0 11.0 11.0 11.0 11.0 11.0 11	014 OPPONENT P/S NO YDS AVG E T NO YDS AVG LG TD NO <th< td=""></th<>
9/07 at Miami Inactive 09/07 at New Orleans p 2 1 15.5 7 0 8 8 5 10.6 24 9/14 at Minnesota Inactive 09/17 at New Orleans p 2 11 5.5 7 0 8 8 5 10.6 24 9/12 Oakland Inactive 09/24 Houston p 5 17 3.4 6 0 1 11 11.0 11 9/12 at Runsas City p 3 21 7.0 11 0 3 15 5.0 11 0 10/01 Carolina S 1 7 7 7.0 7 0 10 47 47 9 1/07 Circinnati Inactive 10/05 at N.Y. Jets p 3 2 3 7.7 9 0 4 2 2 5.5 16	014 OPPONENT P/S NO 7DS AVG L6 TD NO PDS AVG L6 TD NO <
9/07 at Miami Inactive 09/07 at Miami Condition 1 Inactive 09/07 at Mansas City p 10 38 3.8 10 0 3 30 10.0 26 4 10.0 4 10	014 OPPONENT P/S NO 7DS AVG L6 T NO VDS AVG L6 TD NO ND AVG ND AVG ND <t< td=""></t<>
9/07 at Miami Inactive 09/07 Kansas City p 10 38 3.8 10 0 3 30 10.0 26 9/14 at Minnesota Inactive 09/17 at New Orleans p 2 11 5.5 7 0 8 8 51 0.6 24 9/21 Oakland Inactive 09/24 Houston p 5 17 3.4 6 0 1 11 11.0 11 9/29 at Kansas City p 3 21 7.0 11 0 3 15 5.0 11 0 10/01 Carolina S 1 7 7.0 7 0 10 47 4.7 9	014 OPPONENT P/S NO YDS AVG LG TD NO YDS AVG LG TD NO YDS AVG LG TD NO VDS AVG LG AVG ND AVG LG TD NO VDS AVG LG AVG ND AVG LG AVG ND AVG AVG LG AVG ND AVG ND AVG LG AVG ND AVG ND AVG LG AVG ND
9/07 at Miami Inactive	0914 OPPONENT P/S NO YDS AVG LG TD NO YDS AVG LG AVG ND ND ND YDS AVG LG AVG ND ND ND ND AVG LG AVG ND
9/07 at Miami Inactive	014 OPPONENT P/S NO YDS AVG LG TD NO YDS AVG LG D NO YDS AVG NO YDS AVG LG NO YDS AVG NO YDS A
9/07 at Miami Inactive 09/07 Kansas City p 10 38 3.8 10 0 3 30 10.0 26	014 OPPONENT P/S NO YDS AVG LG TD NO YDS AVG LG TD 2017 OPPONENT P/S NO YDS AVG LG TD NO YDS AVG LG 50 NO YD
	014 OPPONENT P/S NO YDS AVG LG TD NO YDS AVG LG TD 2017 OPPONENT P/S NO YDS AVG LG TD NO YDS AVG LG

					RI	USHIN			RE	CEIVI	VING							
2016		OPPONENT	P/S	NO	YDS	AVG	LG	TD	NO	YDS	AVG	LG	TD					
09/11	at	Arizona	p	1	4	4.0	4	0	5	40	8.0	21	0					
09/18		Miami	p	4	19	4.8	16	0	2	10	5.0	5	0					
09/22		Houston	p	3	12	4.0	7	0	1	2	2.0	2	0					
10/02		Buffalo	р	4	12	3.0	7	0	5	50	10.0	16	0					
10/09	at	Cleveland	р	5	26	5.2	8	0	4	63	15.8	36						
10/16		Cincinnati	p	7	19	2.7	7	0	8	47	5.9	15t	2					
10/23	at	Pittsburgh	p	0	0	0.0	0	0	2	32	16.0	19t	1					
10/30	at	Buffalo	S	2	15	7.5	8	0	2	14	7.0	8	0					
11/13		Seattle	S	2	5	2.5	3	0	4	32	8.0	13	0					
11/20	at	San Francisco	р	0	0	0.0	0	0	6	63	10.5	25	1					
11/27	at	N.Y. Jets	S	0	0	0.0	0	0	4	22	5.5	11	0					
12/04		Los Angeles	S	3	17	5.7	9	0	4	18	4.5	9	0					
12/12		Baltimore	p	2	3	1.5	5	0	3	81	27.0	61	0					
12/18	at	Denver	р	3	11	3.7	8	0	3	24	8.0	16	0					
12/24		N.Y. Jets	р	1	14	14.0	14	0	3	32	10.7	25t	1					
01/01	at	Miami	р	2	9	4.5	7	0	4	21	5.3	8	0					
2016 T	otal	s	16/4	39	166	4.3	16	0	60	551	9.2	61	5					
01/14		Houston	p	0	0	0.0	0	0	1	19	19.0	19t	1					
01/22		Pittsburgh	р	1	0	0.0	0	0	3	8	2.7	5	0					
02/05		Atlanta	p	6	29	4.8	10	2	14	110	7.9	28	1					
2016 P	ost	season	3/0	7	29	4.1	10	2	18	137	7.6	28	2					



JOEJUAN **WILLIAMS**

🤝 **33** | CORNERBACK

HT: 6-3 | WT: 212 | Born: 12/6/1997 | Exp. (NFL/Patriots): Rookie

GP/GS (Playoffs): 9/0 (1/0) | **Acq:** D2-19 (45th) **College:** Vanderbilt | **Hometown:** Nashville, Tenn.

PRONOUNCED joe-WAHN CAREER TRANSACTIONS

Joejuan Williams was drafted by the New England Patriots in the second round (45th overall) of the 2019 NFL Draft.

SEASONAL REVIEWS

2019 (9/0, 1/0)

- · Was inactive for seven games during the regular-season.
- Made his NFL debut on special teams during the win vs. the N.Y. Jets (9/22).
- Saw his first defensive snaps of the season while also contributing on special teams in the win at Washington (10/6).
- Recorded his career first tackle and pass defensed after entering the game as a reserve on defense and special teams in the win at N.Y. Jets (10/21).
- Contributed on defense and special teams and recorded one special teams tackle in the win vs. Dallas (11/24).
- Contributed on defense and special teams, seeing increased playing time at corner late in the game after Jonathan Jones left the game due to injury in the win at Cincinnati (12/15).
- Saw his most extensive playing time of the season filling in for Jonathan Jones, who missed the game due to injury in the win vs. Buffalo (12/21). Made one tackle in the game.
- Made a season-high two tackles in the loss vs. Miami (12/29).
- Provided contributions on defense and special teams while leading the team with two special teams tackles in the AFC Wild Card loss vs. Tennessee (1/4).

COLLEGE

- Played in 36 career games over three seasons and posted 119 tackles, four interceptions, 30 passes defensed and one forced fumble.
- Played in 13 games with 12 starts as a junior and totaled 61 tackles, four interceptions and 18 passes defensed.

EXTRA POINTS

- CB Joejuan Williams became the second Vanderbilt player to be drafted by the Patriots under Bill Belichick. The Patriots drafted OL Thomas Welch in the seventh round out of Vanderbilt in 2010.
- Earned All-SEC honors as a junior from both SEC head coaches and Associated Press.
- Named to the SEC Academic Honor Roll team as a sophomore and junior.
- Started all 12 games for the Commodores as a sophomore and registered 39 tackles, led the team with 10 passes defensed and forced one fumble.
- One of six true freshmen to see action at Vanderbilt, appearing in all 13 games. Finished the year with 19 tackles and two passes defensed.

PERSONAL

- Played only two years of varsity football and did not play as a senior after a hardship appeal was denied by the state high school governance association.
- As a junior at Father Ryan High School, registered 48 tackles, two interceptions and 11 passes defensed. Earned All-State and All-Conference honors for his efforts.
- Also participated in track & field.
- Majored in economics at Vanderbilt.

NOTES

- The Patriots drafted a defensive back in the second round
 of the draft for the second straight season with the selection of CB Joejuan Williams with the 45th pick overall. In
 the 2018 draft, the Patriots selected DB Duke Dawson Jr. in
 the second round with the 56th pick overall.
- The Patriots traded a second round pick (56th overall) and a third round pick (101st overall) to the L.A. Rams to move up to the 45th pick overall in the second round to pick Williams.

JOEJUAN WILLIAMS **STATISTICS**

POS: CB HT: 6-3 WT: 212 LBS YEAR: ROOKIE ACQ: D2-19 (45TH) COLLEGE: VANDERBILT BORN: 12/6/97

REGULAR SEASON STATISTICS

TAC						CKLES				NTERC	EPTIO	NS		- 1	ИISC	ELLAN	IEOU:	S
Year	Team	G/S	TT	UT	Α	S	YDS	NO	YDS	AVG	LG	TD	PD	FF	FR	YDS	TD	SPT
2019	Patriots	9/0	4	3	1	0.0	0.0	0	0	0.0	0	0	0	0	0	0	0	1
Totals	– 1 Year	9/0	4	3	1	0.0	0.0	0	0	0.0	0	0	0	0	0	0	0	1

POSTSEASON STATISTICS

				T.	ACKL	.ES			- 11	NTERC	EPTIO	NS		- 1	MISCELLANEOUS					
Year	Team	G/S	TT	UT	Α	S	YDS	NO	YDS	AVG	LG	TD	PD	FF	FR	YDS	TD	SPT		
2019	Patriots	1/0	0	0	0	0.0	0.0	0	0	0.0	0	0	0	0	0	0	0	2		
Totals - 1 Year		1/0	0	0	0	0.0	0.0	0	0	0.0	0	0	0	0	0	0	0	2		



CHASE WINOVICH

🤝 **50** | DEFENSIVE LINE

HT: 6-3 | WT: 250 | Born: 4/19/1995 | Exp. (NFL/Patriots): Rookie GP/GS (Playoffs): 16/0 (1/0) | Acq: D3a-19 (77th)

College: Michigan | Hometown: Jefferson Hills, Pa.

PRONOUNCED WIN-o-vich CAREER TRANSACTIONS

Chase Winovich was drafted by the New England Patriots in the third round (77th overall) of the 2019 NFL Draft.

SEASONAL REVIEWS

2019 (16/0, 1/0)

- Made his NFL debut in a reserve role on the defensive line and made one tackle in the season-opeing victory vs. Pittsburgh (9/8).
- Contributed in a reserve role on the defensive line with two tackles while also adding 1½ sacks in the win at Miami (9/15). He combined with LB Jamie Collins for his first-career sack in the third quarter and then picked up his first solo sack for an 8-yard loss in the fourth quarter. Was named Pepsi NFL Rookie of the Week for his efforts.
- Contributed defensively with one tackle and combined with LB Kyle Van Noy for a half-sack during the win vs. N.Y. Jets (9/22).
- Made one tackle and added a sack for an 11-yard loss in the victory at Buffalo (9/29).
- Made two tackles and added a sack for an 8-yard loss in the win at Washington (10/6). He has now had at least a half-sack in four straight games, tying a team record for a rookie.
- Scored his first career touchdown when he returned a blocked punt by RB Brandon Bolden six yards for a first quarter score in the win vs. N.Y. Giants (10/10). Also added a tackle on special teams.
- Contributed on defense with a half-sack in the win vs. Cleveland (10/27). Combined with Adam Butler on the half-sack in the fourth quarter
- Made two tackles on defense and added one tackle on special teams in the win at Philadelphia (11/17).
- Contributed on defense and special teams and recorded one sack in the loss at Houston (12/1).
- Saw limited defensive snaps and contributed on special teams in the AFC Wild Card loss vs. Tennessee (1/4).

COLLEGE

- Four-year letter-winner at Michigan, playing in 45 games with 26 starts and totaled 185 tackles, 45 tackles for loss, 18 sacks, three forced fumbles and five fumble recoveries.
- Earned Associated Press third-team All-American honors as a senior in 2018.
- · Two-time All-Big 10 honoree in 2017 and 2018.

EXTRA POINTS

- The Patriots made three picks in the third-round, selecting DL Chase Winovich, RB Damien Harris and OL Yodny Cajuste. It marked the second time in team history that the team had three picks in the third round. The Patriots also made three third-round picks in the 2016 draft with OL Joe Thuney, QB Jacoby Brissett and DL Vincent Valentine.
- Started all 13 games along the defensive line as a fifth-year senior and totaled 69 tackles, 17 tackles for loss and five sacks
- Was a semifinalist for the Chuck Bednarik Award as a senior, given to the nation's best defensive college football player.
- Started all 13 games as a senior and led the defensive line with 79 tackles, 18 tackles for loss and eight sacks.
- Played in all 13 games with two starts at defensive end as a junior and posted 25 tackles, 9½ tackles for loss, five sacks and one forced fumble.
- · Redshirted as a freshman in 2014.

PERSONAL

- Played linebacker and quarterback at Thomas Jefferson High School in Jefferson Hills, Pa.
- Totaled 149 tackles, 22s sacks, seven fumble recoveries and one interception on defense and carried the ball 119 times for 1,031 yards and 17 touchdowns on offense during his career.
- Registered 57 tackles, 13 sacks, three forced fumbles and three fumble recoveries as a senior.
- Completed 14-of-29 passes for 210 yards and three touchdowns and registered 981 yards on 115 carries as a senior.
- Enrolled in the College of Literature, Science and the Arts, majoring in Evolutionary Anthropology.
- Father, Peter, played basketball at Bethany College (1977-81) and mother, Nina, was a presidential fitness award recipient.

NOTES

 The Patriots selected DL Chase Winovich in the third round out of Michigan. Winovich is the fifth player from Michigan to be drafted by the Patriots under Bill Belichick, joining QB Tom Brady (2000), LB Shawn Crable (2008), P Zoltan Mesko (2010) and WR Jeremy Gallon (2014).

CHASE WINOVICH STATISTICS

POS: DL HT: 6-3 WT: 250 LBS YEAR: ROOKIE ACQ: D3a-19 (77TH) COLLEGE: MICHIGAN BORN: 4/19/95

REGULAR SEASON STATISTICS -

				T.	4CKL	.ES			- 11	NTERC	EPTIO	NS		- 1	MISC	ELLAN	EOUS	5
Year	Team	G/S	TT	UT	Α	S	YDS	NO	YDS	AVG	LG	TD	PD	FF	FR	YDS	TD	SPT
2019	Patriots	16/0	20	12	8	5.5	36.5	0	0	0.0	0	0	0	0	0	0	0	4
Totals	– 1 Year	16/0	20	12	8	5.5	36.5	0	0	0.0	0	0	0	0	0	0	0	4

Additional Statistics: 1 Touchdown on a Blocked Punt Return for 6 yards vs. New York Giants (10/10).

POSTSEASON STATISTICS -

				TA	ACKL	ES			11	NTERC	EPTIO	NS		1	MISC	ELLAN	EOUS	S
Year	Team	G/S	TT	UT	Α	S	YDS	NO	YDS	AVG	LG	TD	PD	FF	FR	YDS	TD	SPT
2019	Patriots	1/0	0	0	0	0.0	0.0	0	0	0.0	0	0	0	0	0	0	0	0
Totals	– 1 Year	1/0	0	0	0	0.0	0.0	0	0	0.0	0	0	0	0	0	0	0	0



DEATRICH **WISE JR**.



HT: 6-5 | WT: 275 | Born: 7/26/1994 | Exp. (NFL/Patriots): 3/3

GP/GS (Playoffs): 46/11 (5/2) | **Acq:** D4-17 (131st) **College:** Arkansas | **Hometown:** Carrollton, Texas



PRONOUNCED DEE-tritch CAREER TRANSACTIONS

Deatrich Wise, Jr. was drafted by the New England Patriots in the fourth round (131st overall) of the 2017 NFL Draft.

SEASONAL REVIEWS 2019 (13/3, 1/1)

- Contributed in a reserve role on the defensive line with one tackle, a sack and a forced fumble in the season-opening victory vs. Pittsburgh (9/8).
- Was inactive for the victory at Miami (9/15).
- Started at defensive end for the first time during the season and made two tackles in the win at N.Y. Jets (10/21).
- · Made three tackles in the win vs. Cleveland (10/27).
- · Was active but did not play in the loss at Baltimore (11/3).
- Started along the defensive line for the third time in the season and made two tackles and one sack in the loss vs. Kansas City (12/8).
- Contributed on defense as a key reserve and led the team with seven tackles in the win at Cincinnati (12/15).
- Started along the defensive line and registered four tackles in the AFC Wild Card loss vs. Tennessee (1/4).

2018 (16/5, 1/1)

- Appeared in all 16 regular-season games with five starts and finished with a career-best 30 tackles, while also adding 4½ sacks.
- Missed the first two postseason contests due to injury but started at defensive end and made five tackles in the Super Bowl LIII victory vs. the Los Angeles Rams (2/3).
- Contributed as a reserve defensive end in the season-opening victory vs. Houston (9/9), finishing with three tackles total and 1½ sacks of QB Deshaun Watson for a total of 7½ yards lost.
- Totaled four tackles as a reserve defensive end and had a 7-yard sack of QB Matthew Stafford at Detroit (9/23).
- Contributed as a reserve defensive lineman and made two tackles, while also adding a sack of QB Mitchell Trubisky for a 4-yard loss during the win at Chicago (10/21).
- Made his first start of the season and finished with one tackle as a defensive end in the win at Buffalo (10/29).
- Contributed in a reserve role on the defensive line and made one tackle, while also adding a sack of QB Josh McCown for a 7-yard loss in the win at the New York Jets (11/25).

2017 (16/3, 3/0)

- Appeared in all 16 regular-season games with three starts as a rookie and logged 26 tackles, five sacks and one pass defensed.
- Appeared in all three postseason contests as a reserve and tallied four tackles and two sacks.
- Contributed in a reserve role at defensive end and made his first career tackle and sack when he dropped QB Alex Smith for a 12-yard loss in the second quarter of the season-opener vs. Kansas City (9/7).
- Was a key contributor in a reserve role at defensive end with two tackles for loss, five quarterback hits and a sack for an 8-yard loss, for the second-consecutive game in the win at New Orleans (9/17). Became the first Patriots rookie to have a sack in his first two NFL games since Chandler Jones in 2012.
- Made his first-career start on the defensive line and finished with two tackles in the win at N.Y. Jets (10/15).
- Contributed on defense with two tackles, while adding a sack of QB Tyrod Taylor for a 4-yard loss in the first quarter and adding another half sack late in the fourth quarter of the win vs. Buffalo (12/24).
- Made his postseason debut in a reserve role at defensive end and had the first multi-sack game of his career to go along with two tackles in the Divisional Playoff victory vs. Tennessee (1/13). Took down QB Marcus Mariota for a 4-yard loss on Tennessee's opening drive of the game and added his second sack for an 8-yard loss in the fourth quarter.

COLLEGE

- Played in 50 games with 10 starts at Arkansas and tallied 112 tackles, 16½ sacks, 17 quarterback hurries, six passes defensed and four forced fumbles.
- Ranks 10th in school history with 16½ career sacks.
- Served as a team captain as a senior in 2016. Played in 13 games with eight starts and totaled 49 tackles. Finished second on the team with 3½ sacks. Also forced one fumble, notched seven quarterback pressures and three passes defensed.
- Played in all 13 games as a junior and led the team with eight sacks. Also posted 31 tackles, three forced fumbles, five quarterback pressures and three passes defensed.
- Saw action in 10 contests and started once at defensive end as a sophomore. Logged 13 tackles and two sacks.
- Played in all 12 games as a freshman and totaled 17 tackles, two sacks, one fumble recovery and two quarterback hurries.

PERSONAL

- Recorded 113 tackles, including 12 for loss with 10 sacks, two forced fumbles, two quarterback hurries and one blocked field goal in 2011 while helping Hebron (Texas) High School to the state playoffs. Following his senior campaign, he was named District 8-5A Defensive Player of the Year.
- In his junior season, he totaled 40 tackles, including seven sacks.
- Chose Arkansas after also receiving offers from Texas A&M, Vanderbilt, Arizona, Purdue and Wake Forest.
- · Son of Deatrich Sr. and Sheila Wise.
- Father was drafted in the ninth round of the 1988 NFL Draft by the Seattle Seahawks and also spent time with the New Orleans Saints and the CFL's British Columbia Lions.

- Has two younger brothers that played college football.
 Daniel played defensive tackle at Kansas and has joined
 Dallas as a rookie free agent, while Solomon played defensive end at the University of Texas San Antonio.
- · Earned his undergraduate degree in kinesiology in 2016.
- Earned 2012-13 First-Year SEC Academic Honor Roll honors.
- · Married wife, Chanell, in the 2019 offseason.

DEATRICH WISE JR. **STATISTICS**

POS: DL HT: 6-5 WT: 275 LBS YEAR: 3RD ACQ: D4-17 (131ST) COLLEGE: ARKANSAS BORN: 7/26/94

REGULAR SEASON DEFENSIVE STATISTICS

				7	ACKL	.ES			- II	NTERC	EPTIO	NS		- 1	MISC	ELLAN	EOUS	S
Year	Team	G/S	TT	UT	Α	S	YDS	NO	YDS	AVG	LG	TD	PD	FF	FR	YDS	TD	SPT
2017	Patriots	16/3	26	16	10	5.0	38.0	0	0	0.0	0	0	1	0	0	0	0	0
2018	Patriots	16/5	30	15	15	4.5	25.5	0	0	0.0	0	0	0	0	0	0	0	0
2019	Patriots	13/1	27	22	5	2.0	12.0	0	0	0.0	0	0	0	1	0	0	0	0
Totals	– 3 Years	45/11	83	53	30	11.5	75.5	0	0	0.0	0	0	1	1	0	0	0	0

POSTSEASON DEFENSIVE STATISTICS

				TA	4CKL	ES			- II	NTERC	EPTIO	NS		- 1	MISC	ELLAN	IEOU:	S
Year	Team	G/S	TT	UT	Α	S	YDS	NO	YDS	AVG	LG	TD	PD	FF	FR	YDS	TD	SPT
2017	Patriots	3/0	4	3	1	2.0	12.0	0	0	0.0	0	0	0	0	0	0	0	0
2018	Patriots	1/1	5	3	2	0.0	0.0	0	0	0.0	0	0	0	0	0	0	0	0
2019	Patriots	1/1	4	2	2	0.0	0.0	0	0	0.0	0	0	0	0	0	0	0	0
Totals -	- 3 Years	5/2	11	8	5	2.0	12.0	0	0	0.0	0	0	0	0	0	0	0	0

WISE'S CAREER **GAME-BY-GAME**

2017	OPPONENT	P/S	TT	UT	Α	S	YDS II	NT	YDS F	D	FF	FR S	SPT	2018		OPPONENT	P/S	TT	UT	Α	S	YDS	INT	YDS I	PD	FF	FR :	SPT
09/07	Kansas City	p	1	1	0	1.0	12.0	-	-	-	-	-	-	09/09		Houston	p	3	2	1	1.5	7.5	-	-	-	-	-	-
09/17 at	New Orleans	p	2	2	0	1.0	8.0	-	-	-	-	-	-	09/16	at	Jacksonville	p	0	0	0	-	-	-	-	-	-	-	-
09/24	Houston	p	2	1	1	-	-	-	-	1	-	-	-	09/23	at	Detroit	p	4	3	1	1.0	7.0	-	-	-	-	-	-
10/01	Carolina	p	1	1	0	-	-	-	-	-	-	-	-	09/30		Miami	p	1	0	1	-	-	-	-	-	-	-	-
10/05 at	Tampa Bay	p	1	1	0	1.0	10.0	-	-	-	-	-	-	10/04		Indianapolis	p	1	1	0	-	-	-	-	-	-	-	-
10/15 at	N.Y. Jets	S	2	0	2	-3	-	-	-	-	-	-	-	10/14		Kansas City	p	0	0	0	-	-	-	-	-	-	-	-
10/22	Atlanta	S	2	2	0	-	-	-	-	-	-	-	-	10/21	at	Chicago	p	2	2	0	1.0	4.0	-	-		-	-	-
10/29	L.A. Chargers	p	1	0	1	-	-	-	-	-	-	-	-	10/29	at	Buffalo	S	1	1	0	-	-	-	-	-	-	-	-
11/12 at	Denver	p	1	1	0	-	-	-	-	-	-	-	-	11/04		Green Bay	S	3	1	2	-	-	-	-	-	-	-	-
11/19 at	Oakland Park	p	3	3	0	-	-	-	-	-	-	-	-	11/11	at	Tennessee	S	5	2	3	-	-	-	-	-	-	-	-
11/26	Miami	p	1	1	0	-	-	-	-	-	-	-	-	11/25	at	N.Y. Jets	p	1	1	0	1.0	7.0	-	-	-	-	-	-
12/03 at	Buffalo	S	4	1	3	-	-	-	-	-	-	-	-	12/02		Minnesota	p	0	0	0	-	-	-	-	-	-	-	-
12/11 at	Miami	p	0	0	0	-	-	-	-	-	-	-	-	12/09	at	Miami	p	3	0	3	-	-	-	-		-	-	-
12/17 at	Pittsburgh	p	2	0	2	0.5	4.0	-	-	-	-	-	-	12/16	at	Pittsburgh	p	0	0	0	-	-	-	-	-	-	-	-
12/24	Buffalo	p	2	1	1	1.5	4.0	-	-	-	-	-	-	12/23		Buffalo	S	1	0	1	-	-	-	-	-	-	-	-
12/31	N.Y. Jets	p	1	1	0	-	-	-	-	-	-	-	-	12/30		N.Y. Jets	S	5	2	3	1.0	5.0	-	-	-	-	-	-
2017 Tota	ls	16/3	26	16	10	5.0	38.0	0	0	1	0	0	0	2018	Tota	ls	16/5	30	15	15	4.5	25.5	0	0	0	0	0	0
01/13	Tennessee	p	2	2	0	2.0	12.0	-	-	-	-	-	-	01/13		L.A. Chargers				- 1	nactiv	e						
01/21	Jacksonville	p	2	1	1	-	-	-	-	-	-	-	-	01/20	at	Kansas City				- 1	nactiv	e						
02/04	Philadelphia	p	0	0	0		-	-	-	-	-	-	-	02/03		L.A. Rams	S	5	3	2		-	-	-		-	-	
2017 Post	season	3/0	4	3	1	2.0	12.0	0	0	0	0	0	0	2018	Post	season	1/1	5	3	2	0.0	0.0	0	0	0	0	0	0



ISAIAH **WYNN**

76 | OFFENSIVE LINE

HT: 6-2 | WT: 310 | Born: 12/9/1995 | Exp. (NFL/Patriots): 2/2

GP/GS (Playoffs): 8/8 (1/1) | **Acq:** D1a-18 (23rd) **College:** Georgia | **Hometown:** St. Petersburg, Fla.



PRONOUNCED eye-ZAY-ah WIN CAREER TRANSACTIONS

Isaiah Wynn was drafted by the New England Patriots in the first round (23rd overall) of the 2018 NFL Draft.

SEASONAL REVIEWS

2019 (8/8, 1/1)

- Made his NFL debut after missing the 2018 season due to injury and started at left tackle in the season-opening victory vs. Pittsburgh (9/8).
- Started at left tackle before exiting the game in the first quarter due to injury during the win at Miami (9/15).
- · Placed on injured reserve on Sept. 17.
- Activated to the 53-man roster from injured reserve on Nov. 19.
- Returned to the starting lineup, starting at left tackle in the win vs. Dallas (11/24).
- · Started at left tackle in the final five regular season games.
- Started at left tackle in his first career postseason appearance during the AFC Wild Card loss vs. Tennessee (1/4).

2018 (0/0, 0/0)

 Suffered an injury during the preseason and was placed on injured reserve prior to the start of the regular season.

COLLEGE

- Was named to the 2017 Associated Press All-America Second Team and American Football Coaches Association All-America Second Team
- Also earned Coaches and Associated Press All-SEC First Team honors.
- Played in 52 games with 41 starts during his career, appearing at both guard and tackle.
- · Named team captain as a senior.
- Started at left tackle in all 15 games he appeared in as a senior. Named SEC Offensive Lineman of the Week after the Vanderbilt game, when Georgia racked up 423 rushing yards.
- Played and started in 12 of 13 games at left guard as a junior.
- · Started all 13 games he appeared in as a sophomore. Re-

EXTRA POINTS

- Isaiah Wynn and fellow 2018 first-round draft pick RB Sony Michel were roommates for two years and co-captains at Georgia.
- In 2018, Wynn and Michel became the first college teammates picked in the first round in New England's draft history. They were also the first college teammates to be picked in the first round by the same team since 2005, when CB Carlos Rodgers (9th overall) and QB Jason Campbell (25th overall) out of Auburn were drafted by Washington.

cipient of one of team's Most Improved Player awards.

· Played in 11 games as a freshman, making one start.

PERSONAL

- Was a U.S. Army All-American and member of the Class AAAAA All-State Team.
- Named one of Tampa Bay Times' Top High School Athletes, Tampa Bay Times All-Sun Coast First Team.
- Helped pave the way for Lakewood (Fla.) to rush for 2,371 yards during his senior season.
- Majored in human development & family science at Georgia.

PATRIOTS 2019 PRACTICE SQUAD



QUINCY ADEBOYEJO

🦈 **10** | WIDE RECEIVER

HT: 6-3 | WT: 200 | Born: 5/26/1995 | Exp. (NFL/Patriots): 2/1

GP/GS (Playoffs): 1/0 (0/0) | **Acq:** FA-19

College: Mississippi | Hometown: Cedar Hill, Texas

PRONOUNCED add-ah-BOY-joe

CAREER TRANSACTIONS

Quincy Adeboyjo was signed by the New England Patriots to the practice squad on Nov. 19, 2019... Originally signed by Baltimore as a rookie free agent (5/5/17) ... Released by Baltimore (9/2/17) ... Signed by Baltimore to the practice squad (9/3/17) ... Signed by Baltimore to the 53-man roster from the practice squad (12/26/17) ... Released by Baltimore (7/25/19) ... Signed by N.Y. Jets as a free agent (8/23/19) ... Released by N.Y. Jets (8/31/19).

2019 (0/0, 0/0 – NEW ENGLAND)

 Signed by the Patriots to the practice squad on Nov. 19, 2019.

2019 (0/0 - N.Y. JETS)

 Had a brief stint with the Jets during training camp before being released prior to the start of the regular season.

2018 (0/0, 0/0 - BALTIMORE)

· Spent the season on the Physically Unable to Perform list.

2017 (1/0 – BALTIMORE)

- Signed with Baltimore as a rookie free agent and was released at the end of training camp.
- Spent the majority of the season on the Ravens practice squad before being added to the 53-man roster on Dec. 26.
- Appeared as a reserve in the regular-season finale vs. Cincinnati (12/31) as a reserve, playing on special teams and offense. Did not accrue any statistics.

COLLEGE

- Played in 51 games with 27 starts at Ole Miss and recorded 106 receptions for 1,454 yards (13.7 avg.) and 11 touchdowns.
- Finished his Rebels career ranked in the Top 20 in receptions and tied for 11th in touchdown receptions.
- Played in 12 games with 11 starts as a senior in 2016, posting 35 catches for 456 yards and one score.
- Posted his best season as a junior in 2015, recording career highs in receptions (38), receiving yards (604) and receiving touchdowns (7).
- Tallied 26 receptions for 313 yards and 2 touchdowns as a sophomore in 2014.

PERSONAL

Attended Cedar Hill High School, where he was an Associated Press All-State honorable mention honoree after recording 91 receptions for 1,265 yards and 17 touchdowns as a senior.



TASHAWN **BOWER**

🦈 **96** | DEFENSIVE LINE

HT: 6-5 | WT: 250 | Born: 2/18/1995 | Exp. (NFL/Patriots): 3/1

GP/GS (Playoffs): 7/0 (0/0) | **Acq:** FA-19 **College:** LSU | **Hometown:** Somerville, N.J.

PRONOUNCED tuh-SHAWN CAREER TRANSACTIONS

Tashawn Bower was signed by the New England Patriots to the practice squad on Nov. 21, 2019... Originally signed by Minnesota as a rookie free agent (5/5/17) ... Released by Minnesota (10/15/19).

2019 (0/0, 0/0 – NEW ENGLAND)

 Signed by the Patriots to the practice squad on Nov. 21, 2019.

2019 (0/0 - MINNESOTA)

 Began the season on the Non-Football Injury list and was released on Oct. 15.

2018 (5/0 - MINNESOTA)

- · Played in five games as a reserve and made six tackles.
- Was inactive for nine games and active but did not play in two others.
- Posted a single-game career-high six tackles vs. Buffalo (9/23).

2017 (2/0, 0/0 - MINNESOTA)

 Made the 53-man roster as an undrafted free agent and played in two -regular season games as a reserve. Tallied one tackle for a sack.

- Was inactive for 14 regular-season games and both playoff contests.
- · Made his NFL debut vs. Cleveland (11/19).
- Played as a reserve and posted the first sack of his career vs. L.A. Rams (11/19).

COLLEGE

- Appeared in 40 games at LSU, making seven starts during his four-year career. Totaled 60 tackles, 5½ sacks and two forced fumbles throughout his collegiate career.
- Played defensive end his first three seasons before transitioning to hybrid outside linebacker/defensive end as a senior
- Totaled 23 tackles and four sacks as a senior in his new role. Part of an LSU defense that allowed the fewest touchdowns (16) and fewest touchdowns per game (1.3) in college football in 2016.
- Participated in the NFLPA Collegiate Bowl prior to the draft.

PERSONAL

- Attended Immaculata High School (N.J.) and finished his career with 95 tackles, 11 sacks, seven passes defensed and three forced fumbles.
- · Participated in the Semper Fidelis All-American Bowl.



TEREZ **HALL**

🤝 **59**| Linebacker

HT: 6-2 | WT: 235 | Born: 11/18/1996 Exp. (NFL/Patriots): Rookie | Acq: FA-19 College: Missouri | Hometown: Lithonia, Ga.

CAREER TRANSACTIONS

Terez Hall was signed by the New England Patriots to the practice squad on Sept. 1, 2019 ... Originally signed by New England as a rookie free agent (5/2/19) ... Released by New England (8/31/19).

2019 (0/0, 0/0 – NEW ENGLAND)

Signed by the Patriots to the practice squad on Sept. 1 after spending training camp with the team as a rookie free agent and being released on Aug. 31.

COLLEGE

 Appeared in 48 games over four seasons, finishing his career with 186 tackles, six sacks, an interception and a forced fumble.

- Named a senior captain in 2018, playing in all 13 games and making 74 tackles and a team-high five sacks.
- Played in all 13 games and finished with 85 tackles, including 12 for loss, while adding a sack and three passes defensed as a junior in 2017. Earned team Outstanding Underclassman Leadership Award.
- Played in 10 games in 2016 as a sophomore and posted 20 tackles
- Saw action in 12 games as a true freshman in 2015, primarily on special teams, and finished with seven tackles defensively.

PERSONAL

· Majored in Hospitality Management at Missouri.



ERIC LEE 45 | DEFENSIVE LINE

HT: 6-3 | WT: 260 | Born: 8/6/1994 | Exp. (NFL/Patriots): 3/2 GP/GS (Playoffs): 15/5 (3/1) | Acq: FA-19

College: South Florida | Hometown: Daphne, Ala.

CAREER TRANSACTIONS

Eric Lee was signed by the New England Patriots to the practice squad on Dec. 11, 2019 ... Originally signed by Houston as a rookie free agent (5/6/16) ... Released by Houston (5/10/16) ... Signed by Houston (5/13/16) ... Released by Houston (9/3/16) ... Signed by Houston to the practice squad (9/4/16) ... Released by Houston (9/2/17) ... Signed by Buffalo to the practice squad (9/6/17) ... Signed by Buffalo to the 53-man roster from the practice squad (9/29/17) ... Released by Buffalo (10/3/17) ... Signed by Buffalo to the practice squad (10/5/17) ... Signed by New England to the 53-man roster from the Buffalo practice squad (11/21/17) ... Released by New England (9/2/18) ... Signed by Detroit to the practice squad (9/3/18) ... Signed by Detroit to the 53-man roster from the practice squad (9/29/18) ... Released by Detroit (11/21/18) ... Signed by Detroit to the practice squad (11/26/18) ... Signed by Detroit to the 53-man roster from the practice squad (12/5/18) ... Released by Detroit (8/30/19) ... Signed by Detroit to the practice squad (9/13/19) ... Released by Detroit (10/9/19).

SEASONAL REVIEWS

2019 (0/0, 0/0 - NEW ENGLAND)

 Went to training camp with Detroit and was released prior to the start of the regular season. Had a brief stint on the Lions practice squad before being released on Oct. 9.

2018 (9/0 - DETROIT)

- Appeared in nine regular-season games for the Lions and was inactive for two others between two stints on the Detroit practice squad.
- · Made nine tackles.

2017 (6/5, 3/1 - NEW ENGLAND)

- Joined the Patriots 53-man roster from the Buffalo practice squad on Nov. 21 and played the final six regular-season games with five starts. Registered 19 tackles, 3½ sacks, one interception and two passes defensed. Also chipped in with one safety.
- Appeared in all three playoff contests with one start and posted four tackles.
- Made his Patriots and NFL debut after being acquired earlier in the week and finished with four tackles, while also recording a sack of QB Matt Moore for a 9-yard loss in the victory vs. Miami (11/26).
- · Made his first NFL start in place of injured DL Trey Flowers

- and recorded the first interception of his career when he picked off QB Tyrod Taylor at the 1-yard line to end the Bills first offensive drive in the win at Buffalo (12/3). Also added 1½ sacks and two passes defensed.
- Started at defensive end and finished with two tackles while also registering his first career safety when he sacked QB Bryce Petty in the end zone in the fourth quarter of the win vs. NY. Jets (12/31).
- Started in his postseason debut at defensive end and finished with one tackle in the Divisional Playoff victory vs. Tennessee (1/13).

2017 (0/0 - BUFFALO)

- Went to training camp with Houston and was released prior to the start of the regular season.
- Joined the Bills practice squad on Sept. 5 before being added to the 53-man roster on Sept. 29.
- Was active but did not play in the Week 4 win at Atlanta (10/1), before being released on Oct. 3 and re-signing with the Bills practice squad on Oct. 5.

2016 (0/0, 0/0 - HOUSTON)

 Spent his entire rookie season on the Texans practice squad.

COLLEGE

- Appeared in 47 games with 30 starts at South Florida and finished his career with 87 tackles, 5½ sacks, one interception, four passes defensed, one fumble recovery and two forced fumbles.
- Received the Lee Roy Selmon award as the team's best defensive lineman following his senior season.

PERSONAL

- Attended Daphne (Ala.) High School, where he was an honorable all-state selection and two-time all-county performer.
- Led his team to a 25-2 record over his final two seasons, including 15-0 as a junior and the Alabama state championship.
- · Served as treasurer for the senior class in high school.
- Was born in Panama City, Fla., and lived in Mobile, Ala., from ages 3-5 before settling in Daphne.
- Majored in management information systems at South Florida

ERIC LEE **STATISTICS**

POS: DL HT: 6-3 WT: 345 LBS YEAR: 3RD ACQ: FA-19 COLLEGE: SOUTH FLORIDA BORN: 8/6/94

RFGIII ∆R	SFASON DEFENSIV	F STATISTICS

				TA	ACKL	ES			INTE	RCEPT	IONS	;			MISC	ELLANI	EOUS	
Year 2016	Team Texans	G/S	TT	UT	A Pra	S ctice S	YDS quad	NO	YDS	AVG	LG	TD	PD	FF	FR	YDS	TD	SPT
2017	Bills	0/0	0	0	0	0.0	0.0	0	0	0.0	0	0	0	0	0	0	0	0
2017	Patriots	6/5	19	10	9	3.5	23.5	0	0	0.0	0	0	2	0	0	0	0	0
2018	Lions	9/0	6	4	2	0.0	0.0	0	0	0.0	0	0	0	0	0	0	0	0
Totals	– 3 Years	15/5	25	14	11	3.5	23.5	0	0	0.0	0	0	2	0	0	0	0	0

POSTSEASON DEFENSIVE STATISTICS -

				T/	ICKL	ES			INTE	RCEPT	IONS				MISC	ELLANI	OU.	S
Year	Team	G/S	TT	UT	Α	S	YDS	NO	YDS	AVG	LG	TD	PD	FF	FR	YDS	TD	SPT
2016	Texans				Pra	ctice S	quad											
2017	Patriots	3/1	4	2	2	0.0	0.0	0	0	0.0	0	0	0	0	0	0	0	0
Totals -	- 2 Years	3/1	4	2	2	0.0	0.0	0	0	0.0	0	0	0	0	0	0	0	0



OBI **MELIFONWU**

🦈 **22** | DEFENSIVE BACK

HT: 6-4 | WT: 224 | Born: 4/5/1994 | Exp. (NFL/Patriots): 3/2

GP/GS (Playoffs): 7/1 (1/0) | **Acq:** FA-18

College: Connecticut | Hometown: Grafton, Mass.



PRONOUNCED oh-BEE mell-uf-FAWN-woo

CAREER TRANSACTIONS

Obi Melifonwu was signed by the New England Patriots to the practice squad on Sept. 11, 2019 ... Originally drafted by Oakland in the second round (56th overall) of the 2017 NFL Draft ... Released by Oakland (10/23/18) ... Signed by New England as a free agent (11/6/18) ... Released by New England (9/9/19).

SEASONAL REVIEWS

2019 (0/0, 0/0)

- Was inactive for the season-opening victory vs. Pittsburgh (9/8).
- Signed by New England to the practice squad on Sept. 11, 2019.
- Placed on injured reserve on Nov. 16, 2019.

2018 (2/0, 1/0 - NEW ENGLAND)

- Appeared in two regular season games and made one tackle while adding two more tackles on special teams after joining New England in early November.
- Made his Patriot debut on defense but contributed mostly on special teams with one special teams tackle in the win at the New York Jets (11/25).
- Made one tackle during limited snaps on defense and added one special teams tackle in the win vs. Minnesota (12/2).
- Made his postseason debut on special teams and made one special teams tackle in the AFC Championship victory at Kansas City (1/20).

2018 (0/0 - OAKLAND)

 Went to training camp with Oakland before being placed on injured reserve on August 23 and then released on Oct. 23.

2017 (5/1 - OAKLAND)

- Appeared in five games, making one start and recording six tackles and one special teams tackle.
- Began the season on injured reserve before being activated for his NFL debut at Miami (11/5), where he notched three total tackles.
- Made his first career start vs. New England (11/19), totaling three tackles.
- Placed on injured reserve for the last three games of the season vs. Dallas (12/17), at Philadelphia (12/25) and at L.A. Chargers (12/31).

COLLEGE

- Started 47 out of 48 games at Connecticut.
- Finished his college career with 351 tackles, eight interceptions, 16 passes defensed, two forced fumbles and two fumble recoveries.
- Earned All-AAC First Team honors his senior season after recording 118 tackles and four interceptions.

PERSONAL

- A Massachusetts native who played both running back and defensive back at South Grafton High School.
- Named to the ESPN Boston All-State team after a senior season where he recorded 14 tackles with three interceptions and rushed for 1,394 yards and 17 touchdowns.
- Also competed in the long jump and triple jump on the track team

OBI MELIFONWU **STATISTICS**

POS: DB HT: 6-4 WT: 224 LBS YEAR: 3RD ACQ: FA-18 COLLEGE: CONNECTICUT BORN: 4/5/94

REGULAR SEASON DEFENSIVE STATISTICS

				T,	4CKL	.ES			//	ITERC	EPTIC	ONS			MISC	ELLAN	EOU S	5
Year	Team	G/S	TT	UT	Α	S	YDS	NO	YDS	AVG	LG	TD	PD	FF	FR	YDS	TD	SPT
2017	Raiders	5/1	6	5	1	0.0	0.0	0	0	0.0	0	0	0	0	0	0	0	1
2018	Raiders	0/0		lnj	ured	Reser	ve											
2018	Patriots	2/0	1	1	0	0.0	0.0	0	0	0.0	0	0	0	0	0	0	0	2
Totals	- 2 Years	7/1	7	6	1	0.0	0.0	0	0	0.0	0	0	0	0	0	0	0	3

POSTSEASON DEFENSIVE STATISTICS

				T.	ACKL	LES			IN	TERC	EPTIC	NS			MISC	ELLAN	IEOU.	S
Year	Team	G/S	TT	UT	Α	S	YDS	NO	YDS	AVG	LG	TD	PD	FF	FR	YDS	TD	SPT
2018	Patriots	1/0	0	0	0	0.0	0.0	0	0	0.0	0	0	0	0	0	0	0	1
Totals -	- 1 Year	1/0	0	0	0	0.0	0.0	0	0	0.0	0	0	0	0	0	0	0	1



ADARIUS **PICKETT**

🦈 **35** | Defensive Back

HT: 5-9 | WT: 198 | Born: 9/5/1996 Exp. (NFL/Patriots): Rookie | Acq: FA-19 College: UCLA | Hometown: El Cerrito, Calif.

CAREER TRANSACTIONS

Adarius Pickett was signed by the New England Patriots to the practice squad on Dec. 11, 2019... Originally signed by the Chicago Bears as a rookie free agent (5/3/19)... Released by Chicago (5/6/19)... Signed by L.A. Chargers as a free agent (5/1619) ... Released by L.A. Chargers (8/31/19) ... Signed by L.A. Chargers to the practice squad (9/17/19) ... Released by L.A. Chargers from the practice squad (10/1/19).

SEASONAL REVIEWS

2019 (0/0, 0/0 - NEW ENGLAND)

- Signed by the New England Patriots to the practice squad on Dec. 11, 2019
- Originally signed with Chicago as a rookie free agent following the NFL Draft and was released on May 16.
- Went to training camp with L.A. Chargers and was released prior to the start of the regular season. Also had a brief stint on the Chargers practice squad before being

COLLEGE

- Played in 50 games over four seasons at UCLA, finishing his career with 274 tackles, one forced fumble, two fumble recoveries, seven interceptions and 20 passes defensed.
- Led all defensive backs in the nation with 123 tackles as a senior, earning second-team All-Pac-12 for his efforts.

PERSONAL

- Father, Antoine Pickett, was selected in the MLB draft five times and played in the minor league systems for Kansas City and Oakland.
- Earned a degree with a double major in political studies and African-American studies from UCLA.
- Named San Francisco Chronicle Metro Player of the Year as a senior at El Cerrito High School in 2013. Played running back and cornerback, rushing for 1,800 yards and 31 touchdowns, while posting 70 tackles and nine interceptions, including three returned for touchdowns.



DEVIN **ROSS**17 | WIDE RECEIVER

Exp. (NFL/Patriots): 1/1 | Acq: FA-19

HT: 5-9 | WT: 192 | Born: 9/5/1996

College: Colorado | Hometown: Los Angeles, Calif.

CAREER TRANSACTIONS

Devin Ross was signed by the New England Patriots to the practice squad on Oct. 15, 2019... Originally signed by Tennessee as a rookie free agent (5/11/18)... Released by Tennessee (9/2/18)... Signed by Tennessee to the practice squad (10/15/18)... Released by Tennessee (5/15/19)... Signed by Philadelphia as a free agent (5/28/19)... Released by Philadelphia (7/16/19).

2019 (0/0, 0/0 - NEW ENGLAND)

 Signed by the Patriots to the practice squad on Oct. 15, 2019.

2018 (0/0 - TENNESSEE)

- Spent the preseason in Tennessee before being released (9/2).
- Spent the remainder of the 2018 season on the Tennessee practice squad after being signed (10/15).

COLLEGE

 Played in 45 games with 31 starts, tallying 143 receptions for 1,643 yards and seven touchdowns during his playing career at Colorado.

- Played in all 12 games with 11 starts, hauling in 43 passes for 508 yards and two touchdowns as a senior.
- Started all 14 games and caught a team-high 66 passes for 765 yards and five touchdowns. Earned All-Pac-12 honorable mention honors for his performance as a junior.
- Appeared in 13 games with six starts, catching 25 passes for 324 yards and two touchdowns as a redshirt sophomore.
- Redshirted his sophomore year due to injury.
- Played in 10 games and caught six passes for 24 yards as a freshman. Also returned five kickoffs for 107 yards.

PERSONAL

- Attended Bishop Alemany (Calif.) High School. Earned PrepStar All-West Region and first team All-Serra League honors as a senior.
- · Also ran track in high school.



NICK **THURMAN**

🦈 **92** | DEFENSIVE LINE

HT: 6-4 | WT: 305 | Born: 6/12/1995 | Exp. (NFL/Patriots): 1/1

GP/GS (Playoffs): 0/0 (0/0) | **Acq:** FA-19 **College:** Houston | **Hometown:** Dallas, Texas

CAREER TRANSACTIONS

Nick Thurman was signed by the New England Patriots to the practice squad on Sept. 1, 2019 ... Originally signed by Houston as a rookie free agent (5/14/18) ... Released by Houston (9/2/18) ... Signed by Tampa Bay as a free agent (4/4/19) ... Released by Tampa Bay (4/30/19) ... Signed by New England as a free agent (5/2/19) ... Released by New England as a free agent (5/2/19) ... Released by New England (8/31/19)...

SEASONAL REVIEWS

2019 (0/0, 0/0 - NEW ENGLAND)

 Signed by the Patriots to the practice squad on Sept. 1 after spending training camp with the team.

2018 (0/0, 0/0 - HOUSTON)

 Went to training camp with the Houston Texans and was released prior to the start of the regular season.

COLLEGE

- Appeared in 44 career games at Houston with 19 starts at defensive end and totaled 92 tackles, 4½ sacks and two fumble recoveries.
- Started all 12 games of his senior year in 2017 and notched 32 tackles
- Appeared in all 12 games as a junior, making six starts, and finished third on the team with five quarterback hurries.

PERSONAL

- Finished his senior season at Lake Highlands High School with 45 tackles and seven sacks, earning first-team all-district honors and leading his team to an 8-3 record.
- · Majored in retail consumer science while at Houston.



NAJEE **TORAN**68 | OFFENSIVE LINE

HT: 6-2 | WT: 305 | Born: 11/15/1995 | Exp. (NFL/Patriots): 1/1

GP/GS (Playoffs): 0/0 (0/0) | **Acq:** FA-19 **College:** UCLA | **Hometown:** Houston, Tex.

PRONOUNCED knaw-ghee TORE-ann CAREER TRANSACTIONS

Najee Toran was signed by the New England Patriots to the practice squad on Sept. 2, 2019... Originally signed by San Francisco as a rookie free agent on May 1, 2018... Waived by San Francisco (9/1/18)... Signed by San Francisco to the practice squad (9/2/18)... Signed by San Francisco to the 53-man roster from the practice squad (9/12/18)... Waived by San Francisco (10/6/18)... Signed by San Francisco to the practice squad (10/9/18)... Waived by San Francisco (8/31/19).

SEASONAL REVIEWS

2019 (0/0, 0/0 - NEW ENGLAND)

• Signed by the Patriots to the practice squad on Sept. 2.

2018 (0/0 - SAN FRANCISCO)

- Began the season on the practice squad before signing to the San Francisco 53-man roster on Sept. 12.
- · Inactive for the two games during tthe season and never

saw game action.

· Finished the season on the San Francisco practice squad.

COLLEGE

- Played in 31 games with 24 starts in four years at UCLA.
- Started all 13 games in 2017, earning All-Pac-12 Honorable Mention honors.
- Played in 11 games with 10 starts in 2016 and played in 6 games along the offensive and defensive lines, as well as contributing on special teams.

PERSONAL

- Attended North Shore High School (Houston, TX). Helped his team secure a 12-1 record as a senior
- Graduated from UCLA with a degree in sociology, becoming the first member of his family to graduate from college.

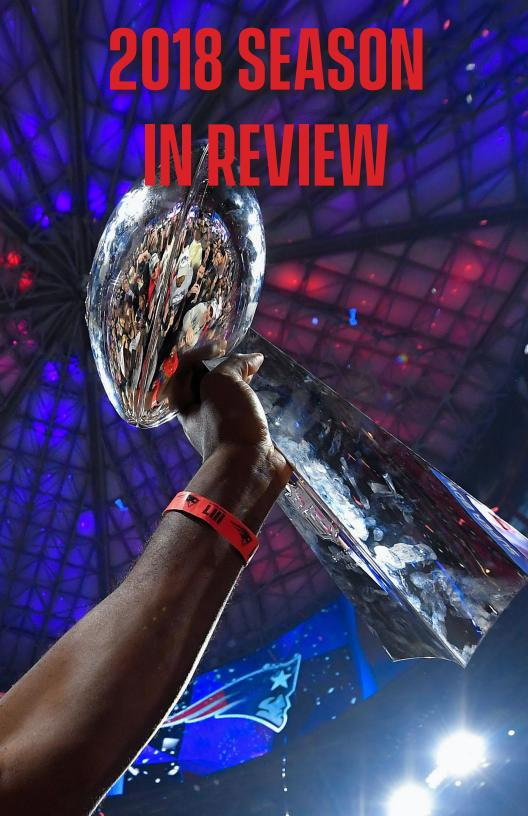


PRE GAME 3 HOURS BEFORE KICKOFF

POST GAME REACTION FOR 3 HOURS AFTER EVERY GAME

Official Flagship Station of the Safety Insurance Patriots Radio Network

Listen Live at 985TheSportsHub.com or on The Sports Hub App



2018 REGULAR SEASON FINAL STATISTICS (11-5)

HEAD COACH: BILL BELICHICK • AFC EAST DIVISION CHAMPIONS • HOME STADIUM: GILLETTE STADIUM

	HE/	AD.	CO	AC	H:	BILI	L BI	ELIC	H	ICK	•
Date	W/L	Sc	ore			Opp.				Att.	
09/09	W		-20			Housto				5,878	
09/16	L		-31	at		Jackso		9		8,527	
09/23	L W	10- 38	-26	at		Detroit			ć	1,769	
09/30 10/04	W		- <i>1</i> -24			Miami Indian	anoli	c		5,878 5,878	
10/14	w		-40			Kansa				5,878	
10/21	W		-31	at		Chicag			6	2,389	
10/29	W	25	-6	at		Buffalo			7	0,109	
11/04	W	31				Green			6	5,878	
11/11	L	10	34	at		Tennes			6	9,363	
11/18 11/25	W	27	-13	at		BYE WI N.Y. Je	tc.		7	7,982	
12/02	W		-10	aı		Minne				7,362 5,878	
12/09	ï		-34	at		Miami	Jota			6,087	
12/16	L	10-	-17	at		Pittsbu	ırgh		6	5,280	
12/23	W		-12			Buffalo				5,878	
12/30	W	38	-3			N.Y. Je	ts		6	5,878	
AFC PL 01/13	AYOFI W	41.	20			1 A CE		**	c	5,878	
01/13	W	37		at		L.A. Ch Kansa:	large : City	rs nt		5,878 7,0 <i>34</i>	
SUPER				-			SULLY	UI	,	1,034	
02/03	W	13-		,,,,,		L.A. Ra	ıms		70	0, 081	
TEAM S	STATIS	TICS				P	ATS		0	PP	
Total F		wn:	5				65		3	322	
Rusl							131			93	
Pass						- 2	206		-	208	
Pen	aity Down:	Mar	lo/M			82/	28		76	21 197	
	Down. Down		JE/AI	ıı			0.8			8.6	
	Down:		le/At	t			7/14			5/16	
	Down						0.0			37.5	
Posses							:05			:55	
Total N							95			746	
	Per G						3.4 073			59.1 002	
	I Plays Per P						5.9		10	JUZ 5.7	
Net Ya			ıa)37		18	3.7	
	Per G		9				7.3			12.7	
	l Rush						478			367	
Net Ya			g				28			943	
	Per G						6.1			6.4	
	ked/Ya ss Yard		ost				147 105			238 181	
	mpts/(lati	nne		574/		6		370	
	pletio			0113			5.9			37.0	
	Interc						11		•	18	
Punts/						64/4				8.0	
Net Pu						64/3				7.2	
Penalti						93/7	144 1/7	9		38 /10	
Fumble			π			1	51		20	36	
Rusi							18			7	
Pass							29			29	
Retu							4			0	
SCORE	BY PE	RIO	DS	1	2	3	4	01	7	OTAL	
Patriot					157	74	117	0		436	
0ppon	ents		-	80	81	80	84	0	_	325	
SCORII		TD	Ru	Pa	Rt		F		s	TP	
Gostko	wski	0	0	0	0	49/5		7/32	0	130	
White		12 6	5	7	0	0/		0/0	0	72 36	
Edelma Michel	11	6	6	6	0	0/ 0/		0/0	0	36	
C. Patte	erson	5	1	3	1	0/		0/0	0	30	
Develin		4	4	0	0	0/	0	0/0	0	24	
Dorsett		3	0	3	0	0/	0	0/0	0	18	
Gordon		3	0	3	0	0/		0/0	0	18	
Gronko	wski	3	0	3	0	0/		0/0	0	18 18	
Hogan Brady		2	2	0	0	0/		0/0	0	18 12	
Van No	,	2	0	0	2	0/		0/0	0	12	
Burkhe		1	0	1	0	0/		0/0	0	6	
		4	^	0	4	0.1	^	010	^		

•					
RUSHING	NO	YDS	AVG	LG	TD
Michel	209	931	4.5	34t	6
White	94	425	4.5	27t	5
C. Patterson	42	228	5.4	27	1
Burkhead	57	186	3.3	12	0
Edelman	9	107	11.9	20	0
Barner	19	71	3.7	11	0
Brady	23	35	1.5	10	2
Dorsett	4	29	7.3	17	0
Hill	4	25	6.3	11	0
Develin	6	8	1.3	2t	4
Hoyer	11	-8	7	2	0
Patriots	478	2037	4.3	34t	18
Opponents	367	1803	4.9	54t	7
RECEIVING	NO	YDS	AVG	LG	TD
White	87	751	8.6	42	7
Edelman	74	850	11.5	36	6
Gronkowski	47	682	14.5	42	3
Gordon	40	720	18.0	55t	3
Hogan	35	532	15.2	63t	3
Dorsett	32	290	9.1	20	3
C. Patterson	21	247	11.8	55t	3
Burkhead	14	131	9.4	25	1
Develin	12	61	5.1	11	0
Michel	7	50	7.1	13	0
J. Hollister	4	52	13.0	23	0
D. Allen	3	27	9.0	21	0
Brady	1	6	6.0	6	0
Hill	1	6	6.0	6	0
Patriots	378	4405	11.7	63t	29
Opponents	370	4181	11.3	75t	29
INTERCEPTIONS	NO	YDS	AVG	LG	TD
Harmon	4	0	0.0	0	0
J. Jones	3	34	11.3	28	0
Jackson	3	9	3.0	9	0
Gilmore	2	0	0.0	0	0
D. McCourty	1	84	84.0	84t	1
Hightower	1	27	27.0	27	0
Chung	1	2	2.0	2	0
Bentley	1	0	0.0	0	0
J. McCourty	1	0	0.0	0	0
Van Noy	1	0	0.0	0	0
Patriots	18	156	8.7	84t	1
Opponents	11	67	6.1	19	0

PUNTING	NO	YDS	ΔVG	NFT	TR	IN	IG	BLK
R. Allen	64		45.1	39.5	5	21	66	0
Patriots		2885		39.5	-	21	66	ŏ
Opponents 1	71	2899	40.8	37.2			57	2
PUNT RETU	RNS	NO	FC	YDS	AVG	;	LG	TD
Edelman		20	11	154	7.	7	25	0
C. Jones		5	1	45	9.1	0	24	0
McCarron		1	3	0	0.0	0	0	0
Patriots		26	15	199	7.	7	25	0
Opponents		25	8	255	10.2	2	33	0

KICK RETURNS	NO	YDS	AVG	LG	TD
C. Patterson	23	663	28.8	95t	1
Michel	4	77	19.3	26	0
Develin	1	15	15.0	15	0
Patriots	28	755	27.9	95t	1
Opponents	42	1034	24.6	97	0

SACKS: T. Flowers 7.5, Wise 4.5, Van Noy 3.5, Butler 3.0, Clayborn 2.5, Simon 2.0, J. Jones 1.5, Gilmore 1.0, Guy 1.0, Hightower 1.0, Rivers 1.0, Roberts 1.0, Chung 0.5 Patriots 30.0, Opponents 21.0

FIEL	D GOALS	1-19	20-29	30-39	40-49	50
Gost	kowski	0/0	11/11	10/10	4/6	2/5
Patr	iots	0/0	11/11	10/10	4/6	2/5
Орр	onents	0/0	4/4	10/12	8/10	3/3

GOSTKOWSKI: (396, 356) (54N, 296, 466) (366) (206) (456) (486, 246, 396, 506, 286) (296) (256, 406, 386, 50N, 25G) (28G) (52G, 52N) (34G, 32G) (20G, 48N) (42N, 326, 226) (336) (246) (386)

OPPONENTS: (42G, 36G) (28G) (38G, 25G, 32G, 30G) () (38N, 54G) (42G, 43G, 24G, 30G) (46G) (47G, 51G) (29G) (33G, 31G) (55G, 38G) (48N, 39G) () (32N, 48G) (43N, 35G, 41G) (40G)

STARTERS

Offense: WR Josh Gordon (11), Chris Hogan (3), Cordarrelle Patterson (1), Phillip Dorsett (1); LT Trent Brown (16); LG Joe Thuney (16); C David Andrews (16); RG Shaq Mason (14), Ted Karras (2); RT Marcus Cannon (13), LaAdrian Waddle (3); TE Rob Gronkowski (11), Dwayne Allen (5); 2nd WR Julian Edelman (12), Phillip Dorsett (1); QB Tom Brady (16); RB Sony Michel (8), Rex Burkhead (4), James White (3), Cordarrelle Patterson (1): 2nd TE Dwavne Allen (2); FB James Develin (9); 3rd WR Chris Hogan (4), Cordarrelle Patterson (3); 3rd TE Jacob Hollister (1).

Defense: LE Trey Flowers (15), Ja'Whaun Bentley (1); DT Lawrence Guy (15), Deatrich Wise Jr. (1); DT Malcom Brown (14), Danny Shelton (1), Deatrich Wise Jr. (1); RE Keionta Davis (3), Deatrich Wise Jr. (3), Adrian Clayborn (1), John Simon (1); LB Dont'a Hightower (13), Ja'Whaun Bentley (2), Elandon Roberts (1); LB Kyle Van Noy (8), Dont'a Hightower (1), Elandon Roberts (6), Dont'a Hightower (2); LB Kyle Van Noy (8), Elandon Roberts (3); LB Elandon Roberts (1), John Simon (1); DB Jonathan Jones (5), Duron Harmon (4), J.C. Jackson (3); LCB Jason Mc-Courty (12). J.C. Jackson (2). Fric Rowe (2): RCB Stephon Gilmore (16); S Patrick Chung (14), Duron Harmon (2); S Devin McCourty (16).

2018 Coaching Staff: Cameron Achord, Assistant Special Teams: Steve Belichick, Safeties: Josh Boyer, Cornerbacks; Moses Cabrera, Head Strength and Conditioning; Nick Caley, Tight Ends; Brendan Daly, Defensive Line; Ivan Fears, Running Backs; Brian Flores, Linebackers; Joe Judge, Special Teams; Deron Mayo, Assistant Strength and Conditioning; Josh McDaniels, Offensive Coordinator/Quarterbacks; Chad O'Shea, Wide Receivers; Dante Scarnecchia, Offensive Line; Jerry Schuplinski. Assistant Quarterbacks.

Pro Bowl (2): Tom Brady (14), Stephon Gilmore (2).

CMP% PASSING ΔΤΤ CMP VARDS VDS/ATT TD TD% INT INT% IG SK/VDS RATING 21/147 Brady 570 375 4355 65.8 7.64 29 11 1.9 63t 97.7 2 2 43 100.0 21 50 0 0.0 n 37 0/0 118.8 Edelman 0.0 Hoyer 2 1 7 50.0 3.50 0 0 0.0 7 0/0 58.3 **Patriots** 574 378 4405 65.9 7.67 29 5.1 11 1.9 63t 21/147 97.8 Opponents 605 370 4181 61.2 6.91 29 4.8 18 3.0 75t 30/238 85.4

D. McCourty 1 0 0 1

0/0 0/0 0

51 18 29 4 49/50 27/32 0 436

Opponents 36 7 29 0 34/34 25/29 0 325

2-Pt. Conversions: TM 0-1, Opponents 0-1.

2018 Season

2018 FINAL REGULAR-SEASON **DEFENSIVE STATISTICS**

		ACKLE	c		SACKS			ITERCE	DTIOI	ıc			IDI EC			DEC		EAMS	
NAME	TT	ACKLE UT	s A	5	Yds	QH	Int	Yds	TD	IS PD	FF	FR	BLES Yds	TD	TT	PECI UT			FR
Kyle Van Nov	89	54	35	3.5	28.0	10	1	0	0	2	1	2	46	1	3	1	2	0	0
Patrick Chung	81	51	30	0.5	5.0	2	1	2	0	3	0	1	0	0	3	1	2	0	0
Devin McCourty	77	55	22	0.0	0.0	0	1	84	1	4	1	2	14	0	5	4	1	0	0
Jason McCourty	68	53	15	0.0	0.0	0	1	0	0	10	1	0	0	0	2	1	1	0	0
Elandon Roberts	63	30	33	1.0	7.0	2	0	0	0	4	0	0	0	0	2	1	1	0	0
Lawrence Guy	59	25	34	1.0	9.0	11	0	0	0	0	1	0	0	0	0	0	0	0	0
Trey Flowers	57	32	25	7.5	59.0	20	0	0	0	2	3	0	0	0	0	0	0	0	0
Jonathan Jones	50	39	11	1.5	11.0	3	3	34	0	7	1	0	0	0	6	5	1	0	0
Dont'a Hightower	48	24	24	1.0	9.0	6	1	27	0	1	0	1	0	0	0	0	0	0	0
Stephon Gilmore	45	40	5	1.0	7.0	1	2	0	0	20	2	1	0	0	0	0	0	0	0
Malcom Brown	39	19	20	0.0	0.0	1	0	0	0	0	0	1	0	0	0	0	0	0	0
Duron Harmon	38	32	6	0.0	0.0	1	4	0	0	4	0	1	4	0	0	0	0	0	0
Deatrich Wise Jr.	30	15	15	4.5	25.5	16	0	0	0	0	0	0	0	0	0	0	0	0	0
J.C. Jackson	24	22	2	0.0	0.0	0	3	9	0	6	0	0	0	0	0	0	0	0	0
Danny Shelton	21	10	11	0.0	0.0	1	0	0	0	0	0	0	0	0	0	0	0	0	0
John Simon	17	8	9	2.0	18.0	3	0	0	0	0	0	0	0	0	0	0	0	0	0
Adam Butler	17	8	9	3.0	22.0	4	0	0	0	2	1	0	0	0	0	0	0	0	0
Ja'Whaun Bentley	13	8	5	0.0	0.0	1	1	0	0	1	0	0	0	0	1	1	0	0	0
Adrian Clayborn	11	9	2	2.5	26.5	13	0	0	0	0	1	0	0	0	0	0	0	0	0
Eric Rowe	10	9	1	0.0	0.0	0	0	0	0	1	0	0	0	0	0	0	0	0	0
Keion Crossen	7	7	0	0.0	0.0	0	0	0	0	0	0	0	0	0	7	7	0	0	0
Keion Crossen Keionta Davis	6	5	1	0.0	0.0	2	0	0	0	0	0	0	0	0	0	0	0	0	0
Nicholas Grigsby	4	3	1	0.0	0.0	1	0	0	0	0	0	0	0	0	6	4	2	0	0
Nicriolas Grigsby Derek Rivers	2	2	0	1.0	10.0	2	0	0	0	0	0	0	0	0	0	0	0	0	0
	1	0	1	0.0	0.0	0	0	0	0	0	0	0	0	0	0	0	0	0	0
Cyrus Jones Obi Melifonwu	1	1	0	0.0	0.0	0	0	0	0	0	0	0	0	0	2	2	0	0	0
Ufomba Kamalu	1	0	1			0	0	0	0	0		0	•	0	_	_	•	0	0
	1	1	0	0.0	0.0	0	0	-	0	0	0	-	0	0	0	0	0	0	0
Albert McClellan			-			•	_	0	-	-	0	1	0	-	12	_	-	-	-
Brandon King	0	0	0	0.0	0.0	0	0	0	0	0	0	0	0	0		7	5	0	0
Joe Cardona	0	0	0	0.0	0.0	•	0	0	0	•	0	0	0	•	1		0	0	
James Develin	0	0	0	0.0	0.0	0	0	0	0	0	0	0	0	0	4	2	2	1	0
Chris Hogan	0	0	0	0.0	0.0	0	0	0	0	0	0	0	0	0	13	1	0	0	0
Nate Ebner	•	0	•	0.0	0.0	•	0	0	0	•	0	0	0	•		4	9	0	
Cordarrelle Patterson	0	0	0	0.0	0.0	0	0	0	0	0	0	0	0	0	1	1	0	1	0
Dwayne Allen	0	0	0	0.0	0.0	0	0	0	0	0	0	0	0	0	1	1	0	0	0
Ryan Allen	0	0	0	0.0	0.0	0	0	0	0	0	0	0	0	0	1	0	1	0	0
Matthew Slater	0	0	0	0.0	0.0	0	0	0	0	0	0	0	0	0	11	7	4	0	0
Jacob Hollister	0	0	0	0.0	0.0	0	0	0	0	0	0	0	0	0	1	1	0	0	0
Rex Burkhead	0	0	0	0.0	0.0	0	0	0	0	0	0	0	0	0	2	1	1	0	0
Geneo Grissom	0	0	0	0.0	0.0	0	0	0	0	0	0	0	0	0	1	0	1	0	0
TOTALS	880	562	318	30.0	238.0	95	18	156	1	67	12	10	64	1	89	52	37	2	0

2018 MISCELLANEOUS STATISTICS

FUMBLES - LOST (11-7)

Player	No.	Lost	Own Rec.	O.B.
David Andrews	0	0	2	0
Tom Brady	4	2	0	0
Rex Burkhead	2	1	0	0
Julian Edelman	1	0	1	0
Rob Gronkowski	1	1	0	0
Chris Hogan	0	0	1	0
Riley McCarron	1	1	0	0
Sony Michel	1	1	0	0
Cordarrelle Patterson	1	1	0	0
Totals	11	7	4	0

MISC. OFFENSIVE STATS

MISC. OFFENSI	VE 31/	4/5		
Player	Tkl	Ast	FF	FR
Tom Brady	1	0	0	0
Rex Burkhead	1	0	0	0
Marcus Cannon	1	0	0	0
James Develin	2	0	0	0
Phillip Dorsett	1	0	0	0
Julian Edelman	3	1	0	0
Rob Gronkowski	1	1	0	0
Chris Hogan	1	0	0	0
Sony Michel	2	0	0	0
C. Patterson	1	0	0	0
LaAdrian Waddle	1	0	0	0
James White	1	0	0	0
Totals	16	2	0	0

BLOCKED KICKS

DLUCKED KICKS			
Player	XP	FG	P
Dont'a Hightower	0	0	1
Albert McClellan	0	0	1
Totals	0	0	2

FINAL POSTSEASON STATISTICS

Date 01/13 01/20 02/03	W/L W W	Score 41-28 37-31 13-3	ć	at	Opp. L.A. C Kansa L.A. R	s City		Att. 65,878 77,034 77,081	SCORING Michel Gostkowski Burkhead	6 0 3	6 0 3	0 0	0	0/0 10/10 0/0	FG 0/0 5/6 0/0	0	18	Alle Pat	NTING n riots oonent	11 11	463 463 463 871	42. 42. 43.	1 3 1 3 8	8.4 2 3.4 2	6 6	53 53	3 (
TEAM ST Total Fir Rushi	r st Do ing					175 88 31		OPP 54 7	Patriots Opponents	2 11 8	0 9 2	2 2 6	0	0/0 10/10 6/6	2/3	0 0 0	91 62	Ede Pat	VT RET Iman riots onent		10 10 4	3 3	7D 77 77	7.	7 7	16 16 16	1
Passi Penal 3rd D	lty	Made/A	H		23	50 7 /45		38 9 12/35	RUSHING Michel Burkhead		7 2:	1	YDS 336 96	4. 4.	.7	LG 40 26	TD 6 3	KIC	K RETU	IRNS	N	0 Y	'DS	AVG	LG		TD
3rd D 4th D	own own:	Pct. Made/At			5	51.1 2/4		34.3 1/1	White Edelman			3	27 15	3. 7.	4	9	0	Dev	atterso elin r iots	n	!	2	141 2 43	28.2 1.0 20.4	2	2	0 0 0
4th D Possess Total Ne	ion A	vg.			50 37 : 14			100.0 22:31 885	C. Patterson Develin			2	10 5	3. 2.	5	6	0	0pp	onent		12	2 2	67	22.3	29)	Ō
Avg. I Total	Per G	ame			470 2	6.3 40		295.0 170	Brady Patriots Opponents		114	1 4	-4 485 122	-0. 4. 3 .	3	0 40 16	0 9 2	Gos Pat	L D GOA tkowsk riots	i	1-19 0/0 0/0	1	/1 / 1	30-39 1/1 1/1	3)-49 3/4 3/4	0/0 0/ 0
Avg. I Net Yard Avg. I	ds Ru Per G	shing ame			4 16	6.0 85 1.7		5.2 122 40.7	RECEIVING Edelman		N 20		YDS 388	AV		. G	TD	Gos	onent tkowsk : () (39	i: (280				1/1 N, 42G, 4		0/1	1/
Net Yard Avg.	ds Pa	ssing			9	114 44 4.7		40 763 254.3	White Gronkowski		20	3	151 191 58	7. 14. 7.	6 3	80 29	0							onents C		2.0.	Cla
Sacke Gross	ed/Ya Yard	rds Lost s			9	1/9 153		10/92 855	Hogan Burkhead Dorsett			7	45 70	7. 6. 14.	4	8 29t	0 2		1.0, J. riots 10					mon 0.5	i.		
Comp	ietio	Completi n Pct. epted	ons		125/ 68	3.0		120/60 50.0 2	C. Patterson Develin			1	32 9	8. 9.	0	15 9 9	0 0 0	Pla		- LOS	No.		st	Own R		0.	
Punts/A Net Pun Penaltie	vera	ge Avg.			11/4 11/38 18/1	2.1 3.4	2	0/43.6 0/39.7 18/126	Michel Patriots Opponents		85	5 9	9 953 855	9. 11. 14.	2 3	9 1 5 14	0 2 6		i Brady id Andr als	ews	1 0 1		0 0 0		0 1 1		0 0 0
Fumble: Touchdo	s/Bal	Lost				1/0 11		3/1	INTERCEPTI	ONS	N		YDS			.G	TD		C. OFF	ENSI			40	t FF			'n
Rushi Passi Retur	ing ng					9 2		2 6 0	Gilmore Patriots Opponents		1		0 0 24	0.0 0.0 8.0)	0 0 24	0 0 0	Son	s Hoga y Miche		-	k <i>l</i> 1 1	0 0	0		(0
SCORE I	_	RIODS	1	2	3	4	01		PASSING	ATI	, ,	MP	YA	RDS	СМР	% !	YDS/ATT	Tota TD	als <i>TD</i> %	IN	: T IN1		0 .G	SK/YDS	5	RATI	O ING
Patriots Oppone			21 7		6 17	27 38	6	91 62	Brady Patriots	12		85 85		53 53	68.0		7.62	2	1.6	3	2.4			1/9		85. 85.	

FINAL POSTSEASON DEFENSIVE STATISTICS

	T/	CKLE	S		SACKS		IN	ITERCE	PTIO	NS		FUN	IBLES		S	PECI	L TI	EAMS	
NAME	TT	UT	Α	S	Yds	QH	Int	Yds	TD	PD	FF	FR	Yds	TD	TT	UT	Α	FF	FR
Kyle Van Noy	17	15	2	3.0	43.0	4	0	0	0	1	1	0	0	0	1	1	0	0	0
Devin McCourty	12	9	3	0.0	0.0	1	0	0	0	2	0	0	0	0	0	0	0	0	0
Patrick Chung	11	6	5	0.0	0.0	1	0	0	0	1	0	0	0	0	2	1	1	0	0
Jason McCourty	10	9	1	0.0	0.0	0	0	0	0	4	0	0	0	0	0	0	0	0	0
Jonathan Jones	10	8	2	1.0	2.0	1	0	0	0	1	0	0	0	0	0	0	0	0	0
Elandon Roberts	7	6	1	0.0	0.0	0	0	0	0	0	0	0	0	0	0	0	0	0	0
J.C. Jackson	7	5	2	0.0	0.0	0	0	0	0	2	0	0	0	0	0	0	0	0	0
Stephon Gilmore	7	7	0	0.0	0.0	0	2	0	0	5	1	0	0	0	0	0	0	0	0
Dont'a Hightower	6	5	1	2.0	15.0	4	0	0	0	1	0	0	0	0	0	0	0	0	0
Lawrence Guy	6	3	3	0.5	1.5	2	0	0	0	0	0	0	0	0	0	0	0	0	0
Trey Flowers	6	5	1	2.0	24.0	6	0	0	0	0	0	0	0	0	0	0	0	0	0
Deatrich Wise Jr.	5	3	2	0.0	0.0	1	0	0	0	0	0	0	0	0	0	0	0	0	0
John Simon	4	1	3	0.5	1.5	1	0	0	0	1	0	0	0	0	0	0	0	0	0
Malcom Brown	4	1	3	0.0	0.0	0	0	0	0	0	0	0	0	0	0	0	0	0	0
Adrian Clayborn	2	1	1	1.0	5.0	5	0	0	0	0	0	0	0	0	0	0	0	0	0
Danny Shelton	2	2	0	0.0	0.0	0	0	0	0	0	0	0	0	0	0	0	0	0	0
Adam Butler	1	0	1	0.0	0.0	2	0	0	0	0	0	0	0	0	0	0	0	0	0
Keion Crossen	1	1	0	0.0	0.0	0	0	0	0	0	0	0	0	0	2	2	0	0	0
Albert McClellan	1	1	0	0.0	0.0	0	0	0	0	0	0	0	0	0	0	0	0	0	1
Ramon Humber	0	0	0	0.0	0.0	0	0	0	0	0	0	0	0	0	3	2	1	0	0
Matthew Slater	0	0	0	0.0	0.0	0	0	0	0	0	0	0	0	0	3	2	1	0	0
Nate Ebner	0	0	0	0.0	0.0	0	0	0	0	0	0	0	0	0	2	2	0	0	0
Obi Melifonwu	0	0	0	0.0	0.0	0	0	0	0	0	0	0	0	0	1	1	0	0	0
Brandon King	0	0	0	0.0	0.0	0	0	0	0	0	0	0	0	0	1	1	0	0	0
Rex Burkhead	0	0	0	0.0	0.0	0	0	0	0	0	0	0	0	0	1	0	1	0	0
Totals	119	88	31	10.0	92.0	28	2	0	0	18	2	0	0	0	16	12	4	0	1

Season

GAME-BY-GAME TEAM **OFFENSE**

		F	IRST	DOWN	IS	NET O	FFENSE	RU	ISHING	ì			PASS	SING			PEN	ALTY	PU	NTS
DATE	OPPONENT	TOTAL	L Ru	Pa	Pn	Yds	Plays	Yds	Att	Avg	Net	S/YL	Gross	Att-Cmp	Pct	TD-Int	No	Yds	No	Avg
09/09	Houston	23	5	16	2	389	72	122	31	3.9	267	2/10	277	39-26	66.7%	3-1	6	36	6	46.8
09/16	at Jacksonville	18	5	12	1	302	61	82	24	3.4	220	2/14	234	35-24	68.6%	2-0	2	25	4	55.5
09/23	at Detroit	12	7	4	1	209	47	89	19	4.7	120	2/13	133	26-14	53.8%	1-1	5	38	5	43.4
09/30	Miami	26	10	13	3	449	75	175	40	4.4	274	0/0	274	35-23	65.7%	3-2	6	57	2	40.0
10/04	Indianapolis	26	7	18	1	438	67	97	23	4.2	341	0/0	341	44-34	77.3%	3-2	7	50	4	48.3
10/14	Kansas City	31	15	14	2	500	75	173	38	4.6	327	2/13	340	35-24	68.6%	1-0	0	0	0	0.0
10/21	at Chicago	21	5	15	1	381	64	108	27	4.0	273	1/4	277	36-25	69.4%	3-1	7	64	4	42.8
10/29	at Buffalo	22	6	15	1	387	72	76	25	3.0	311	2/13	324	45-29	64.4%	0-0	5	33	4	37.0
11/04	Green Bay	28	11	13	4	433	69	123	31	4.0	310	2/21	331	36-23	63.9%	1-0	5	30	3	49.7
11/11	at Tennessee	16	4	12	0	284	65	40	19	2.1	244	3/23	267	43-23	53.5%	0-0	4	31	6	49.7
11/25	at N.Y. Jets	25	11	12	2	498	67	215	36	6.0	283	0/0	283	31-20	64.5%	2-0	11	105	4	46.0
12/02	Minnesota	27	11	14	2	471	71	160	39	4.1	311	0/0	311	32-24	75.0%	1-1	7	60	4	41.5
12/09	at Miami	28	3	21	4	421	75	77	30	2.6	344	2/14	358	43-27	62.8%	3-0	5	30	3	47.3
12/16	at Pittsburgh	18	7	9	2	368	56	96	19	5.1	272	1/7	279	36-25	69.4%	1-1	14	106	5	43.2
12/23	Buffalo	20	15	4	1	390	73	273	47	5.8	117	1/9	126	25-13	52.0%	1-2	5	49	6	43.2
12/30	N.Y. Jets	24	9	14	1	375	64	131	30	4.4	244	1/6	250	33-24	72.7%	4-0	4	30	4	39.8
Regula	ar Season Totals	365	131	206	28	6295	1073	2037	478	4.3	4258	21/147	4405	574-378	65.9%	29-11	93	744	64	45.1
01/13	L.A. Chargers	30	10	18	2	498	78	155	34	4.6	343	0/0	343	44-34	77.3%	1-0	9	75	4	43.3
01/20	at Kansas City	36	15	20	1	524	94	176	48	3.7	348	0/0	348	46-30	65.2%	1-2	6	61	2	37.5
02/05	at L.A. Rams	22	6	12	4	407	68	154	32	4.8	253	1/9	262	35-21	60.0%	0-1	3	20	5	43.0
Postse	ason Totals	88	31	50	7	1429	240	485	114	4.3	944	1/9	953	125-85	68.0%	2-3	18	156	11	42.1

GAME-BY-GAME TEAM **DEFENSE**

		F	IRST	DOWN	IS	NET O	FFENSE	RU	ISHING	i			PAS.	SING			PEN	IALTY	PU	NTS
DATE	OPPONENT	TOTAL	Ru	Pa	Pn	Yds	Plays	Yds	Att	Avg	Net	S/YL	Gross	Att-Cmp	Pct	TD-Int	No	Yds	No	Avg
09/09	Houston	21	10	8	3	325	71	167	34	4.9	158	3/18	176	34-17	50.0%	1-1	6	44	6	38.3
09/16	at Jacksonville	27	5	22	0	480	69	104	24	4.3	376	0/0	376	45-29	64.4%	4-1	7	71	3	35.3
09/23	at Detroit	25	8	16	1	414	70	159	33	4.8	255	1/7	262	36-27	75.0%	2-1	6	70	2	45.0
09/30	Miami	11	1	8	2	172	45	56	18	3.1	116	2/19	135	25-15	60.0%	1-1	10	89	7	41.9
10/04	Indianapolis	26	5	20	1	439	81	84	21	4.0	355	1/10	365	59-38	64.4%	3-2	4	35	3	47.3
10/14	Kansas City	18	4	14	0	446	53	94	17	5.5	352	0/0	352	36-23	63.9%	4-2	5	58	1	51.0
10/21	at Chicago	29	7	18	4	453	77	134	25	5.4	319	2/14	333	50-26	52.0%	2-2	5	40	5	34.6
10/29	at Buffalo	16	3	13	0	333	63	46	19	2.4	287	3/26	313	41-24	58.5%	0-1	6	51	5	39.6
11/04	Green Bay	22	6	14	2	367	69	117	25	4.7	250	1/9	259	43-24	55.8%	2-0	7	63	5	42.0
11/11	at Tennessee	23	11	11	1	385	63	150	36	4.2	235	2/14	249	25-17	68.0%	2-0	4	35	5	48.2
11/25	at N.Y. Jets	18	4	12	2	338	62	74	15	4.9	264	2/12	276	45-26	57.8%	1-1	8	47	5	44.4
12/02	Minnesota	16	5	11	0	278	59	95	13	7.3	183	2/18	201	44-32	72.7%	1-2	5	55	5	45.6
12/09	at Miami	20	8	10	2	412	45	189	21	9.0	223	5/42	265	19-14	73.7%	3-0	7	81	6	28.3
12/16	at Pittsburgh	24	9	13	2	376	61	158	25	6.3	218	2/17	235	34-22	64.7%	2-2	4	40	2	39.0
12/23	Buffalo	14	3	10	1	289	59	72	18	4.0	217	0/0	217	41-20	48.8%	1-2	3	29	6	38.3
12/30	N.Y. Jets	12	4	8	0	239	55	104	23	4.5	135	4/32	167	28-16	57.1%	0-0	4	30	5	47.4
Regula	r Season Totals	322	93	208	21	5746	1002	1803	367	4.9	3943	30/238	4181	605-370	61.2%	29-18	91	838	71	40.8
01/13	L.A. Chargers	22	2	16	4	335	63	19	10	1.9	316	2/15	331	51-25	49.0%	3-1	5	33	6	39.5
01/20	at Kansas City	18	3	11	4	290	47	41	12	3.4	249	4/46	295	31-16	51.6%	3-0	4	28	5	43.4
02/05	at L.A. Rams	14	2	11	1	260	60	62	18	3.4	198	4/31	229	38-19	50.0%	0-1	9	65	9	46.3
Postse	ason Totals	54	7	38	9	885	170	122	40	3.1	763	10/92	855	120-60	50.0%	6-2	18	126	20	43.6

GAME-BY-GAME **PASSING STATISTICS**

			10	IM RKAI	JΥ					
DATE OPPONENT	ATT	CMP	YDS	PCT	TD	LG	INT	S	YDS	RATING
09/09 Houston	39	26	277	66.7%	3	30	1	2	10	102.2
09/16 at Jacksonville	35	24	234	68.6%	2	29t	0	2	14	106.1
09/23 at Detroit	26	14	133	53.8%	1	19	1	2	13	65.1
09/30 Miami	35	23	274	65.7%	3	55t	2	0	0	94.2
	44	34					2	0	0	
10/04 Indianapolis			341	77.3%	3	34t				102.6
10/14 Kansas City	35	24	340	68.6%	1	42	0	2	13	109.2
10/21 at Chicago	36	25	277	69.4%	3	55	1	1	4	108.2
10/29 at Buffalo	45	29	324	64.4%	0	29	0	2	13	85.8
11/04 Green Bay	35	22	294	62.9%	1	55t	0	2	21	99.0
11/11 at Tennessee	41	21	254	51.2%	0	44	0	3	23	70.6
11/25 at N.Y. Jets	31	20	283	64.5%	2	36	0	0	0	115.4
12/02 Minnesota	32	24	311	75.0%	1	42	1	Ō	Ō	102.5
12/09 at Miami	43	27	358	62.8%	3	37t	Ö	2	14	112.4
12/16 at Pittsburgh	36	25	279	69.4%	1	63t	1	1	7	89.9
12/23 Buffalo	24	13	126	54.2%	1	32t	2	i	9	48.3
12/30 N.Y. Jets	33	24	250	72.7%	4	20	0	1	6	133.8
			4355							
Regular Season Totals	570	375		65.8%	29	63t	11	21	147	97.7
01/13 L.A. Chargers	44	34	343	77.3%	1	35	0	0	0	106.5
01/20 at Kansas City	46	30	348	65.2%	1	30	2	0	0	77.1
02/05 at L.A. Rams	35	21	262	60.0%	0	29	1	1	9	71.4
Postseason Totals	125	85	953	68.0%	2	35	3	1	9	85.9
			BRI	AN HOY	'ER					
DATE OPPONENT	ATT	CMP	YDS	PCT	TD	LG	INT	S	YDS	RATING
09/09 Houston	711	Civil	103	Did Not F		20	1141	3	103	NAI III O
09/16 at Jacksonville				Did Not F						
09/23 at Detroit				Did Not F	lay					
09/30 Miami	0	0	0							
10/04 Indianapolis				Did Not F	lav					
10/14 Kansas City				Did Not F						
10/21 at Chicago				Did Not F						
	0	0	0	Did Not i	luy					
	U	U	0	D: 111 . F						
11/04 Green Bay			_	Did Not F		_				
11/11 at Tennessee	1	1	7	100.0%	0	7	0	0	0	95.8
11/25 at N.Y. Jets				Did Not F	lay					
12/02 Minnesota				Did Not F	lav					
12/09 at Miami				Did Not F						
12/16 at Pittsburgh				Did Not F						
12/23 Buffalo	1	0	0		,	0	0	0	0	0.0
			0	0.0%	0	U	U	U	U	0.0
12/30 N.Y. Jets	0	0	0			_				
Regular Season Totals	2	1	7	50.0%	0	7	0	0	0	58.3
01/13 L.A. Charger				Did Not F	lay					
01/20 at Kansas City				Did Not F	lav					
02/05 at L.A. Rams				Did Not F						
Postseason Totals	0	0	0	Did Not i	lay					
1 OStSedSOII TOTAIS										
			11 11 17	N EDEL	млы					
DATE OPPONENT	ATT	CMD				10	IAIT	_	VDC	DATING
DATE OPPONENT	ATT	CMP	YDS	PCT	TD	LG	INT	S	YDS	RATING
09/09 Houston				Did Not F						
09/16 at Jacksonville				Did Not F						
09/23 at Detroit				Did Not F	lay					
09/30 Miami				Did Not F	lay					
10/04 Indianapolis	0	0	0							
10/14 Kansas City	0	0	0							
10/21 at Chicago	0	0	0							
10/29 at Buffalo	Ō	Ō	Ō							
11/04 Green Bay	ĭ	ĭ	37	100.0%	0	37	0	0	0	118.8
11/11 at Tennessee	i	1	6	100.0%	Ö	6	Ö	Ö	Ö	91.7
11/25 at N.Y. Jets	Ó	Ö	0	100.070	O	O	U	U	U	31.7
40/00										
	0 0	0	0							
12/16 at Pittsburgh	0	0	0							
12/23 Buffalo	0	0	0							
12/30 N.Y. Jets	0	0	0							
12/30 N.Y. Jets	0	0	0	400.00:	_			_		440 -
Regular Season Totals	2	2	43	100.0%	0	37	0	0	0	118.8
01/13 L.A. Chargers	0	0	0							
01/20 at Kansas City	0	0	0							
02/05 at L.A. Rams	0	0	0							
Postseason Totals	0	0	0	N/A	0	0	0	0	0	N/A

NEW ENGLAND PATRIOTS | PATRIOTS.COM

SEASON

GAME-BY-GAME **RUSHING STATISTICS**

	011									_					
			IY MI					IES W					PATT		
DATE OPPONENT	NO		AVG	LG	TD	No	YDS			TD	NO		AVG		TD
09/09 Houston 09/16 at Jacksonville	10	34	nactive 3.4	15	0	5 4	18 11	3.6 2.8	11 5	0	3	13 5	4.3 5.0	10 5	0
09/23 at Detroit	14	50	3.6	12	0	4	37	9.3	15	0	Ö	0	0.0	0	0
09/30 Miami	25	112	4.5	23	1	8	44	5.5	22t	1	1	11	11.0	11	0
10/04 Indianapolis	18	98	5.4	34t	1	2	0	0.0	0	0	0	0	0.0	0	0
10/14 Kansas City 10/21 at Chicago	24 4	106 22	4.4 5.5	15 18	2	6	39 40	6.5 3.6	12 8	0	1 1	3	3.0 4.0	3 4	0
10/29 at Buffalo	7		nactive	10	U	8	15	1.9	5	1	10	38	3.8	22	0
11/04 Green Bay		li li	nactive			12	31	2.6	8t	2	11	61	5.5	17	1
11/11 at Tennessee	11	31	2.8	7	0	1	-5 72	-5.0	-5 27	0	4	11	2.8	9	0
11/25 at N.Y. Jets 12/02 Minnesota	21 17	133 63	6.3 3.7	33 8	1 0	9	73 26	8.1 4.3	27 12	0	5 1	10 6	2.0 6.0	4 6	0
12/09 at Miami	20	57	2.9	9	0	4	13	3.3	11	0	Ö	Ő	0.0	0	0
12/16 at Pittsburgh	13	59	4.5	13	0	2	12	6.0	6	0	0	0	0.0	0	0
12/23 Buffalo	18	116	6.4	19	1	8	41	5.1	27t	1	4	66	16.5	27	0
12/30 N.Y. Jets Regular Season Totals	14 209	50 931	3.6 4.5	14 34 t	0 6	94	30 425	7.5 4.5	21 27t	0 5	42	228	active 5.4	27	1
01/13 L.A. Chargers	209	129	4.5 5.4	40	3	0	423	0.0	0	0	1	3	3.0	3	0
01/20 at Kansas City	29	113	3.9	11	2	6	23	3.8	9	0	Ö	0	0.0	0	0
02/03 at L.A. Rams	18	94	5.2	26	1	2	4	2.0	3	0	2	7	3.5	6	0
Postseason Totals	71	336	4.7	40	6	8	27	3.4	9	0	3	10	3.3	6	0
		DEV	DI IDI		_							I/EAL			IED.
			BURK			1	ULIA					KENJ			
DATE OPPONENT 09/09 Houston	NO 18	YDS 64	AVG 3.6	LG 12	TD 0	NO		AVG id Not P		TD	NO		AVG igned (9		TD
09/16 at Jacksonville	6	22	3.7	12	0			id Not P					igneu (3 iactive	111)	
09/23 at Detroit	0	0	0.0	0	0		D	id Not P	lay			leased (9/19); Si	gned (9	/26)
09/30 Miami		Pla	aced on I	R (9/26)					ter (10/4)	3	11	3.7	11	0
10/04 Indianapolis 10/14 Kansas City						0	0 7	0.0 7.0	0 7	0	3 RE	leased (16	5.3	gnea (1 10	0/8)
10/21 at Chicago						0	ó	0.0	ó	0	10	36	3.6	7	0
10/29 at Buffalo						2	13	6.5	7	0	2	4	2.0	2	0
11/04 Green Bay						2	28	14.0	17	0	1	4	4.0	4	0
11/11 at Tennessee 11/25 at N.Y. Jets	٨	ct. to 53-	man roct	or /11/2	6)	0	0	0.0	0	0	l In	active; R	eleased	(11/13)	
12/02 Minnesota	7	20	2.9	10	0	2	35	17.5	20	0					
12/09 at Miami	4	2	0.5	3	0	0	0	0.0	0	0					
12/16 at Pittsburgh	4	25	6.3	10	0	0	0	0.0	0	0					
12/23 Buffalo 12/30 N.Y. Jets	13 5	39 14	3.0 2.8	10 8	0	0 2	0 24	0.0 12.0	0 18	0					
Regular Season Totals	57	186	3.3	12	Ö	9	107	11.9	20	Ŏ	19	71	3.7	11	0
01/13 L.A. Chargers	4	12	3.0	6t	1	1	7	7.0	7	0			•		•
01/20 at Kansas City	12	41	3.4	14t	2	0	0	0.0	0	0					
02/03 at L.A. Rams Postseason Totals	7 23	43 96	6.1 4.2	26 26	0 3	1 2	8 15	0.0 7.5	8 8	0 0	0	0	0.0	0	0
i ostscason iotais	23	- 30	7.2	20		-	13	7.5			_		0.0		
			M BR				HILL						REM		
DATE OPPONENT 09/09 Houston		YDS 2	AVG 2.0	LG 2	TD 0	NO	YDS 0	AVG 0.0	LG	TD 0	NO 4	YDS 25	AVG 6.3	LG 11	TD 0
09/16 at Jacksonville	1	10	3.3	10	0	0	0	0.0	0	0		25 Iced on I		11	U
09/23 at Detroit	1	2	2.0	2	0	0	Ő	0.0	0	0	""	iccu oii i	11 (3/10)		
09/30 Miami	0	0	0.0	0	0	0	0	0.0	0	0					
10/04 Indianapolis	3	-1	-0.3	1t	1	0	0	0.0	0	0					
10/14 Kansas City 10/21 at Chicago	3 1	2 6	0.7 6.0	4t 6	1 0	0	0	0.0	0	0					
10/29 at Buffalo	1	8	8.0	8	Õ	0	Õ	0.0	Ö	Ö					
11/04 Green Bay	5	-1	-0.2	2	0	0	0	0.0	0	0					
11/11 at Tennessee	1	0	0.0	0	0	0	0	0.0	0	0					
11/25 at N.Y. Jets 12/02 Minnesota	1	-1 5	-1.0 2.5	-1 5	0	0	0	0.0	0	0					
12/09 at Miami	1	3	3.0	3	0	0	0	0.0	0	0					
12/16 at Pittsburgh	0	0	0.0	0	0	0	0	0.0	0	0					
12/23 Buffalo 12/30 N.Y. Jets	0	0	0.0	0	0	2	13	6.5	17	0					
12/30 N.Y. Jets Regular Season Totals	23	0 35	0.0 1.5	0 10	0 2	2	16 29	8.0 7.3	11 17	0 0	4	25	6.3	11	0
01/13 L.A. Chargers	2	-1	-0.5	-1	0	0	0	0.0	0	0			0.0		•
01/20 at Kansas City	1	-1	-1.0	-1	0	0	0	0.0	0	0					
02/03 at L.A. Rams Postseason Totals	2 5	-2 -4	-1.0 -0.8	-1 - 1	0 0	0	0 0	0.0 0.0	0 0	0 0	0	0	0.0	0	0
L notocaonii Infaio	э	-4	-0.0	-1	U	0	U	0.0	U	U	U	U	0.0	U	U

GAME-BY-GAME **RUSHING STATISTICS**

				JAME	S DE	VELI	N	BRIAN HOYER
DATE		OPPONENT	NO	YDS	AVG	LG	TD	NO YDS AVG LG TD
09/09		Houston	0	0	0.0	0	0	Did Not Play
09/16	at	Jacksonville	0	0	0.0	0	0	Did Not Play
09/23	at	Detroit	0	0	0.0	0	0	Did Not Play
09/30		Miami	0	0	0.0	0	0	3 -3 -1.0 -1 0
10/04		Indianapolis	0	0	0.0	0	0	Did Not Play
10/14		Kansas City	0	0	0.0	0	0	Did Not Play
10/21	at	Chicago	0	0	0.0	0	0	Did Not Play
10/29	at	Buffalo	0	0	0.0	0	0	2 -2 -1.0 -1 0
11/04		Green Bay	0	0	0.0	0	0	Did Not Play
11/11	at	Tennessee	1	1	1.0	1t	1	1 2 2.0 2 0
11/25	at	N.Y. Jets	0	0	0.0	0	0	Did Not Play
12/02		Minnesota	4	5	1.3	2t	2	Did Not Play
12/09	at	Miami	1	2	2.0	2t	1	Did Not Play
12/16	at	Pittsburgh	0	0	0.0	0	0	Did Not Play
12/23		Buffalo	0	0	0.0	0	0	2 -2 -1.0 -1 0
12/30		N.Y. Jets	0	0	0.0	0	0	3 -3 -1.0 -1 0
Regula	r Se	ason Totals	6	8	1.3	2t	4	11 -8 -0.7 2 0
01/13		L.A. Chargers	2	5	2.5	3	0	Did Not Play
01/20	at	Kansas City	0	0	0.0	0	0	Did Not Play
02/03	at	L.A. Rams	0	0	0.0	0	0	Did Not Play
Postsea	102E	ı Totals	2	5	2.5	3	0	0 0 0.0 0 0



GAME-BY-GAME **RECEIVING STATISTICS**

	JAN	MES WHITE		JULIAN EDELMAN	ROB GRONKOWSKI
DATE OPPONENT	NO YDS 4 38 7 73 3 14 8 68 100 77 5 53 8 57 10 79 6 72 5 31 1 5 7 92 2 15 5 25 2 13 4 39 87 751 15 97	## AVG LG 9.5 12t 10.4 27 4.7 10t 8.5 16 7.7 18 10.6 17 7.1 14 7.9 15 12.0 37 6.2 11 5.0 5 13.1 42 7.5 9 5.0 9 9.8 17t 8.6 42 6.5 25	7D 1 0 1 1 1 0 2 0 0 0 0 0 0 7 0 0 0 0 0 0 0 0 0 0 0	DILIAN EDELMAN NO YDS AVG LG TD	ROB GRONKOWSKI NO YDS AVG LG TD
02/03 at L.A. Rams	1 5	5.0 5	0	10 141 14.1 27 0	6 87 14.5 29 0
Postseason Totals	20 151	7.6 30	0	26 388 14.9 35 0	13 191 14.7 29 0
DATE OPPONENT Houston O9/109 at Jacksonville O9/30 Miami Indianapolis Indianapolis O1/14 Kansas City O1/29 at Chicago O1/29 at Chicago O1/20 At Chicago O1/20 At Chicago O1/20 Minnesota O1/20 At Chicago O1/20 Minnesota O1/20 At Chicago O1/20 O1/	NO YDS 1 17 Acquired v 2 32 2 50 5 42 4 100 4 42 5 130 4 81 5 70 3 58 5 96 1 19 40 720 0 0	17.0 17t ia trade (9/17) Inactive 16.0 19 25.0 34t 22 25.0 55 10.5 18 26.0 55t 20.3 44 14.0 23 19.3 24t 19.2 29 19.0 19 18.0 55t	7D 1 0 1 0 0 0 0 1 1 0 0 0 0 1 1 0 0 0 0	CHRIS HOGAN NO YDS AVG LG TD 1 11 11.0 11 0 3 42 14.0 291 2 3 31 10.3 16 0 1 25 25.0 25 0 3 34 11.3 21 0 4 78 19.5 42 0 6 63 10.5 20 0 2 49 24.5 29 0 0 0 0.0 0 0 0 2 47 23.5 27 0 2 20 10.0 18 0 0 0 0.0 0 0 2 68 34.0 63t 1 0 0 0.0 0 0 2 68 34.0 63t 1 0 0 0.0 0 0 2 68 34.0 63t 1 0 0 0.0 0 0 3 5 532 15.2 63t 3 3 13 4.3 5 0 5 45 90.0 11 0 8 58 7.3 11 0	PHILLIP DORSET NO YDS AVG LG TD TO TO TO TO TO TO TO
DATE OPPONENT	NO YDS		TD	REX BURKHEAD NO YDS AVG LG TD	JAMES DEVELIN NO YDS AVG LG TD
09/09 Houston 09/16 at Jacksonville 09/13 at Detroit 10/04 Indianapolis 10/14 Kansas City 10/21 at Chicago 11/04 Green Bay 11/11 at Tennessee 11/25 at N.Y. Jets 11/26 at Pittsburgh 12/16 at Pittsburgh 12/13 N.Y. Jets 12/13 N.Y. Jets 12/13 N.Y. Jets 12/14 At Pittsburgh 12/15 at N.Y. Jets 12/16 at Pittsburgh 12/17 at Kansas City 12/17 at Kansas City 12/18 at Chicago 12/19 at Miami 12/19 At Miami 12/19 at Kansas City	1 6 3 18 1 122 3 544 2 111 1 133 0 0 0 0 0 1 7 7 0 0 0 1 7 1 2 53 2 51 3 20 1 3 3 20 1 247 0 0 2 18 2 14 4 32	6.0 6 6.0 18 12.0 12 18.0 55t 5.5 10 13.0 13 0.0 0 0.0 0 7.0 7 0.0 0 -1.0 -1 26.5 29 25.5 37t 6.7 8 3 lnactive 11.8 55t 0.0 0 9.0 15 7.0 9 8.0 15	0 0 0 1 1 1 0 0 0 0 0 0 0 0 0 0 0 0 0 0	Act. to 53-man roster (11/26) 2 21 10.5 15 0 1 3 3.0 3 0 3 18 6.0 8 0 4 40 10.0 25 0 1 18 18.0 18t 1 14 131 9.4 25 1 1 7 7.0 7 0 4 23 5.8 6 0 2 15 7.5 8 0 7 45 6.4 8 0	4 22 5.5 10 0 0 0 0.0 0 0 0 0 0.0 0 0 0 0 0.0 0 0 0 0 0.0 0 0 2 3 1.5 4 0 0 0 0.0 0 0 1 7 7.0 7 0 1 0 0.0 0 0 0 0 0.0 0 0 0 0 0.0 0 0 1 9 9.0 9 0 1 9 9.0 9 0 0 0 0.0 0 0 1 2 2.0 2 0 1 2 2.0 2 0 1 9 9.0 9 0 0 0 0.0 0 0

GAME-BY-GAME **RECEIVING STATISTICS**

				SON	Y MI	CHE	L	JA	COI	B HOI	LLIST	ΓER		DWA	YNE /	ALLE	N
DATE		OPPONENT	NO	YDS	AVG	LG	TD	NO	YDS	S AVG	LG	TD	NO	YDS	AVG	LG	TD
09/09		Houston		In	active					Inactive		0	0	0.0	0	0	
	at	Jacksonville	1	7	7.0	7	0	3	35	11.7	23	0	0	0	0.0	0	0
	at	Detroit	1	-1	-1.0	-1	0		- 1	Inactive		0	0	0.0	0	0	
09/30		Miami	0	0	0.0	0	0			Inactive			1	-4	-4.0	-4	0
10/04		Indianapolis	1	12	12.0	12	0	0	0	0.0	0	0	0	0	0.0	0	0
10/14		Kansas City	0	0	0.0	0	0	0	0	0.0	0	0	0	0	0.0	0	0
	at	Chicago	1	13	13.0	13	0			Inactive		0	0	0.0	0	0	
10/29 a	at	Buffalo		In	active				- 1	Inactive		0	0	0.0	0	0	
11/04		Green Bay		In	active				- 1	Inactive			1	21	21.0	21	0
	at	Tennessee	0	0	0.0	0	0	1	17	17.0	17	0	1	10	10.0	1	0
11/25 a	at	N.Y. Jets	2	12	6.0	8	0	0	0	0.0	0	0		In	active		
12/02		Minnesota	1	7	7.0	7	0	0	0	0.0	0	0		In	active		
12/09 a	at	Miami	0	0	0.0	0	0	0	0	0.0	0	0		In	active		
12/16 a	at	Pittsburgh	0	0	0.0	0	0		- 1	Inactive		0	0	0.0	0	0	
12/23		Buffalo	0	0	0.0	0	0	0	0	0.0	0	0	0	0	0.0	0	0
12/30		N.Y. Jets	0	0	0.0	0	0		- 1	Inactive			0	0	0.0	0	0
Regular	Se	ason Totals	7	50	7.1	13	0	4	52	13.0	23	0	3	27	9.0	21	0
01/13		L.A. Chargers	1	9	9.0	9	0		P	laced on	IR (1/8)		0	0	0.0	0	0
01/20 a	at	Kansas City	0	0	0.0	0	0						0	0	0.0	0	0
02/03	at	L.A. Rams	0	0	0.0	0	0						0	0	0.0	0	0
Postseas	SOI	n Totals	1	9	9.0	9	0	0	0	0.0	0	0	0	0	0.0	0	0

∞	
=	S
\subseteq	
~	
	S

				TOI	M BR/	ADY			JERI	EMY	HILI	
DATE		OPPONENT	NO	YDS	AVG	LG	TD	NO	YDS	AVG	LG	TD
09/09		Houston	0	0	0.0	0	0	1	6	6.0	6	0
09/16	at	Jacksonville	0	0	0.0	0	0		Placed	on IR (9/10)	
09/23	at	Detroit	0	0	0.0	0	0					
09/30		Miami	0	0	0.0	0	0					
10/04		Indianapolis	0	0	0.0	0	0					
10/14		Kansas City	0	0	0.0	0	0					
10/21	at	Chicago	0	0	0.0	0	0					
10/29	at	Buffalo	0	0	0.0	0	0					
11/04		Green Bay	0	0	0.0	0	0					
11/11	at	Tennessee	1	6	6.0	6	0					
11/25	at	N.Y. Jets	0	0	0.0	0	0					
12/02		Minnesota	0	0	0.0	0	0					
12/09	at	Miami	0	0	0.0	0	0					
12/16	at	Pittsburgh	0	0	0.0	0	0					
12/23		Buffalo	0	0	0.0	0	0					
12/30		N.Y. Jets	0	0	0.0	0	0					
Regula	r Se	ason Totals	1	6	6.0	6	0	1	6	6.0	6	0
01/13		L.A. Chargers	0	0	0.0	0	0					
01/20		Kansas City	0	0	0.0	0	0					
02/03	at	L.A. Rams	0	0	0.0	0	0					
Postse	asoı	n Totals	0	0	0.0	0	0	0	0	0.0	0	0

			٠.	•	•	_		_	•		_	•	••			_	_	•		-	_	_		_	_	•		•	-		-	-		_		
				J	٧W	HAL	JN	BE	NT	LE	1						MA	LCC	M	BR	OW	/N						Α	DA	١M	BU	TLE	R			
DATE	OPPONENT	π	UI	A	5	YDS	QH	INT	YDS	PD	FF	FR	SPT	π	UT	Α	5	YDS	QH	INT	YDS	PD	FF	FR SPT	П	UT	Α	5	YD	S QF	l IN	T YD:	PD	FF	FR	SPT
09/09	Houston	7	4	3			1							2	1	1			1						5	1	4									
09/16	at Jacksonville	1	1	0									1	5		0									1		0									
09/23	at Detroit	5	3	2				1	0	1					1										0	0										
09/30	Miami					Place	ed o	n IR	(9/26)			0		0										2	2		1.0	9.0	0 1						
10/04	Indianapolis													1	1	0			L						1		0						1			
10/14 10/21	Kansas City													١,	3	٥			Ina	ctive					0		0			1						
10/21	at Chicago at Buffalo													1											0		0									
11/04	Green Bay														0										3		3									
11/11	at Tennessee													6											1		1									
11/25	at N.Y. Jets													1		1									0		0			1						
12/02	Minnesota													5		4									1	1	0	1.0	8.0	0 1						
12/09	at Miami													2	0	2									1	1	0									
12/16	at Pittsburgh													4											1		1									
12/23	Buffalo													2		0								1	0		0									
12/30	N.Y. Jets													3											1		0	1.0	5.0							
	son Totals	13	8	5	0.0	0.0	1	1	0	1	0	0	1		19		0.	0.0	1	0	0	0	0	1 0	17		9	3.0	22.		0	0	1	0	0	0
01/13 01/20	L.A. Chargers													0 2	0	0									1 0		0			1						
02/03	at Kansas City at L.A. Rams													2	0	2									0		0									
	stsesaon	0	0	0	0.0	0.0	0	0	0	0	0	0	0		1	3	0	0.0	0	0	0	0	0	0 0	1			0.0	0.0	0 2	0	0	0	0	0	0
			_	_			_	_	_	_	_	_		H		_	_			_	_	_	_		\vdash	_	_		_	_	_		_	_	_	_
					ΡΔΊ	RIC	ĸ	СН	UN	G						Δ	DR	IAN	CL	ΔΥ	ΒO	RN						KE	10	N (RO	oss	ΕN			
DATE	OPPONENT	π	UI			YDS					FF	FR	SPT	Ιπ	UT		s							FR SPT	Ιπ	UT	Δ					T YD:			FR	SPT
09/09	Houston	4	3	1	•		•					•••			0	0	•		2						"	٠.	•	•			active				•••	
09/16	at Jacksonville	3													0	0			2												active					
09/23	at Detroit						Ina	ctive							1	0									1	1	0									
09/30	Miami	4	1	3										0	0	0									0	0	0									1
10/04	Indianapolis	11	3	8	0.5	5.0	1	1	2	1				1	0	1			1						0	0	0									
10/14	Kansas City	2											2		1	0			1						0		0									
10/21	at Chicago	7					1			1					2	0		10.0							1		0									1
10/29	at Buffalo	5	5							1		1		2	2	0		12.0							0		0									
11/04	Green Bay	6	3											3	2	1	0.5	4.5	2				1		0		0									
11/11	at Tennessee	4	2											0	0	0									0		0									,
11/25 12/02	at N.Y. Jets Minnesota	13	2	6										0	0	0			1						0	0	0			ln:	active					1
12/02	at Miami	4	2												0	1															active					
12/16	at Pittsburgh	6	5	1											0	0			1						0	0	0			1110	active					
12/23	Buffalo	7	5											ľ	U	U			Inacti	ve					2		0									3
12/30	N.Y. Jets	2	1	1									1						Inacti						3		0									1
Reg. Sea	son Totals	81	51	30	0.5	5.0	2	1	2	3	0	1	3	11	8	3	2.	26.5	12	0	0	0	1	0 0	7	7	0	0.0	0.0	0 0	0	0	0	0	0	7
01/13	L.A. Chargers	6	4	2			1							2	1	1	1.0	5.0	3						0	0	0									1
01/20	at Kansas City	2	1	1											0	0			1						1		0									1
02/03	at L.A. Rams	3	1						_	1	_		1	0		0			1	_		_	_		0		0					_			_	_
2018 Po	stsesaon	11	6	5	0.0	0.0	1	0	0	1	0	0	1	2	1	1	1.0	5.0	5	0	0	0	0	0 0	1	1	0	0.0	0.0	0 0	0	0	0	0	0	2
					VE	ION	ΤΛ		۸۱/۱	c				Г			DI.	KE	DΛ	:01									МΛ	TE	ED	NEI	_			
DATE	OPPONENT	π	117	· A		YDS					EE	ED	спт	۱,,	UT									FR SPT	П	UT		5				T YD:			ED	CDT
09/09	Houston	0	0	0	,		1	ımı	103		"	/ R	JF I	l"	UI	м		aced o			103			in or I	0		0	,	עו	J		. 10.		"	111	1
09/16	at Jacksonville	3	3	0														uccu i	,	[5,0]					0		0									1
09/23	at Detroit	0	0	0																					0		0									2
09/30	Miami					Inact	ive																		0	0	0									1
10/04	Indianapolis					Inact	ive																		0	0	0									
10/14	Kansas City					Inact	ive																		0	0	0									1
10/21	at Chicago					Inact	ive																		0	0	0									1
10/29	at Buffalo	2	2	0																					0		0									
11/04	Green Bay	0	0	0			1																		0		0									1
11/11	at Tennessee	1	0	1												Ac	tivat	ed to		an Ro	ster	(11/1	3)		0	0	0									2
11/25	at N.Y. Jets					Inact													ctive											Ina	active	9				
12/02	Minnesota at Miami					Inact												Ina							0	0	0									1
12/09						Inact													ctive						0	0	0									1
12/16 12/23	at Pittsburgh Buffalo					Inact Inact													ctive ctive						0		0									1
12/30	N.Y. Jets					Inact												Ina							0		0									1
	ison Totals	6	5	1	0.0	0.0		0	0	0	0	0	0	0	0	0	0	0.0		0	0	0	0	0 0	0		0	0.0	0.0	0 0	0	0	0	0	0	13
01/13	L.A. Chargers	٠	•	•	,	Inact		_	-	•	•	-	•	ľ	•	•	-		ctive	_	_	٠	•		0		0		-		٠	•	,	_	-	1
01/20	at Kansas City					Inact												Ina							0		0									1
02/03	at L.A. Rams					Inact													ctive						0		0									
2018 Po:	stsesaon	0	0	0	0.0	0.0	0	0	0	0	0	0	0	0	0	0	0	0.0	0	0	0	0	0	0 0	0	0	0	0.0	0.0	0 0	0	0	0	0	0	2

					TR	EY I	FLC	w	ER:	S						S	TEP	но	N (GIL	МО	RE					N	IICI	ЮН	.AS	G G	RI	GSE	3Y		
DATE	OPPONENT	π	UT	Α	5	YDS	QH	INT	YDS	PD	FF	FR	SPT	π	UT	Α	5	YDS	QH	INT	YDS	PD F	F FI	SPT	π	UT	Α	5	YDS	QH	IN	T YD	S PD	FF	FR	SPT
09/09	Houston	5	2	3	1.5	10.5	3							8	7	1				1	0	2			1	1	0									
09/16	at Jacksonville	2	2	0							1			5	5	0						2 1			0	0	0									
09/23	at Detroit					- 1	lnact	ive						4	3	1									0	0	0									
09/30	Miami	1	1	0										2	1	1									1	1	0									1
10/04	Indianapolis	4	1	3 (0.5	5.0	1							1	1	0						3			1	0	1									1
10/14	Kansas City	7	2	5										2	2	0						1			0	0	0									2
10/21	at Chicago	2	1	1						1				1	1	0						1			0	0	0									1
10/29	at Buffalo	6	6	0			2			1				3	3	0						2			1	1	0			1						1
11/04	Green Bay	5	2	3 (0.5	4.5	1							3	3	0						1	1							Ina	ctiv	е				
11/11	at Tennessee	4	2	2										4	4	0	1.0	7.0	1			1			0	0	0									
11/25	at N.Y. Jets	2	1	1	1.0	5.0	4							1	0	1				1	0	3								Re	leas	ed (1	1/13)			
12/02	Minnesota	2	1	1 :	1.0	10.0	1							3	2	1																				
12/09	at Miami	4	4	0 2	2.0	17.0	4				1			1	1	0						1														
12/16	at Pittsburgh	1	1	0			2							3	3	0						2														
12/23	Buffalo	6	2	4			1							3	3	0																				
12/30	N.Y. Jets	6	4	2	1.0	8.0	1				1			1	1	0						2														
Reg. Sea	son Totals	57	32	25	7.5	60.0	20	0	0	2	3	0	0	45	40	5	1.0	7.0	1	2	0	20 2	1	0	4	3	1	0.0	0.0	1	0	0	0	0	0	6
01/13	L.A. Chargers	1	1	0	1.0	10.0	2							1	1	0				1	0	2														
01/20	at Kansas City	2	2	0	1.0	14.0	2							1	1	0																				
02/03	at L.A. Rams	3	2	1			2							5	5	0				1	0	3 1														
2018 Pos	stsesaon	6	5	1 2	2.0	24.0	6	0	0	0	0	0	0	7	7	0	0.0	0.0	0	2	0	5 1	0	0	0	0	0	0.0	0.0	0	0	0	0	0	0	0

	ostsesaon	6	5	1	2.0	24.0	0 6	0	0	0	0	0	0	1	7	U	0.0	, 0.0	_	_	0		_	0 0	0	0	0	0.	0 0.	, ,	_	,	0	U	_	
					GE	NE) G	RIS	SSC	N							LA۱	۷R	ENG	CE	GU	Υ							D	UR	10	N	ΗA	۱RI	мо	N
DATE	OPPONENT	π	UT	Α	5	YD:	s QI	l INT	YDS	S P	D F	F FI	SP1	l n	UI	Α	5	YDS	QH	INT	YDS	S PD) FF	FR SPT	π	UT	Α	5	YD	5 6)H I	NT	YDS	PD	FF	FR SI
09/09	Houston	0	0	0										5	1	4			1						3	2	1									
09/16	at Jacksonville	0	0	0										3	2	1			1						2	2	0									1
09/23	at Detroit	0	0	0										6	4	2									8	7	1									
09/30	Miami						In	active	2					5	2	3			2						0	0	0									
10/04	Indianapolis						In	active	2					2	0	2									2	1	1									
10/14	Kansas City						In	active	9					3	0	3									3	3	0				1		0	1		
10/21	at Chicago						In	active	9					3	3	0									1	1	0									
10/29	at Buffalo						In	active	9					0	0	0									0	0	0									
11/04	Green Bay	0	0	0										6	2	4							1		3	2	1									
11/11	at Tennessee					Rel	ease	d (11	(6)						5	5	0									3	3	0								
11/25	at N.Y. Jets							•						4	1	3									5	4	1			1						
12/02	Minnesota													3	1	2			2						1	1	0				1	1	0	1		
12/09	at Miami													2	1	1			1						2	2	0									
12/16	at Pittsburgh													6	1	5			2						1	1	0				2	2	0	2		
12/23	Buffalo													3	1	2			1						1	1	0									
12/30	N.Y. Jets													3	1	2	1.0	9.0	1						3	2	1									
Rea Sea	ason Totals	0	0	0	0.0	0.0	0	0	0	0	0	0	0	59	25	34	1.0	9.0	11	0	0	0	1	0 0	38	32	6	0.	0 0.	0 1	4	4	0	4	0	1 0
01/13	L.A. Chargers													1	0	1									0	0	0									
01/20	at Kansas City													3	1	2	0.5	1.5	1						0	0	0									
02/03	at L.A. Rams													2	2	0			1						0	0	0									
2018 Po	ostsesaon	0	0	0	0.0	0.0	0	0	0	0	0	0	0	6	3	3	0.5	1.5	2	0	0	0	0	0 0	0	0	0	0.	0 0.	0 0) ()	0	0	0	0 0
_		_	_	_			_				_	_	_	Н	_	_							_		Н	_	_	_	_	_		_		_		
				D	ON	Γ'A	Ш	GH	TΟ	NE	R						RAN	1OI	۱Н	UN	1BE	R						J	.C.	. J/	ΑC	KS				
					_												-											-	1/8							
DATE	OPPONENT		UT		5	YD	S QI	IIII	YDS	S P	D F		SP1	п	UI	Α	5	YDS	QH	INT	YDS	S PD) FF	FR SPT	π	UT	Α	5	YD					PD	FF	FR SI
09/09	Houston	2	0	2	5	YD:			YDS	S P	D F	F F	R SP1	n	UI	Α	5	YDS	QH	INT	YDS	S PD) FF	FR SPT	π	UT	Α	S	YD	li	nact	ive		PD	FF	FR SI
09/09 09/16	Houston at Jacksonville	2 4	0	2	5	YDS	1		YD:	S P	D F		R SP1	п	UI	Α	S	YDS	QH	INT	YDS	S PD) FF	FR SPT				5	YD	li		ive		F PD	FF	FR SI
09/09 09/16 09/23	Houston at Jacksonville at Detroit	2 4 5	0 3 3	2 1 2		YD:			YD:	S P	D F		R SP1	п	UT	A	5	YDS	QH	INT	YDS	S PO) FF	FR SPT	1	1	0	5	YD	li	nact nact	ive			FF	FR SI
09/09 09/16 09/23 09/30	Houston at Jacksonville at Detroit Miami	2 4 5 2	0 3 3	2 1 2		YDS	1		YD:	S P	DF		R SP1	П	UI	Α	5	YDS	QH	INT	YDS	S PD) FF	FR SPT	1 0	1 0	0	S	YD	li	nact nact	ive			FF	FR SI
09/09 09/16 09/23 09/30 10/04	Houston at Jacksonville at Detroit Miami Indianapolis	2 4 5 2 5	0 3 3 1 2	2 1 2 1 3		YDS	1				DF		R SP1	п	UI	Α	S	YDS	QH	INT	YDS	S PD) FF	FR SPT	1	1 0	0	5	YD	lı İr	nact nact	ive ive	0		FF	FR SF
09/09 09/16 09/23 09/30 10/04 10/14	Houston at Jacksonville at Detroit Miami Indianapolis Kansas City	2 4 5 2 5 2	0 3 3 1 2 0	2 1 2 1 3 2		YDS	1		7 YD:		DF		R SP1	n	T UT	A	5	YDS	QH	INT	YDS	S PO) FF	FR SPT	1 0 0	1 0 0	0 0	5	YD	lı İr	nact nact 1 nact	tive tive I	0	1	FF	FR SI
09/09 09/16 09/23 09/30 10/04 10/14 10/21	Houston at Jacksonville at Detroit Miami Indianapolis Kansas City at Chicago	2 4 5 2 5	0 3 3 1 2	2 1 2 1 3		YDS	1	1			DF		R SP1								YDS	S PD) FF	FRSPT	1 0 0	1 0 0	0 0 0	S	YD	lı İr	nact nact 1 nact	tive tive I	0	1	FF	FR SI
09/09 09/16 09/23 09/30 10/04 10/14 10/21 10/29	Houston at Jacksonville at Detroit Miami Indianapolis Kansas City at Chicago at Buffalo	2 4 5 2 5 2 4	0 3 3 1 2 0 4	2 1 2 1 3 2 0		YDS	1				DF		R SP1	20	018	Tota	S ils wi				YDS	S PD) FF	FRSPT	1 0 0	1 0 0	0 0 0 0 0		YD	lı İr	nact nact 1 nact	tive tive I	0	1	FF	FR SI
09/09 09/16 09/23 09/30 10/04 10/14 10/21 10/29 11/04	Houston at Jacksonville at Detroit Miami Indianapolis Kansas City at Chicago at Buffalo Green Bay	2 4 5 2 5 2 4	0 3 3 1 2 0 4	2 1 2 1 3 2 0		YDS	1	1			DF		R SP1	20		Tota			ıffalı	o:) FF	FRSPT	1 0 0 1 2 4	1 0 0 1 2	0 0 0 0	0	YD	lı İr	nact nact 1 nact	tive tive I	0	1	FF	FR SI
09/09 09/16 09/23 09/30 10/04 10/14 10/21 10/29 11/04	Houston at Jacksonville at Detroit Miami Indianapolis Kansas City at Chicago at Buffalo Green Bay at Tennessee	2 4 5 2 5 2 4 4	0 3 3 1 2 0 4	2 1 2 1 3 2 0		YDS	1 1 1 Ina	1 ctive			D F		R SP1	20	018 5	Tota 0			ıffalı) FF	FRSPT	1 0 0 1 2 4 1	1 0 0 1 2 1	0 0 0 0 1		YD	lı İr	nact nact 1 nact	tive tive I	0	1	FF	FR SI
09/09 09/16 09/23 09/30 10/04 10/14 10/21 10/29 11/04 11/11	Houston at Jacksonville at Detroit Miami Indianapolis Kansas City at Chicago at Buffalo Green Bay at Tennessee at N.Y. Jets	2 4 5 2 5 2 4 4 4 4	0 3 3 1 2 0 4	2 1 2 1 3 2 0 2 1 1		YDS	1 1 1 Ina	1 ctive			D F		R SP1	20 5	018 5	Tota 0 0			ıffalı	o:) FF	FR SPT	1 0 0 1 2 4 1 1	1 0 0 1 2 1 1 1	0 0 0 0 1 0		YD	lı İr	nact nact 1 nact	tive tive I	0	1	FF	FR SI
09/09 09/16 09/23 09/30 10/04 10/14 10/21 10/29 11/04 11/11 11/25 12/02	Houston at Jacksonville at Detroit Miami Indianapolis Kansas City at Chicago at Buffalo Green Bay at Tennessee at N.Y. Jets Minnesota	2 4 5 2 5 2 4 4 4 4 5 5	0 3 3 1 2 0 4 2 3 0 2	2 1 2 1 3 2 0 2 1 1 1 3			1 1 1 Ina 1 1 1 1	1 ctive			DF		R SPT	20 5 0	018 5 0 0	Tota 0 0 0 0			ıffalı	o:) FF	FR SPT	1 0 0 1 2 4 1 1 4	1 0 0 1 2 1 1 1 1 4	0 0 0 0 1 0 0		YD	lı İr	nact nact 1 nact	tive tive I	0	1	FF	FR SI
09/09 09/16 09/23 09/30 10/04 10/14 10/21 10/29 11/04 11/11 11/25 12/02	Houston at Jacksonville at Detroit Miami Indianapolis Kansas City at Chicago at Buffalo Green Bay at Tennessee at N.Y. Jets Minnesota at Minnesota	2 4 5 2 5 2 4 4 4 4 1 5 2	0 3 3 1 2 0 4 2 3 0 2 2	2 1 2 1 3 2 0 2 1 1 3 0		YD 9.0	1 1 1 Ina 1 1 1 1	1 ctive			DF		R SPT	20 5 0 0	018 5 0 0	Tota 0 0 0 0 0			ıffalı	o:) FF	FR SPT	1 0 0 1 2 4 1 1 1 4 0	1 0 0 1 2 1 1 1 4 0	0 0 0 0 1 0 0 0		YD	lı İr	nact nact 1 nact	tive tive I	0	1 1	FF	FR SI
09/09 09/16 09/23 09/30 10/04 10/14 10/21 10/29 11/04 11/11 11/25 12/09 12/09	Houston at Jacksonville at Detroit Miami Indianapolis Kansas City at Chicago at Buffalo Green Bay at Tennessee at N.Y. Jets Minnesota at Mimi at Pittsburgh	2 4 5 2 5 2 4 4 4 4 1 5 2 3	0 3 3 1 2 0 4 2 3 0 2 2 2 2	2 1 3 2 0 2 1 1 3 0 1			1 1 1 Ina 1 1 1 1	1 ctive			D F		R SP1	20 5 0 0 0	018 5 0 0 0	Tota 0 0 0 0 0 0			ıffalı	o:) FF	FR SPT	1 0 0 1 2 4 1 1 4 0 6	1 0 0 1 2 1 1 1 4 0 6	0 0 0 0 1 0 0 0		YD	lı İr	nact nact 1 nact 1	tive I tive	0	1 1 1 1	FF	FR SI
09/09 09/16 09/23 09/30 10/04 10/14 10/21 10/29 11/04 11/11 11/25 12/02 12/09 12/16	Houston at Jacksonville at Detroit Miami Indianapolis Kansas City at Chicago at Buffalo Green Bay at N.Y. Jets Minnesota at Miami at Pittsburgh Buffalo	2 4 5 2 5 2 4 4 4 4 1 5 2 3 2 4 2 3 2 3 2 3 2 3 2 3 2 3 2 3 2 3	0 3 3 1 2 0 4 2 3 0 2 2 2 2 0	2 1 2 1 3 2 0 2 1 1 3 0 1 2 1 2 1 2 1 2 1 2 1 2 1 2 1 2 1 2 1			1 1 1 Ina 1 1 1 1	1 ctive			DF		R SP1	24 5 0 0 0 0 0	018 5 0 0 0 0	0 0 0 0 0			ıffalı	o:) FF	FR SPT	1 0 0 0 1 2 4 1 1 1 4 4 0 6 6 0 0	1 0 0 1 2 1 1 1 4 0 6	0 0 0 0 1 0 0 0 0		YD	lı İr	nact nact 1 nact 1	tive I tive	0	1 1 1 1 1	FF	FR SI
09/09 09/16 09/23 09/30 10/04 10/14 10/21 10/29 11/04 11/11 11/25 12/02 12/09 12/16 12/23 12/30	Houston at Jacksonville at Detroit Miami Indianapolis Kansas City at Chicago at Buffalo Green Bay at Tennessee at N.Y. Jets Minnesota at Miami at Pittsburgh Buffalo N.Y. Jets	2 4 5 2 5 2 4 4 4 4 1 5 2 3 2 3 3 2 3 3 2 3 3 2 3 3 2 3 3 2 3 3 2 3 3 3 3 2 3 3 3 2 3	0 3 3 1 2 0 4 2 2 2 2 2 0 0	2 1 3 2 0 2 1 1 3 0 1 2 3 0	1.0	9.0	1 1 1 1 1 1 1 1 1 1 1 1 1 1 1 1 1 1 1	1 ctive	27	1		1		20 5 0 0 0 0 0	018 5 0 0 0 0 0	Tota 0 0 0 0 0 0 0 0 0 0	ıls wi	th Bu	Sig i	o: ned (11/14)			1 0 0 0 1 2 4 1 1 4 4 0 6 6 0 7	1 0 0 1 2 1 1 1 4 0 6 0 5	0 0 0 0 1 0 0 0 0 0 0	0		li li	nact nact 1 nact 1	tive I tive	0	1 1 1 1 1 1		
09/09 09/16 09/23 09/30 09/30 10/04 10/14 10/21 11/02 11/04 11/11 11/25 12/02 12/16 12/23 12/30 Reg. Se	Houston at Jacksonville at Detroit Miami Indianapolis Kansas City at Chicago at Buffalo Green Bay at Tennessee at N.Y. Jets Minnesota at Miami at Pittsburgh Buffalo N.Y. Jets ason Totals	2 4 5 2 5 2 4 4 4 1 5 2 3 2 3 2 3 4 4 4 4 4 4 4 4 4 4 4 4 4 4	0 3 3 1 2 0 4 2 3 0 2 2 2 0 0 0 2 2 2 0 0 0 0 0 0 0 0	2 1 3 2 0 2 1 1 3 0 1 2 3 2 4	1.0		1 1 1 1 1 1 1 1 1 1 1 1 1 1 1 1 1 1 1	1 ctive	27					20 5 0 0 0 0 0 0 0	018 5 0 0 0 0 0 0	Tota 0 0 0 0 0 0 0 0 0 0	ıls wi		Sig i	o:			0	0 0	1 0 0 0 1 2 4 4 1 1 1 4 4 0 6 6 0 7 7 24	1 0 0 1 2 1 1 1 4 0 6 0 5 22	0 0 0 0 1 0 0 0 0 0 0 2 2	0	<i>ΥD</i>	li li	nact nact 1 nact 1	tive I tive	0	1 1 1 1 1 6	0	FR SI
09/09 09/16 09/23 09/30 09/30 10/04 110/14 110/21 110/29 111/04 111/11 111/25 112/02 112/09 112/16 112/23 112/30 Reg. Se	Houston at Jacksonville at Detroit Miami Indianapolis Kansas City at Chicago at Buffalo Green Bay at Tennessee at N.Y. Jets Minnesota at Miami at Pittsburgh Buffalo N.Y. Jets asson Totals L.A. Chargers	2 4 5 2 5 2 4 4 4 1 5 2 3 2 3 2 3 4 8 4 8 2 1 1 1 1 1 2 1 2 3 2 3 4 4 1 2 3 2 3 2 3 2 3 2 3 2 3 2 3 2 3 2 3 2	0 3 3 1 2 0 4 2 2 2 2 0 0 0 2 2 2 2 2 0 0 0 0 0	2 1 3 2 0 2 1 1 3 0 1 2 3 2 0 1 2 0 1 2 0 1 0 1 0 1 0 1 0 1 0 1 0	1.0	9.0	1 1 1 Ina 1 1 1 1 1 1 1 1 1 1 1 1 1 1 1 1 1 1 1	1 ttive	27	1		1		24 5 0 0 0 0 0 0 0 0	018 5 0 0 0 0 0 0 0	Tota 0 0 0 0 0 0 0 0 0 0 0 0	ıls wi	th Bu	Sig i	o: ned (11/14)		0 0 2	1 0 0 1 2 4 1 1 1 4 4 0 6 0 7 7 24 4 4	1 0 0 1 1 2 1 1 1 4 0 6 6 0 5 22 3	0 0 0 0 1 0 0 0 0 0 0 2 2	0		li li	nact nact 1 nact 1	tive I tive	0	1 1 1 1 1 1		
09/09 09/16 09/23 09/30 09/30 10/04 110/14 110/21 110/29 11/04 111/11 11/25 12/02 12/09 12/16 12/30 Reg. Se	Houston at Jacksonville at Detroit Miami Indianapolis Kansas City at Chicago at Buffalo Green Bay at Tennessee at N.Y. Jets Minnesota at Miami at Pittsburgh Buffalo N.Y. Jets ason Totals L.A. Chargers at Kansas City	2 4 5 2 5 2 4 4 4 1 5 2 3 2 3 4 8 4 8 2 2 3 2 3 2 3 2 3 2 3 2 3 2 3 2 3 2 3	0 3 3 1 2 0 4 2 3 0 2 2 2 2 0 0 0 2 1	2 1 3 2 0 2 1 1 3 0 1 2 3 2 0 1 1 2 1 1 2 1 1 1 1 1 1 1 1 1 1 1 1	1.0 1.0	9.0 9. 0	1 1 1 1 1 1 1 1 1 1 1 1 1 1 1 1 1 1 1	1 ttive	27	1		1		20 5 0 0 0 0 0 0 0 0 0	018 5 0 0 0 0 0 0 0 0	Tota 0 0 0 0 0 0 0 0 0 0 0 0	ıls wi	th Bu	Sig i	o: ned (11/14)		0 0	1 0 0 0 1 2 4 1 1 4 0 0 6 0 7 24 4 1 1	1 0 0 0 1 2 1 1 1 4 4 0 6 6 0 5 22 3 1	0 0 0 0 1 0 0 0 0 0 2 2 1 0	0		li li	nact nact 1 nact 1	tive I tive	0	1 1 1 1 1 6		
09/09 09/16 09/23 09/30 10/04 10/04 10/14 10/21 10/29 11/04 11/11 11/25 12/02 12/09 12/16 12/23 12/30 Reg. Se 01/13 01/20 02/03	Houston at Jacksonville at Detroit Miami Indianapolis Kansas City at Chicago at Buffalo Green Bay at Tennessee at N.Y. Jets Minnesota at Miami at Pittsburgh Buffalo N.Y. Jets asson Totals L.A. Chargers	2 4 5 2 5 2 4 4 4 1 5 2 3 2 3 2 3 4 8 4 8 2 1 1 1 1 1 2 1 2 3 2 3 4 4 1 2 3 2 3 2 3 2 3 2 3 2 3 2 3 2 3 2 3 2	0 3 3 1 2 0 4 2 2 2 2 0 0 0 2 2 2 2 2 0 0 0 0 0	2 1 3 2 0 2 1 1 3 0 1 2 3 2 4 0 1 0	1.0 1.0	9.0	1 1 1 1 1 1 1 1 1 1 1 1 1 1 1 1 1 1 1	1 1	27	1	O	1	0	20 5 0 0 0 0 0 0 0 0 0 0 0	018 5 0 0 0 0 0 0 0 0	Tota 0 0 0 0 0 0 0 0 0 0 0 0	o.c	th Bu	offale Sign	o: ned (11/14)	0	0 0 2	1 0 0 1 2 4 1 1 1 4 4 0 6 0 7 7 24 4 4	1 0 0 1 1 2 1 1 1 4 0 6 6 0 5 22 3	0 0 0 0 1 0 0 0 0 0 2 2 1 0	0) in	nact nact 1 nact 1	tive tive I	0	1 1 1 1 1 6		

•			•	ľ	<u></u>	/DI	ıc	-	NES					ï	•	_	101	NAT		N 1	ONI		_			-			O. N.	4D/		AM	141			
0477	OPPONENT		UT										CDT	١.,			ان ا							FD CDT	l.,	UT		J۲								
DATE 09/09	Houston	11	UI	Α	3	YUS	QH	INI	YDS	עץ	H	FK	SPI	11/2	! U			YU.	S QH	INI	YUS	2 PU	<i>++</i>	FR SPT	"	UI	А	3	Y	US Q	IH I	NI Y)S P	וז ע	· +	R SPT
09/16	at Jacksonville						Sic	ned	(9/19)					3								2		2												
09/23	at Detroit	0	0	0			3		()					4								1														
09/30	Miami	1	0	1										8	5	3																				
10/04	Indianapolis							ctive						5					1	1	28	2														
10/14	Kansas City					Rele	ease	d (10	/6)					3																						
10/21 10/29	at Chicago													2 2						1	0	1		1												
11/04	at Buffalo Green Bay													4										- 1			Cir	ano	d to	tho n	ract	ice so	mad	/11/5	3)	
11/11	at Tennessee													1													Ji	giic	u to	iiic p	iuci	icc si	luuu	(11/	"	
11/25	at N.Y. Jets													3	2	. 1																				
12/02	Minnesota													1						1	6	1														
12/09	at Miami													2				5 4.0						1						_						
12/16	at Pittsburgh Buffalo													3				0 7.0	1					1	L	Sig 1	ned 0	to t	he 5	3-ma	n ro	ster	rom	PS (12/2	1)
12/23 12/30	N.Y. Jets													2									1	1	1	1	U									1
	son Totals	1	0	1	0.0	0.0	0	0	0	0	0	0	0		39			5 11.0	3	3	34	7	1	0 6	1	1	0	0	.0 0.	0 0		0 0	0	0	0	1
01/13	L.A. Chargers	•	٠	·	0.0	0.0	٠	٠	•	٠	٠	•	•	0						•	٠.	•	•		l.	•	·	•				nacti	-	٠	٠	
01/20	at Kansas City													2	2	. 0						1									li	nacti	re			
02/03	at L.A. Rams													8				0 2.0														nacti				
2018 Pos	stsesaon	0	0	0	0.0	0.0	0	0	0	0	0	0	0	10	8	2	1.0	0 2.0	1	0	0	1	0	0 0	0	0	0	0	.0 0.	0 0	0	0	0	0	0	0
					BR	AN	DO	N I	KIN	G						A	LBI	ERT	Mo	:CL	ELL	A.	1				ı	DE	VII	N M	lc	coı	JR'	ГΥ		
DATE	OPPONENT	π	UT		5	YDS	QH	INT	YDS	PD	FF	FR		п	U	Α	5	YD.	S QH	INT	YDS	PD	FF	FR SPT		UT		S	Y	DS Q)H I	NT Y	DS P	D FI	F	R SPT
09/09	Houston	0	0	0									1												6		4									1
09/16 09/23	at Jacksonville at Detroit	0	0	0									1												5		0									
09/23	Miami	0	0	0																					3		3									
10/04	Indianapolis	0	0	0									1												14		3						1	1	1	
10/14	Kansas City	0	0	0									1												3	3	0									1
10/21	at Chicago	0	0	0									2				als v	vith B	altin	iore:	:				4		0									
10/29	at Buffalo	0	0	0									2	1	1	0								2	2		0				1	8	4t 1			1
11/04 11/11	Green Bay at Tennessee	0	0	0									1	0	0	0			210	ned ((11/6)			1	4	_	2						1			1
11/25	at N.Y. Jets	0	0	0									'	0	0	0									5		1									
12/02	Minnesota	0	0	0										0	0	0									7		2									1
12/09	at Miami	0	0	0									1	0	0	0								1	7	-	2									
12/16	at Pittsburgh	0	0	0										0	0	0									5		2									
12/23 12/30	Buffalo N.Y. Jets	0	0	0				lna	ctive					0	0	0								1 1	2 2		0						4		4	
	son Totals	0	0	0	0.0	0.0	0	0	0	0	0	0	11	ľ	1	0	0	.0 0.0	0	0	0	0	0	1 3	177		22	0	.0 0.	0 0	1	l 8	1 4 4	1	2	5
0 1/13	L.A. Chargers	0	0	0	0.0	0.0	٠	٠	•	٠	٠	•		0	0	0	٠		•	٠	•	٠	•	1	7		2	•					2	·	-	•
01/20	at Kansas City	0	0	0									1	0	0	0									3	3	0			1						
02/03	at L.A. Rams	0	0	0										1	1	0									2											
2018 Pos	stsesaon	0	0	0	0.0	0.0	0	0	0	0	0	0	1	1	1	0	0	.0 0.0	0	0	0	0	0	1 0	12	9	3	0	.0 0.	0 1	()	0 2	0	0	0
				J	ASC	N	Mc	:CC	UR	TY							OE	3I M	ELI	FO	NW	U						I	DEI	REK	(R	IVE	RS			
DATE 09/09	OPPONENT Houston	π 0	UT O	A 0	5	YDS	QH	INT	YDS	PD 1	FF	FR	SPT 1	Π	U	Α	S	YD.	S QH	INT	YDS	PD	FF	FR SPT	П	UT	Α	S	Y		OH I		DS P	D FI	F	R SPT
09/09	at Jacksonville	5	5	0						- 1			1																		ıacı ıact					
09/23	at Detroit	6	4	2																					0	0	0									
09/30	Miami	3	2	1																											nact					
10/04	Indianapolis	6	3	3						2																				lr	nact	ive				
10/14	Kansas City	6	5	1						1															0	0	0									
10/21 10/29	at Chicago at Buffalo	2 5	4	1						1															1 0	0	0									
11/04	Green Bay	3	3	0						2									Sio	ned ((11/6)				0	0	0									
11/11	at Tennessee	2	2	0						-										ctive					0	0	0									
11/25	at N.Y. Jets	3	2	1						1				0	0	0								1						Ir	nact	ive				
12/02	Minnesota	6	5	1										1	1	0								1							nact					
12/09	at Miami	4	4	0																Not											act					
12/16 12/23	at Pittsburgh Buffalo	9	7	2				1	0	2	1									ctive ctive											nact nact					
12/23	N.Y. Jets	5	2	3				1	U	2	1									ictive ictive					1	1	0	1	0 10	ır 0.02		146				
	son Totals	68	53	15	0.0	0.0	0	1	0	10	1	0	2	1	1	0	0	.0 0.0		0	0	0	0	0 2	2	2	0).0 2		0 0	0	0	0	0
01/13	L.A. Chargers	5	5	0						1											ctive				0	0	0									
01/20	at Kansas City	0 5	0	0						1				0	0	0				1				1							id N nact	lot Pl	зу			
02/03 2018 Pos	at L.A. Rams stsesaon	5 10	9	1	0.0	0.0	0	0	0	4	0	0	0	0	0	0	0	.0 0.0	0	Ina O	ctive 0	0	0	0 1	0	0	0	0	.0 0			ive) 0	0	0	0	0
			•	•	J. 3		•	•	-	,	,	-	-		·	•	٠		٠	•	•	•	•			•	·	•		. •	•		٠	٠	•	-

	ZUI	jl	3	4	IV		-	t	í۱	-	ľ	j	4	N	ll		L		tł	t	:[V	J		V		t i	2		ŀ	١	ı	ľ	J		П	I	J	Ы)	
								l R											ER									Ī						IY S							
DATE	OPPONENT	π	UT	A	5	Y	DS I	он п	IT Y	DS I	D	FF	FR	SPT	n	. 111	ГА		s YI	05 6	ЭН	INT	YDS	PI	D FF	F	R SPT	Ιπ	U	T A	4	s	YD	os a	ЭН	INT	YD:	SPI) FF	: Fi	R SPI
09/09	Houston	3	0	3	-						-			2	4	3	1							1		-		4			4	-									
09/16	at Jacksonville	1	1	0												3												0) (0										
09/23	at Detroit	7	4	3											1					li	nact	ive						4		3	1										
09/30	Miami	3	1	-						1											nact							0) (
10/04	Indianapolis	6	3	_																	nact							2		2 1	-			1							
10/14	Kansas City		2	-						1					۱ ۱	1	٥				iiuci							3		,											
10/21	at Chicago	2								1						2												1		1 1											
10/29	at Buffalo	6	4	2						1					~	-	۰			1	nact	ivo						0)	-										
11/04	Green Bay	0	0	0																			ı IR (10/	21\			2)	-										
11/11	at Tennessee	6	4	-	1.0	1 7	n .														iacc	u ui	I IIX I	10/	JIJ			2		2 1	_										
11/25	at N.Y. Jets	5	3	_		, ,.																						0) (
12/02	Minnesota	5	-	3																								ľ		, ,	U				nar	tive					
12/02	at Miami	-	1																																	tive					
12/16	at Pittsburgh	_	1																																	tive					
12/23	Buffalo		2																									2) :	2				Iac	live					
12/30	N.Y. Jets	6		5																								1) .											
	ason Totals				1	n 7	٠.	2 0	0			0	n	2	10	9	1		0.00.	0 0	1	n	n	1	0	n	0	21				0.0	0	0 1		n	n	n	n	n	n
01/13	L.A. Chargers		2						۰			•	•	-	١.,	•	•		0.0 0.		•	•	•	•	۰	۰	•	0) (0.0	٥.	٠.		•	۰	۰	۰	۰	۰
01/20	at Kansas City		3																									ľ		, ,	U			l.	nar	tive					
02/03	at L.A. Rams		1																									2		2 1	n				iuc	LIVE					
	ostsesaon		6		•			0 0	0			0	n	^	١,	0	٨		0.00.			^	0	٨	0	^		2						0 0		^	^	0	0	٨	0
2010 FG	JSISESHUII			_'	0.	0 0	.0	, ,			_		_	_	Ľ				0.00.		_	_	_					-	_	_	_	0.0	0.		_	_	_	_			
					J	101	ΗN	SIN	10	N								i	(YLI	ΕV	ΆN	l N	ΟΥ	,							D	EΑ	TR	ICI	н	wi	SE	ΕJ	R.		
DATE	OPPONENT	π	Ш	Δ	5	y	פת	он п	іт у	ו פת	חי	FF	FR	SPT	n	. 111	г 4		s YI	05 6	ЭН	INT	YDS	. PI	D FF	F FI	R SPT	111	U	т 1	Δ	ς	ΥD)S G	ЭН	INT	YD:	ςpr) FF	F	R SPI
09/09	Houston		٠.		-						-					1									• • • •			3	-		•	1.5	7.								
09/16	at Jacksonville														6		1					1	0	1				0	(0	1.5			1						
09/23	at Detroit							Signe	H (Q/	261					1 7		4						U					4				1 በ	7	0							
09/30	Miami	5	2	3	1.0	11			- (J)	-01					3	-	2				1					1	1	1			1	0	*-	-							
10/04	Indianapolis		1			, 10	,.0								8		2											'1							1						
10/14	Kansas City	'	1	U				nacti	ırο						l °		2											0							1						
10/14	at Chicago							nacti nacti							6	-	0											1 1			-	1 በ	4	0	1						
10/21	at childy0							nacti	VC						١،	-												'.	- 4		0	1.0	4.	U							

ODDONENT.																																
ODDONEUT				JOH	N SI	MC	N							KYLE	VA	ΝI	VOY	1					D	EΑ	TRI	Cŀ	١W	/IS	E JI	₹.		
UPPUNENI	π	UT	Α	S YDS	QH	INT	YDS	PD	FF FR	SPT	П	UT	Α	S YDS	QH	IN	YDS	PL	FF	FR SPT	π	UT	Α	5	YDS	QI	H IN	T YI	DS PD	FF	FR	SPT
Houston											3	1	2								3	2	1	1.5	7.5	3						
at Jacksonville											6	5	1			1	0	1			0	0	0			1						
at Detroit					Sign	ed (9	/26)				7	3	4								4	3	1	1.0	7.0	1						
Miami	5	2	3	1.0 10.0	1						3	1	2		1					1.1	1	0	1									
Indianapolis	1	1	0								8	6	2								1	1	0			1						
Kansas City					Inac	tive					2	0	2								0	0	0									
at Chicago					Inac	tive					6	6	0								2	2	0	1.0	4.0	1						
at Buffalo	2	2	0								8	7	1	2.0 14.0	2				1		1	1	0									
Green Bay	2	2	0								9	3	6								3	1	2			2						
at Tennessee	1	0	1								12	5	7							1	5	2	3			1						
at N.Y. Jets	1	0	1		1						5	5	0		1			1			1	1	0	1.0	7.0	3						
Minnesota	1	0	1								5	4	1		1						0	0	0									
at Miami	1	1	0	1.0 8.0	1						6	3	3	0.5 4.0	2					1	3	0	3									
at Pittsburgh	1	0	1								3	3	0	1.0 10.0	1						0	0	0									
Buffalo	2	0	2								3	2	1		1						1	0	1			2						
N.Y. Jets	0	0	0								3	0	3		1					1	5	2	3			1						
on Totals	17	8	9	2.0 18.0	3	0	0	0	0 0	0	89	54	35	3.5 28.0	10	1	0	2	1	2 3	30	15	15	4.5	25.5	14	0	0	0	0	0	0
	2	1	1								4	4	0					1									In	activ	/e			
	2	0	2	0.5 1.5	5 1						10	8	2	2.0 29.0	1				1								In	activ	/e			
at L.A. Rams	0	0	0					1			3	3	0	1.0 14.0	3					1	5	3	2			1						
	4	1	3	0.5 1.5	5 1	0	0	1	0 0	0		15				0	0	1	1	0 1	5	3	2	0.0	0.0	1	0	0	0	0	0	0
	at Jacksonville at Detroit Miami Indianapolis Kansas City at Chicago at Buffalo Green Bay at Tenessee at N.Y. Jets Minnesota at Miami at Pittsburgh Buffalo N.Y. Jets on Totals L.A. Chargers at Kansas City	Houston at Jacksonville at Detroit Milami	Houston	Houston	Houston at Jacksonville at Jacksonville at Detroit	Houston at Jacksonwille at Jacksonwille at Detroit Sign Milami S 2 3 10 10 1 10 10 10 10	Houston at Jacksonville at Detroit state that the transparence of the transparence of the transparence of the transparence of the transparence of the transparence of the transparence of the transparence of the transparence of the transparence of transpar	Houston at Jacksonville at Detroit at Jacksonville at Detroit at Detroit at Detroit at Detroit at Detroit at Detroit at Detroit at Detroit at Chicago at Buffalo 2 2 0 0 1 1 1 1 1 1 1 1 1 1 1 1 1 1 1 1	Houston at Jacksomille at Lefroit Milami 5 2 2 3 1.0 10.0 1 Indianapolis at Chicago at Buffalo at Elennesse 1 0 0 1 10 10 10 10 10 10 10 10 10 10 10	Houston at Jacksomille at Leforit Milami 5 2 3 3 1.0 10.0 1 Indianapolis at Chicago at Buffalo Ceren Bay 2 2 0 0 Green Bay 1 0 0 1 1 0 0 1 1 0 0 1 1 0 0 1 1 0 0 1 1 0 0 1 1 0 0 1 1 0 0 1 1 0 0 1 1 0 0 1 1 0 0 1 1 0 0 1 1 0 0 1 1 0 0 0 0	Houston at Jacksom/ille at Lefroit Milami 5 2 2 3 1.0 10.0 1 Indianapolis at Difform at Chicago at Buffalo 2 2 2 0 0 Green Bay 2 2 0 0 Inactive	Houston at Jacksomille at Detroit Miami 5 2 3 3 1.0 10.0 1 1 1 0 0 1.0 1.0 1 8 Kansas City 1 2 0 0 1.0 1.0 1 8 Kansas City 1 2 0 0 1.0 1.0 1 8 4 Edenesses 1 0 1 0 1 1 1 1 1 1 1 1 1 1 1 1 1 1 1	Houston at Jacksonville at Jacksonville at Jacksonville at Jacksonville at Detroit 5	Houston at Jacksomille at Lefoid Milami 5 2 3 1.0 10.0 1 1 2 2 3 1.0 10.0 1 1 3 3 1 3 1 2 3 1	Houston at Jacksonville at Jacksonville at Jacksonville at Jacksonville at Jacksonville at Jacksonville at Detroit Milamin 5 2 2 3 10. 10.0 1 3 1 2 10. 10. 10. 10. 10. 10. 10. 10. 10. 10.	Houston at Jacksonville at Jacksonville at Jacksonville at Jacksonville at Jacksonville at Jacksonville at Detroit Milami	Houston at Jacksonwille at Jacksonwille at Jacksonwille at Jacksonwille at Jacksonwille at Jacksonwille at Jacksonwille at Jacksonwille at Detroit Miami	Houston at Jacksomille at Jacksomille at Jacksomille at Jacksomille at Jacksomille at Jacksomille at Barksomille at Detroit Namiami	Houston at Jacksomille at Jacksomille at Jacksomille at Jacksomille at Jacksomille at Bertoit Milami	Houston at Jacksonville at Jacksonville at Jacksonville at Jacksonville at Jacksonville at Jacksonville at Buffalo R. 2 2 3 10, 10,0 1	Houston at Jacksomille at Jacksomille at Jacksomille at Barksomsile Milami 5 2 3 1 0 10.0 1 Signed (9/26) Signed (9/26) Signed (9/26) Signed (9/26) Signed (9/26)	Houston at Jacksomille at al detroit signed (9/26)	Houston at Jacksonwille at Jacksonwille at Jacksonwille at Jacksonwille at Jacksonwille at Jacksonwille at Detroit 1	Houston at Jackson/ille at Lackson/ille Houston at Jacksomille at Jacksomille at Jacksomille at Detroit Milamini 5 2 3 1 1.5 Signed (9/26) Signed (9	Houston at Jacksomille at alrektomille at Detroit	Houston at Jacksonwille at Jac	Houston at Jackson/ille at Leftorit Miamin 5 2 3 1 0 10 10 1	Houston at Jacksonville at Jac	Houston at Jacksonville at Jac	Houston at Jackson/ille at Jac	Houston at Jackson/ille at Jac	

MISC. DEFENSIVE STAT	S:			
	Tkl	Ast	FF	FR
Tom Brady	1	0	0	0
Rex Burkhead	1	0	0	0
Marcus Cannon	1	0	0	0
James Develin	2	0	0	0
Phillip Dorsett	1	0	0	0
Julian Edelman	3	1	0	0
Rob Gronkowski	1	1	0	0
Chris Hogan	1	0	0	0
Sony Michel	2	0	0	0
C. Patterson	1	0	0	0
LaAdrian Waddle	1	0	0	0
James White	1	0	0	0
Totals	16	2	0	0

2018 GAME-BY-GAME **STATISTICS**

ADDITIONAL SPECIAL TEAMS TACKLES

	R. Allen	R. Burkhead	J. Cardona	J. Develin	C. Patterson	M. Slater
DATE OPP.	TT-UT-A	TT-UT-A	TT-UT-A	TT-UT-A	TT-UT-A	TT-UT-A
09/09 HOU	0-0-0	0-0-0	0-0-0	0-0-0	0-0-0	1-0-1
09/16 at JAX	0-0-0	0-0-0	0-0-0	0-0-0	0-0-0	1-1-0
09/23 at DET	0-0-0	0-0-0	1-0-1	0-0-0	0-0-0	1-1-0
09/30 MIA	0-0-0	IR (9/26)	0-0-0	0-0-0	0-0-0	0-0-0
10/04 IND	0-0-0		0-0-0	1-0-1	0-0-0	1-1-0
10/14 KC	0-0-0		0-0-0	0-0-0	0-0-0	0-0-0
10/21 at CHI	0-0-0		0-0-0	0-0-0	0-0-0	1-10
10/29 at BUF	0-0-1		0-0-0	0-0-0	0-0-0	0-0-0
11/04 GB	0-0-0		0-0-0	0-0-0	0-0-0	2-0-2
11/11 at TEN	0-0-0		0-0-0	3-2-1	0-0-0	0-0-0
11/25 at NYJ	0-0-0	Act. to 53 (11/26)	0-0-0	0-0-0	0-0-0	0-0-0
12/02 MIN	0-0-0	0-0-0	0-0-0	0-0-0	0-0-0	1-1-0
12/09 at MIA	0-0-0	1-1-0	0-0-0	0-0-0	1-1-0	0-0-0
12/16 at PIT	0-0-0	0-0-0	0-0-0	0-0-0	0-0-0	0-0-0
12/23 BUF	0-0-0	0-0-0	0-0-0	0-0-0	0-0-0	2-1-1
12/30 NYJ	0-0-0	1-0-1	0-0-0	0-0-0	0-0-0	1-1-0
Regular Season Totals	0-0-1	2-1-1	1-0-1	4-2-2	1-1-0	11-7-4
01/13 LAC	0-0-0	1-0-1	0-0-0	0-0-0	0-0-0	2-1-1
01/20 at KC	0-0-0	0-0-0	0-0-0	0-0-0	0-0-0	0-0-0
02/03 LAR	0-0-0	0-0-0	0-0-0	0-0-0	0-0-0	1-1-0
2018 Postseason	0-0-0	1-0-1	0-0-0	0-0-0	0-0-0	3-2-1

2018 KICKING TOTALS

					KICKING 1							UNTING		5		
DATE		OPPONENT	XP-XPA	XP PCT.		BLK		PTS.	NO.	YDS	AVG	NET	TB	IN 20	LG	В
09/09		Houston	3-3	100%	2-2	0	100%	9	6	281	46.8	43.5	0	2	55	0
09/16	at	Jacksonville	2-2	100%	2-3	0	67%	8	4	222	55.5	45.3	1	1	59	0
09/23	at	Detroit	1-1	100%	1-1	0	100%	4	5	217	43.4	37.8	0	1	51	0
09/30		Miami	5-5	100%	1-1	0	100%	8	2	80	40.0	28.5	0	0	44	0
10/04		Indianapolis	5-5	100%	1-1	0	100%	8	4	193	48.3	38.8	0	1	59	0
10/14		Kansas City	4-4	100%	5-5	0	100%	19	0	0	0.0	0.0	0	0	0	0
10/21	at	Chicago	5-5	100%	1-1	0	100%	8	4	171	42.8	33.5	1	0	53	0
10/29	at	Buffalo	1-1	100%	4-5	0	80%	13	4	148	37.0	28.8	0	0	55	0
11/04		Green Bay	4-4	100%	1-1	0	100%	7	3	149	49.7	49.7	0	2	53	0
11/11	at	Tennessee	1-1	100%	1-2	0	50%	4	6	298	49.7	39.9	1	2	66	0
11/25	at	N.Y. Jets	3-3	100%	2-2	0	100%	9	4	184	46.0	40.8	1	1	51	0
12/02		Minnesota	3-3	100%	1-2	0	50%	6	4	166	41.5	35.5	1	2	52	0
12/09	at	Miami	3-4	75%	2-3	0	67%	9	3	142	47.3	42.0	0	1	49	0
12/16	at	Pittsburgh	1-1	100%	1-1	0	100%	4	5	216	43.2	43.2	0	3	52	0
12/23		Buffalo	3-3	100%	1-1	0	100%	6	6	259	43.2	43.2	0	3	55	0
12/30		N.Y. Jets	5-5	100%	1-1	0	100%	8	4	159	39.8	39.8	0	2	44	0
	ar Seas		49-50	98%	27-32	0	84.4%	130	64	2,885	45.1	39.5	5	21	66	0
01/13		L.A. Chargers	5-5	100%	2-2	0	100%	11	4	173	43.3	33.3	2	1	48	0
01/20	at	Kansas City	4-4	100%	1-1	0	100%	7	2	75	37.5	43.0	0	2	43	0
02/03	at	L.A. Rams *	1-1	100%	2-3	0	67%	7	5	215	43.0	40.6	0	3	53	0
Postse	eason T	otals	10-10	100%	5-6	0	83.3%	25	11	463	42.1	38.4	2	6	53	0

KICK RETURNS

PUNT RETURNS

	(C. PATTE	ERSON	:	SONY	MICH	IEL	JULI	AN E	DELN	IAN	C	YF	RUS	JOI	NE:	S
DATE OPPONENT	NO			NO			TD			AVG LG	TD	PR	FC	YDS	AVG	LG	TD
09/09 Houston	1	19 19.0		١.		tive	_		ot Play			١					
09/16 at Jacksonville	1	25 25.0		1			0		ot Plaý			Sig	ned	(9/19)			•
09/23 at Detroit 09/30 Miami	4	113 28.3		1		3.0 1	0		ot Plaý			ļμ	1	0	0.0	0	Ü
	U	0 0.0 0 0.0		1 0		0.0 0 6.0 26	Ü			53 (10/4)	٥	5	υ,.	45 nactiv		24	0
10/04 Indianapolis 10/14 Kansas City	1	30 30.0		'		0.0 20	0	2 0	20 0	10.0 15 0.0 0					e ed (10)	<i>(C)</i>	
10/21 at Chicago	4	179 44.8		l N		0.0	n	2 1	3	1.5 3			п	eleas	eu (10/	U)	
10/29 at Buffalo	1	21 21.0		"		tive	ñ	1 0	0.0	0 0	U						
11/04 Green Bay	ż	64 32.0				tive	ĭ	4 ŏ	0.0	ŏŏ							
11/11 at Tennessee	3	74 24.7		0		0.0	Ó	2 1	30	15.0 18	0						
11/25 at N.Y. Jets	0	0.0		0		0.0	0	2 0	0	0.0 0							
12/02 Minnesota	2	55 27.5		0		0.0	0	3 1	29	9.7 23							
12/09 at Miami	1	30 30.0		0		0.0	0	2 0	7	3.5 5	0						
12/16 at Pittsburgh	1	23 23.0		0		0.0	0	0 2	0	0.0 0							
12/23 Buffalo	2	30 15.0	18 0	1		1.0 11	0	2 0	37	18.5 25	0						
12/30 N.Y. Jets		nactive	05. 4	0	0.0	0 0	4	1 28	7.0	12 0	^	ļ.,	4	45		24	
Regular Season Totals 01/13 L.A. Chargers	23	663 28.8 23.0		4		9.3 26 0.0 0	0	20 11	154 37	7.7 25 7.4 16		5	1	45	9.0	24	U
01/20 Kansas City	ı ا	80 26.7	38 0	0		0.0 0.0 0	Ú	5 1	38	12.7 14							
02/03 L.A. Rams	1	38 38.0		l N		0.0	n	2 1	20	1.0 7	0						
Postseason Totals	5	141 28.2		ŏ		0.0	ŏ	10 3	77	7.7 16		0	0	0	0.0	0	0

Miscellaneous Kickoff Returns: James Develin: 1 KOR for 15 Yds. Miscellaneous Punt Returns: Riley McCarron: 1 PR for 0 Yds, 3 FC. Miscellaneous Special Teams Stats: Dont'a Hightower: 1 blocked punt at CHI (10/21). Albert McClellan: 1 bloked punt at MIA (12/9).

2018 HONORS AND AWARDS

QB TOM BRADY

Pro Bowl

CB STEPHON GILMORE

- · Associated Press All-Pro: First Team
- · PFWA All-NFL Team
- Pro Bowl

K STEPHEN GOSTKOWSKI

· AFC Special Teams Player of the Month (October)

LB DONT'A HIGHTOWER

AFC Special Teams Player of the Week (Week 7)

WR CORDARRELLE PATTERSON

· Associated Press All-Pro: Second Team (Kick Returner)

2018 PRO BOWL



Two members of the New England Patriots were selected to the 2018 NFL Pro Bowl. Quarterback Tom Brady and CB Stephon Gilmore were selected to represent the New England Patriots in the 2018 NFL Pro Bowl on Sun., Jan. 27, 2019, at Camping World Stadium in Orlando, Fla.

Brady joined Tony Gonzalez (14), Peyton Manning (14), Bruce Matthews (14) and Merlin Olsen (14) as the only players in NFL history with at least 14 Pro Bowl selections.

Additionally, Stephon Gilmore earned his second career Pro Bowl invitation and first as a member of the Patriots.

2018 TELEVISION RATINGS

PATRIOTS 2018 RATINGS IN BOSTON TV MARKET

DATE	OPP.	NET.	BOSTON TV	HH RAT.	HH SHARE
Sept. 9	HOU	CBS	WBZ	34.8	69
Sept. 16	at JAX	CBS	WBZ	34.4	60
Sept. 23	at DET	NBC	WBTS	30.1	48
Sept. 30	MIA	CBS	WBZ	30.8	65
Oct. 4	IND	FOX	WFXT	33.2	54
Oct. 14	KC	NBC	WBTS	34.3	51
Oct. 21	at CHI	CBS	WBZ	35.9	67
Oct. 29	at BUF	ESPN	WCVB	37.3	56
Nov. 4	GB	NBC	WBTS	37.9	59
Nov. 11	at TEN	CBS	WBZ	30.8	62
Nov. 25	at NYJ	CBS	WBZ	37.2	66
Dec. 2	MIN	FOC	WFXT	39.8	62
Dec. 9	at MIA	CBS	WBZ	35.2	64
Dec. 16	at PIT	CBS	WBZ	41.9	65
Dec. 23	BUF	CBS	WBZ	31.6	64
Dec. 30	NYJ	CBS	WBZ	35.2	66
			AVERAGE	35.0	61.1

^{*}Each ratings point represents one percent of the 2.4 million homes in the Boston TV market. Share represents the percentage of televisions that are tuned in to a program as a proportion of all of the televisions that are turned on at a given time.

SEASON

2018 PLAYER PARTICIPATION **CHART**

	3P/GS/DNP/INA	09/09 Houston	09/16 at Jacksonville	09/23 at Detroit	09/30 Miami	10/04 Indianapolis	10/14 Kansas City	10/21 at Chicago	10/29 at Buffalo	11/04 Green Bay	11/11 at Tennessee	11/25 at N.Y. Jets	12/02 Minnesota	12/09 at Miami	12/16 at Pittsburgh	12/23 Buffalo	12/30 N.Y. Jets	01/13 L.A. Chargers	01/20 at Kansas City	02/03 L.A. Rams
Allen, Dwayne Allen, Ryan	13/8/0/3 16/0/0/0	E Sub	E sub	sub sub	E sub	sub	sup (0	TE sub	Sub sub	TE sub	TE sub	X sub	x X	x X	sup 27	Sup TE 72	sub TE 72	sub sub	TE sub	sub sub
Anderson, Stephen Andrews, David	0/0/0/0 16/16/0/0	С	С	С	С	С	С	С	С	С	С	С	С	С	С	С	С	X C	X C	X C
Barner, Kenjon Bentley, Ja'Whaun	5/0/0/2 3/2/0/0	LB	X sub	LB	sub		sub	sub	sub	sub	Х									
Brady, Tom	16/16/0/0	QB	QB	QB	QB	QB	QB	QB	QB	QB	QB	QB	QB	QB	QB	QB	QB	QB	QB	QB
Brown, Malcom	15/14/0/1	DT	DT	DT	DT	DT	X	DT	DT	DT	sub	DT	DT	DT	DT	DT	DT	DT	sub	DT
Brown, Trent Burkhead, Rex	16/16/0/0 8/4/0/0	LT RB	LT RR	LT sub	LT	LT	LT	LT	LT	LT	LT	LT	LT	LT sub	LT RB	LT RB	LT sub	LT RB	LT sub	LT sub
Butler, Adam	16/0/0/0	sub	sub	sub	sub	sub	sub	sub	sub	sub	sub	sub	sub	sub	sub	sub	sub	sub	sub	sub
Cannon, Marcus	13/13/0/3	RT	Χ	RT	RT	RT	RT	Χ	Χ	RT	RT	RT	RT	RT	RT	RT	RT	RT	RT	RT
Cardona, Joe	16/0/0/0	sub	sub	sub	sub	sub	sub	sub	sub	sub	sub	sub	sub	sub	sub	sub	sub	sub	sub	sub
Chung, Patrick Clayborn, Adrian	15/14/0/1 14/1/02	S sub	S sub	X RE	S sub	S sub	S sub	S sub	S sub	S sub	S sub	S sub	S sub	sub sub	S sub	S X	S X	S sub	S sub	S sub
Coleman, Corey	0/0/0/1	Jub	Х		Sub	500	500	Sub	505	Sub	500	500	500	545	545		,,	500	Sub	505
Crossen, Keion	11/0/0/5	Х	Х	sub	sub	sub	sub	sub	sub	sub	Χ	sub	Х	Х	sub	sub	sub	sub	sub	sub
Croston, Cole Davis, Keionta	2/0/1/5 6/3/0/10	sub	DNP RE	X sub	X	X	X	sub X	sub sub	X RE	RE	Х	Х	Х	Х	Х	Х	Х	Х	Х
Dawson, Duke Jr.	0/0/0/6	Sub	ILL	Sub		^		^	Sub	KL	KL	X	X	X	X	X	X	X	X	X
Develin, James	16/8/0/0	FB	sub	FB	FB	sub	sub	sub	FB	sub	sub	sub	FB	sub	FB	FB	FB	sub	FB	FB
Dorsett, Phillip	16/2/0/0	sub	WR	WR	sub	sub	sub	sub	sub	sub	sub	sub	sub	sub	sub	sub	sub	sub	sub	sub
Ebner, Nate Edelman, Julian	15/0/0/1 12/12/0/0	sub	sub	sub	sub	sub	sub WR	sub WR	sub WR	sub WR	sub WR	X WR	sub WR	sub WR	sub WR	sub WR	sub WR	sub WR	sub WR	sub WR
Ferentz, James	2/0/0/6					VVIC	VVIC	VVIC	VVIC	sub	sub	X	X	X	X	X	X	X	X	X
Flowers, Trey	15/15/0/1	LE	LE	Χ	LE	LE	LE	LE	LE	LE	LE	LE	LE	LE	LE	LE	LE	LE	LE	LE
Gilmore, Stephon	16/16/0/0	RCB	RCB	RCB	RCB	RCB	RCB	RCB	RCB	RCB	RCB	RCB	RCB	RCB	RCB	RCB	RCB	RCB	RCB	RCB
Gordon, Josh Gostkowski, Stephen	11/11/0/1 16/0/0/0	sub	sub	X sub	WR sub	WR sub	WR sub	WR sub	WR sub	WR sub	WR sub	WR sub	WR sub	WR sub	WR sub	sub	sub	sub	sub	sub
Grigsby, Nicholas	9/0/0/1	sub	sub	sub	sub	sub	sub	sub	sub	Х	sub	Sub	Sub	Sub	Sub	Sub	Sub	Sub	Sub	Sub
Grissom, Geneo	4/0/0/5	sub	sub	sub	Χ	Χ	Χ	Χ	Χ	sub										
Gronkowski, Rob	13/11/0/3	TE	TE	TE	TE	TE	TE	Х	TE	Х	Х	TE	TE	TE	TE	sub	sub	TE	TE	TE
Guy, Lawrence Hansen, Chad	16/15/0/0 0/0/0/1	DT X	DT	DT	DT	DT	DT	DT	DT	sub	DT	DT	DT	DT	DT	DT	DT	DT	DT	DT
Harmon, Duron	16/6/0/0	sub	sub	S	sub	sub	sub	DB	sub	sub	DB	sub	sub	DB	DB	sub	DB	sub	sub	sub
Hightower, Dont'a	15/15/0/1	LB	LB	LB	LB	LB	LB	LB	Χ	LB	LB	LB	LB	LB	LB	LB	LB	LB	LB	LB
Hill, Jeremy	1/0/0/0	sub	a. da	WD		WD	WD		a. da	MD		WD			la	WD	WD	WD		WD
Hogan, Chris Hollister, Jacob	16/7/0/0 8/1/0/8	sub X	sub TE	WR X	sub X	WR sub	WR sub	sub X	sub X	WR X	sub sub	WR sub	sub sub	sub sub	sub X	WR sub	WR X	WR	sub	WR
Hoyer, Brian	5/0/11/0	DNP	DNP	DNP	sub	DNP	DNP	DNP	sub	DNP	sub	DNP	DNP	DNP	DNP	sub	sub	DNP	DNP	DNP
Humber, Ramon	6/0/0/0											sub	sub	sub	sub	sub	sub	sub	sub	sub
Jackson, J.C.	13/5/0/3	Х	Х	sub	sub	sub	Х	sub	sub	sub	sub	sub	DB	DB	DB	LCB	LCB	sub	DB	sub
Jones, Cyrus Jones, Jonathan	2/0/0/1 16/5/0/0	DB	sub	sub sub	sub DB	X DB	DB	sub	sub	DB	sub	sub	sub	sub	sub	sub	sub	sub	DB	DB
Ufomba Kamalu	2/0/0/0		Sub	500				500	50.5		500	500	500	500	Sub	sub	sub	Х	Х	Х
Karras, Ted	13/2/0/3	sub	sub	sub	Х	Х	Х	sub	sub	RG	RG	sub	sub	sub	sub	sub	sub	sub	sub	sub
King, Brandon Mason, Shaq	15/0/0/1 14/14/0/2	sub RG	sub RG	sub RG	sub RG	sub RG	sub RG	sub RG	sub RG	sub X	sub X	sub RG	sub RG	sub RG	sub RG	X RG	sub RG	sub RG	sub RG	sub RG
McCarron, Riley	1/0/0/0	sub	NO	KG	NO	KG	NO	KG	NO	^	^	KG	KG	NO	NO	KG	KG	KG	NO	NO.
McClellan, Albert	7/0/0/0										sub	sub	sub	sub	sub	sub	sub	sub	sub	sub
McCourty, Devin	16/16/0/0	S	S	S	S	S	S	S	S	S	S	S	S	S	S	S	S	S	S	S
McCourty, Jason Melifonwu, Obi	16/12/0/0 2/0/1/4	sub	sub	LCB	LCB	LCB	LCB	LCB	LCB	LCB	LCB X	LCB sub	LCB sub	LCB DNP	LCB X	sub X	sub X	LCB X	LCB	LCB X
Michel, Sony	13/8/0/3	Х	sub	RB	RB	sub	RB	RB	Х	Х	sub	RB	RB	RB	sub	sub	RB	sub	RB	RB
Patterson, Cordarrelle	15/5/01	WR	sub	sub	sub	sub	sub	WR	RB	sub	RB	sub	sub	WR	sub	sub	Χ	sub	sub	sub
Rivers, Derek	6/0/0/10	Х	Х	sub	X	Х	sub	sub	sub	sub	Х	Х	Х	Х	Х	X	sub	sub	DNP	Х
Roberts, Elandon Rowe, Eric	16/11/0/0 4/2/0/4	sub LCB	LB LCB	LB X	LB X	LB X	LB	LB sub	LB X	sub	sub	LB	LB	LB	sub	LB	sub	LB	sub	sub
Schwenke, Brian	3/0/0/6	Х	Х	X	sub	sub	sub	Х	X	Х										
Shelton, Danny	13/1/0/3	sub	sub	sub	sub	sub	DT	sub	sub	sub	sub	sub	Χ	Χ	Χ	sub	sub	RE	Χ	sub
Simon, John	11/2/0/2				sub	sub	Х	Х	LB	sub	sub	RE	sub	sub	sub	sub	sub	sub	RE	sub
Slater, Matther Thuney, Joe	16/0/0/0 16/16/0/0	sub LG	sub LG	sub LG	sub LG	sub LG	sub LG	sub LG	sub LG	sub LG	sub LG	sub LG	sub LG	sub LG	sub LG	sub LG	sub LG	sub LG	sub LG	sub LG
Tobin, Matt	0/0/0/2	LG	LU	LU	LU	LG	LG	LU	LU	LG	X	X	LG	LU	LG	LU	LU	LU	LU	LU
Van Noy, Kyle	16/160/0	LB	LB	LB	LB	LB	LB	LB	LB	LB	LB	LB	LB	LB	LB	LB	LB	LB	LB	LB
Waddle, LaAdrian	16/3/0/0	sub	RT	sub	sub	sub	sub	RT	RT	sub	sub	sub	sub	sub	sub	sub	sub	sub	sub	sub
White, James Wise, Deatrich Jr.	16/3/0/0 16/5/0/0	sub sub	sub sub	sub sub	sub sub	RB sub	sub	sub sub	sub RE	RB DT	RB DT	sub sub	sub sub	sub sub	sub sub	sub RE	sub RE	RB X	sub X	sub RE
wise, Deduich Jf.	0/0/0/01	SuD	Sub	รนม	รนม	Sub	รนม	รนม	KE	וט	וט	Sub	รนม	รนม	Sub	KE	ΚE	٨	X	KE

Not on Team

X - inactive / CAPS - starters / sub - played / dnp - did not play

GAME-BY-GAME **STARTERS**

	쁘	D. Allen	D. Allen	J. Develin (FB)	J. Develin (FB)	C. Hogan (WR)	C. Hogan (WR)	C. Patterson (WR)	J. Develin (FB)	C. Hogan (WR)	C. Patterson (RB)	C. Hogan (WR)	J. Develin (FB)	C. Patterson (WR)	J. Develin (FB)	J. Develin (FB)	J. Develin (FB)	J. White (RB)	J. Develin (FB)	J. Develin (FB)		v	D McCourty	D McCourty	D McCourty	D. McCourty	D. McCourty	D. McCourty	D. McCourty	D. McCourty	D. McCourty	D. McCourty	D. McCourty	D. McCourty	D. McCourty	D. McCourty	D. McCourty	D. McCourty	D. McCourty	D. McCourty	D. McCourty
	RB	R. Burkhead	R. Burkhead	S. Michel	S. Michel	J. White	S. Michel	S. Michel	C. Patterson	J. White	J. White	S. Michel	S. Michel	S. Michel	R. Burkhead	R. Burkhead	S. Michel	R. Burkhead	S. Michel	S. Michel		v	P China	P Ching	D Harmon	P. Chung	P. Chuna	P. Chung	P. Chung	P. Chung	P. Chung	P. Chung	P. Chung	P. Chung	D. Harmon	P. Chung	P. Chung	P. Chung	P. Chung	P. Chung	P. Chung
	0B	T. Brady	T. Brady	T. Brady	T. Brady	T. Brady	T. Brady	T. Brady	T. Brady	T. Brady	T. Brady	T. Brady	T. Brady	T. Brady	T. Brady	T. Brady	T. Brady	T. Brady	T. Brady	T. Brady		BCB.	Silmore	S. Gilmore	S. Gilmore	S. Gilmore	S. Gilmore	S. Gilmore	S. Gilmore	S. Gilmore	S. Gilmore	S. Gilmore	S. Gilmore	S. Gilmore	S. Gilmore	S. Gilmore	S. Gilmore	S. Gilmore	S. Gilmore	S. Gilmore	S. Gilmore
	WR	J. Develin (FB)	P. Dorsett	P. Dorsett	J. Develin (FB)	J. Edelman	J. Edelman	J. Edelman	J. Edelman	J. Edelman	J. Edelman	J. Edelman	J. Edelman	J. Edelman	J. Edelman	J. Edelman	J. Edelman	J. Edelman	J. Edelman	J. Edelman		85	F Rowe	F Rowe	MoCourty	J. McCourty	J. McCourty	J. McCourty	J. McCourty	J. McCourty	J. McCourty	J. McCourty	J. McCourty	J. McCourty	J. McCourty	J. McCourty	J. Jackson	J. Jackson	J. McCourty	J. McCourty	J. McCourty
	2	R. Gronkowski	R. Gronkowski	R. Gronkowski	R. Gronkowski	R. Gronkowski	R. Gronkowski	D. Allen	R. Gronkowski	D. Allen	D. Allen	R. Gronkowski	R. Gronkowski	R. Gronkowski	R. Gronkowski	D. Allen	D. Allen	R. Gronkowski	R. Gronkowski	R. Gronkowski		=	I lones (DR)	F. Boherts	E. Roberts	J. Jones (DB)	J. Jones (DB)	J. Jones (DB)	D. Harmon (DB)	J. Simon	J. Jones (DB)	D. Harmon (DB)	E. Roberts	J. Jackson (DB)	J. Jackson (DB)	D. Harmon (DB)	E. Roberts	D. Harmon (DB)	E. Roberts	J. Jones (DB)	J. Jones (DB)
	RT	M. Cannon	L. Waddle	M. Cannon	M. Cannon	M. Cannon	M. Cannon	L. Waddle	L. Waddle	M. Cannon	M. Cannon	M. Cannon	M. Cannon	M. Cannon	M. Cannon	M. Cannon	M. Cannon	M. Cannon	M. Cannon	M. Cannon		2	~	K. Van Noy	K Van Nov	K. Van Nov	K. Van Nov	K. Van Noy	K. Van Noy	K. Van Noy		_		,	,	_	K. Van Noy	K. Van Noy [K. Van Noy	J. Jackson (DB)	K. Van Noy
OFFENSE	RG	S. Mason	S. Mason	S. Mason	S. Mason	S. Mason	S. Mason	S. Mason	S. Mason	T. Karras	T. Karras	S. Mason	S. Mason	S. Mason	S. Mason	S. Mason	S. Mason	S. Mason	S. Mason	S. Mason	DEFENSE	=	D Hightower	D. Hightower	D. Hightower	E. Roberts	E. Roberts	E. Roberts	E. Roberts	E. Roberts	D. Hightower	D. Hightower	D. Hightower	E. Roberts	E. Roberts	K. Van Noy	D. Hightower	D. Hightower	D. Hightower	K. Van Noy	D. Hightower
	ပ	D. Andrews	D. Andrews	D. Andrews	D. Andrews	D. Andrews	D. Andrews	D. Andrews	D. Andrews	D. Andrews	D. Andrews	D. Andrews	D. Andrews	D. Andrews	D. Andrews	D. Andrews	D. Andrews	D. Andrews	D. Andrews	D. Andrews		4	Rentley / I R)	K Davis	A Clayborn	D. Hightower (LB)	D. Hightower (LB)	D. Hightower (LB)	D. Hightower (LB)	D. Wise	K. Davis	K. Davis	J. Simon	D. Hightower (LB)	D. Hightower (LB)	D. Hightower (LB)	D. Wise	D. Wise	D. Shelton	D. Hightower (LB)	D. Wise
	9 7	J. Thuney	J. Thuney	J. Thuney	J. Thuney	J. Thuney	J. Thuney	J. Thuney	J. Thuney	J. Thuney	J. Thuney	J. Thuney	J. Thuney	J. Thuney	J. Thuney	J. Thuney	J. Thuney	J. Thuney	J. Thuney	J. Thuney		5	M Brown	M. Brown	M Brown	M. Brown	M. Brown	D. Shelton	M. Brown	M. Brown	M. Brown	D. Wise	M. Brown	M. Brown	M. Brown	M. Brown	M. Brown	M. Brown	M. Brown	J. Simon (RE)	M. Brown
	5	T. Brown	T. Brown	T. Brown	T. Brown	T. Brown	T. Brown	T. Brown	T. Brown	T. Brown	T. Brown	T. Brown	T. Brown	T. Brown	T. Brown	T. Brown	T. Brown	T. Brown	T. Brown	T. Brown		5	AIG -	E. Guy	i ca	r. duy L. Guv	L. Guv	L. Guy	L. Guy	L. Guy	D. Wise	L. Guy	L. Guy	L. Guy	L. Guy	L. Guy	L. Guy	L. Guy	L. Guy	L. Guy	L. Guy
	WR	C. Patterson	J. Hollister (TE)	C. Hogan	J. Gordon	J. Gordon	J. Gordon	J. Gordon	J. Gordon	J. Gordon	J. Gordon	J. Gordon	J. Gordon	J. Gordon	J. Gordon	C. Hogan	C. Hogan	C. Hogan	D. Allen (TE)	C. Hogan		<u>u</u>	T Flowers	T Flowers	Bentley (IB)	J. Denitey (LD) T. Flowers	T. Flowers	T. Flowers	T. Flowers	T. Flowers	T. Flowers	T. Flowers	T. Flowers	T. Flowers	T. Flowers	T. Flowers	T. Flowers	T. Flowers	T. Flowers	T. Flowers	T. Flowers
	Opponent	Houston	at Jacksonville	at Detroit	Miami	Indianapolis	Kansas City	at Chicago	at Buffalo	Green Bay	at Tennessee	at N.Y. Jets	Minnesota	at Miam i	at Pittsburgh	Buffalo	N.Y. Jets	L.A. Chargers	at Kansas City	at L.A. Rams		Onnonent	Hoiston	at lacksonville	at Detroit	Miami	Indianapolis	Kansas City	at Chicago	at Buffalo	Green Bay	at Tennessee	at N.Y. Jets	Minnesota	at Miami	at Pittsburgh	Buffalo	N.Y. Jets	L.A. Chargers	at Kansas City	at L.A. Rams
	Date	60/60	91/60	09/23	08/60	10/04	10/14	10/21	10/29	11/04	11/11	11/25	12/02	12/09	12/16	12/23	12/30	01/13	01/20	02/03		Date	60/60	09/16	09/23	09/30	10/04	10/14	10/21	10/29	11/04	11/11	11/25	12/02	12/09	12/16	12/23	12/30	01/13	01/20	02/03

SEASON

2018 TRANSACTIONS

		LUIU IIIAI	IUMU	LIOINO	
FEBRUARY	2018		JULY 2018		
2/6/2018	Forentz James	Signed to a future contract	7/23/2018	Michal Sony	Signed/Draft Choice
2/6/2018	Hollister, Cody		7/23/2018		Reserve/Retired
2/6/2018		Signed to a future contract	7/23/2018		Signed
2/6/2018		Signed to a future contract	7/23/2018		Released
2/6/2018		Signed to a future contract	7/24/2018	Pleasant, Eddie	Signed
2/6/2018	McCarron, Riley	Signed to a future contract	7/24/2018	Theaker, Nate	Signed
2/6/2018	Travis, Demarius	Signed to a future contract	7/24/2018	Hollister, Cody	Released
2/6/2018		Signed to a future contract	7/26/2018	Hollister, Cody	Placed on Reserve/Non-Footaball Injury
2/6/2018	Wiltz, Jomal	Signed to a future contract	7/27/2018		Signed
			7/27/2018		Released
MARCH 20	18		7/31/2018		Signed
			7/31/2018	Wimann, Shane	Released
3/7/2018		Released			
3/7/2018		Released	AUGUST 2	018	
3/15/2018		Acquired Via Trade (Cleveland)			
3/15/2018		Acquired Via Trade (Cleveland)	8/1/2018		Signed
3/15/2018		Re-signed	8/1/2018		Released
3/17/2018		Signed	8/2/2018		Released
3/17/2018		Signed	8/3/2018		Signed
3/17/2018		Signed	8/6/2018		Released
3/19/2018 3/19/2018		Released	8/22/2018 8/27/2018		ReleasedReleased
3/19/2018		Re-signed	8/27/2018		Released
3/23/2018		Re-signed	8/27/2018		Signed
3/25/2018		Re-signed	8/27/2018		Signed
3/20/2010	wadule, LaAdilali	Re-signed	8/27/2018		Signed
APRIL 2018	R		8/31/2018		Traded to Atlanta
AFRIL 2010	•		8/31/2018		Released
4/4/2018	Cooks Brandin	Traded to Los Angeles Rams	8/31/2018		Released
4/4/2018		Signed	8/31/2018	Lucien Devin	Released
4/4/2018		Signed	8/31/2018	Muhammad Khalfani	Released
4/6/2018		Signed	8/31/2018	Turner Paul	Released
4/24/2018		Signed		,	
4/26/2018		Drafted	SEPTEMBE	R 2018	
4/26/2018		Drafted			
4/27/2018		Acquired Via Trade (San Francisco)	9/1/2018	Berrios, Braxton	Placed on Reserve/Injured
4/27/2018		Drafted	9/1/2018		Placed on Reserve/Injured
4/28/2018		Drafted	9/1/2018		Placed on Reserve/Injured
4/28/2018		Drafted	9/1/2018		Placed on Reserve/Injured
4/28/2018		Drafted	9/1/2018		Released
4/28/2018		Drafted	9/1/2018	Bojorquez, Corey	Released
4/28/2018		Drafted	9/1/2018		Released
4/28/2018	Izzo, Ryan	Drafted	9/1/2018		Released
			9/1/2018		Released
MAY 2018			9/1/2018		Released
			9/1/2018		Released
5/10/2018		Released	9/1/2018		Released
5/11/2018		Signed	9/1/2018		Released
5/11/2018		Signed	9/1/2018		Released
5/11/2018		Signed	9/1/2018		Released
5/11/2018		Signed	9/1/2018		Released
5/11/2018		Signed	9/1/2018		Released
5/11/2018 5/11/2018		Signed	9/1/2018 9/1/2018		Released
5/11/2018		SignedSigned	9/1/2018		ReleasedReleased
5/11/2018		Signed	9/1/2018		Released
5/11/2018		Signed	9/1/2018		Released
5/11/2018		Signed/Draft Choice	9/1/2018		Released
5/11/2018		Signed/Draft Choice	9/1/2018		Released
5/11/2018		Signed/Draft Choice	9/1/2018		Released
5/11/2018		Signed/Draft Choice	9/1/2018		Released
5/11/2018	Sam. Christian	Signed/Draft Choice	9/1/2018		Released
5/11/2018	Garcia, Tony	Released	9/1/2018		Released
5/14/2018		Signed	9/1/2018	Webb. Ralph	Released
5/14/2018		Released	9/1/2018	Wiltz. Jomal	Released
5/15/2018		.Placed on Reserve/Non-Football Injury	9/2/2018		
5/16/2018		Signed/Draft Choice	9/2/2018		Claimed off Waivers (NYJ)
5/18/2018		Signed	9/2/2018		
5/18/2018		Released	9/2/2018		Signed to the practice squad
	, ,		9/2/2018		Signed to the practice squad
JUNE, 2018	В		9/2/2018	Ferentz, James	Signed to the practice squad
,			9/2/2018	Harris, Trent	Signed to the practice squad
6/22/2018	Wynn, Isaiah	Signed/Draft Choice	9/2/2018	McCarron, Riley	Signed to the practice squad

9/2/2018

9/2/2018

6/22/2018 Wynn, Isaiah Signed/Draft Choice

McCarron, Riley Signed to the practice squad

Valentine, Vincent......Signed to the practice squad

Webb, Ralph......Signed to the practice squad 9/2/2018 Wiltz, Jomal......Signed to the practice squad

SEPTEMBER (CONTINUED)

9/4/2018	Schwenke Brian	Signec
9/4/2018		Released
9/4/2018		Signed to the practice squad
9/4/2018		Signed to the practice square
9/6/2018	McCarron, Riley	Signed from the practice square
9/6/2018	Dawson Jr., Duke	Placed on Reserve/Injured
9/6/2018		Signed to the practice squar
9/10/2018	Hill, Jereemy	Placed on Reserve/Injured
9/10/2018	Hansen, Chad	Released
9/10/2018	McCarron, Riley	Released
9/12/2018	Barner, Kenjon	Signec
9/12/2018	Coleman, Corey	Signed
9/12/2018	Fowler III, Bennie	Signed
9/12/2018	Farrow, Kenneth	Signed to the practice square
9/12/2018	Billingsley, Jace	Released from the practice squad
9/15/2018	Croston, Cole	Signed from the practice squad
9/15/2018		Released
9/15/2018	McCarron, Riley	Signed to the practice squad
9/17/2018	Gordon, Josh	Acquired via Trade (Cleveland
9/17/2018	Coleman, Corey	Released
9/18/2018		Signed to the practice squad
9/18/2018	McCarron, Riley	Placed on Reserve/Injured
9/19/2018	Jones, Cyrus	signed from Baltimore practice squad
9/19/2018		Released
9/20/2018	Coleman, Corey	Signed to the practice squad
9/20/2018	Farrow, Kenneth	Released from the practice squad
9/26/2018	Barner, Kenjon	Signed
9/26/2018		Signed
9/26/2018		Placed on Reserve/Injured
9/26/2018	Burkhead, Rex	Placed on Reserve/Injured
9/26/2018		Signed to the practice squad
9/26/2018		Released from the practice squad
9/29/2018	Coleman, Corey	Released from the practice squad

OCTOBER 2018

10/4/2018	Edelman, Julian	Activated to the 53-man roster
10/4/2018	Barner, Kenyon	Released
10/6/2018	Jones, Cyrus	Released
10/8/2018	Barner, Kenyon	Signed
10/8/2018	Herron, Frank	Signed to the practice squad
10/8/2018	Munson, Calvin	Signed to the practice squad
10/8/2018	Valentine, Vincent	Released from the practice squad
10/8/2018	Webb, Ralph	Released from the practice squad
10/9/2018	Farrow, Kenneth	Signed to the practice squad
10/20/2019	Powe Fric	Placed on Poserve/Injured

NOVEMBER 2018

11/3/2018	Ferentz, James	Signed from the practice squad
11/5/2018	Kamalu, Ufomba	Signed to the practice squad
11/6/2018	McClellan, Albert	Signed
11/6/2018	Melifonwu, Obi	Signed
11/6/2018	Schwenke, Brian	Placed on Reserve/Injured
11/6/2018	Croston, Cole	Released
11/6/2018	Grissom, Geneo	Released
11/6/2018	Farrow, Kenneth	Released from the practice squad
11/7/2018	Tobin, Matt	Signed
11/7/2018	Ferguson, Josh	Signed to the practice squad
11/8/2018	Croston, Cole	Signed to the practice squad
11/8/2018		Released from the practice squad
11/9/2018	Patterson, Damoun	Signed to the practice squad
11/9/2018	Ferguson, Josh	Released from the practice squad
11/13/2018	Dawson Jr., Duke	Activated to the 53-man roster
11/13/2018	Barner, Kenjon	Released
11/13/2018	Grigsby, Nicholas	Released
11/14/2018	Humber, Ramon	Signed
11/26/2018	Burkhead, Rex	Activated to the 53-man roster
11/26/2018	Tobin, Matt	Released

DECEMBER 2018

12/19/2018	Weathersby, Toby	Signed to	the practice	squad
12/21/2018	Kamalu, Ufomba	Signed from	the practice	squad
12/21/2018	Adams, Tony	Signed to	the practice	squad
12/24/2018	Weathersby, Toby	Released from	the practice	squad

JANUARY 2019

1/8/2019	Hollister, Jcob	Placed	on Reserve/I	njured
1/8/2019	Anderson, Stephen	Signed from	the practice	squad
1/8/2019	Howard, A.J	Signed to	the practice	squad
1/8/2019	Skipper, Dan	Signed to	the practice	squad



PATRIOTS HALL OF FAME



THE PATRIOTS HALL OF FAME PRE-SENTED BY RAYTHEON

The Patriots Hall of Fame presented by Raytheon offers a cutting-edge, highly-interactive museum experience. It showcases New England Patriots history while providing a permanent home to the team's hall of fame. The facility features 20,000 square feet of exhibit space and utilizes the latest in design concepts and multimedia technology to bring the Patriots story to life. It's incredible Super Bowl Experience gallery has undergone renovations over the last three years and houses all six Vince Lombardi Super Bowl Championship Trophies as well as the stories and highlights behind those titles. The Hall of Fame's integrated STEM (science, technology, engineering and math) program touches more than 20,000 school field

PATRI	OTS H	ALL OF FAM	ME
Player	Pos.	Years	Enshrined
Houston Antwine	DL	1961-71	2015
Bruce Armstrong	T	1987-2000	2001
Drew Bledsoe	QB	1993-2001	2011
Troy Brown	WR	1993-2007	2012
Tedy Bruschi	LB	1996-2008	2013
Nick Buoniconti*	LB	1962-68	1992
Gino Cappelletti	WR/K	1960-70	1992
Raymond Clayborn	CB	1977-89	2017
Ben Coates	TE	1991-99	2008
Sam Cunningham	RB	1973-79, 81-82	2010
Bob Dee	DE	1960-67	1993
Kevin Faulk	RB	1999-2011	2016
Leon Gray	T	1973-78	2019
Steve Grogan	QB	1975-90	1995
Rodney Harrison	S	2003-08	2019
John Hannah*	G	1973-85	1991
Mike Haynes*	CB	1976-82	1994
Jim Lee Hunt	DT	1960-70	1993
Ty Law*	CB	1995-2004	2014
Matt Light	T	2001-2011	2018
Willie McGinest	DE/LB	1994-2005	2015
Stanley Morgan	WR	1977-89	2007
Jon Morris	С	1964-74	2011
Jim Nance	FB	1965-71	2009
Steve Nelson	LB	1974-87	1993
Vito "Babe" Parilli	QB	1961-67	1993
Andre Tippett*	LB	1982-93	1999
*-Also in Pro Football Ha	ll of Fame		
Contributors		Position	Enshrined
William H. "Billy" Sullivar	ı, Jr.	Founder	2009
Gil Santos		Broadcaster	2013

trip visitors annually while also honoring a Massachusetts STEM Teacher of the Year. The Hall of Fame opened in 2008 and is a unique sports hall of fame and interactive experience as well as a must-visit attraction for Patriots and football fans alike.

HISTORY OF THE PATRIOTS HALL OF FAME

The Patriots Hall of Fame was established in 1991 as a way to honor the greatest players in franchise history. A selection committee of media and staff was formed to select players for induction and appropriately, John Hannah was the first player enshrined. Eight additional players were inducted from 1992-95. Andre Tippett (1999) and Bruce Armstrong (2001) rounded out the Patriots Hall of Fame's first 11 members. In 2007, the Patriots introduced a new method of selecting players for the team's hall of fame in advance of the opening of The Patriots Hall of Fame presented by Raytheon. Moving forward, one player will be enshrined in the Patriots Hall of Fame each year, with a nomination committee determining three finalists each spring and fans voting for the final choice through Patriots.com each spring.

SENIOR SELECTION COMMITTEE

The Patriots formed a senior selection committee to ensure that early era players are not overlooked in the voting process. The committee consists of veteran media and staff members who gather to discuss candidates who have been retired for at least 25 years to identify the player most deserving of Patriots Hall of Fame recognition.



PATRIOTS HALL OF FAME BIOS

Career Patriots in Pro Football Hall of Fame: John Hannah, Andre Tippett
Other Patriots Hall of Famers in Pro Football Hall of Fame: Nick Buoniconti, Mike Haynes, Ty Law
Patriots Hall of Fame Players: Houston Antwine, Bruce Armstrong, Drew Bledsoe, Troy Brown, Tedy Bruschi, Gino
Cappelletti, Raymond Clayborn, Ben Coates, Sam Cunningham, Bob Dee, Kevin Faulk, Leon Gray, Steve Grogan, Jim
Lee Hunt, Matt Light, Willie McGinest, Stanley Morgan, Jon Morris, Jim Nance, Steve Nelson, Babe Parilli
Patriots Hall of Fame Contributors: William H. "Billv" Sullivan. Gil Santos



John Hannah • G • Alabama

Patriots Seasons (13): 1973-85 • Pro Bowls (9)
Pro Football Hall of Fame 1991 • Patriots Hall of Fame 1991

Hannah spent his entire 13-season career with the Patriots, from 1973 through the Super Bowl season of 1985 ... The first Patriots player to be inducted into the Pro Football Hall of Fame ... One of two Patriots voted to the NFL's 75th Anniversary Team ... Named to the Patriots 35th Anniversary Team in 1994 ... Named the Player of the Century on the Patriots Team of the Century in 2000 ... Played in 183 games, while missing only five games due to injury ... Selected to nine Pro Bowls (1976, 1978-85) ... Named All-Pro for 10 consecutive years (1976-85) ... Won the NFL Players Association's Offensive Lineman of the Year Award for four straight seasons (1978-81) ... Powered an offensive line that helped set an NFL record with 3,165 rushing yards in 1978 - a record that has not been challenged in more than 30 seasons ... Named to the Patriots All-Time Team in 2009.



Andre Tippett • LB • Iowa

Patriots Seasons (11): 1982-88, 90-93 • Pro Bowls (5)

Pro Football Hall of Fame 2008 • Patriots Hall of Fame 1999



Tippett spent his entire 12-year career with the Patriots ... Elected to the Pro Football Hall of Fame in 2008, joining John Hannah as the only two players to earn induction to the Hall of Fame after spending their entire career with the Patriots ... From 1984-85, Tippett recorded 35 sacks, a total that stands tied as the highest two-season sack total by a linebacker in NFL history ... He achieved his record sack totals despite playing his career as a strong-side linebacker (opposite the opposing tight end), a position from which few other players have excelled in the pass rush to the extent that Tippett did ... He was named to the NFL's 1980s All-Decade Team and was named the NFL's linebacker of the year by the NFL Players Association for three straight seasons from 1985-87 ... Finished his career as the only Patriots player to record 100 career sacks, a mark that stands as the franchise's all-time record ... Set the Patriots franchise single-season sack record with 18.5 in 1984 ... Also holds the second and tied for third-highest totals with 16.5 in 1985 and 12.5 in 1987 ... Was a member of the 1985 AFC Champions ... Has worked in the Patriots front office since his 1994 retirement and currently serves as the team's executive director of community affairs....Named to the Patriots All-Time Team in 2009.



	TIPPETT'S PATRIOTS STATISTICS																			
Years	G	TT	UT	Sack	FF	FR	Years	G	TT	UT	Sack	FF	FR	Years	G	TT	UT	Sack	FF	FR
1982	9	28	10	0	0	1	1987	13	83	53	12.5	0	3	1992	14	40	33	7	3	0
1983	15	86	48	8.5	1	1	1988	12	50	31	7	0	0	1993	16	76	50	8.5	1	4
1984	16	118	48	18.5	1	0	1989		Injur	ed Re	serve			Totals	151	778	456	100	14	17
1985	16	97	65	16.5	3	3	1990	13	72	38	3.5	1	1							
1986	11	63	39	9.5	2	1	1991	16	65	41	8.5	2	3							
1986	TÎ	63	39	9.5	2	1	1991	16	65	41	8.5	2	3							

PATRIOTS HALL OF FAME BIOS



Nick Buoniconti • LB • Notre Dame

Patriots Seasons (7): 1962-68 • AFL All-Star Games (5)
Pro Football Hall of Fame 2001 • Patriots Hall of Fame 1992

Buoniconti played for the Patriots from 1962 to 1968 before finishing his career with the Miami Dolphins ... In 2001, became the third Patriot to be named to the Pro Football Hall of Fame ... Appeared in five consecutive AFL All-Star games during his Patriots career (1963-67) ... Was a key contributor to the Patriots first championship game appearance in the 1963 AFL Championship ... The leading vote-getter on the 1966 AFL All-Star team ... Recorded 24 interceptions as a Patriot ... Went on to play for the undefeated 1972 Miami Dolphins as a part of the "No Name Defense" ... Named to the All-AFL 10 Year Anniversary Team in 1971 ... Named to the Patriots All-Time Team in 2009.



	BUONICONTI'S PATRIOTS STATISTICS														
Years	Games	Int	Yds	Avg	LG	TD	Sacks	Years	Games	Int	Yds	Avg	LG	TD	Sacks
1962	14	2	3	1.5	3	0	1.0	1966	14	4	43	10.8	41	0	0.0
1963	14	3	42	14.0	26	0	6.5	1967	13	4	7	1.8	7	0	1.0
1964	14	5	75	15.0	26	0	4.5	1968	8	3	22	7.3	14	0	3.0
1965	14	3	31	10.3	26	0	2.0	Patriots T	otals 91	24	223	9.3	41	0	18.0



Mike Haynes • CB • Arizona State

Patriots Seasons (7): 1976-82 • Pro Bowls (6) Pro Football Hall of Fame 1997 • Patriots Hall of Fame 1994

Haynes played for the Patriots from 1976 to 1982 before finishing his career with the Los Angeles Raiders from 1983-89 ... In 1997, he became the second Patriot to be elected to the Pro Football Hall of Fame ... Selected to the NFL's 75th Anniversary Team ... Named to the NFL's all-decade team for the 1980s ... Named to six Pro Bowls (1976-80 and 1982) with the Patriots and three more with the Raiders ... Voted to two All-Pro teams, six All-AFC teams and the All-Rookie team during his Patriots career ... Named to the Patriots 35th Anniversary Team in 1994 ... Named to the Patriots Team of the Century in 2000 ... His 28 interceptions in a Patriots unform rank sixth in franchise history ... Became the first player in Patriots history to return a punt for a touchdown with an 89-yard return against Buffalo on Nov. 7, 1976 ... Named to the Patriots All-Time Team in 2009.



	HAYNES' PATRIOTS STATISTICS												
	INTERCEPTIONS PUNT RETURNS												
Years	G	No	Yds	Avg	No	Yds	Avg	LG	TD				
1976	14	8	90	11.3	28	0	45	608	13.5	89t	2		
1977	14	5	54	10.8	22	0	24	200	8.3	46	0		
1978	16	6	123	20.5	50	1	14	183	13.1	35	0		
1979	16	3	66	22.0	33	0	5	16	3.2	5	0		
1980	13	1	31	31.0	31	0	17	140	8.2	35	0		
1981	8	1	3	3.0	3	0	66	12	2.0	6	0		
1982	9	4	26	6.5	26	0	0	0	0.0	0	0		
Patriots Totals	90	28	393	14.0	50	1	111	1,159	10.4	89t	2		





Ty Law • CB • Michigan

Patriots Seasons (10): 1995-2004 • Pro Bowls (4)

Pro Football Hall of Fame 2019 • Patriots Hall of Fame 2014

Law spent 10 seasons with the Patriots (1995-2004) after joining the team as a first-round (23rd overall) draft pick out of Michigan in 1995 ... Law was a threetime Super Bowl Champion (XXXVI, XXXVIII, XXXIX), a four-time Pro Bowl player (1998, 2001, 2002, 2003) and a two-time All-Pro (1998, 2003) during his tenure with the Patriots ... Law tied Raymond Clayborn's career franchise-record with 36 interceptions and finished with the most interception-return yards in team history with 583 ... His six interceptions returned for touchdowns are also a franchise best ... Law had nine interceptions in 1998 to become the first Patriots player to lead the NFL in that category ... He was a playmaker who played some of his best games in the postseason ... He helped lead the Patriots to their first Super Bowl title in 2001 when he intercepted a Kurt Warner pass against the Rams and returned it 47 yards for a touchdown for the first points of the game ... In the 2003 AFC Championship Game, Law intercepted three Peyton Manning passes while leading the Patriots to a 24-14 victory over the Indianapolis Colts ... Law was part of a record-breaking Patriots defense in 2003 that led the NFL in five key categories: opponents points per game (14.9), interceptions (29), fewest touchdown receptions allowed (11), opponent's passer rating (56.2) and pass deflections (121) as the team captured its second Super Bowl title in a win over the Carolina Panthers ... Law is a member of the NFL's all-decade team for the 2000s as well as the Patriots all-1990s and all-2000s decade teams. He was also selected to the Patriots 50th Anniversary Team.

			L	.AW	S PA	TRIC	TS STATIS	TIC	S				
		INTERC	EPTION	IS					IN ⁻	TERCEP	TIONS		
Years	G	No	Yds	Avg	LG	TD	Years	G	No	Yds	Avg	LG	TD
1995	14	3	47	15.7	38	0	2001	16	3	91	30.3	46t	2
1996	13	3	45	15.0	38t	1	2002	16	4	33	8.3	29	0
1997	16	3	70	23.3	40	0	2003	15	6	112	18.7	65t	1
1998	16	9	133	14.8	59t	1	2004	7	1	0	0.0	0	0
1999	13	2	20	10.0	27t	1	Patriots Totals	140	36	583	16.2	65t	6
2000	15	2	32	16.0	32	0							



Houston Antwine • DL • Southern Illinois

Patriots Seasons (11): 1961-71 • AFL All-Star Games (6)
Patriots Hall of Fame 2015

Antwine played for the Patriots for 11 seasons, appearing in 142 games from 1961-71 ... He led the Patriots in sacks in three consecutive seasons from 1967-69 and his 39 career sacks are tied for 11th (with Richard Seymour) on the Patriots all-time career sacks list ... Antwine earned six consecutive American Football League (AFL) All-Star selections from 1963-68 ... His six all-star appearances are tied for the fifth highest total in franchise history ... He was acquired in a trade from the Houston Oilers in exchange for a fourth-round pick in the 1962 AFL Draft on April 1, 1961 ... He is a member of the Patriots 50th Anniversary Team and a member of the 1960s All-Decade Team ... Antwine passed away on Dec. 26, 2011 at the age of 72.

		A	NTWINE'S	PAT	RIOTS ST	ATISTICS		
Years	G	Sacks	Years	G	Sacks	Years	G	Sacks
1961	14	0.0	1965	14	3.5	1969	14	5.0
1962	14	0.0	1966	14	1.5	1970	14	6.0
1963	14	4.0	1967	13	6.0	1971	3	0.0
1964	14	5.5	1968	14	7.5	Totals	142	39.0



Bruce Armstrong • T • Louisville

Patriots Seasons (14): 1987-2000 • Pro Bowls (6)
Patriots Hall of Fame 2001

Armstrong spent his entire 14-season career with the Patriots, from 1987 to 2000 ... Started all 212 games he played in, the second-most in franchise history, behind Tom Brady ... Appeared in six Pro Bowls during his Patriots career (1990-91, 1994-97) ... One of only four Patriots players to play in three decades with the Patriots (1980s, 1990s and 2000s) ... Named to the Patriots 35th Anniversary Team in 1994 ... Named to the Patriots Team of the Century in 2000 ... Named to the Patriots All-Time Team in 2009.



Drew Bledsoe • QB • Washington State

Patriots Seasons (9): 1995-2004 • Pro Bowls (3)
Patriots Hall of Fame 2011

Bledsoe was the first overall pick in the 1993 NFL Draft and for the next eight years was considered the face of the Patriots franchise ... During his nine-year Patriots career, he broke the Patriots career passing records for attempts (4,518), completions (2,544) and yards (29,657) ... Bledsoe still holds the Patriots single-season passing records for attempts (691) ... He still holds the NFL record for attempts (70) and completions (45) in a game against Minnesota in 1994 that sparked a seven-game win streak, propelling the Patriots to their first playoff berth in eight years ... Bledsoe led the Patriots to the playoffs four times in his first six seasons,

helping the team earn back-to-back division titles and three consecutive playoff berths for the first time in franchise history ... In 1996, he guided the Patriots to their second AFC Championship in franchise history and a trip to Super Bowl XXXI ... Bledsoe became the first quarterback in NFL history with four seasons of 600+ pass attempts, including three straight from 1994-96 with the Patriots.

				В	LEDS	SOE	'S	PATI	RIOTS	S 1	ΑТ	STIC	S				
				PASSING	3							-	PASSING	3			
Years	G	Att	Comp	Pct.	Yds	TD	Int	Rat.	Years	G	Att	Comp	Pct.	Yds	TD	Int	Rat.
1993	13	429	214	49.9	2494	15	15	65.0	1998	14	481	263	54.7	3633	20	14	80.9
1994	16	691	400	57.9	4555	25	27	73.6	1999	16	539	305	56.6	3985	19	21	75.6
1995	15	636	323	50.8	3507	13	16	63.7	2000	16	531	312	58.8	3291	17	13	77.3
1996	16	623	373	59.9	4086	27	15	83.7	2001	2	66	40	60.6	400	2	2	75.3
1997	16	522	314	60.2	3706	28	15	87.7	Totals	124	4518	2544	56.3	29657	166	138	75.9



Troy Brown • WR • Marshall

Patriots Seasons (15): 1993-2007 • Pro Bowls (1)
Patriots Hall of Fame 2012

Brown spent his entire 15-season NFL career with the Patriots (1993-2007) after being drafted by the team in the eighth round (198th overall) of the 1993 NFL Draft out of Marshall ... Brown retired in 2008 as the Patriots all-time leading receiver with 557 career receptions ... He is the team's all-time leading punt returner with 252 career returns and 2,625 punt return yards ... He places fourth in the team's record book with 6,366 career receiving yards and is tied for second in franchise history with three punt returns for touchdowns ... Brown played in 192 games, placing him sixth on the franchise's all-time games played list, and his 15 seasons with the franchise ties Julius Adams for the third-longest tenure in a Patriots uniform behind Steve Grogan (16) and

Tom Brady's franchise-record 19 seasons ... Brown was a five-time co-captain for the club (2002-06) and earned Pro Bowl honors in 2001 ... In 2004, he added defense to his resume as he saw significant action in the defensive backfield and finished second on the team with three interceptions ... Brown's significant contributions in all three phases of the game – offense, defense and special teams – made him one of the most versatile and beloved players in the history of the Patriots franchise ... Brown was a key contributor to each of the Patriots first three Super Bowl victories ... In 2001, Brown led the team with 18 postseason receptions as New England won its first world championship in Super Bowl XXXVII ... In the championship game against the St. Louis Rams, Brown led the team with six receptions and 89 yards, including a key 23-yard grab on the game-winning drive ... Two years later, he tied for the team lead with 17 playoff receptions as the Patriots won Super Bowl XXXVIII over Carolina.

					E	BRC	WN'S	P	ATR	101	rs s	ST/	\TI	STICS						
		REC	EIVIN	G			Years	G	Rec	Yds	Avg	Lg	TD	Years	G	Rec	Yds	Avg	Lg	TD
Year	G	Rec	Yds	Avg	Lg	TD	1998	10	23	346	15.0	52	1	2003	12	40	472	11.8	82t	4
1993	12	2	22	11.0	14	0	1999	13	36	471	13.1	37	1	2004	12	17	184	10.8	22	1
1994	9	0	0	0.0	0	0	2000	16	83	944	11.4	44t	4	2005	13	39	466	11.9	71	2
1995	16	14	159	10.9	31	0	2001	16	101	1199	11.9	60t	5	2006	16	43	384	8.9	23	4
1996	16	21	222	10.6	38	0	2002	14	97	890	9.2	38	3	2007	1	0	0	0.0	0	0
1997	16	41	607	14.8	67	6								Totals	192	557	6366	11.4	82t	31



Tedy Bruschi • LB • Arizona

Patriots Seasons (13): 1996-2008 • Pro Bowls (1) Patriots Hall of Fame 2013

Bruschi closed his 13-year career as one of the most productive Patriots players in the team's history ... As a team captain, Bruschi's relentless work ethic and on-field intensity helped set the tone for the entire team ... Bruschi was originally drafted by the Patriots in the third round of the 1996 NFL Draft ... Bruschi left the football field having played a major role in leading the Patriots to 11 winning records, including nine playoff seasons, eight division championships, five conference titles and three Super Bowl crowns ... In Bruschi's 211 career games (including regular season and playoffs), the Patriots had a 144-67 (.682) record, including a 16-6 (.727) playoff mark ... Bruschi earned his first Pro Bowl honor following the 2004 season after co-captaining a Patriots

defense that allowed just 16.25 points per game, the fifth-fewest in franchise history ... Bruschi is the only player in NFL history to return four consecutive interceptions for touchdowns and his career total of four picks returned for scores ranks second in Patriots history ... He is tied for sixth in NFL history among linebackers, and Bruschi is the only Patriots linebacker to return multiple interceptions for scores in a single season (2002 and 2003) ... Beyond his impressive numbers, fans and his peers revered him for his accomplishments off the field and for his dedication to the New England area ... After Bruschi suffered a stroke in February 2005, he dedicated himself to raising funds and awareness to fight stroke along with the American Stroke Association ... He established "Tedy's Team," a vehicle to help battle stroke, the number one cause of disability in the United States.

					В	RU	SCHI'	5 F	AT	RIO	TS	ST	ATI	STICS	5					
Years	G	TT	UT	Sack	Int	Yds	Years	G	TT	UT	Sack	Int	Yds	Years	G	TT	UT	Sack	Int	Yds
1996	16	11	10	4.0	0	0	2001	15	73	54	2.0	2	7	2006	15	124	67	1.5	1	8
1997	16	30	25	4.0	0	0	2002	11	65	45	4.5	2	75	2007	16	99	69	2.0	0	0
1998	16	81	56	2.0	0	0	2003	16	137	86	2.0	3	26	2008	13	71	38	0.0	0	0
1999	14	138	77	2.0	1	1	2004	16	128	84	3.5	3	70	Totals	189	1134	717	30.5	12	187
2000	16	105	68	1.0	0	0	2005	9	72	38	2.0	0	0							



Gino Cappelletti • WR/K • Minnesota

Patriots Seasons (11): 1960-70 • NFL All-Star Games (5)
Patriots Hall of Fame 1992

Cappelletti spent his 11-year career with the Patriots, from 1960-70, as one of the original members of the squad ... A five-time AFL All-Star selection ... Selected as the AFL Most Valuable Player in 1964 ... One of only three players along with Jim Otto and George Blanda, to play in every game in the AFL's 10-year history ... Finished as the AFL's all-time leader in points (1,100) and field goals (170) ... Led the AFL in scoring five times ... Is the only player to score 20 or more points in eight regular season games ... He is the only player to score at least 33 percent of his team's points in eight straight seasons ... Holds the top two scoring seasons in AFL history with 155 points in 1964

and 147 points in 1961 ... Registered the fifth-highest scoring season in AFL annals with 132 points in 1965 ... Ranks third on the Patriots all-time scoring list with 1,330 points (42 TDs, 176 FGs and 342 PATs) ... Ranks third in Patriots history with 353 extra points attempted and 342 extra points made ... Enters 2019 in 11th place on the Patriots receiving list with 292 catches and 10th with 4,589 receiving yards ... Holds the Patriots single-game record for points with 28 on Dec. 18, 1965 vs. Houston ... Selected as a member of the All-AFL 10 Year Anniversary Team in 1971 ... Named to the Patriots All-Time Team in 2009.

					C	APF	EL	LE.	ľ	II '!	5 P	ATRIC)T	5 S	TΑ	ris'	ΓIC	S					
			REC	EPTI	ONS			KI	CKI	NG					REC	EPTI	ONS			KI	CKIN	NG	
Year	G	No	Yds	Avg	LG	TD	ΧP	XPA	FG	FGA	Pts	Year	G	No	Yds	Avg	LG	TD	ΧP	XPA	FG	FGA	Pts
1960	14	1	28	28.0	28	0	30	32	8	22	60	1966	14	43	676	15.7	63t	6	35	36	16	32	119
1961	14	45	768	17.1	53	8	48	50	17	32	147	1967	14	35	397	11.3	35	3	29	30	16	31	95
1962	14	34	479	14.5	40	5	38	40	20	37	128	1968	14	13	182	14.0	30	2	26	26	15	27	83
1963	14	34	493	14.5	38	2	35	36	22	38	113	1969	14	1	21	21.0	21	0	26	27	14	34	68
1964	14	49	865	17.7	58t	7	36	36	25	39	155	1970	13	0	0	0.0	0	0	12	13	6	15	30
1965	14	37	680	18.4	57t	9	27	27	17	27	132	Totals	153	292	4589	15.7	63t	42	342	353	176	334	1,130



Raymond Clayborn • CB • Texas

Patriots Seasons (13): 1977-89 • Pro Bowls (3) Patriots Hall of Fame 2017

Played for the Patriots for 13 seasons from 1977-89 ... Finished his career with a franchise-leading 36 interceptions, since tied by Ty Law in 2004 and still standing today, 30 years after finishing his Patriots career ... Entering 2019 season, his 555 interception return yards are second in franchise history to Law's 583 return yards ... As a rookie in 1977, his 31.0-yard kickoff return average and three touchdowns returns led the NFL, both of which remain single-season franchise records ... One of just 21 NFL players since the 1970 merger to finish a season with a better than 30.0-yard average on kickoff returns (min. 20 returns) and is the only Patriots player to accomplish the feat

... He was a key contributor en route to the franchise's first Super Bowl berth, intercepting Dan Marino once and recording six passes defensed to help end an 18-game losing streak to the Miami Dolphins in the Orange Bowl in the 1985 AFC Championship victory ... Named to the Patriots All-Decade Teams for 1970s and 1980s.

			CLA	YBOF	RN'S	PAT	RIOTS ST	ATIS	TICS	5			
		INTER	CEPTI	ONS					IN	TERC	EPTION	IS	
Year	G	No	Yds	Avg	LG	TD	Year	G	No	Yds	Avg	LG	TD
1977	14	0	0	0.0	0	0	1984	16	3	102	34.0	85	0
1978	16	4	72	18.0	44	0	1985	16	6	80	13.3	38	1
1979	16	5	56	11.2	27	0	1986	16	3	4	1.3	4	0
1980	16	5	87	17.4	29	0	1987	10	2	24	12.0	24	0
1981	16	2	39	19.5	39	0	1988	16	4	65	16.3	31	0
1982	9	1	26	26.0	26	0	1989	14	1	0	0.0	0	0
1983	16	0	0	0.0	0	0	Patriots Totals	191	36	555	15.4	85	1




Ben Coates • TE • Livingstone College

Patriots Seasons (9): 1991-99 • Pro Bowls (5)
Patriots Hall of Fame 2008

Coates played in 142 games over nine seasons with the Patriots, starting 105 ... Enters 2019 sixth all-time in Patriots history in receptions (490), sixth in receiving yards (5,471) and tied for third in receiving touchdowns (50) ... Set the NFL's single-season reception record for a tight end in 1994 with 96 receptions (now tied for eighth) and retired with the franchise record for receptions by a tight end (490) ... Led the team in touchdown receptions for six consecutive seasons (1993-98) and led the team in receptions five times (1993-95, 1997-98) ... Ranks in the top 20 all time among NFL tight ends in receptions (t-16th) and touchdowns (13th) ... Named to the Patriots All-Time Team in 2009.

						CO	ATES'	PA'	TRI	OT	s s	TA'	TIS	TICS						
Year	G	Rec	Yds	Avg	Lg	TD	Year	G	Rec	Yds	Avg	Lg	TD	Year	G	Rec	Yds	Avg	Lg	TD
1991	16	10	95	9.5	17	1	1994	16	96	1174	12.2	62t	7	1997	16	66	737	11.2	35	8
1992	16	20	171	8.6	22t	3	1995	16	84	915	10.9	35	6	1998	14	67	668	10.0	33	6
1993	16	53	659	12.4	54t	8	1996	16	62	682	11.0	84t	9	1999	16	32	370	11.6	27	2
														Totals	142	490	5471	11.2	84t	50



Sam Cunningham • RB • Southern California

Patriots Seasons (9): 1973-79, 81-82 • Pro Bowls (1)
Patriots Hall of Fame 2010

Cunningham played for the Patriots for nine seasons, appearing in 107 games from 1973-79 and 81-82 ... Is the Patriots all-time rushing leader with 5,453 yards and his 43 rushing touchdowns are second in team history to Jim Nance ... Cunningham's 49 overall touchdowns are fifth in team history ... Played a significant role in helping Hatriots set the NFL record for most rushing yards gained in a season with 3,165 yards in 1978 ... Joined the Patriots as a first-round draft pick in 1973 after an All-American career at USC ... Earned the nickname "Sam Bam" in college for his daring dives over

goal-line pileups while leading USC to a national championship as a senior in 1972 ... Member of the Patriots 50th Anniversary Team and the 1970s All-Decade Team.

Year																Lg	TD			
	14	155	516	3.3	25	4	1977	14	270	1015	3.8	31t	4	1982	6	9	21	2.3	4	0
	10	166	811	4.9	75t	9	1978	16	199	768	3.9	52t	8	Totals	107	1385	5453	3.9	75t	43
1975	13	169	666	3.9	17	6	1979	12	159	563	3.5	27	5							
1976	11	172	824	4.8	24	3	1981	11	86	269	3.1	12	4							



Bob Dee • DE • Holy Cross

Patriots Seasons (8): 1960-67 • AFL All-Star Games (4)
Patriots Hall of Fame 1993

Dee played for the Patriots from 1960-67, never missing a game during his eightyear career and starting 112 consecutive games ... Scored the first touchdown in AFL history when he dove onto a fumble in the end zone in a preseason contest versus Buffalo on July 30, 1960 ... Voted to four AFL All-Star teams (1961, 1963-65) ... Named to the All-AFL 10 Year Anniversary Team in 1971 ... Recorded 27.5 sacks as a member of the Patriots.

		DEE'S PA	TRIOT	S STATIS	TICS		
G	Sacks	Year	G	Sacks	Year	G	Sacks
14	2.5	1963	14	7.0	1966	14	2.5
14 14	5.5	1964 1965	14 14	3.5	1967 Totals	14 112	2.5 27.5
	14	G Sacks 14 2.5 14 5.5	G Sacks Year 14 2.5 1963 14 5.5 1964	G Sacks Year G 14 2.5 1963 14 14 5.5 1964 14	G Sacks Year G Sacks 14 2.5 1963 14 7.0 14 5.5 1964 14 3.5	14 2.5 1963 14 7.0 1966 14 5.5 1964 14 3.5 1967	G Sacks Year G Sacks Year G 14 2.5 1963 14 7.0 1966 14 14 5.5 1964 14 3.5 1967 14




Kevin Faulk •RB • Louisiana State

Patriots Seasons (13): 1999-2011 Patriots Hall of Fame 2016

Faulk concluded his 13-year career with the Patriots as one of the most productive players in team history ... He filled various roles after joining the team in 1999 as a second-round pick (46th overall) out of Louisiana State ... He is the Patriots all-time leader in all-purpose yards (12,349) and kickoff return yards (4,098) and is the Patriots all-time leading return specialist, totaling 5,041 combined return yards (4,098 kick return yards and 943 punt return yards)... He ranks fifth in Patriots history in rushing yards (3,607), seventh in receptions (431), 13th in receiving yards (3,701) and eighth in punt return yards (943) ... For his career, he played in 161 games and accumulated 3,607 yards rushing on 864 attempts for a 4.2-yard average with 16

touchdowns, caught 431 passes for 3,701 receiving yards and 15 touchdowns, returned 181 kicks for 4,098 yards and two touchdowns and returned 101 punts for 943 yards ... Faulk is the Patriots all-time leader in receptions by a running back, totaling 431 in his career and is one of just 32 running backs in NFL history to reach the 400-reception plateau ... In the 2000s decade, he was one of just six players to rush for more than 3,000 yards and gain over 3,000 yards receiving, joining Tiki Barber, Marshall Faulk, Michael Pittman, LaDanian Tomlinson and Brian Westbrook ... Faulk helped the Patriots claim 11 winning seasons, including three Super Bowls titles and five AFC Championships during his 13-year career with New England ... Faulk is a member of the Patriots all-decade and 50th Anniversary teams as a return specialist.

						FÆ	NULI	K'S	PAT	[RI	OT:	S ST	ATI:	STIC	CS							
			R	USHIN	I G			RE	CEIVII	NG			KICK	RETU	RNS	;		PU	NT R	ETUR	NS	
Year	G	Att	Yds	Avg.	Lg	TD	No.	Yds	Avg.	Lg	TD	No.	Yds	Avg.	Lg	TD	No	Fc	Yds	Avg	Lg	TD
1999	11	67	227	3.4	43	1	12	98	8.2	19	1	39	943	24.2	95	0	10	4	90	9.0	20	0
2000	16	164	570	3.5	18	4	51	465	9.1	52t	1	38	816	21.5	40	0	6	3	58	9.7	35	0
2001	15	41	169	4.1	24	1	30	189	6.3	28	2	33	662	20.1	42	0	4	0	27	6.8	10	0
2002	15	52	271	5.2	45t	2	37	379	10.2	36t	3	26	725	27.9	87t	2	8	4	65	8.1	16	0
2003	15	178	638	3.6	23	0	48	440	9.2	27	0	10	207	20.7	30	0	5	6	66	13.2	19	0
2004	11	54	255	4.7	20	2	26	248	9.5	31t	1	4	73	18.3	24	0	20	11	133	6.7	16	0
2005	8	51	145	2.8	13	0	29	260	9.0	23	0	4	81	20.3	26	0	0	0	0	0.0	0	0
2006	15	25	123	4.9	11t	1	43	356	8.3	43t	2	17	364	21.4	31	0	31	5	330	10.6	43	0
2007	16	62	265	4.3	14	0	47	383	8.1	23	1	2	47	23.5	27	0	0	9	0	0.0	0	0
2008	15	83	507	6.1	41	3	58	486	8.4	22	3	2	36	18.0	25	0	10	9	132	13.2	24	0
2009	15	62	335	5.4	29	2	37	301	8.1	38t	1	6	144	24.0	32	0	5	2	31	6.2	15	0
2010	2	8	45	5.6	11	0	6	62	10.3	21	0	0	0	0.0	0	0	0	1	0	0.0	0	0
2011	7	17	57	3.4	9	0	7	34	4.9	18	0	0	0	0.0	0	0	2	0	11	5.5	7	0
Totals:	161	864	3607	4.2	45t	16	431	3,701	8.6	52t	15	181	4098	22.6	95	2	101	54	943	9.3	43	0



Leon Gray • T • Jackson State

Patriots Seasons (6): 1973-78 • Pro Bowls (2)
Patriots Hall of Fame 2019

Gray was a third-round draft pick in 1973 by the Miami Dolphins as an offensive tackle out of Jackson State ... He was cut by Miami before the start of the season and claimed off waivers by New England ... By the 1976 season, he was viewed as arguably the best left tackle in the game ... He was a key member of an offensive line that allowed a franchise-low 14 sacks in 1977 ... Gray teamed with Patriots and Pro Football Hall of Famer John Hannah to form what is generally considered one of the best guard/tackle tandems in NFL history ... At the end of the 1976 season, Gray was selected to play in the Pro Bowl – the first of two such honors as a Patriot and

the first of four trips to the Pro Bowl during his 11-year NFL career ... In 1976, Gray helped power a Patriots rushing game that averaged 210.6 yards per game (which remains a franchise record) and led the Patriots to their first 11-win season in franchise history... In 1978, Gray once again paved the way as the Patriots surpassed their season rushing record with 3.165 yards, an NFL record that still stands 41 years later ... Gray was named a first-team All-Pro by the Associated Press, Pro Football Weekly and the PFWA ... He was also selected to the Pro Bowl for the second time ... After six seasons with the Patriots, Gray finished his career with Houston (1979-81) and New Orleans (1982-83) ... Sadly, Gray died in November of 2001 at the age of 49.




Steve Grogan • QB • Kansas State

Patriots Seasons (16): 1975-90 Patriots Hall of Fame 1995

Grogan spent 16 seasons with the Patriots from 1975-90, a franchise record until surpassed by Tom Brady's 19 seasons ... Finished his career as the Patriots all-time career passing leader with 26,886 yards ... Held a franchise record until 2007 with 182 career touchdown passes ... Rushed for 2,164 yards (4.9 avg.) ... His 35 rushing touchdowns rank fourth in team history ... Tied for sixth in franchise history with 12 rushing scores in a season (1976) ... Held a Patriots single-game record until 2007 with a 153.9 passer rating, achieved by completing 13-of-18 passes for 315 yards with five touchdowns and no interceptions vs. N.Y. Jets (9/9/79) ... Named to the Patriots 35th Anniversary Team in 1994.

					G	R	OGA	N'S	P/	41	RIOTS	S	ΑT	IST	ICS						
			P	ASSIN	G			RI	JSHII	NG				Р	ASSIN	G			RI	JSHII	NG
Years	G	Att	Comp	Yds	TD	Int	Rat.	Att	Yds	TD	Years	G	Att	Comp	Yds	TD	Int	Rat.	Att	Yds	TD
1975	13	274	139	1976	11	18	60.4	30	110	1983	12	303	168	2411	15	12	81.4	23	108	2	
1976	14	302	145	1903	18	20	60.4	60	397	12	1984	3	68	32	444	3	6	46.4	7	12	0
1977	14	305	160	2162	17	21	65.2	61	324	1	1985	7	156	85	1311	7	5	84.1	20	29	2
1978	16	362	181	2824	15	23	63.6	81	539	5	1986	4	102	62	976	9	2	113.8	9	23	1
1979	16	423	206	3286	28	20	77.4	64	368	2	1987	7	161	93	1183	10	9	78.2	20	37	2
1980	12	306	175	2475	18	22	73.1	30	112	1	1988	6	140	67	834	4	13	37.6	6	12	1
1981	8	216	117	1859	7	16	63.0	12	49	2	1989	7	261	133	1,97	9	14	60.8	9	19	0
1982	6	122	66	930	7	4	84.4	9	42	1	1990	4	92	50	615	4	3	76.1	4	-5	0
											Totals	149	3593	1879	26886	182	208	69.6	445	2,176	35



Rodney Harrison • S • Western Illinois

Patriots Seasons (6): 2003-08 • Pro Bowls (2)
Patriots Hall of Fame 2019

Harrison played the final six seasons of his 15-year NFL career with the Patriots after spending his first nine seasons with the San Diego Chargers ... He played a key role in helping the Patriots to back-to-back Super Bowl titles in his first two seasons with New England in 2003 and 2004 ... Harrison came up big on the biggest stage, with seven interceptions in nine postseason games with the Patriots, including two in Super Bowl XXXIX ... His seven postseason interceptions are tied for the third-most in NFL postseason history, and his four picks in the 2004 playoffs are tied for the third-most in a single postseason ... Harrison had a knack for coming up with interceptions

at crucial times. In the 2004 regular season and playoffs, five of his six interceptions came inside the opponent's 20-yard line with four of those picks coming inside the 4-yard line and two of them coming in the end zone ... His only 2004 interception that did not come inside the 20-yard line was a fourth-quarter interception in Super Bowl XXXIX that ended Philadelphia's last drive to clinch the championship ... In his first two seasons in New England, Harrison was not only the Patriots leading tackler each year, but he also led all NFL defensive backs in tackles both seasons ... He set a career-high with 140 tackles in 2003, followed by a 138-tackle performance in 2004 ... Additionally, he was the leading tackler in the 2003 and 2004 postseasons, while also recording two sacks, six interceptions, seven passes defensed and two forced fumbles in the six games leading to New England's back-to-back Super Bowl championships ... He is the all-time leader in sacks by a defensive back with 30½, including nine during his time with the Patriots ...He is the only defensive back in NFL history with 30 sacks and 30 interceptions, with eight of those picks coming during his Patriots career ... Harrison was voted a team captain in each of his six seasons with the Patriots.

	HARRISON'S PATRIOTS STATISTICS													
Year	G	TT	UT	Sack	Int	Yds	Year	G	TT	UT	Sack	Int	Yds	
2003	16	124	92	3.0	3	0	2006	10	49	34	1.0	1	2	
2004	16	129	89	3.0	2	12	2007	12	66	52	2.0	1	2	
2005	3	13	9	0.0	0	0	2008	6	45	27	0.0	1	0	
							Totals	63	426	303	9.0	8	16	



Jim Lee Hunt • DT • Prairie View

Patriots Seasons (11): 1960-70 • AFL All-Star Games (4)
Patriots Hall of Fame 1993

Hunt played from 1960-70 as an original member of the Patriots squad ... Played in 146 games during his 11-season Patriots career ... Voted to four AFL All-Star games (1961, 1966-67 and 1969) ... Voted the "best pass rushing tackle" by AFL scouts in 1967 ... Selected as a member of the All-AFL 10 Year Anniversary Team in 1971 ... Named to the Patriots 35th Anniversary Team in 1994 ... Named to the Patriots Team of the Century in 2000.

			HU	NT'S	PATRI	OTS S	TATI	STICS			
Year	G	Sacks	Year	G	Sacks	Year	G	Sacks	Year	G	Sacks
1960	6	0.0	1963	14	0.0	1966	14	9.0	1969	14	3.5
1961	14	3.0	1964	14	2.5	1967	14	5.0	1970	14	2.5
1962	14	0.0	1965	14	3.0	1968	14	1.5	Totals	146	29.0



Matt Light • T • Purdue

Patriots Seasons (11): 2001-11 • Pro Bowls (3)
Patriots Hall of Fame 2018

Light joined Kevin Faulk (2016), Troy Brown (2012) and Tedy Bruschi (2013) as the fourth player to enter The Hall as a career Patriot with three Super Bowl rings ... He is also just the sixth player to be selected by the fans into the Patriots Hall of Fame in their first year of eligibility, joining Drew Bledsoe (2011), Brown, Bruschi, Faulk and Ty Law (2014) ... Light spent his entire 11-year career with the Patriots and played a major role in leading the Patriots to 11 consecutive winning seasons, including nine division championships, five conference titles and three Super Bowl titles. Light was drafted in the second round (48th overall) of the 2001 NFL Draft out of Purdue and

anchored the offensive line at left tackle while protecting Tom Brady's blind side for more than a decade. He joined Brady (nine), Cornelius Bennett, John Elway and Charles Haley as the only other players to start in at least five Super Bowls (Patrick Chung and Devin McCourty have since also joined that group) ... In 2009, Light was recognized as one of the best players in franchise history when he was named to the Patriots 50th Anniversary Team. Light earned Pro Bowl honors following the 2006, 2007 and 2010 seasons. He helped the Patriots offense finish ranked among the top 10 seven times.



Willie McGinest • DE/LB • Southern California

Patriots Seasons (12): 1994-2005 • Pro Bowls (2)
Patriots Hall of Fame 2015

Willie McGinest was the Patriots first-round draft pick in 1994 out of Southern California and was the first draft pick selected under the ownership of Robert Kraft ... Played 12 of his 15 NFL seasons with the Patriots and was one of the cornerstones of the team's success in winning the Super Bowl in the 2001, 2003 and 2004 seasons ... Ranks third in team history with 78 sacks and led the team in sacks six times, including a career high 11 in 1995 ... Owns the NFL record with 16 career postseason sacks and set the NFL mark for most sacks in a postseason game with 4½ in a 2005 Wild Card win vs. Jacksonville ... One of his most memorable plays came in a 2003

regular-season game when he stuffed Indianapolis running back Edgerrin James on the goal line with 11 seconds remaining to preserve a 38-34 win over the Colts ... Was a versatile player, who played defensive end and linebacker and earned Pro Bowl honors in 1996 and 2003 ... The Patriots posted a winning record in nine of his 12 seasons, won the division six times, the AFC four times and the Super Bowl three times.

	MCGINEST'S PATRIOTS STATISTICS												
Year	G	Sacks	Year	G	Sacks	Year	G	Sacks					
1994	16	4.5	1998	9	3.5	2002	16	5.5					
1995	16	11.0	1999	16	9.0	2003	14	5.5					
1996	16	9.5	2000	14	6.0	2004	16	9.5					
1997	11	2.0	2001	11	6.0	2005	16	6.0					
						Totals	171	78.0					



Stanley Morgan • WR • Tennessee

Patriots Seasons (13): 1977-89 • Pro Bowls (4)
Patriots Hall of Fame 2007

Morgan played for the Patriots for 13 seasons from 1977-89 ... Entering the 2019 NFL season, his career average of 19.2 yards per catch is the best in NFL history among players with 500 or more career receptions ... Of the 24 wide receivers in the Pro Football Hall of Fame, only one has a higher yards-per-catch average (Paul Warfield, 20.8) ... Entering the 2019 season, is second all-time in Patriots career touchdowns (68 total - 67 receiving, 1 punt ret.), the all-time leader in receiving yards (10,352) and in 100-yard receiving games (38) ... His total of 534 receptions with the Patriots stood as a franchise record from 1984 to 2006 ... His 1,491 receiving yards in 1986 and his 12 receiving touchdowns in 1979 were franchise records until 2007 ... Was

honored in an enshrinement ceremony at the Patriots Kickoff Gala at Gillette Stadium on Aug. 27, 2007 ... Named to the Patriots All-Time Team in 2009.

	MORGAN'S PATRIOTS STATISTICS																			
														Year						
1977	14	21	443	21.1	64t	3	1982	9	28	584	10.9	75t	3	1987	9	40	672	16.8	45	3
1978	16	34	820	24.1	75t	5	1983	16	58	863	14.9	50t	2	1988	16	31	502	16.2	32	4
1979	16	44	1002	22.8	63t	12	1984	13	38	709	18.7	76t	5	1989	10	28	486	17.4	55t	3
1980	16	45	991	22.0	71	6	1985	15	39	760	19.5	50t	5	Totals	179	534	10352	19.4	76t	67
1981	13	44	1029	23.4	76t	6	1986	16	84	1491	17.8	44t	10							



John Morris • C • Holy Cross

Patriots Seasons (11): 1964-74 • AFL All-Star Games (6) • Pro Bowls (4)
Patriots Hall of Fame 2011

Morris played 11 seasons for the Patriots, appearing in 130 games from 1964-74 ... Earned seven consecutive All-Star appearances with six AFL All-Star games (1964-69) and one Pro Bowl selection (1970) ... Seven league All-Star selections are tied with Matthew Slater for third in Patriots history behind Pro Football Hall of Famer John Hannah (9) and Tom Brady (14) ... First Patriots player to be selected to the NFL Pro Bowl ... Anchored an offensive line that opened holes for Jim Nance to amass a team-record 45 touchdowns from 1965-71 ... Named to the Patriots 50th Anniversary Team in 2009 as the center ... Member of the 1960s All-Decade Team.



Jim Nance • FB • Syracuse

Patriots Seasons (7): 1965-71 • 1966 AFL MVP • AFL All-Star Games (6) Patriots Hall of Fame 2009

Nance played for the Patriots for seven seasons from 1965-71 ... Named the 1966 AFL Most Valuable Player ... Holds the Patriots career record with 45 rushing touchdowns, and his 5,323 career rushing yards rank second on the team's all-time list entering 2019 ... His 1,458 rushing yards in 1966 are the third-highest single-season total in team history and stood as the team record for 38 years (1966-2004) ... He became the the first player in Patriots history to average over 100 yards rushing per game in a single season (104.1 in 1966) ... His 1,458 rushing yards in 1966 were the most in the 10-year history of the AFL and his 1,216 rushing yards in 1967 were the second most in AFL history ... Also played one season for the New York Jets (1973) and two

seasons in the World Football League (1974-75) ... In 2009 became the first running back elected to the Patriots Hall of Fame ... Named to the Patriots All-Time Team in 2009.

	NANCE'S PATRIOTS STATISTICS																		
Year	G Rush	Yds	Avg	Lg	TD	Year	G	Rush	Yds	Avg	Lg	TD	Year	G	Rush	Yds	Avg	Lg	TD
1965	14 111	321	2.9	20	5	1968	12	177	593	3.4	30t	4	1971	14	129	463	3.6	50t	5
1966	14 299	1458	4.9	65	11	1969	14	193	750	3.9	43	6	Totals	94	1323	5323	4.0	65	45
1967	14 269	1216	4.5	53	7	1970	13	145	522	3.6	21	7							



Steve Nelson • LB • North Dakota State

Patriots Seasons (14): 1974-87 • Pro Bowls (3) Patriots Hall of Fame 1993

Nelson spent his entire 14-season career with the Patriots, from 1974-87 ... Played in 174 games as a Patriot ... Voted to three NFL Pro Bowls (1981, 1985-86) ... Led the team in tackles in eight of his 14 seasons ... Recorded over 100 tackles nine times in his career and finished with 1,776 total tackles (10.2 avg. per game) ... Posted a career-high 207 stops in 1984, ranking second in franchise history ... Named to the Patriots 35th Anniversary Team in 1994 ... Named to the Patriots Team of the Century in 2000 ... Named to the Patriots All-Time Team in 2009.

	NELSON'S PATRIOTS STATISTICS																			
Years	G	TT	UT	Sack	Int	Yds	Years	G	TT	UT	Sack	Int	Yds	Years	G	TT	UT	Sack	Int	Yd s
1974	11	79	58	0	0	0	1979	15	135	85	2	1	18	1984	16	207	71	3.5	1	0
1975	14	157	118	2	2	8	1980	16	186	116	0	3	37	1985	15	149	74	2	0	0
1976	10	91	57	1	2	32	1981	12	126	62	0	0	0	1986	10	70	36	1	2	21
1977	13	134	90	4.5	0	0	1982	9	130	45	0	0	0	1987	11	99	35	0	0	0
1978	14	115	75	1	5	104	1983	8	98	30	1	1	6	Totals	174	1776	952	18	17	226



Vito "Babe" Parilli • QB • Kentucky

Patriots Seasons (7): 1961-67 • AFL All-Star Games (3)
Patriots Hall of Fame 1993

Parilli played in 94 games for the Patriots from 1961-67 ... Threw for over 20,000 yards during his NFL career ... Voted to three AFL All-Star teams (1963-64 and 1966) and earned the AFL's Comeback Player of the Year Award in 1966 ... Named to the All-AFL 10 Year Anniversary Team in 1971 ... His 31 touchdown passes in 1964 were a team record until 2007 ... Enters the 2019 season ranked fourth on the Patriots all-time career passing list with 16,747 yards and fourth with 132 touchdowns on 2,413 attempts ... Ranks fourth on the Patriots career completion list with 1,140.

	PARILLI'S PATRIOTS STATISTICS														
Years	G	Att	Comp	Yds	TD	Int	Rat.	Years	G	Att	Comp	Yds	TD	Int	Rat.
1961	14	198	104	1314	13	9	76.5	1965	14	426	173	2597	18	26	50.0
1962	10	253	140	1988	18	8	91.5	1966	14	382	181	2721	20	20	66.9
1963	14	337	153	2345	13	24	52.1	1967	14	344	161	2317	19	24	58.5
1964	14	473	228	3465	31	27	70.8	Totals	94	2413	1140	16747	132	138	64.8

CONTRIBUTORS



William H. "Billy" Sullivan Jr. • Founder

Patriots Hall of Fame 2009

On the occasion of the Patriots 50th anniversary season in 2009, one of Robert Kraft's first announcements was the induction of the team's founder, William H. "Billy" Sullivan, Jr., into the team's Hall of Fame. Sullivan became the first non-player to be inducted into The Hall. On Nov. 16, 1959, William H. Sullivan, Jr. was awarded the eighth and final charter franchise of the American Football League ... Sullivan, with nine other investors, sold non-voting public stock in the franchise to raise capital to help post the franchise fee of \$25,000 ... In 1975, Sullivan purchased additional stock to become majority owner, and in 1976, he purchased all the remaining non-voting stock in the team ... In 1983, Schaefer Stadium was renamed Sullivan

Stadium to honor Sullivan's contributions to the franchise ... Sullivan owned the Patriots through 1988, when he sold the franchise to Victor Kiam.



Gil Santos • Radio Broadcaster

Patriots Hall of Fame 2013

During a pregame ceremony to honor Gil Santos and Gino Cappelletti prior to the 2012 regular-season finale, Patriots Chairman and CEO Robert Kraft announced that Santos, the legendary Voice of the New England Patriots, would be a 2013 inductee into the Patriots Hall of Fame ... Santos, who valiantly overcame life-threatening health complications early in 2012 to return to the broadcast booth, announced his intention to retire after the 2012 season ... For 36 seasons, spanning five decades, he earned the moniker "Voice of the New England Patriots." ... In 36 seasons, he missed just one game, a preseason game in 1971 ... Santos called the action for 745 career Patriots games ... Santos began calling games for the Boston Patriots at Fenway Park

in 1966 ... For the first five seasons, he provided color analysis alongside veteran play-by-play man Bob Starr ... When the team moved to Foxborough in 1971, Santos moved into his role as play-by-play voice of the Patriots (1971-79) ... WBZ lost the Patriots radio rights in the 1980s, but got them back in 1991 and returned Santos to his natural position as Voice of the New England Patriots, a position he held for 22 seasons.

PATRIOTS **ALL-DECADE** TEAMS

In 2009, on the occasion of the Patriots 50th Anniversary Season, the Patriots Hall of Fame Selection Committee selected all-decade teams to represent the greatest players from each decade in team history. The 1960s All-Decade Team was previously chosen in 1971 as the Patriots 10th Anniversary Team.

The 2000s All-Decade Team was chosen in 2010, and subsequent all-decade teams will be selected upon the conclusion of each decade.

				oon the conclusion				
		20	000	S ALL-DEC	ADE TEA	М		
OFFE OT OT G G C TE WR WR WR RB	Nick Kaczur Matt Light Joe Andruzzi Logan Mankins Dan Koppen Daniel Graham Troy Brown Randy Moss Wes Welker Tom Brady Corey Dillon	2005-09 2001-11 2000-04 2005-13 2003-11 2002-06 1993-07 2007-10 2007-12 2000-present 2004-06	DEFE DE DE NT OLB OLB ILB ILB CB CB S	Richard Seymour Ty Warren Vince Wilfork Willie McGinest Mike Vrabel Tedy Bruschi Roman Phifer Ty Law Asante Samuel Rodney Harrison Lawyer Milloy	2001-08 2003-09 2004-14 1994-05 2001-08 1996-08 2001-04 1995-04 2003-07 2003-08 1996-02	K P Ret SpT	CIAL TEAMS Adam Vinatieri Josh Miller Kevin Faulk Larry Izzo Coach Bill Belichick	1996-05 2004-06 1999-11 2001-08 2000-present
		19	90:	S ALL-DEC	ADE TEAI	M		
OFFE OT OT G G C TE WR WR QB RB RB	NSE Bruce Armstrong Pat Harlow Todd Rucci Max Lane Dave Wohlabaugh Ben Coates Terry Glenn Shawn Jefferson Drew Bledsoe Curtis Martin Leonard Russell	1987-00 1991-95 1993-99 1994-00 1995-98 1991-99 1996-01 1996-99 1993-01 1995-97 1991-93	DEFE DE DE NT OLB OLB ILB ILB CB CB S	Willie McGinest Brent Williams Tim Goad Andre Tippett Chris Slade Vincent Brown Ted Johnson Maurice Hurst Ty Law Willie Clay Lawyer Milloy	1994-05 1986-93 1988-94 1982-93 1993-00 1988-95 1995-04 1989-95 1995-04 1996-02	K P Ret SpT	IAL TEAMS Adam Vinatieri Tom Tupa Dave Meggett Larry Whigham Coach Bill Parcells	1996-05 1996-98 1995-97 1994-00 1993-96
		19	980	S ALL-DEC	ADE TEAI	М		
OFFE OT OT G G C TE WR WR QB RB RB	RSE Bruce Armstrong Brian Holloway John Hannah Ron Wooten Pete Brock Lin Dawson Irving Fryar Stanley Morgan Steve Grogan Tony Collins Craig James	1987-00 1981-86 1973-85 1982-88 1976-87 1981-90 1984-92 1977-89 1975-90 1981-87 1984-88	DEFE DE DE NT OLB OLB ILB CB CB S	NSE Julius Adams 1971 Garin Veris Richard Bishop Andre Tippett Don Blackmon Steve Nelson Johnny Rembert Raymond Clayborn Ronnie Lippett Roland James Fred Marion	1985-91 1976-81 1982-93 1981-87 1974-87 1983-92	K P Ret SpT	IAL TEAMS Tony Franklin Rich Camarillo Irving Fryar Mosi Tatupu Coach Raymond Berry	1984-87 1981-87 1984-92 1978-90 1984-89
		19	970	S ALL-DEC	ADE TEAI	M		
OFFE OT OT G G C TE WR WR QB RB	Leon Gray Tom Neville John Hannah Sam Adams Bill Lenkaitis	1973-78 1965-77 1974-85 1972-80 1971-81 975-80,87-88 1977-89 1971-76 1975-90 1973-79, 81-82	DEFE DE DE NT OLB OLB ILB CB CB S	NSE Julius Adams Tony McGee Ray Hamilton Steve Zabel Steve King Steve Nelson Sam Hunt Raymond Clayborn Mike Haynes Tim Fox Prentice McCray	1971-87 1974-81 1973-81 1975-78 1973-81 1974-87 1974-79 1977-89 1976-82 1976-81 1974-80	K P Ret SpT	IAL TEAMS John Smith Mike Patrick Mack Herron Mosi Tatupu Coach Chuck Fairbanks	1974-83 1975-78 1973-75 1978-90 1973-78
	Turay Sormison			S ALL-DEC		M		
OFFE OT OT G G C TE WR WR QB RB	NSE Charlie Long Tom Neville Billy Neighbors Lennie St. Jean Jon Morris Jim Whalen Jim Colclough Art Graham Vito "Babe" Parilli Larry Garron Jim Nance	1961-69 1965-77 1962-65 1964-73 1964-74 1965-69 1960-68 1963-69 1961-67 1960-68 1965-71	DEFE DE DE DT DT OLB OLB MLB CB CB S		1960-67 1961-69 1961-71 1960-71 1960-67 1962-68 1960-67 1968-71 1962-71 1961-67	SPEC K P Ret SpT	GIAL TEAMS Gino Cappelletti Tom Yewcic Larry Garron Don Webb (Coach Mike Holovak	1960-70 1961-67 1960-68 1962-71 1961-68

PATRIOTS **50TH ANNIVERSARY** TEAM



In recognition of the 50th anniversary season in 2009, the Patriots Hall of Fame nominating committee selected an All-Time Team recognizing the greatest players at each position to play for the Patriots over 50 years.

HEAD COACH: Bill Belichick

HONORARY OFFENSIVE CAPTAIN: Gino Cappelletti HONORARY DEFENSIVE CAPTAIN: Tedy Bruschi

ALL-TIME OFFENSE

Bruce Armstrona Tackle Matt Light Tackle Guard John Hannah Logan Mankins Guard Jon Morris Center Ben Coates Tight End Stanley Morgan Wide Receiver Troy Brown Wide Receiver Wide Receiver Irving Fryar Quarterback Tom Brady Jim Nance Running Back Sam Cunningham Running Back

ALL-TIME DEFENSE

Julius Adams Defensive End Defensive End Richard Seymour **Defensive Tackle Houston Antwine** Vince Wilfork Defensive Tackle Andre Tippett Outside Linebacker Mike Vrabel Outside Linebacker Steve Nelson Inside Linebacker Nick Buoniconti Inside Linebacker Mike Havnes Cornerback Cornerback Tv Law Fred Marion Safety Rodney Harrison Safety

ALL-TIME SPECIALISTS

Adam Vinatieri Place Kicker Rich Camarillo
Kevin Faulk Returner Mosi Tatupu



The Patriots 50th Anniversary Team was recognized during halftime of the Patriots 2009 home-opener against the Buffalo Bills on September 14.







Punter

Special Teams



PATRIOTS IN THE PRO BOWL

Includes AFL All-Star Games (1960-1970), AFC-NFC Pro Bowls (1971-2012, 2016-18) and NFL Pro Bowl (2013-15)

Inclu	des AFL All-Star Games (1960-19	70), Al	FC-NFC Pro Bowls (1971-2012, 20)16-18)	and NFL Pro Bowl
1960	(4)	1967	(7)	1983	(5)
	ame played	DT	Houston Antwine (5)	P	Rich Camarillo (1)
LB	Tom Addison (1)	LB	Nick Buoniconti (5)	CB	Ray Clayborn (1)
DB	Ross O'Hanley (1)	RB	Larry Garron (4)	RB	Tony Collins (1)
DE	Bob Dee (1)	DT	Jim Lee Hunt (3)	G	John Hannah (7)
G	Charlie Leo (1)	С	Jon Morris (4)	T	Brian Holloway (1)
1961	(7)	FB	Jim Nance (2)	1984	(4)
LB	Tom Addison (2)	T	Don Oakes (1)	G	John Hannah (8)
DB	Fred Bruney (1)	1968		T	Brian Holloway (2)
WR	Gino Cappelletti (1)	DT	Houston Antwine (6)	LB	Steve Nelson (2)
DE	Bob Dee (2)	WR/K	Gino Cappelletti (5)	LB	Andre Tippett (1)
HB	Larry Garron (1)	CB	Leroy Mitchell (1)	1985	(8)
DT	Jim Hunt (1)	С	Jon Morris (5)	CB	Ray Clayborn (2)
G	Charlie Leo (2)	T	Tom Neville (2)	RT	Irving Fryar (1)
1962	(6)	1969	(6)	G	John Hannah (9)
LB	Tom Addison (3)	RB	Carl Garrett (1)	T	Brian Holloway (3)
DB	Fred Bruney (2)	DT	Jim Lee Hunt (4)	RB	Craig James (1)
DE	Larry Eisenhauer (1)	С	Jon Morris (6)	FS	Fred Marion (1)
WR	Jim Colclough (1)	WR	Ron Sellers (1)	LB	Steve Nelson (3)
DB	Dick Felt (1)	QB	Mike Taliaferro (1)	LB	Andre Tippett (2)
T	Charlie Long (1)	S	Don Webb (1)	1986	(5)
1963	(11)	1970		CB	Ray Clayborn (3)
LB	Tom Addison (4)	С	Jon Morris (7)	K	Tony Franklin (1)
DT	Houston Antwine (1)		75 (O)	WR	Stanley Morgan (3)
LB	Nick Buoniconti (1)	None	(-)	SpT	Mosi Tatupu (1)
WR	Gino Cappelletti (2)	1976	(4)	LB	Andre Tippett (3)
DE	Bob Dee (3)	TE	Russ Francis (1)	1987	
DE	Larry Eisenhauer (2)	T	Leon Gray (1)	WR	Stanley Morgan (4)
FB	Larry Garron (2)	G	John Hannah (1)	LB	Andre Tippett (4)
DB	Ron Hall (1)	СВ	Mike Haynes (1)	1988	· ·
G	Charlie Long (2)	1977		RB	John Stephens (1)
G	Billy Neighbors (1)	TE	Russ Francis (2)	LB	Andre Tippett (5)
QB	Babe Parilli (1)	СВ	Mike Haynes (2)	LB	Johnny Rembert (1)
1964	• •	1978		1989	
LB	Tom Addison (5)	FB	Sam Cunningham (1)	LB	Johnny Rembert (2)
DT	Houston Antwine (2)	TE	Russ Francis (3)	1990	
LB	Nick Buoniconti (2)	T	Leon Gray (2)	T	Bruce Armstrong (1)
	Gino Cappelletti (3)	G	John Hannah (2)	1991	• •
DE	Bob Dee (3)	СВ	Mike Haynes (3)	T	Bruce Armstrong (2)
DE	Larry Eisenhauer (3)	1979		TE	Marv Cook (1)
RB	Larry Garron (3)	G	John Hannah (3)	1992	
С	Jon Morris (1)	CB	Mike Haynes (4)	TE	Marv Cook (2)
QB	Babe Parilli (2)	WR	Stanley Morgan (1)	1993	(0)
1965	• •	1980	(7)	None	(2)
DT	Houston Antwine (3)	DE	Julius Adams (1)	1994	
LB	Nick Buoniconti (3)	FS	Tim Fox (1)	T	Bruce Armstrong (3)
DE	Bob Dee (4)	G	John Hannah (4)	QB	Drew Bledsoe (1)
0	Jon Morris (2)	CB	Mike Haynes (5)	TE 100E	Ben Coates (1)
1966 DT		WR	Stanley Morgan (2)	1995 T	
LB	Houston Antwine (4) Nick Buoniconti (4)	LB	Steve Nelson (1)	TE	Bruce Armstrong (4) Ben Coates (2)
	Gino Cappelletti (4)	PK	John Smith (1)	RB	Curtis Martin (1)
DE		1981	(1)	1996	
DE	Larry Eisenhauer (4) Jim Lee Hunt (2)	G	John Hannah (5)	1996 T	Bruce Armstrong (5)
C	Jon Morris (3)	1982		QB	Drew Bledsoe (2)
FB	Jim Nance (1)	G	John Hannah (6)	TE	Ben Coates (3)
Т	Tom Neville (1)	CB	Mike Haynes (6)	RB	Curtis Martin (2)
QB	Babe Parilli (3)		,	DE	Willie McGinest (1)
DB	Chuck Shonta (1)			KR	David Meggett (1)
סט	Lon St. Joan (1)			KIK	David Meggett (1)

G Len St. Jean (1)

PATRIOTS IN THE PRO BOWL

				Tom Brady (9)
				Stephen Gostkowski (2)
				Logan Mankins (6)
				Matthew Slater (3)
				Aqib Talib (1)
				Tom Brady (10)
				Julian Edelman (1)
				Stephen Gostkowski (3)
	K			Rob Gronkowski (3)
Terry Glenn (1)	WR	Wes Welker (1)		Devin McCourty (2)
	2009	(5)	CB	Darrelle Revis (6)
0 (0)	QB	Tom Brady (5)	ST	Matthew Slater (4)
9	G	Logan Mankins (2)	2015	5 (7)
1 (4)	S	Brandon Meriweather (1)	QB	Tom Brady (11)
Tom Brady (1)	WR	Wes Welker (2)	CB	Malcolm Butler (1)
Troy Brown (1)	NT	Vince Wilfork (2)	LB	Jamie Collins (1)
Ty Law (2)	2010	(8)	K	Stephen Gostkowski (4)
Lawyer Milloy (3)	QB	Tom Brady (6)	TE	Rob Gronkowski (4)
2 (6)	LT	Matt Light (3)	DE	Chandler Jones (1)
Larry Izzo (2)	G	Logan Mankins (3)	ST	Matthew Slater (5)
Lawyer Milloy (4)	LB	Jerod Mayo (1)	2016	
Tv Law (3)	СВ	Devin McCourty (1)	QB	Tom Brady (12)
	S		RB	LeGarrette Blount (1)
	WR	. ,	CB	Malcolm Butler (2)
			LB	Dont'a Hightower (1)
				Devin McCourty (3)
• •				Matthew Slater (6)
, , ,		, , ,		` '
١ /		* /		Tom Brady (13)
				James Develin (1)
				Rob Gronkowski (5)
				Devin McCourty (4)
				Matthew Slater (7)
, , ,		. ,		Nate Solder (1)
				Tom Brady (14)
				Stephon Gilmore (2)
			CB	Stephon dilliore (2)
Richard Seymour (4)				
5 (2)				
		` ,		
Kichard Seymour (5)	NI	VITICE WIITORK (5)		
	Lawyer Milloy (2) D (0) 1 (4) Tom Brady (1) Troy Brown (1) Ty Law (2) Lawyer Milloy (3) 2 (6) Larry Izzo (2)	Bruce Armstrong (6)	Bruce Armstrong (6)	Bruce Armstrong (6)

PATRIOTS **PRO BOWL** RECORDS

MOST APPEARANCES MOST CONSECUTIVE APPEARANCES Tom Brady (2001, 2004-05, 2007, 2009-18) Tom Brady (2009-18) 10 9 John Hannah (1976, 1978-85) John Hannah (1978-85) 7 Jon Morris (1964-1970) 7 Jon Morris (1964-70) 7 Matthew Slater (2011-17) Matthew Slater (2011-2017) Houston Antwine (1963-68) Houston Antwine (1963-68) Bruce Armstrong (1990-91, 1994-97) Ben Coates (1994-98) 5 Mike Haynes (1976-80, 1982) Mike Haynes (1976-80) Logan Mankins (2007, 2009-13) 5 Logan Mankins (2009-13) 5 Richard Seymour (2002-06) Andre Tippett (1984-88) Wes Welker (2008-12)

NOTE: The year indicates the season in which the player was selected for Pro Bowl participation, but the game itself is played the following January or February. For example, players selected in the 2018 season played in the 2019 Pro Bowl, but are listed under 2018.

		ASSOCIA	TED	PRESS ALL-PRO	HONG	OREI	ES .
1960			1969	V-7		1986	1-7
None				ND TEAM			ND TEAM
1961	• •		DT	Houston Antwine (5)		K	Tony Franklin (1)
G	Charles Lee (1)		C	Jon Morris (4)		WR	Stanley Morgan (2)
1962	Charles Leo (1)			Jim Nance (3)		LB 1987	Andre Tippett (2)
	Γ TEAM		1970- None	75 (0)			TEAM
DE	Larry Eisenhauer (1)		1976 (131		LB	Andre Tippett (3)
SECO	OND TEAM			TEAM		1988	
LB	Tom Addison (1)		G	John Hannah (1)		SECO	ND TEAM
DE	Bob Dee (1)			ND TEAM		T	Bruce Armstrong (1)
CB	Dick Felt (1)		TE	Russ Francis (1)		LB	Andre Tippett (4)
T	Charley Long (1)		CB	Mike Haynes (1)			90 (0)
G	Billy Neighbors (1)		1977 ((2)		None 1991	2)
1963	(6) F TEAM		SECO	ND TEAM			TEAM
DT	Houston Antwine (1)		G	John Hannah (2)		TE	Mary Cook (1)
DE	Larry Eisenhauer (2)		CB	Mike Haynes (2)			ND TEAM
	OND TEAM		1978 (• •		LB	Vincent Brown (1)
LB	Tom Addison (2)			TEAM		1992-	93 (0)
LB	Nick Buoniconti (1)		T	Leon Gray (1)		None	
T	Charley Long (2)		G	John Hannah (3) ND TEAM		1994	
G	Billy Neighbors (2)		TE	Russ Francis (2)		TE	TEAM
1964	(8)		CB	Mike Haynes (3)		1995	Ben Coates (1)
	ГТЕАМ		1979 (TEAM
LB	Nick Buoniconti (2)		,	TEAM		TE	Ben Coates (2)
DE	Larry Eisenhauer (3)		G	John Hannah (4)		1996	
S	Ron Hall (1)		SECO	ND TEAM		SECO	ND TEAM
G	Billy Neighbors (3)		CB	Mike Haynes (4)		T	Bruce Armstrong (2)
QB	Babe Parilli (1) DND TEAM		1980	(3)		KR	Dave Meggett (1)
LB	Tom Addison (3)			TEAM		1997	(1) ND TEAM
DE	Bob Dee (2)		G	John Hannah (5)			Chris Slade (1)
C	Jon Morris (1)			ND TEAM		1998	
1965			CB	Mike Haynes (5)			TEAM
FIRST	ГТЕАМ		WR 1981 (Stanley Morgan (1)		CB	Ty Law (1)
LB	Nick Buoniconti (3)			TEAM		SECO	ND TEAM
SECO	OND TEAM		G	John Hannah (6)		TE	Ben Coates (3)
С	Jon Morris (2)		1982	١ /		S	Lawyer Milloy (1)
1966	(4) Г ТЕАМ			ND TEAM		1999	
LB	Nick Buoniconti (4)		G	John Hannah (7)		FIRST	TEAM
С	Jon Morris (3)		CB	Mike Haynes (6)		9	Lawyer Milloy (2) - 01 (0)
FB	Jim Nance (1)		1983			None	0.(0)
	OND TEAM			TEAM		2002	(1)
DT	Houston Antwine (2)		G	John Hannah (8)		FIRST	TEAM
1967				ND TEAM		K	Adam Vinatieri (1)
	Г ТЕАМ		P	Rich Camarillo (1)		2003	• •
LB	Nick Buoniconti (5)		1984	(1) ND TEAM			TEAM
FB	Jim Nance (2)		G	John Hannah (9)		S CB	Rodney Harrison (1) Ty Law (2)
	OND TEAM		1985	٠, /		DT	Richard Seymour (1)
DT 1968	Houston Antwine (3)			TEAM			ND TEAM
	T TEAM		G	John Hannah (10)		ILB	Tedy Bruschi (1)
TE	Jim Whalen (1)		LB	Andre Tippett (1)			, 5.000 (.)
	OND TEAM		SECO	ND TEAM			
DT	Houston Antwine (4)		KR	Irving Fryar (1)			
CB	Leroy Mitchell (1)		T	Brian Holloway (1)			

ASSOCIATED PRESS ALL-PRO HONOREES

2004 (4) **FIRST TEAM**

Richard Seymour (2)

SECOND TEAM

ILB Tedy Bruschi (2) Rodney Harrison (2)

SPECIAL TEAMS

Adam Vinatieri (2)

2005 (2)

FIRST TEAM

Richard Seymour (3) SECOND TEAM

QB Tom Brady (1)

SECOND TEAM

Richard Seymour (4) 2007 (9)

FIRST TEAM

ΩR Tom Brady (2) Т Matt Light (1)

Randy Moss (1) Asante Samuel (1)

LB Mike Vrabel (1) SECOND TEAM

С Dan Koppen (1) Logan Mankins (1) Wes Welker (1) Vince Wilfork (1)

2008 (2) FIRST TEAM

Stephen Gostkowski (1) SECOND TEAM

WR Wes Welker (2)

2009 (2) FIRST TEAM

WR Wes Welker (3) SECOND TEAM

Logan Mankins (2) 2010 (6)

FIA

QB Tom Brady (3) G Logan Mankins (3)

ILB Jerod Mayo (1)

SECOND TEAM

CB Devin McCourty (1) Т Sebastian Vollmer (1) Vince Wilfork (2)

2011 (4) FIRST TEAM

Rob Gronkowski (1)

Wes Welker (4) SECOND TEAM

Logan Mankins (4) Vince Wilfork (3)

2012 (2) FIRST TEAM

Vince Wilfork (4) SECOND TEAM

Logan Mankins (5) 2013 (3)

SECOND TEAM

Logan Mankins (6) G S Devin McCourty (2) СВ Agib Talib (1)

2014 (3)

FIRST TEAM

Rob Gronkowski (2) Darrelle Revis (1)

SECOND TEAM

Stephen Gostkowski (2)

2015 (3) FIRST TEAM

Stephen Gostkowski (3)

Rob Gronkowski (3)

SECOND TEAM

LB Jamie Collins (1) 2016 (7)

FIRST TEAM

Matthew Slater (1)

SECOND TEAM

QB Tom Brady (4) Malcolm Butler (1)

OΙ Marcus Cannon (1) DR Nate Ebner (1) Dont'a Hightower (1)

Devin McCourty (3)

2017 (3)

FIRST TEAM

OB Tom Brady (5) Rob Gronkowski (4)

SECOND TEAM

Matthew Slater (2) 2018 (2)

FIRST TEAM

Stephon Gilmore (1)

SECOND TEAM

KOR Cordarrelle Patterson (4)

PATRIOTS **ALL PRO** RECORDS

MOST SELECTIONS

- 10 John Hannah (1976-85)
- 6 Mike Haynes (1976-80, 1982)
- 6 Logan Mankins (2007, 2009-13)
- Houston Antwine (1963, 1966-1969)
- 5 Nick Buoniconti (1963-67)
- Tom Brady (2005, 07, 10, 16-17)
- Rob Gronkowski (2011, 14-15, 2017)
- 4 Jon Morris (1964-66, 1969) 4 Richard Seymour (2003-06)
- 4 Andre Tippett (1985-88)
- 4 Vince Wilfork (2007, 10-12)

MOST CONSECUTIVE SELECTIONS

- 10 John Hannah (1976-85)
- 5 Nick Buoniconti (1963-67)
- 5 Mike Haynes (1976-80)
- 5 Logan Mankins (2009-13) 4 Houston Antwine (1966-69)
- 4 Richard Seymour (2003-06)
- 4 Andre Tippett (1985-88)

MOST FIRST TEAM SELECTIONS

- 7 John Hannah (1976, 78, 79-81, 83, 85)
- 4 Nick Buoniconti (1964-67)
- 4 Rob Gronkowski (2011, 14-15, 2017) Tom Brady (2007, 2010, 2017)
- Larry Eisenhsauer (1963-64)
- Richard Seymour (2003-05)

ASSOCIATED PRESS AWARDS

MOST VALUABLE PLAYER

1964 AFL MVP - WR/K Gino Cappelletti 1966 AFL MVP - RB Jim Nance 2007 - QB Tom Brady 2010 - QB Tom Brady

2017 - QB Tom Brady

OFFENSIVE PLAYER OF THE YEAR

2007 - QB Tom Brady 2010 - QB Tom Brady

OFFENSIVE ROOKIE OF THE YEAR

1988 - RB John Stephens 1991 - RB Leonard Russell 1995 - RB Curtis Martin

DEFENSIVE ROOKIE OF THE YEAR

1976 - CB Mike Haynes 2008 - LB Jerod Mayo

COMEBACK PLAYER OF THE YEAR

1966 - QB Babe Parilli 2005 - LB Tedy Bruschi 2009 - QB Tom Brady 2014 - TE Rob Gronkowski COACH OF THE YEAR 1994 - Bill Parcells 2003 - Bill Belichick 2007 - Bill Belichick

2010 - Bill Belichick

AFC OFFENSIVE PLAYERS OF THE WEEK

1984

QB Tony Eason (Week 3) QB Tony Eason (Week 11) QB Doug Flutie (Week 5)

TE Marv Cook (Week 4)

WR Irving Fryar (Week 13) 1992 QB Scott Zolak (Week 11)

QB Drew Bledsoe (Week 5,11)

RB Curtis Martin (Week 10.13)

QB Drew Bledsoe (Week 6)

RB Curtis Martin (Week 3)

QB Drew Bledsoe (Week 12)

QB Drew Bledsoe (Week 2) WR Terry Glenn (Week 4)

QB Drew Bledsoe (Week 5) 2001

QB Tom Brady (Weeks 5, 11) WR David Patten (Week 6)

2002

QB Tom Brady (Week 1,9) 2003 TE Daniel Graham (Week 8)

QB Tom Brady (Week 9, 17) 2005

QB Tom Brady (Week 5)

2007

QB Tom Brady (Week 3, 6, 7, 14, 17) WR Randy Moss (Weeks 9, 11)

QB Matt Cassel (Week 7.12) 2009

QB Tom Brady (Weeks 1, 6, 16) 2010

QB Tom Brady (Weeks 12, 13)

2011

QB Tom Brady (Weeks 1, 2, 16) TE Rob Gronkowski (Week 14)

QB Tom Brady (Weeks 4, 8, 14)

QB Tom Brady (Week 12) RB LeGarrette Blount (Week 17)

2014 RB Jonas Gray (Week 11)

2015 QB Tom Brady (Week 8)

2016

QB Tom Brady (Weeks 5, 11) WR Julian Edelman (Week 17)

QB Tom Brady (Weeks 2, 3, 10) TE Rob Gronkowski (Week 15) RB Dion Lewis (Week 16)

AFC DEFENSIVE PLAYERS OF THE WEEK

1984

CB Ronnie Lippett (Week 11) LB Andre Tippett (Week 7)

S Fred Marion (Week 10)

CB Ronnie Lippett (Week 5) 1987

LB Andre Tippett (Week 6) 1988

S Fred Marion (Week 7) LB Johnny Rembert (Week 10)

LB Chris Slade (Week 1)

DE Willie McGinest (Weeks 8, 14)

S Larry Whigham (Week 13)

DT Chad Eaton (Week 14) S Willie Clay (Week 16)

DE Willie McGinest (Week 1) LB Ted Johnson (Week 17)

2000 S Lawyer Milloy (Week 12)

2003

LB Tedy Bruschi (Weeks 2, 14) LB Willie McGinest (Week 16)

2004

S Rodney Harrison (Week 2) LB Tedy Bruschi (Weeks 4, 17) 2005

LB Tedy Bruschi (Week 8)

DE Jarvis Green (Week 4) CB Asante Samuel (Week 12)

LB Mike Vrabel (Week 8) CB Asante Samuel (Week 12)

S Brandon Meriweather (Week 7) CB Leigh Bodden (Week 11)

2010

S James Sanders (Week 10)

DE Andre Carter (Week 10) 2014

DE Chandler Jones (Week 2)

2016 LB Dont'a Hightower (Week 6)

AFC SPECIAL TEAMS PLAYERS OF THE WEEK

1993

P Mike Saxon (Week 6)

P Pat O'Neil (Week 16)

1995

K Matt Bahr (Week 11)

1996

P Tom Tupa (Week 9)

RB David Meggett (Week 17)

K Adam Vinatieri (Week 12)

2000

NT Chad Eaton (Week 16)

K Adam Vinatieri (Week 14)

P Ken Walter (Week 15)

2002

LB Larry Izzo (Week 3)

K Adam Vinatieri (Week 17)

2003

DE Richard Seymour (Week 7)

WR Bethel Johnson (Week 13)

K Adam Vinatieri (Week 9)

2005

QB Doug Flutie (Week 17)

2006

RB Laurence Maroney (Week 7)

CB Ellis Hobbs (Week 1)

2008

P Chris Hanson (Week 17)

2009

K Stephen Gostkowski (Week 9)

OL Dan Connolly (Week 15)

WR Julian Edelman (Week 11)

DB Devin McCourty (Week 7)

2014 DL Chris Jones (Week 7)

WR Julian Edelman (Week 9)

P Ryan Allen (Week 14)

2015

K Stephen Gostkowski (Weeks 7, 10) 2016

K Stephen Gostkowski (Week 1)

P Rvan Allen (Week 3)

K Stephen Gostkowski (Week 13)

2017

RB Dion Lewis (Week 10)

K Stephen Gostkowski (Week 11)

2018

LB Dont'a Hightower (Week 7)

AFC OFFENSIVE PLAYERS OF THE MONTH

1994

QB Drew Bledsoe (December) 2004

RB Corey Dillon (December)

2007

QB Tom Brady (September) QB Tom Brady (October)

WR Randy Moss (November)

QB Tom Brady (October)

2010

QB Tom Brady (December)

QB Tom Brady (November) QB Tom Brady (December/January)

2014

QB Tom Brady (October)

QB Tom Brady (September)

2016

RB LeGarrette Blount (September)

QB Tom Brady (October)

2017

QB Tom Brady (November)

AFC DEFENSIVE PLAYERS OF THE MONTH

1986 1997

DE Garrin Veris (November) LB Chris Slade (September)

2004 S Eugene Wilson (September)

DE Chandler Jones (November)

AFC SPECIAL TEAMS PLAYERS OF THE MONTH

1996

RB David Megget (December) 1998

DE Willie McGinest (October)

K Adam Vinatieri (October)

K Adam Vinatieri (September)

2001

WR Troy Brown (December)

LB Mike Vrabel (December)

2004

K Adam Vinatieri (November)

K Stephen Gostkowski (October)

K Stephen Gostkowski (October)

2015

K Stephen Gostkowski (September)

K Stephen Gostkowski (October)

HISTORICAL TIMELINE: 1959-70

1959

- Nov. 22 American Football League's owners meet at the Hotel Nicollet in Minneapolis, Minn., and vote unanimously in favor of admitting Boston to the AFL and granting the franchise to a group represented by Mr. William H. Sullivan, Jr. League founder Lamar Hunt notified Sullivan in a letter dated Nov. 18 that Boston would be admitted.
- Nov. 22 Northwestern RB Ron Burton is selected as first draft choice and Syracuse RB Gerhardt Schwedes is made first territorial choice.
- Dec. Mike Holovak is named director of player personnel. He is the first executive hired.
- Dec. 20 Clemson QB Harvey White becomes the first player to sign a Boston Patriots contract.

1960

- Feb. 8 Lou Saban is appointed first head coach.
- Feb. 20 As the result of a public contest, the team nickname of Patriots is chosen. The Patriots also announce that the team colors will be red, white and blue.
- April 1 Boston University Field is named as the Patriots first home
- April 2 Patriots become first pro team in history to issue public stock.
- April 19 Uniformed Patriot centering football (creative work of cartoonist Phil Bissell) is adopted as team logo.
- July 4 Team opens first training camp at the University of Massachusetts, 350 players attended.
- Aug. 14 Patriots play their first home game, a 24-14 preseason loss to the Dallas Texans before 11,000 fans at Harvard Stadium.
- Sept. 9 In their first regular season game, the Patriots open with a 13-10 loss to Denver at BU Field before a crowd of 21,597.
- Sept. 16 DB Chuck Shonta recovered a fumble on the final play of the game and ran for a touchdown to give the Patriots their first victory with a 28-24 advantage over the N.Y. Titans at the Polo Grounds in New York.
- Nov. 25 The Patriots host the Houston Oilers in front of 27,123 fans at BU Field, recording the first sellout in the history of the AFL.

1961

- Oct. 10 Mike Holovak replaces Lou Saban as head coach.
- Dec. 17 The Patriots ended the season with a 41-0 shutout over San Diego to finish with a 9-4-1 record, second in the AFL Eastern Division.

1962

Sept. 16 Opened the season at Harvard Stadium and beat the Houston Oilers, 34-21. The Patriots played the remainder of their games at Boston University Field.



In the AFL's first ever preseason game on July 30, 1960, the Patriots defeat Buffalo 28-7 at War Memorial Stadium. Patriots DE Bob Dee (left) recovered a fumble for the league's first touchdown.

1963

- Oct. 11 Patriots play their first game in Fenway Park and beat Oakland, 20-14.
- Dec. 28 With a 26-8 victory over Buffalo, the Patriots win the AFL's Eastern Division title in the league's only season-ending tie-breaker game.

1964

- Jan. 5 The Patriots fall in the AFL title game, 51-10, to the Chargers in San Diego.
- Oct. 4 Gino Cappelletti boots six field goals in a win at Denver, setting the team's single-game record.
- Dec. 20 Gino Cappelletti finished the season with 155 total points, an AFL record and ranks 13th in NFL history.

 He won AFL MVP honors

1966

Rommie Loudd becomes the first African-American assistant coach in the AFL when Mike Holovak adds him to the Patriots coaching staff prior to the 1966 season. The following season, Loudd was named director of player personnel.

Dec. 17 Jim Nance rushes for 78 yards against the N.Y. Jets in the season finale giving him 1,458 yards rushing for the season, a Patriots single-season team record until 1995. Nance was later honored with the league's Most Valuable Player award.

1967

- Aug. 13 Patriots played the Baltimore Colts of the NFL in a preseason game. It was the first time the Patriots had played an NFL team. The Patriots lost the game 33-3.
- Dec. 17 Jim Nance finishes the season with 1,216 yards rushing and becomes the first player in AFL history to rush for over 1,000 yards in back-to-back seasons.

1968

Nov. 10 Gino Cappelletti became the first player in AFL history to score more than 1,000 points in his career, reaching the milestone on a 19-yard touchdown catch vs. San Diego.

1969

Jan. 30 Patriots appoint Clive Rush as vice president and head coach.

HISTORICAL TIMELINE: 1970-82

1970

Feb. 1 The AFL and NFL announce a merger, forming a common league with 26 teams, 13 in the American

1970 (CONT.)

- Football Conference and 13 in the National Football Conference
- April 4 Foxborough selected as the new playing site for the Patriots.
- Sept. 23 Official ground-breaking ceremonies begin for the construction of the Patriots new stadium in Foxborough. The stadium opened nearly one year later.
- Nov. 12 John Mazur replaces Clive Rush as head coach.

1971

- Mar. 22 The Boston Patriots are renamed the New England
 Patriots
- Aug. 15 The Patriots make their debut at Schaefer Stadium in Foxborough. Gino Cappelletti kicked a 36-yard field goal for the first points scored in the stadium as the Patriots topped the N.Y. Giants, 20-14, before 60.423 fans.

1972

Feb. 17 The Patriots made financial history by paying first cash dividend of 15 cents per share.

1973

- Jan. 26 Chuck Fairbanks is named head coach and general manager.
- Jan. 30 The Patriots solidify their franchise for years to come when they select John Hannah (4th overall), RB Sam Cunningham (11th) and WR Darryl Stingley (19th) in the first round of the 1973 draft.

1975

Nov. 7 President William H. Sullivan, Jr. became the first majority owner in club history when he purchased additional voting stock to give him 88 percent of the franchise's voting stock.

1976

- July 10 Patriots open their training camp for the first time at Bryant College in Smithfield, R.I. after spending the summers of 1969-75 at UMass-Amherst.
- Dec. 5 Patriots defeat New Orleans, 27-6, in Foxborough to qualify for their first NFL playoff appearance and their first playoff appearance since the 1963 AFL Championship game.
- Dec. 8 Non-voting stockholders approve offer of \$15 per share made by Billy Sullivan to purchase all non-voting stock.
- Dec. 18 Lost AFC divisional playoff game to the eventual Super Bowl Champion Oakland Raiders, 24-21, in the final 10 seconds of the game.

1977

Aug. 20 Work completed on installation of new surface (Super Turf) in Schaefer Stadium.

1978

- Dec. 10 Patriots clinch their first outright divisional championship in the club's history with a last-minute 26-24 victory over Buffalo at home.
- Dec 31 Patriots lose 31-14 to Houston in first playoff game ever played in Foxborough.

1979

- April 2 Patriots announce that head coach and general manager Chuck Fairbanks has been released from his contract to assume duties as head football coach at the University of Colorado.
- April 6 Francis "Bucko" Kilroy named general manager and former Patriots offensive coordinator Ron Erhardt is named head coach.
- Sept. 3 Former wide receiver Darryl Stingley is named Executive Director of Player Personnel.
- Dec 16 In a 27-23 victory over the Minnesota Vikings to close out the 1979 regular season, WR's Harold Jackson and Stanley Morgan became the first and second players in Patriots history to surpass the 1,000-yard receiving single-season mark. Jackson finished the 1979 campaign with 1,013 yards and Morgan totaled 1,002.

1980

- Feb. 25 Paul Sonnabend resigns as Executive Director of the NFL Management Council and is appointed as Vice President and a member of the Board of Directors of the Patriots.
- April 8 William H. "Billy" Sullivan, Jr., President of the Patriots, is re-elected as Chairman of the Board of NFL Properties.

1981

Nov. 29 RB Sam Cunningham, with 35 yards on nine carries against St. Louis at Foxboro, surpasses Jim Nance (5,323 yards on 1,323 carries) as the Patriots alltime career rushing leader.

1982

Jan. 15 Ron Meyer, head coach at Southern Methodist University from 1976-81, is named the eighth head coach in club history.



HISTORICAL TIMELINE: 1983-86

Dec. 12 The Patriots defeat the Miami Dolphins, 3-0, in the "Snow Plow Game." Mark Henderson used a snow plow to clear a kicking surface on the Schaefer Stadium turf for John Smith. Smith then connected on a 33-yard field goal which would be the only scoring of the game.

1983

- Jan. 8 In their first playoff appearance since 1978, the Patriots lose to the eventual AFC Champion Miami Dolphins at the Orange Bowl, 28-13.
- Feb. 16 General manager Bucko Kilroy is promoted to Vice President and Patrick Sullivan, assistant general manager for four years, is named general manager.
- May 23 Schaefer Stadium is renamed Sullivan Stadium in honor of the founder and driving force behind the Patriots franchise, William H. "Billy" Sullivan, Jr.
- June 29 Sullivan Stadium is officially re-dedicated and the Boston Pops perform a concert in the stadium that is free to the public.

1984

- June 1 The Patriots organize a fan advisory board, a group of season ticket holders who will help advise the Patriots on how to make Sullivan Stadium a more exciting and more pleasant place to bring a family to watch an NFL game.
- June 5 In the first-ever NFL Supplemental Draft, the Patriots select slotback Ricky Sanders of the Houston Gamblers, running back Eric Jordan of the Oakland Invaders and quarterback Walter Lewis of the Memphis Showboats.
- Oct. 25 Hall of Fame receiver Raymond Berry is named the head coach of the Patriots, replacing Ron Meyer. Berry, a former Patriots assistant coach, becomes the team's ninth head coach.

1985



Patriots head coach Raymond Berry was carried off the field by his players after the Patriots defeated the Miami Dolphins, 31-14, in the 1985 AFC Championship Game, advancing to Super Rowl XX

- Oct. 13 Raymond Clayborn establishes a new team record for consecutive starts by starting his 111th straight game. Ray Hamilton had the old mark of 110 (set Sept. 16, 1973 to Oct. 26, 1980). Clayborn celebrated the record-setting day by scoring his first professional touchdown on a 27-yard interception return vs. Buffalo.
- Dec. 28 The Patriots defeated the New York Jets, 26-14, at The Meadowlands (East Rutherford, N.J) in the AFC wild-card game. With the victory, the Patriots won their first NFL playoff game (the Patriots were 0-3 in the NFL playoffs prior to the game).

- Jan. 12 The Patriots defeated the Miami Dolphins, 31-14, to claim their first AFC Championship in team history. In doing so, the Patriots ended an 18-game losing streak at the Orange Bowl that began in 1967. Raymond Berry became the first Patriots head coach to lead his team to the Super Bowl.
- Jan. 26 The Patriots reach the Super Bowl for the first time in team history, playing the Chicago Bears in Super Bowl XX in the Louisiana Superdome in New Orleans. The Bears won the game, 46-10.



- Jan. 27 Defensive end Julius Adams retires after 15 years (all with the Patriots). He was the oldest active defensive lineman in the league at age 37 when he retired, and held the team record until 2000 with 210 games played.
- June 12 Coach Raymond Berry, who led the Patriots to the AFC Championship and Super Bowl XX in his first full season as the team's head coach, signs new five-year contract.
- June 30 John Hannah, who was selected to the Pro Bowl a team record nine times, announces his retirement. He retires after starting 183 games, a team record until 1999.
- Sept. 7 1985 AFC Championship banner is raised at Sullivan Stadium in pregame ceremony prior to the season opener vs. Indianapolis. The banner is 10 feet wide and 15 feet long. Mr. William H. "Billy" Sullivan, Jr. is joined by the governors from each of the New England states.
- Sept. 21 QB Tony Eason throws for a then team-record 414 yards. The Patriots lose to Seattle, 38-31, in the game played in Foxboro. Eason was 26-of-45 with three touchdowns and no interceptions.
- Dec. 7 WR Stanley Morgan establishes a new team record

HISTORICAL TIMELINE: 1987-94

for catches in one season with his 67th catch (had five catches on the day). Morgan, who finished the season with 84 catches, broke Derrick Ramsey's previous mark of 66 catches, set in 1984.

Dec. 31 NEP Partners purchase a three-year option to buy the Patriots.

1987

Nov. 29 Cornerback Raymond Clayborn ends his consecutive games played streak at 161. Clayborn broke Gino Cappelletti's record of 152 consecutive games played and Ray Hamilton's record 110 consecutive starts.

1988

- July 28 Victor K. Kiam II, the owner and chief executive officer of Remington Products, Inc. of Bridgeport, Conn., agrees to purchase the team from William H. "Billy" Sullivan, Jr.
- Oct. 28 Victor K. Kiam II becomes majority owner and chairman of the Patriots. Francis W. Murray, the minority owner, is the vice chairman. William H. "Billy" Sullivan, Jr., the founder and previous owner, remains as the team's president. The Kiam, Murray and Sullivan team is known as KMS Limited.
- Nov. 23 K-Korp, a company co-owned by Robert Kraft, purchases Sullivan Stadium.
- Dec. 4 Veteran wide receiver Stanley Morgan catches his 500th career reception vs. Seattle.

1989

Jan.6 Running back John Stephens is named the Old Spice/NFL Rookie of the Year.

1990

Sullivan Stadium is renamed Foxboro Stadium.

- Feb.27 Rod Rust is named the head coach of the Patriots, replacing Raymond Berry (who was relieved of his duties on Feb. 26). Rust, a former Patriots defensive coordinator. becomes the team's 10th head coach.
- Mar. 14 Former Patriots offensive guard John Hannah and cornerback Mike Haynes are selected to the National Football League's All-1980s team, while current linebacker Andre Tippett earned second-team honors.
- Dec. 20 Sam Jankovich, the University of Miami's Athletic Director from 1982-90, is named the chief executive officer of the Patriots.

1991

Jan. 7 Dick MacPherson is named head coach of the Patriots, replacing Rod Rust (who was relieved of his duties on Jan. 4). MacPherson, the head coach at



- Syracuse for 10 seasons, becomes the team's 11th head coach.
- May 3 The installation of a natural grass playing surface at Foxboro Stadium is completed.
- July 27 Former Patriots offensive guard John Hannah is inducted into the Pro Football Hall of Fame in Canton, Ohio.

1992

- May 11 James B. Orthwein purchases the controlling interest of the Patriots from Victor K. Kiam II. Orthwein becomes Chairman of the Board of the club, while Francis W. Murray, the club's minority owner, becomes President. Sam Jankovich remains the CEO.
- Aug. Gino Cappelletti and Nick Buoniconti are inducted into the Patriots Hall of Fame.

1993

- Jan.9 Sam Jankovich, the Patriots chief executive officer for the past two seasons, resigns.
- Jan.21 Bill Parcells is named head coach of the Patriots, replacing Dick MacPherson (who was relieved of his duties on Jan. 8). Parcells becomes the team's 12th head coach. In addition, Patrick Forte is named Executive Vice President of Football Operations and James Hausmann is named Executive Vice President of Business Operations.



Mar. 31 The Patriots unveil their new logo and uniforms at a press conference at the Four Seasons Hotel in Boston. The new icon features a streamlined head of a minuteman while the primary color of the uniforms changes from red to blue.



Andre Tippett played in the final game of his career on Jan. 2, 1994. In that game, he sacked Miami's Scott Mitchell to end his career with a team-record 100.0 sacks.

HISTORICAL TIMELINE: 1994-97



On January 21, 1994 Robert K. Kraft becomes the Patriots fourth owner in the club's 35-year history with an agreement to purchase the team from James Orthwein.

Aug. 18 Bob Dee, Jim Lee Hunt, Steve Nelson and Babe Parilli are inducted into the Patriots Hall of Fame.

1994



On February 26, 1994, Patriots fans respond to the sale by braving a snow storm to purchase 5,958 season tickets. The one-day mark is a Patriots single-day sales record.

- Jan. 2 Patriots LB Andre Tippett sacked Dolphin QB Scott Mitchell to record his 100th career sack. Tippett leads all Patriots with 100 sacks (Julius Adams ranks second with 80½).
- Jan. 21 Robert K. Kraft becomes the Patriots fourth owner in the club's 35-year history with an agreement to purchase the team from James Orthwein.
- Feb. 25 The sale of the Patriots from James Orthwein to Robert K. Kraft becomes official.
- Feb. 26 Patriots fans respond to the sale by purchasing 5,958 season tickets, a Patriots single-day sales record.
- May 12 Andre Tippett is appointed director of player resources upon his announced retirement.
- June 1 Second-round draft choice Kevin Lee becomes the 10th and final 1994 Patriots draft choice to sign a contract. The 37-day signing period is the fastest reported to the league since the 1970 AFL-NFL merger.
- Nov. The Patriots announce WBCN 104.1 FM as the team's new radio flagship station after reaching a three-year agreement.
- Dec. 24 The Patriots defeat the Chicago Bears, 13-3, clinch-

ing the team's first playoff berth since 1986.

1995

- Jan. 1 The Cleveland Browns defeat the Patriots 20-13 in a Wild Card playoff game.
- Feb. 9 The Patriots announce Boston's ABC affiliate WCVB-TV (Channel 5) as their preseason television flagship station. WCVB will televise preseason games and a weekly Patriots show, called Patriots All-Access.
- Apr. 3 The Patriots publish their premier issue of Patriots Football Weekly, the team's official newspaper.
- Apr. 29 For the first time in franchise history, every home game is sold out before the season begins as the remaining 15,000 tickets are sold individually to non-season ticket holders.

1996

- July 20 Owner Robert Kraft signs QB Drew Bledsoe to a seven-year contract extension.
- Dec. 8 The Patriots clinch their second playoff berth in two years by defeating the N.Y. Jets, 34-10.
- Dec. 15 The Patriots clinch their first AFC Division title since 1986.
- Dec. 21 The Patriots score 23 unanswered second half points and defeat the N.Y. Giants 23-22 to secure a first-round playoff bye and first home playoff game since 1978. WR Terry Glenn finished the 1996 season with 90 receptions, setting a new league rookie reception record (83 by Earl Cooper 1980).



NEW ORLEANS, LOUISIANA SUPERDOME

- Jan. 5 The Patriots win their first home playoff game in team history by defeating the Pittsburgh Steelers 28-3 in Foxboro Stadium.
- Jan. 12 Otis Smith's 47-yard fumble return for a touchdown with 2:36 remaining enabled the Patriots to defeat the Jacksonville Jaguars 20-6 and earn their second AFC Championship and a trip to Super Bowl XXXI.
- Jan. 26 The Patriots lose 35-21 to the Green Bay Packers in Super Bowl XXXI. The two teams set a Super Bowl record for the most points scored by two teams in the first quarter with 24. At the time, the game was the fourth most-watched program in television history.

HISTORICAL TIMELINE: 1997-2002

- Jan. 31 Bill Parcells steps down as head coach.
- Feb. 3 The Patriots name Pete Carroll as their 13th head coach. Carroll, former head coach of the New York Jets in 1994, spent the '95 and '96 seasons as defensive coordinator of the San Francisco 49ers.
- July 26 Former Patriot CB Mike Haynes is inducted into the Pro Football Hall of Fame.
- Aug. 25 The Patriots introduce the world's first direct to digital nightly video webcast. The webcast contains everything from Patriots player interviews and press conferences to game reviews and previews.

1997 (CONT.)

- Sept. 21 For the third time in team history, and first since 1974, the Patriots started the 1997 season 4-0 with a 31-3 victory over Chicago.
- Dec. 22 The Patriots clinched their second consecutive AFC East Division Championship with a 14-12 victory over the Miami Dolphins. It was their first back-toback division championships in franchise history and their third playoff appearance in four years. With their victory over the Dolphins, the Patriots finished the 1997 season 7-1 against their division opponents, which tied a then-franchise record.
- Dec. 28 The Patriots won their third home playoff game in two years when they defeated the Miami Dolphins, 17-3.

1998

- Jan. 3 The Patriots lost 7-6 to the Pittsburgh Steelers in the Divisional Playoff round.
- Feb. 23 William H. "Billy" Sullivan Jr., the founder of the New England Patriots, died at the age of 82 in Atlantis, Fla.
- Dec. 13 QB Drew Bledsoe completed a 4-yard pass to TE Lovett Purnell to become the Patriots all-time leading completion leader, surpassing Steve Grogan (1,876).
- Dec. 20 The Patriots defeat the San Francisco 49ers, 24-21, to qualify for the playoffs for the third consecutive year.

1999

- Jan. 3 Jacksonville Jaguars defeat the Patriots, 25-10, in a wild card playoff game.
- Feb. 7 Patriots CB Ty Law returns an interception 67 yards for a touchdown to propel the AFC to a 23-10 victory in the Pro Bowl. Law, who was selected to play in the game for the first time, was named co-MVP for his efforts.
- June "Patriots All-Access," the Patriots weekly television



- show wins a New England Emmy for Best Sports Series.
- June 21 The Patriots sold all their remaining tickets for every regular-season game in just 90 minutes.
- Nov. 15 Patriots linebacker Andre Tippett is inducted into the Patriots Hall of Fame.
- Dec. 6 In a Foxborough town meeting, over 93 percent of the town's residents voted in favor of passing six necessary articles to approve the stadium project.



2000

- Jan. 27 Patriots name Bill Belichick the 14th head coach in franchise history.
- April 18 The Patriots unveil the designs for their new stadium in a press conference at the Seaport Hotel in Boston. Newly designed team uniforms feature a color change from a royal blue to Nautical Blue.
- June 15 Gillette Stadium's first concrete foundation is poured.
- Oct. 1 Quarterback Drew Bledsoe became the Patriots all-time leading passer, surpassing Steve Grogan's total of 26,886 yards.
- Nov. 19 Tackle Bruce Armstrong became the Patriots alltime leader in games played when he started his 207th career game vs. Cincinnati.

- April 3 In celebration of a long-standing construction tradition, the final beam was hoisted into place at Gillette Stadium to signify the "topping off" of the structure's steel.
- July 30 The Neponset River is daylighted and diverted into a new corridor on the stadium site.
- Aug. 6 Patriots quarterback coach Dick Rehbein died due to a heart condition at the age of 45.
- Aug. 6 Seat installation begins at Gillette Stadium.
- Sept. 30 Former tackle Bruce Armstrong is inducted into the Patriots Hall of Fame.

HISTORICAL TIMELINE: 2002


- Oct. Installation of the new scoreboards and video boards begins at Gillette Stadium.
- Nov. 19 The grass playing surface is installed at Gillette Stadium.



- Jan. 6 The Patriots defeated the Carolina Panthers, 38-6, and finished the 2001 season with an 11-5 record. They tied a then franchise record with 11 victories and claimed their third AFC East title in six seasons.
- Jan. 19 In a driving snowstorm, the Patriots beat the Oakland Raiders, 16-13 in overtime, in the final game at Foxboro Stadium to advance to the AFC Championship Game.
- Jan. 27 The Patriots beat the Pittsburgh Steelers, 24-17, to advance to the Super Bowl for the third time in their history and the second time in the last six years.
- Feb. 3 The Patriots claimed the first Super Bowl championship of their 42-year history with a 20-17 win over the St. Louis Rams in Super Bowl XXXVI in New Orleans. Patriots kicker Adam Vinatieri nailed a 48-yard field goal as time expired to bring the Lombardi Trophy home to New England.
- Feb. 5 The state of Massachusetts held a victory parade for the Patriots. The parade traveled through downtown Boston and concluded with a rally at city hall. Approximately 1.25 million people attended the event.
- Feb. 13 The Patriots traveled to Rhode Island as part of their Super Bowl trophy tour for a rally held by the state to congratulate the franchise for their victory in Super Bowl XXXVI.
- Feb. 18 Demolition of Foxboro Stadium begins.
- March 5 The Patriots held the red-carpet premiere of their Super Bowl XXXVI video at the Loews Theatre at Boston Common.
- March 28The NFL released its 2002 schedule and the Patriots were featured in a franchise record six nationally televised games.
- April 1 The Patriots and their Super Bowl trophy were on hand at Fenway Park for opening day of the 2002 Boston Red Sox season. In a pre-game ceremony, each of the players in attendance threw out the first pitch of the season.
- April 2 The Patriots were invited to the White House and were congratulated on their victory in Super Bowl XXXVI by the President of the United States, George W. Bush.



- April 10 The Patriots traveled to New Hampshire and Vermont as part of their Super Bowl Trophy Tour and took part in rallies in both states to celebrate their victory in Super Bowl XXXVI.
- April 17 The Patriots continued their Super Bowl Trophy Tour with a trip to Maine.
- May 6 The Patriots moved into their new offices and facilities at their new stadium
- May 9 The New England Revolution soccer team participated in the first practice held at the new stadium.
- May 11 The Revolution played in the first game at the new stadium. In the stadium's "soft opening," the lower seating bowl and concourse are opened to the public for the first time.
- June 1 Demolition of Foxboro Stadium is completed.



- June 4 The Patriots traveled to Connecticut as part of their Super Bowl Trophy Tour to thank their fans for their support.
- June 6 The Patriots open a three-day minicamp, the first time the entire team worked together at the new stadium.
- June 9 Robert Kraft hosted the Patriots Super Bowl ring ceremony at the Boston Harbor Hotel.
- Aug. 5 Patriots signed a 15-year agreement with the Gillette Company for exclusive naming rights to Gillette Stadium.
- Aug. 17 Patriots host first football game at Gillette Stadium,

HISTORICAL TIMELINE: 2003-05

- a 16-15 preseason victory over the Philadelphia Eagles.
- Sept. 9 Patriots host the grand opening of Gillette Stadium against the Pittsburgh Steelers on Monday Night Football. The Patriots defeated the Steelers 30-14.
- Sept. 22 Troy Brown established a single-game franchise record with 16 catches vs. Kansas City.
- Dec. 8 The Patriots extended their radio agreement with WRCN
- Dec. 16 Robert and Jonathan Kraft named 2002 Sports Industrialists of the Year by The Sports Business Daily.

2003

- Aug. 27 Robert Kraft presents offensive lineman Joe Andruzzi with the first annual New England Patriots Ron Burton Community Service Award. The award is presented in honor of Burton, the first draft choice in team history and a dedicated member of the New England community.
- Dec. 7 The Patriots defeated the Miami Dolphins, 12-0, in snowy Foxborough to claim the seventh division title in franchise history.
- Dec. 27 New England closed out the then-best regular season in franchise history with a 31-0 shutout over the Buffalo Bills to finish the season with a 14-2 record, the best mark in the NFL.

2004



- Jan. 10 In the coldest game in team history (four degrees), the Patriots beat Tennessee 17-14 in the divisional playoffs at Gillette Stadium.
- Jan. 18 New England hosted the AFC Championship for the second time in club history and advanced to the fourth Super Bowl in team annals with a 24-14 win over the Indianapolis Colts.
- Jan. 21 Robert K. Kraft celebrated the 10th anniversary of his purchase of the franchise.
- Feb. 1 The Patriots won the Super Bowl for the second time in three seasons with a thrilling 32-29 victory over Carolina in Super Bowl XXXVIII at Reliant Stadium in Houston.
- Feb. 3 More than 1.5 million Patriots fans jammed the streets of Boston for a victory parade that ends with a rally at City Hall Plaza.
- March 21 The Patriots brought the Lombardi Trophy to Manchester, N.H., to celebrate their Super Bowl XXXVIII victory with the fans of New Hampshire.

- April 7 The Patriots brought the Lombardi Trophy to a victory parade in Portland, Maine.
- April 9 Robert Kraft threw out the first pitch at the Boston Red Sox 2004 Opening Day ceremonies at Fenway Park.
- April 22 The Patriots released the DVD "3 Games to Glory II," at a premiere event in Randolph, Mass. The two-disc set contains nearly five hours of features chronicling and commemorating the Patriots record-setting 2003
- May 8 The Patriots brought the Lombardi Trophy to Water Fire in Providence, R.I., to share their Super Bowl victory with the fans of Rhode Island.
- May 10 The Patriots visited the White House, where they were honored by President George W. Bush.
- June 13 Robert Kraft presented the Patriots with Super Bowl XXXVIII rings in a ceremony at his home.
- Sept. 9 The Patriots opened the NFL's 2004 regular season with a 27-24 victory over Indianapolis in a Thursday prime-time matchup at Gillette Stadium. Robert Kraft unveiled the team's second Super Bowl Championship Banner as part of a star-studded pregame ceremony that included musical performances from Elton John, Toby Keith, Destiny's Child and Lenny Kravitz.
- Oct. 10 New England set the all-time pro football record with its 19th consecutive victory, a 24-10 win over the Miami Dolphins at Gillette Stadium. The winning streak eventually extended to 21 games.
- Dec. 12 The Patriots clinched their eighth AFC East crown following a 35-28 win over Cincinnati in Foxborough.




- Jan. 16 New England advanced to the AFC Championship Game with a 20-3 victory over Indianapolis amid snowy conditions at Gillette Stadium. The Patriots held the highest-scoring offense in the NFL to just a field goal.
- Jan. 23 The Patriots won their fifth AFC Championship with a 41-27 victory over the Pittsburgh Steelers at Heinz Field, setting a franchise playoff record for points against the NFL's top defense.
- Feb. 6 The Patriots outlasted the Philadelphia Eagles in Super Bowl XXXIX, posting a 24-21 win for their third championship. The Patriots became just the second franchise in NFL history to win three out of four Super Bowls.
- Feb. 8 More than a million fans line the streets of Boston as the Patriots take part in a rolling rally through

HISTORICAL TIMELINE: 2005-07

the city.

- March 20The Patriots brought the Lombardi Trophy to Manchester, N.H., to celebrate with the fans of New Hampshire.
- April 8 The Patriots brought the Lombardi Trophy to a victory parade in Portland, Maine.
- April 13 The Patriots returned to the White House to be honored as champions by President Bush.
- April 21 The commemmorative DVD "3 Games to Glory III" was released at a premiere event in Randolph,



- June 12 Robert Kraft presented the Patriots with Super Bowl XXXIX rings in a ceremony at his home.
- Sept. 8 The Patriots raised their third Super Bowl banner prior to a 30-20 victory over the Oakland Raiders in the 2005 regular-season opener.
- Sept. 19 Forbes magazine names the Patriots "The Best Team in Sports" and Robert Kraft appears on the cover of the issue.
- Dec. 4 On a snowy day, the Patriots defeat the New York Jets, 16-3, to improve to 9-0 all-time in snow games in Foxborough.
- Dec. 12 Quarterback Tom Brady is named Sports Illustrated's Sportsman of the Year.
- Dec. 17 The Patriots clinch their third straight AFC East title with a 28-0 victory over Tampa Bay in Foxborough. The title marked New England's fourth division championship in a five-year span.

2006

Jan. 1 The Patriots celebrate the 25th anniversary of the 1985 AFC Championship team by honoring 50 former players and coaches at halftime of the 2005 regular-season finale at Gillette Stadium.

- Jan. 7 The Patriots defeat the Jacksonville Jaguars, 28-3 in a wild card playoff game. The victory was New England's 10th consecutive playoff win, setting an all-time NFL record.
- Nov. 5 Troy Brown grabs his 535th career reception, in a game against the Indianapolis Colts, passing Stanley Morgan (534 receptions) to become the Patriots all-time receptions leader.
- Dec. 24 The Patriots capture their fourth consecutive AFC East title with a 24-21 victory over the Jacksonville Jaguars. Their four straight titles ties the AFC East division record.

- Jan. 7 New England defeats the N.Y. Jets 37-16 in a firstround playoff game at Gillette Stadium. The Patriots streak of four straight seasons with a playoff victory tied the fifth longest such streak in NFL history.
- Jan. 14 The Patriots advance to their third AFC Championship Game in four seasons with a 24-21 road win against the top-seeded San Diego Chargers.
- May 20 The Kraft Group makes public its plans for Patriot Place, a super-regional shopping and entertainment destination on the grounds of Gillette Stadium. The development will include a mix of more than 70 retail and entertainment options for visitors.
- May 20 The Kraft Group unveils its vision for The Hall at Patriot Place, a football-themed museum to be located within the larger Patriot Place development and slated to open in Fall 2008. The Hall will honor Patriots greats and will give fans an opportunity to celebrate the team's championship tradition through a cutting-edge multimedia experience.
- Aug. 27 Stanley Morgan is enshrined in the Patriots Hall of Fame in an induction ceremony at the Patriots Kickoff Gala at Gillette Stadium.
- Sept. 6 Robert Kraft is ranked as the top NFL owner on Sports Business Journal's list of the 20 most influential people in the NFL.
- Sept. 9 Ellis Hobbs returns a kickoff 108 yards for a touchdown in the Patriots season opener, setting an NFL record for the longest kickoff return in league history.
- Oct. 21 Tom Brady throws a franchise-record six touchdown passes in a 49-28 win over the Dolphins. His 158.3 passer rating in the game is the second perfect rating in Patriots history.
- Nov. 4 Tom Brady throws his 33rd touchdown pass of the season, setting a franchise record in a 24-20 victory over Indianapolis Colts. The game between the 7-0 Patriots and the 8-0 Colts was the latest matchup of undefeated teams in NFL history.
- Nov. 14 Bass Pro Shops holds its grand opening at Patriot Place.
- Nov. 18 The Patriots tie a franchise record for points in a 56-10 win at Buffalo. Randy Moss sets a team record with four touchdown catches.
- Nov. 19 A topping off ceremony is held for The Hall at Patriot Place.
- Dec. 3 The then-largest audience in cable television history (17.5 million) watches the Patriots thrilling

HISTORICAL TIMELINE: 2007-09



Randy Moss set an NFL record with his 23rd touchdown catch of the season on Dec. 29, 2007 in a game against the New York Giants.

last-minute 27-24 victory over Baltimore on Monday Night Football.

- Dec. 9 The Kraft Group and CBS Corp. announce plans to launch The CBS Scene Restaurant and Bar, a 15,000 sq. ft. state-of-the-art entertainment and sports venue at Patriot Place.
- Dec. 29 The Patriots defeat the New York Giants, 38-35, to complete the first 16-0 regular season in NFL history. Tom Brady sets a new NFL record with his 50th touchdown pass and Randy Moss sets a league mark with his 23rd touchdown reception. The Patriots finish the season with a league-record 589 points and 75 touchdowns.

2008



- Jan. 5 Tom Brady is named the NFI's Most Valuable Player by the Associated Press.
- Jan. 20 The Patriots win their sixth AFC Championship with a 20-12 victory over San Diego at Gillette Stadium, advancing to Super Bowl XLII with an unprecedented 18-0 record.
- Jan. 27 More than 15,000 fans and Massachusetts Governor Deval Patrick participate in a snowy send-off rally at Gillette Stadium as the Patriots depart for Arizona and Super Bowl XLII.
- Feb. 2 Andre Tippett is elected to the Pro Football Hall of Fame, becoming the second player to earn the honor after playing his entire career as a Patriot.
- Feb. 3 The Patriots fall to the New York Giants, 17-14, in

- Super Bowl XLII. The Patriots take a 14-10 lead with 2:42 remaining, but a Giants touchdown with 0:35 left clinches the game.
- Mar. 11 The Hall at Patriot Place launches the website newenglandfootball.com, an initiative to promote high school football in New England.
- July 7 Ben Coates is elected to the Patriots Hall of Fame by fan voting on Patriots.com.
- Aug. 2 Andre Tippett is inducted into the Pro Football Hall of Fame in Canton, Ohio. He is presented by Patriots Chairman and CEO Robert Kraft, and joins John Hannah as the only career Patriots in the Pro Football Hall of Fame
- Sept. 6 The Kraft Group and CBS open CBS Scene Restaurant & Bar, a three-story, 15,000-square-foot, one-of-a-kind entertainment and dining destination at Patriot Place, with a star-studded red carpet event.



Patriots Hall of Famers (from left) Ben Coates, Stanley Morgan, Steve Grogan, Mike Haynes, Andre Tippett, Nick Buoniconti, Steve Nelson, John Hannah and Vito "Babe" Parilli were honored at halftime of a Sept. 21, 2008 game at Gillette Stadium as part of the inaugural Induction Weekend at The Hall at Patriot Place presented by Raytheon.

- Sept. 18 A ribbon-cutting ceremony is held at The Hall at Patriot Place presented by Raytheon, unveiling a first-of-its-kind experience that showcases the history of the New England Patriots, provides a permanent home for the franchise's Hall of Fame and promotes math and sciences education through football.
- Sept. 20 In a ceremony attended by thousands of Patriots fans outside The Hall at Patriot Place, 12 members of the Patriots Hall of Fame were re-inducted and Ben Coates was inducted as the 13th member.
- Sept. 22 The Hall at Patriot Place presented by Raytheon opens to the public.
- Sept. 25 Wide receiver Troy Brown announces his retirement from football. His significant contributions in all three phases of the game – offense, defense and special teams – made him one of the most beloved players in the history of the Patriots franchise.

HISTORICAL TIMELINE: 2009-10

Oct. 20 Andre Tippett, a member of the Pro Football Hall of Fame Class of 2008, is honored at Andre Tippett Night at Gillette Stadium.

2009



- Jan. 22 The Patriots unveil their 50th season logo, which will brand all of the team's activities in 2009.
- March 24 On the occasion of the team's 50th season, Patriots Chairman and CEO Robert Kraft inducts William H. "Billy" Sullivan, the team's founder, into the Patriots Hall of Fame as the first contributor to be enshrined



- June 10 Jim Nance is elected to the Patriots Hall of Fame by fan voting on Patriots.com.
- Oct. 18 The Patriots set team records for points in a game (59) and total net yards (619) in a 59-0 victory vs. Tennessee in snowy conditions at Gillette Stadium. Tom Brady sets an NFL record with five touchdown passes in the second quarter.
- Oct. 25 The Patriots play their first game on foreign soil as part of the NFL's International Series in front of 84,000 fans at London's historic Wembley Stadium.

 The Patriots defeat the Tampa Bay Buccaneers, 35-7.
- Nov. 30 Tom Brady passes Drew Bledsoe (29,657) to become New England's all-time passing leader.
- Dec. 6 Randy Moss and Wes Welker both go over 1,000 yards receiving at Miami to become the first Patriots players and only the sixth set of players in NFL history to have three straight 1,000-yard seasons.
- Dec. 13 Wes Welker reaches 100 receptions for the third consecutive season on a 6-yard pass from Tom Brady in the third quarter vs. Carolina. Welker reached 100 receptions in his 11th game of the season to tie Marvin Harrison for the fewest individual games played to reach 100 receptions in a season in NFL history.
- Dec. 20 The Patriots beat Buffalo, 17-10, to win their ninth

game of the season and become the first team to win more than half of their games in nine straight seasons since free agency began in 1993 and only the fifth team to do so since the 1970 merger.



Dec. 27 The Patriots clinch the AFC East Division title for the seventh time in nine seasons with a 35-7 victory over the Jacksonville Jaguars at Gillette Stadium. The Patriots earned their 11th playoff berth in the 16 seasons since Robert Kraft purchased the team.

2010

June 14 Sam "Bam" Cunningham, the franchise's all-time leading rusher, is selected by fans as the 2010 inductee to the Patriots Hall of Fame.



- Aug. 2 Patriot Place announces the completion of a photovoltaic power system that will generate approximately 525 kilowatts of clean, renewable solar power at Patriot Place.
- Oct. 4 The Patriots become the first team in NFL history to score a touchdown five different ways in the same game at Miami. The Patriots score a rushing touchdown, a receiving touchdown, have a kickoff returned for a touchdown, block a field goal that is returned for a touchdown and return an interception for a touchdown.
- Oct. 23 Gillette hosts the "Colonial Clash" between the University of Massachusetts and the University of New Hampshire, the first college football game ever to be played at Gillette Stadium.
- Nov. 25 Tom Brady records a perfect quarterback rating after finishing 21-of-27 for 341 yards with four touchdowns and no interceptions in a 45-24 victory at Detroit on Thanksgiving Day. It is the second time in his career that he has finished with a perfect rat-

HISTORICAL TIMELINE: 2010-12

ing (10/21/07 at Miami), making him the third player ever to have more than one game with a perfect rating (min. 20 attempts).



- Dec. 12 New England qualifies for the playoffs for the 18th time in its 51-year history with a 36-7 win at Chicago to mark the 12th playoff appearance in the 17 years that Robert Kraft has owned the franchise.
- Dec. 26 The Patriots clinch the AFC East Championship and the AFC's top seed, including home-field advantage throughout the playoffs with a 34-3 victory at the Buffalo Bills.
- Dec. 28 QB Tom Brady, G Logan Mankins, LB Jerod Mayo, CB Devin McCourty, S Brandon Meriweather and DL Vince Wilfork are selected to the 2011 AFC Pro Bowl team. (WR Wes Welker and LT Matt Light are later added to the roster.)

2011

- Jan. 2 BenJarvus Green-Ellis rushes for 80 yards in the regular-season finale against the Dolphins to give him 1,008 yards on the season. He becomes the 11th New England player to record a 1,000-yard rushing season and the first since Corey Dillon in 2004.
- Jan. 2 New England head coach Bill Belichick guides the Patriots to an NFL-best 14-2 after a 38-7 win over

Miami. Belichick becomes the first head coach ever to win at least 14 regular-season games in four separate seasons





- Feb. 3 The Patriots offensive line is named the 2010 Madden Most Valuable Protectors.
- Feb. 6 Tom Brady is named the Associated Press NFL Most Valuable Player for the second time in his career. He is the first ever unanimous selection.
- March 27 Jon Morris selected to the Patriots Hall of Fame by 10-person senior selection committee.

May 16 Drew Bledsoe is elected to the Patriots Hall of Fame in voting by fans on Patriots.com.



- July 25 Robert Kraft and
 Colts C Jeff Saturday share a now-iconic moment
 during a news conference announcing the end of
 the four-and-a-half-month lockout. Kraft was recognized by the players and owners as critical in
 getting the deal done.
- Aug. 11 The Patriots dedicate the 2011 season to the late Myra Kraft and debut "MHK" patches on player jerseys and coaching apparel to be worn throughout the season in her honor.
- Dec. 18 With a win at Denver, the Patriots clinch a playoff

birth for the 13th time in the 18 seasons since Robert Kraft purchased the team in 1994.



Dec. 27 Eight Patriots are selected to the Pro Bowl: Tom Brady, Andre Carter, Rob Gronkowski, Logan Mankins, Matthew Slater, Brian Waters, Wes Welker and Vince Wilfork

- Jan. 14 The Patriots set single-game playoff franchise records for points (45) and yards (509) at home in a 45-10 AFC Divisional round win over Denver.
- Jan. 22 New England advanced to its seventh Super Bowl (sixth of the Kraft era) as a last-minute Ravens field goal attempt sails wide left and the Patriots hang on for a 23-20 victory.
- Feb. 5 The Patriots fell behind to the Giants early and battled back to claim a 17-9 second-half lead. But the N.Y. Giants engineered an 88-yard touchdown drive late in the fourth quarter to defeat the Patriots, 21-17, in Super Bowl XLVI.
- May 7 Veteran T Matt Light formally announces his retirement in a press conference at the Hall at Patriot Place presented by Raytheon after a stellar 11-year NFL career. Chairman and CEO Robert Kraft and head coach Bill Belichick shared their memories in front of a packed house that included fans, media, family members as well as the entire offensive line.
- June 4 Troy Brown is elected to the Patriots Hall of Fame in voting by fans on Patriots.com.
 - July 20 Longtime Patriots radio color analyst Gino Cappelletti announces his retirement from the broadcast booth. Former Patriots QB Scott Zolak replaces him in the booth.
- Oct. 9 Veteran RB Kevin Faulk formally announces his retirement in a press conference at the Hall at Patriot Place presented by Raytheon. Faulk, a

HISTORICAL TIMELINE: 2012-14

1999 second-round pick (46th overall) out of LSU, ended his career as the Patriots all-time leading return specialist, totaling 5,041 combined return yards (4,098 kick return yards and 943 punt return yards). Faulk ranks fifth in Patriots history in rushing yards (3,607), fifth in receptions (431), 12th in pass receiving yards (3,701) and sixth in total punt return yards (943).

- Oct. 28 The Patriots play their second game on foreign soil as part of the NFL's International Series in front of 84,000 fans at London's historic Wembley Stadium. The Patriots defeat the St. Louis Rams, 45-7.
- Dec. 2 Patriots defeat the Dolphins to clinch their 15th division crown in franchise history, marking the second earliest the team has wrapped up the division title (Nov. 25, 2007).
- Dec. 10 With a 42-14 win over the Houston Texans on Monday Night Football, the



Patriots reached at least 10 regular season wins for the 10th consecutive season. San Francisco (16) is the only other team to accomplish that feat.

- Dec. 27 Seven Patriots are selected to the Pro Bowl: Tom Brady, Rob Gronkowski, Logan Mankins, Jerod Mayo, Matthew Slater, Wes Welker and Vince Wilfork.
- Dec. 30 During a pregame ceremony to honor Gil Santos and Gino Cappelletti, Patriots Chairman and CEO Robert Kraft announced that Santos, the legendary Voice of the New England Patriots, would be a 2013 inductee into the Patriots Hall of Fame. Santos becomes just the second non-player to earn the honor as a contributor for his off-field contributions to the team. The Patriots went on to defeat the Dolphins, 28-0 and clinch the No. 2 seed in the AFC.

2013

- Jan. 20 The Patriots fall to the Ravens, 28-13, in the AFC Championship game, marking only the second time in team history the club has dropped a conference championship game.
- May 21 Tedy Bruschi is elected to the Patriots Hall of Fame in voting by fans on Patriots.com.
- Nov. 24 The Patriots came back from a 24-point deficit to defeat the Denver Broncos, 34-31, in overtime, marking the largest comeback win in team history. New England trailed 24-0 at halftime.
- Dec. 22 The New England Patriots put on a performance worthy of a division champion as they breezed to a 41-7 victory over the defending Super Bowl Champion Baltimore Ravens. The Patriots (11-4) were assured of their fifth straight AFC East title before the game started when Miami lost at Buffalo. New England qualified for the playoffs 21 times in its history and 15 times under owner Robert Kraft. It marks the 11th division crown for Bill Belichick, tied with Don Shula for the most division titles since the

1970 merger. Tom Brady has now led the Patriots to 11 division titles, more than any other starting quarterback in NFL history.

Dec. 27 Four Patriots are selected to the Pro Bowl: Tom Brady, Logan Mankins, Matthew Slater and Aqib Talib. Stephen Gostkowski would also be added later.

- Jan. 11 The Patriots defeat the Indianapolis Colts, 43-22, in a Divisional Playoff at Gillette Stadium, notching 40 points in a Divisional Round game for the third straight year. RB LeGarrette Blount tied a team playoff record with 166 rushing yards and set a franchise record with four touchdowns (regular season or playoffs).
 - Jan.19 The Patriots lose the AFC Championship Game in Denver, 26-16, marking the team's third straight appearance in the conference title game and its second consecutive defeat.
- May 19 Ty Law is elected to the Patriots Hall of Fame by fan voting on Patriots.com.
- Oct. 5 Tom Brady becomes the sixth quarterback in NFL history to reach 50,000 passing yards in a win vs. Cincinnati.
- Nov. 2 WR Julian Edelman set a franchise record with his fourth career punt return touchdown when he returned a punt 84 yards for a touchdown in a win vs. Denver. Tom Brady passes John Elway into fifth place on the NFL's all-time passing yards list.
- Nov. 16 RB Jonas Gray amasses 201 yards rushing on 37 attempts and four rushing touchdowns in a win at Indianapolis. Gray set a new team record with four rushing touchdowns and tied the team record for most overall touchdowns in a single game. He became the first Patriots player to rush for 100 yards in each half of a game, the first player in NFL history to score his first four career rushing touchdowns in a game since 1921 and tied a single-game NFL record with 15 rushing first downs.
- Dec. 14 The Patriots clinch an AFC East record sixth consecutive division title and qualify for the playoffs for the 22nd time in team history in the win vs. Miami. It is the 16th time in 22 seasons under Robert Kraft ownership that New England has qualified for the playoffs. Bill Belichick passes Don Shula with his 12th division championship, most for a head coach since the 1970 merger.
- Dec. 21 The victory at N.Y. Jets is the 250th under Robert Kraft in 368 games, tying George Halas for the fastest an owner has reached 250 wins.
- Dec. 23 Seven Patriots are selected to the Pro Bowl: Tom Brady, Julian Edelman, Stephen Gostkowski, Rob Gronkowski, Devin McCourty, Darrelle Revis and Matthew Slater.
- Dec. 28 New England finished the 2014 regular season with a 12-4 record and the top seed in the AFC playoffs. The Patriots have earned the number one seed five times (2014, 2011, 2010, 2007, and 2003). New England's 12 wins mark the ninth time in franchise history that the Patriots have recorded 12 or more victories in the regular season, and it is the ninth

HISTORICAL TIMELINE: 2015-16

time in the last 12 years that the Patriots have had at least 12 regular-season wins. The Patriots have had at least 12 wins in five straight seasons dating back to 2010. The Patriots finished with a 12-4 regular season record for the third straight year.

2015

- Jan. 10 The Patriots defeat Baltimore, 35-31, in an AFC Divisional Playoff after twice facing 14-point deficits in the game (14-0 and 28-14), becoming the first team in NFL postseason history to achieve the feat. The 14-point comeback was the largest in the team's postseason history, topping the 11-point comeback in a 24-21 win at San Diego on Jan. 14, 2007. Bill Belichick passed Tom Landry for most playoff wins with 20 and Tom Brady set a new playoff record with his 46th career postseason touchdown pass.
- Jan. 18 The Patriots capture their record-tying eighth Super Bowl berth in franchise history with a 45-7 win over Indianapolis in the AFC Championship Game at Gillette Stadium. The

seven Super Bowl appearances since Robert Kraft purchased the team in 1994 are most in the NFL over that span and Kraft is the first owner to have his team in seven Super Bowls.



Feb. 1 The New England Patriots win their fourth Super
Bowl in franchise history
in a dramatic. 28-24 vic-

tory over the Seattle Seahawks in Super Bowl XLIX in Glendale, Ariz. Bill Belichick matches Chuck Knoll with his fourth Super Bowl victory and Tom Brady ties Joe Montana and Terry Bradshaw for most Super Bowl wins. Brady also matches Montana with his third Super Bowl MVP award while completing a Super Bowl record 37 passes while leading his team back from a 10-point deficit in the fourth quarter, the greatest fourth-quarter comeback in Super Bowl history. He threw at least three touchdown passes in all three playoff games and now owns the NFL record for touchdown passes in the postseason (53) and the Super Bowl (13). Undrafted rookie CB Malcolm Butler intercepted a Seahawks pass at the Patriots goal line with 20 seconds remaining to seal the victory for New England.



- Feb. 4 More than a million fans line the streets of Boston as the Patriots take part in a rolling rally through the city.
- April 2 Houston Antwine is selected to the Patriots Hall of Fame by a 10-person senior selection committee.
- May 26 Willie McGinest is elected to the Patriots Hall of Fame by fan voting on Patriots.com.
- Sept. 27 Tom Brady becomes the fourth NFL player to reach 400 career touchdowns on a 1-yard touchdown pass to WR Danny Amendola in the second quarter of a 51-17 win over the Jacksonville Jaguars.
- Nov. 15 Stephen Gostkowski sets a new team record for most field goals with two conversions in a game at the N.Y. Giants to surpass Adam Vinatieri's previous mark of 263. Gostkowski's 31-yard field goal in the second quarter ties Vinatieri and then his 54-yard game-winning field goal gives him the team record.
- Nov. 15 The Patriots set a new NFL record by scoring in 32 consecutive quarters on Tom Brady's 1-yard touchdown pass to TE Scott Chandler in the first quarter of the win over the Giants. The streak will halt at 38 straight scoring quarters.
- Nov. 23 The Patriots become the fourth defending Super Bowl champion to start a season 10-0, joining Green Bay (2011 – 13-0), Denver (1998 – 13-0) and San Francisco (1990 – 10-0), with a win over Buffalo. It also marks the second time New England has started a season 10-0 (2007, 16-0).
- Dec. 13 Rob Gronkowski eclipses 1,000 yards receiving and 10-plus touchdowns for the third time in his career in the win over Houston, becoming the only tight end in NFL history with three 1,000-yard and double-digit TD seasons.
- Dec. 20 With a win at home over Tennessee, the Patriots have now won the AFC East for seven consecutive seasons, joining the Los Angeles Rams (1973-79) as the only teams to win seven consecutive division titles.

- Jan. 16 New England defeats Kansas City at Gillette Stadium in an AFC Divisional Playoff to advance to the AFC Championship Game for the fifth straight season. The Patriots join Oakland (1973-77) as the only other team to reach five consecutive conference title games.
- May 18 Kevin Faulk is elected to the Patriots Hall of Fame by fan voting on Patriots.com.
- Oct. 30 Rob Gronkowski passes Stanley Morgan to become the Patriots all-time leader in touchdowns scored with his 53-yard second quarter score in the 41-25 win at Buffalo for his 69th touchdown overall and 68th touchdown receiving.
- Nov. 27 Tom Brady becomes just the fifth quarterback in NFL history to reach 60,000 passing yards on an 18-yard second quarter completion to Julian Edelman in the Patriots 22-17 victory over the New York Jets.
- Dec. 3 The Kraft family welcomes the members of the 2001 Super Bowl XXXVI championship-winning

HISTORICAL TIMELINE: 2016-18

team in a weekend-long special celebration of the 15-year anniversary of the organization's first league title.

- Dec. 4 Tom Brady becomes the NFL's all-time winningest quarterback (regular season and postseason) with his 201st victory in a 26-10 win over the Los Angeles Rams at Gillette Stadium.
- Dec. 18 The Patriots clinch their eighth straight AFC East division title with a 16-3 win at Denver, surpassing the Los Angeles Rams seven straight from 1973-1979 as the NFL record for consecutive division titles.

2017

- Jan. 1 With a 35-14 win over the Miami Dolphins the Patriots join the San Francisco 49ers (3 times) as the only NFL team with two 8-0 undefeated road seasons (2007.2016).
- Jan. 14 The Patriots advance to their NFL-record sixth straight AFC Championship game with their 34-16 Divisional Playoff victory over the Houston Texans, setting a new mark for consecutive championship game appearances by a team.
- Jan. 22 The Patriots advance to their NFL-record ninth Super Bowl overall and eighth appearance under the ownership of Robert Kraft with a 36-17 victory over the Pittsburgh Steelers in
 - the AFC Championship game at Gillette Stadium. Head coach Bill Belichick captures his seventh conference championship, the most by a head coach in the Super Bowl



Feb. 5 The Patriots complete the biggest comeback in Super Bowl history

with their 34-28 overtime victory over the Atlanta Falcons in Super Bowl LI in Houston, Texas. Down 25 points with less than nine minutes to play in the third quarter, the Patriots rallied to score 31 unanswered points on five of their final six offensive drives to claim the victory. The organization's fifth Super Bowl title is tied for second-most in league history, while Bill Belichick becomes the first head coach to win five Super Bowl titles. Tom Brady surpasses Joe Montana as the only player with four Super Bowl MVP awards and sets three



Super Bowl records with most passes in a game (62), most completions (43) and most passing yards (466). Brady also becomes the only quarterback in NFL history to win five Super Bowls and ties Hall of Fame defensive lineman Charles Haley as the only players to play on five Super Bowl-winning teams.

- Feb. 7 More than one million fans line the streets of Boston as the Patriots enjoy their fifth rolling rally through the city to celebrate their fifth Super Bowl title.
- May 22 Raymond Clayborn is elected to the Patriots Hall of Fame by fan voting on Patriots.com.
- Sept. 17 Tom Brady throws for 447 yards and three touchdowns in a Week 2 win over the New Orleans Saints, earning his 28th Player of the Week honor for his efforts, which surpassed Peyton Manning for the most such awards all time.
- Oct. 1 With a 43-yard reception in the second quarter vs. Carolina, Rob Gronkowski surpasses Wes Welker for the most receiving yards from Tom Brady with 6.338 yards in his career.
- Oct. 15 With a 24-17 victory over the New York Jets, Tom Brady surpassed Peyton Manning and Brett Favre (186) for the most regular season wins by a starting quarterback in NFL history with his 187th victory.
- Nov. 12 With a 41-16 victory over the Denver Broncos at Sports Authority Field, Tom Brady earns his 86th career road victory, breaking a tie with Peyton Manning for the most such wins by a quarterback in NFL history.
- Nov. 12 The Patriots play in their third game on foreign soil as part of the NFL's International Series in front of 77,000 fans at Mexico City's historic Estadio Azteca. The Patriots improve to 3-0 on internatonal soil with a 33-8 win over the Oakland Raiders.
- Nov. 12 With a 33-8 victory over the Oakland Raiders in Mexico City, Bill Belichick earns his 27tst career victory as a head coach and passes Tom Landry for sole possession of third place all-time, trailing only George Halas and Don Shula.
- Nov. 12 Stephen Gostkowski sets a new franchise record with a 62-yard field goal at the end of the second quarter of the victory over the Oakland Raiders in Mexico City.
- Dec. 31 The Patriots defeat the New York Jets 26-6 in the season finale and earn the top seed in the AFC playoffs for the seventh time in franchise history, extending their NFL record of most top seeds earned since the current playoff format was instituted in 1990.

- Jan. 13 The Patriots defeated the Tennessee Titans 35-14 in the Divisional round to set a new NFL record of seven straight seasons of playoff advancement, surpassing the Dallas Cowboys previous record of six (1991-96).
- Jan. 21 Down 10 points in the fourth quarter, Tom Brady led two fourth quarter scoring drives - both capped by touchdown receptions from Danny Amendola - to

HISTORICAL TIMELINE: **2018-19**

give the Patriots a 24-20 victory in the AFC Championship game over the Jacksonville Jaguars.

2018 (CONT.)

The win clinched the organization's NFL-record 10th Super Bowl berth and the ninth appearance since Robert Kraft purchased the team in 1994.

- Feb. 3 Tom Brady is named the Associated Press NFL Most Valuable Player for the third time in his career.
- Feb. 4 The Patriots make their NFL-record 10th Super Bowl appearance and the ninth under Robert Kraft's ownership but ultimately fall to the Philadelphia Eagles 41-33 in Super Bowl LII. The team set several Super Bowl records amidst a prolific offensive performance. The 613 yards of overall offense are the most in Super Bowl history, while Tom Brady's 505 yards passing set a new Super Bowl record, surpassing his record-setting 466yard performance the year before in Super Bowl LI vs. Atlanta. The Patriots also become the first team in Super Bowl history to have three receivers with 100-plus yards when Danny Amendola (152), Chris Hogan (128) and Rob Gronkowski (116) all surpass the century mark.
- May 16 Matt Light is elected to the Patriots Hall of Fame by fan voting on Patriots.com.
- Sept. 30 Robert Kraft won his 300th game overall as owner of the New England Patriots vs. Miami. Mr. Kraft reached the milestone in his 25th NFL season and in his 432nd game, the fastest an owner has reached the milestone. Al Davis of Oakland accomplished the feat in 495 games (31 seasons) while Pat Bowlen of Denver reached 300 career wins in 501 games (30 seasons).
- Oct. 14 The Patriots victory over Kansas City was their 218th win since 2000. New England moved past the San Francisco 49ers (217 wins 1980s-90s) for the most regular-season wins over two consecutive decades.
- Nov. 25 The Patriots win at the N.Y. Jets put the team at 8-3 and secured a record of .500 or better for the 18th straight season, behind only Dallas, who had 21 straight seasons at .500 or better.
- Dec. 2 The win vs. Minnesota moved the team to 9-3 and guaranteed a plus-.500 record for an 18th consecutive season, the most consecutive winning seasons since the 1970 merger.
- Dec. 23 A win over the Buffalo Bills secured a Patriots playoff berth for an NFL-record 10th consecutive season and extended their NFL record with a 10th straight division title. New England joined the Atlanta Braves (14) as the only franchise from the NFL, NBA, NFL or NHL to win at least 10 consecutive division championships. The victory was also the team's 10th of the season, tying San Francisco (1983-98) for most consecutive seasons with at least 10 wins with 16.

2019

- Jan. 13 New England captured a 41-28 AFC Divisional Playoff vicotry over the Los Angeles Chargers, extending NFL records by advancing in the postseason for the eight consecutive season and qualifying for an eight straight conference championship game. The Patriots also tied an NFL record by winning their 16th Divisional Playoff game and set a new NFL record with their 127th overall win in a decade.
- Jan. 20 The Patriots defeat Kansas City, 37-31, in overtime to advance to an NFL -record 11th Super Bowl (10th under Robert Kraft) and joined Miami (3) and Buffalo (4) as the only NFL teams to reach three consecutive Super Bowls. The victory also marked the franchise's 36th postseason win, tying Pittsburgh for most playoff wins all-time.
- Feb. 3 In a rematch of Super Bowl XXXVI 17 years to the day, the Patriots defeat the Rams, 13-3, to capture the club's sixth Super Bowl, tying Pittsburgh for most Super Bowls in NFL history. The Patriots also won their 37th playoff game, moving past the Steelers for most postseason wins in NFL history. Bill Belichick joined George Halas and Curly Lambeau as the only NFL coaches to win six NFL championships and Tom Brady broke a tie with Charles

Haley as the only player to play on six Super Bowl-winning teams. He also passed Adam Vinatieri with his 237th vicotry overall, the most in NFL history. Julian Edelman notch-



es 10 receptions for 141 yards and becomes the first wide receiver since Santonio Holmes (Super Bowl XLIII) to win the Super Bowl's Most Valuable Player Award.

- April 4 Leon Gray is selected to the Patriots Hall of Fame by a 10-person senior selection committee.
- May 6 Rodney Harrison is elected to the Patriots Hall of Fame by fan voting on Patriots.com.

RON BURTON **COMMNITY SERVICE AWARD**

n 2003, Patriots owner Robert Kraft established the annual New England Patriots Ron Burton Community Service Award. The honor recognizes the Patriots player who most embodies the qualities of Burton, who was the first player drafted by the team in 1960 and was known for his commitment to the community and helping others. The award is given annually at the New England Patriots Charitable Foundation Kickoff Gala, and the recipient is honored on a permanent trophy that resides in the Patriots locker room.

RON BURTON AWARD WINNERS

2003	Joe Andruzzi
2004	Troy Brown
2005	Matt Light
2006	Jarvis Green
2007	Ty Warren
2008	Larry Izzo
2009	Kevin Faulk
2010	Vince Wilfork

2011	Jerod Mayo
2012	Zoltan Mesko
2013	Matthew Slater
2014	Devin McCourty
2015	Nate Solder
2016	Rob Gronkowski
2017	Jordan Richards
018	Joe Cardona



Robert Kraft presents Joe Cardona with the 2018 Ron Burton Community Service Award at the New England Patriots Charitable Foundation Kickoff Gala.

PATRIOTS HOME FIELD

Regular Season Records Only



1960 Boston University Field 3-4-0 5-9-4 1961 Boston University Field 4-2-1 9-4 1962 Harvard Stadium 1-0-0 9-4 1963 B.C. Alumi Stadium 1-0-0 9-4 1964 Fenway Park 4-1-1 7-6- 1964 Fenway Park 4-1-1 7-6- 1965 Fenway Park 1-4-2 4-8- 1966 Fenway Park 4-2-1 8-4- 1967 B.C. Alumi Stadium 1-0-0 Fenway Park 4-4-0 3-10- 1968* Legion Field, Birmingham 0-10 Fenway Park 2-4-0 4-10-4 1969 B.C. Alumi Stadium 2-5-0 4-10-4 1970 Harvard Stadium 2-5-0 4-10-4 1971 Schaefer Stadium 5-2-0 6-8-8 1972 Schaefer Stadium 3-4-0 7-7-4 1973 Schaefer Stadium 3-4-0 7-7-4 1975 Schaefer Stadium 6-1-0 11-3-4	V	Hama Bald	Home	Overali
1961 Boston University Field 4-2-1 9-4 1962 Harvard Stadium 1-0-0 9-4 1963 B.C. Alumni Stadium 1-0-0 Fenway Park 4-1-1 7-6- 1964 Fenway Park 4-1-1 7-6- 1965 Fenway Park 1-0-0 19-6- 19-6- 1965 Fenway Park 4-2-1 8-4- 19-6- 1966 Fenway Park 4-2-1 8-4- 19-6- 19-6- 19-6- 19-6- 19-6- 19-6- 19-6- 19-6- 19-6- 19-6- 19-6- 19-6- 19-6- 19-6- 19-7- 19-7- 19-7- 19-7- 19-7- 19-8- 19-9-	Year	Home Field	Record	Record
1962	1960	Boston University Field	3-4-0	5-9-0
1963 B.C. Alumni Stadium		Boston University Field	4-2-1	9-4-1
1963 B.C. Alumni Stadium	1962	Harvard Stadium	1-0-0	0.44
B.C. Alumni Stadium	40.00	Boston University Field	5-1-0	9-4-1
B.C. Alumni Stadium	1963	B.C. Alumni Stadium	1-0-0	7.04
B.C. Alumni Stadium	4004	Fenway Park	4-1-1	/-6-1
1965 Fenway Park. 1.4-2. 4-8-1 1966 Fenway Park. 4-2-1 8-4-1 1967 B.C. Alumni Stadium. 1.0-0 Fenway Park. 1.4-0 3-10-1 1968* Legion Field, Birmingham. 0-1-0 1969 B.C. Alumni Stadium. 2-5-0 4-10-1 1970 Harvard Stadium. 1-6-0 2-12-2 1971 Schaefer Stadium. 5-2-0 6-8-3 1972 Schaefer Stadium. 2-5-0 3-11-1 1973 Schaefer Stadium. 3-4-0 7-7-4 1974 Schaefer Stadium. 3-4-0 7-7-4 1975 Schaefer Stadium. 6-1-0 11-3-1 1976 Schaefer Stadium. 6-1-0 9-5-1 1978 Schaefer Stadium. 6-1-0 9-7-1 1979 Schaefer Stadium. 6-2-0 9-7-1 1980 Schaefer Stadium. 6-2-0 9-7-1 1980 Schaefer Stadium. 3-1-0 5-4-4 1981	1964	Fenway Park	3-2-1	10-3-1
1966 Fenway Park. 4-2-1. 8-4-1 1967 B.C. Alumin Stadium. 1-0-0. 3-10-10 Fenway Park. 1-4-0. 3-10-10 Fenway Park. 2-4-0. 4-10-1 1969 B.C. Alumni Stadium. 2-5-0. 4-10-1 1970 Harvard Stadium. 1-6-0. 2-12-1 1971 Schaefer Stadium. 2-5-0. 3-11-1 1973 Schaefer Stadium. 2-5-0. 3-11-1 1973 Schaefer Stadium. 3-4-0. 7-7-1 1975 Schaefer Stadium. 2-5-0. 3-11-1 1976 Schaefer Stadium. 2-5-0. 3-11-1 1976 Schaefer Stadium. 6-1-0. 9-5-1 1978 Schaefer Stadium. 6-1-0. 9-5-1 1978 Schaefer Stadium. 6-2-0. 11-5-1 1979 Schaefer Stadium. 6-2-0. 10-6-1 1981 Schaefer Stadium. 3-1-0. 8-8-1 1982 Schaefer Stadium. 3-1-0. 8-8-1		B.C. Alumni Stadium	1-0-0	
Fenway Park.		Fenway Park	1-4-2	4-8-2
Fenway Park.		Fenway Park	4-2-1	8-4-2
Fenway Park.	1967	B.C. Alumni Stadium	1-0-0	
Fenway Park. 2.4-0. 4-10-1 1969 B.C. Alumni Stadium. 2-5-0. 6-8-1 1971 Schaefer Stadium 5-2-0. 6-8-1 1972 Schaefer Stadium 3-4-0. 5-9-1 1973 Schaefer Stadium 3-4-0. 5-9-1 1974 Schaefer Stadium 3-4-0. 5-9-1 1975 Schaefer Stadium 3-4-0. 3-11-1 1976 Schaefer Stadium 3-4-0. 3-11-1 1976 Schaefer Stadium 6-1-0. 11-3-1 1977 Schaefer Stadium 6-1-0. 11-3-1 1977 Schaefer Stadium 5-3-0. 11-5-1 1979 Schaefer Stadium 6-2-0. 9-7-1 1980 Schaefer Stadium 6-2-0. 9-7-1 1980 Schaefer Stadium 6-2-0. 10-6-1 1981 Schaefer Stadium 3-3-0. 1-5-4-1 1982 Schaefer Stadium 3-1-0. 5-4-1 1983 Sullivan Stadium 5-3-0. 8-8-4 1984 Sullivan Stadium 5-3-0. 8-8-1 1985 Sullivan Stadium 5-3-0. 9-7-1 1985 Sullivan Stadium 3-5-0. 8-7-1 1985 Sullivan Stadium 3-5-0. 8-7-1 1987 Sullivan Stadium 3-5-0. 5-11-1 1990 Foxboro Stadium 3-5-0. 5-11-1 1990 Foxboro Stadium 3-5-0. 5-11-1 1991 Foxboro Stadium 3-5-0. 5-11-1 1992 Foxboro Stadium 3-5-0. 5-11-1 1993 Foxboro Stadium 3-5-0. 5-11-1 1994 Foxboro Stadium 3-5-0. 5-11-1 1995 Foxboro Stadium 3-5-0. 5-11-1 1996 Foxboro Stadium 3-5-0. 5-11-1 1997 Foxboro Stadium 3-5-0. 5-11-1 1998 Foxboro Stadium 3-5-0. 5-11-1 1999 Foxboro Stadium 3-5-0. 5-11-1 1990 Foxboro Stadium 3-5-0. 5-11-1 1991 Foxboro Stadium 3-5-0. 5-11-1 1992 Foxboro Stadium 3-5-0. 5-11-1 1993 Foxboro Stadium 3-5-0. 5-11-1 1994 Foxboro Stadium 3-5-0. 5-11-1 1995 Foxboro Stadium 3-5-0. 5-11-1 1996 Foxboro Stadium 3-5-0. 5-11-1 1997 Foxboro Stadium 3-5-0. 5-11-1 1998 Foxboro Stadium 3-5-0. 5-11-1 1999 Foxboro Stadium 3-5-0. 5-11-1 1990 Foxboro Stadium 3-5-0. 5-11-1 1990 Foxboro Stadium 3-5-0. 5-11-1 1990 Foxboro Stadium 3-5-0. 5-11-1 1990 Foxboro Stadium 3-5-0. 5-11-1 1990 Foxboro Stadium 3-5-0. 5-11-1 1990 Foxboro Stadium 3-5-0. 5-11-1 1990 Foxboro Stadium 3-5-0. 5-11-1 1990 Foxboro Stadium 3-5-0. 5-11-1 1990 Foxboro Stadium 3-5-0. 5-11-1 1990 Foxboro Stadium 3-5-0. 5-11-1 1990 Foxboro Stadium 3-5-0. 5-11-1 1990 Foxboro Stadium 3-5-0. 5-11-1 1990 Foxboro Stadium 3-5-0. 5-11-1 1990 Foxboro Stadium 3-5-0. 5-11-1 1990 Foxboro Stadium 3-5-0. 5-11-1 1990 Foxbor		Fenway Park	1-4-()	3-10-1
Fenway Park. 2.4-0. 4-10-1 1969 B.C. Alumni Stadium. 2-5-0. 6-8-1 1971 Schaefer Stadium 5-2-0. 6-8-1 1972 Schaefer Stadium 3-4-0. 5-9-1 1973 Schaefer Stadium 3-4-0. 5-9-1 1974 Schaefer Stadium 3-4-0. 5-9-1 1975 Schaefer Stadium 3-4-0. 3-11-1 1976 Schaefer Stadium 3-4-0. 3-11-1 1976 Schaefer Stadium 6-1-0. 11-3-1 1977 Schaefer Stadium 6-1-0. 11-3-1 1977 Schaefer Stadium 5-3-0. 11-5-1 1979 Schaefer Stadium 6-2-0. 9-7-1 1980 Schaefer Stadium 6-2-0. 9-7-1 1980 Schaefer Stadium 6-2-0. 10-6-1 1981 Schaefer Stadium 3-3-0. 1-5-4-1 1982 Schaefer Stadium 3-1-0. 5-4-1 1983 Sullivan Stadium 5-3-0. 8-8-4 1984 Sullivan Stadium 5-3-0. 8-8-1 1985 Sullivan Stadium 5-3-0. 9-7-1 1985 Sullivan Stadium 3-5-0. 8-7-1 1985 Sullivan Stadium 3-5-0. 8-7-1 1987 Sullivan Stadium 3-5-0. 5-11-1 1990 Foxboro Stadium 3-5-0. 5-11-1 1990 Foxboro Stadium 3-5-0. 5-11-1 1991 Foxboro Stadium 3-5-0. 5-11-1 1992 Foxboro Stadium 3-5-0. 5-11-1 1993 Foxboro Stadium 3-5-0. 5-11-1 1994 Foxboro Stadium 3-5-0. 5-11-1 1995 Foxboro Stadium 3-5-0. 5-11-1 1996 Foxboro Stadium 3-5-0. 5-11-1 1997 Foxboro Stadium 3-5-0. 5-11-1 1998 Foxboro Stadium 3-5-0. 5-11-1 1999 Foxboro Stadium 3-5-0. 5-11-1 1990 Foxboro Stadium 3-5-0. 5-11-1 1991 Foxboro Stadium 3-5-0. 5-11-1 1992 Foxboro Stadium 3-5-0. 5-11-1 1993 Foxboro Stadium 3-5-0. 5-11-1 1994 Foxboro Stadium 3-5-0. 5-11-1 1995 Foxboro Stadium 3-5-0. 5-11-1 1996 Foxboro Stadium 3-5-0. 5-11-1 1997 Foxboro Stadium 3-5-0. 5-11-1 1998 Foxboro Stadium 3-5-0. 5-11-1 1999 Foxboro Stadium 3-5-0. 5-11-1 1990 Foxboro Stadium 3-5-0. 5-11-1 1990 Foxboro Stadium 3-5-0. 5-11-1 1990 Foxboro Stadium 3-5-0. 5-11-1 1990 Foxboro Stadium 3-5-0. 5-11-1 1990 Foxboro Stadium 3-5-0. 5-11-1 1990 Foxboro Stadium 3-5-0. 5-11-1 1990 Foxboro Stadium 3-5-0. 5-11-1 1990 Foxboro Stadium 3-5-0. 5-11-1 1990 Foxboro Stadium 3-5-0. 5-11-1 1990 Foxboro Stadium 3-5-0. 5-11-1 1990 Foxboro Stadium 3-5-0. 5-11-1 1990 Foxboro Stadium 3-5-0. 5-11-1 1990 Foxboro Stadium 3-5-0. 5-11-1 1990 Foxboro Stadium 3-5-0. 5-11-1 1990 Foxboro Stadium 3-5-0. 5-11-1 1990 Foxbor	1968*	Legion Field, Birminghar	n 0-1-0	
1970 Harvard Stadium 1-6-0 2-12-1 1971 Schaefer Stadium 2-5-0 3-11-1 1972 Schaefer Stadium 3-4-0 5-9-4 1973 Schaefer Stadium 3-4-0 7-7-4 1975 Schaefer Stadium 2-5-0 3-11-1 1976 Schaefer Stadium 6-1-0 11-3-1 1977 Schaefer Stadium 6-1-0 9-7-1 1978 Schaefer Stadium 5-3-0 11-5-1 1979 Schaefer Stadium 6-2-0 9-7-1 1980 Schaefer Stadium 2-6-0 2-14-1 1981 Schaefer Stadium 3-1-0 11-5-1 1982 Schaefer Stadium 3-1-0 8-8-1 1982 Schaefer Stadium 5-3-0 8-8-1 1982 Sullivan Stadium 5-3-0 8-8-1 1982 Sullivan Stadium 5-3-0 8-8-1 1985 Sullivan Stadium 5-3-0 8-7-1 1985 Sullivan Stadium 7-1-0 9-		Fenway Park	2-4-0	4-10-0
1970 Harvard Stadium 1-6-0 2-12-1 1971 Schaefer Stadium 2-5-0 3-11-1 1972 Schaefer Stadium 3-4-0 5-9-4 1973 Schaefer Stadium 3-4-0 7-7-4 1975 Schaefer Stadium 2-5-0 3-11-1 1976 Schaefer Stadium 6-1-0 11-3-1 1977 Schaefer Stadium 6-1-0 9-7-1 1978 Schaefer Stadium 5-3-0 11-5-1 1979 Schaefer Stadium 6-2-0 9-7-1 1980 Schaefer Stadium 2-6-0 2-14-1 1981 Schaefer Stadium 3-1-0 11-5-1 1982 Schaefer Stadium 3-1-0 8-8-1 1982 Schaefer Stadium 5-3-0 8-8-1 1982 Sullivan Stadium 5-3-0 8-8-1 1982 Sullivan Stadium 5-3-0 8-8-1 1985 Sullivan Stadium 5-3-0 8-7-1 1985 Sullivan Stadium 7-1-0 9-		B.C. Alumni Stadium	2-5-0	4-10-0
1972 Schaefer Stadium 2.5-0 3.11-1 1973 Schaefer Stadium 3.4-0 5.9-4 1974 Schaefer Stadium 2.5-0 3.11-1 1975 Schaefer Stadium 6.1-0 11-3-1 1977 Schaefer Stadium 6.1-0 9.5-1 1978 Schaefer Stadium 5.3-0 11-5-1 1979 Schaefer Stadium 6.2-0 9.7-7 1980 Schaefer Stadium 6.2-0 10-6-1 1981 Schaefer Stadium 3.1-0 5.4-4 1982 Schaefer Stadium 5.3-0 8.8-4 1982 Schaefer Stadium 5.3-0 8.8-4 1982 Sullivan Stadium 5.3-0 8.8-4 1984 Sullivan Stadium 5.3-0 8.8-4 1985 Sullivan Stadium 7.1-0 11-5-6 1987 Sullivan Stadium 7.1-0 11-5-1 1987 Sullivan Stadium 7.1-0 9.7-4 1988 Sullivan Stadium 7.1-0 9		Harvard Stadium	1-6-0	2-12-0
1973 Schaefer Stadium 3.4-0 5-9-1 1974 Schaefer Stadium 3.4-0 .7-7-4 1975 Schaefer Stadium 6-1-0 .11-3-1 1976 Schaefer Stadium 6-1-0 .11-3-1 1977 Schaefer Stadium 5-3-0 .11-5-1 1979 Schaefer Stadium 6-2-0 .97-1 1980 Schaefer Stadium 6-2-0 .97-1 1981 Schaefer Stadium 2-6-0 .21-4 1982 Schaefer Stadium 3-1-0 .5-4-1 1983 Sullivan Stadium .5-3-0 .9-7-1 1984 Sullivan Stadium .7-10 .11-5-1 1985 Sullivan Stadium .7-10 .11-5-1 1987 Sullivan Stadium .7-10 .9-7-1 1988 Sullivan Stadium .7-10 .9-7-1 1989 Sullivan Stadium .3-5-0 .5-11-1 1990 Foxboro Stadium .3-5-0 .5-11-1 1991 Foxboro Stadium .3-5-0		Schaefer Stadium	5-2-0	6-8-0
1974 Schaefer Stadium 3.4-0 7.7-1 1975 Schaefer Stadium 2.5-0 3.1-1 1976 Schaefer Stadium 6-1-0 19-3 1977 Schaefer Stadium 5-3-0 11-5-1 1978 Schaefer Stadium 6-2-0 9.7-4 1980 Schaefer Stadium 6-2-0 10-6-1 1981 Schaefer Stadium 2-6-0 2.14-1 1982 Schaefer Stadium 3-1-0 5-4-1 1983 Sullivan Stadium 5-3-0 8-8-1 1984 Sullivan Stadium 7-1-0 11-5-1 1985 Sullivan Stadium 7-1-0 11-5-1 1987 Sullivan Stadium 7-1-0 9-7-1 1988 Sullivan Stadium 7-1-0 9-7-1 1989 Sullivan Stadium 7-1-0 9-7-1 1980 Sullivan Stadium 7-1-0 9-7-1 1980 Foxboro Stadium 3-5-0 5-11-1 1990 Foxboro Stadium 3-5-0 5-11-		Schaefer Stadium	2-5-0	3-11-0
1976 Schaefer Stadium 6-1-0 11-3-1 1977 Schaefer Stadium 6-1-0 9-5-1 1978 Schaefer Stadium 5-3-0 11-5-1 1979 Schaefer Stadium 6-2-0 9-7-1 1980 Schaefer Stadium 2-6-0 2-14-1 1981 Schaefer Stadium 3-1-0 5-4-1 1982 Schaefer Stadium 3-1-0 8-8-4 1984 Sullivan Stadium 5-3-0 9-7-1 1985 Sullivan Stadium 7-10 11-5-1 1986 Sullivan Stadium 7-3-0 8-7-1 1987 Sullivan Stadium 7-10 11-5-1 1988 Sullivan Stadium 7-10 9-7-4 1988 Sullivan Stadium 3-5-0 5-11-1 1990 Foxboro Stadium 0-8-0 1-15-1 1991 Foxboro Stadium 3-5-0 5-11-1 1992 Foxboro Stadium 1-7-0 2-14-1 1993 Foxboro Stadium 3-5-0 6-10-1	1973	Schaefer Stadium	3-4-0	5-9-0
1976 Schaefer Stadium 6-1-0 11-3-1 1977 Schaefer Stadium 6-1-0 9-5-1 1978 Schaefer Stadium 5-3-0 11-5-1 1979 Schaefer Stadium 6-2-0 9-7-1 1980 Schaefer Stadium 2-6-0 2-14-1 1981 Schaefer Stadium 3-1-0 5-4-1 1982 Schaefer Stadium 3-1-0 8-8-4 1984 Sullivan Stadium 5-3-0 9-7-1 1985 Sullivan Stadium 7-10 11-5-1 1986 Sullivan Stadium 7-3-0 8-7-1 1987 Sullivan Stadium 7-10 11-5-1 1988 Sullivan Stadium 7-10 9-7-4 1988 Sullivan Stadium 3-5-0 5-11-1 1990 Foxboro Stadium 0-8-0 1-15-1 1991 Foxboro Stadium 3-5-0 5-11-1 1992 Foxboro Stadium 1-7-0 2-14-1 1993 Foxboro Stadium 3-5-0 6-10-1	1974	Schaefer Stadium	3-4-0	7-7-0
1976 Schaefer Stadium 6-1-0 11-3-1 1977 Schaefer Stadium 6-1-0 9-5-1 1978 Schaefer Stadium 5-3-0 11-5-1 1979 Schaefer Stadium 6-2-0 9-7-1 1980 Schaefer Stadium 2-6-0 2-14-1 1981 Schaefer Stadium 3-1-0 5-4-1 1982 Schaefer Stadium 3-1-0 8-8-4 1984 Sullivan Stadium 5-3-0 9-7-1 1985 Sullivan Stadium 7-10 11-5-1 1986 Sullivan Stadium 7-3-0 8-7-1 1987 Sullivan Stadium 7-10 11-5-1 1988 Sullivan Stadium 7-10 9-7-4 1988 Sullivan Stadium 3-5-0 5-11-1 1990 Foxboro Stadium 0-8-0 1-15-1 1991 Foxboro Stadium 3-5-0 5-11-1 1992 Foxboro Stadium 1-7-0 2-14-1 1993 Foxboro Stadium 3-5-0 6-10-1	1975	Schaefer Stadium	2-5-0	3-11-0
1979 Schaefer Stadium 6-2-0 10-6-1981 Schaefer Stadium 2-6-0 2-14-1981 Schaefer Stadium 2-6-0 2-14-1982 Schaefer Stadium 3-1-0 5-4-1983 Sullivan Stadium 5-3-0 8-8-1984 Sullivan Stadium 5-3-0 9-7-1985 Sullivan Stadium 7-1-0 11-5-1986 Sullivan Stadium 3-5-0 8-7-1986 Sullivan Stadium 3-5-0 8-7-1988 Sullivan Stadium 3-5-0 8-7-1988 Sullivan Stadium 3-5-0 5-11-1987 Sullivan Stadium 3-5-0 5-11-1990 Foxboro Stadium 0-8-0 1-15-1991 Foxboro Stadium 0-8-0 1-15-1991 Foxboro Stadium 1-7-0 2-14-1992 Foxboro Stadium 1-7-0 2-14-1993 Foxboro Stadium 3-5-0 5-11-1993 Foxboro Stadium 3-5-0 5-11-1993 Foxboro Stadium 3-5-0 3-10-6-1995 Foxboro Stadium 3-5-0 3-10-6-1996 Foxboro Stadium 3-5-0 3-10-6-1997 Foxboro Stadium 3-5-0 3-10-6-1998 Foxboro Stadium 3-5-0 3-10-6-1999 Foxboro Stadium 3-5-0 3-10-6-1999 Foxboro Stadium 3-5-0 3-10-6-1999 Foxboro Stadium 3-5-0 3-10-6-1990 Foxboro Stadium 3-5-0 3-11-1990 F	1976	Schaefer Stadium	6-1-0	11-3-0
1979 Schaefer Stadium 6-2-0 10-6-1981 Schaefer Stadium 2-6-0 2-14-1981 Schaefer Stadium 2-6-0 2-14-1982 Schaefer Stadium 3-1-0 5-4-1983 Sullivan Stadium 5-3-0 8-8-1984 Sullivan Stadium 5-3-0 9-7-1985 Sullivan Stadium 7-1-0 11-5-1986 Sullivan Stadium 3-5-0 8-7-1986 Sullivan Stadium 3-5-0 8-7-1987 Sullivan Stadium 3-5-0 8-7-1988 Sullivan Stadium 3-5-0 5-11-1987 Sullivan Stadium 3-5-0 5-11-1990 Foxboro Stadium 0-8-0 1-15-1991 Foxboro Stadium 0-8-0 1-15-1991 Foxboro Stadium 1-7-0 2-14-1992 Foxboro Stadium 1-7-0 2-14-1993 Foxboro Stadium 3-5-0 5-11-1993 Foxboro Stadium 3-5-0 5-11-1993 Foxboro Stadium 3-5-0 3-10-6-1995 Foxboro Stadium 3-5-0 3-10-6-1996 Foxboro Stadium 3-5-0 3-10-6-1997 Foxboro Stadium 3-5-0 3-10-6-1998 Foxboro Stadium 3-5-0 3-10-6-1999 Foxboro Stadium 3-5-0 3-10-6-1999 Foxboro Stadium 3-5-0 3-10-6-1999 Foxboro Stadium 3-5-0 3-10-6-1990 Foxboro Stadium 3-5-0 3-11-1990 F	1977	Schaefer Stadium	6-1-0	9-5-0
1979 Schaefer Stadium 6-2-0 10-6-1981 Schaefer Stadium 2-6-0 2-14-1981 Schaefer Stadium 2-6-0 2-14-1982 Schaefer Stadium 3-1-0 5-4-1983 Sullivan Stadium 5-3-0 8-8-1984 Sullivan Stadium 5-3-0 9-7-1985 Sullivan Stadium 7-1-0 11-5-1986 Sullivan Stadium 3-5-0 8-7-1986 Sullivan Stadium 3-5-0 8-7-1987 Sullivan Stadium 3-5-0 8-7-1988 Sullivan Stadium 3-5-0 5-11-1987 Sullivan Stadium 3-5-0 5-11-1990 Foxboro Stadium 0-8-0 1-15-1991 Foxboro Stadium 0-8-0 1-15-1991 Foxboro Stadium 1-7-0 2-14-1992 Foxboro Stadium 1-7-0 2-14-1993 Foxboro Stadium 3-5-0 5-11-1993 Foxboro Stadium 3-5-0 5-11-1993 Foxboro Stadium 3-5-0 3-10-6-1995 Foxboro Stadium 3-5-0 3-10-6-1996 Foxboro Stadium 3-5-0 3-10-6-1997 Foxboro Stadium 3-5-0 3-10-6-1998 Foxboro Stadium 3-5-0 3-10-6-1999 Foxboro Stadium 3-5-0 3-10-6-1999 Foxboro Stadium 3-5-0 3-10-6-1999 Foxboro Stadium 3-5-0 3-10-6-1990 Foxboro Stadium 3-5-0 3-11-1990 F	1978	Schaefer Stadium	5-3-0	11-5-0
1980 Schaefer Stadium 6-2-0 110-64 1981 Schaefer Stadium 2-6-0 2-14-1 1982 Schaefer Stadium 3-1-0 5-4-1 1983 Sullivan Stadium 5-3-0 8-8-1 1984 Sullivan Stadium 5-3-0 9-7-1 1985 Sullivan Stadium 7-1-0 11-5-1 1987 Sullivan Stadium 4-4-0 11-5-1 1987 Sullivan Stadium 7-1-0 9-7-4 1988 Sullivan Stadium 7-1-0 9-7-4 1989 Foxboro Stadium 3-5-0 5-11-1 1990 Foxboro Stadium 3-5-0 5-11-1 1991 Foxboro Stadium 1-7-0 2-14-1 1992 Foxboro Stadium 3-5-0 5-11-1 1993 Foxboro Stadium 3-5-0 5-11-1 1994 Foxboro Stadium 3-5-0 6-10-1 1995 Foxboro Stadium 3-5-0 10-6-1 1997 Foxboro Stadium 6-2-0 115-5		Schaefer Stadium	6-2-0	9-7-0
1981 Schaefer Stadium 2-6-0. 2-144 1982 Schaefer Stadium .3-1-0. .5-4-1 1983 Sullivan Stadium. .5-3-0. .9-7-1 1985 Sullivan Stadium. .5-3-0. .9-7-1 1986 Sullivan Stadium. .4-4-0. .11-5-1 1987 Sullivan Stadium. .5-3-0. .8-7-1 1988 Sullivan Stadium. .7-10. .9-7-1 1989 Sullivan Stadium. .3-5-0. .5-11-1 1990 Foxboro Stadium. .0-8-0. .1-15-1 1991 Foxboro Stadium. .4-0. .6-10-1 1992 Foxboro Stadium. .3-5-0. .5-11-1 1993 Foxboro Stadium. .3-5-0. .5-11-1 1994 Foxboro Stadium. .3-5-0. .6-10-1 1995 Foxboro Stadium. .3-5-0. .6-10-1 1996 Foxboro Stadium. .6-2-0. .10-6-1 1997 Foxboro Stadium. .6-2-0. .10-6-1 1998 Foxbor	1980			
1983 Sullivan Stadium 5.3-0 8.8-1 1984 Sullivan Stadium 5.3-0 9.7-7 1985 Sullivan Stadium 7.1-0 11-5-1 1987 Sullivan Stadium 4.4-0 11-5-1 1987 Sullivan Stadium 7.1-0 9.7-4 1988 Sullivan Stadium 7.1-0 9.7-4 1989 Sullivan Stadium 3.5-0 5-11-1 1990 Foxboro Stadium 0.8-0 115-5 1991 Foxboro Stadium 4.4-0 6-10-1 1992 Foxboro Stadium 3.5-0 5-11-1 1993 Foxboro Stadium 3.5-0 5-11-1 1994 Foxboro Stadium 5.3-0 10-6-1 1995 Foxboro Stadium 3-5-0 5-10-1 1996 Foxboro Stadium 6-2-0 10-6-1 1997 Foxboro Stadium 6-2-0 10-6-1 1998 Foxboro Stadium 5-3-0 8-8-1 2000 Foxboro Stadium 5-3-0 8-8-1 <td>1981</td> <td>Schaefer Stadium</td> <td>2-6-0</td> <td>2-14-0</td>	1981	Schaefer Stadium	2-6-0	2-14-0
1983 Sullivan Stadium 5.3-0 8.8-1 1984 Sullivan Stadium 5.3-0 9.7-7 1985 Sullivan Stadium 7.1-0 11-5-1 1987 Sullivan Stadium 4.4-0 11-5-1 1987 Sullivan Stadium 7.1-0 9.7-4 1988 Sullivan Stadium 7.1-0 9.7-4 1989 Sullivan Stadium 3.5-0 5-11-1 1990 Foxboro Stadium 0.8-0 115-5 1991 Foxboro Stadium 4.4-0 6-10-1 1992 Foxboro Stadium 3.5-0 5-11-1 1993 Foxboro Stadium 3.5-0 5-11-1 1994 Foxboro Stadium 5.3-0 10-6-1 1995 Foxboro Stadium 3-5-0 5-10-1 1996 Foxboro Stadium 6-2-0 10-6-1 1997 Foxboro Stadium 6-2-0 10-6-1 1998 Foxboro Stadium 5-3-0 8-8-1 2000 Foxboro Stadium 5-3-0 8-8-1 <td></td> <td>Schaefer Stadium</td> <td>3-1-0</td> <td>5-4-0</td>		Schaefer Stadium	3-1-0	5-4-0
1985 Sullivan Stadium 7-1-0 11-5-1 1986 Sullivan Stadium 4-4-0 11-5-1 1987 Sullivan Stadium 5-3-0 8-7-1 1988 Sullivan Stadium 7-1-0 9-7-1 1989 Sullivan Stadium 3-5-0 5-11-1 1990 Foxboro Stadium 0-8-0 1-15-1 1991 Foxboro Stadium 4-4-0 6-10-1 1992 Foxboro Stadium 3-5-0 5-11-1 1993 Foxboro Stadium 3-5-0 5-11-1 1995 Foxboro Stadium 3-5-0 6-10-0 1995 Foxboro Stadium 3-5-0 6-10-0 1995 Foxboro Stadium 6-2-0 11-5-1 1997 Foxboro Stadium 6-2-0 11-5-1 1998 Foxboro Stadium 5-3-0 8-8-1 2000 Foxboro Stadium 3-5-0 5-11-1 2001 Foxboro Stadium 3-5-0 5-11-2 2002 Gillette Stadium 3-0 9-7-4 <td></td> <td>Sullivan Stadium</td> <td>5-3-0</td> <td>8-8-0</td>		Sullivan Stadium	5-3-0	8-8-0
1985 Sullivan Stadium 7-1-0 11-5-1 1986 Sullivan Stadium 4-4-0 11-5-1 1987 Sullivan Stadium 5-3-0 8-7-1 1988 Sullivan Stadium 7-1-0 9-7-1 1989 Sullivan Stadium 3-5-0 5-11-1 1990 Foxboro Stadium 0-8-0 1-15-1 1991 Foxboro Stadium 4-4-0 6-10-1 1992 Foxboro Stadium 3-5-0 5-11-1 1993 Foxboro Stadium 3-5-0 5-11-1 1995 Foxboro Stadium 3-5-0 6-10-0 1995 Foxboro Stadium 3-5-0 6-10-0 1995 Foxboro Stadium 6-2-0 11-5-1 1997 Foxboro Stadium 6-2-0 11-5-1 1998 Foxboro Stadium 5-3-0 8-8-1 2000 Foxboro Stadium 3-5-0 5-11-1 2001 Foxboro Stadium 3-5-0 5-11-2 2002 Gillette Stadium 3-0 9-7-4 <td></td> <td>Sullivan Stadium</td> <td>5-3-0</td> <td>9-7-0</td>		Sullivan Stadium	5-3-0	9-7-0
1986 Sullivan Stadium .4.4.0 .11-5-1987 1987 Sullivan Stadium .5-3-0 .8-7-1988 1988 Sullivan Stadium .7-1-0 .9-7-1989 1990 Foxboro Stadium .3-5-0 .5-11-1990 1990 Foxboro Stadium .4-4-0 .6-10-1991 1991 Foxboro Stadium .1-7-0 .2-14-1992 1993 Foxboro Stadium .3-5-0 .5-11-1994 1994 Foxboro Stadium .3-5-0 .6-10-1995 1995 Foxboro Stadium .6-2-0 .11-5-1996 1996 Foxboro Stadium .6-2-0 .11-5-1997 1997 Foxboro Stadium .6-2-0 .10-6-1998 1998 Foxboro Stadium .6-2-0 .10-6-1998 1999 Foxboro Stadium .3-5-0 .5-11-1999 2001 Foxboro Stadium .3-5-0 .5-11-1999 2001 Foxboro Stadium .3-5-0 .5-11-1999 2001 Foxboro Stadium .3-5-0 .5-11-1999 2001 </td <td></td> <td>Sullivan Stadium</td> <td>7-1-0</td> <td>11-5-0</td>		Sullivan Stadium	7-1-0	11-5-0
1987 Sullivan Stadium. 5.3-0. 8.7-1 1988 Sullivan Stadium. 7.1-0. 9.7-1 1989 Sullivan Stadium. 3.5-0. 5.11-1 1990 Foxboro Stadium. 4.4-0. 6-10-1 1991 Foxboro Stadium. 1.7-0. 2.14-1 1993 Foxboro Stadium. 3.5-0. 5-11-1 1994 Foxboro Stadium. 5.3-0. 10-6-1 1995 Foxboro Stadium. 5.3-0. 610-4 1996 Foxboro Stadium. 6-2-0. 11-5-1 1997 Foxboro Stadium. 6-2-0. 19-7-1 1998 Foxboro Stadium. 6-2-0. 9-7-4 1999 Foxboro Stadium. 5-3-0. 8-8-4 2000 Foxboro Stadium. 3-5-0. 5-11-1 2001 Foxboro Stadium. 6-2-0. 11-5-1 2002 Gillette Stadium. 3-5-0. 9-7-4 2003 Gillette Stadium. 8-0.0. 14-2-2 2004 Gillette Stadium. <td< td=""><td></td><td>Sullivan Stadium</td><td>440</td><td>11.5.0</td></td<>		Sullivan Stadium	440	11.5.0
1988 Sullivan Stadium. 7-1-0. 9-7-1 1989 Sullivan Stadium. 3-5-0. 5-11-1 1990 Foxboro Stadium. 0-8-0. 1-15-1 1991 Foxboro Stadium. 1-7-0. 2-14-1 1992 Foxboro Stadium. 3-5-0. 5-11-1 1994 Foxboro Stadium. 3-5-0. 10-6-1 1995 Foxboro Stadium. 5-3-0. 10-6-1 1996 Foxboro Stadium. 6-2-0. 10-6-1 1997 Foxboro Stadium. 6-2-0. 10-6-1 1998 Foxboro Stadium. 6-2-0. 10-6-1 1998 Foxboro Stadium. 5-3-0. 8-8-1 2000 Foxboro Stadium. 3-5-0. 5-11-1 2001 Foxboro Stadium. 3-5-0. 5-11-1 2001 Foxboro Stadium. 3-5-0. 9-7-1 2001 Foxboro Stadium. 5-3-0. 9-7-1 2001 Gillette Stadium. 5-3-0. 9-7-1 2004 Gillette Stadium.		Cullivan Stadium	1-1- 0	9.7.0
1989 Sullivan Stadium 3-5-0 5-11-1 1990 Foxboro Stadium 0-8-0 1-15-1 1991 Foxboro Stadium 4-4-0 6-10-1 1992 Foxboro Stadium 1-7-0 2-14-1 1993 Foxboro Stadium 3-5-0 5-11-1 1994 Foxboro Stadium 3-5-0 6-10-1 1995 Foxboro Stadium 6-2-0 11-5-1 1997 Foxboro Stadium 6-2-0 10-6-1 1998 Foxboro Stadium 6-2-0 10-6-1 1999 Foxboro Stadium 5-3-0 8-8-1 2001 Foxboro Stadium 3-5-0 5-11-1 2001 Foxboro Stadium 5-3-0 11-5-1 <td></td> <td>Cullivan Ctadium</td> <td> 5-3-0 7 1 0</td> <td>0-7-0</td>		Cullivan Ctadium	5-3-0 7 1 0	0-7-0
1990 Foxboro Stadium 0.8-0. 1-15-1 1991 Foxboro Stadium 4.4-0. 6-10-1 1992 Foxboro Stadium 1.7-0. 2.14-1 1993 Foxboro Stadium 3.5-0. 5-11-1 1994 Foxboro Stadium 5.3-0. 10-6-1 1995 Foxboro Stadium 6-2-0. 11-5-1 1997 Foxboro Stadium 6-2-0. 11-6-1 1998 Foxboro Stadium 6-2-0. 9-7-4 1999 Foxboro Stadium 3-5-0. 8-8-4 2000 Foxboro Stadium 3-5-0. 8-8-1 2000 Foxboro Stadium 3-5-0. 9-7-4 2001 Foxboro Stadium 3-5-0. 9-7-4 2002 Gillette Stadium 8-0.0 14-2-2 2003 Gillette Stadium 8-0.0 14-2-4 2006 Gillette Stadium 8-0.0 16-0-4 2007 Gillette Stadium 8-0.0 16-0-4 2009 Gillette Stadium 8-0.0 <		C III CI II	2 5 0	F 44 0
1992		Forbara Ctadium	3-3-0	1 15 0
1992		Forbara Ctadium	0-6-0	6 10 0
1993 Foxboro Stadium 3-5-0 5-11-1 1994 Foxboro Stadium 3-5-0 6-10-1 1995 Foxboro Stadium 6-2-0 11-5-1 1997 Foxboro Stadium 6-2-0 10-6-1 1998 Foxboro Stadium 6-2-0 9-7-4 1999 Foxboro Stadium 5-3-0 8-8-4 2000 Foxboro Stadium 3-5-0 5-11-1 2001 Foxboro Stadium 6-2-0 11-5-1 2002 Gillette Stadium 8-0-0 14-2-2 2003 Gillette Stadium 8-0-0 14-2-2 2004 Gillette Stadium 5-3-0 10-6-4 2005 Gillette Stadium 8-0-0 16-0-0 2006 Gillette Stadium 8-0-0 16-0-0 2009 Gillette Stadium 8-0-0 14-2-2 2010 Gillette Stadium 8-0-0 14-2-2 2011 Gillette Stadium 8-0-0 14-2-2 2011 Gillette Stadium 8-0-0 14		Forbara Stadium	4-4-0	2 14 0
1996 Foxboro Stadium 6-2-0 11-5-1 1997 Foxboro Stadium 6-2-0 9-7-4 1998 Foxboro Stadium 5-3-0 8-8-4 2000 Foxboro Stadium 3-5-0 5-11-1 2001 Foxboro Stadium 6-2-0 11-5-1 2003 Gillette Stadium 5-3-0 9-7-4 2003 Gillette Stadium 8-0-0 14-2-4 2004 Gillette Stadium 8-0-0 14-2-4 2005 Gillette Stadium 5-3-0 10-6-4 2006 Gillette Stadium 8-0-0 16-0-4 2009 Gillette Stadium 8-0-0 11-5-4 2009 Gillette Stadium 8-0-0 14-2-2 2011 Gillette Stadium 8-0-0 14-2-2 2011 Gillette Stadium 8-0-0 14-2-2 2011 Gillette Stadium 8-0-0 14-2-2 2011 Gillette Stadium 8-0-0 14-2-2 2011 Gillette Stadium 8-0-0		Foxboro Stadium	I-/-U	Z-14-U
1996 Foxboro Stadium 6-2-0 11-5-1 1997 Foxboro Stadium 6-2-0 9-7-4 1998 Foxboro Stadium 5-3-0 8-8-4 2000 Foxboro Stadium 3-5-0 5-11-1 2001 Foxboro Stadium 6-2-0 11-5-1 2003 Gillette Stadium 5-3-0 9-7-4 2003 Gillette Stadium 8-0-0 14-2-4 2004 Gillette Stadium 8-0-0 14-2-4 2005 Gillette Stadium 5-3-0 10-6-4 2006 Gillette Stadium 8-0-0 16-0-4 2009 Gillette Stadium 8-0-0 11-5-4 2009 Gillette Stadium 8-0-0 14-2-2 2011 Gillette Stadium 8-0-0 14-2-2 2011 Gillette Stadium 8-0-0 14-2-2 2011 Gillette Stadium 8-0-0 14-2-2 2011 Gillette Stadium 8-0-0 14-2-2 2011 Gillette Stadium 8-0-0		Foxboro Stadium	3-3-0	10.6.0
1996 Foxboro Stadium 6-2-0 11-5-1 1997 Foxboro Stadium 6-2-0 9-7-4 1998 Foxboro Stadium 5-3-0 8-8-4 2000 Foxboro Stadium 3-5-0 5-11-1 2001 Foxboro Stadium 6-2-0 11-5-1 2003 Gillette Stadium 5-3-0 9-7-4 2003 Gillette Stadium 8-0-0 14-2-4 2004 Gillette Stadium 8-0-0 14-2-4 2005 Gillette Stadium 5-3-0 10-6-4 2006 Gillette Stadium 8-0-0 16-0-4 2009 Gillette Stadium 8-0-0 11-5-4 2009 Gillette Stadium 8-0-0 14-2-2 2011 Gillette Stadium 8-0-0 14-2-2 2011 Gillette Stadium 8-0-0 14-2-2 2011 Gillette Stadium 8-0-0 14-2-2 2011 Gillette Stadium 8-0-0 14-2-2 2011 Gillette Stadium 8-0-0		FOXDOIO Stadiuiii	5-3-0	10-6-0
1998 Foxboro Stadium 6-2-0. 9-7-1 1999 Foxboro Stadium 5-3-0. 8-8-4 2000 Foxboro Stadium 3-5-0. 5-11-1 2001 Foxboro Stadium 6-2-0. 11-5-1 2002 Gillette Stadium 8-0-0. 14-2-2 2003 Gillette Stadium 8-0-0. 14-2-2 2005 Gillette Stadium 5-3-0. 10-6-1 2006 Gillette Stadium 5-3-0. 12-4 2007 Gillette Stadium 8-0-0. 16-0-0 2008 Gillette Stadium 8-0-0. 10-6-0 2010 Gillette Stadium 8-0-0. 14-2-1 2011 Gillette Stadium 8-0-0. 14-2-2 2011 Gillette Stadium 7-1-0. 13-3-4 2012 Gillette Stadium 7-1-0. 13-3-4 2012 Gillette Stadium 6-2-0. 12-4		FOXDORO Stadium	3-5-0	
1998 Foxboro Stadium 6-2-0. 9-7-1 1999 Foxboro Stadium 5-3-0. 8-8-4 2000 Foxboro Stadium 3-5-0. 5-11-1 2001 Foxboro Stadium 6-2-0. 11-5-1 2002 Gillette Stadium 8-0-0. 14-2-2 2003 Gillette Stadium 8-0-0. 14-2-2 2005 Gillette Stadium 5-3-0. 10-6-1 2006 Gillette Stadium 5-3-0. 12-4 2007 Gillette Stadium 8-0-0. 16-0-0 2008 Gillette Stadium 8-0-0. 10-6-0 2010 Gillette Stadium 8-0-0. 14-2-1 2011 Gillette Stadium 8-0-0. 14-2-2 2011 Gillette Stadium 7-1-0. 13-3-4 2012 Gillette Stadium 7-1-0. 13-3-4 2012 Gillette Stadium 6-2-0. 12-4		FOXDORO Stadium	6-2-0	11-5-0
2001 Foxboro Stadium 6-2-0. 11-5-1 2002 Gillette Stadium 5-3-0. 9-7-4 2003 Gillette Stadium 8-0-0. 14-2-2 2004 Gillette Stadium 5-3-0. 10-6-1 2005 Gillette Stadium 5-3-0. 12-4 2007 Gillette Stadium 8-0-0. 16-0-1 2008 Gillette Stadium 5-3-0. 11-5-1 2009 Gillette Stadium 8-0-0. 10-6-1 2010 Gillette Stadium 8-0-0. 14-2-1 2011 Gillette Stadium 7-1-0. 13-3-4 2012 Gillette Stadium 7-1-0. 13-3-4 2012 Gillette Stadium 6-2-0. 12-4		Foxboro Stadium	6-2-0	10-6-0
2001 Foxboro Stadium 6-2-0. 11-5-1 2002 Gillette Stadium 5-3-0. 9-7-4 2003 Gillette Stadium 8-0-0. 14-2-2 2004 Gillette Stadium 5-3-0. 10-6-1 2005 Gillette Stadium 5-3-0. 12-4 2007 Gillette Stadium 8-0-0. 16-0-1 2008 Gillette Stadium 5-3-0. 11-5-1 2009 Gillette Stadium 8-0-0. 10-6-1 2010 Gillette Stadium 8-0-0. 14-2-1 2011 Gillette Stadium 7-1-0. 13-3-4 2012 Gillette Stadium 7-1-0. 13-3-4 2012 Gillette Stadium 6-2-0. 12-4		Foxboro Stadium	6-2-0	9-7-0
2001 Foxboro Stadium 6-2-0. 11-5-1 2002 Gillette Stadium 5-3-0. 9-7-4 2003 Gillette Stadium 8-0-0. 14-2-2 2004 Gillette Stadium 5-3-0. 10-6-1 2005 Gillette Stadium 5-3-0. 12-4 2007 Gillette Stadium 8-0-0. 16-0-1 2008 Gillette Stadium 5-3-0. 11-5-1 2009 Gillette Stadium 8-0-0. 10-6-1 2010 Gillette Stadium 8-0-0. 14-2-1 2011 Gillette Stadium 7-1-0. 13-3-4 2012 Gillette Stadium 7-1-0. 13-3-4 2012 Gillette Stadium 6-2-0. 12-4		Foxboro Stadium	5-3-0	8-8-0
2002 Gillette Stadium 5.3-0. 9.7-1 2003 Gillette Stadium 8.0-0. 14.2-4 2004 Gillette Stadium 8.0-0. 14.2-4 2005 Gillette Stadium 5.3-0. 10-6- 2006 Gillette Stadium 8.0-0. 16-0-1 2007 Gillette Stadium 8.0-0. 115-1 2009 Gillette Stadium 8.0-0. 116-6-1 2010 Gillette Stadium 8-0-0. 14-24 2011 Gillette Stadium 7-1-0. 13-3-4 2012 Gillette Stadium 7-1-0. 13-3-4 2012 Gillette Stadium 6-2-0. 12-44		Foxboro Stadium	3-5-0	5-11-0
2004 Gillette Stadium 8-0-0. 14-2-1 2005 Gillette Stadium 5-3-0. 10-6-1 2006 Gillette Stadium 5-3-0. 12-4 2007 Gillette Stadium 8-0-0. 16-0-1 2008 Gillette Stadium 5-3-0. 11-5-1 2009 Gillette Stadium 8-0-0. 10-6-1 2010 Gillette Stadium 8-0-0. 14-2-1 2011 Gillette Stadium 7-1-0. 13-3-4 2012 Gillette Stadium 6-2-0. 12-4-4		Foxboro Stadium	6-2-0	11-5-0
2004 Gillette Stadium 8-0-0. 14-2-1 2005 Gillette Stadium 5-3-0. 10-6-1 2006 Gillette Stadium 5-3-0. 12-4 2007 Gillette Stadium 8-0-0. 16-0-1 2008 Gillette Stadium 5-3-0. 11-5-1 2009 Gillette Stadium 8-0-0. 10-6-1 2010 Gillette Stadium 8-0-0. 14-2-1 2011 Gillette Stadium 7-1-0. 13-3-4 2012 Gillette Stadium 6-2-0. 12-4-4		Gillette Stadium	5-3-0	9-7-0
2005 Gillette Stadium 5-3-0 10-6-1 2006 Gillette Stadium 5-3-0 12-4-1 2007 Gillette Stadium 8-0-0 16-0-1 2008 Gillette Stadium 5-3-0 11-5-1 2009 Gillette Stadium 8-0-0 14-2-1 2010 Gillette Stadium 8-0-0 14-2-1 2011 Gillette Stadium 7-1-0 13-3-1 2012 Gillette Stadium 6-2-0 12-4-1		Gillette Stadium	8-0-0	14-2-0
2007 Gillette Stadium 8-0-0. 16-04 2008 Gillette Stadium 5-3-0. 11-54 2009 Gillette Stadium 8-0-0. 10-6-6 2010 Gillette Stadium 8-0-0. 14-2-4 2011 Gillette Stadium 7-1-0. 13-3-4 2012 Gillette Stadium 6-2-0. 12-4-4		Gillette Stadium	8-0-0	14-2-0
2007 Gillette Stadium 8-0-0. 16-04 2008 Gillette Stadium 5-3-0. 11-54 2009 Gillette Stadium 8-0-0. 10-6-6 2010 Gillette Stadium 8-0-0. 14-2-4 2011 Gillette Stadium 7-1-0. 13-3-4 2012 Gillette Stadium 6-2-0. 12-4-4		Gillette Stadium	5-3-0	10-6-0
2008 Gillette Stadium 5-3-0 11-5-4 2009 Gillette Stadium 8-0-0 10-6-6 2010 Gillette Stadium 8-0-0 14-2-4 2011 Gillette Stadium 7-1-0 13-3-4 2012 Gillette Stadium 6-2-0 12-4-4		Gillette Stadium	5-3-0	12-4-0
2009 Gillette Stadium 8-0-0 10-6-6 2010 Gillette Stadium 8-0-0 14-2-1 2011 Gillette Stadium 7-1-0 13-3-4 2012 Gillette Stadium 6-2-0 12-44		Gillette Stadium	8-0-0	16-0-0
2010 Gillette Stadium 8-0-0 14-2-1 2011 Gillette Stadium 7-1-0 13-3-1 2012 Gillette Stadium 6-2-0 12-4-1		Gillette Stadium	5-3-0	11-5-0
2011 Gillette Stadium				
2011 Gillette Stadium		Gillette Stadium	8-0-0	14-2-0
2012 Gillette Stadium		Gillette Stadium	7-1-0	13-3-0
		Gillette Stadium	6-2-0	12-4-0
2013 Gillette Stadium	2013	Gillette Stadium	8-0-0	12-4-0
2014 Gillette Stadium		Gillette Stadium	7-1-0	12-4-0
2015 Gillette Stadium		Gillette Stadium	7-1-0	12-4-0
2016 Gillette Stadium 6-2-0		Gillette Stadium	6-2-0	14-2-0
2017 Gillette Stadium 6-2-0 13-3-0		Gillette Stadium	6-2-0	13-3-0
2018 Gillette Stadium		Gillette Stadium	8-0-0	11-5-0
TOTALS 282-161-6 500-391-9	TOTALS		282-161-6	500-391-9



Foxboro Stadium also known as Schaefer Stadium (1971-82 and Sullivan Stadium (1983-89)









Editor's Note: This list includes all players who have participated in at least one game for the Patriots or have accrued at least one season of veteran status with the team.

("Notes incomplete information for games started.)

- A -

Name	Pos.	#	College	Years	GP	GS
Abdullah, Rabih	RB	27	Lehigh	2004	9	0
Abrams, Bobby	LB	50	Michigan			
Acks, Ron	LB	51	Illinois			
Adams, Bob	TE	80	Pacific			
Adams, George	RB	33	Kentucky	1990-91	18	8
Adams, Julius	DE	69,85	Texas Southern			
Adams, Philip	DB	26	South Carolina State			
Adams, Sam	OG	61	Prairie View	1972-80	119	90
Adams, Titus	DL	62	Nebraska	2009	2	0
Addison,Tom	LB	53	South Carolina	1960-67	14	11*
Agnew, Ray	DE	92	North Carolina State			
Aiken, Danny	LS	48	Virginia	2011-14	63	0
Aiken, Kamar	WR	16	Central Florida	2012	1	0
Aiken, Sam	WR	88	North Carolina	2008-09	28	9
Akbar, Hakim	S	29	Washington	2001	6	0
Akins, Chris	S	34	Arkansas-Pine Bluff	2003	12	0
Alexander, Eric	LB	49,52	Louisiana State	2004-09	45	0
Alexander, Rogers	LB	91	Penn State	1987	3	2
Allard, Don	QB	12	Boston College	1962	4	NA
Allen, Dwayne	TE	83	Clemson	2017-18	29	16
Allen, Marvin	RB	39	Tulane	1988-91	37	3
Allen, Ryan	Р	6	Louisiana Tech	2013-18	96	0
Allen, Terry	RB	22	Clemson	1999	16	13
Allen, Will	CB	26	Syracuse	2012	0	0
Amendola, Danny	WR	80	Texas Tech	2013-17	69	29
Andrews, David	С	60	Georgia	2015-18	60	57
Andrews, Darren	WR	16	UCLA	2018	0	0
Andrews, Willie	DB	23	Baylor	2006-07	30	0
Andersen, Jason	С	67	BYU	1998-2000	18	0
Anderson, Bob	RB	33	Colorado	1975	5	0
Anderson, Darren	CB	25	Toledo	1992	1	0
Anderson, Mark	DE	95	Alabama	2011	16	1
Anderson, Ralph	S	49	West Texas State	1973	13	11
Anderson, Stephen	TE	80	California	2018	0	0
Andruzzi, Joe	G	63	Southern Connecticut State	2000-04	72	72
Antrum, Glenn	WR	48	Connecticut			
Antwine, Houston	DT	65	Southern Illinois	1961-71	142	58
Armstrong, Bruce	OT	78	Louisville	1987-2000	212	212
Arrington, Kyle	CB	27.24.25	Hofstra			
Arthur, Mike	C	65	Texas A&M			
Ashton, Josh	RB	31	Tulsa			
Ashworth, Tom	OT	68	Colorado			
Atchason, Jack	OE	85	Western Ilinois			
Atessis, Bill	DE	73	Texas			
Atkinson, Ricky	DB	22.37	S. Connecticut State			
Avezzano, Joe	OC.	50	Florida State			
Ayers, Akeem	LB	55	UCLA			
Ayi, Kole	LB	99	Massachusetts		······································	
Ayı, Noie	LD	23	1410330C1103E113	2001		0

- B -

Baab, Mike	С	68	Texas	1988-89	3128
Bademosi, Johnson	СВ	29	Stanford	2017	
Bahr, Matt	K	3	Penn State	1993-95	320
Bailey, Bill	RB	37	Cincinnati	1969	
Bailey, Rodney	DL	96	Ohio State	2004	00
Bain, Bill	OT	62	Southern Cal	1986	30
Baker, Chris	TE	86	Michigan State	2009	
Baker, Melvin	WR	83	Texas Southern	1975	10

	200		0011505	VEADC	0.0	
NAME Baker, Rashad	POS. S	# 32	Tennessee		13	GS
Baldinger, Rich	OL	74		1993		
Ballard, Jake	TE	88		2012		
Ballou, Mike	LB	51	UCLA	1970	14	4
Banks, Willie	G	78	Alcorn A&M	1973	13	1
Banta-Cain, Tully	LB	48,95		2003-06, 09-10		
Barber, Kantroy	FB	46		1996		
Barker, Chris	OL	64		2013-15		
Barker, Jay	QB	7		1995		
Barnard, Brooks	Р	8		2003		
Barner, Kenjon	RB	38		2018		
Barnes, Bruce	P	3		1973-74		
Barnes, Pete	LB	59		1976-77		
Barnes, Rodrigo	LB	59		1974-75		
Barker, Jay	QB	7		1995		
Barnard, Brooks	P RB	8		2003		
Barner, Kenjon	P RB	38 3		2018		
Barnes, Bruce	LB	59		1975-74		
Barnes, Pete Barnes, Rodrigo	LB	59		1974-75		
Barnett, Harlon	S	42		1993-94		
Barnett, Troy	DE	98		1994-95		
Barrett, Josh	S	30		2010-12		
Bartrum, Mike	TE	86		1996-99		
Baty, Greg	TE	48,85		1986-87		
Baumann, Charlie	K	8		1991-92		
Bavaro, David	LB	52		1993-94		
Baxter, Fred	TE	49,84		2002-03		
Beach, Walter	DB	26,41		1960-61		
Beadles, Terrance	G	75		2000		
Bentley, Ja'Whaun	LB	51	Purdue	2018	3	2
Beaudoin, Doug	S	27	Minnesota	1976-79	35	20
Beauharnais, Steve	LB	58	Rutgers	2013	2	0
Beer, Tom	TE	82		1970-72		
Beisel, Monty	LB	52		2005		
Bell, Bill	K	8		1973		
Bellino, Joe	RB	27		1965-67		
Bennett, Martellus	TE	88		2016, 2017		
Bennett, Phil	LB	52		1960		
Benson, Mike	WR	86		1987		
Benson, Thomas	LB	53		1988		
Benzinger, John	OL	67		1987		
Bequette, Jake	DE	92		2012-13		
Berger, Ron	DE	88 14		1969-72		
Berrios, Braxton	WR DB	14 27		1970-71		
Beverly, Randy Bianchini, Frank	RB	30		1987		
Billups, Terry	CB	23		1999		
Biscaha, Joe	OE	34		1960		
Bishop, Michael	QB	7		1999-2000		
Bishop, Richard	NT	64		1976-81		
Bjornson, Eric	TE	86		2000		
Black, Mel	LB	51,94		1986-87		
Blackmon, Don	LB	55		1981-87		
Blahak, Joe	CB	21		1976		
Blanchard, Dick	LB	49		1972		
Blanks, Sid	RB	22		1969-70		
Bledsoe, Drew	QB	11	Washington State	1993-2001	124	123
Bleier, Bob	QB	10	Richmond	1987	3	2
Blount, LeGarrette	RB	29		2013, 2014-16		
Bodden, Leigh	CB	23		2009-11		
Bolden, Brandon	RB	38		2012-17		
Bolton, Ron	DB	27		1972-75		
Bostic, Jonathan	LB	58		2015		
Boudreaux, Jim	DE	64		1966-68		
Bowden, Andre	LB	51	Fayetteville State	1995	0	0

NAME Bowman, Jim	POS. S	# 28	COLLEGE		GP 73	GS 12
Boyce, Josh	WR	82	Texas Christian	2013-14	10	3
Boyd, Greg	S	29	Arizona	1973	2	0
Boyd, Greg	DE	65	San Diego State	1977-78	23	0
Brace, Ron	DL	92,97	Boston College	2009-12	39	7
Bradshaw, Morris	WR	88	Ohio State	1982	8	5
Brady, Kyle	TE	88	Penn State	2007	14	9
Brady, Tom	QB	12	Michigan	2000-18	269	267
Bramlett, John	LB	57	Memphis State	1969-70	24	23
Branch, Alan	DL	97	Michigan	2014-17	52	39
Branch, Deion	WR	83,84	Louisville	2002-05, 2010-12	89	71
Brigance, O.J.	LB	59	Rice	2002	1	0
Brisby, Vincent	WR	82	NE Louisiana	1993-99	83	46
Briscoe, Marlin	WR	88	Nebraska-Omaha	1976	14	5
Brissett, Jacoby	QB	7	North Carolina State	2016	3	2
Britt, Kenny	WR	85	Rutgers	2017	3	0
Britt, Wesley	T	65	Alabama	2006-08	16	2
Brock, Pete	С	58	Colorado	1976-87	154	88
Brown, Barry	TE-LB	66		1969-70		
Brown, Bill E.	LB	54		1960		
Brown, Chad	LB	98		2005. 2007		
Brown, Corwin	S	30		1993-96		
Brown, Kareem	DL	95	•	2007		
Brown, Malcom	DL	90		2015-18		
Brown, Monty	LB	93		1996		
Brown, Preston	WR	81		1980-82		
Brown, Roger	S	47		1992		
Brown, Sergio	S	38.31		2010-11		
Brown, Sidney	CB	21		1978		
Brown, Tarell	CB	25		2015		
Brown, Trent	OL	77		2018		
Brown, Troy	WR	80.86		1993-2007		
Brown, Vincent	LB	59		1988-95		
Brown, Wilbert	G	60		2003		
Browner, Brandon	CB	39		2014		
Browning, Dave	DE	74		1983		
Bruney, Fred	DB	33		1960-62		
Bruschi, Tedy	LB	54		1996-2008		
Bryant, Hubie	WR	84		1971-72		
Buben, Mark	DL	63		1979, 1981		
	DL	99		2013-14		
Buchanan, Michael	CB	27.22		2013-14		
Buckley, Terrell	OT-G	67		1969-70		
Bugenhagen, Gary		85				
Buoniconti, Nick	LB			1962-68		
Burgess, Derrick	LB	53		2009		
Burgess, Prescott	LB	93		2009		
Burke, John	TE	85		1994-96		
Burkhead, Rex	RB	34		2017-18		
Burks, Steve	WR	82		1975-77		
Burton, Ron	RB	22		1960-65		
Bussey, George	OL	66		2009		
Butler, Adam	DL	70		2017-18		
Butler, Darius	CB	28		2009-10		
Butler, Malcolm	CB	21		2014-17		
Butts, Marion	RB	44		1994		
Byars, Keith	FB	41		1996-97		
Byrd, Dennis	DT	78	North Carolina State	1968	14	14

- C -

Cade, Eddie	S	41	Arizona State	1995	10 0
Cadet, Travaris	RB	39	Appalachia State	2015	10
Cagle, John	DT-LB-G	62	Clemson	1969	61
Calabria, Steve	QB	18	Colgate	1987	10
Caldwell Peche	W/D	27	Florida	2006	16 1/

MAME				J. J. J. L. L. L. L. L. L. L. L. L. L. L. L. L.			
Carlow, Chris Camarillo, Rich P 3 Washington. 1981-87. 85. 0.0 Canale, Lustin OG 63 Mississpip State 1965-68 5.6 Mississpip State 1965-68 13. 0.0 Cannie, Wilt DE 67 Temessee. 1968. 13. 0.0 54 Cannie, Wilt DE 67 Temessee. 1968. 13. 0.0 54 Canny, Chris CR Cappelletti, Gine Cappelletti, Gine Carlow, Chris Carlow	NAME Calhoup Don	POS.	#	COLLEGE	YEARS	GP	GS
Camarilo, Rich P 3 Washington 1988-67 85 0 Canale, Justin OG 63 Mississippi State 1965-68 5.6 1.3 0 Cannor, Marcus OL 61 Feas Christian 2011-18 1000-54 2 Carby, Chris CB 26 Karasa State 1997-98 32 10 Cappadona, Bob RB 33 Northeastern 1966-67 27 -3 Cardona, Joe LS 49 Navy 2015-18 64 0 Cardon, Joe LS 49 Navy 2015-18 64 0 Cardon, Jer LS 49 Navy 2015-18 64 0 Cardon, Joe LS 49 Navy 2015-18 64 0 Cardon, Joe LS 49 Navy 2015-18 64 0 Cardon, Joe LS 49 Navy 2015-18 0 0 Cardon, Joe							
Canale, Listin OG 63 Mississippl State 1968.8 1.5 1.0 Cannon, Marcus OL 61 Tensessee 1968.8 1.3 1.0 54 Canty, Chris CR 26 Kansas State 1997.98 3.2 1.0 54 Cappaldona, Bob RB 33 Northeastern 1966.67 27 3.2 Cappelletti, Gino WR K-DB 20 Minnestola 1960-70 155 NA Carponter, Borby LS 49 Navy 20151-81 64 0.0 Carry, Diana WR 81 American International 1997. 2 0. Carry, Ghran WR 81 79 20 1.0 4.0 0.0 4.0 Carpenter, Borby WB 81 59 Orlio State 2012 4.0 0.0 1.0 1.0 1.0 1.0 1.0 1.0 1.0 1.0 1.0 1.0 1.0 1.0 1.0							
Canale, Whit							
Cannon, Marcus OL 61 Texas Christian 2011-18 100 54				• • • • • • • • • • • • • • • • • • • •			
Carty Chris CB 26 Kansas State 1997-98 32 2 10 Cappedona Bob RB 33 Northeastern 1966-67 27 3 3 Cappellett Gino WR K-DB 20 Minnesota 1960-70 153 NA Cardona, Dee LS 49 Navy 2015-18 64 0 Cardona, Dee LS 49 Navy 2015-18 64 0 Cardona, Dee LS 49 Navy 2015-18 64 0 Cardona, Dee LS 49 Navy 2015-18 64 0 Cardona, Dee LS 49 Navy 2015-18 64 0 Cardona, Dee LS 49 Navy 2015-18 64 0 Cardona, Dee LS 49 Navy 2015-18 64 0 Cardona, Def GB 77 Weber State 1992 3 3 2 Carpenter, Bobby LB 59 Ohio State 2012 4 0 Carpenter, Robby LB 59 Ohio State 2012 4 0 Carpenter, Robby LB 59 Ohio State 2012 2 4 0 Carpenter, Robby LB 59 Ohio State 2012 2 4 0 Carpenter, Robby LB 59 Ohio State 2012 2 4 0 Carder, Andre DE 93,96 California 2011, 2013 23 14 Carter, Andre DE 93,96 California 2011, 2013 23 14 Carter, Andre DE 93,96 California 2011, 2013 23 14 Carter, Carter, Chris FS 42 Texas 1997-99 47 15 Carter Kent LB 51 Southern Cal 1974 2 2 0 Carter, Chris FS 42 Texas 1997-99 47 15 Carter, Chris PB 30 Minnesota 1998-2000 43 27 27 Carter, Chriy CB 29 Florida State 2010 3 3 0 Carthen, Jason LB 99 Ohio 1993-94 4 5 0 Carwell, Larry DB 41 lowa State 2010 3 0 Carwell, Larry DB 41 lowa State 1969-72 51 38 Cassliks, Jonathan LB 52 Wisconsin 2014 1993-94 5 0 Cash, Rick 0 T 63 N.E. Missouri. 1972-73 28 8 27 Castlando, Alcides LB 54 Rutgers 1995 12 0 Cavaneusly, Matt 0 B 12 Pittsburgh 1978-82 5 15 Cavaneusly, Matt 0 B 12 Pittsburgh 1978-82 5 15 Chandler, Edgar LB 50 Georgia 1973 12 11 Chandler, Edgar LB 50 Georgia 1973 12 11 Chandler, Edgar LB 50 Georgia 1973 12 11 Chandler, Edgar LB 50 Georgia 1973 12 11 Chandler, Edgar LB 50 Georgia 1973 12 11 Chandler, Edgar LB 50 Georgia 1973 12 11 Chandler, Edgar LB 50 Georgia 1973 12 11 Chandler, Edgar LB 50 Georgia 1973 12 11 Chandler, Edgar LB 50 Georgia 1973 12 11 Chandler, Edgar LB 50 Georgia 1973 12 11 Chandler, Edgar LB 50 Georgia 1973 12 13 13 Chaltham, Matt LB 53 Substan 1989 0 0 0 0 Cheyurski, Jim LB 50 Syracuse 1999 0 1 0 0 Cheyurski, Jim LB 50 Syracuse 1999 0 1 0 0 Charles, John DB 22 Northwestern 1977-89 1999 1 1 0							
Cappaletti, Gino WR K-DB 33 Northeastern. 1966-67. 27 3 Cardona, De LS 49 Navy. 2015-18. 64 0. Cargo, Isefi OB 17 Weber State 1992 3 2 0. Carpenter, Bobby LB 59 Ohio State 2012 4 0. Carpenter, Rob WR 81 Syracuse 1991 8 1. Carter, Allen RB 21 Southern Cal. 1975-76 15 0. Carter, Allen RB 21 Southern Cal. 1975-76 15 0. Carter, Chris FS 42 Texas 1997-99 47 15 0. Carter, Chris FS 42 Texas 1997-99 47 15 Carter, Chris FS 42 Texas 1997-99 47 15 Carter, Chris FB 30 Minnesota 1998-2000 43 27 <							
Carpoletit, Gino							
Carder, Brain WR 81							
Carley, Brian WR 81 American International 1987. 2 0.0 Carlosno, Jeff 0B 17 Weber State 1992. 3 2 2 Carpenter, Bobby LB 59 Ohio State 2012. 4 0.0 Carpenter, Rob WR 81 Syracuse 1991. 8 11 5 5 1							
Carison Jeff OB 17 Weber State 1992 3 2 Carpenter, Rob WR 81 Syracuse 1991 8 1 Carpenter, Rob WR 81 Syracuse 1991 8 1 Carter, Allen BE 93 Galdiorial 2017 20 3 2 Carter, Andre DE 93,96 Calidiorial 2017 201 33 3 4 Carter, Chris FS 42 Texas 1997-99 47 15 2 2 Carter, Forny CB 30 Minnesota 1998-2000 43 27 Carter, Forny CB 29 Piorida State 2010 3 0 Carter, Forny CB 29 Piorida State 2010 3 0 Carter, Forny CB 29 Piorida State 2010 3 0 Carter, Forny CB 29 Piorida State 2010 3 0 Carter, Forny CB 20							
Carpenter, Bobby LB 59 Ohio State 2012 4 0 Carpenter, Rob WR 81 Syracuse 1991 8 1 Carter, Allen RB 21 Southern Cal 1975-76 15 0 Carter, Allen DE 93-96 California 2011, 2013 23 44 Carter, Chris FS 42 Texas 1997-99 47 15 Carter, Chris FB 42 Texas 1997-99 47 15 Carter, Cory CB 29 Florida State 2010 3 0 Carter, Cory CB 29 Florida State 2010 3 0 Carter, Cory CB 29 Florida State 2010 3 0 Carter, Cory CB 29 Florida State 2010 3 3 0 Carter, Cory CB 29 Florida State 2010 3 3 1 3 <t< td=""><td></td><td></td><td></td><td></td><td></td><td></td><td></td></t<>							
Carpenter, Robó WR 81 Syracuse							
Carter, Aldre NB 21 Southern Cal. 1975-76. 15 0.0 Carter, Andre DE 93,96 Calfornia 2011, 2013 23 14 Carter, Chris FS 42 Texas 1997-99 47 15 Carter, Chris FB 42 Texas 1997-99 47 15 Carter, Chris FB 30 Minnesota 1998-2000 43 27 Carter, Chry CB 29 Florida State 2010 3 0 Carter, Chry CB 29 Florida State 2010 3 0 Carter, Chry CB 29 Florida State 2010 3 0 Carry DB 41 Jowas State 1963-72 51 38 Cassel, Mat DB 15 Invitability 1972-73 28.2 22 12 0 Cassel, Matt OB 16 Southern Cal 2005-08 30 15							
Carter, Andre DE 93,96 California 2011, 2013 2.3 .44 Carter, Chris FS 42 Texas 1997-99 .47 15 Carter, Chris LB 51 Southern Cal 1974 2 .0 Carter, Tony CB 29 Florida State 2010 .3 .0 Carter, Inory CB 29 Florida State 2010 .3 .0 Carwell, Larry DB 41 lowa State .9969-72 .5 .3 Cash, Rick DT 63 N.E. Missouri .1972-73 .28 .27 Casillas, Jonatha LB 54 Rusgers .9955 .12 .0 Casslel, Matt OB 15 Southern Cal .2005-08 .30 .15 Casillas, Jonatha LB 54 Rutgers .1995 .12 .0 Casillas, Jonatha LB 15 Arkansa .1968-69 NA .NA	•						
Carter, Chris FS 42 Texas 1997-99 47 15 Carter, Tony FB 30 Minnesota 1998-2000 43 27 Carter, Tony CB 29 Florida State 2010 3 0 Carther, Jason LB 99 Ohio 1993-94 5 0 Carvell, Larry DB 41 lowa State 1969-72 51 38 Cash, Rick DT 63 N.E. Missouri 1972-73 2.28 22 Cassel, Mat OB 16 Southern Cal 2005-0-8 30 15 Cassel, Mat OB 16 Southern Cal 2005-0-8 30 15 Cavaneas, Ron LB 54 Nutgers 1995-5 12 0 Cavaneas, Ron LB 54 Nutgers 1998-82 52 15 Cavaneas, Ron LB 51 Arkansas 1968-69 NA NA Centers, Larry <t< td=""><td></td><td></td><td></td><td></td><td></td><td></td><td></td></t<>							
Carter Kent LB 51 Southern Cal. 1974 2 0 Carter, Tony CB 29 Florida State 2010 3 0 Carthen, Jason LB 99 Ohio 1993-94 5 0 Carwell, Larry DB 41 lowa State 1909-72 5 1 38 Cash, Rick DT 63 N. E. Missouri 1972-73 2.8 27 Casillas, Jonathan LB 52 Wisconsin 2014 8 3 Cassel, Matt OB 16 Southern Cal 2005-08 30 15 Cashadaugh, Matt OB 16 Southern Cal 2005-08 30 15 Cavaneugh, Matt OB 12 Pittsburgh 1978-82 5 15 Caveness, Ron LB 51 Arkansas 1968-69 NA NA Centers, Larry FB 31 Stephen F. Austin 2003 9 3							
Carter, Tony FB 30 Minnesota 1998-2000 .43 .27 Carter, Tony CB 29 Florida State .2010 .3 .0 Carwell, Larry DB 41 lows State .1993-94 .5 .0 Cash, Rick DT 63 N.E. Missouri .1972-73 .28 .27 Casillas, Jonathan LB 52 Wisconsin .2014 .8 .3 Cassel, Matt QB 16 Southern Cal .2005-08 .30 .15 Cavaneal, Matt QB 16 Southern Cal .2005-08 .30 .15 Cavaneal, Matt QB 12 Pittsburgh .1978-82 .52 .15 Cavaneaugh, Matt QB 12 Pittsburgh .1978-82 .52 .15 Cavaneaugh, Mat QB 15 Arkansas .1968-69 NA NA Centres, Larry FB 31 Stephen F. Austin .2003 .9 .3							
Carter, Tony CB 29 Florida State 2010 3 0 Carthen, Jason LB 99 Ohio 1993-94 5 0 Carwell, Larry DB 41 Iowa State 1969-72 51 38 Cash, Rick DT 63 N.E. Missouri 1972-73 28 27 Casillas, Jonathan LB 52 Wisconsin 2014 8 3 Casel, Matt OB 16 Southern Cal 2005-08 30 15 Catanho, Alcides LB 54 Rutgers 1995 12 0 Cavanaugh, Matt OB 12 Pittsburgh 1978-82 52 52 15 Caveness, Ron LB 51 Arkansas 1968-69 NA NA NA Centers, Larry B 31 Stephen F. Austin 2003 9 3 12 11 Chandler, Sott TE 8 30 Siephen F. Austin <td< td=""><td></td><td></td><td></td><td></td><td></td><td></td><td></td></td<>							
Carthen, Jason LB 99 Ohio 1993-94 5 0 Carwell, Larry DB 41 Iowa State 1969-72 51 38 Cash, Rick DT 63 N.E. Missouri 1972-73 28 27 Casllas, Jonathan LB 52 Wisconsin 2014 8 3 Cassel, Matt 08 16 Southern Cal 2005-08 30 15 Cavanaugh, Matt 08 12 Pittsburgh 1978-82 52 15 Caveness, Ron LB 51 Arkansas 1966-69 NA NA Caveness, Ron LB 51 Arkansas 1966-69 NA NA Centers, Larry FB 31 Stephen F. Austin 2003 9 3 Chandler, Edgar LB 50 Georgia 1973 12 11 Chandler, Edgar LB 50 Georgia 1973 12 11 Chapter, Jape							
Carwell, Larry							
Cash, Rick DT 63 N.E. Missouri. 1972-73. 2.8 27 Casillas, Jonathan LB 52 Wisconsin. 2014. 8 3 Cassel, Matt 08 16 Southern Cal. 2005-08 30 15 Catanto, Alcides LB 54 Rutgers 1995-5 12 0 Cavanaugh, Matt 08 12 Pittsburgh 1978-82 5.5 2.5 15 Caveness, Ron LB 51 Arkansas 1968-69 NA NA Centers, Larry FB 31 Stephen F. Austlin. 2003. 9 3 Chandler, Edgar LB 50 Georgia 1973. 12 11 Chandler, Scott TE 57.82 Oklahoma 2015. 15 4 Chaple, Dave P 10 U.C-Santa Barbara 2015 15 4 Chaple, John DB 25 Purdue 1967-69 39 37 <t< td=""><td></td><td></td><td></td><td></td><td></td><td></td><td></td></t<>							
Casillas, Jonathan LB 52 Wisconsin 2014 8 3 Cassel, Matt QB 16 Southern Cal 2005-08 33 15 Catanho, Aicides LB 54 Rutgers 1995 12 0 Cavaneas, Ron LB 51 Arkansas 1968-69 NA							
Cassel, Matt OB 16 Southern Cal. 2005-08 30 15 Catanho, Alcides LB 54 Rutgers 1995 12 0 Cavanaugh, Matt 08 12 Pittsburgh 1978-82 52 15 Caveness, Ron LB 51 Arkansas 1968-69 NA NA Centers, Larry FB 31 Stephen F. Austin 2003 9 3 Chandler, Al TE 57,82 Oklahoma 1976-79 39 6 Chandler, Edgar LB 50 Georgia 1973 12 11 Chandler, Scott TE 88 Iowa 2015 15 4 Chaple, Dave P 10 UC-Santa Barbara 1974 5 0 Charles, John DB 25 Purdue 1967-69 39 37 Chatham, Matt LB 58 South Dakota 2000-05 66 4 Cherry, J'Brod							
Catanho, Alcides LB 54 Rutgers 1995 12 0 Cavaneugh, Matt QB 12 Pittsburgh 1978-82 55 15 55 55 15 55 55 15 6 NA NA NA Cavaness, Ron LB 51 Arkansas 1968-69 NA NA NA Cavaness, Ron LB 50 Arkansas 1968-69 NA NA NA Cavaness, Ron LB 50 Cherler 1868-69 NA NA NA Cavaness, Ron LB 50 Chelder NA 13 Centrolled Cavanes, Son 1976-79 33 37 15 A Chaple Cavanes 100 Cavanes 100 Cavanes							
Caveness, Ron LB 51 Arkansas 1978-82 52 15 Caveness, Ron LB 51 Arkansas 1968-69 NA NA NA Centers, Larry FB 31 Stephen F. Austin 2003 9 3 Chandler, Al TE 57,82 Oklahoma 1976-79 39 6 Chandler, Edgar LB 50 Georgia 1973 12 11 Chandler, Scott TE 88 lowa 2015 15-5 4 Chadler, Scott TE 88 lowa 2015 15-5 4 Chades, John DB 25 Purdue 1967-69 33 -3 6 6 4 Cherry, Je'Rod S 30 California 2001-04 55 0 0 6 6 4 Cherry, Julan CB 32 Arizona State 1999 0 0 0 0 6 6 4							
Caveness, Ron LB 51 Arkansas 1968-69 NA NA Centers, Larry FB 31 Stephen F. Austin 2003 9 3 6 Chandler, Al TE 57,82 Oklahoma 1976-79 39 6 Chandler, Edgar LB 50 Georgia 1973 .12 11 Chandler, Scott TE 88 lowa 2015 .15 .4 Chapple, Dave P 10 UC-Santa Barbara 1974 .5 .0 Charlos, John DB 25 Purdue 1967-69 .39 .37 Chatham, Matt LB 58 South Dakota 2000-05 .66 .4 Cherry, J'Uan CB 32 Arizona State 1999 .0 .0 Chery, J'Uan CB 32 Arizona State 1999 .0 .0 Chery, J'Uan CB 32 Arizona State 1999 .0 .0 <td< td=""><td></td><td></td><td></td><td></td><td></td><td></td><td></td></td<>							
Centers, Larry FB 31 Stephen F. Austin. 2003. .9 .3 Chandler, Al TE 57,82 Oklahoma 1976-79 .39 .6 Chandler, Edgar LB 50 Georgia. 1973 .12 .11 Chandler, Scott TE 88 Iowa .2015 .15 .4 Chapple, Dave P 10 U. C-Santa Barbara .1974 .5 .0 Charles, John DB 25 Purdue .1967-69 .39 .37 Chatham, Matt LB 58 South Dakota .2000-05 .66 .4 Cherry, Juan CB 32 Arizona State .1999 .0 .0 Chery, Juan CB 32 Arizona State .1999 .0 .0 Cheyunski, Jim LB 50 Syracuse .1968-72 .66 .55 Childress, Bam WR 13 Ohio State .2005-06 .3 .0 <	-			J			
Chandler, Al TE 57,82 Oklahoma 1976-79 39 6 Chandler, Edgar LB 50 Georgia 1973 12 11 Chandler, Scott TE 88 Iowa 2015 15 4 Chapple, Dave P 10 UC-Santa Barbara 1974 .5 .0 Charles, John DB 25 Purdue 1967-69 .39 .37 Chatham, Matt LB 58 South Dakota .2000-05 .66 .4 Cherry, JeRod S 30 California .2001-04 .55 .0 Cherry, JUan CB 32 Arizona State .1999 .0 .0 Cheyunski, Jim LB 50 Syracuse .1968-72 .66 .55 Childress, Bam WR 13 Ohio State .2005-06 .3 .0 Childress, Fred OG 61 Arkansas .1991 .15 .1 Childress, Fred		FB	31				
Chandler, Edgar LB 50 Georgia 1973 12 11 Chanple, Dave P 10 UC-Santa Barbara 2015 15 4 Chapple, Dave P 10 UC-Santa Barbara 1974 .5 0 Charles, John DB 25 Purdue 1967-69 39 37 Chatham, Matt LB 58 South Dakota 2000-05 66 4 Cherry, Je'Rod S 30 California 2001-04 .55 0 Cherry, JUan CB 32 Arizona State 1999 .0 0 Chery, JUan LB 50 Syracuse 1968-72 66 .55 Childress, Bam WR 13 Ohio State 2005-06 3 .0 Childress, Fred O6 61 Arkansas 1991 .15 .1 Childress, Ream WR 13 Ohio State 2005-06 3 .0 Childress, Bam							
Chandler, Scott TE 88 Iowa 2015 15 4 Chapple, Dave P 10 UC-Santa Barbara 1974 5 0 Charles, John DB 25 Purdue 1967-69 39 37 Chatham, Matt LB 58 South Dakota 2000-05 66 4 Cherry, Je'Rod S 30 California 2001-04 55 0 Cherry, J'Juan CB 32 Arizona State 1999 0 0 0 Cheyunski, Jim LB 50 Syracuse 1968-72 66 -55 Childress, Bam WR 13 Ohio State 2005-06 3 0 Childress, Fred OG 61 Arkansas 1991 15 1 Childress, Fred OG 61 Arkansas 1991 15 1 Childress, Fred OG 61 Arkansas 1991 15 1 Chilton, Gene <td></td> <td>LB</td> <td></td> <td></td> <td></td> <td></td> <td></td>		LB					
Chapple, Dave P 10 UC-Santa Barbara 1974 .5 0 Charles, John DB 25 Purdue 1967-69 .39 .37 Chatham, Matt LB 58 South Dakota .2000-05 .66 .4 Cherry, J'Paran CB 3 California .2001-04 .55 .0 Cheyunski, Jim LB 50 Syracuse .1968-72 .66 .55 .0 Childress, Bam WR 13 Ohio State .2005-06 .3 .0 Childress, Fred OG 61 Arkansas .1991 .15 .1 Childress, Fred OG 61 Arkansas .1991 .1 .1 <tr< td=""><td></td><td>TE</td><td>88</td><td></td><td></td><td></td><td></td></tr<>		TE	88				
Charles, John DB 25 Purdue 1967-69 39 37 Chatham, Matt LB 58 South Dakota 2000-05 66 4 Cherry, Je'Rod S 30 California 2001-04 55 0 Cherry, Julan CB 32 Arizona State 1999 0 0 Cheyunski, Jim LB 50 Syracuse 1968-72 66 .55 Childress, Bam WR 13 Ohio State 2005-06 3 0 Childress, Fred OG 61 Arkansas 1991 15 1 Childress, Fred OG </td <td></td> <td>Р</td> <td>10</td> <td></td> <td></td> <td></td> <td></td>		Р	10				
Chatham, Matt LB 58 South Dakota 2000-05 .66 .4 Cherry, Je'Rod S 30 California 2001-04 .55 .0 Cherry, J'Juan CB 32 Arizona State 1999 .0 .0 Cheyunski, Jim LB 50 Syracuse 1968-72 .66 .55 Childress, Bam WR 13 Ohio State 2005-06 .3 .0 Childress, Bam WR 13 Ohio State 2005-06 .3 .0 Childress, Fred OG 61 Arkansas .1991 .15 .1 Childress, Bam MR 33 North Carolina .1996 .3 .3 Chi							
Cherry, J'Juan CB 32 Arizona State 1999 0 0 Cheyunski, Jim LB 50 Syracuse 1968-72 66 55 Childress, Bam WR 13 Ohio State 2005-06 3 0 Childross, Fred OG 61 Arkansas 1991 15 1 Childross, Barton Call 15 1 1 1 1 Christy, Richard RB 23 North Carolina 1990-92 36 35 Christy, Richard RB 25 Pittsburgh 1992-94 34 30 Clark, Rico B <td></td> <td>LB</td> <td></td> <td></td> <td></td> <td></td> <td></td>		LB					
Cherry, J'Juan CB 32 Arizona State 1999 0 0 Cheyunski, Jim LB 50 Syracuse 1968-72 66 55 Childress, Bam WR 13 Ohio State 2005-06 3 0 Childross, Fred OG 61 Arkansas 1991 15 1 Childross, Barton Call 15 1 1 1 1 Christy, Richard RB 23 North Carolina 1990-92 36 35 Christy, Richard RB 25 Pittsburgh 1992-94 34 30 Clark, Rico B <td>Cherry, Je'Rod</td> <td>S</td> <td>30</td> <td>California</td> <td>2001-04</td> <td>55</td> <td>0</td>	Cherry, Je'Rod	S	30	California	2001-04	55	0
Cheyunski, Jim LB 50 Syracuse 1968-72 .66 .55 Childress, Bam WR 13 Ohio State .2005-06 .3 .0 Childress, Fred OG 61 Arkansas 1991 .15 .1 Chilton, Gene C 63 Texas .1990-92 .36 .35 Christy, Richard RB 23 North Carolina .1960 .13 NA Chung, Eugene OL 69 Virginia Tech .1992-94 .34 .30 Chung, Patrick S 25,23 Oregon .2009-12, 2014-18 .128 .100 Cindrich, Ralph LB 55 Pittsburgh .1972 .12 .3 Claridge, Ryan LB 47 UNLV .2005 .0 .0 Clark, Allan RB 35 Northern Arizona .1979-80 .27 .0 Clark, Gail LB 54 Michigan State .1979-80 .27 .0			32				
Childress, Bam WR 13 Ohio State 2005-06 3 0 Childress, Fred OG 61 Arkansas 1991 15 1 Childress, Fred OG 61 Arkansas 1991 15 1 Chirlsty, Richard RB 23 North Carolina 1960 13 NA Chung, Eugene OL 69 Virginia Tech 1992-94 34 30 Chung, Patrick S 25,23 Oregon 2009-12, 2014-18 128 100 Cindrich, Ralph LB 55 Pittsburgh 1972 12 33 Claridge, Ryan LB 47 UNLV 2005 0 0 Clark, Allan RB 35 Northern Arizona 1979-80 27 0 Clark, Gail LB 54 Michigan State 1974 8 0 Clark, Rico CB 39 Louisville 1971 2 0 Clark, Steve		LB	50				
Childress, Fred OG 61 Arkansas 1991 .15 .1 Childron, Gene C 63 Texas 1990-92 .36 .35 Christy, Richard RB 23 North Carolina 1960 .13 NA Chung, Patrick S 25 North Carolina 1996 .34 .30 Chung, Patrick S 25,23 Oregon .2009-12, 2014-18 .128 .10 Cindrich, Ralph LB 55 Pittsburgh .1972 .12 .3 Clark, Balph LB 47 UNLV .2005 .0 .0 Clark, Blan RB 35 Northern Arizona .1978-80 .27 .0 Clark, Gail LB 54 Michigan State .1974 .8 .0 Clark, Phil DB 22 Northwestern .1971 .2 .0 Clark, Rico CB 39 Louisville .1999 .1 .0 Cla		WR	13				
Chilton, Gene C 63 Texas 1990-92 36 35 Christy, Richard RB 23 North Carolina 1960 13 NA Chung, Eugene OL 69 Virginia Tech 1992-94 .34 .30 Chung, Patrick S 25,23 Oregon .2009-12, 2014-18 128 100 Cindrich, Ralph LB 55 Pittsburgh .1972 .12 .3 Claridge, Ryan LB 47 UNLV .2005 .0 .0 Clark, Allan RB 35 Northern Arizona .1979-80 .27 .0 Clark, Allan RB 35 Northern Arizona .1979-80 .27 .0 Clark, Gail LB 54 Michigan State .1974 .8 .0 Clark, Phil DB 22 Northwestern .1971 .2 .0 Clark, Steve DE 65 Kansas State .1999 .1 .0		OG	61	Arkansas	1991	15	1
Christy, Richard RB 23 North Carolina 1960 13 NA Chung, Eugene OL 69 Virginia Tech 1992-94 34 30 Chung, Patrick S 25,23 Oregon 2009-12, 2014-18 128 100 Cindrich, Ralph LB 55 Pittsburgh 1972 12 3 Claridge, Ryan LB 47 UNLV 2005 0 0 Clark, Allan RB 35 Northern Arizona 1979-80 27 0 Clark, Gail LB 54 Michigan State 1974 8 0 Clark, Rico CB 39 Louisville 1971 2 0 Clark, Rico CB 39 Louisville 1999 1 0 Clark, Steve DE 65 Kansas State 1981 7 0 Clark, Steve DE 65 Kansas State 1981 7 0 Clay, Willie		С	63	Texas	1990-92	36	35
Chung, Eugene OL 69 Virginia Tech 1992-94 34 30 Chung, Patrick S 25,23 Oregon 2009-12, 2014-18 128 100 Cindrich, Ralph LB 55 Pittsburgh 1972 12 3 Claridge, Ryan LB 47 UNLV 2005 0 0 Clark, Allan RB 35 Northern Arizona 1979-80 27 0 Clark, Gail LB 54 Michigan State 1974 8 0 Clark, Gail LB 54 Michigan State 1974 8 0 Clark, Rico CB 39 Louisville 1999 1 0 Clark, Rico CB 39 Louisville 1999 1 0 Clark, Steve DE 65 Kansas State 1981 7 0 Clark, Willie FS 32 Georgia Tech 1996-98 48 48 Clayborn, Adrian		RB	23	North Carolina	1960	13	NA
Cindrich, Ralph LB 55 Pittsburgh 1972 12 3 Claridge, Ryan LB 47 UNLV 2005 0 0 0 Clark, Allan RB 35 Northern Arizona 1979-80 27 0 Clark, Cail LB 54 Michigan State 1974 8 0 Clark, Phil DB 22 Northwestern 1971 2 0 Clark, Rico CB 39 Louisville 1999 1 0 Clark, Steve DE 65 Kansas State 1981 7 0 Clay, Willie FS 32 Georgia Tech 1996-98 48 48 Clayborn, Adrian DE 94 Iowa 2018 14 1 Clayborn, Raymond CB 26 Texas 1977-89 191 165 Clayton, Stan OT 76 Penn State 1990 11 3 Cleeland, Cameron	•	OL	69	Virginia Tech	1992-94	34	30
Cindrich, Ralph LB 55 Pittsburgh 1972 12 3 Claridge, Ryan LB 47 UNLV 2005 0 0 0 Clark, Allan RB 35 Northern Arizona 1979-80 .27 0 Clark, Cail LB 54 Michigan State 1974 .8 0 Clark, Phil DB 22 Northwestern 1971 .2 0 Clark, Rico CB 39 Louisville 1999 .1 .0 Clark, Steve DE 65 Kansas State 1981 .7 .0 Clay, Willie FS 32 Georgia Tech 1996-98 .48 .48 Clayborn, Adrian DE 94 Iowa .2018 .14 .1 Clayborn, Raymond CB 26 Texas 1977-89 .191 .165 Clayton, Stan OT 76 Penn State 1990 .11 .3 Cleeland, C		S	25,23				
Clark, Allan RB 35 Northern Arizona 1979-80 27 0 Clark, Gail LB 54 Michigan State 1974 8 0 Clark, Phil DB 22 Northwestern 1971 2 0 Clark, Prio CB 39 Louisville 1999 1 0 Clark, Steve DE 65 Kansas State 1981 7 0 Clay, Willie FS 32 Georgia Tech 1996-98 48 48 Clayborn, Adrian DE 94 Iowa 2018 14 1 Claytorn, Raymond CB 26 Texas 1977-89 191 165 Claytorn, Stan OT 76 Penn State 1990 11 3 Cleeland, Cameron TE 85 Washington 2002 12 1 Cleevland, Asante TE 44 Miami (Fla) 2015 4 1 Clayton, Thomas	-	LB	55	Pittsburgh	1972	12	3
Clark, Allan RB 35 Northern Arizona 1979-80 27 0 Clark, Gail LB 54 Michigan State 1974 8 0 Clark, Phil DB 22 Northwestern 1971 2 0 Clark, Prio CB 39 Louisville 1999 1 0 Clark, Steve DE 65 Kansas State 1981 7 0 Clay, Willie FS 32 Georgia Tech 1996-98 48 48 48 Clayborn, Adrian DE 94 Iowa 2018 14 1 1 1 14 1 1 1 1 165 165 165 165 165 165 165 165 165 165 165 165 165 165 165 165 165 165 160 160 160 160 160 160 160 160 160 160 160 160 <t< td=""><td>Claridge, Ryan</td><td>LB</td><td>47</td><td>UNLV</td><td>2005</td><td>0</td><td>0</td></t<>	Claridge, Ryan	LB	47	UNLV	2005	0	0
Clark, Phil DB 22 Northwestern 1971 2 0 Clark, Rico CB 39 Louisville 1999 1 0 Clark, Steve DE 65 Kansas State 1981 7 0 Clay, Willie FS 32 Georgia Tech 1996-98 48 48 Clayborn, Adrian DE 94 Iowa 2018 14 1 Clayborn, Raymond CB 26 Texas 1977-89 191 165 Clayton, Stan OT 76 Penn State 1990 11 35 Clealand, Cameron TE 85 Washington 2002 12 1 Cleveland, Asante TE 44 Miami (Fla.) 2015 4 1 Clayton, Thomas RB 22 Kansas State 2010 1 0 Cloud, Michael RB 21 Boston College 2003, 2005 11 1 Cloutier, Dave		RB	35	Northern Arizona	1979-80	27	0
Clark, Phil DB 22 Northwestern 1971 2 0 Clark, Rico CB 39 Louisville 1999 1 0 Clark, Steve DE 65 Kansas State 1981 7 0 Clay, Willie FS 32 Georgia Tech 1996-98 48 48 Clayborn, Adrian DE 94 Iowa 2018 14 1 Clayborn, Raymond CB 26 Texas 1977-89 191 165 Clayton, Stan OT 76 Penn State 1990 11 3 Cleeland, Cameron TE 85 Washington 2002 12 1 Cleveland, Asante TE 44 Miami (Fla.) 2015 4 1 Clayton, Thomas RB 22 Kansas State 2010 1 0 Cloud, Michael RB 21 Boston College 2003, 2005 111 1 Cloutier, Dave	Clark, Gail	LB	54	Michigan State	1974	8	0
Clark, Steve DE 65 Kansas State 1981 7 0 Clay, Willie FS 32 Georgia Tech 1996-98 48 .48 <t< td=""><td></td><td>DB</td><td>22</td><td>Northwestern</td><td>1971</td><td>2</td><td>0</td></t<>		DB	22	Northwestern	1971	2	0
Clay, Willie FS 32 Georgia Tech	Clark, Rico	CB	39	Louisville	1999	1	0
Clayborn, Adrian DE 94 lowa 2018 14 .1 Clayborn, Raymond CB 26 Texas 1977-89 191 .165 Clayton, Stan OT 76 Penn State 1990 .11 .3 Cleeland, Cameron TE 85 Washington 2002 .12 .1 Cleveland, Asante TE 44 Miami (Fla.) 2015 .4 .1 Clayton, Thomas RB 22 Kansas State .2010 .1 .0 Cloud, Michael RB 21 Boston College .2003, 2005 .11 .1 Cloutier, Dave DB 28 Maine .1964 .12 NA Coates, Ben TE 87 Livingstone .1991-99 .142 .105 Cobbs, Cedric RB 34 Arkansas .2004 .4 .0 Cobbs, Duffy DB 43 Penn State .1987 .3 .0 Coffey,		DE	65	Kansas State	1981	7	0
Clayborn, Raymond CB 26 Texas 1977-89 191 165 Clayton, Stan OT 76 Penn State 1990 11 3 Cleeland, Cameron TE 85 Washington 2002 12 1 Cleveland, Asante TE 44 Miami (Fla.) 2015 4 1 Clayton, Thomas RB 22 Kansas State 2010 1 0 Cloud, Michael RB 21 Boston College 2003, 2005 11 1 0 Cloutier, Dave DB 28 Maine 1964 12 NA Coates, Ben TE 87 Livingstone 1991-99 142 105 Cobbs, Cedric RB 34 Arkansas 2004 4 0 Cobbs, Duffy DB 43 Penn State 1987 3 0 Coffey, Wayne WR 83 SW Texas State 1987 3 2 Cohen,	Clay, Willie	FS	32	Georgia Tech	1996-98	48	48
Clayton, Stan OT 76 Penn State 1990 11 3 Cleeland, Cameron TE 85 Washington 2002 12 .1 Cleveland, Asante TE 44 Miami (Fla.) .2015 4 .1 Clayton, Thomas RB 22 Kansas State .2010 .1 .0 Cloud, Michael RB 21 Boston College .2003, 2005 .11 .1 Cloutier, Dave DB 28 Maine .1964 .12 NA Coates, Ben TE 87 Livingstone .1991-99 .142 .105 Cobbs, Cedric RB 34 Arkansas .2004 4 .0 Cobbs, Duffy DB 43 Penn State .1987 .3 .0 Coffey, Wayne WR 83 SW Texas State .1987 .3 .2 Cohen, Abe OG 62 Tennessee-Chattanooga .1960 .14 NA	Clayborn, Adrian	DE	94	lowa	2018	14	1
Cleeland, Cameron TE 85 Washington 2002 12 .1 Cleveland, Asante TE 44 Miami (Fla.) 2015 4 .1 Clayton, Thomas RB 22 Kansas State .2010 .1 .0 Cloud, Michael RB 21 Boston College .2003, 2005 .11 .1 Cloutier, Dave DB 28 Maine .1964 .12 NA Coates, Ben TE 87 Livingstone .1991-99 .142 .105 Cobbs, Cedric RB 34 Arkansas .2004 .4 .0 Cobbs, Duffy DB 43 Penn State .1987 .3 .0 Coffey, Wayne WR 83 SW Texas State .1987 .3 .2 Cohen, Abe OG 62 Tennessee-Chattanooga .1960 .14 NA	Clayborn, Raymond	CB	26	Texas	1977-89	191	165
Cleeland, Cameron TE 85 Washington 2002 12 .1 Cleveland, Asante TE 44 Miami (Fla.) .2015 4 .1 Clayton, Thomas RB 22 Kansas State .2010 .1 .0 Cloud, Michael RB 21 Boston College .2003, 2005 .11 .1 Cloutier, Dave DB 28 Maine .1964 .12 NA Coates, Ben TE 87 Livingstone .1991-99 .142 .105 Cobbs, Cedric RB 34 Arkansas .2004 .4 .0 Cobbs, Duffy DB 43 Penn State .1987 .3 .0 Coffey, Wayne WR 83 SW Texas State .1987 .3 .2 Cohen, Abe OG 62 Tennessee-Chattanooga .1960 .14 NA	Clayton, Stan	OT	76	Penn State	1990	11	3
Clayton, Thomas RB 22 Kansas State 2010 .1 .0 Cloud, Michael RB 21 Boston College .2003, 2005 .11 .1 Cloutier, Dave DB 28 Maine .1964 .12 NA Coates, Ben TE 87 Livingstone .1991-99 .142 .105 Cobbs, Cedric RB 34 Arkansas .2004 .4 .0 Cobbs, Duffy DB 43 Penn State .1987 .3 .0 Coffey, Wayne WR 83 SW Texas State .1987 .3 .2 Cohen, Abe OG 62 Tennessee-Chattanooga .1960 .14 NA		TE	85	Washington	2002	12	1
Clayton, Thomas RB 22 Kansas State 2010 .1 .0 Cloud, Michael RB 21 Boston College .2003, 2005 .11 .0 .1 .1 .0 .1 .1 .0 .1 .1 .0 .1 .0 .1 .1 .1 .1 .0 .1 <td></td> <td>TE</td> <td>44</td> <td>Miami (Fla.)</td> <td>2015</td> <td>4</td> <td>1</td>		TE	44	Miami (Fla.)	2015	4	1
Cloud, Michael RB 21 Boston College 2003, 2005 11 .1 Cloutier, Dave DB 28 Maine 1964 .12 NA Coates, Ben TE 87 Livingstone 1991-99 .142 .105 Cobbs, Cedric RB 34 Arkansas .2004 .4 .0 Cobbs, Duffy DB 43 Penn State .1987 .3 .0 Coffey, Wayne WR 83 SW Texas State .1987 .3 .2 Cohen, Abe OG 62 Tennessee-Chattanooga .1960 .14 NA							
Cloutier, Dave DB 28 Maine 1964 12 NA Coates, Ben TE 87 Livingstone 1991-99 142 105 Cobbs, Cedric RB 34 Arkansas 2004 4 0 Cobbs, Duffy DB 43 Penn State 1987 3 0 Coffey, Wayne WR 83 SW Texas State 1987 3 2 Cohen, Abe OG 62 Tennessee-Chattanooga 1960 14 NA				Boston College	2003, 2005	11	1
Coates, Ben TE 87 Livingstone 1991-99 .142 105 Cobbs, Cedric RB 34 Arkansas .2004 .4 .0 Cobbs, Duffy DB 43 Penn State .1987 .3 .0 Coffey, Wayne WR 83 SW Texas State .1987 .3 .2 Cohen, Abe OG 62 Tennessee-Chattanooga .1960 .14 NA							
Cobbs, Cedric RB 34 Arkansas 2004 4 0 Cobbs, Duffy DB 43 Penn State 1987 3 0 Coffey, Wayne WR 83 SW Texas State 1987 3 2 Cohen, Abe OG 62 Tennessee-Chattanooga 1960 14 NA							
Cobbs, Duffy DB 43 Penn State 1987 3 0 Coffey, Wayne WR 83 SW Texas State 1987 3 2 Cohen, Abe OG 62 Tennessee-Chattanooga 1960 14 NA			34				
Coffey, Wayne WR 83 SW Texas State 1987 3 2 Cohen, Abe OG 62 Tennessee-Chattanooga 1960 14 NA			43				
•		WR	83	SW Texas State	1987	3	2
Cohen, Landon DL 66,98 Ohio	Cohen, Abe	OG	62	Tennessee-Chattanooga	1960	14	NA
	Cohen, Landon	DL	66,98	Ohio	2010, 2011	3	1

Cole Marquice CB 23 Northwestern 2012-13 27 11 Coleman, Chemis LB 53 Mississippi 1971 8. 0 0 Coleman, Chemis LB 53 Mississippi 1971 8. 0 0 Coleman, Eric DB 22 Wyoming 1989-90 7. 15. 0 0 Coleman, Fred WR 44 Washington 2001-02 9 9 0 Coleman, Justin DB 22 Tennessee 2015-16 20 3 0 Coleman, Justin DB 22 Tennessee 2015-16 20 3 0 Coleman, Pat WR 10 BYU 2013 7. 1 0 Collie, Austin WR 10 BYU 2013 7. 1 1 0 Collie, Austin WR 10 BYU 2013 7. 1 1 0 Collie, Samile LB 91 Southern Mississippi 2013-16 50 . 41 Collins, Todd LB 54,59 Carson-Newman 1992-94,96-98 7. 76 53 Collins, Tody RB 33 East Carolina 1981-87 102 83 Collins, Tony RB 33 East Carolina 1981-87 102 83 Collins, Tony RB 33 East Carolina 1981-87 102 83 Collins, Fori DE 92 California 1995-99 64 27 Colon, Harry S 40 Missouri 1991 1 16 44 Collins, Gosevelt LB 59 Purdue 2003-08 65 64 27 Colon, Nosevelt LB 59 Purdue 2003-08 65 42 Connolly, Dan OL 63 Southeast Missouri State 2000-03 65 42 Connolly, Dan OL 63 Southeast Missouri State 2000-103 34 3 4 3 Connolly, Dan OL 63 Southeast Missouri State 2008-14 85 77 Condon, Tom OG 63 Boston College 1985 1. 0 Octosk, Brandin WR 40 R9 Washington 2016 0 0 0 Corosen, January Base S 10 Washington 2016 0 0 0 0 Corosen, January Base S 10 Washington 2016 0 0 0 0 0 0 0 0 0 0 0 0 0 0 0 0 0 0	NAME Colclough, Jim	POS. WR	# 81	COLLEGE		GP 124	GS
Coleman, Dennis LB	Cole, Marquice	CB	23	Northwestern	2012-13	27	1
Coleman, Eric DB 22 Wyoming 1989-90 15 0 Coleman, Fred WR 84 Washington 2001-02 9 0 Coleman, Pat WR 47 Mississippi 1990 1 0 Collien, Sustin WR 47 Mississippi 1990 1 0 Collins, Jamie LB 91 Southern Mississippi 2013-16 50 50 41 Collins, Tony RB 33 East Carolina 1992-94, 96-98 76 55 50 41 Collon, Ferric DE 92 California 1995-99 64 27 66 27 66 27 66 27 66 27 66 27 66 20 66 42 77 66 53 60 66 42 77 76 53 60 66 42 77 70 66 22 60 66 42 72 70	Coleman, Corey	WR	10	Baylor	2018	0	0
Coleman, Fred WR 84 Washington 2001-02 9 0 3 Coleman, Justin DB 22 Tennessee 2015-16 20 3 Coleman, Pat WR 47 Mississippi 1990 1 0 Collins, Jamie LB 91 Subthern Mississippi 2013 7 1 Collins, Tod LB 54,59 Carson-Newman 1992-94,96-98 76 53 Collins, Tomy RB 33 East Carolina 1991-99 64 27 Colon, Ferric DE 92 California 1995-99 64 27 Colon, Alary S 40 Missouri 1991 16 44 Collon, George OT 63 Maryland 1995-99 64 27 Colon, Alary S 40 Missouri 1991 16 44 Colon, Dick S 22 Cell Fill 99 10 40 Co	Coleman, Dennis	LB	53	Mississippi	1971	8	0
Coleman, Justin DB 2.2 Tennessee. 2015-16. 2.0 .3 Coleman, Pat WR 47 Mississippi. 1990 .1 .0 Collins, Jamie LB 91 Southern Mississippi. 2013-16. .50 .4 Collins, Jord LB 54,59 Carson-Newman 1992-94,96-98. 76. .53 Collins, Jord LB 54,59 Carson-Newman 1992-94,96-98. 76. .53 Collins, Jord LB 54,59 Carson-Newman 1992-94,96-98. 76. .53 Collins, Ferric DE 22 California 1995-99. .64. .27 Colon, Ferric DE 92 California 1995-99. .64. .27 Colon, Birc Colonal Mary B 33 Bast Carolina 1991. .16 .14 Condon, Tom OG 63 Boston College 1995. .14 .00 Compton, Mike C-G 77 West Winginia <td>Coleman, Eric</td> <td>DB</td> <td>22</td> <td>Wyoming</td> <td>1989-90</td> <td>15</td> <td>0</td>	Coleman, Eric	DB	22	Wyoming	1989-90	15	0
Collie, Austin WR	Coleman, Fred	WR	84	Washington	2001-02	9	0
Collies, Jamie WR 10 BYU 2013 7. 1. Collins, Jamie LB 91 Southern Mississippi 2013-16 .50 .41 Collins, Tord LB 54,59 Carson-Newman 1992-34, 69-98 .76 .53 Collins, Ferric DE 92 California 1998-199 .64 .27 Colon, Harry S 40 Missouri 1991 .16 .44 Colton, George OT 63 Maryland 1997 .33 .3 Colvin, Rosevelt LB 59 Purdue .2003-08 .65 .42 Compton, Mike C-G 77 West Virginia .2001-03 .34 .34 Condon, Tom OG 63 Southeast Missouri State .2008-14 .855 .71 Condon, Tom C 63 Southeast Missouri State .2008-14 .855 .71 Condon, Tom TE 46,85 Iowa .98 .93 <t< td=""><td>Coleman, Justin</td><td>DB</td><td>22</td><td>Tennessee</td><td>2015-16</td><td>20</td><td>3</td></t<>	Coleman, Justin	DB	22	Tennessee	2015-16	20	3
Collins, Jamie LB 91 Southern Mississippi 2013-16 50 41 Collins, Tondy RB 33 East Carolina 1992-94, 96-98 76 53 Collons, Ferric DE 92 California 1995-99 64 27 Colon, Harry S 40 Missouri 19991 16 14 Colton, George OT 63 Maryland 19987 3 3 Colvin, Rosevelt LB 59 Purdue 2003-08 65 42 Compton, Mike C-6 77 West Virginia 2000-08 65 42 Compton, Mike C-6 77 West Virginia 2000-08 65 42 Compton, Dick S 2 2 Georgia 1998-5 1 0 Conn, Dick S 2 2 Georgia 1995-7 44 5 Conn, Diric S 2 2 Georgia 1995-7 4 <th< td=""><td>Coleman, Pat</td><td>WR</td><td>47</td><td>Mississippi</td><td>1990</td><td>1</td><td>0</td></th<>	Coleman, Pat	WR	47	Mississippi	1990	1	0
Collins, Todd LB 54,59 Carson-Newman 1992-94,96-98 76 .53 Collins, Tony RB 33 East Carolina 1981-87 102 .83 Collons, Ferric DE 92 Califlornia 1995-99 64 .27 Colon, Harry S 40 Missouri 1991 16 .14 Colton, George OT 63 Maryland 1987 3 3 Colvin, Rosevelt LB 59 Purdue 2003-08 .65 .42 Compton, Mike C-6 77 West Virginia 2001-03 .34 .34 Confondon, Tom OG 63 Boston College 1985-5 1 .0 Connolly, Dan OL 63 Southeast Missouri State 2000-13 .45 .1 Connolly, Dan OL 63 Southeast Missouri State 2008-14 .85 .71 Consent, Saradia West Virginia 200-15 .98 3 .0	Collie, Austin	WR	10				
Collins, Tony RB 33 East Carolina 1981-87 102 .83 Collons, Ferric DE 92 California 1995-99 .64 .27 Colon, Harry S 40 Missouri 1991 .16 .14 Colon, George OT 63 Maryland 1987 .3 .3 Colvin, Rosevelt LB 59 Purdue 2003-08 .65 .42 Compton, Mike C-6 77 West Virginia .2001-03 .34 .34 Condon, Tom OG 63 Boston College .1985 .1 .0 Conn, Dick S 22 Georgia .1975-79 .45 .1 .0 Cook, Brandin WR 14 Oregon State .2008-14 .85 .71 Cook, Bradin WR 14 Oregon State .2011 .0 .6 .5 Cook, Bradin WR 14 Oregon State .908 .3 .0 <td>Collins, Jamie</td> <td>LB</td> <td>91</td> <td>Southern Mississippi</td> <td>2013-16</td> <td>50</td> <td>41</td>	Collins, Jamie	LB	91	Southern Mississippi	2013-16	50	41
Collons, Ferric DE 92 California 1995-99 64 .27 Colon, Harry S 40 Missouri 1991 .16 .14 Colton, George OT 63 Maryland .1997 .3 .0 .5 .2 .2 Georgia .1975-79 .45 .1 .1 .0 .0 .6 .1 .0 .0 .6 .1 .0 .0 .0 .0 .0 .0 .0 .0 .0 .0 <td>Collins, Todd</td> <td>LB</td> <td>54,59</td> <td>Carson-Newman</td> <td>1992-94, 96-98</td> <td>76</td> <td>53</td>	Collins, Todd	LB	54,59	Carson-Newman	1992-94, 96-98	76	53
Colon, Harry S 40 Missouri 1991 16 14 Colvin, Rosevelt LB 59 Purdue 2003-08 65 42 Compton, Mike C-G 77 West Virginia 2001-03 34 .34 Condn, Dick S 22 Georgia 1975-79 .45 .1 .0 Conn, Dick S 22 Georgia 1975-79 .45 .1 Connolly, Dan OL 63 Southeast Missouri State 2008-14 .85 .71 Cook, Marv TE 46,85 Iowa .1989-93 .80 .59 Cooks, Farndin WR 14 Oregon State .2017 .16 .15 Cooks, Ference LB 58 Nichols State .1989-93 .80 .59 Cooper, Jonathan G 65 North Carolina .2016 .0 .0 Corbett, Steve OG 62 Boston College .1975 .14 .0	Collins, Tony	RB	33	East Carolina	1981-87	102	83
Coltion, George OT 63 Maryland 1987 3 3 Colvin, Rosevelt LB 59 Purdue 2003-08 65 42 Compton, Mike C-G 77 West Virginia 2001-03 34 34 Condon, Tom OG 63 Boston College 1985 1 0 Connolly, Dan OL 63 Southeast Missouri State 2008-14 85 71 Cook, Mary TE 46,85 lowa 1989-93 80 59 Cooks, Brandin WR 14 Oregon State 2017 16 15 Cooks, Terrence LB 58 Nicholls State 1989-93 80 59 Cooks, Terrence LB 58 Nicholls State 1989-93 3 0 Cooper, Jonathan G 65 Nott Carolina 2016 0 0 Corysetti, Sieve OB 15 Maryland 1968-8 2 0 <th< td=""><td>Collons, Ferric</td><td>DE</td><td>92</td><td></td><td></td><td></td><td></td></th<>	Collons, Ferric	DE	92				
Colvin, Rosevelt LB 59 Purdue 2003-08 65 .42 Compton, Mike C-G 77 West Virginia 2001-03 34 34 Condon, Tom OG 63 Boston College 1985- 1 34 Connolly, Dan OL 63 Southeast Missourl State 2008-14 85 71 Cook, Mary TE 46,85 lowa 1899-93 80 59 Cooks, Brandin WR 14 Oregon State 2017 16 .15 Cooks, Terrence LB 58 Nicholls State 1989 3 0 Cooper, Jonathan G 65 North Carolina 2016 0 0 Corbett, Steve OG 62 Boston College 1975 14 0 Corrorara, Jim QB 15 Maryland 1968 2 0 Corstict, Ray LB 93 Bates 1987 2 0 Costict, Ra	Colon, Harry						
Compton, Mike C-G 77 West Virginia 2001-03 34 .34 Condon, Tom OG 63 Boston College 1985 .1 .0 Conn, Dick S 22 Georgia 1975-79 .45 .1 Conn, Dick S 22 Georgia 1975-79 .45 .1 Conk, Brandin WR 14 Oregon State .2017 .16 .15 Cooks, Terrence LB 58 Nicholls State .1989-93 .80 .59 Cooper, Jonathan G 65 North Carolina .2016 .0 .0 Coper, Jonathan G 65 North Carolina .2016 .0 .0 Coper, Jonathan G 65 North Carolina .2016 .0 .0 Coper, Jonathan G 65 North Carolina .2016 .0 .0 Coper, Jonathan G 6 80 15 Manyland .1989 .3 <	Colton, George						
Condon, Tom OG 63 Boston College 1985. .1 .0 Connolly, Dan OL 63 Southeast Missouri State .1975.79 .45 .1 Connolly, Dan OL 63 Southeast Missouri State .2008.44 .85 .71 Cooks, Brandin WR 14 Oregon State .2017. .16 .15 Cooks, Errence LB 58 Nicholfs State .1989. .3 .0 Cooper, Jonathan G 65 North Carolina .2016 .0 .0 Correctal, Steve OG 62 Boston College .1975. .14 .0 Correctal, Steve OG 62 Boston College .1977.79 .44 .7 Correctal, Rico LB 93 Bates .1987. .2 .0 Costict, Ray LB 55 Mississispipi State .1977.79 .46 .7 Cottrell, Dana LB 45 Syracuse .1982. .0 </td <td>Colvin, Rosevelt</td> <td>LB</td> <td></td> <td></td> <td></td> <td></td> <td></td>	Colvin, Rosevelt	LB					
Conn, Dick S 22 Georgia 1975-79 45 1 Connolly, Dan OL 63 Sootheast Missouri State 2008-14 85 71 Cook, Many TE 46,85 Iowa 1989-93 80 59 Cooks, Brandin WR 14 Oregon State 2017 16 15 Cooks, Ferrence LB 58 Nicholls State 1989 3 0 Cooper, Jonathan G 65 North Carolina 2016 0 0 Corporan, Jim G 65 North Carolina 2016 0 0 Corroran, Jim QB 15 Maryland 1968. 2 0 Corroran, Jim QB 15 Maryland 1968. 2 0 Costict, Ray LB 55 Mississippi State 1977-79 46 7 Cottrell, Dana LB 45 Syracuse 1998. 2 0 Cotwaln, Larry	Compton, Mike	C-G	77				
Connolly, Dan OL 63 Southeast Missouri State 2008-14 .85 .71 Cooks, Marv TE 46,85 lowa .1989-93 .80 .59 Cooks, Ferrence LB 58 Nicholls State .2017 .16 .15 Cooper, Jonathan G 65 North Carolina .2016 .0 .0 Corpett, Steve OG 62 Boston College .1975 .14 .0 Correctan, Jim QB 15 Maryland .1968 .2 .0 Corsett, Rico LB 93 Bates .1987 .2 .0 Costict, Ray LB 55 Mississippi State .1977-79 .46 .7 Cottrell, Dana LB 45 Syracuse .1998 .2 .0 Cowan, Larry RB 44 Jackson State .1987 .2 .0 Cow, Christian LB 51 Western Illinois .2001 .11 .7	Condon, Tom	OG	63				
Cook, Marv TE 46,85 lowa 1989-93 .80 .59 Cooks, Brandin WR 14 Oregon State .2017 .16 .15 Cooks, Ferrence LB 58 Nicholls State .1989 .3 .0 Cooper, Jonathan G 65 North Carolina .2016 .0 .0 Corbett, Steve OG 62 Boston College .1975 .14 .0 Corsetti, Rico LB 93 Bates .1987 .2 .0 Costict, Ray LB 55 Mississippi State .1977-79 .46 .7 Cottrell, Dana LB 45 Syracuse .1998 .2 .0 Costict, Ray LB 45 Syracuse .1998 .2 .0 Cowan, Larry RB 44 Jackson State .1982 .6 .0 Cox, Bryan LB 51 Western Illinois .2001 .11 .7 Cox	Conn, Dick	S	22				
Cooks, Brandin WR 14 Oregon State 2017. 16 .15 Cooks, Ferrence LB 58 Nicholis State 1989. 3 0 Cooper, Jonathan G 65 North Carolina 2016 0 0 Corport, Steve OG 62 Boston College 1975. 14 0 Corcoran, Jim OB 15 Maryland. 1968. 2 0 Corsetti, Rico LB 93 Bates 1987. 2 0 Costict, Ray LB 55 Mississispipi State 1977.79 46 7 Cottrell, Dana LB 45 Syracuse 1998. 2 0 Cowan, Larry RB 44 Jackson State 1998. 2 0 Cowan, Larry RB 44 Jackson State 1998. 2 0 Cown, Christian LB 47 Utah 2011. 0 Crox, Christian LB	Connolly, Dan	OL	63				
Cooks, Terrence LB 58 Nicholls State 1989 3 0 Cooper, Jonathan G 65 North Carolina 2016 0 0 Corbett, Steve OG 62 Boston College 1975 14 0 Corcoran, Jim OB 15 Maryland 1968 2 0 Corsetti, Rico LB 93 Bates 1987 2 0 Costict, Ray LB 55 Mississippi State 1977-79 46 7 Cottrell, Dana LB 45 Syracuse 1998 2 0 Cowan, Larry RB 44 Jackson State 1982 6 0 Cox, Christian LB 51 Western Illinois 2001 11 7 Cox, Christian LB 47 Utah 2011 0 0 Crable, Shawn LB 98 Michigan 2008-10 6 0 Crable, Shawn LB	Cook, Marv	TE	46,85	lowa	1989-93	80	59
Cooper, Jonathan G 65 North Carolina 2016 0 0 Corbett, Steve OG 62 Boston College 1975 14 0 Corcoran, Jim QB 15 Maryland 1968 2 0 Corsetti, Rico LB 93 Bates 1987 2 0 Costict, Ray LB 55 Mississippi State 19977-79 .46 7 Cottrell, Dana LB 45 Syracuse 1998 2 0 Cowan, Larry RB 44 Jackson State 1998 2 0 Cox, Bryan LB 51 Western Illinois 2001 11 7 Cox, Christian LB 47 Utah 2011 0 0 Crabtree, Eric WR 10 Pittsburgh 1971 6 4 Crawford, Elbert OL 65 Arkansas 1990-91 30 16 Crawford, Jim RB	Cooks, Brandin	WR	14	Oregon State	2017	16	15
Corbett, Steve OG 62 Boston College 1975. 14 0 Corcoran, Jim QB 15 Maryland 1968. 2 0 Corsetti, Rico LB 93 Bates. 1987. 2 0 Costict, Ray LB 55 Mississispip State 1977-79 46 7 Cottlrell, Dana LB 45 Syracuse 1998. 2 0 Cowa, Larry RB 44 Jackson State 1982. 6 0 Cox, Bryan LB 51 Western Illinois 2001 11 7 Cox, Christian LB 47 Utah 2011 0 0 Crable, Shawn LB 98 Michigan 2008-10 6 0 Crable, Shawn LB 98 Michigan 2008-10 6 0 Crawford, Elbert OL 65 Arkansas 1991-1 6 4 Crawford, Jim RB	Cooks, Terrence	LB	58				
Corcoran, Jim QB 15 Maryland 1968 2 0 Corsetti, Rico LB 93 Bates 1987 2 0 Costict, Ray LB 55 Mississippi State 1977-79 46 7 Cottrell, Dana LB 45 Syracuse 1998 2 0 Cowan, Larry RB 44 Jackson State 1982 6 0 Cox, Bryan LB 51 Western Illinois 2001 11 7 Cox, Christian LB 47 Utah 2011 0 0 Crabkree, Eric WR 10 Pittsburgh 1971 6 0 Crawford, Elbert OL 65 Arkansas 1990-91 30 16 Crawford, Jim RB 30 Wyoming 1960-64 54 NA Crawford, Jim RB 30 Wyoming 1960-64 54 NA Crawford, Jim RB <th< td=""><td>Cooper, Jonathan</td><td>G</td><td>65</td><td>North Carolina</td><td>2016</td><td>0</td><td>0</td></th<>	Cooper, Jonathan	G	65	North Carolina	2016	0	0
Corsetti, Rico LB 93 Bates 1987 2 0 Costict, Ray LB 55 Mississippi State 1977-79 46 .7 Cottrell, Dana LB 45 Syracuse 1998 .2 .0 Cowan, Larry RB 44 Jackson State 1982 .6 .0 Cox, Bryan LB 51 Western Illinois .2001 .11 .7 Cox, Christian LB 47 Utah .2011 .0 .0 Crable, Shawn LB 98 Michigan .2008-10 .6 .0 Crable, Shawn LB 98 Michigan .2008-10 .6 .0 Crabtree, Eric WR 10 Pittsburgh .1971 .6 .4 Crawford, Jim RB 30 Wyoming .1960-64 .54 NA Crawford, Jim RB 30 Wyoming .1960-64 .54 NA Crawford, Jim <	Corbett, Steve	OG	62	Boston College	1975	14	0
Costict, Ray LB 55 Mississippi State 1977-79 46 7 Cottrell, Dana LB 45 Syracuse 1998 2 0 Cowan, Larry RB 44 Jackson State 1982 6 0 Cox, Bryan LB 51 Western Illinois 2001 11 7 Cox, Christian LB 47 Utah 2011 0 0 Crables, Shawn LB 98 Michigan 2008-10 6 0 Crabtree, Eric WR 10 Pittsburgh 1971 6 4 Crawford, Elbert OL 65 Arkansas 1990-91 30 16 Crawford, Jim RB 30 Wyoming 1960-64 54 NA Crawford, Jim RB 30 Wyoming 1960-64 54 NA Crawford, Jim RB 30 Wyoming 1960-64 54 NA Crawford, Jim RB	Corcoran, Jim	QB	15	Maryland	1968	2	0
Cottrell, Dana LB 45 Syracuse 1998. 2 0 Cowan, Larry RB 44 Jackson State 1982. 6 0 Cox, Bryan LB 51 Western Illinois 2001 11.7 Cox, Christian LB 47 Utah 2011 0 0 Crable, Shawn LB 98 Michigan 2008-10 6 0 Crabfree, Eric WR 10 Pittsburgh 1971. 6 4 Crawford, Elbert 0 6 0 0 Crawford, Jim RB 30 Wyoming 1960-64 54 NA Crawford, Vernon LB 99 Florida State 1997-99 41 1 Creswell, Smiley DE 92 Michigan State 1985-9 0 0 Crittenden, Ray WR 81 Virginia Tech 1939-94 32 4 Croom, Corey RB 26 Ball State <t< td=""><td>Corsetti, Rico</td><td>LB</td><td>93</td><td>Bates</td><td>1987</td><td>2</td><td>0</td></t<>	Corsetti, Rico	LB	93	Bates	1987	2	0
Cowan, Larry RB 44 Jackson State 1982 6 0 Cox, Bryan LB 51 Western Illinois 2001 11 .7 Cox, Christian LB 47 Utah 201 .0 .0 Crable, Shawn LB 98 Michigan 2008-10 .6 .0 Crabtree, Eric WR 10 Pittsburgh .1971 .6 .4 Crawford, Elbert OL 65 Arkansas .1990-91 .30 .16 Crawford, Jim RB 30 Wyoming .1960-64 .54 NA Crawford, Vernon LB 99 Florida State .1997-99 .41 .1 Creswell, Smiley DE 92 Michigan State .1997-99 .41 .1 Creswell, Smiley DE 92 Michigan State .1993-94 .32 .4 Croot, Cored RB 26 Ball State .1993-99 .43 .2 .2	Costict, Ray	LB	55	Mississippi State	1977-79	46	7
Cox, Bryan LB 51 Western Illinois 2001 11. 7 Cox, Christian LB 47 Utah 2011 0 0 Crable, Shawn LB 98 Michigan 2008-10 6 0 Crabtree, Eric WR 10 Pittsburgh 1971. 6 4 Crawford, Elbert OL 65 Arkansas 1990-91 30 16 Crawford, Jim RB 30 Wyoming 1960-64 54 NA Crawford, Vernon LB 99 Florida State 1997-99 41 1 Creswell, Smiley DE 92 Michigan State 1985-5 0 0 Crittenden, Ray WR 81 Virginia Tech 1993-94 32 4 Croson, Corey RB 26 Ball State 1993-95 43 2 Cross, Bob OT 77 Kilgore C.C. 1960 4 NA Crossen, Keion	Cottrell, Dana	LB					
Cox, Christian LB 47 Utah 2011 0 0 Crablee, Shawn LB 98 Michigan 2008-10 6 0 Crabtree, Eric WR 10 Pittsburgh 1971 6 4 Crawford, Elbert OL 65 Arkansas 1990-91 30 16 Crawford, Jim RB 30 Wyoming 1960-64 54 NA Crawford, Vernon LB 99 Florida State 1997-99 41 1 Creswell, Smiley DE 92 Michigan State 1997-99 41 1 Creswell, Smiley DE 92 Michigan State 1997-99 41 1 Creswell, Smiley DE 92 Michigan State 1997-99 41 1 Creswell, Smiley DE 92 Michigan State 1997-99 41 1 Crown, Corey RB 26 Ball State 1993-99 32 4 Cr	Cowan, Larry	RB	44				
Crable, Shawn LB 98 Michigan 2008-10 6 0 Crabtree, Eric WR 10 Pittsburgh 1971 6 .4 Crawford, Elbert OL 65 Arkansas 1990-91 .30 .16 Crawford, Jim RB 30 Wyoming .1960-64 .54 NA Crawford, Vernon LB 99 Florida State .1997-99 .41 .1 Creswell, Smiley DE 92 Michigan State .1993-94 .32 .4 Crosm, Corey RB 26 Ball State .1993-94 .32 .4 Cross, Rob OT 77 Kilgore C.C .1960 .4 NA Crossen, Keion DB 35 Western Carolina .2018 .11 .0 Croston, Cole OL 74 lowa .2017-18 .5 .0 Crouthamel, Jake RB 34 Dartmouth .1960 .2 NA	Cox, Bryan	LB	51				
Crabtree, Eric WR 10 Pittsburgh 1971 6 4 Crawford, Elbert OL 65 Arkansas 1990-91 30 16 Crawford, Jim RB 30 Wyoming 1960-64 54 NA Crawford, Jernon LB 99 Florida State 1997-99 41 1 Creswell, Smiley DE 92 Michigan State 1985- 0 0 Crittenden, Ray WR 81 Virginia Tech 1993-94 32 4 Croom, Corey RB 26 Ball State 1993-95 43 2 4 Cross, Bob OT 77 Kilgore C.C 1960 4 NA Crossen, Keion DB 35 Western Carolina 2018 11 0 Croston, Cole OL 74 Iowa 2017-18 5 0 Crouthamel, Jake RB 34 Dartmouth 1960 2 NA	Cox, Christian	LB	47				
Crawford, Elbert OL 65 Arkansas 1990-91 .30 .16 Crawford, Jim RB 30 Wyoming 1960-64 .54 NA Crawford, Vernon LB 99 Florida State 1997-99 .41 .1 Creswell, Smiley DE 92 Michigan State 1985 .0 .0 Crittenden, Ray WR 81 Virginia Tech 1993-94 .32 .4 Croom, Corey RB 26 Ball State 1993-95 .43 .2 Cross, Bob OT 77 Kilgore C.C 1960 .4 NA Crossen, Keion DB 35 Western Carolina 2018 11 .0 Croston, Cole OL 74 Iowa 2017-18 .5 .0 Crouthamel, Jake RB 34 Dartmouth 1960 2 NA Crow, Albert DT 72 William & Mary 1960 3 NA Cr	Crable, Shawn	LB	98				
Crawford, Jim RB 30 Wyoming 1960-64 .54 NA Crawford, Vernon LB 99 Florida State 1997-99 .41 .1 Creswell, Smiley DE 92 Michigan State .1985 .0 .0 Cittlenden, Ray WR 81 Virginia Tech .1993-94 .32 .4 Croom, Corey RB 26 Ball State .1993-95 .43 .2 Cross, Bob OT 77 Kilgore C.C .1960 .4 NA Crossen, Keion DB 35 Western Carolina .2018 .11 .0 Croston, Cole OL 74 lowa .2017-18 .5 .0 Crouthamel, Jake RB 34 Dartmouth .1960 .2 NA Crow, Albert DT 72 William & Mary .1960 .2 NA Crump, George DE 91 East Carolina .1982-83 .9 .0	Crabtree, Eric	WR	10				
Crawford, Vernon LB 99 Florida State 1997-99 .41 .1 Creswell, Smiley DE 92 Michigan State 1985 .0 .0 Crittenden, Ray WR 81 Virginia Tech 1993-94 .32 .4 Croom, Corey RB 26 Ball State .1993-95 .43 .2 Cross, Bob OT 77 Kilgore C.C .1960 .4 NA Crossen, Keion DB 35 Western Carolina .2018 .11 .0 Croston, Cole OL 74 lowa .2017-18 .5 .0 Crouthamel, Jake RB .34 Dartmouth .1960 .2 .NA Crow, Albert DT 72 William & Mary .1960 .2 .NA Crump, George DE 91 East Carolina .1982-83 .9 .0 Crump, Harry RB 31 Boston College .1963 .14 .NA <	Crawford, Elbert	OL	65	Arkansas	1990-91	30	16
Creswell, Smiley DE 92 Michigan State .1985. .0 .0 Crittenden, Ray WR 81 Virginia Tech 1993-94 32 .4 Croom, Corey RB 26 Ball State 1993-95 .43 .2 Cross, Rob OT 77 Kilgore C.C. .1960 .4 NA Crossen, Keion DB 35 Western Carolina 2018 .11 .0 Croston, Cole OL 74 lowa .2017-18 .5 .0 Crouthamel, Jake RB 34 Dartmouth .1960 .2 .NA Crow, Albert DT 72 William & Mary .1960 .2 .NA Crump, George DE 91 East Carolina .1982-83 .9 .0 Crump, Harry RB 31 Boston College .1963 .14 .NA Crumpler, Alge TE 82 North Carolina .2010 .16 .10	Crawford, Jim	RB	30				
Crittenden, Ray WR 81 Virginia Tech 1993-94 32 4 Croom, Corey RB 26 Ball State 1993-95 43 2 Cross, Bob OT 77 Kilgore C.C 1960 4 NA Crossen, Keion DB 35 Western Carolina 2018 11 0 Croston, Cole OL 74 lowa 2017-18 5 0 Crouthamel, Jake RB 34 Dartmouth 1960 2 NA Crow, Albert DT 72 William & Mary 1960 3 NA Crump, George DE 91 East Carolina 1982-83 9 0 Crump, Harry RB 31 Boston College 1963 14 NA Crumpler, Alge TE 82 North Carolina 2010 16 10 Cryder, Bob OG 75 Alabama 1978-83 75 36 Cudzik, Walt	Crawford, Vernon	LB					
Croom, Corey RB 26 Ball State 1993-95 .43 .2 Cross, Bob OT 77 Kilgore C.C. 1960 .4 NA Crossen, Keion DB 35 Western Carolina .2018 .11 .0 Croston, Cole OL 74 lowa .2017-18 .5 .0 Crouthamel, Jake RB 34 Dartmouth .1960 .2 NA Crow, Albert DT 72 William & Mary .1960 .3 .NA Crump, George DE 91 East Carolina .1982-83 .9 .0 Crump, Harry RB 31 Boston College .1960 .3 .NA Crumpler, Alge TE 82 North Carolina .1982-83 .9 .0 Cryder, Bob OG 75 Alabama .1978-83 .75 .36 Cudzik, Walt OC 54 Purdue .1960-63 .56 NA Cull	Creswell, Smiley	DE	92				
Cross, Bob OT 77 Kilgore C.C. 1960 4 NA Crossen, Keion DB 35 Western Carolina 2018 .11 .0 Croston, Cole OL 74 lowa 2017-18 .5 .0 Crouthamel, Jake RB 34 Dartmouth .1960 .2 .NA Crow, Albert DT 72 William & Mary .1960 .3 .NA Crump, George DE 91 East Carolina .1982-83 .9 .0 Crump, Harry RB 31 Boston College .1963 .14 .NA Crumpler, Alge TE 82 North Corolina .2010 .16 .10 Cryder, Bob OG 75 Alabama .1978-83 .75 .36 Cudzik, Walt OC 54 Purdue .1960-63 .56 .NA Cullors, Derrick RB 29 Murray State (Ky) .1997-99 .31 .1	Crittenden, Ray	WR					
Crossen, Keion DB 35 Western Carolina .2018 .11 .0 Croston, Cole OL 74 lowa .2017-18 5 .0 Crouthamel, Jake RB 34 Dartmouth .1960 .2 .NA Crow, Albert DT 72 William & Mary .1960 .3 .NA Crump, George DE 91 East Carolina .1982-83 .9 .0 Crump, Harry RB 31 Boston College .1963 .14 .NA Crumpler, Alge TE 82 North Carolina .2010 .16 .10 Cryder, Bob OG 75 Alabama .1978-83 .75 .36 Cudzik, Walt OC 54 Purdue .1960-63 .56 .NA Cullors, Derrick RB 29 Murray State (Ky) .1997-99 .31 .1 Cunningham, Jay DB 21 Bowling Green .1965-67 .40 .1*	Croom, Corey	RB	26				
Croston, Cole OL 74 lowa	Cross, Bob	OT	77	Kilgore C.C	1960	4	NA
Crouthamel, Jake RB 34 Dartmouth 1960 2 NA Crow, Albert DT 72 William & Mary 1960 3 NA Crump, George DE 91 East Carolina 1982-83 9 0 Crump, Harry RB 31 Boston College 1963 .14 NA Crumpler, Alge TE 82 North Carolina 2010 .16 .10 Cryder, Bob OG 75 Alabama 1978-83 .75 .36 Cudzik, Walt OC 54 Purdue 1960-63 .56 NA Cullors, Derrick RB 29 Murray State (Ky) 1997-99 .31 .1 Cunningham, Jay DB 21 Bowling Green 1965-67 .40 .1* Cunningham, Jermaine DE 96 Florida .2010-12 .36 .14 Cunningham, Sam RB 39 Southern Cal 1973-79,81-82 107 .94 <td>Crossen, Keion</td> <td>DB</td> <td>35</td> <td></td> <td></td> <td></td> <td></td>	Crossen, Keion	DB	35				
Crow, Albert DT 72 William & Mary 1960 3 NA Crump, George DE 91 East Carolina .1982-83 9 .0 Crump, Harry RB 31 Boston College .1963 .14 NA Crumpler, Alge TE 82 North Carolina .2010 .16 .10 Cryder, Bob OG 75 Alabama .1978-83 .75 .36 Cudzik, Walt OC 54 Purdue .1960-63 .56 NA Cullors, Derrick RB 29 Murray State (Ky) .1997-99 .31 .1 Cunningham, Jay DB 21 Bowling Green .1965-67 .40 .1* Cunningham, Jermaine DE 96 Florida .2010-12 .36 .14 Cunningham, Sam RB 39 Southern Cal .1973-79,81-82 .107 .94 Currier, Bill DB 28 South Carolina .1980 .16 .	·		, ,				
Crump, George DE 91 East Carolina 1982-83 9 0 Crump, Harry RB 31 Boston College 1963 .14 NA Crumpler, Alge TE 82 North Carolina .2010 .16 .10 Cryder, Bob OG 75 Alabama .1978-83 .75 .36 Cudzik, Walt OC 54 Purdue .1960-63 .56 NA Cullors, Derrick RB 29 Murray State (Ky) .1997-99 .31 .1 Cunningham, Jay DB 21 Bowling Green .1965-67 .40 .1* Cunningham, Jermaine DE 96 Florida .2010-12 .36 .14 Cunningham, Sam RB 39 Southern Cal .1973-79,81-82 .107 .94 Currier, Bill DB 28 South Carolina .1980 .16 .0	Crouthamel, Jake						
Crump, Harry RB 31 Boston College 1963. 14 NA Crumpler, Alge TE 82 North Carolina 2010 16 10 Cryder, Bob OG 75 Alabama 1978-83 .75 .36 Cudzik, Walt OC 54 Purdue 1960-63 .56 NA Cullors, Derrick RB 29 Murray State (Ky) 1997-99 .31 .1 Cunningham, Jay DB 21 Bowling Green 1965-67 .40 .1* Cunningham, Jermaine DE 96 Florida .2010-12 .36 .14 Cunningham, Sam RB 39 Southern Cal .1973-79,81-82 .107 .94 Currier, Bill DB 28 South Carolina .1980 .16 .0	Crow, Albert						
Crumpler, Alge TE 82 North Carolina 2010 .16 .10 Cryder, Bob OG 75 Alabama .1978-83 .75 .36 Cudzik, Walt OC 54 Purdue .1960-63 .56 NA Cullors, Derrick RB 29 Murray State (Ky) .1997-99 .31 .1 Cunningham, Jay DB 21 Bowling Green .1965-67 .40 .14 Cunningham, Jermaine DE 96 Florida .2010-12 .36 .14 Cunningham, Sam RB 39 Southern Cal .1973-79,81-82 .107 .94 Currier, Bill DB 28 South Carolina .1980 .16 .0	Crump, George						
Cryder, Bob OG 75 Alabama 1978-83 .75 .36 Cudzik, Walt OC 54 Purdue .1960-63 .56 NA Cullors, Derrick RB 29 Murray State (Ky) 1997-99 .31 .1 Cunningham, Jay DB 21 Bowling Green 1965-67 .40 .1* Cunningham, Jermaine DE 96 Florida .2010-12 .36 .14 Cunningham, Sam RB 39 Southern Cal .1973-79,81-82 .107 .94 Currier, Bill DB 28 South Carolina .1980 .16 .0							
Cudzik, Walt OC 54 Purdue 1960-63 .56 NA Cullors, Derrick RB 29 Murray State (Ky) 1997-99 .31 .1 Cunningham, Jay DB 21 Bowling Green 1965-67 .40 .1¹ Cunningham, Jermaine DE 96 Florida .2010-12 .36 .14 Cunningham, Sam RB 39 Southern Cal .1973-79,81-82 .107 .94 Currier, Bill DB 28 South Carolina .1980 .16 .0	Crumpler, Alge						
Cullors, Derrick RB 29 Murray State (Ky) .1997-99 .31 .1 Cunningham, Jay DB 21 Bowling Green .1965-67 .40 .1* Cunningham, Jermaine DE 96 Florida .2010-12 .36 .14 Cunningham, Sam RB 39 Southern Cal .1973-79,81-82 .107 .94 Currier, Bill DB 28 South Carolina .1980 .16 .0	Cryder, Bob	OG	75				
Cunningham, Jay DB 21 Bowling Green 1965-67 .40 1* Cunningham, Jermaine DE 96 Florida .2010-12 .36 .14 Cunningham, Sam RB 39 Southern Cal .1973-79,81-82 .107 .94 Currier, Bill DB 28 South Carolina .1980 .16 .0							
Cunningham, Jermaine DE 96 Florida 2010-12 36 14 Cunningham, Sam RB 39 Southern Cal 1973-79,81-82 107 94 Currier, Bill DB 28 South Carolina 1980 16 0							
Cunningham, Sam RB 39 Southern Cal 1973-79,81-82 107 94 Currier, Bill DB 28 South Carolina 1980 16 0							
Currier, Bill DB 28 South Carolina1980160	Cunningham, Jermaine	DE					
·							
Cusick, Pete NT 76 Ohio State1975	·						
	Cusick, Pete	NT	76	Ohio State	1975	13	0

- D -

Dalton, Antico	LB	93	Hampton	2000	
Damkroger, Maury	LB	51	Nebraska	1974	
Danenhauer, Bill	DE	77	Emporia	1960	3 NA
Davey, Rohan	QB	6	Louisiana State	2002-04	70
Davis, Adam	G	61	Oklahoma State	2000	00
Davis Andre'	WR	18	Virginia Tech	2005	9 4

NAME Davis, Don	POS.	# 51	COLLEGE		
Davis, Don Davis, Elgin	RB LB	40	Central Florida		
Davis, Eigili Davis, Greg	K	40 5	Citadel		
Davis, Greg Davis, Ja'Gared	LB	53	Southern Methodist		
,	OG	65	Maryland		
Davis, Jack	S	36	Trov		
Davis, Kanorris	S DL		Tennessee-Chattanooga		
Davis, Keionta	WR	42, 58 84	Angelo State		
Davis, Shockmain	WK TE-DE	84 83	Florida State		
Dawson, Bill	DB		Florida State		
Dawson, Duke Jr.		29	N.C. State		
Dawson, Lin	TE	87	N.C. State		
Deaderick, Brandon	DL DE	71			
Dee, Bob	C	89	Holy Cross		
Dellenbach, Jeff	-	66	Wisconsin Middle Tennessee State		
Delucca, Gerry	OT	74	Florida		
Demps, Jeff	RB	42			
Dennard, Alfonzo	CB	37	Nebraska		
DeOssie, Steve	LB	99	Boston College		
Denson, Damon	G	61	Michigan		
Derby, AJ	TE	86	Arkansas		
DeRiggi, Fred	DT	71	Syracuse		
Develin, James	FB	46	Brown		
Devey, Jordan	OL	65	Memphis		
DeVree, Tyson	TE	85	Colorado		
Dillon, Corey	RB	28	Washington		
Dimitroff, Tom	QB	15	Miami (Ohio)		
Discenzo, Tony	OT	76	Michigan State		
Dobson, Aaron	WR	17	Marshall		
Doig, Steve	LB	59	New Hampshire		
Dombroski, Paul	DB	47	Linfield		
Donnalley, Kevin	DB	23	N. Dakota State		
Dorsett, Phillip	WR	13	Miami (Fla.)		
Dorsey, Nate	DE	66	Mississippi Valley St		
Douglas, David	G	67	Tennessee		
Dowling, Brian	QB	14	Yale		
Dowling, Ras-I	CB	21	Virginia		
Dressler, Doug	RB	44	Chico State		
Dukes, Mike	LB	54	Clemson		
DuLac, Bill	OG	68	Eastern Michigan		
Dumler, Doug	OC	58	Nebraska		
Dupard, Reggie	RB	21	Southern Methodist		
Durko, Sandy	S	22	Southern Cal	1973-74	2518
Dwight, Tim	WR	86	lowa	2005	161
Dykes, Hart Lee	WR	88	Oklahoma State	1989-90	2616

- E -

Easley, Dominique	DL	74,99	Florida	2014-15	3
Eason, Tony	QB	11	Illinois	1983-89	7249
Eaton, Chad	DT	90	Washington State	1996-2000	6544
Ebner, Nate	DB	43	Ohio State	2012-18	970
Eckel, Kyle	FB	38	Navy	2007	120
Edds, A.J.	LB	90	lowa	2011	20
Edelman, Julian	WR	11	Kent State	2009-18	74
Edmonds, Randy	LB	51	Georgia Tech	1971	140
Edwards, Marc	FB	44	Notre Dame	2001-02	3223
Edwards, Robert	RB	47	Georgia	1998-2000	15
Edwards, Tim	DE	98	Delta State	1992	141
Egu, Patrick	RB	33	Nevado-Reno	1989	70
Eisenhauer, Larry	DE	72	Boston College	1961-69	115 NA
Eitzmann, Chris	TE	86	Harvard	2000	51
Ellard, Henry	WR	17	Fresno State	1998	50
Elliott, Jamin	WR	10	Delaware	2003	10
Ellis, Ed	T	66	Buffalo	1997-1999	91
Ellis, Shaun	DE	94	Tennessee	2011	1410

NAME Ellison, Jerry	POS. RB	# 35	COLLEGE		GP G
Emanuel, Bert	WR	87	Rice	2001	2
Evans, Heath	FB	44	Auburn	2005-08	54
			- F -		
Fairchild, Paul	OG	66	Kansas	1984-90	843
Falcon, Terry	OG	68	Montana	1978-79	18
Farmer, Lonnie	LB	55	Tennessee-Chattanooga	1964-66	31 N
Farrell, Sean	OG	62	Penn State	1987-90	434
Faulk, Kevin	RB	33	Louisiana State	1999-2011	161 4
auria, Christian	TE	88	Colorado	2002-05	4
eacher, Ricky	WR	83		1976	
eagles, Jeff	P	6	Miami (Fla.)	1988-89	32
eehery, Gerry	G	63	Syracuse	1989	0
eggins, Howard	CB	36	UNC-Charlotte	1989	11
Feldhausen, Paul	OT	66	Northland	1968-69	2
Fells, Daniel	TE	86		2012	
Felt, Dick	DB	24	Brigham Young	1962-66	52 N
Ferentz, James	OL	66		2018	
Ferguson, Vagas	RB	43	Notre Dame	1980-82	312
Fleming, Cameron	OL	71	Stanford	2014-17	2
Fleming, Darius	LB	58,48,53	Notre Dame	2014-15	11
Flemister, Zeron	TE	46	lowa	2004	0
letcher, Bradley	CB	24	lowa	2015	2
letcher, Dane	LB	52	Montana State	2010-13. 15	38
letcher, Derrick	OL	64	Baylor	1999	2
lick, Tom	QB	10		1982	
lowers, Marquis	LB	59		2017	
lowers, Trey	DL	98		2015-18	
loyd, Chris	FB	37		1998-2000	
Floyd, Michael	WR	14		2016	
lutie, Doug	QB	2		1987-89, 2005	
Fontenot, Chris	TE	85		2000	
Foreman, Chuck	RB	22		1980	
Forston, Marcus	DL	98		2012-13	
orte, Ike	RB	38		1976-77	
oster, D.J.	RB	27		2016	
oster, Will	LB	55		1973-74	
ox, Tim	S	48		1976-81	
Frain, Todd	TE	44.85		1987	
rancis, Justin	DL	94		2012	
Francis, Russ	TE	81		1975-80, 87-88	
Franklin, Arnold	TE	87		1987	
Franklin, Tony	K	1		1984-87	
raser, Jim	LB-P	51		1966	
razier, Charley	WR	81		1969-70	
reeman, Arturo	S	25		2005	
reeny, Jonathan	LB	55.44		2015-16. 2017	
Friesz, John	QB	17		1999-2000	
risch, David	TE	88		1995	
Fryar, Irving	WR	80		1984-92	
Fullington, Darrell	S	29		1991	
Funchess, Tom	ot Ot	73		1968-70	
Fussell, Tom	DE	73 83		1967	
ussell, Iolli	DE	63	Louisidid State	1907	12
			- G -		
			Control Florida		
abriol Doug				2006	

Gabriel, Doug	WR	85	Central Florida	2006	5
Gadbois, Dennis	WR	48,82	Boston University	1987-88	51
Gaffney, Jabar	WR	10	Florida	2006-08	4320
Gaffney, Tyler	RB	36	Stanford	2014-15	00
Gaiter, Tony	WR	17	Miami (Fla.)	1997-98	10
Gallaher, Allen	OT	64	Southern Cal	1974	

NAME Galloway, Joey	POS. WR	# 13	COLLEGE Ohio State	YEARS 2009	GP 3	GS 2
Gamble, R.C.	RB	13	South Carolina State	1968-69	27	14
Gambol, Chris	OL	74	lowa			
Gannon, Chris	DE	91	SW Louisiana	1990-93	36	3
Garcia, Teddy	K	7	NE Louisiana	1988	16	0
Garcia, Tony	OL	63	Troy			
Gardin, Ron	WR	37	Arizona	1971	8	0
Gardner, Barry	LB	47	Northwestern	2006	0	0
Garoppolo, Jimmy	QB	10	Eastern Illinois	2014-17	17	2
Garrett, Carl	RB	30	New Mexico Highlands	1969-72	51	42
Garrett, J.D.	RB	32	Grambling State	1964-67	40	0*
Garron, Larry	RB	40	Western Illinois	1960-68	99	12*
Gash, Sam	RB	33	Penn State	1992-97	88	36
Gay, Randall	CB	21	Louisiana State	2004-07	39	14
Geddes, Bob	LB	59	UCLA	1973-75	24	6
George, Tony	S	41	Florida	1999-2000	31	1
Germany, Willie	S	29	Morgan State			
Gibson, Brandon	WR	13	Washington State	2015	0	0
Gibson, Ernest	CB	43	Furman	1984-88	67	14
Gillen, John	LB	54	Illinois	1983	8	0
Gillislee, Mike	RB	35	Florida	2017	9	2
Gilmore, Stephon	CB	24	South Carolina	2017-18	29	29
Gipson, Paul	RB	46	Houston	1973	5	0
Gisler, Mike	G	67	Houston			
Givens, David	WR	87	Notre Dame	2002-05	53	27
Gladieux, Bob	RB	24	Notre Dame			
Glenn, Terry	WR	88	Ohio State			
Glenn, Vencie	DB	25	Indiana State	1986	4	0
Goad, Tim	NT	72	North Carolina	1988-94	109	105
Gogolak, Charlie	K	7	Princeton	1970-72	26	0
Golden, Tim	LB	59	Florida			
Golic, Bob	LB	51	Notre Dame			
Gonzalez, Noe	RB	38	SW Texas State			
Gordon, Cameron	LB	45	Michigan			
Gordon, Josh	WR	10	Baylor			
Gordon, Steve	OL	66	California			
Gordon, Tim	S	41	Tulsa			
Gorin, Brandon	T	76	Purdue			
Gostkowski, Stephen	K	3	Memphis			
Graff, Neil	QB	15	Wisconsin	1974-75	25	2
Graham, Art	WR	84	Boston College			
Graham, Daniel	TE	82	Colorado			
Graham, Hason	WR	81	Georgia			
Graham, Milt	OT	70	Colgate			
Graham, Shayne	K	5	Virginia Tech			
Granby, John	DB	25	Virginia Tech			
Grant, Rupert	FB	34	Howard			
Gravely, Maurice	FS	23	Concord College			
Graves, White	DB	44	Louisiana State			
Gray, Jonas	RB	35	Notre Dame			
Gray, Leon	OT	70	Jackson State			
Green, David	RB	38	Boston College			
Green, Jarvis	DF	97	Louisiana State			
Green, Jerry	RB	45	Georgia Tech			
Green, Justin	DB	41	Illinois			
Green, Victor	S	27	Akron			
Green-Ellis, BenJarvus	RB	42	Mississippi			
Greene, Tom	QB	14	Holy Cross			
Gregory, Steve	S	28	Syracuse			
Grier, Marrio	RB	35	Tennessee-Chattanooga			
Griffith, Richard	TE	88	Arizona			
Grigsby, Nicholas	LB	50	Pittsburgh			
Grimes, Reggie	DE	97	Alabama			
Grissom, Cory	DL	67	South Florida			
Grissom, Geneo	DL	92. 96	Oklahoma			
Grogan, Steve	OR OR	92, 96	Kansas State			
Grugari, Steve	GD	14	Nu11303 3tate	137 J-3U	149	131

NAME Gronkowski, Dan	POS. TE	# 82	COLLEGE Maryland	YEARS 2011	GP GS 51
Gronkowski, Rob	TE	87	Arizona	2010-18	115 100
Gutierrez, Matt	QB	7	Idaho State	2007-08	50
Guy, Lawrence	DL	93	Arizona State	2017-18	3230
Guyton, Gary	LB	58,59	Georgia Tech	2008-11	6032
Guyton, Myron	SS	29	Eastern Kentucky	1994-95	3030
Guzik, John	NT	97	Ohio	1987	

- H

Hagen, Halvor	G-DE	62		1971-72		
Haggerty, Mike	OT-DE	75	. ()	1971		
Haley, Darryl	OG	68		1982-84, 86		
Hall, Ron	DB	23		1961-67		
Hamilton, Bobby	DE	91		2000-03		
Hamilton, Ray	DE	71		1973-81		
Hamilton, Woodrow	DL	74		2016		
Hammond, Kim	QB	15		1969-70		
Hannah, John	OG	73		1973-85		
Hankerson, Leonard	WR	15		2015		
Hanneman, Craig	DE	74		1974-75		
Hansen, Brian	P	10		1990		
Hansen, Bruce	RB	24		1987		
Hansen, Chad	WR	16		2018		
Hanson, Chris	P	6		2007-09		
Harbor, Clay	TE	81		2016		
Hare, Eddie	P	8		1979		
Harlow, Pat	OT	77		1991-95		
Harmon, Duron	DB	30, 21		2013-18		
Harper, Chris	WR	14		2015		
Harris, Antwan	CB	23	•	2000-03		
Harris, David	LB	45		2017		
Harris, Marshall	DE	78		1983		
Harris, Raymont	RB	29		2000		
Harris, Rickie	DB	25		1971-72		
Harris, Ronnie	WR/PR/K			1993-94		
Harrison, James	LB	92		2017		
Harrison, Rodney	S	37		2003-08		
Hartley, Ken	P	7		1981		
Harvey, Richard	LB	58		1990		
Hasselbeck, Don	TE	80		1977-83		
Hauck, Tim	FS	40		1990		
Hauser, Art	DT	67		1960		
Hawkins, Artrell	DB	25		2005-06		
Hawkins, Mike	OLB	59	Texas A&I	1978-81	59	45
Hawkins, Steve	WR	80	Western Michigan	1994	7	0
Hawthorne, Greg	WR/RB	27		1984-86		
Hayes, Chris	S	29	Washington State	2002	4	0
Hayes, Donald	WR	81	Wisconsin	2002	12	1
Hayman, Conway	OG	65	Delaware	1972	0	0
Haynes, Mike	CB	40	Arizona State	1976-82	90	86
Haynesworth, Albert	DL	92		2011		
Henderson, Jerome	CB	36	Clemson	1991-93, 1996	39	10
Hendley, David	DB	28	S. Connecticut State	1987	2	0
Henke, Karl	OT	80	Tulsa	1969	10	7
Hennessey, Tom	DB	30	Holy Cross	1965-66	28	NA
Henson, Luther	NT	70	Ohio State	1982-84	21	2
Herline, Alan	P	6	Vanderbilt	1987	3	0
Herman, Brad	TE	82	lowa	2012	0	0
Hernandez, Aaron	TE	85,81	Florida	2010-12	38	29
Herock, Ken	LB	36	West Virginia	1969	6	0
Herron, Mack	RB	42	Kansas State	1973-75	35	20
Hicks, Akiem	DL	72		2015		
Hightower, Dont'a	LB	54	Alabama	2012-18	87	84
Hill, Jeremy	RB	33	Louisiana State	2018	1	0

NAME Hill, Marquise	POS. DL	# 91	COLLEGE Louisiana State	YEARS 2004-06	<i>GP</i> 13	GS 0
Hill Troy	CB	41	Oregon	2015	0	0
Hilliard, Lex	RB	30	Montana	2012	2	0
Hinton, Eddie	WR	82		1974		
Hitchcock, Jimmy	CB	31		1995-97		
Hix, Kyle	OL	69		2011-12		
Hobbs, Ellis	CB	27		2005-08		
Hobby, Marion	DE	60		1990-92		
Hochstein, Russ	G	71		2002-08		
Hodge, Milford	DE	97		1986-89		
Hodson, Tommy	QB	13		1990-92		
Hoey, George	DB	23		1972-73		
Hogan, Chris	WR	15		2016-18		
Holcomb, Sean	LB	60		1995		
Hoollister, Cody	WR	81 47		2018		
Hollister, Jacob	TE			2017-18		
Holloway, Brian	OT LB	76 50		1981-86		
Holmberg, Rob	FS	50 41		1987-89		
Holmes, Darryl Holmes, Ernie	NT	63		1978		
Holsey, Bernard	DL	99		2002		
Hoomanawanui, Michael		99 47		2012-15		
Howard, Bob	CB	24		1975-77		
Howard, David	LB	99		1991-92		
Hoyer, Brian	QB	8.2	9	2009-11, 2017-18		
Huard, Damon	QB	19		2003-11, 2017-18		
Huarte, John	QB	7		1966-67		
Hubach, Mike	P	6		1980-81		
Hudson, Bill	DT	61		1965		
Humber, Ramon	LB	50		2018		
Hunt, Jim Lee	DT	79		1960-70		
Hunt, Kevin	OT	62		1973		
Hunt, Sam	LB	50		1974-79		
Hunter, Ivy Joe	RB	45		1991		
Hurst, Maurice	CB	37	,	1989-95		
Hutson, Brian	SS	36		1990		
Hyland, Bob	OC	60		1977		
, ,						
			-1-			
			<u> </u>			
Ihedigbo, James	S	44	Massachusetts	2011	16	12
Ilg, Ray	LB	45		1967-68		
Imhof, Martin	DE	64		1975		
Ingram, Brian	LB	51	9	1982-85		
Ingram, Jake	LS	47		2009-10		
losefa, Joey	RB	47	Hawaii	2015	2	0
Irwin, Heath	G	63		1996-99		
Isaia, Sale	G	72	UCLA	2000	16	14
Israel, Steve	СВ	21		1997-99		
Ivory, Horace	RB	23	Oklahoma	1977-81	45	12
Ivy, Corey	CB	28	Oklahoma	1999	0	0
Iwuoma, Chidi	CB	29	California	2006	3	0
Izzo, Larry	LB	53	Rice	2001-08	127	0
Izzo, Ryan	TE	85	Florida State	2018	0	0
			- J -			
	wp	47		2005.07	4.	
Jackson, Chad	WR	17		2006-07		
Jackson, Curtis	WR	82		2000		
Jackson, Eddie	CB	29		2007		
Jackson, Harold	WR	29		1978-81,87		
Jackson, Honor	DB	29		1972-73		
Jackson, J.C.	DB	27		2018		
Jackson, Steven	RB	39		2015		
Jackson, Tre'	G	63		2015-16		
Jacobs, Harry	DE-LB	83	pragiey	1960-62	23	NA

NAME Jacobs, Ray	POS. DT	# 87	COLLEGE Howard Payne	YEARS 1969	<i>GP</i> 8	GS 5
Jagielski, Harry	DT	73	Indiana	1960-61	19	NA
James, Craig	RB	32	Southern Methodist	1984-88	52	33
James, Roland	SS	38	Tennessee	1980-90	145	122
Janik, Tom	DB-P	21	Texas A&I	1969-71	42	3
Jarostchuk, Ilia	LB	50	New Hampshire	1990	12	1
Jarvis, Ray	WR	87	Norfolk State	1979	7	0
Jean Francois, Ricky	DL	94	Louisiana State	2017	6	1
Jefferson, Shawn	WR	84	Central Florida	1996-99	63	61
Jelks, Andrew	OL	76	Vanderbilt	2017	0	0
Jells, Dietrich	WR	83	Pittsburgh	1996-97	18	1
Jenkins, Ed	RB	30	Holy Cross	1974	3	0
Jeter, Gary	DE	99	Southern Cal	1989	14	0
John, Ulrick	OL	67	Georgia State	2018	0	0
Johnson, Andy	RB	32	Georgia	1974-81	94	43
Johnson, Anthony	DL	96	Louisiana State	2016	4	1
Johnson, Bethel	WR	81	Texas A&M	2003-05	39	7
Johnson, Billy	DB	47	Nebraska	1966-69	32	4
Johnson, Charles	WR	81	Colorado	2001	14	2
Johnson, Damaris	WR	15	Tulsa	2015	1	0
Johnson, Damian	OG	68	Kansas State	1990	16	16
Johnson, Daryl	DB	23	Morgan State	1968-71	42	41
Johnson, Ellis	RB	38		1965-66		
Johnson, Garrett	NT	60	Illinois	2000	8	2
Johnson, Joe	OE	24	Boston College	1960-61	13	NA
Johnson, Lee	Р	10	Brigham Young	1999-2001	37	0
Johnson, Leonard	DB	34	Iowa State	2015	4	3
Johnson, Mario	DL	98	Missouri	1993	6	0
Johnson, Olrick	LB	51	Florida A&M	2000	12	0
Johnson, Preston	RB	48	Florida A&M	1968	3	0
Johnson, Rufus	LB	59	Tarleton State	2015	1	0
Johnson, Steve	TE	85	Virginia Tech	1988	14	3
Johnson, Ted	LB	52	Colorado	1995-2004	117	104
Jones, Aaron	DE	97	Eastern Kentucky	1993-95	37	1
Jones, Cedric	WR	83	Duke	1982-90	120	37
Jones, Chandler	DE	95	Syracuse	2012-15	55	52
Jones, Chris	DT	94	Bowling Green	2013-15	28	23
Jones, Cyrus	CB	24,41	Alabama	2016-18	12	1
Jones, Don	S	29	Arkansas State	2014	9	0
Jones, Ezell	OT	74	Minnesota	1969-70	15	0
Jones, Jonathan	CB	31	Auburn	2016-18	48	10
Jones, Kenyatta	T	74	South Florida	2001-02	18	11
Jones, Mike	DE	96	North Carolina State	1994-97	61	37
Jones, Nate	DB	23	Rutgers	2011	5	1
Jones, Tebucky	DB	34	Syracuse	1998-2002, 06	72	36
Jones, Todd	OL	63		1993		
Jordan, LaMont	RB	32		2008		
Jordan, Shelby	OT	74	,	1975,77-82		
Jordan, Tim	LB	93		1987-89		

· v

Kaczur, Nick	T	77	Toledo	2005-10	6862
Kadziel, Roin	LB	52	Stanford	1972	141
Kamalu, Ufomba	DL	97	Miami (Fla.)	2018	20
Kapp, Joe	QB	11	California	1970	1110
Karras, Ted	G	75	Illinois	2016-18	5
Kasper, Kevin	WR	10	lowa	2004	80
Katula, Matt	LS	48	Wisconsin	2010	
Katzenmoyer, Andy	LB	59	Ohio State	1999-2001	2414
Kecman, Dan	LB	45	Maryland	1970	
Keeton, Durwood	S	29	Oklahoma	1975	
Kelley, Ethan	DL	99	Baylor	2004	
Kelly, Ben	CB-KR	31	Colorado	2001-02	90
Kelly, Tommy	DL	93	Mississippi State	2013	55

NAME Kerrigan, Mike	POS. QB	# 19	COLLEGE Northwestern	YEARS 1983-84	GP GS
Key, David	S	26		1991	
Khayat, Ed	DT	73		1966	
Kight, Kelvin	WR	19		2006	
Kilgo, Darius	DL	96		2016	
Kimber, Bill	OF	86		1961	
Kinchen, Brian	LS	46		2003	
Kiner, Steve	I B	57		1971. 73	
King, Brandon	DB/LB	36		2015-18	
King, Claude	RB	41		1962	
King, Steve	I B	52		1973-81	
Kingsbury, Kliff	QB	16		2003	
Kitchen, Ishmaa'ily	DL	70		2015	
Klecko, Dan	DL	90		2003-05	
Klein, Dick	OT	62		1961-62	
Klemm, Adrian	G/T	70		2000-04	
Kline, Josh	OL.	67		2013-15	
Knief, Gayle	WR	84		1970	
Knutson, Matt	T	62		2002	
Koontz, Ed	LB	54	Catawba	1968	61
Kopp, Jeff	LB	91	Southern California	1999	60
Koppen, Dan	C	67	Boston College	2003-11	121120
Koutouvides, Niko	LB	90		2011-12	
Krakau, Merv	LB	53	Iowa State	1978	10
Kratch, Bob	G	61	lowa	1994-96	4036
Kuberski, Bob	DT	93		1999	
Kuehn, Art	OC	78	,	1983	
Kurpeikis, Justin	LB	47	Penn State	2004	50

П.

		40	o::	1998	
Ladd, Anthony	WR WR	18			••••••••••••••••••
LaFell, Brandon		19			
LaFreniere, Bill	WR	88		1987	
Lambert, Dion	DB	28			
Landry, Anthony	RB	35		1990	
Lane, Max	OT	68		1994-2000	
Langham, Antonio	CB	38		2000	
Langi, Harvey	LB	48		2017	
Larsen, Spencer	FB	46		2012	
Larson, William	RB	34		1960	
Lassiter, Ike	DE	87		1970-71	
Law, Ty	CB	24		1995-2004	
Lawson, Jamie	RB	29		1990	
Lawson, Odell	RB	32		1970-71	
LeBlanc, Michael	RB	27,40	Stephen F. Austin	1987	42
Lee, Eric	DL	55	South Florida	2017	65
Lee, John	DE	66	Nebraska	1981	44
Lee, Keith	DB	22	Colorado State	1981-84	548
Lee, Kevin	WR	86	Alabama	1994-95	72
Lee, Robert	G	60	Missouri	1960	8NA
Legette, Bernie	RB	35	Michigan State	1993-94	10 0
Lengel, Matt	TE	82	Eastern Kentucky	2016	60
Lenkaitis, Bill	С	67	Penn State	1971-81	151 119
Leo, Bobby	WR	24	Harvard	1967-68	30
Leo, Charlie	OG	63	Indiana	1960-62	34 NA
Leonard, Louis	DL	66	Fresno State	2010	10
LeVoir, Mark	T	64	Notre Dame	2008-10	32 2
Lewis, Bill	C	75	Nehraska	1993	7 5
Lewis, Dion	RB	33		2015-17	
Lewis, Vernon	CB	43		1993-96	
Light, Matt	T	72		2001-11	
Lindquist, Paul	DT	67		1961	
Linne, Larry	WR	80		1987	
Lippett, Ronnie	DB	42		1983-91	
Lippett, Rolline	νD	42	ıvılalılı (ı ıa.)	1303-31	122 111

NAME Livingston, Walt	POS. RB	# 24	COLLEGE Heidelberg	YEARS 1960	GP 3	GS NA
Lloyd, Brandon	WR	85	Illinois			
Lockett, Bret	DB	38,26	UCLA	2009-11	10	0
Lockhart, Eugene	LB	51	Houston	1991-92	32	21
Lockwood, Scott	RB	40	Southern Cal	1992-93	4	0
Lofton, Oscar	OE	86	S.E. Louisiana	1960	14	NA
Lofton, Steve	CB	38	Texas A&M	1997	10	0
Long, Charlie	G	76	Tennessee-Chattanooga	1961-69	124	17
Long, Chris	DE	95	Virginia	2016	16	7
Long, Mike	OE	87	Brandeis	1960	2	NA
Looker, Dane	WR	87	Washington	2000	0	0
Lott, Billy	RB	32	Mississippi	1961-63	35	NA
Loudd, Rommie	LB	60	UCLA	1961-62	27	NA
Loukas, Angelo	G	66	Northwestern	1970	2	0
Love, Arther	TE	48	South Carolina St	2001	0	0
Love, Kyle	DL	74	Mississippi State	2010-12	41	25
Lowe, Omare	CB	23	Washington	2004	3	0
Lowery, Nick	K	7	Dartmouth	1978	2	0
Lowry, Orlando	LB	91	Ohio State	1989	2	0
Lua, Oscar	LB	49	Southern Cal	2007	0	0
Lucas, Ray	WR	15	Rutgers	1996	2	0
Lunsford, Mel	DE	72	Central State (Ohio)	1973-80	92	74
Lyle, Rick	DL	96	Missouri	2002-03	21	3

- M -

Mahoney, John "Butch"	CB	23	American International		
Maitland, Jack	RB	40	Williams		
Mallard, Wesly	LB	96	Oregon	2005	30
Mallett, Ryan	QB	15	Arkansas	2011-13	40
Mallory, Irvin	DB	43	Virginia Union	1971	20
Maneri, Steve	T/TE	65,86	Temple	2010, 2014	10
Mangiero, Dino	NT	96	Rutgers	1987	20
Mangum, John	DT	74	Southern Mississippi	1966-67	
Mankins, Logan	OL	70	Fresno State	2005-13	130130
Marion, Fred	FS	31	Miami (Fla.)	1982-91	114
Maroney, Laurence	RB	39	Minnesota	2006-10	4514
Marsh, Aaron	WR	29	Eastern Kentucky	1968-69	2816
Marsh, Cassius	DE	55	UCLA		
Marshall, Al	WR	88	Boise State	1974	40
Martin, Curtis	RB	28	Pittsburgh	1995-97	4543
Martin, Derrick	S	26	Wyoming	2012	50
Martin, Eric	LB	53	Nebraska	2015	40
Martin, Donald	CB	38	Yale		142
Martin, Keshawn	WR	82	Michigan State		
Martin, Sammy	WR	82	Louisiana State		
Martin, Steve	DT	90	Missouri		
Mason, Dave	S	28	Nebraska		•
Mason, Shaq	OI	69	Georgia Tech		
Mass, Wayne	OT	75	Miami (Fla.)		
Massey, Jim	CB	47	Linfield		
Matich, Trevor	OC.	64	Brigham Young		
Matthews, Bill	LB	53	South Dakota State		
Matthews, Henry	RB	35	Michigan State		
Matthews, Michael	TF	80	Georgia Tech		
May, Art	DE	71	Tuskegee		
Mayo, Jerod	LB	51	Tennessee		
Mays, Corey	LB	46	Notre Dame		
Mayer, Shawn	S	39.23	Penn State		
McAlister, James	RB/KR	39,23	UCLA		
McCabe, Jerry	LB	57 52	Holy Cross		
McCabe, Jerry McCall. Bob	RB	52 24	Arizona		
			lowa		
McCarron, Riley	WR P	17 11	Purdue		•
McClain, Torroll	DL.	93	South Florida		
McClain, Terrell	DL	93	South Fioring	2012	

NAME McClellan, Albert	POS. LB	# 59	COLLEGE Marshall	YEARS 2018	GP 7	GS 0
McClellin, Shea	LB	58	Boise State			
McComb, Don	DE	85	Villanova	1960	1	NA
McCourty, Devin	DB	32	Rutgers	2010-18	139	139
McCourty, Jason	CB	30	Rutgers	2018	16	12
McCrary, Fred	FB	44	Mississippi State	2003	6	3
McCray, Prentice	S	34	Arizona State	1974-80	81	65
McCurry, Dave	S	40	Iowa State			
McDermott, Sean	LS	49	Kansas	2003	1	0
McDonald, Dewey	S	31	California (Pa.)	2015	1	0
McDonald, Nick	OL	65	Grand Valley State	2011-12	16	3
McDougald, Doug	DE	70	Virginia Tech	1980	8	0
McGee, George	OT	75	Southern			
McGee, Tony	DE	78	Bishop (Texas)			
McGinest, Willie	DE/LB	55	Southern Cal			
McGovern, Rob	LB	58	Holy Cross			
McGowan, Brandon	S	30	Maine			
McGrew, Lawrence	LB	50	Southern Cal			
McGrew, Michael	WR	15	Virginia			
McGruder, Scooter	CB	27	Kent State			
McHale, Joe	LB	55	Delaware			
McKay, Bob	OT	66	Texas			
	LB	44	South Florida			
McKenzie, Tyrone	LB	51	Dartmouth			
McKinnon, Don		28				
McMahon, Art	DB		N.C. State			
McMurtry, Greg	WR	86	Michigan			
McNeil, Emmanuel	NT	92	Tennessee-Martin			
McQuay, Leon	RB	31	Tampa			
McSwain, Chuck	RB	32	Clemson			
McSwain, Rod	CB	23	Clemson			
Meggett, David	RB	22	Towson State			
Megna, Marc	LB	96,99	Richmond			
Meixler, Ed	LB	52	Boston University			
Melander, Jon	OG	64	Minnesota			
Melifonwu, Obi	DB	22	Connecticut			
Melvin, Rashaan	DB	24	Northern Illinois			
Merkerson, Ron	LB	50	Colorado			
Meriweather, Brandon	DB	31	Miami (Fla.)			
Mesko, Zoltan	Р	14	Michigan			
Michel, Sony	RB	26	Georgia			
Mickens, Ray	CB	38	Texas A&M			
Mildren, Jack	S	45	Oklahoma			
Millen, Hugh	QB	7	Washington			
Miller, Al	RB	32	Boston College	1960	14	NA
Miller, Dan	K	6	Miami (Fla.)	1982	2	0
Miller, Jim	QB	13	Michigan State	2004	0	0
Miller, Josh	Р	8	Arizona	2004-06	42	0
Milloy, Lawyer	S	36	Washington	1996-2002	112	106
Mills, Garrett	TE	45	Tulsa	2006	0	0
Mingo, Barkevious	LB	51	Louisiana State	2016	16	0
Mirich, Rex	DT	76	Northern Arizona	1970	7	1
Mitchell, Brandon	DE	98	Texas A&M	1997-2001	62	37
Mitchell, Leroy	DB	41	Texas Southern	1967-68	28	28
Mitchell, Malcolm	WR	19	Georgia	2016-17	14	6
Mitchell, Mel	S	24	Western Kentucky			
Moe, TJ	WR	84	Missouri			
Molden, Antwaun	CB	27	Eastern Kentucky			
Montler, Mike	OT	64	Colorado			
Moore, Arthur	DT	75	Tulsa			
Moore, Brandon	OT	70	Duke			
Moore, Eric	DL	92.98	Florida State			
Moore, Greg	LB	52,56	Tennessee-Chattanooga			
Moore, Greg	DE	61	Ft. Valley State			
Moore, Marty	LB	58,90	Kentucky			
Moore, Rashad	DL	95	Tennessee			
Moore, Sterling	DB	29	Southern Methodist			
moure, stelling	טט	23	Joaniem Memorist		14	3

NAME Moore, Steve	POS. OT	# 67	COLLEGE Tennessee State	YEARS 1983-87	GP 52	GS
Moore, Will	WR	83		1995		
Moore, Zach	DL	90		2014		
Moreland, Earthwind	CB	29		2004		
Morey, Sean	WR	85		1999		
Morgan, Stanley	WR	86		1977-89		
Morris, Aric	S	29		2003		
Morris, James	LB	49		2014		
Morris, Jamie	RB	24		1990		
Morris, Jon	OC	56		1964-74		
Morris, Sammy	RB	34	Texas Tech	2007-10	41	12
Morriss, Guy	OC	75	Texas Christian	1984-87	53	22
Mosier, John	TE	88		1973		
Moss, Randy	WR	81	Marshall	2007-10	52	51
Moss, Roland	TE	86	Toledo	1971	14	6
Moss, Zefross	T	77		1997-99		
Mowatt, Zeke	TE	81	Florida State	1990	10	0
Mruczkowski, Gene	OL	64	Purdue	2003-06	18	0
Mulligan, Matthew	TE	88		2013		
Murphy, Bill	WR	31		1968		
Murphy, Jim	QB	7	Northeastern	1998	0	0
Murrell, Margues	LB	93		2010		
Myers, Leonard	CB	25	Miami (Fla.)	2001-02	15	1
,,			(/			
			- N -			
			IV.			
Names lim	RB	35	Cumanuan	1965-71	0.4	CC*
Nance, Jim						
Naposki, Eric	LB	49		1988-89		
Neal, Stephen	OL DL	61 71				
Neblett, Andre				2013		
Neighbors, Billy	OG DE	73 65		1988		
Nelson, Edmund Nelson, Steve	LB	57		1974-87		
		36		1963		
Neumann, Tom	RB OT	36 77		1963		
Neville, Tommy Nichols, Bob	TE	77 87		1965-77		
	WR	86		1987		
Nichols, Ricky Ninkovich, Rob	LB/DE	50		2009-16		
Nugent, David	DE DE	92		2009-16		
Nugent, David	DL	32	ruidue	2000-01	IJ	1
			-0-			
			•			
OlCallantan Duan	-		0-1161-	2006-08	25	7
O'Callaghan, Ryan	T	68				
O'Connell, Kevin	QB DB	5 25		2008		
O'Hanley, Ross O'Neal. Deltha	CB	25 21		2008		
O'Neill, Pat	Р	5		1994-95		
Oakes, Don	OT .	71	,	1963-68		
Ochocinco, Chad	WR	85		2011		
	OL	60		2011		
Ohrnberger, Rich		69				
Ojinnaka, Quinn	OL			2010		
Orton, Greg	WR	16		2014		
Osborne, Chuck	DT	71 37		2000		
Osley, Willie	CB	37 44		1974		
Outlaw, John	DB					
Overton, Don	RB	29		1990		
Owen, Tom	QB	17		1976-81		
Owens, Dennis	NT	98	N.C. State	1982-86	/٦	44
						_
			-P-			
Page, Jarrad	S	44		2010		
Parilli, Babe	QB	15		1961-67		
Parker, Riddick	DT	97	North Carolina	2001	13	0

NAME Pass. Patrick	POS. RB	# 35	COLLEGE Georgia	YEARS 2000-06	GP GS
Patrick, Mike	P	2		1975-78	
Patten, David	WR	86		2001-04	
Patterson, Cordarrelle	WR	84	Tennessee	2018	
Patton, Jerry	DE	72		1975	
Paulk, Jeff	FB	46	Arizona State	2000	10
Paxton, Lonie	LS	66		2000-08	
Pennywell, Carlos	WR	88	Grambling State	1978-81	48 2
Peoples, George	RB	35		1983	
Perkins, Willis	OG	NA	Texas Southern	1961	1NA
Perryman, Robert	RB	34		1987-89	
Peterson, Joe	CB	45		1987	
Petrus, Mitch	OL	67		2012	
Phelps, Leroy	DB	46		1960	
Phifer, Roman	LB	95		2001-04	
Phillips, Jess	RB	35		1976-77	
Philpott, Ed	LB	52		1967-71	
Pickering, Clay	WR	48		1987	
Pitts, Mike	DE	93		1993-94	
Pleasant, Anthony	DE	98		2001-03	
Plunkett, Art	OT	70		1985, 87	
Plunkett, Jim	QB	16		1971-75	
Polite, Lousaka	FB	36		2011	
Pool, David	CB	27		1991-92	
Poole, Tyrone	CB	38		2003-05	
Pope, Ken	CB	41		1974	
Porell. Tom	NT	65		1987	
Porter, Willie	DB	27		1968	
Posey, David	K	9		1978	
Poteat. Hank	CB	31.32		2004-06	
President, Andre	TE	88		1995	
Prestridge, Luke	P	17		1984	
Price, Kenny	LB	54		1971	
Price, Taylor	WR	17		2010-11	
Profit, Eugene	DB	22		1986-88	
Pruett, Perry	DB	39		1971	
Pryor, Myron	DL	91		2009-11	
Puetz, Garry	OG	77		1979-81	
Purnell, Lovett	TE	48,85		1996-98	
Purvis, Vic	WR	31		1966-67	
Pyne, George	DL	75		1965	

- R -

Rademacher, Bill	WR	33	N. Michigan State	1969-70	5
Rakoczy, Gregg	OL	71	Miami (Fla.)	1991-92	4
Ramsey, Derrick	TE	88	Kentucky	1983-85	4623
Ramsey, Tom	QB	12	UCLA	1985-88	4
Ratkowski, Ray	RB	23	Notre Dame	1961	1NA
Rawlings, Josh	OL	62	Minnesota	2000	00
Ray, Eddie	RB-P	36	Louisiana State	1970	51
Ray, Terry	S	23	Oklahoma	1993-96	6324
Redd, Vince	LB	49	Liberty	2008	50
Redding, Reggie	OL	70	Cal State-Fullerton	1992	1414
Redmond, J.R.	RB	21	Arizona State	2000-02	5
Reed, Benton	DE	71	Mississippi	1987	33
Reedy, Bernard	WR	17	Toledo	2017	20
Rehberg, Scott	T	60	Central Michigan	1997-98	80
Rehder, Tom	OT	76	Notre Dame	1988-89	320
Reid, Dexter	S	42	North Carolina	2004	
Reilly, Kevin	LB	55	Villanova	1975	41
Reilly, Trevor	LB	51	Utah	2017	61
Revis, Darrelle	CB	24	Pittsburgh	2014	1616
Rembert, Johnny	LB	52	Clemson	1983-92	72
Reynolds, Bob	OT	74	Bowling Green	1972-73	2014
Reynolds, Ed	LB	95	Virginia	1983-91	34

NAME	POS.	#	COLLEGE	YEARS	GP GS
Reynolds, Ricky	CB	21		1994-96	
Reynolds, Tom	WR	21		1972	
Rheams, Leonta	DL	75		1998	
Rice, Rodney	DB	43		1989	
Richard, Darryl	DL	90		2009-2010	
Richard, Jamey	OL	71		2012	
Richards, Dave	OL	62		1996	
Richards, Jordan	DB	37		2015-17	
Richardson, Al	DE	79		1960	
Richardson, Jesse	DT	75		1962-64	
Richardson, Mike	DB	35		2007-08	
Richardson, Tom	WR	49		1969-70	
Ridley, Stevan	RB	22		2011-14	
Rivera, Mike	LB	59		2012	
Rivers, Derek	DE	95		2017-18	
Rivers, Marcellus	TE	82		2007	
Robbins, Randy	S	48		1992	
Roberts, Darryl	DB	34		2015	
Roberts, Elandon	LB	52	Houston	2016-18	4430
Roberts, Tim	DE	94	Southern Mississippi	1995	1312
Roberts, William	G	76		1995-96	
Robinson, Bo	RB	41	West Texas State	1984	161
Robinson, Greg	OT	61,68	Sacramento State	1987	33
Robinson, Junior	CB	27	East Carolina	1990	
Robinson, Rex	K	7	Georgia	1982	30
Robinson-Randall, Greg	T	64,77	Michigan State	2000-02	3522
Robotti, Frank	LB-RB	51	Boston College	1961	12 NA
Rogers, Doug	DE	65	Stanford	1984	
Romaniszyn, Jim	LB	53	Edinboro State (Pa.)	1976	
Romeo, Tony	TE	86	Florida State	1962-67	0*
Romine, Al	DB	46	Florence State	1961	1NA
Rowe, Dave	DT	76	Penn State	1971-73	4233
Rowe, Eric	DB	25	Utah	2016-18	2112
Rucci, Todd	OG	71	Penn State	1993-99	8575
Rucker, Reggie	WR	33	Boston University	1971-74	4338
Rudolph, Jack	LB	80		1960-65	
Ruegamer, Grey	C/G	67		2000-02	
Russ, Bernard	LB	51	West Virginia	1997-99	90
Russell, Leonard	RB	32		1991-93	
Ruth, Mike	NT	65		1986-87	
Rutledge, Rod	TE	83		1998-2001	
Ruud, Bo	LB	91		2008	
Ryan, Logan	CB	26		2013-16	
rtyan, Logan	CD	20	Ratgers	2010 10	

- S

Sabb, Dwayne	LB	95	New Hampshire	1992-96	7324
Sacco, Frank	LB	95	Fordham	1987	20
Sagapolutele, Pio	DT	75	San Diego State	1996	1510
Salas, Greg	WR	17	Hawaii	2012	10
Saltz, Lee	QB	12	Temple	1992	00
Sam, Christian	LB	44	Arizona State	2018	00
Sam, P.K.	WR	14	Florida State	2004	30
Samuel, Asante	CB	22	Central Florida	2003-07	7553
Sanders, James	S	36	Fresno State	2005-10	8450
Sanders, John	S	25	South Dakota	1974-76	3024
Sanders, Lewis	DB	29	Maryland	2008	10 4
Sandham, Todd	OG	72	Northeastern	1987	20
Sands, Terdell	DL	74	Tennessee-Chattanooga	2009	10
Sanford, Rick	FS	25	South Carolina	1979-84	8953
Saranovitz, Brian	OG	70	New Hampshire	1987	00
Sardisco, Tony	OG	64	Tulane	1960-62	40 NA
Satcher, Doug	LB	58	Southern Mississippi	1966-68	2826
Sauerbrun, Todd	P	18	West Virginia	2006	20
Sawyer, Jon	CB	31	Cincinnati	1987	20
Saxon, Mike	P	4	San Diego State	1993	160

NAME Sayler, Jace	<i>POS.</i> DL	# 94	COLLEGE Michigan State	YEARS 2001	GP 2	GS 1
Scarpito, Bob	WR-P	46	Notre Dame			
Schaum, Greg	DE	76	Michigan State			
Schmidt, Bob	OT	74	Minnesota			
Scholtz, Bruce	LB I R	51 54	Texas Pittsburgh			
Schottenheimer, Marty Schroeder, Bill	WR	54 18	Wisconsin-La Crosse			
Schubert, Eric	K	10	Pittsburgh			
Schubert, Steve	WR	87	Massachusetts			
Schwedes, Gerhardt	RB	31	Syracuse	1960-61	7	NA
Schwenke, Brian	OL	63	California			
Scott, Chad	CB	30	Maryland	2005-07	17	9
Scott, Clarence	DB	26	Morgan State			
Scott, Guss	S	29,39	Florida			
Scott, Trevor	DE	99	Buffalo			
Scott, Walter	DL	94	East Carolina			
Scott, Willie Scruggs, Greg	TE TE	88 83	Louisville			
Sealby, Randy	LB	53,59	Missouri			
Seau, Junior	LB	55	Sourthern Cal			
Secules, Scott	QB	10	Virginia			
Sellers, Ron	WR	34	Florida State			
Serwanga, Kato	CB	31	California			
Seymour, Richard	DE	93	Georgia			
Shaw, Harold	FB	44	Southern Mississippi			
Shaw, Sedrick	RB	23	lowa			
Shaw, Terrance	CB	22	Stephen F. Austin			
Sheard, Jabaal	DL SS	93 42	Pittsburgh Austin Peay			
Shegog, Ron Shelton, Danny	DL	71	Washington			
Sherman, Tom	QB-DB	14	Penn State			
Shiancoe, Visanthe	TE	80	Morgan State			
Shiner, Dick	QB	11	Maryland			
Shoate, Rod	LB	56	Oklahoma			
Shonta, Chuck	DB	34	Eastern Michigan			
Shorts, Peter	DE	90	Illinois State			
Sievers, Eric	TE	85	Maryland			
Siliga, Sealver	DT DE	71,96 69	Utah Rutgers			
Silvestro, Alex Simerson, John	OT	75	Purdue			
Simmons, Kendall	G	71	Auburn			
Simmons, Tony	WR	81	Wisconsin			
Simon, John	DE	55	Ohio State			
Sims, Kenneth	DE	77	Texas			
Singer, Karl	OT	68	Purdue			
Singleton, Chris	LB	55	Arizona			
Sisson, Scott	K	9	Georgia Tech			
Skene, Doug	G	74	Michigan			
Skinner, Deontae Slade, Chris	LB LB	55 53	Mississippi State Virginia			
Slater, Matthew	WR	18	UCLA			
Small, Torrance	WR	84	Alcorn State			
Smerlas, Fred	NT	76	Boston College			
Smith, Antowain	RB	32	Houston			
Smith, Donnell	DE	65	Southern	1973-74	21	0
Smith, Hal	DT	70	UCLA			
Smith, John	K	1	Southampton (England)			
Smith, Jonathan	WR	81	Georgia Tech			
Smith, Kenny	DL	95	Alabama			
Smith, Le Kevin Smith, Otis	DL CB	90 45	Nebraska Missouri			
Smith, Otis Smith, Ricky	DB	45 27	Alabama State			
Smith, Rod	DB	22	Notre Dame			
Smith, Sean	DE	97	Georgia Tech			
Snyder, Al	WR	38	Holy Cross	1964	2	NA
Snyder, Kevin	LB	45	Rutgers			

NAME Solder, Nate	POS.	# 77	COLLEGE Colorado	YEARS 2011-17	GP	GS
Solitis, Bob	DB	42		1960-61		
Songin, Ed "Butch"	QB	11		1960-61	•••••••••••••••••••••••••••••••••••••••	
Sopoaga, Isaac	DT	90		2013		
Spach, Stephen	TE.	82		2007-08		
Spann, Antwain	CB	31		2006-08		
Spears, Ron	DE	78		1982-83		
Spikes, Brandon	LB	55		2010-13		
Spires, Greg	DE	94		1998-2000		
Springs, Shawn	S	29		2009	······	
St. Jean, Lennie	OG	60		1964-73		
Stallworth, Donté	WR	18,19		2007, 2012		
Stanback, Isaiah	WR/QB	15		2009		
Stanley, Sylvester	NT	63		1994		
Stanley, Walter	WR	81		1992		
Starks, Duane	CB	23		2005		
Starring, Stephen	WR	81		1983-87		
Staurovsky, Jason	K	4		1988-91		
Steinfort, Fred	K	5		1983		
Stenger, Brian	LB	59		1973		
Stephens, Calvin	G	68		1992		
Stephens, John	RB	44		1988-92		
Stephens, Tom	DB-TE	45		1960-64		
Stevens, Matt	S	26		2000-01		
Stingley, Darryl	WR	84		1973-77		
Stokes, Barry	OL	75		2008		
Stokes, Eric	C-G	78		1987		
Stokes, J.J.	WR	85		2003		
Stolberg, Eric	WR	19	Indiana	1971	0	0
Stone, Michael	S	24	Memphis	2005	13	3
Stork, Bryan	OL	66	Florida State	2014-15	21	17
Striegal, Bill	LB	72	College of Pacific	1960	5	NA
Stuckey, Shawn	LB	93		1998		
Studstill, Pat	Р	2	Houston	1972	14	0
Sturt, Fred	G	63		1976-78		
Suci. Bob	DB	21	Michigan State	1963	14	NA
Sudfeld, Zach	TE	44	Nevada	2013	3	0
Sullivan, Chris	DE	74	Boston College	1996-99, 2001	63	20
Svitek, Will	OL	74		2013		
Swanson, Terry	Р	36	Massachusetts	1967-68	24	0
Sweet, Joe	WR	81	Tennessee State	1974	4	0
Sykes, Alfred	WR	13	Florida A&M	1971	4	1

т.

Taliaferro, Mike	QB	17	Illinois	1968-71	3225
Talib, Agib	CB	31	Kansas	2012-13	1918
Tanner, John	LB-DE	53	Tennesse Tech	1973-74	272
Tardits, Richard	LB	53	Georgia	1990-92	
Tarpinian, Jeff	LB	53	lowa	2011-12	1
Tarver, John	RB	36	Colorado	1972-74	3115
Tate, Brandon	WR	19	North Carolina	2009-10	18 11
Tatupu, Mosi	RB	30	Southern Cal	1978-90	19422
Taylor, Chris	RB	35	Indiana	2009	00
Taylor, Fred	RB	21	Florida	2009-10	131
Taylor, Gene	WR	82	Fresno State	1991	10
Taylor, Greg	RB	45	Virginia	1982	
Taylor, Kitrick	WR	49		1989	
Tennant, Matt	OL	67	Boston College	2012	00
Testaverde, Vinny	QB	14		2006	
Tharpe, Larry	OT	77		1996	
Thomas, Adalius	LB	96	Southern Mississippi	2007-09	3935
Thomas, Ben	DE	99		1985	
Thomas, Blair	RB	32	Penn State	1994	30
Thomas, David	TE	86		2006-08	

NAME Thomas, Donald	POS. OL	# 64	COLLEGE Connecticut	YEARS 2011-12	GP 26	G
Thomas, Donnie	LB	51	Indiana	1976	3	
Thomas, Gene	RB	22	Florida A&M	1968	9	
Thomas, Henry	DT	95	Louisiana State	1997-2000	64	5
Thomas, Santonio	DL	92	Miami (Fla.)	2007	4	
Thompkins, Kenbrell	WR	85		2013-14		
Thompson, Leroy	RB	36		1994		
Thompson, Reyna	CB	21		1993		
Thornton, Khyri	DL	74		2015		
Thuney, Joe	OL	62		2016-18		
Timpson, Michael	WR	83		1989-94		
Tippett, Andre	LB	56		1982-88, 1990-93		
Tipton, Dave	NT	60		1975-76		
Tobin, Matt	OL	64		2018		
Toler, Ken	WR	82		1981-82		
Toner, Ed	DT	75		1967-70		
Towns, Bobby	DB	34		1961		
		98		2004		
Traylor, Keith Trull, Don	NT QB	98 19		1967		
		21		1989		
Tucker, Erroll	DB					
Tucker, Ross	OL	69		2005		
Tuitele, Maugaula	LB	47,59		2000-02		
Tupa, Tom	P	19		1996-98		
Turner, Bake	WR	40		1970		
Turner, Bill	DE	74		1987		
Turner, Kevin	RB	34		1992-94		
Turner, T.J.	LB	99		2001		
Twombly, Darren	С	64	Boston College	1987	1	
Tyms, Brian	WR	84	Florida A&M	2014-15	11	
Underwood, Tiquan	WR	10	3	2011		
			- V -			
Valentine, Vincent	DT	99	Nebraska	2016-17	40	
van Eeghen, Mark	RB				13	
Van Noy, Kyle	KD.	34	Colgate	1982-83		
	LB	34 53			24	1
Vataha, Randy			Brigham Young	1982-83	24	1
Vataha, Randy Vaughn, Jon	LB	53	Brigham Young Stanford	1982-83	24 36 82	1 3
Vaughn, Jon	LB WR	53 18	Brigham Young Stanford Michigan		24 36 82 32	1 3
Vaughn, Jon Vellano, Joe	LB WR RB	53 18 24	Brigham Young Stanford Michigan Maryland		24	1 4
Vaughn, Jon Vellano, Joe Ventrone, Ray	LB WR RB DL	53 18 24 72	Brigham Young Stanford Michigan Maryland Villanova			4
Vaughn, Jon Vellano, Joe Ventrone, Ray Ventrone, Ross	LB WR RB DL DB	53 18 24 72 41	Brigham Young			1
Vaughn, Jon Vellano, Joe Ventrone, Ray Ventrone, Ross Vereen, Shane	LB WR RB DL DB	53 18 24 72 41 35 34	Brigham Young		24	4
Vaughn, Jon Vellano, Joe Ventrone, Ray Ventrone, Ross Vereen, Shane Veris, Garin	LB WR RB DL DB DB RB	53 18 24 72 41 35	Brigham Young		24	1
Vaughn, Jon Vellano, Joe Ventrone, Ray Ventrone, Ross Vereen, Shane Veris, Garin Viaene, David	LB WR RB DL DB DB RB DE	53 18 24 72 41 35 34 60,90 70	Brigham Young		24	4
Vaughn, Jon Vellano, Joe Ventrone, Ray Ventrone, Ross Vereen, Shane Veris, Garin Viaene, David Villa, Danny	LB WR RB DL DB DB CB CB CB CD CD CD CD CD CD CD CD CD CD CD CD CD	53 18 24 72 41 35 34 60,90 70 75	Brigham Young Stanford Michigan Maryland Villanova Villanova Stanford Minnesota-Duluth Arizona State		24	4
Vaughn, Jon Vellano, Joe Ventrone, Ray Ventrone, Ross Vereen, Shane Veris, Garin Viaene, David Villa, Danny Vinatieri, Adam	LB WR RB DL DB DB CB CC CC CC CC CC CC CC CC CC CC CC CC	53 18 24 72 41 35 34 60,90 70 75 4	Brigham Young	1982-83 2016-18. 1971-76. 1991-92. 2013-14. 2006-08. 2011. 2011-14. 1985-91. 1989-90. 1987-91. 97. 1996-2005.	24 36 82 32 21 17 8 8 42 20 75 160	4
Vaughn, Jon Vellano, Joe Ventrone, Ray Ventrone, Ross Vereen, Shane Veris, Garin Viaene, David Villa, Danny Vinatieri, Adam Virkus, Scott	LB WR RB DL DB DB CB COT OT K DE	53 18 24 72 41 35 34 60,90 70 75 4 70	Brigham Young Stanford Michigan Maryland Villanova California Stanford Minnesota-Duluth Arizona State South Dakota State San Francisco CC	1982-83	24 36 82 21 17 8 42 78 20 75 160 5	4
Vaughn, Jon Vellano, Joe Ventrone, Ray Ventrone, Ross Vereen, Shane Veris, Garin Viaene, David Villa, Danny Vinatieri, Adam Virkus, Scott Vollmer, Sebastian	LB WR RB DL DB DB CB COT COT K DE OL	53 18 24 72 41 35 34 60,90 70 75 4 70 76	Brigham Young	1982-83	24	4
Vaughn, Jon Vellano, Joe Ventrone, Ray Ventrone, Ross Vereen, Shane Veris, Garin Viaene, David Villa, Danny Vinatieri, Adam Virkus, Scott Vollmer, Sebastian	LB WR RB DL DB DB CB COT OT K DE	53 18 24 72 41 35 34 60,90 70 75 4 70	Brigham Young Stanford Michigan Maryland Villanova Villanova California Stanford Minnesota-Duluth Arizona State South Dakota State San Francisco CC Houston Ohio State	1982-83	24	4
Vaughn, Jon Vellano, Joe Ventrone, Ray Ventrone, Ross Vereen, Shane Veris, Garin Viaene, David Villa, Danny Vinatieri, Adam Virkus, Scott Vollmer, Sebastian	LB WR RB DL DB DB CB COT COT K DE OL	53 18 24 72 41 35 34 60,90 70 75 4 70 76	Brigham Young	1982-83	24	4
Vaughn, Jon Vellano, Joe Ventrone, Ray Ventrone, Ross Vereen, Shane Veris, Garin Viaene, David Villa, Danny Vinatieri, Adam Virkus, Scott	LB WR RB DL DB DB CB COT COT K DE OL	53 18 24 72 41 35 34 60,90 70 75 4 70 76	Brigham Young Stanford Michigan Maryland Villanova California Stanford Minnesota-Duluth Arizona State South Dakota State Son Francisco CC Houston Ohio State	1982-83	24	4
Vaughn, Jon Vellano, Joe Ventrone, Ray Ventrone, Ross Vereen, Shane Veris, Garin Viaene, David Villa, Danny Vinatieri, Adam Virkus, Scott Vollmer, Sebastian Vrabel, Mike	LB WR RB DL DB DB CB COT OT K DE OL LB	53 18 24 72 41 35 34 60,90 70 75 4 70 76 50	Brigham Young Stanford Michigan Maryland Villanova California Stanford Minnesota-Duluth Arizona State South Dakota State Son Francisco CC Houston Ohio State	1982-83	24	4
Vaughn, Jon Vellano, Joe Ventrone, Ray Ventrone, Ross Vereen, Shane Veris, Garin Viaene, David Villa, Danny Vinatieri, Adam Virkus, Scott Vollmer, Sebastian Vrabel, Mike	LB WR RB DL DB DB OT OT K DE OL LB	53 18 24 72 41 35 34 60,90 70 75 4 70 76 50	Brigham Young Stanford Michigan Maryland Villanova Villanova California Stanford Minnesota-Duluth Arizona State South Dakota State Son Francisco CC Houston Ohio State - W - Texas Tech Cal State-Northridge	1982-83	24 36 82 32 21 17 8 8 42 20 75 5 88 125	4
Vaughn, Jon Vellano, Joe Ventrone, Ray Ventrone, Ross Vereen, Shane Veris, Garin Viaene, David Villa, Danny Vinatieri, Adam Virkus, Scott Vollmer, Sebastian Vrabel, Mike Waddle, LaAdrian Wagner, Bryan	LB WR RB DL DB DB OT OT K DE OL LB	53 18 24 72 41 35 35 34 60,90 70 75 4 70 76 50	Brigham Young Stanford Michigan Maryland Villanova Villanova California Stanford Minnesota-Duluth Arizona State South Dakota State San Francisco CC Houston Ohio State - W - Texas Tech Cal State-Northridge UCLA	1982-83	24 36 82 32 21 17 78 42 20 75 160 5 8 88 125	4
Vaughn, Jon Vellano, Joe Ventrone, Ray Ventrone, Ross Vereen, Shane Veris, Garin Viaene, David Villa, Danny Vinatieri, Adam Virkus, Scott Vollmer, Sebastian Vrabel, Mike Waddle, LaAdrian Wagner, Bryan Walker, Bruce Walker, Casey	LB WR RB DL DB DB COT OT K DE OL LB OL P NT/DT	53 18 24 72 41 35 34 60,90 75 4 70 76 50	Brigham Young Stanford Michigan Maryland Villanova Villanova California Stanford Minnesota-Duluth Arizona State South Dakota State Son Francisco CC Houston Ohio State Texas Tech Cal State-Northridge UCLA Oklahoma	1982-83 2016-18. 1971-76. 1991-92. 2013-14. 2006-08. 2011. 2011-14. 1985-91. 1989-90. 1987-91, 97. 1996-2005. 1984. 2009-16. 2001-08.	24 36 82 32 21 17 78 42 20 75 160 5 88 125 31 8 11 5	4
Vaughn, Jon Vellano, Joe Ventrone, Ray Ventrone, Ross Vereen, Shane Veris, Garin Viale, Danny Vinatieri, Adam Virkus, Scott Vollmer, Sebastian Vrabel, Mike Waddle, LaAdrian Wagner, Bryan Walker, Bruce Walker, Casey Walker, Mike	LB WR RB DL DB DB RB DE OT OT K DE OL LB OL P NT/DT DL	53 18 24 72 41 35 34 60,90 70 75 4 70 76 50	Brigham Young Stanford Michigan Maryland Villanova Villanova California Stanford Minnesota-Duluth Arizona State South Dakota State Son Francisco CC Houston Ohio State Texas Tech Cal State-Northridge UCLA Oklahoma None	1982-83	24	4
Vaughn, Jon Vellano, Joe Ventrone, Ray Ventrone, Ross Vereen, Shane Veris, Garin Viaene, David Villa, Danny Vinatieri, Adam Virkus, Scott Vollmer, Sebastian Vrabel, Mike Waddle, LaAdrian Wagner, Bryan Walker, Bruce Walker, Casey Walker, Mike Walter, Ken	LB WR RB DL DB DB OT OT K DE OL LB OL LB	53 18 24 72 41 35 35 36 36 70 70 75 4 70 76 50	Brigham Young Stanford Michigan Maryland Villanova Villanova California Stanford Minnesota-Duluth Arizona State South Dakota State San Francisco CC Houston Ohio State - W - Texas Tech Cal State-Northridge UCLA Oklahoma None Kent State Kent State Kent State Kent State Kent State Kent State Maryland Kent State Kent State Kent State Maryland Maryland Maryland Maryland Kent State Maryland	1982-83	24 36, 82 32, 21 17, 8 42, 20 75, 160 5, 5 88, 125	4
Vaughn, Jon Vellano, Joe Ventrone, Ray Ventrone, Ross Vereen, Shane Veris, Garin Viaene, David Viila, Danny Vinatieri, Adam Virkus, Scott Vollmer, Sebastian Vrabel, Mike Waddle, LaAdrian Wagner, Bryan Walker, Bruce	LB WR RB DL DB DB OT OT K DE OL LB OL R NT/DT DL K P	53 18 24 72 41 35 35 35 36 70 70 75 4 70 76 50	Brigham Young Stanford Michigan Maryland Villanova Villanova Villanova California Stanford Minnesota-Duluth Arizona State South Dakota State San Francisco CC Houston Ohio State - W - Texas Tech Cal State-Northridge UCLA Oklahoma None Kent State Southern Arkansas	1982-83	24 36 82 32 21 17 78 42 20 5 5 88 125 31 8 8 11 5 8 8 4 4 4 16 16	4

Warren, Gerard

92.98

NAME Warren, Lamont	POS. RB	# 27	COLLEGE Colorado	YEARS 1999	GP 16	GS 2
Warren, Ty	DL	94		2003-10		
Washington, Clyde	DB	31	Purdue	1960-61	27	NA
Washington, John	DT	76	Oklahoma State	1993	16	13
Washington, Kelley	WR	15	Tennessee	2007-08	24	0
Washington, Leon	RB	33	Florida State	2013	2	0
Washington, Mark	CB	46	Morgan State	1979	12	0
Washington, Mickey	CB	21	Texas A&M	1990-91	25	4
Washington, Ted	NT	92	Louisville	2003	10	10
Waters, Brian	G	54	North Texas	2011	16	16
Watson, Benjamin	TE	84	Georgia	2004-09	71	47
Watson, Dekoda	LB	53,52	Florida State	2015	3	0
Watson, Dave	G	67	Georgia Tech	1963-64	28	NA
Weathers, Robert	RB	24	Arizona State	1982-86	44	6
Weathers, Clarence	WR	82		1983-84		
Weaver, Jed	TE	85	Oregon	2004	10	1
Webb, Don	DB	42	Iowa State	1961-71	134	60*
Webster, George	LB	90	Michigan State	1974-76	37	25
Webster, Jason	CB	23	Texas A&M	2008	3	0
Weisacosky, Ed	LB	66	Miami (Fla.)	1971-72	28	23
Weishuhn, Clayton	LB	53	Angelo State	1982-86	30	26
Welch, Claxton	RB	43		1973		
Welch, Thomas	OL	66	Vanderbilt	2011	3	1
Welker, Wes	WR	83	Texas Tech	2007-12	93	78
Wells, Billy	RB	41	Michigan State	1960	12	NA
Wendell, Ryan	OL	62	Fresno State	2009-15	79	49
West, Mel	RB	24	Missouri	1961	4	NA
Westbrook, Don	WR	83	Nebraska	1977-81	71	1
Weston, Kade	DE	66	Georgia	2010	0	0
Whalen, Griff	WR	14	Stanford	2016	0	0
Whalen, Jim	TE	82	Boston College	1965-69	70	27*
Wheatley, Terrence	CB	22	Colorado	2008-10	11	1
Wheeler, Dwight	OT	62	Tennessee State	1978-83	72	39
Wheeler, Mark	DT	97		1996-98		
Whigham, Larry	S	25	NE Louisiana	1994-2000	106	4
White, Adrian	S	38		1993		
White, Chris	LB	59	Mississippi State	2013-14	29	0
White, David	LB	51		1993		
White, Harvey	QB	10		1960		
White, James	RB	28	Wisconsin	2014-18	63	12
White, Jeff	K-P	2	Texas El Paso	1973	11	0
White, Jim	DE	87	Colorado State	1972	13	6
White, Reggie	DT/NT	90	North Carolina A&T	1995	16	9
White, Tracy	LB	58	Howard	2010-12	42	2
Whitingham, Fred	LB	53	Cal Poly	1970	13	0
Whitten, Todd	QB	15	Stephen F. Austin	1987	1	0
Wichard, Murray	DE	90	Frostburg State	1987	3	0
Wiggins, Jermaine	TE	85	Georgia	2000-01	20	8
Wilburn, Steve	DE	99	Illinois State	1987	3	3
Wilfork, Vince	DT	75	Miami (Fla.)	2004-14	158	148
Wilhite, Jonathan	CB	24	Auburn	2008-10	39	13
Williams, D.J.	TE	45	Arkansas	2013	2	0
William, J.R.	LB-C	55	Louisiana Tech	1968-70	38	2
Williams, Brent	DE	96	Toledo	1986-93	121	102
Williams, Brian	TE	49	Southern	1982	1	0
Williams, Brooks	TE	80	North Carolina	1983	13	1
Williams, Derwin	WR	82	New Mexico	1985-87	42	1
Williams, Ed	LB	54	Texas	1984-87, 90	62	10
Williams, Gemara	CB	42		2006		
Williams, Grant	T	76		2000-01		
Williams, Jon	RB	44		1984		
Williams, Larry	G	75		1992		
Williams, Lester	NT	72		1982-85		
Williams, Malcolm	DB	41		2011-12		
Williams, Michael	TE	85		2015-16		
Williams, Perry	CB	38		1987		

NAME Williams, Tank	POS. S	# 26	COLLEGE Stanford	YEARS 2008	GP 0	GS
Williams, Toby	DE	90		1983-88		
Williams, Trey	RB	31		2015		
Wilson, Adrian	S	24	North Carolina State	2013	0	0
Wilson, Curtis	OC	75		1989		
Wilson, Darrell	DB	47		1981		
Wilson, Darryal	WR	48		1983		
Wilson, David	DB	26		1992		
Wilson, Ed	QB	12	Arizona	1965	14	NA
Wilson, Eugene	DB	26	Illinois	2003-07	62	55
Wilson, Jerrel	Р	4	Southern Mississippi	1978	14	0
Wilson, Joe	RB	23	Holy Cross	1974	12	0
Wilson, Marc	QB	15		1989-90		
Wilson, Tavon	DB	27		2012-15		
Windsor, Bob	TE	86	Kentucky	1972-75	48	44
Winslow, Kellen	TE	82		2012		
Wirgowski, Dennis	DE	70	Purdue	1970-72	37	36
Wise Jr., Deatrich	DL	91	Arkansas	2017-18	32	8
Witt, Mel	DT	70	Arlington State	1967-70	35	14
Wohlabaugh, Dave	С	64	Syracuse	1995-98	57	57
Wonsley, George	RB	53	Mississippi State	1989	5	0
Woodhead, Danny	RB	39	Chadron State	2010-12	45	9
Woods, Carl	RB	34	Vanderbilt	1987	2	0
Woods, Pierre	LB	58	Michigan	2006-10	54	8
Woody, Damien	С	65		1999-2003		
Wooten, Ron	OG	61	North Carolina	1982-88	98	96
Wren, Darryl	CB	27	Pittsburg (Kan.) State	1993-94	33	5
Wright, Elmo	WR	17	Houston	1975	8	4
Wright, Mike	DL	99	Cincinnati	2005-11	81	22
Wright, Tim	TE	81	Rutgers	2014	16	2
Wyman, Devin	DT	72	Kentucky State	1996-98	15	4
Wynn, Isaiah	OL	76	Georgia	2018	0	0
			- Y -			
Yancy, Carlos	СВ	40	Georgia	1995	Α	0
Yates, Billy	G	74		2005-08		
Yates, Bob	OT-G-C	50		1960-65		
iates, bon	01-0-0	50	Jyrucuse	1300=03		INA

Yancy, Carlos	CB	40	Georgia	1995	40
Yates, Billy	G	74	Texas A&M	2005-08	22 11
Yates, Bob	OT-G-C	50	Syracuse	1960-65	67 NA
Yewcic, Tom	P-QB	14	Michigan State	1961-66	77 NA

Zabel, Steve	LB	54	Oklahoma	1975-78	5048
Zackery, Tony	FS	25	Washington	1990-91	0
Zamberlin, John	LB	54	Pacific Lutheran	1979-82	5615
Zendejas, Joaquin	K	2	LaVerne (Calif.)	1983	
Zereoue, Amos	RB	31	West Virginia	2005	30
Zolak, Scott	QB	16	Maryland	1991-98	
Zusevics, Markus	OL	66	lowa	2012-13	00

	20	19		
Rd	Player	Pk	Pos	College
1	N'Keal Harry	32	WR	Arizona State
2a	Joejuan Williams	45	CB	Vanderbilt
2b	(Traded to L.A. Rams)	56		
2c	(Traded ot Seattle)	64		
3a	(Traded to Chicago)	73		
3b	Chase Winovich	77	DL	Michigan
Зс	Damien Harris	87	RB	Alabama
3d	(Traded to L.A. Rams)	97		
3e	Yodny Cajuste	101	OL	West Virginia
4a	Hjalte Froholdt	118	OL	Arkansas
4b	Jarrett Stidham	133	QB	Auburn
4c	(Traded to L.A. Rams)	134		
5a	Byron Cowart	159	DL	Maryland
5b	(Traded to Minnesota)	162		
5c	Jake Bailey	163	Р	Stanford
5d	(Traded to Philadelphia)	167		
6	(Traded to Chicago)	205		
7a	(Traded to Minnesota)	239		
7b	(Traded to L.A. Rams)	243		
7c	(Traded to Philadelphia)	246		
7d	Ken Webster	252	DB	Mississippi

2019 DRAFT NOTES

For more details on all trades involving draft picks, please see trades list on following pages.

- 2a Acquired the L.A. Rams 2019 second-round draft pick (45th overall) in a draft-day trade in exchange for a 2019 second-round draft pick (56th overall) and a 2019 thirdround draft pick (101st) overall.
- 2c Acquired Seattle's 2019 third-round draft pick (77th overall) and 2019 fourth-round draft pick (118th overall) in a draft day trade on April 26, 2019 in exchange for a 2019 second-round pick (64th overall).
- 3a Acquired Chicago's 2019 third-round draft pick (87th overall) and 2019 fifth-round draft pick (162nd overall) and a 2020 fourth-round draft pick in a draft day trade on April 26, 2019 in exchange for a 2019 third-round draft pick (73rd overall) and 2019 sixth-round draft pick (205th overall).
- 3c Acquired the L.A. Rams 2019 third-round pick (101st overall) and 2019 fourth-round pick (133rd overall) in a draft day trade on April 27, 2019 in exchange for a 2019 third-round pick (97th overall) and 2019 fifth-round pick (162nd overall). The Patriots had traded the 101st pick to the Rams in an earlier draft day trade.
- 5c Acquired Philadelphia's 2019 fifth-round draft pick (163rd overall) in a draft day trade on April 27, 2019 in exchange for a 2019 fifth-round (167th overall) and a 2019 seventh-round draft pick (246th overall).
- 5d Acquired Minnesota's 2019 fifth-round draft pick (159th overall) in a draft day trade on April 27, 2019 in exchange for a 2019 fifth-round draft pick (162nd overall) and a 2019 seventh-round pick (239th overall).

	20	18		
Rd	Player	Pk	Pos	College
1a	Isaiah Wynn	23	OL	Georgia
1b	Sony Michel	31	RB	Georgia
2a	(Traded to Detroit)	43		
2b	(Traded to Chicago)	51		
2c	Duke Dawson	56	DB	Florida
2d	(Traded to Tampa Bay)	63		
3	(Traded to San Francisco)	95		
4a	(Traded to Cleveland)	105		
4b	(Traded to Detroit)	114		
4c	(Traded to Tampa Bay)	117		
4d	(Traded to Philadelphia)	131		
4e	(Traded to L.A. Rams)	136		
5a	Ja'Whaun Bentley	143	LB	Purdue
5b	(Traded to Oakland)	159		
5c	(Traded to Seattle)	168		
6a	Christian Sam	178	LB	Arizona State
6b	(Traded to Kansas City)	198		
6c	(Traded to Cleveland)	205		
6d	Braxton Berrios	210	WR	Miami (Fla.)
7a	Danny Etling	219	QB	Louisiana State
7b	(Traded to Philadelphia)	233		
7c	Keion Crossen	243	DB	Western Carolina
7d	(Traded to Cincinnati)	249		
7e	Ryan Izzo	250	TE	Florida State

2018 DRAFT NOTES

For more details on all trades involving draft picks, please see trades list on following pages.

- 1a Acquired the L.A. Rams 2018 first-round draft pick (23 overall) and a 2018 sixth-round draft pick (198 overall) in a trade on April 4, 2018 in exchange for WR Brandin Cooks and a 2018 fourth-round draft pick (136 overall).
- 2a Acquired San Francisco's 2018 second-round draft pick (43 overall) in a trade on Oct. 31, 2017 in exchange for QB Jimmy Garoppolo, which was then traded to Detroit in a draft day trade on April 27, 2018 in exchange for a 2018 second-round draft pick (51 overall) and a 2018 fourthround draft pick (117 overall).
- 2b Pick traded to Chicago in a draft day trade on April 27, 2018 in exchange for a 2018 fourth-round draft pick (105 overall) and a 2019 second-round draft pick.
- 2c Acquired Tampa Bay's 2018 second-round draft pick (56 overall) in a draft day trade on April 27, 2017 in exchange for a 2018 second-round draft pick (63 overall) and a 2018 fourth-round draft pick (117 overall).
- 3 Pick traded to San Francisco in a draft day trade on April 27, 2018 in exchange for OL Trent Brown and a 2018 fifthround draft pick (143 overall).
- 4a Pick traded to Cleveland in a draft day trade on April 28, 2018 in exchange for a 2018 fourth-round draft pick (114 overall) and a 2018 sixth-round draft pick (178 overall).
- 4b Pick traded to Detroit in a draft day trade on April 28, 2018 in exchange for a 2019 third-round draft pick.
- 4d Pick traded to Philadelphia on Sept. 7, 2016 in exchange for DB Eric Rowe.
- 5b Pick traded to Oakland on March 19, 2018 in exchange for WR Cordarrelle Patterson and a 2018 sixth-round draft pick (210 overall).

2018 (CONT.)

- 5c Pick traded to Seattle along with a 2018 seventh-round draft pick (250 overall), that was originally acquired from Seattle on Sept. 1, 2017 in exchange for DB Justin Coleman, in exchange for DE Cassius Marsh on Sept. 2, 2017.
- 6b Pick traded to Kansas City in a draft day trade on April 28, 2018 in exchange for Kansas City's two 2018 seventh-round draft picks (233 and 243 overall).
- 6c Pick traded to Cleveland on March 15, 2018 in exchange for CB Jason McCourty and a 2018 seventh-round draft pick (219 overall).
- 7d Pick traded to Cincinnati on Aug. 29, 2017 in exchange for LB Marquis Flowers.
- 7e Acquired from Philadelphia along with a 2019 seventh-round draft pick in a draft day trade in exchange for a 2018 seventh-round draft pick (233 overall).

	2017						
Rd	Player	Pk	Pos	College			
1	(Traded to New Orleans)	32					
2	(Traded to Carolina)	64					
3a	(Traded to Tennessee)	72					
3b	Derek Rivers	83	DE	Youngstown State			
3c	Tony Garcia	85	OL	Troy			
3d	(Traded to Detroit)	96					
3c	(Traded to New Orleans)	103					
4a	NA	Forfe	ited				
4b	(Traded to Detroit)	124					
4c	Deatrich Wise, Jr.	131	DE	Arkansas			
4d	(Traded to Indianapolis)	137					
5a	(Awarded to Buffalo)	163					
5b	(Traded to Cleveland)	175					
5c	(Traded to Kansas City)	183					
6a	(Traded to Tennessee)	200					
6b	Conor McDermott	211	OL	UCLA			
6c	(Traded to Detroit)	215					
6d	(Traded to Dallas)	216					
7a	(Traded to Dallas)	239					
7b	(Traded to Detroit)	250					

2017 DRAFT NOTES

For more details on all trades involving draft picks, please see trades list on following pages.

5c was awarded as compensatory selections.

- 1 Pick traded to New Orleans along with No. 103 overall on March 11, 2017, in exchange for WR Brandin Cooks and New Orleans' 2017 fourth-round pick (118 overall). New England obtained Cleveland's 2017 third-round compensatory pick (103 overall) in an exchange for LB Jamie Collins on Oct. 31, 2016. The Patriots forfeited the highest of their 2017 fourth-round picks.
- Pick traded to Carolina on March 11, 2017, in exchange for DE Kony Ealy and Carolina's 2017 third-round draft pick (72 overall).
- 3a Pick traded to Tennessee in a draft day trade on April 28, 2017, along with a Patriots sixth-round pick (200 overall) in exchange for a Tennessee 2017 third-round pick (83 overall) and fourth-round pick (124 overall).
- 4b Acquired in a draft day trade with Seattle on April 30, 2016, along with a Seattle 2016 seventh-round pick (225

- overall) in exchange for the Patriots 2016 fifth-round pick (147 overall) and their 2016 seventh-round pick (243 overall).
- 4c Pick traded to Indianapolis on March 9, 2017, in exchange for TE Dwayne Allen and a 2017 sixth-round draft pick (200 overall).
- 5a Pick awarded to Buffalo after the Patriots signed restricted free agent RB Mike Gillislee on April 24, 2017.
- 5b Pick traded to Cleveland on Aug. 25, 2016, in exchange for LB Barkevious Mingo.
- 5c Acquired TE James O'Shaughnessy and a 2017 sixthround draft pick (216 overall) in a draft day trade with Kansas City in exchange for a 2017 fifth-round draft pick (183 overall).
- 6c Pick traded to Detroit on Oct. 25, 2016, in exchange for LB Kyle Van Noy and Detroit's 2017 seventh-round pick (239 overall).
- 6d Pick traded to Dallas in a draft day trade on April 29, 2017, along with a 2017 seventh-round draft pick (239 overall) in exchange for a 2017 sixth-round pick (216 overall) and seventh-round pick (239 overall).
- 7b Pick traded to Detroit in exchange for TE Michael Williams on Aug. 26, 2015.

		20 ¹	16		
Rd	Player		Pk	Pos	College
1	Forfeited		29		-
2	Cyrus Jones		60	CB	Alabama
3a	Joe Thuney		78	OL	North Carolina St.
3b	Jacoby Brissett		91	QB	North Caolina St.
Зс	Vincent Valentine		96	DT	Nebraska
4a	Malcolm Mitchell		112	WR	Georgia
4b	(Traded to Chicago)		127		
5a	(Traded to Seattle)		147		
5b	(Traded to Houston)		166		
6a	(Traded to Miami)		196		
6b	(Traded to Miami)		204		
6c	Kamu Grugier-Hill		208	S	Eastern Illinois
6d	Elandon Roberts		214	LB	Houston
6e	Ted Karras		221	G	Illinois
7a	Devin Lucien		225	WR	Arizona State
7b	(Traded to Seattle)		243		
7c	(Traded to Miami)		250		

2016 DRAFT NOTES

For more details on all trades involving draft picks, please see trades list on following pages.

3c, 6c, 6d and 6e were awarded as compensatory selections.

- 3a Acquired New Orleans 2016 third-round pick (78 overall) and fourth-round pick (112 overall) in a 2016 draft day trade in exchange for the Patriots 2016 second-round pick (61 overall).
- 2b Acquired Arizona's 2016 second-round pick (61 overall) and G Jonathan Cooper in exchange for DE Chandler Jones on March 13, 2016.
- 5a Acquired Miami's 2016 fifth-round pick (147 overall) in a 2016 draft day trade in exchange for two of the Patriots 2016 sixth-round picks (196 overall and 204 overall) and the Patriots 2016 seventh-round pick (250 overall).

- 5b Pick traded to Houston in exchange for WR Keshawn Martin and a 2016 sixth-round pick (196 overall) on Sept. 17. 2015.
- 6b Pick traded to Chicago in exchange for LB Jonathan Bostic on Sept. 29, 2015, and then re-obtained in a trade with Chicago on March 17, 2016, for TE Martellus Bennettt in exchange for the Patriots 2016 fourth-round pick (127 overall).
- 7a Acquired Seattle's 2016 seventh-round pick (225 overall) and Seattle's 2017 fourth-round pick in a draft day trade in exchange for the Patriots 2016 fifth-round pick (147 overall) and the Patriots 2016 seventh-round pick (243 overall).
- 7b Acquired Houston's 2016 seventh-round draft pick in exchange for QB Ryan Mallett on Aug. 31, 2014.

	2015						
Rd	Player	Pk	Pos	College			
1	Malcom Brown	32	DL	Texas			
2	Jordan Richards	64	DB	Stanford			
3a	(Traded to Cleveland)	96					
3b	Geneo Grissom	97	DL	Oklahoma			
4a	Trey Flowers	101	DL	Arkansas			
4b	Tre' Jackson	111	G	Florida State			
4c	Shaq Mason	131	OL	Georgia Tech			
5a	(Traded to Green Bay)	147					
5b	Joe Cardona	166	LS	Navy			
6a	Matthew Wells	178	LB	Mississippi State			
6b	AJ Derby	202	TE	Arkansas			
7a	(Traded to Cleveland)	219					
7b	Darryl Roberts	247	DB	Marshall			
7c	Xzavier Dickson	253	DL	Alabama			

2015 DRAFT NOTES

For more details on all trades involving draft picks, please see trades list on following pages.

- 3b and 7c were awarded as compensatory selections
- 4b Acquired Cleveland's 2015 fourth round pick (111 overall), fifth round pick (147 overall) and sixth round pick (202 overall) in a 2015 draft day trade in exchange for the Patriots 2015 third round pick (96 overall) and the Patriots seventh round pick (219 overall).
- 5b Acquired Green Bay's 2015 fifth round pick (166th overall) and seventh round pick (247th overall) in a 2015 draft day trade in exchange for the Patriots 2015 fifth round pick (147th overall).

	2014					
Rd	Player	Pk	Pos	College		
1	Dominique Easley	29	DL	Florida		
2	Jimmy Garoppolo	62	QB	Eastern Illinois		
3	(Traded to Jacksonville)	93				
4a	Bryan Stork	105	OL	Florida State		
4h	lames White	130	RR	Wisconsin		

4c	Cameron Fleming	140	OL	Stanford
5	(Traded to Philadlphia)	169		
6a	Jon Halapio	179	OL	Florida
6b	Zach Moore	198	DL	Concordia-St. Paul
6с	Jemea Thomas	206	DB	Georgia Tech
7	Jeremy Gallon	244	WR	Michigan

2014 DRAFT NOTES

For more details on all trades involving draft picks, please see trades list on following pages.

4c was awarded as a compensatory draft choice.

- 3 Acquired Jacksonville's 2014 fourth round pick (105 overall) and sixth round pick (179 overall) during a 2014 draft day trade on May 9, 2014 in exchange for the Patriots 2014 third round pick (93 overall).
- 5 Pick traded to Philadelphia on Oct. 29, 2013, in exchange for DL Isaac Sopoaga and a 2014 sixth-round draft pick (198 overall).

	,						
	2013						
	Player	Pk	Pos	College			
1	(Traded to Minnesota)	29					
2a	Jamie Collins	52	LB	Southern Miss.			
2b	Aaron Dobson	59	WR	Marshall			
3a	Logan Ryan	83	CB	Rutgers			
3b	Duron Harmon	91	DB	Rutgers			
4a	Josh Boyce	102	WR	Texas Christian			
4b	(Traded to Tampa Bay)	126					
5	(Traded to Washington)	162					
6	(Traded to Cincinnati)	197					
7a	Michael Buchanan	226	DL	Illinois			
7b	(Traded to Tampa Bay)	229					
7c	Steve Beauharnais	235	LB	Rutgers			

2013 DRAFT NOTES

For more details on all trades involving draft picks, please see trades list on following pages.

- 1 Acquired Minnesota's 2013 second-round pick (52 overall), third-round pick (83 overall), fourth-round pick (102 overall) and seventh-round pick (229 overall) during a 2013 draft day trade on April 25 in exchange for the Patriots 2013 firstround pick (29 overall).
- 4b Pick traded to Tampa Bay on Nov. 1, 2012 in exchange for CB Aqib Talib and a 2013 seventh-round pick.
- 5 Pick traded to Washington on July 29, 2011 in exchange for DL Albert Haynesworth.
- 6 Pick traded to Cincinnati on July 29, 2011 in exchange for WR Chad Ochocinco.
- 7b The Patriots acquired RB LeGarrette Blount in a draft day trade with Tampa Bay on April 27, 2013 in exchange for RB Jeff Demps and a 2013 seventh-round pick (229 overall).

	2012						
Rd 1a	Player Chandler Jones	Pk 21	Pos DE	College Syracuse			
1b	Dont'a Hightower	25	LB	Alabama			
2a	Tavon Wilson	48	DB	Illinois			
2b	(Traded to Green Bay)	62					
3a	Jake Bequette	90	DE	Arkansas			
3b	(Traded to Cincinnati)	93					
4	(Traded to Denver)	126					
5	(Traded to Green Bay)	163					
6	Nate Ebner	197	DB	Ohio State			
7a	Alfonzo Dennard	224	CB	Nebraska			
7b	Jeremy Ebert	235	WR	Northwestern			

2012 DRAFT NOTES

For more details on all trades involving draft picks, please see trades list on following pages.

- 1a Acquired Cincinnati's 2012 first-round pick in exchange for the Patriots 2012 first-round pick (27 overall) and the Patriots 2012 third-round pick (93 overall).
- 1b Acquired Denver's 2012 first-round pick in exchange for the Patriots 2012 first-round pick (31 overall) and the Patriots 2012 fourth-round pick (126 overall).
- 2b Pick traded to Green Bay for a 2012 third-round pick (90 overall) and a 2012 fifth-round pick (163 overall).
- 3b Pick traded to Cincinnati along with a 2012 first-round pick (27 overall) in exchange for Cincinnati's 2012 first-round pick (21 overall).
- 4 Pick traded to Denver along with a 2012 first-round pick (31 overall in exchange for Denver's first-round pick (25 overall).

	*						
	2011						
Rd	Player	Pk		College			
1a	Nate Solder	17	OL	Colorado			
1b	(Traded to New Orleans)	28					
2a	Ras-I Dowling	33	DB	Virginia			
2b	Shane Vereen	56	RB	California			
2c	(Traded to Houston)	60					
3a	Stevan Ridley	73	RB	Louisiana State			
3b	Ryan Mallett	74	QB	Arkansas			
3с	(Traded to Oakland)	92					
4	(Traded to Oakland)	125					
5a	Marcus Cannon	138	OL	Texas Christian			
5b	Lee Smith	159	TE	Marshall			
6a	(Traded to Philadelphia)	193					
6b	Markell Carter	194	LB	Central Arkansas			
7	Malcolm Williams	219	DB	Texas Christian			

2011 DRAFT NOTES

For more details on all trades involving draft picks, please see trades list on following pages.

- 1b Pick traded to New Orleans for 2012 first-round pick and a 2011 second-round pick (56 overall).
- 2c Pick traded to Houston for 2011 third-round choice (73 overall) and 2011 fifth-round pick (138 overall).
- 3c Pick traded to Oakland for 2012 second-round choice and 2011 seventh-round pick (219 overall).
- 6a Pick traded to Philadelphia for sixth-round choice (194 overall).

	2010						
Rd	,	Pk 22	Pos	College			
1a	(Traded to Denver)						
1b	(Traded to Dallas)	24					
1c	Devin McCourty	27	CB	Rutgers			
2a	Rob Gronkowski	42	TE	Arizona			
2b	(Traded to Oakland)	44					
2c	(Traded to Arizona)	47					
2d	Jermaine Cunningham	53	LB	Florida			
2e	(Traded to Houston)	58					
2f	Brandon Spikes	62	LB	Florida			
3a	(Traded to Carolina)	89					
3b	Taylor Price	90	WR	Ohio University			
4a	Aaron Hernandez	113	TE	Florida			
4b	(Traded to Dallas)	119					
5	Zoltan Mesko	150	P	Michigan			
6a	(Traded to Oakland)	190					
6b	Ted Larsen	205	OL	N.C. State			
7a	Thomas Welch	208	OL	Vanderbilt			
7b	(Traded to Washington)	229					
7c	(Traded to Washington)	231					
7d	Brandon Deaderick	247	DL	Alabama			
7e	Kade Weston	248	DL	Georgia			
7f	Zac Robinson	250	QB	Oklahoma St.			

2010 DRAFT NOTES

For more details on all trades involving draft picks, please see trades list on following pages.

- 6b, 7d, 7e, 7f were awarded as compensatory draft choices.
- 1a Pick traded to Denver in exchange for a 2010 first-round pick (24 overall) and a 2010 fourth-round pick (113 overall).
- 1c Pick acquired from Dallas with their 2010 third-round (90 overall) pick in exchange for a 2010 first-round pick (24 overall) and a 2010 fourth-round pick (119 overall).
- 2a Pick acquired from Oakland in exchange for the Patriots 2010 second-round pick (44 overall) and their 2010 sixthround pick (190 overall).
- 2c Pick traded to Arizona in exchange for a 2010 second-round pick (58 overall) and a 2010 third-round pick (89 overall). Pick was originally acquired from Tennessee in a 2009 draft-day trade.
- 2e Pick traded to Houston in exchange for a 2010 second-round pick (62 overall) and a fifth-round pick (150 overall). Pick was originally acquired from Arizona in previously

mentioned trade.

- 3a Pick traded to Carolina in exchange for a 2011 second-round pick. Pick was originally acquired from Arizona in previously mentioned trade.
- 7a Pick acquired from Washington in exchange for two 2010 seventh-round picks (229 and 231 overall).

	seventin round pieks (225 and 251 overdin).					
	2009					
Rd	Player	Pk	Pos	College		
1	(Traded to Baltimore)	23				
2a	Patrick Chung	34	S	Oregon		
2b	Ron Brace	40	DL	Boston College		
2c	Darius Butler	41	DB	Connecticut		
2d	Sebastian Vollmer	58	OL	Houston		
3a	Brandon Tate	83	WR	North Carolina		
3b	Tyrone McKenzie	97	LB	South Florida		
4	Rich Ohrnberger	123	OL	Penn State		
5a	(Traded to Philadelphia for V	VR Gre	eg Lev	vis)		
5b	George Bussey	170	OL	Louisville		
6a	Jake Ingram	198	LS	Hawaii		
6b	Myron Pryor	207	DL	Kentucky		
7a	Julian Edelman	232	WR	Kent State		
7b	Darryl Richard	234	DL	Georgia Tech		

2009 DRAFT NOTES

For more details on all trades involving draft picks, please see trades list on following pages.

- 3b, 5 and 6b were awarded as compensatory draft choices.
- 1 Pick traded to Baltimore for a 2009 first-round pick (26 overall) and a 2009 fifth-round pick (162 overall). The Patriots used subsequent trades to turn those picks into selections 2c, 3a and 7a in addition to a 2010 second-round choice.
- 2a Pick acquired from Kansas City in exchange for QB Matt Cassel and LB Mike Vrabel.
- 2b Pick acquired from Oakland in exchange for a 2009 second-round pick (47 overall), a 2009 fourth-round pick (124 overall) and a 2009 sixth-round pick (199 overall).
- 2c Pick acquired from Green Bay along with two 2009 third-round picks (73 overall and 83 overall) in exchange for a 2009 first-round pick (26 overall) and a 2009 fifth-round pick (162 overall).
- 3a Pick acquired from Green Bay along with a 2009 second-round pick (41 overall) and a 2009 third-round pick (73 overall) in exchange for a 2009 first-round pick (26 overall) and a 2009 fifth-round pick (162 overall).
- 4 Pick acquired from Baltimore along with a 2009 sixth-round selection (198 overall) in exchange for two 2009 fifth-round selections (137 overall and 141 overall) that had been acquired from Philadelphia in exchange for CB Ellis Hobbs.
- 6a Pick acquired from Baltimore along with a 2009 fourthround selection (123 overall) in exchange for two 2009 fifthround selections (137 overall and 141 overall) that had been acquired from Philadelphia in exchange for CB Ellis Hobbs.
- 7a Pick acquired from Jacksonville along with a 2010 sec-

ond-round pick in exchange for a 2009 third-round pick (73 overall).

2008							
Rd 1	<i>Player</i> Jerod Mayo			College Tennessee			
2	Terrence Wheatley	62	СВ	Colorado			
3a	Shawn Crable	78	LB	Michigan			
3b	Kevin O'Connell	94	QB	San Diego State			
4	Jonathan Wilhite	129	СВ	Auburn			
5	Matthew Slater	153	WR	UCLA			
6	Bo Ruud	197	LB	Nebraska			

2008 DRAFT NOTES

For more details on all trades involving draft picks, please see trades list on following pages.

- 1 Pick acquired from New Orleans along with a 2008 thirdround selection (78 overall - LB Shawn Crable) in exchange for a 2008 first-round selection (7 overall) and a 2008 fifthround selection (164 overall).
- 3a Pick acquired from New Orleans along with a 2008 first-round selection (10 overall LB Jerod Mayo) in exchange for a 2008 first-round selection (7 overall) and a 2008 fifth-round selection (164 overall).
- 5 Pick acquired from Tampa Bay in exchange for a 2008 fifthround selection (160 overall) and a 2008 seventh-round selection (238 overall).

Pos College

	,			
1	Brandon Meriweather	24	DB	Miami (Fla.)
2	(To Miami as part of trade fo	r WR V	Ves W	/elker)
4a	(To Oakland in exchange for	WR R	andy	Moss)
4b	Kareem Brown	127	DL	Miami (Fla.)
5	Clint Oldenburg	171	T	Colorado State
6a	Justin Rogers	180	LB	Southern Methodist
6b	Mike Richardson	202	CB	Notre Dame
6с	Justise Hairston	208	RB	Central Connecticut
6d	Corey Hilliard	209	T	Oklahoma State
7a	Oscar Lua	211	LB	Southern Cal

2007 DRAFT NOTES

7c Mike Elgin

7b (To Miami as part of trade for WR Wes Welker)

Rd Player

For more details on all trades involving draft picks, please see trades list on following pages.

247 G/C lowa

- 5, 6c, 6d and 7c were awarded as compensatory draft choices.
- Pick acquired from Seattle in exchange for WR Deion Branch.
- 4a Pick acquired from San Francisco along with a 2008 firstround selection in exchange for a 2007 first-round selection (28 overall).
- 6a Pick acquired from Arizona in exchange for T Brandon Gorin.

2007 (CONT.)

7a Pick Acquired from Oakland along with a 2008 third-round selection in exchange for a 2007 third-round selection (91 overall).

		200) 6		
Rd 1	Player Laurence Maroney		Pk 21	Pos RB	College Minnesota
2	Chad Jackson		36	WR	Florida
3	David Thomas		86	TE	Texas
4a	Garrett Mills		106	FB	Tulsa
4b	Stephen Gostkowski		118	K	Memphis
5	Ryan O'Callaghan		136	T	California
6a	Jeremy Mincey		191	LB	Florida
6b	Dan Stevenson		205	G	Notre Dame
6с	Le Kevin Smith		206	DL	Nebraska
7	Willie Andrews		229	DB	Baylor

2006 DRAFT NOTES

6b and 6c were awarded as compensatory draft choices.

- Pick acquired from Green Bay in exchange for a 2006 second-round pick (52 overall) and a 2006 third-round pick (75 overall)
- 4a Pick acquired from Detroit in exchange for a 2005 fifthround pick (145 overall) and a 2005 sixth-round pick (206 overall).
- 5 Pick acquired from Oakland along with a 2005 seventh-round pick (230 overall) in exchange for a 2005 sixth-round pick (175 overall).

2005

Rd 1	Player Logan Mankins	Pk 32		College Fresno State	
3a	Ellis Hobbs	84	CB	Iowa State	
3b	b (To Arizona as part of trade for CB Duane Starks)				
3с	Nick Kaczur	100	T	Toledo	
4	James Sanders	133	S	Fresno State	
5a	(To Arizona as part of trade	for CB	Duan	e Starks)	

5b	Ryan Claridge	170	LB	Nevada-Las Vegas
7a	Matt Cassel	230	QB	Southern Cal

7b Andy Stokes 255 TE William Penn

2005 DRAFT NOTES

- 3c, 5b and 7b were awarded as compensatory draft choices.
- 3a Pick acquired from Baltimore along with a 2005 sixth-round choice (195 overall) and a 2006 third-round choice in exchange for a 2005 second-round choice (64 overall).
- 7a Pick acquired from Oakland along with a 2006 fifth-round choice (136 overall) in exchange for a 2005 sixth-round choice (175 overall).

	2004	
Player Vince Wilfork	Pk 21	College Miami (Fla.)

- 1b Benjamin Watson 32 TE Georgia
- 2a (To Cincinnati in exchange for RB Corey Dillon)

	(,	. ,
2b	Marquise Hill	63	DE	Louisiana State
3	Guss Scott	95	S	Florida
4a	Dexter Reid	113	S	North Carolina
4b	Cedric Cobbs	128	RB	Arkansas
5	P.K. Sam	164	WR	Florida State
6	(To Pittsburgh in compensat	ion for	RFA	Rodney Bailey)
7	Christian Morton	233	CB	Illinois

Cinistan morton

2004 DRAFT NOTES

- 1a Pick acquired from Baltimore along with a 2003 second-round pick (41 overall) in exchange for a 2003 first round selection (19 overall).
- 4a Pick acquired from New Orleans along with a 2003 thirdround pick (78 overall) and a 2003 seventh-round choice (239 overall) in exchange for S Tebucky Jones.

	2003						
Rd	Player	Pk		College			
1	Ty Warren	13	DT	Texas A&M			
2a	Eugene Wilson	36	CB	Illinois			
2b	Bethel Johnson	45	WR	Texas A&M			
4a	Dan Klecko	117	DT	Temple			
4b	Asante Samuel	120	CB	Central Florida			
5	Dan Koppen	164	С	Boston College			
6	Kliff Kingsbury	201	QB	Texas Tech			
7a	Spencer Nead	234	TE	BYU			
7b	Tully Banta-Cain	239	LB	California			
7c	Ethan Kelley	243	DT	Baylor			

2003 DRAFT NOTES

- Pick acquired from Chicago for the Patriots 2003 first-round pick (14 overall) and a 2003 sixth-round pick (193 overall).
- 2a Pick acquired from the Houston Texans along with a 2003 fourth-round pick (117 overall) for a 2003 second-round pick (41 overall) and a 2003 third-round pick (75 overall).
- 2b Pick acquired from the Carolina Panthers for a 2003 second-round pick (50 overall) and a 2003 fourth-round pick (120 overall).
- 4a Pick acquired from the Houston Texans along with a 2003 second-round pick (36 overall) for a 2003 second-round pick (41 overall) and a 2003 third-round pick (75 overall).
- 4b Pick acquired from Denver for a 2003 fourth-round pick (128 overall) and a 2003 fifth-round pick (157 overall).
- 5 Pick acquired from the Tennessee Titans along with a 2003 sixth-round pick (201 overall) and a 2003 seventh-round pick (243 overall) for a 2003 fifth-round pick (154 overall) and a 2003 seventh-round pick (225 overall).
- 6 Pick acquired from the Tennessee Titans along a with 2003 fifth-round pick (164 overall) and a 2003 seventh-round pick (243 overall) for the a 2003 fifth-round pick (154 overall) and a 2003 seventh-round pick (225 overall).
- 7b Pick acquired from New Orleans along with a 2003 thirdround pick (78 overall) and a 2004 fourth-round pick for Tebucky Jones.

7c Pick acquired from the Tennessee Titans with a 2003 fifthround pick (164 overall) and a 2003 sixth-round pick (201 overall) for the Patriots 2003 fifth-round pick (154 overall) and a 2003 seventh-round pick (225 overall).

_				
	2	2002		
Rd 1	Player Daniel Graham	Pk 21		College Colorado
2	Deion Branch	65	WR	Louisville
4a	Rohan Davey	117	QB	LSU
4b	Jarvis Green	126	DE	LSU
7a	Antwoine Womack	237	RB	Virginia
7b	David Givens	253	WR	Notre Dame

2002 DRAFT NOTES

- Pick acquired from Washington for the Patriots first-round pick (32nd overall), third-round pick (96th) and seventh-round pick (234th) of the 2002 draft.
- 4a Pick obtained from the Denver Broncos in exchange for the Patriots 2002 fourth-round pick (131st overall) and fifthround (144th).
- 4b Pick acquired from Green Bay for WR Terry Glenn.
- 7a Pick obtained from the Dallas Cowboys, along with 2003 fifth-round choice, in exchange for the Patriots 2002 fifthround pick (168th overall).

		2001		
Rd	Player	Pk	Pos	College
1	Richard Seymour	6	DT	Georgia
2	Matt Light	48	OL	Purdue
3	Brock Williams	86	CB	Notre Dame
4a	Kenyatta Jones	96	OL	South Florida
4b	Jabari Holloway	119	TE	Notre Dame
5	Hakim Akbar	163	S	Washington
6a	Arther Love	180	TE	South Carolina State
6b	Leonard Myers	200	CB	Miami (Fla.)
7a	Owen Pochman	216	K	Brigham Young
7b	T.J. Turner	239	LB	Michigan State

2001 DRAFT NOTES

- 5, 6b and 7b denote compensatory picks obtained from the NFL.
- Pick acquired from Detroit for a 2001 second-round (50 overall, from Pittsburgh) pick and a sixth-round (173 overall, from San Francisco) pick
- Pick acquired from Minnesota (NE trades third round selection - 69 overall to Minnesota for their third-round pick - 86 overall and fourth round selection - 119 overall)
- 4a Pick acquired from San Diego (NE trades fourth round selection - 112 overall and fifth round selection - 139 overall to San Diego for their fourth-round pick - 96th overall)
- 4b Pick from Minnesota in previously mentioned trade
- 6a Pick acquired from Detroit (NE trades fifth round selection-149 overall to Detroit for their sixth-round pick-180 overall and their seventh-round pick-216 overall)

	2000					
Rd 1	Player Pick to N.Y. Jets	Pk 16	Pos	College		
2	Adrian Klemm	46	T	Hawaii		
3	J.R. Redmond	76	RB	Arizona State		
4	Greg Robinson-Randall	127	T	Michigan State		
5a	Dave Stachelski	141	TE	Boise State		
5b	Jeff Marriott	161	DT	Missouri		
6a	Antwan Harris	187	CB	Virginia		
6b	Tom Brady	199	QB	Michigan		
6c	David Nugent	201	DT	Purdue		
7a	(Pick to San Francisco from Philadelphia)					
7b	Casey Tisdale	226	LB	New Mexico		
7c	Patrick Pass	239	RB	Georgia		

2000 DRAFT NOTES

Rd Player

- Awarded to N.Y. Jets in compensation for Bill Belichick.
 - 4, 6b, 6c and 7c denote compensatory picks obtained from the NFL.
- 5b From the St. Louis Rams for DE Mike Jones
- 7a Pick acquired from Philadelphia for WR Dietrich Jells, then traded to San Francisco for a sixth-round pick in 2001.

1999 SUPPLEMENTAL DRAFT

Pos College

4	J'Juan Cherry		СВ	Arizona State
		1999		
Rd	Player	Pk		College
1a	Damien Woody	17	С	Boston College
1b	Choice to Seattle	20		
1c	Andy Katzenmoyer	28	LB	Ohio State
2a	Kevin Faulk	46	RB	LSU
2b	Pick to Tennessee	52		
3a	Pick to Seattle	82		
3b	Tony George	91	DB	Florida
4a	Pick to Tennessee	117		
5	Derrick Fletcher	154	OL	Baylor
6a	Marcus Washington	180	DB	Colorado
6b	Pick to Seattle	191		
7a	Michael Bishop	227	QB	Kansas State
7b	Sean Morev	241	WR	Brown

1999 DRAFT NOTES

- Pick to Seattle (NE trades picks-20th, 82nd and 191st overall for Seattle's 1999 first-round pick-17th overall)
- 1c From N.Y. Jets in compensation for Bill Parcells
- 2b Pick to Tennessee (NE trades picks-52nd and 117th overall for Tennessee's 1999 second-round pick-46th overall)
- 3b From Minnesota Vikings in a trade for CB Jimmy Hitchcock
- 6a From Baltimore Ravens in a trade for TE Lovett Purnell
- 7b From the NFL as compensation for losing free agent FBs Keith Byars and Sam Gash

	199	98		
Rd 1a	Player Robert Edwards	Pk 18	Pos RB	College Georgia
1b	Tebucky Jones	22	DB	Syracuse
2a	Tony Simmons	52	WR	Wisconsin
2b	Rod Rutledge	54	TE	Alabama
3a	Chris Floyd	81	FB	Michigan
3b	Greg Spires	83	DE	Florida State
4	Leonta Rheams	115	DT	Houston
5	Ron Merkerson	145	LB	Colorado
6	Harold Shaw	176	RB	Southern Mississippi
7	Jason Andersen	211	OL	Brigham Young

1998 DRAFT NOTES

- 1a From N.Y. Jets in compensation for Curtis Martin
- 2a From N.Y. Jets in compensation for Bill Parcells
- 3a From N.Y. Jets in compensation for Curtis Martin

		1997		
Rd	Player	Pk	Pos	College
1	Chris Canty	29	DB	Kansas State
2	Brandon Mitchell	59	DT	Texas A&M
3a	Sedrick Shaw	61	RB	lowa
3b	Chris Carter	89	DB	Texas
4a	Damon Denson	97	OL	Michigan
4b	Ed Ellis	125	OL	Buffalo
5	Vernon Crawford	159	LB	Florida State
6	Tony Gaiter	192	WR	Miami (Fla.)
7	Scott Rehberg	230	OL	Central Michigan

1997 DRAFT NOTES

- 3a From N.Y. Jets in compensation for Bill Parcells
- 4a From N.Y. Jets in compensation for Bill Parcells

		199	96		
Rd 1	Player Terry Glenn		Pk 7	Pos WR	College Ohio State
2a	Lawyer Milloy		36	DB	Washington
2b	Pick to Oakland				
3a	Pick to Kansas City				
3b	Pick to Detroit				
3с	Tedy Bruschi		86	LB	Arizona
4a	Heath Irwin		101	G	Colorado
4b	Chris Sullivan		119	DE	Boston College
4c	Kantroy Barber		124	FB	West Virginia
5a	John Elmore		139	G	Texas
5b	Christian Peter		149	DT	Nebraska
6a	Chris Griffin		173	TE	New Mexico
6b	Mario Grier		195	RB	TennChattanooga
6c	Devin Wyman		206	DT	Kentucky State

7a	Lovett Purnell	216	TE	West Virginia
7b	J.R. Conrad	247	G	Oklahoma

1996 DRAFT NOTES

6c and 7b were awarded as compensatory draft choices.

- 2b Pick to Oakland (NE trades pick-57th overall for Oakland's 1996 third round selection-76th overall, 1996 fourth-round selection-124th overall and fifth-round pick-149th overall)
- 3a Pick to Kansas City (NE trades pick for Kansas City's 1995 fourth-round pick, 112 overall--Dave Wohlabaugh)
- 3b Pick to Detroit (NE trades pick-76th overall to Detroit for their third round selection-86th overall, fourth-119th overall and sixth round-195th overall selections)
- 4c From S.F. through Oakland

	1995					
Rd 1	Player Ty Law	Pk 23	Pos CB	College Michigan		
2	Ted Johnson	57	LB	Colorado		
3a	Curtis Martin	74	RB	Pittsburgh		
3b	Jimmy Hitchcock	88	CB	North Carolina		
4a	David Wohlabaugh	112	С	Syracuse		
4b	(Pick to Pittsburgh)					
5	(Pick to Houston)					
6	Dino Philyaw	195	RB	Oregon		
7	Carlos Yancy	234	CB	Georgia		
40	OE DOAET NO	TEC				

1995 DRAFT NOTES

- 3a From Eagles in compensation for FB Kevin Turner
- 4a From Kansas City for Patriots 1996 third-round pick
- 4b Pick traded to Pittsburgh for RB Leroy Thompson
- 5 Awarded to Houston in compensation for restricted free agent DE Tim Roberts
- 7 From Cleveland in exchange for the 231st selection

	•	1994		
Rd		Pk	Pos	College
1	Willie McGinest	4	LB	Southern Cal
2	Kevin Lee	35	WR	Alabama
3a	(Pick to San Diego)			
3b	Ervin Collier	78	NT	Florida A&M
3с	Joe Burch	90	С	Texas Southern
4a	(Pick to Arizona)			
4b	John Burke	121	TE	Virginia Tech
5a	(Pick to San Diego)			
5b	Pat O'Neill	135	Р	Syracuse
6a	Steve Hawkins	166	WR	Western Michigan
6b	Max Lane	168	OT	Navy
7a	Jay Walker	198	QB	Howard
7b	Marty Moore	222	LB	Kentucky

1994 DRAFT NOTES

3a Traded to San Diego along with a fifth-round pick (137th

- overall) for the Chargers third-round choice (78th overall) and RB Marion Butts
- 3b From San Diego in previously mentioned trade
- 3c From Miami, along with a 1993 draft pick, Todd Rucci, in exchange for WR Irving Fryar
- 4a Traded to Arizona for its fourth-round pick from Miami, 121 overall, and its fifth-round pick from the LA Rams, 135 overall
- 6b From Seattle in a trade for Jon Vaughn
- 7b From Dallas in exchange for QB Hugh Millen

	19	93		
Rd 1	Player Drew Bledsoe	Pk 1	Pos QB	College Washington St.
2a	Chris Slade	31	LB	Virginia
2b	Todd Rucci	51	OL	Penn State
2c	Vincent Brisby	56	WR	NE Louisiana
4a	Kevin Johnson	86	NT	Texas Southern
4b	Corwin Brown	110	DB	Michigan
5a	Scott Sisson	113	K	Georgia Tech
5b	Richard Griffith	138	TE	Arizona
6	Lawrence Hatch	142	DB	Florida
8	Troy Brown	198	WR	Marshall

1993 DRAFT NOTES

- 2b From Miami, along with a 1994 draft pick, in exchange for WR Irving Fryar
- 2c As a result of the L.A. Raiders passing on their selection in the second round, the Patriots first selection of the third round reverted to being the 27th pick in the second round
- 4b From Green Bay in exchange for RB John Stephens. The Patriots then traded that pick, 15th in round and 99th overall, to San Diego in exchange for the Chargers 1993 fourth round. 110th pick and a 1993 fifth round. 138th pick

	· '					
	1992					
Rd	Player	Pk	Pos	College		
1	Eugene Chung	13	OL	Virginia Tech		
2	Rod Smith	35	DB	Notre Dame		
3a	Todd Collins	64	LB	Carson-Newman		
3b	Kevin Turner	71	RB	Alabama		
4a	Dion Lambert	90	CB	UCLA		
4b	Darren Anderson	93	CB	Toledo		
5	Dwayne Sabb	116	LB	New Hampshire		
6	Tracy Boyd	165	OG	Elizabeth City St.		
7a	Wayne Hawkins	176	WR	Southwest St.		
7b	Jim Gray	194	DT	West Virginia		
8a	Scott Lockwood	204	RB	Southern Cal.		
8b	Sam Gash	205	RB	Penn State		
9	David Dixon	232	DT	Arizona State		
10a	Turner Baur	261	TE	Stanford		
10b	Steve Gordon	277	OC	California		

Mike Petko
 288 LB Nebraska
 Freeman Baysinger
 333 WR Humboldt State

1992 DRAFT NOTES

- 1 From Dallas, along with a third-round pick in 1992, in exchange for Patriots first round, 19th pick from Atlanta, second round, 37th pick and fourth round, 104th pick from Atlanta
- 2 Acquired from Phoenix in exchange for Patriots second round, 46th pick and fourth round, 100th pick in 1991
- 3b Acquired from Dallas through Minnesota, along with firstround pick in 1992, in exchange for a first round, 19th pick from Atlanta, second round, 37th pick and fourth round, 104th pick from Atlanta in 1992
- 4a Acquired from San Diego in a 1991 draft day trade in exchange for a fifth round, 127th pick from Pittsburgh in 1991
- 5 Acquired from Tampa Bay in a trade for Jesse Solomon
- 6 Acquired from Detroit, along with seventh-round pick in 1992, a 10th round pick in 1992 and a 12th round pick in 1992, in exchange for Patriots sixth round, 145th pick from Phoenix, in 1992
- 8a Acquired from Cleveland in exchange for OG Fred Childress

	19	991		
Rd	Player	Pk		College
1a	Pat Harlow	11	T	Southern California
1b	Leonard Russell	14	RB	Arizona State
2	Jerome Henderson	41	CB	Clemson
3	Calvin Stephens	56	G	South Carolina
4	Scott Zolak	84	QB	Maryland
5a	Jon Vaughn	112	RB	Michigan
5b	Ben Coates	124	TE	Livingstone College
6	David Key	140	CB	Michigan
7	Blake Miller	168	С	Louisiana State
8	Harry Colon	196	SS	Missouri
9	O'Neil Glenn	224	G	Maryland
10	Randy Bethel	251	TE	Miami (Fla.)
11a	Vincent Moore	279	WR	Tennessee
11b	Paul Alsbury	303	P	SW Texas State
12	Timothy Edwards	307	DT	Delta State

1991 DRAFT NOTES

- 1a Patriots traded their first round selection, 1st pick, for Cowboys first round selection, 11th pick, and Dallas's second round selection, 41st pick
- 1b Pick from Dallas in exchange for Patriots 1st round, 17th pick acquired from Houston, and Patriots 1991 4th round, 110th pick, acquired from Buffalo in 1990
- 2 Pick from Dallas in previously mentioned trade
- 5b Pick from L.A. Raiders through Dallas, along with a fourthround pick in 1992, in exchange for Patriots 1991 4th round selection, 100th pick, acquired from Pittsburgh
- 11b Pick from San Diego through the L.A. Raiders, along with a 4th round selection in 1992, in exchange for Patriots 1991 5th round selection, 127th pick, acquired from Pittsburgh

				11010/1
	19	90		
Rd	Player	Pk		College
1a	Chris Singleton	8	LB	Arizona
1b	Ray Agnew	10	DE	North Carolina State
2	(Pick to Seattle)			
3a	Tom Hodson	59	QB	Louisiana State
3b	Greg McMurtry	80	WR	Michigan
5a	Junior Robinson	110	DB	East Carolina
5b	Jon Melander	113	OT	Minnesota
5c	James Gray	120	RB	Texas Tech
6	(Pick to Dallas)			
7	(Pick to Buffalo)			
8	(Pick to Dallas)			
9	Shawn Bouwens	226	OG	Nebraska - Wesleyan
10	Anthony Landry	253	RB	Stephen F. Austin
11	Sean Smith	280	DE	Georgia Tech
12a	Ventson Donelson	309	DB	Michigan St.
12b	Blaine Rose	322	OG	Maryland

1990 DRAFT NOTES

- Patriots traded their 1st round, third overall, and 2nd round, 29th overall pick for Seahawks two 1st round selections, 8th and 10th picks and Seattle's third-round pick
- 3b Acquired from Dallas along with Cowboys seventh-round pick, later traded to Buffalo and the Cowboys 5th round, 120th pick, in exchange for Patriots 3rd round selection, originally Seattle's, NE's 6th round, 143rd pick, and 8th round, 197th pick
- 5a Pick from Washington, along with Redskins 2nd pick in the 5th round, which was later traded to Denver, in exchange for Patriots 4th round, 86th pick
- 12b Pick from Buffalo, along with a fourth-round pick in 1991, in exchange for Patriots two seventh-round picks in 1990, one of which came from Dallas
- on, 127th pick, acquired from Pittsburgh

on, 127th pick, acquired from Pittsburgh							
	1989						
Rd 1	<i>Player</i> Hart Lee Dykes		Pk 16	Pos WR	College Oklahoma State		
2	Eric Coleman		43	DB	Wyoming		
3a	Marv Cook		63	TE	lowa		
3b	Chris Gannon		73	DE	S.W. Louisiana		
4a	Maurice Hurst		96	DB	Southern		
4b	Michael Timpson		100	WR	Penn State		
5	(Pick to Green Bay)						
6	(Pick to LA Raiders)						
7a	Eric Lindstrom		178	LB	Boston College		
7b	Pick to San Diego						
8a	Rodney Rice		210	DB	Brigham Young		
8b	Tony Zackery		223	DB	Washington		
9a	Darron Norris		240	RB	Texas		

9b	Curtis Wilson	247	ОС	Missouri
10	Emanuel McNeil	267	NT	TennMartin
11	Tony Hinz	294	FB	Harvard
12	Aaron Chubb	324	LB	Georgia

1989 DRAFT NOTES

- 3a Pick from Tampa Bay for Stephen Starring trade of 1988
- 4a From Washington in exchange for the Patriots fifth-round pick of 1988
 - 5 127th pick, sent to Green Bay through Cleveland as part of 1988 trade for Mike Baab
- 6 Patriots traded their 6th round, 157th pick, for Raiders sixthround pick, 166, and NE gains Raiders 8th round, 224th pick
- 7a From Raiders as part of Brian Holloway trade of 1987
- 7b Sent to San Diego for Thomas Benson trade of 1988
- 8b From Raiders as part of draft-day trade exchanging sixthround picks; originally San Francisco's pick
- 9b From Minnesota for Patriots 11th-round pick of 1988

	1988						
Rd 1	Player John Stephens	Pk 17	Pos RB	College Northwestern (La.) St.			
2	Vincent Brown	43	LB	Miss. Valley St.			
3	Tom Rehder	69	T	Notre Dame			
4a	Tim Goad	87	NT	North Carolina			
4b	Sammy Martin	97	WR	LSU			
4c	Teddy Garcia	100	K	Northeast Louisiana			
5	Troy Wolkow	115	G	Minnesota			
6	Steve Johnson	154	TE	Virginia Tech			
7	Darryl Usher	181	WR	Illinois			
8	Pick to Chicago						
9	Neil Galbraith	240	CB	Central (Ok.) St.			
10	Rodney Lossow	267	С	Wisconsin			
11	Marvin Allen	294	RB	Tulane			
11b	Pick to Minnesota						
12	Dave Nugent	321	NT	Boston College			

1988 DRAFT NOTES

- 4a From Tampa Bay in exchange for NE's 1987 fifth-round pick
- 4b From Minnesota in 1987 trade for QB Rich Gannon
- 8 Patriots selection 236th to Chicago as part of QB Doug Flutie trade
- 10 From L.A. Raiders as part of 1987 trade for OT Brian Holloway
- 11b Patriots selection 296th traded to Minnesota in exchange for Vikings ninth-round choice in 1989

1987						
Rd	Player	Pk	Pos	College		
1	Bruce Armstrong	23	OT	Louisville		
2	(Pick to Tampa Bay)					
3a	Bob Perryman	79	RB	Michigan		

		П		
3b	(Pick to LA Raiders)			
4a	Rich Gannon	98	QB	Delaware
4b	Derrick Beasley	102	DB	Winston-Salem
4c	Tim Jordan	107	LB	Wisconsin
5a	Danny Villa	113	OT	Arizona State
5b	Tom Gibson	116	DE	Northern Arizona
6	Gene Taylor	163	WR	Fresno State
7	(Pick to Tampa Bay)			
8	(Pick to Kansas City)			
9	(Pick to Tampa Bay)			
10	(Pick to LA Raiders)			
11	Carlos Reveiz	302	K	Tennessee
12	Elgin Davis	330	RB	Central Florida

1987 DRAFT NOTES

- 2 Patriots selection 51 overall traded to Tampa Bay as part of OT-OG Sean Farrell trade which also included 7th and 9th round picks in the 1987 draft
- 3b Patriots trade 81st overall selection and 10th round pick, 275 overall, to LA Raiders for Raiders two fourth-round picks, 98 and 102 overall; 81st overall pick originally from Washington for WR Ricky Sanders trade
- 5a Pick from San Diego for DB Vencie Glenn trade
- 5b Pick from Tampa Bay for Patriots sixth-round pick in 1986
- 7 Patriots selection 191 overall traded to Tampa Bay as part of Sean Farrell trade
- 8 Patriots selection 219 overall traded to KC for TE Willie Scott
- 9 Patriots selection 247 overall traded to Tampa Bay as part of OT Sean Farrell trade
- 10 Patriots selection, 275 overall, and third-round pick, 81 overall, traded to LA Raiders for two fourth-round picks, 98 and 102 overall

	and 102 overall						
1986							
Rd 1	Player Reggie Dupard	Pk 26	Pos RB	College Southern Methodist			
2a	Mike Ruth	42	NT	Boston College			
2b	Vencie Glenn	54	DB	Indiana State			
3	Patriots selection 81 overall	forfeit	ed				
4	Scott Gieselman	109	TE	Boston College			
5	Greg Robinson	137	OL	Sacramento St.			
6	(Pick to Tampa Bay)						
7a	Ray McDonald	187	WR	Florida			
7b	Brent Williams	192	DE	Toledo			
8	Greg Baty	220	TE	Stanford			
9	George Colton	248	OG	Maryland			
10	Cletis Jones	276	RB	Florida State			
11	Gene Thomas	308	WR	U of Pacific			
12	Don McAulay	332	K	Syracuse			

1986 DRAFT NOTES

- 2a Pick from Seattle as part of Bob Cryder trade of 1984
- 6 Patriots selection 164 overall traded to Tampa Bay for Buccaneers fifth-round pick in 1987
- 7a Pick from San Francisco as part of Matt Cavanaugh trade of 1983)

1985							
Rd 1a	Player Pick to San Francisco	Pk	Pos	College			
1b	Trevor Matich	28	OC	BYU			
2a	Garin Veris	48	DE	Stanford			
2b	Jim Bowman	52	DB	Central Michigan			
2c	Ben Thomas	56	DE	Auburn			
3a	Pick to San Francisco						
3b	Audrey McMillian	84	DB	Houston			
4a	Tom Toth	102	OT	Western Michigan			
4b	Gerard Phelan	108	WR	Boston College			
5	(Pick to Cincinnati)						
6	(Pick to Philadelphia)						
7a	(Pick to LA Raiders)						
7b	(Pick to LA Raiders)						
8a	(Pick to Atlanta)						
8b	Miford Hodge	224	DE	Washington St.			
9	(Pick to Pittsburgh)						
10	(Pick to Denver)						
11	Paul Lewis	295	RB	Boston University			

1985 DRAFT NOTES

12 Tony Mumford

1a Patriots trade their 1st round choice, 16th overall, along with their third-round choice, 75th overall, to San Francisco for their first, 28th overall, second 56th overall, and third round, 84th overall, picks

328 RB Penn State

- 2b Pick from LA Raiders part of Mike Haynes deal of 1983
- 4b Pick from LA Raiders part of Shelby Jordan deal of 1983
- 5 Pick to Cincinnati as part of WR Irving Fryar tradeup deal of 1984
- 6 Pick to Philadelphia as part of K Tony Franklin deal of 1984
- 7a Pick to LA Raiders as part of the Mike Haynes deal of 1983
- 8a Pick to Atlanta for DB Rod McSwain
- 8b Pick from San Francisco part of Matt Cavanaugh deal of 1983
- 9 Pick to Pittsburgh for WR Greg Hawthorne (1984)
- 10 Pick to Denver for P Luke Prestridge (1984)

1	9	84	

Rd	Player	Pk	Pos	College
1	Irving Fryar	1	WR	Nebraska
2	Ed Williams	43	LB	Texas
3	Jonathan Williams	70	RB	Penn State

	-						
	1984 (CONT.)						
5	Paul Fairchild	124	OG	Kansas			
6	Ernest Gibson	151	DB	Furman			
7a	Bruce Kallmeyer	184	K	Kansas			
7b	Derwin Williams	192	WR	New Mexico			
8	James Keyton	211	OT	Arizona State			
9a	Scott Bolzan	238	OT	Northern Illinois			
9b	David Windham	251	LB	Jackson State			
11	Charlie Flager	292	OG	Washington St.			
12	Harper Howell	319	TE	UCLA			
SI	SUPPLEMENTAL DRAFT:						

1	Ricky Sanders	16	WR	SW Texas St.
2	Eric Jordan	43	RB	Purdue
3	Walter Lewis	70	QB	Alabama

1984 DRAFT NOTES

- 7b Pick from San Fran. for CB Ricky Smith
- 9b Pick from Washingtion for DE Tony McGee

		1983		
Rd 1	Player Tony Eason	Pk 15	Pos QB	College Illinois
2	Darryal Wilson	47	WR	Tennessee
3a	Stephan Starring	74	WR	McNeese St.
3b	Steve Moore	80	OL	Tennessee St.
4	Johnny Rembert	101	LB	Clemson
5a	Smiley Creswell	118	DE	Michigan St.
5b	Darryl Lewis	128	TE	Texas-Arlington
6	Mike Bass	155	K	Illinois
7	Craig James	187	RB	SMU
	Washington-USFL			
8	Ronnie Lippett	214	DB	Miami (FL)
9a	Ricky Williams	233	RB	Langston
9b	Mark Keel	240	TE	Arizona
	Arizona—USFL			
10a	James Williams	264	TE	Wyoming
10b	Toby Williams	265	DE	Nebraska
10c	Tom Ramsey	267	QB	UCLA
	Los Angeles—USFL			
11a	Steve Parker	292	WR	Abilene Christian
11b	Calvin Eason	294	DB	Houston
12a	Waddell Kelly	319	RB	Arkansas St.
12b	Andy Ekern	326	OT	Missouri

1983 DRAFT NOTES

- 3b Pick from S.D. in Tim Fox trade
- 5a Pick from Chicago in LB Rod Shoate trade
- 9a Pick from New Orleans
- 10a Pick from NY Giants in LB Bill Matthews trade

- 10b Pick from New Orleans
- 11a Pick from New Orleans
- 12a Pick from New Orleans

1982							
Rd	Player	Pk	Pos	College			
1a	Ken Sims	1	DE	Texas			
1b	Lester Williams	27	DT	Miami (FL)			
2a	Robert Weathers	40	RB	Arizona St.			
2b	Andre Tippett	41	LB	lowa			
2c	Darryl Haley	55	OT	Utah			
3a	Cedric Jones	56	WR	Duke			
3b	Clayton Weishuhn	60	LB	Angelo St.			
4a	George Crump	85	DE	East Carolina			
4b	Brian Ingram	111	LB	Tennessee			
5	Fred Marion	112	DB	Miami (FL)			
6	Ricky Smith	141	DB	Alabama State			
7	Jeff Roberts	168	LB	Tulane			
8	Ken Collins	197	LB	Washington St.			
9	Kelvin Murdock	224	WR	Troy State			
10	Brian Clark	253	K	Florida			
11a	(Used to select WR Chy Day	/idson	of RI	node Island in 1981			

supplemental draft.) 11b Steve Sandon 296 QB Northern Iowa

308 WR Virginia

1982 DRAFT NOTES

12 Greg Taylor

- 1b Pick from San Francisco in TE Russ Francis deal
- 2a Pick from San Diego in FS Tim Fox deal
- 2b Pick from San Francisco in TE Russ Francis deal
- 2c Pick from San Francisco in TE Russ Francis deal
- 3b Pick from Seattle for RB Horace Ivory
- 4b Pick from San Francisco in TE Russ Francis deal

11b	11b Pick from NY Giants for DB Bill Currier								
	1981								
Rd	Player	Pk	Pos	College					
1	Brian Holloway	19	OT	Stanford					
2	Tony Collins	47	RB	East Carolina					
3	(Pick to Minnesota)								
4	Don Blackmon	102	LB	Tulsa.					
5	Steve Clark	130	DE	Kansas State					
6	Ron Wooten	157	OG	North Carolina					
7	Ken Toler	185	WR	Mississippi					
8a	Ken Naber	194	Р	Stanford					
8b	Lin Dawson	212	TE	North Carolina St.					
9	(Pick to Detroit)								
10	(Pick to Cleveland)								
11	Brian Buckley	295	QB	Harvard					
12	Cris Crissy	323	DB	Princeton					

1981 DRAFT NOTES

- 3 Pick to Minnesota for RB Chuck Foreman
- 8a Pick from N.O. for OG Sam Adams
- 9 Pick to Detroit for LB Ed O'Neill
- 10 Pick to Cleveland for DE Ernest Pirce

1980						
	Rd 1a	Player Roland James	Pk 14	Pos DB	College Tennessee.	
	1b	Vagas Ferguson	25	RB	Notre Dame	
	2	Larry McGrew	45	LB	USC	
	3	Steve McMichael	73	DT	Texas	
	4	(Pick to Los Angeles)				
	5	Doug McDougald	124	DE	VPI	
	6a	(Pick to Cleveland)				
	6b	Preston Brown	160	WR	Vanderbilt	
	7	Tom Kearns	180	OG	Kentucky	
	8	Mike House	208	TE	Pacific	
	9	Barry Burget	235	LB	Oklahoma	
	10	Tom Daniel	266	OC	Georgia Tech	
	11	Mike Hubach	293	Р	Kansas	
	12	Jimmy Jordan	320	QB	Florida State	

1980 DRAFT NOTES

- 1b Pick from Houston in OT Leon Gray deal
- 4 Pick to Los Angeles in WR Harold Jackson deal
- 6a Pick to Cleveland for DE Mike St. Clair
- 6b From Houston in OT Leon Gray deal

	1979					
Rd	Player		Pk	Pos	College	
1	Rick Sanford		25	DB	South Carolina	
2	Bob Golic		52	LB	Notre Dame	
3	(Pick to Los Angeles)					
4	Eddie Hare		106	Р	Tulsa	
5	John Zamberlin		135	LB	Pacific Lutheran	
6	(Pick to Pittsburgh)					
7a	Judson Flint		177	DB	Memphis State	
7b	(Pick forfeited)					
8	Randy Love		216	RB	Houston	
9	John Spagnola		245	TE	Yale	
10a	Martin Cox		270	WR	Vanderbilt	
10b	Allan Clark		271	RB	Northern Arizona	
11	(Pick to Washington)					

1979 DRAFT NOTES

- 3 Pick to Los Angeles in WR Harold Jackson deal
- 6 Pick to Pittsburgh for DE Dave Pureifory
- 7a Pick from Washington

12 (Pick to Detroit)

- 10a Pick from Denver for OT Tom Neville
- 12 Pick to Detroit for OT Bob McKay

	1978					
Rd	Player	Pk	Pos	College		
1	Bob Cryder	18	G	Alabama		
2	Matt Cavanaugh	50	QB	Pittsburgh		
3	Carlos Pennywell	77	WR	Grambling		
4	Dwight Wheeler	102	T	Tennessee St.		
5	Bill Matthews	129	LB	South Dakota St.		
6	Kem Coleman	156	LB	Mississippi		
7	Mike Hawkins	188	LB	Texas A&I		
8a	Terry Falcon	198	G	Montana		
8b	Mosi Tatupu	215	RB	Southern Calif.		
9	Tim Petersen	242	LB	Arizona State		
10	Bryan Ferguson	269	DB	Miami		
11	Charlie Williams	296	LB	Florida		
12	John Gibney	328	С	Colgate		

1978 DRAFT NOTES

8a Pick from Buffalo through Philadelphia for DB John Sanders

1977						
Rd 1a	Player Raymond Clayborn	Pk 16	Pos DB	College Texas		
1b	Stanley Morgan	25	WR	Tennessee		
2a	Horace Ivory	44	RB	Oklahoma		
2b	Don Hasselbeck	52	TE	Colorado		
3	Sidney Brown	82	DB	Oklahoma		
4	Gerald Skinner	109	T	Arkansas		
5	(Pick to St. Louis)					
6	(Pick to Houston)					
7	Ken Smith	192	WR	Arkansas-Pine Bluff		
8	Brad Benson	219	G	Penn State		
9	Jerry Vogele	249	LB	Michigan		
10a	John Rasmussen	276	T	Wisconsin		
10b	Giles Alexander	279	DE	Tulsa		
11	Ray Costict	303	LB	Mississippi State		
12	Dave Preston	333	RB	Bowling Green		

1977 DRAFT NOTES

- 1a Pick from San Francisco for QB Jim Plunkett
- 2a Pick from San Francisco for QB Jim Punkett
- 10b Pick from Oakland for RB Leon McQuay through Philadelphia for DB John Sanders

	1976					
	Player Mike Haynes	Pk 5		College Arizona State		
1b	Pete Brock	12	С	Colorado		
1c	Tim Fox	21	DB	Ohio State		

	1976 (COI	NT.	
2	Ike Forte	35	RB	Arkansas
3	(Pick to Chicago)			
4	(Pick to Cleveland thru Phila	adelph	ia)	
5	(Pick to San Diego)			
6a	(Pick to New York Giants)			
6b	Greg Boyd	170	DE	San Diego State
7a	(Pick to Cincinnati)			
7b	Perry Brooks	202	DT	Southern
8a	(Pick to Philadelphia)			
8b	Stu Betts	235	RB	Northern Michigan
9	Doug Beaudoin	243	DB	Minnesota
10	Ricky Feacher	270	WR	Miss. Valley
11	Donnie Thomas	298	LB	Indiana
12	Nathaniel Bell	325	DT	Tulane
13	James Jones	352	DB	Central Michigan
14	David Quehl	382	WR	Holy Cross
15	Bernard Coleman	409	WR	Bethune-Cookman
16	Clifford Brown	436	DT	Tuskegee
17	Todd Anderson	466	С	Stanford

1976 DRAFT NOTES

- 1b Pick from San Francisco for QB Jim Plunkett
- 1c Pick from Houston through San Francisco for QB Jim Plunkett
- 3 Pick to Chicago for DE Tony McGee
- 4 Pick to Cleveland thru Philadelphia for LB Steve Zabel
- 5 Pick to San Diego for CB Bob Howard
- 6a Pick to NY Giants for RB Leon McQuay
- 6b Pick from Detroit for C Jon Morris
- 7a Pick to Cincinnati for RB Doug Dressler
- 7b Pick from Houston for TE Bob Adams
- 8a Pick to Philadelphia for LB Steve Zabel
- 8b Pick from Minnesota for C Doug Cumler

Кd	Player	PK	Pos	College
1	Russ Francis	16	TE	Oregon
2	Rod Shoate	41	LB	Oklahoma.
3	Pete Cusick	66	DT	Ohio State.
4a	Allen Carter	86	RB	So. California
4h	Stava Rurks	01	W/D	Arkancac Stato

116

Kansas State

Mississippi St.

5a Steve Grogan5b Steve Freeman6 (Pick to Detroit)

7 (Lawrence Williams 172 WR Texas Tech

- 8 (Pick to Chicago)
- 9 (Pick to Pittsburgh)
- 10 (Pick to Pittsburgh)

11	Rene Garnett	272	DB	Idaho State
12a	Matt Kendon	297	DT	Idaho State
12b	Conredge Holloway	306	QB	Tennessee
13	Joe Harvey	328	DE	Northern Michigan
14	Tom Gossom	353	WR	Auburn
15	Don Clayton	378	RB	Murray State
16	Kerry Marbury	403	RB	West Virginia
17	Myke Horton	428	Т	UCLA

1975 DRAFT NOTES

- 4a From San Diego through Cleveland
- 5b Pick from Philadelphia for RB John Tarver
- 6 Pick to Detroit for RB Leon Crosswhite
- 8 Pick to Chicago for DE Tony McGee
- 9 Pick to Pittsburgh for DE Craig Hanneman
- 10 Pick to Pittsburgh for LB George Webster

1974

12b Pick from Washington

19/4					
Rd 1	Player (Pick to San Francisco)	Pk	Pos	College	
ı 2a	Steve Corbett	30	G	Boston College	
2b		34	LB	North Dakota St	
3	(Pick to Chicago through \			north Banota of	
4	(Pick to Cincinnati)		,		
5a	Andy Johnson	113	RB	Georgia	
5b	Charlie Battle	124	LB	Grambling	
6a	(Pick to Baltimore)				
6b	Chuck Ramsey	141	Р	Wake Forest	
7	Maury Damkroger	178	LB	Nebraska	
8	(Pick to Chicago)				
9	Ed McCartney	209	TE	NE Oklahoma	
10	(Pick to Pittsburgh)				
11	Archie Gibson	268	RB	Utah State	
12	Eddie Foster	296	T	Oklahoma	
13	Phil Benett	321	RB	Boston College	
14	Cecil Bowens	346	RB	Kentucky	
15	Sam Hunt	374	LB	Stephen F. Aust	
16	Lucious Selmon	399	DT	Oklahoma	
17	Gary Hudson	424	DB	Boston College	
10	74 DRAFT NOT	EC			

1974 DRAFT NOTES

- 1 Pick to San Francisco for TE Bob Windsor
- 2a Pick from Chicago
- 3 Pick to Chicago through Washington for DE Donnel Smith and Washington's 1974 seventh-round choice
- 4 Pick to Cincinnati for LB Bill Peterson
- 5b Pick from Washington through New Orleans
- 6a Pick to Baltimore for DB Jack Mildren
- 6b Pick from Philadelphia for DE Dennis Wirgowski

- 7 Pick from Washington along with LB Brad Dusek for LB Brad Dusek and the Patriots 1974 third-round choice
- 9 Pick from Houston for LB Steve Kiner

	1973					
Rd 1a	Player John Hannah	Pk 4	Pos G	College Alabama		
1b	Sam Cunningham	11	RB	Southern Cal		
1c	Darryl Stingley	19	WR	Purdue		
2	(Pick to Cleveland thru N.Y.	Giants)			
3a	Brad Dusek	56	DB	Texas A&M		
3b	Charles Davis	73	RB	Alcorn A&M		
4	Allen Gallaher	82	T	So. California		
5	Doug Dumler	193	С	Nebraska		
6	(Pick to New Orleans)	108				
7	(Pick to Miami)					
8	Isaac Brown	186	RB	W. Kentucky		
9	David Callaway	212	T	Texas A&M		
10	Dan Ruster	238	DB	Oklahoma		
11	Homer May	264	TE	Texas A&M		
12	Bruce Barns	290	Р	UCLA		
13	Alan Lowry	316	DB	Texas		
14	Raymond Hamilton	342	LB	Oklahoma		
15	Conde Pugh	368	DB	Norfolk State		
16	Mike Kutter	394	DE	Concordia		
17	Eddie McAshan	420	QB-DI	Georgia Tech		

1973 DRAFT NOTES

- 1b Pick from Los Angeles for DE Fred Dryer
- 1c Pick from Chicago for RB Carl Garrett
- 3b Pick from Dallas for WR Ron Sellers
- 6 Pick to New Orleans for LB Jim Flanigan
- 7 Pick to Miami for T Wayne Mass

	1972					
	Player (P.)	Pk		College		
1a	(Pick to Minnesota as com	pensati	on tor	Јое карр)		
1b	(Pick to N.Y. Giants)					
2a	(Pick to Dallas)					
2b	Tom Reynolds	49	WR	San Diego State		
3a	(Pick to Dallas)					
3b	Jim White	73	DE	Colorado State U.		
4	(Pick to Dallas)					
5a	(Pick to Baltimore)					
5b	Ron Bolton	124	DB	Norfolk State		
6	(Pick to Atlanta thru N.Y. G	iants)				
7a	Clark Hoss	165	TE	Oregon State		

166 RB

195 G

220 T

Colorado

Arkansas

Kansas State

10	Mel Caraway	245	DB	N.E. Oklahoma
11	Rodney Cason	269	T	Angelo State
12	Steve Booras	296	DE	Mesa J.C.
13	Sam Elmore	325	DB	E. Michigan
14	Ed Rideout	350	WR	Boston College
15	Joel Kilmek	375	TE	Pittsburgh
16	Eric Dahl	400	DB	San Jose State
17	Junior Ah You	425	LB	Arizona State

1972 DRAFT NOTES

- 1b Pick from Los Angeles for Phil Olsen sent to N.Y. Giants in trade for Fred Dryer
- 2a Pick to Dallas for DE Halvor Hagen and WR Harold Jackson
- 2b Pick from Kansas City for G Mo Moorman
- 3a Pick to Dallas for DE Halvor Hagen and WR Harold Jackson
- 3b Pick from Washington through L.A. Rams
- 4 Pick to Dallas for LB Steve Kiner

Rd Player

Jim Plunkett

- 5b Pick from Oakland C Warren Koegel
- 6 Pick to Atlanta through Giants for WR Reggie Rucker

Pk

1

Pos College

QB Stanford

DE Elizabeth City St.

7b Pick from San Diego for RB Eddie Ray

2	Julius Adams	27	DT	Texas Southern			
3	(Pick to Buffalo through Oakland)						
4	(Pick to Denver)						
5	Tim Kelly	105	LB	Notre Dame			
6	David Hardt	131	TE	Kentucky			
7	(Pick to Oakland)						
8	(Pick to Buffalo)						
9	Josh Ashton	209	RB	Tulsa			
10	Layne McDowell	235	T	lowa			
11	Dan Schneiss	261	TE	Nebraska			
12	John Rodman	287	T	Northwestern			
13	Lewis Swain	313	DB	Alabama A&M			
14	Alfred Sykes	339	WR	Florida A&M			
15	Nick McGarry	365	TE	Massachusetts			
16	Jim Zikmund	391	DB	Kearney State			

1971 DRAFT NOTES

- 3 Pick to Buffalo through Oakland for DE Ike Lassiter
- 4 Pick to Denver

Ronald Leigh

- 7 Pick to Oakland for DE Ike Lassiter
- 8 Pick to Buffalo

		1970		
Rd 1	Player Phil Olsen	Pk 4	College Utah State	
2	Pick to Houston			

7b John Tarver

8

Steve Beyrle

Mike Kelson

		-		LIOIO / LL	-	HILAI
	1970 (0	10:	IT.)			
3	Mike Ballou	56	LB	UCLA	Rd	Player
4	Eddie Ray	83	DB	LSU	1	Dennis
5	Bob Olson	107	LB	Notre Dame	2	Tom Fu
6	Pick to Buffalo				3	Aaron I
7	Odell Lawson	160	RB	Langston, Okla	4	R.C. Ga
8	(Pick to New York Jets)				5	Jim Sm
9	Dennis Wirgowski	212	DE	Purdue	6	Pick to
10	Henry Brown	239	K-WR	Missouri	7	John S
11	Dennis Bramlett	261	Т	Texas-El Paso	8	Daryl J
12	Greg Roero	291	DT	N. Mex. Highlands	9	(Pick to
13	Ronnie Shelley	316	DB	Troy State	10	John O
14	Garvie Craw	343	RB/TE	Michigan	11	Paul Fe
15	Kent Schoolfield	368	WR	Florida A&M	12	James
16	Otis McDaniel	395	DE	Tuskegee	13	Max Hu
17	Joe Killingsworth	420	WR	Oklahoma	14	Henry I

1970 DRAFT NOTES

- 2 Pick to Houston for RB Sid Blanks, CB Larry Carwell, LB Ron Caveness and WR Charlie Frazier
- 5 Pick from Miami for LB Nick Buoniconti
- 6 Pick to Buffalo for S Tom Janik
- 8 Pick to N.Y. Jets

	190	69		
Rd	Player	Pk	Pos	College
1	Ron Sellers	6	SE	Florida State
2	Mike Montler	32	G	Colorado
3	Carl Garrett	58	RB	N.M. Highlands
4	(Pick to Denver through Kan	sas Ci	ty	
5	Onree Jackson	110	QB	Alabama A&M
6	(Pick to Oakland)			
7	Rick Hackley	162	T	New Mexico State
8	Bob Gladieux	188	RB	Notre Dame
9a	Steve Alexakos	209	G-LB	San Jose St.
9b	Joe Walker	214	DE	Albany State
10	Dennis Devlin	240	DB	Wyoming
11	Barry Gallup	266	SE	Boston College
12	Richard Lee	292	DT	Grambling
13	Joe Leasey	318	LB	Alcorn A&M
14	John Cagle	344	LB	Clemson
15	Brant Conley	370	RB-P	Tulsa
16	Jim Vuono	396	LB	Adams State
17	George Muse	422	LB-DE	Grambling

1969 DRAFT NOTES

- 4 Pick to Denver through Kansas City for RB Gene Thomas
- 6 Pick to Oakland for LB John Williamson
- 9a Pick from Buffalo for RB Bob Cappadonna

	19	68		
Rd	Player	Pk	Pos	
1	Dennis Byrd	6	DT	North Carolina State
2	Tom Funchess	32	T	Jackson State
3	Aaron Marsh	60	FL	Eastern Kentucky
4	R.C. Gamble	88	RB	South Carolina St.
5	Jim Smithberger	116	DB	Notre Dame
6	Pick to Cincinnati			
7	John Schneider	170	QB	Toledo
8	Daryl Johnson	197	DB	Morgan State
9	(Pick to Houston)			
10	John Outlaw	249	DB	Jackson State
11	Paul Feldhausen	278	T	Northland, Wis.
12	James Cheyunski	305	LB	Syracuse
13	Max Huber	332	T	Brigham Young
14	Henry McKay	358	Е	Guilford
15	Art McMahan	385	DB	No. Carolina St.
16	Charles Fulton	413	RB	Tennessee
17	Ed Koontz	440	LB	Catawba

1968 DRAFT NOTES

- 6 Pick to Cincinnati
- 9 Pick to Houston for QB Don Trull

1967						
Rd 1	Player John Charles	Pk 21	<i>Pos</i> DB	College Purdue		
2	(Pick to Kansas City)					
3	(Pick to New York Jets)					
4	Ed Philpott	101	DE	Miami (Ohio)		
5	Melvin Witt	128	DE	Arlington State		
6	Ron Medlen	154	DE	SMU		
7	Robert Leo	180	НВ	Harvard		
8	Tom Fussell	206	DT	LSU		
9	Charlie Thornhill	232	DB	Michigan St.		
10	John Runnels	257	LB	Penn State		
11	Leroy Mitchell	283	FL	Texas Southern		
12	Dave Davis	310	T	Harvard		
13	Ray Ilg	336	LB	Colgate		
14	Bobby Beard	361	LB	Auburn		
15	Tom Folliard	388	LB	Mississippi State		
16	Dik Nocera	414	НВ	Southern Conn.		
17	Bobby Nichols	440	TE	Boston Univ.		

1967 DRAFT NOTES

- 2 Pick to Kansas City
- 3 Pick to New York Jets for WR Jim Colcough

		1966		7a	Tom Neville	T	Mississippi State
Rd	Player	Pk	Pos College	7b	John Hankinson	QB	Minnesota
1a	Karl Singer	T	Purdue	8a	Fred Brown	Е	Miami
1b	Willie Townes	T	Tulsa	8b	Beau Colle	DB	LSU
2a	Jim Boudreaux	T	La. Tech	9a	Bob Malone	T	Louisiana Tech
2b	Ken Avery	LB	Miss. Southern	9b	Charles Brown	T	Tulsa
3a	Harold Lucas	T	Mich. State	10	(Pick to Buffalo)		
3b	Ed Toner	G	U. Massachusetts	10 b	Dave Hettema	T	New Mexico
4a	(Pick to New York)			11a	John Frechette	T	Boston College
4b	Heath Wingate	T	Bowling Green	11b	Roy Schmidt	G	Long Beach State
5a	John Mangum	T	Miss. Southern	12a	Jim Weatherly	DB	Mississippi
5b	Ray Perkins	Е	Alabama.	12h	Leon Stanridge	Е	San Diego State
6a	Dan Irby	T	Louisiana Tech	13	Charlie Green	QB	Wittenberg
6b	Joe Avezzano	G	Florida State	14	Jay Cunningham	HB	Bowling Green
7a	Jim Battles	T	Southern U	15	Ted Rodosevitch	G	Cincinnati
7b	Brent Caston	DB	Mississippi	16	George Pyne	T	Olivet
8a	Sam Montgomery	DB	Southern	17a	White Graves	DB	LSU
8b	Tom Schaefer	RB	Chattanooga	17b	Dave Lee	Е	Louisiana Tech
9a	Doug Satcher	LB	Southern	18	Ed Meixler	LB	Boston University
9b	Jack White	QB	Penn State	19	Jim Nance	FB	Syracuse
10	Dennis Brewster	T	BYU	20	Fred Fugazzi	FB	Missouri Valley
10b	Bob Ellis	HB	Massachusetts	19	965 DRAFT NO)TFS	
11	(Pick to New York)				Pick to Houston for C E		t
11b	Jay Marion	DB	Wyoming	10	Pick to Buffalo for DE N		
12	Dick Fugere	LB	Cincinnati			1964	
13	Tom Carr	FB	Bates St.				
14	Bob Hall	DB	Brown	Rd 1	Player Jack Concannon	Pk QB	Pos College Boston College
15	Billy Laird	QB	La. Tech	2	Jim Kelly	E	Notre Dame
16	Buddy Owens	G	Michigan State	3	(Pick to Denver)	_	Notic Daille
17	Dick Capp	DE	Boston College	4	Jon Morris	Е	Holy Cross
18	John Pincavage	E-DB	Virginia	5	(Pick to San Diego)	_	Tioly Closs
19	Joe Novogratz	G	Pittsburgh	6	Jim Mazurek	G	Syracuse
20	Paul Soule	HB	Bowdoin	_ 7	T.W. Alley	T	William & Mary
		1965		, 8a	J.D. Garrett	HB	Grambling
Rd	Player	Pk	Pos College	8b	Roger Lalonde	T	Muskingum
1a	Jerry Rush	T	Michigan State	9	Lennie St. Jean	E	N. Michigan
1b	Dave McCormick	T	LSU	10	(Pick to Buffalo)	_	menigan
2a	(Pick to Houston)			11	Jim Barrett	НВ	Boston College
2b	Bob Kowlowski	T	Virginia	12	(Pick to Kansas City)	110	Boston concyc
3a	Jim Whalen	Е	Boston College	13	Joe Scarpati	DB	N. Carolina State
26	Poh Cannadonna	ED	Northoastorn	13	Joe Jearpan	00	11. Saronna State

2a	Pick to Houston for C Bob Schmidt				
10	Pick to Buffalo for DE Mack	Yoho			
	19	64			
Rd	,	Pk	Pos College		
1	Jack Concannon	QB	Boston College		
2	Jim Kelly	Е	Notre Dame		
3	(Pick to Denver)				
4	Jon Morris	Е	Holy Cross		
5	(Pick to San Diego)				
6	Jim Mazurek	G	Syracuse		
7	T.W. Alley	T	William & Mary		
8a	J.D. Garrett	HB	Grambling		
8b	Roger Lalonde	T	Muskingum		
9	Lennie St. Jean	Е	N. Michigan		
10	(Pick to Buffalo)				
11	Jim Barrett	HB	Boston College		
12	(Pick to Kansas City)				
13	Joe Scarpati	DB	N. Carolina State		
14	Jim Wilson	T	Georgia		
15	Tony Gibbons	T	John Carroll		
16	Pete Pedro	HB	West Texas State		
17	Gary Wood	QB-H	IB Cornell		
18	Joe Tiller	T	Montana State		
19	Bill Dawson	Е	Florida State		
20	Lonnie Farmer	LB	Chattanooga		

FB Northeastern

HB S.E. Louisiana

DE Cincinnati

DB LSU

Notre Dame

N.W. Louisiana

Mississippi State

G

Ε

G

3b Bob Cappadonna

4a Ellis Johnson

4b Dick Arrington

5b Dennis Smith

6a Justin Canale

6b Billy Ezell

5a Corwyn Aldredge

	1964 (CONT.)						
21	Tony Lawrence	T	Bowling Green				
22	Dave Archer	T	Syracuse				
23	Dave Humenick	T	Notre Dame				
24	Larry Bartolamecli	T	West Virginia				
25	Bryan Generalovich	Ε	Pittsburgh				
26	Dick Niglio	НВ	Yale				
40	4044 DD4 FF NOTES						

1964 DRAFT NOTES

- 3 Pick to Denver
- 5 Pick to San Diego for DT Billy Hudson
- 10 Pick to Buffalo
- 12 Pick to Kansas City

		1963	
R	.,.	Pk	Pos College
1	Art Graham	E	Boston College
2	LeeRoy Jordan	С	Alabama
3	Bob Vogel	T	Ohio State
4	Bob Reynolds	T	Bowling Green
5	Lou Cioci	G	Boston College
6	Sam Silas	T	Southern Illinois
7	Dick Williamson	E	Alabama
8	Rod Foster	G	Ohio State
9	Jim Simon	E	Miami
10	Don McKinnon	C	Dartmouth
11	a Dave Hayes	FB	Penn State
11	b Dave Watson	G	Georgia Tech
12	a Bill Gambrell	HB	South Carolina
12	b Tim Gauntner	HB	John Carroll
13	a Dave Adams	T	Arkansas
13	b Ralph Ferrissi	FB	So. Connecticut
14	Whaley Hall	T	Mississippi
15	Bob Dentel	С	Miami
16	Wes Bryant	Ţ	Arkansas
17	Tom Neumann	HB	Michigan
18	Dave O'Brien	Ţ	Boston College
19	Pat McCarthy	QB	Holy Cross
20) Jim Bradshaw	HB	Chatanooga
21	Gary Sherman	HB	Bowling Green
22	Nate Craddock	FB	Parsons
23	3 Al Snyder	HB	Holy Cross
24	Dick Schultz	T	Ohio
25	Dennis Gaubatz	G	Louisiana State U
26	Jim Tullis	HB	Florida A&M
27	Dave Adams	T	Arkansas
28	Ron Whaley	HB	Chattanooga

Georgia

1963 DRAFT NOTES

11a Pick from Houston

12a Pick from Buffalo

	19	62	
Rd	,	Pk	Pos College
1	Gary Collins	E	Maryland
2	LeRoy Jackson	НВ	W. Illinois
3	Sherwyn Thorson	G	Iowa
4	(Pick to Houston)		
5	(Pick to Dallas)		
6	John Schopf	T	Michigan
8	Benny McRae	НВ	Michigan
9	Bill Triplett	FB	Miami, Ohio
10	John Knight	HB	Valparaiso
11	(Pick to Buffalo)		
12	(Pick to Oakland)		
13	Nick Buoniconti	G	Notre Dame
14	Chas. Sieminski	T	Penn State
15	Gerry Goerlitz		N. Michigan
16	Ken Byers	G	Cincinnati
17	Scott Maentz	Е	Michigan
18	Tom Chandler	T	Florida A&M
19	Ron Myers	Е	Villanova
20	Tom Neck	HB	LSU
21	John Traynham	HB	VMI
22	Bob Asack	T	Columbia
23	Walt Crate	HB	Penn Military
24	Don Christman	С	Richmond
25	Bob Stem	С	Richmond
26	Jim Field	QB	LSU
27	Al Gursky	HB	Penn State
28	Charles Dickerson	T	Illinois
29	Julius. Fincke	T	McNeese State
30	John L. Finn	T	Louisville
31	Mike Ingram	G	Ohio State
32	Charles Taylor	HB	Mississippi
33	Steve Jastrzembski	E	Pittsburgh
34	Ray Lardani	T	Miami (Fla.)
19	62 DRAFT NOTE	S	
4	Pick to Houston for G Houst	on Ant	twine

4	PICK to Houston for G Houston Antwine					
	1961					
Rd 1	Player Tommy Mason	Pk HB	Pos College Tulane			
2	Rip Hawkins	С	North Carolina			
3	Danny LaRose	E	Missouri			
4	Mike Zeno	G	Virginia Tech			
5	Fran Tarkenton	QB	Georgia			

29 Dock Kelly

	-		IIIIO I O / ILI	- I IIIVIL DIWNI I		
6	Larry Eisenhauer	T	Boston College	James Hickman	T-G	Penn State
7	Paul Terhes	QB	Bucknell	Robert Krantz	FB	Penn State
8	Charles Long	G	Chattanooga	Joe Kulbacki	НВ	Purdue
9	Roland Lakes	С	Wichita	Dee Mackey	E	E. Texas St.
10	Richard Mueller	Е	Kentucky	Leon Manley	G	W. Texas St.
11	Mel West	НВ	Missouri	Cliff Manning	T-G	Hardin-Simmons
12	Wayne Harris	С	Arkansas	Pete Manning	Ε	Wake Forest
13	Dan Underwood	T	McNeese State	Edward Mazurek	T	Xavier
14	James Wright	QB	Memphis State	Bell Meglen	G	Utah State
15	(Pick to Dallas)			Frank Mestnik	FB	Marquette
16	George Balthazar	T	Tennessee A&I	Ron Mix	T	USC
17	Ray Ratkowski	НВ	Notre Dame	Irvin Nikolai	Е	Stanford
18	Tom Rodgers	НВ	Kentucky	Jim Prestel	T	Idaho
19	Joe Bellino	НВ	Navy	Bob Salerno	G	Coloardo
20	Dan Oakes	G	VPI	Gerhardt Schwedes	НВ	Syracuse
22	Bob Johnson	Е	Michigan	Richard Soergel	QB	Oklahoma St.
23	Darrel DeDecker	С	Illinois	Larry Wagner	T	Vanderbilt
24	Don Webb	НВ	Iowa State	Harvey White	QB	Clemson
25	Robert Minihane	T	Boston University	Tirey Wileman	НВ	SMU
26	Charles Granger	T	Southern U. (La.)	Gary Wisener	Ε	Baylor
27	Terry Huxhold	T	Wisconsin	SECOND SELECTIONS:		
28	Bryant Harvard	QB	Auburn	Player	Pk	Pos College

1960

Τ

T

Illinois

Mississippi Southern

FIRST SELECTIONS:

29 Ernie McMillan

30 George Hulz

Player	Pk	Pos College
Buddy Allen	HB	Utah State
Ron Burton	HB	Northwestern
Dale Chamberlain	FB	Miami, O.
Henry Christopher	E	SMU
Dan Colchicco	E	San Jose State
Jack Cummings	QB	North Carolina St
James Davis	С	Oklahoma
Sarafine Fazio	С	Pittsburgh
Max Fugler	С	LSU
Jim Gardner	T	Duke
James Goodyear	T-G	Wake Forest
Dave Harris	HB	Kansas
Al Henderson	T	Colorado State

Pk	Villanova Georgia Prairie View Ohio U. SMU North Dakota North Carolina St. Purdue Presbyterian Georgia Tech California			
HB	Richmond			
T/G	Heidelberg			
QB	Ole Miss.			
T/G	Villanova			
T/G	Georgia			
WR	Prairie View			
С	Ohio U.			
WR	SMU			
T/G	North Dakota			
T/G	North Carolina St.			
T/G	Purdue			
RB	Presbyterian			
LB	Georgia Tech			
T/G	California			
Е	Duke			
НВ	Occidental			
НВ	Marquette			
T/G	Oregon1962			
	HB T/G QB T/G T/G T/G WR T/G T/G T/G T/G RB LB T/G E HB			

PATRIOTS TRADES 2000-05

Note: For the Patriots all-time trades (1960-present, please visithttp://www.patriots.com/history.

2000

- 4/16 The Patriots acquired San Francisco's 2001 sixth round pick for the Patriots 2000 seventh-round pick (212th overall) which was acquired from Philadelphia.
- 8/7 The Patriots acquired Dane Looker from the St. Louis Rams for a sixth round draft choice in 2002.

2001

- 4/21 The Patriots acquired Pittsburgh's 2001 second-round (50th overall) and fourth-round (112th overall) picks for the Patriots 2001 second-round (39th overall - LB Kendrell Bell) pick.
- 4/21 The Patriots acquired Detroit's 2001 second-round (48th overall pick for a 2001 second-round (50th overall, from Pittsburgh) pick and sixth-round (173rd overall, from San Francisco) pick.
- 4/21 The Patriots acquired Minnesota's 2001 third-round (86th overall) pick and fourth-round (119th overall) pick for the Patriots third-round (69th overall) pick.
- 4/22 The Patriots acquired San Diego's 2001 fourth-round (96th overall - OL Kenyatta Jones) pick for the Patriots fourth-round (112th overall) and fifth-round (139th overall) picks.
- 4/22 The Patriots acquired Detroit's 2001 sixth-round (180th overall) and seventh-round (216th overall) pick for the Patriots 2001 fifth-round (149th overall, from N.Y. Jets) pick.
- 4/22 The Patriots acquired Jacksonville's 2002 fifth-round pick for the Patriots 2001 sixth-round (170th overall) pick.

2002

- 3/8 The Patriots received Green Bay's fourth round draft pick (117th overall) in the 2002 draft and a conditional pick in the 2003 draft (fourth round - 128th overall) for WR Terry Glenn.
- 4/20 The Patriots acquired the Washington Redskins first round pick (21st overall) of the 2002 draft in exchange for their 2002 first round pick (32nd overall), thirdround (96th overall) and seventh-round (234th overall).
- 4/21 The Patriots acquired the Buffalo Bills 2003 firstround choice (14th overall) in exchange for QB Drew Bledsoe.
- 4/21 The Patriots acquired the Denver Broncos fourthround pick (117th overall) in exchange for their 2002 fourth-round (131st overall) and fifth-round (144th overall) choices.
- 4/21 The Patriots obtained the Dallas Cowboys seventh round selection (237th overall), along with 2003 fifthround choice, in exchange for the Patriots 2002 fifth round pick (168th overall).
- 6/27 The Patriots received an undisclosed future draft choice from St. Louis for LB Kole Avi.
- 8/19 The Patriots traded veteran offensive tackle Grant Williams to the St. Louis Rams in exchange for a seventh-round (225th overall) draft choice.

2003

- 3/6 The Patriots traded tackle Greg Randall to the Houston Texans in exchange for a fifth-round (154th overall) draft choice in the 2003 draft.
- 3/6 The Patriots traded a third (81st overall) and fifthround (140th overall) selection in the 2003 draft to the Washington Redskins in exchange for a third round selection (75th overall) in 2003 and a fourth-round selection in 2004.
- 4/14 The Patriots traded safety Tebucky Jones to the New Orleans Saints for a third-round pick (78th overall) and seventh-round pick (239th overall) in the 2003 draft, as well as a fourth-round pick in the 2004 draft (113th overall).
- 4/25 The Patriots traded a third-round pick in 2003 (78th overall) to the Miami Dolphins for their second-round pick in the 2004 draft.
- 4/26 The Patriots traded a first round pick in 2003 (14th overall) and a 2003 six round pick (193rd overall) to Chicago for their first round pick (13th overall).
- 4/26 The Patriots traded a first round pick in 2003 (19th overall) to Baltimore for a 2003 second-round pick (41st overall) and their 2004 first round pick (21st overall).
- 4/26 The Patriots traded a second-round pick (41st overall) and a third-round pick (75th overall) to the Houston Texans for a second-round pick (36th overall) and a fourth-round pick (117th overall).
- 4/26 The Patriots traded a second-round pick (50th overall) and a fourth-round pick (120th overall) to the Carolina Panthers for a second-round pick (45th overall).
- 4/27 The Patriots traded a fourth-round pick in 2003 (128th overall) and a fifth round pick in 2003 (157th overall) to the Denver Broncos for a fourth-round pick in 2003 (120th overall).
- 4/27 The Patriots traded a fifth round pick in 2003 (154th overall) and a seventh-round pick in 2003 (225th overall) to the Tennessee Titans for a fifth round pick in 2003 (164th overall), a sixth round pick in 2003 (201st overall) and a seventh-round pick in 2003 (243rd overall).
- 8/19 The Patriots acquired NT Ted Washington from the Chicago Bears in exchange for a 2004 fourth-round pick (104th overall).
- 8/26 The Patriots acquired G Jamil Soriano from the Chicago Bears for a conditional draft pick.

2004

- 4/19 The Patriots acquired RB Corey Dillon from the Cincinnati Bengals for a 2004 second round draft pick (56th overall).
- 8/17 The Patriots traded LB Quinn Dorsey to the Chicago Bears for a conditional draft pick.

2005

3/4 The Patriots acquired CB Duane Starks from the Arizona Cardinals along with a fifth round pick in the

PATRIOTS TRADES 2005-09

- 2005 draft (145th overall) in exchange for a third-round pick (95th overall) and a fifth round pick (168th overall).
- 4/23 The Patriots traded a second-round choice in the 2005 draft (64th overall) to the Baltimore Ravens in exchange for a third round selection in 2005 (84th overall), a sixth-round choice in 2005 (195th overall) and Baltimore's third-round pick in the 2006 draft (75th overall).
- 4/24 The Patriots traded a fifth round pick in the 2005 draft (145th overall) and a sixth-round choice in the 2005 draft (206th overall) to the Detroit Lions in exchange for Detroit's fourth-round pick in the 2006 draft (106th overall).
- 4/24 The Patriots traded a sixth round pick in the 2005 draft (195th overall) and a seventh-round pick in the 2005 draft (246th overall) to the Green Bay Packers in exchange for a sixth round selection in the 2005 draft (175th overall).
- 4/24 The Patriots traded a sixth-round choice in the 2005 draft (175th overall) to the Oakland Raiders in exchange for a seventh-round pick in the 2005 draft (230th overall) and a fifth round selection in the 2006 draft (136th overall).
- 8/22 The Patriots acquired WR Andre' Davis from the Cleveland Browns in exchange for a 2006 fifth-round draft choice (152nd overall).

2006

- 4/29 The Patriots traded a second-round pick in the 2006 draft (52nd overall) and a third-round pick in the 2006 draft (75th overall) to the Green Bay Packers in exchange for a second-round pick in the 2006 draft (36th overall).
- 6/6 The Patriots acquired DT Johnathan Sullivan from the New Orleans Saints in exchange for WR Bethel Johnson.
- 8/8 The Patriots traded OL Ross Tucker to the Cleveland Browns in exchange for a conditional draft choice.
- 8/21 The Patriots traded T Brandon Gorin to the Arizona Cardinals in exchange for a sixth-round selection in the 2007 NFL Draft (180th overall).
- 9/1 The Patriots traded RB Patrick Cobbs to the Pittsburgh Steelers in exchange for a conditional draft choice.
- 9/2 The Patriots acquired WR Doug Gabriel from the Oakland Raiders in exchange for a fifth-round selection in the 2007 NFL Draft (165th overall).
- 9/11 The Patriots traded WR Deion Branch to the Seattle Seahawks in exchange for a first-round selection in the 2007 NFL Draft (24th overall).

2007

- 3/5 The Patriots acquired WR Wes Welker from the Miami Dolphins in exchange for a second-round selection in the 2007 NFL Draft (60th overall) and a seventh-round selection in the 2007 NFL Draft (238th overall).
- 4/28 The Patriots traded a first-round selection in the 2007 NFL Draft (28th overall) to the San Francisco 49ers in exchange for a first-round selection in the 2008 NFL

- Draft and a fourth-round selection in the 2007 NFL Draft (110th overall Later traded for WR Randy Moss).
- 4/28 The Patriots traded a third-round selection in the 2007 NFL Draft (91st overall) to the Oakland Raiders in exchange for a third-round selection in the 2008 NFL Draft and a seventh-round selection in the 2007 NFL Draft (21th overall).
- 4/29 The Patriots acquired WR Randy Moss from the Oakland Raiders in exchange for a fourth-round selection in the 2007 NFL Draft (110th overall).
- 8/7 The Patriots acquired CB Dante Wesley from the Chicago Bears in exchange for a conditional draft choice.

2008

- 4/26 The Patriots acquired a 2008 first-round selection (10 overall) and a 2008 third-round selection (78th overall) from the New Orleans Saints in exchange for a 2008 first-round selection (7th overall) and a 2008 fifth-round selection (164th overall).
- 4/27 The Patriots acquired a 2009 second-round selection and a 2008 fifth-round selection (160th overall) from the San Diego Chargers in exchange for a 2008 thirdround selection (69th overall).
- 4/27 The Patriots acquired a 2008 fifth-round selection (153rd overall) from the Tampa Bay Buccaneers in exchange for a 2008 fifth-round selection (160th overall) and a 2008 seventh-round selection (238th overall).

- 2/28 The Patriots acquired a 2009 second-round selection (34th overall – S Patrick Chung) from the Kansas City Chiefs in exchange for quarterback Matt Cassel and linebacker Mike Vrabel.
- 3/5 The Patriots acquired wide receiver Greg Lewis and an undisclosed selection in the 2010 NFL Draft from Philadelphia in exchange for a 2009 fifth-round selection (159th overall – T Fenuki Tupou).
- 4/25 The Patriots acquired a 2009 first-round selection (26th overall – LB Clay Matthews) and a 2009 fifthround selection (162nd overall – T Jamon Meredith) from the Baltimore Ravens in exchange for a 2009 first-round selection (23rd overall – T Michael Oher).
- 4/25 The Patriots acquired a 2009 second-round selection (41st overall – DB Darius Butler), a 2009 third-round selection (73rd overall – RB Derek Cox) and a 2009 third-round selection (83rd overall – WR Brandon Tate) from the Green Bay Packers in exchange for a 2009 first-round selection (26th overall – LB Clay Matthews) and a 2009 fifth-round selection (162nd overall – T Jamon Meredith).
- 4/25 The Patriots acquired a 2009 second-round selection (40th overall – DL Ron Brace) from the Oakland Raiders in exchange for a 2009 second-round selection (47th overall – S Michael Mitchell), a 2009 fourth-round selection (124th overall – WR Louis Murphy) and a 2009 sixth-round selection (199th overall – DE Stryker Sulak).
- 4/26 The Patriots acquired a 2009 seventh-round selection (232nd overall) and a 2010 second-round selection from the Jacksonville Jaguars in exchange for a 2009 third-round selection (73rd overall – RB Derek Cox).

PATRIOTS TRADES 2009-12

2009 (CONT.)

- 4/26 The Patriots acquired a 2010 second-round selection from the Tennessee Titans in exchange for a 2009 third-round selection (89th overall – TE Jared Cook).
- 4/26 The Patriots acquired a 2009 fifth-round selection (137th overall – LB Jason Phillips) and a 2009 fifthround selection (141st overall – WR Kenny McKinley) from the Philadelphia Eagles in exchange for CB Ellis Hobbs.
- 4/26 The Patriots acquired a 2009 fourth-round selection (123rd overall – OL Rich Ohrnberger) and a 2009 sixth-round selection (198th overall – LS Jake Ingram) from the Baltimore Ravens in exchange for a 2009 fifth-round selection (137th overall – LB Jason Phillips) and a 2009 fifth-round selection (141st overall – WR Kenny McKinley).
- 4/30 The Patriots acquired TE Alex Smith from the Tampa Bay Buccaneers in exchange for a 2010 fifth-round draft selection
- 8/6 The Patriots acquired LB Derrick Burgess from the Oakland Raiders in exchange for a 2010 third-round draft selection and a 2010 fifth-round selection.
- 8/17 The Patriots acquired a 2010 fifth-round selection from the Denver Broncos in exchange for DL Le Kevin Smith and a 2010 seventh-round selection.
- 8/25 The Patriots acquired a seventh-round pick in 2010 from the Denver Broncos in exchange for OL Russ Hochstein.
- 9/5 The Patriots acquired a 2011 sixth-round draft selection from the New Orleans Saints in exchange for TE David Thomas.
- 9/5 The Patriots acquired TE Michael Matthews from the New York Giants for a conditional draft selection.
- 9/6 The Patriots acquired a 2011 first-round draft selection from the Oakland Raiders in exchange for DE Richard Seymour.
- 9/22 The Patriots acquired LB Prescott Burgess from the Baltimore Ravens in exchange for a conditional draft selection.

2010

- 4/23 The Patriots acquired Denver's 2010 first-round pick (24th overall) and their 2010 fourth-round pick (113th overall) during a 2010 draft day trade in exchange for the Patriots 2010 first-round pick (22nd overall).
- 4/23 The Patriots acquired Dallas's 2010 first-round pick 27th overall) and their 2010 third-round pick (90th overall) during a 2010 draft day trade in exchange for the Patriots 2010 first-round pick (24th overall) and a 2010 fourth-round pick (119th overall).
- 4/24 The Patriots acquired Oakland's 2010 second-round pick (42nd overall) during a 2010 draft day trade in exchange for a 2010 second-round pick (44th overall) and the Patriots assigned 2010 sixth-round pick (190th overall).
- 4/24 The Patriots acquired Arizona's 2010 second-round pick (58th overall) and 2010 third-round pick (89th overall) during a 2010 draft day trade in exchange for a 2010 second-round pick (47th overall). The Patriots

- had acquired the 47th overall in a draft day trade in exchange for a 2009 third-round selection (Jared Cook).
- 4/24 The Patriots acquired Carolina's 2011 second-round pick during a 2010 draft day trade in exchange for the Patriots third-round pick (89th pick overall).
- 4/24 The Patriots acquired Houston's 2010 second-round pick (62nd overall) and 2010 fifth-round pick (150th overall) during a draft day trade in exchange for the Patriots 2010 second-round pick (58th overall).
- 4/24 The Patriots acquired Washington's 2010 seventh-round pick (208th overall) during a 2010 draft day trade in exchange for two Patriots 2010 seventh-round picks (229th overall) and (231st overall).
- 8/23 The Patriots acquired OL Quinn Ojinnaka from the Atlanta Falcons for a 2011 seventh-round draft choice.
- 9/5 The Patriots acquired S Jarrad Page from the Kansas City Chiefs for a 2012 seventh-round pick.
- 9/5 The Patriots acquired LB Tracy White and a 2012 seventh-round pick from the Philadelphia Eagles for a 2012 sixth-round pick.
- 9/14 The Patriots traded RB Laurence Maroney and a 2011 sixth-round draft choice to the Denver Broncos for a fourth-round pick in 2011.
- 10/6 The Patriots traded WR Randy Moss and a seventh round draft pick in 2012 to the Minnesota Vikings for a 2011 third-round pick (74th overall).
- 10/12 The Patriots acquired WR Deion Branch in a trade with the Seattle Seahawks in exchange for 2011 fourthround pick (99th overall).

2011

- 4/28 The Patriots acquired New Orleans' 2012 first-round pick and their 2011 second-round pick (56th overall) during a 2011 draft day trade in exchange for the Patriots 2011 first-round pick (28th overall).
- 4/29 The Patriots acquired Houston's 2011 third-round pick (73rd overall) and 2011 fifth-round pick (138th overall) in exchange for the Patriots 2011 second-round pick (60th overall).
- 4/29 The Patriots acquired Oakland's 2012 second-round pick and 2011 seventh-round pick (219th overall) in exchange for the Patriots 2011 third-round pick (92nd overall) and 2011 fourth-round pick (125th overall).
- 4/30 The Patriots acquired Philadelphia's 2011 sixth-round pick (194th overall) in exchange for the Patriots 2011 sixth-round pick (193rd overall).
- 7/29 The Patriots acquired DL Albert Haynesworth from Washington in exchange for a 2013 fifth-round pick.
- 7/29 The New England Patriots acquired WR Chad Ochocinco from the Cincinnati Bengals in exchange for a 2012 fifth-round pick (166th overall) and a 2013 sixthround pick.

2012

4/26 The Patriots acquired Cincinnati's 2012 first-round pick (21st overall) during a 2012 draft day trade in exchange for the Patriots 2012 first-round pick (27th overall) and a 2012 third-round pick (93rd overall)

PATRIOTS TRADES 2012-16

- 4/26 The Patriots acquired Denver's 2012 first-round pick (25th overall) during a 2012 draft day trade in exchange for the Patriots 2012 first-round pick (31st overall) and a 2012 fourth-round pick (126th overall).
- 4/27 The Patriots acquired Green Bay's 2012 third round pick (90th overall) and Green Bay's 2012 fifth round pick (163rd overall) in exchange for the Patriots 2012 second round pick (62nd overall).
- 4/28 The Patriots acquired Green Bay's 2012 sixth-round pick (197th overall) and Green Bay's two 2012 seventh-round picks (224th overall) and (235th overall) in exchange for the Patriots fifth-round pick (163rd overall). The fifth-round pick was originally obtained in a trade with Green Bay earlier in the 2012 draft.
- 9/1 The Patriots acquired WR Greg Salas from St. Louis in a trade on September 1, 2012 in exchange for a 2015 seventh-round draft choice.
- 11/1 The Patriots acquired CB Aqib Talib and a 2013 seventh-round pick from Tampa Bay in a trade on November 1, 2012 in exchange for a 2013 fourth-round draft choice (126th overall).

2013

- 4/25 The Patriots acquired Minnesota's 2013 second-round pick (52nd overall), third-round pick (83rd overall), fourth-round pick (102nd overall) and seventh-round pick (229th overall) during a draft day trade in exchange for the Patriots 2013 first-round pick (29th overall).
- 4/27 The Patriots acquired RB LeGarrette Blount from Tampa Bay in a draft day trade with Tampa Bay in exchange for RB Jeff Demps and a 2013 seventh-round pick (229th overall).
- 10/29 The Patriots acquired DT Isaac Sopoaga and a 2014 sixth-round from Philadelphia pick in exchange for a 2014 fifth-round pick (169th overall).

2014

- 5/9 The Patriots acquired Jacksonville's 2014 fourth round pick (105th overall) and sixth round pick (179th overall) during a 2014 draft day trade in exchange for the Patriots 2014 third-round pick (93rd overall).
- 8/13 The Patriots acquired DL Ben Bass from Dallas in exchange for DB Justin Green.
- 8/13 The Patriots acquired DL Jerel Worthy from the Green Bay Packers for a conditional draft choice.
- 8/26 The Patriots acquired TE Tim Wright from Tampa Bay and a 2015 fourth-round pick (101st overall) in exchange for G Logan Mankins.
- 8/31 The Patriots acquired a 2016 seventh-round draft choice from Houston in exchange for QB Ryan Mallett.
- 10/22 The Patriots acquired LB Akeem Ayers and a 2015 seventh-round draft pick (219th overall) from Tennessee in exchange for the Patriots 2015 sixth-round draft pick (208th overall).
- 10/28 The Patriots acquired LB Jonathan Casillas and a 2015 sixth-round draft pick (178th overall) from Tampa Bay in exchange for the Patriots 2015 fifth-round draft pick (168th overall).

2015

- 5/1 The Patriots acquired Cleveland's 2015 fourth-round pick (111th overall), fifth-round pick (147th overall) and sixth-round pick (202nd overall) in a 2015 draft day trade in exchange for the Patriots 2015 third-round pick (96th overall) and the Patriots seventh-round pick (219th overall).
- 5/2 The Patriots acquired Green Bay's 2015 fifth-round pick (166th overall) and seventh-round pick (247th overall) in a 2015 draft day trade in exchange for the Patriots 2015 fifth-round pick (147th overall).
- 8/11 The Patriots acquired G Ryan Groy from Chicago in exchange for LB Matthew Wells.
- 8/18 The Patriots acquired TE Asante Cleveland from San Francisco in exchange for OL Jordan Devey.
- 8/26 The Patriots acquired OL Michael Williams from Detroit in exchange for a 2017 seveth-round draft pick.
- 9/1 The Patriots acquired WR Jalen Saunders from New Orleans in exchange for a conditional 2018 pick.
- 9/17 The Patriots acquired WR Keshawn Martin from Houston in exchange for a 2016 fifth-round draft pick (166th overall).
- 9/29 The Patriots acquired LB Jonathan Bostic from Chicago in exchange for a 2016 sixth-round draft pick (204th overall).
- 10/1 The Patriots acquired DL Akiem Hicks from New Orleans in exchange for TE Michael Hoomanawanui.

- 3/15 The Patriots acquired Arizona's 2016 second-round pick (61st overall) and G Jonathan Cooper in exchange for DE Chandler Jones.
- 3/17 The Patriots acquired Chicago's 2016 sixth-round draft pick (204th overall) and TE Martellus Bennett in exchange for the Patriots 2016 fourth-round draft pick (127th overall).
- 4/29 The Patriots acquired New Orleans' 2016 third-round pick (78th overall) and fourth-round pick (112th overall) in a draft day trade in exchange for the Patriots 2016 second-round pick (61st overall).
- 4/30 The Patriots acquired Miami's 2016 fifth-round pick (147th overall) in a 2016 draft day trade in exchange for two of the Patriots 2016 sixth-round picks (196th overall and 204th overall) and the Patriots 2016 seventh-round pick (250th overall).
- 4/30 The Patriots acquired Seattle's 2016 seventh-round pick (225th overall) and Seattle's 2017 fourth-round pick in a draft day trade in exchange for the Patriots 2016 fifth-round pick (147th overall) and the Patriots 2016 seventh-round pick (243 overall).
- 5/9 The Patriots traded LB Jonathan Bostic to Detroit in exchange for a conditional draft pick.
- 8/25 The Patriots acquired LB Barkevious Mingo from Cleveland in exchange for a 2017 fifth-round draft pick (175th overall).

PATRIOTS TRADES 2016-18

2016 (CONT.)

- 9/7 The Patriots acquired DB Eric Rowe from Philadelphia in exchange for a 2018 fourth-round draft pick.
- 10/25 The Patriots traded TE AJ Derby to Denver in exchange for a 2017 fifth-round draft pick (163rd overall).
- 10/25 The Patriots acquired LB Kyle Van Noy and a 2017 seventh-round draft pick (239th overall) from Detroit in exchange for a 2017 sixth-round draft pick (215th overall).
- 10/31 The Patriots acquired a 2017 third-round draft pick (103rd overall) from Cleveland in exchange for LB Jamie Collins.

2017

- 3/9 The Patriots acquired Indianapolis's 2017 sixth-round pick (200th overall) and TE Dwayne Allen in exchange for the Patriots 2017 fourth-round draft pick (137th overall).
- 3/11 The Patriots acquired DE Kony Ealy from Carolina along with a 2017 third-round draft selection (72nd overall) in exchange for their 2017 second-round draft selection (64th overall).
- 3/11 The Patriots acquired WR Brandin Cooks and a 2017 fourth-round draft pick (118th overall) from New Orleans in exchange for their 2017 first-round pick (32nd overall) and 2017 third-round pick (103rd overall).
- 4/28 The Patriots acquired Tennessee's 2017 third-round pick (83th overall) and fourth-round pick (124th overall) in a draft day trade in exchange for the Patriots 2017 third-round pick (72nd overall) and sixth-round pick (200th overall).
- 4/28 The Patriots acquired Detroit's 2017 third-round pick (85th overall) in a draft day trade in exchange for the Patriots 2017 third-round pick (96th overall) and fourth-round pick (124th overall).
- 4/29 The Patriots acquired TE James O'Shaughnessy and a 2017 sixth-round draft pick (216th overall) in a draft day trade with Kansas City in exchange for a 2017 fifth-round draft pick (183rd overall).
- 4/29 The Patriots acquired Dallas's 2017 sixth-round pick (211th overall) in a draft day trade in exchange for the Patriots 2017 sixth-round pick (216th overall) and seventh-round pick (239th overall).
- 8/29 The Patriots acquired LB Marquis Flowers from Cincinnati in exchange for a 2018 seventh-round draft pick (249th overall).
- 9/1 The Patriots traded DB Justin Coleman to Seattle in exchange for a 2018 seventh-round draft pick (250th overall).
- 9/2 The Patriots traded QB Jacoby Brissett to Indianapolis in exchange for WR Phillip Dorsett.
- 9/2 The Patriots acquired CB Johnson Bademosi from Detroit in exchange for a 2019 sixth-round draft pick.
- 9/2 The Patriots acquired DE Cassius Marsh from Seattle in exchange for a 2018 fifth-round draft pick (168th overall) and a 2018 seventh-round draft pick (250th overall).
- 10/30 The Patriots traded QB Jimmy Garoppolo to San Francisco in exchange for their 2018 second-round draft selection (43rd overall).

- 3/15 The Patriots acquired DL Danny Shelton from Cleveland and a 2018 fifth-round draft pick (159th overall) in exchange for the Patriots 2019 third-round draft pick.
- 3/15 The Patriots acquired CB Jason McCourty from Cleveland and a 2018 seventh-round draft pick (219th overall) in exchange for the Patriots 2018 sixth-round draft pick (205th overall).
- 3/19 The Patriots acquired WR Cordarrelle Patterson and a 2018 sixth-round draft pick (210th overall) from Oakland in exchange for the Patriots 2018 fifth-round draft selection (159th overall).
- 4/4 The Patriots acquired a 2018 first-round draft pick (23rd overall) and a 2018 sixth-round draft pick (198th overall) from the Los Angeles Rams in exchange for WR Brandin Cooks and the Patriots 2018 fourth-round draft pick (136th overall).
- 4/27 The Patriots acquired OL Trent Brown and a fifthround draft pick (143rd overall) in a draft day trade with San Francisco in exchange for a third-round draft pick (95th overall).
- 4/27 The Patriots acquired Detroit's 2018 second-round draft pick (51st overall) and 2018 fourth-round draft pick (117th overall) in a draft day trade in exchange for a 2018 second-round draft pick (43rd overall).
- 4/27 The Patriots acquired Chicago's 2019 second-round draft pick (56th overall) and their 2018 fourth-round draft pick (105th overall) in a draft day trade in exchange for a 2018 second-round draft pick (51st overall)
- 4/27 The Patriots acquired Tampa Bay's 2018 second-round draft pick (56th overall) in a draft day trade in exchange for the 2018 second-round draft pick (63rd overall) and a 2018 fourth-round draft pick (117th overall).
- 4/28 The Patriots acquired Cleveland's 2018 fourth-round draft pick (114th overall) and 2018 sixth-round draft pick (178th overall) in a draft day trade in exchange for a 2018 fourth-round draft pick (105th overall).
- 4/28 The Patriots acquired Detroit's 2019 third-round draft pick (73rd overall) in a draft day trade in exchange for a 2018 fourth-round draft pick (114th overall).
- 4/28 The Patriots acquired Kansas City's two 2018 seventh-round draft picks (233rd overall and 243rd overall) in a draft day trade in exchange for a 2018 sixth-round draft pick (198th overall).
- 4/28 The Patriots acquired Philadelphia's 2018 seventh-round draft pick (250th overall) and a 2019 seventh-round draft pick (239th overall) in a draft day trade in exchange for a 2018 seventh-round draft pick (233rd overall).
- 8/31 The Patriots acquired a 2020 seventh-round draft pick from Atlanta in exchange for DB Jordan Richards.
- 717 The Patriots acquired WR Josh Gordon and a conditional 2019 seventh-round draft pick (243rd overall) from Cleveland in exchange for a 2019 fifth-round draft pick (170th overall).

PATRIOTS TRADES 2018-19

- 3/14 The Patriots acquired DL Michael Bennett and a 2020 seventh-round draft pick from Philadelphia in exchange for a 2020 fifth-round draft pick.
- 4/26 The Patriots acquired the L.A. Rams 2019 second-round draft pick (45th overall) in a draft day trade in exchange for a 2019 second-round draft pick (56th overall) and a 2019 third-round draft pick (101st overall).
- 4/26 The Patriots acquired Seattle's 2019 third-round draft pick (77th overall) and 2019 fourth-round draft pick (118th overall) in a draft day trade in exchange for a 2019 second-round pick (64th overall).
- 4/26 The Patriots acquired Chicago's 2019 third-round draft pick (87th overall) and 2019 fifth-round draft pick (162nd overall) and a 2020 fourth-round draft pick in a draft day trade in exchange for a 2019 thirdround draft pick (73rd overall) and 2019 sixth-round draft pick (205th overall).
- 4/26 The Patriots acquired the L.A. Rams 2019 third-round pick (101st overall) and 2019 fourth-round pick (133rd overall) in a draft day trade in exchange for a 2019 third-round pick (97th overall) and a 2019 fifth-round pick (162nd overall). The Patriots had traded the 101st pick to the Rams in an earlier draft day trade.
- 4/27 The Patriots acquired the L.A. Rams 2019 fifth-round draft picks (162nd overall) and (167th overall) in a draft day trade in exchange for a 2019 fourth-round draft pick (162nd overall) and a 2019 seventh-round draft pick (243rd overall). The Patriots originally acquired the 162nd overall pick in a 2019 draft day trade with Chicago and then traded to the L.A. Rams in a draft day trade before re-acquiring the pick.
- 4/27 The Patriots acquired Minnesota's 2019 fifth-round draft pick (159th overall) in a draft day trade in exchange for a 2019 fifth-round draft pick (162nd overall) and a 2019 seventh-round pick (239th overall).

- 4/27 The Patriots acquired Philadelphia's 2019 fifth-round draft pick (163rd overall) in a draft day trade in exchange for a 2019 fifth-round (167th overall) and a 2019 seventh-round draft pick (246th overall).
- 4/29 The Patriots acquired Seattle's 2020 seventh-round draft pick in exchange for TE Jacob Hollister.
- 8/13 The Patriots acquired TE Eric Saubert from Atlanta for a conditional 2020 draft pick.
- 8/29 The Patriots acquired OL Korey Cunningham from Arizona in exchange for a 2020 sixth-round draft pick.
- 8/29 The Patriots acquired OL Jermaine Eluemunor and a 2020 sixth-round draft pick from Baltimore in exchange for a 2020 fourth-round draft pick.
- 8/31 The Patriots acquired OL Russell Bodine from Buffalo in exchange for a 2020 sixth-round draft pick.
- 8/31 The Patriots acquired Denver's 2020 sixth-round draft pick in exchange for DB Duke Dawson Jr. and a 2020 seventh-round draft pick.
- 9/1 The Patriots acquired Houston's 2020 sixth-round draft pick in exchange for DB Keion Crossen.
- 9/11 The Patriots acquired the New York Jets 2021 sixthround draft pick in exchange for WR Demaryius Thomas.
- 10/23 The Patriots acquired WR Mohamed Sanu Sr. from the Atlanta Falcons in exchange for a 2020 second-round draft pick.
- 10/25 The Patriots acquired a 2020 conditional draft pick from the Dallas Cowboys in exchange for DL Michael Bennett.

It's a winwin-win-win.

Ranked #1 in Network Quality across the Nation, with more awards than any other carrier—22x in a row.





PATRIOTS IN THE PRESEASON

0				4-1	196	9				2-3	197	7				5-1
																44,47
		*														53,24
				,				\$,	28,02
		\$												u		43,779
				-												41,05
				.,000												41,34
				24				,								,.
		••••			197	0				0-4	197	Q				4-0
		*														60.13
					8/29	L	0-26	*	New Orleans	32,000						53,33!
					9/4	L	3-31	\$						aı		39,04
				3,022	9/11	L	14-16			17,832					,	42,69
				2.2	*-at Jac	kson,	Miss. \$-at S	hreve	eport, La #-at Salt Lake	e City, Utah						
					197	1				1-5						59.72
														dl		44,95
						W										45,518
					8/22	L	14-28	at	Buffalo					at		75,103
		#			8/29	L	21-31		L.A. Rams	53,271						
		Orlas		0,703	9/5	L	35-45		Atlanta	48,631						
					9/10	L	9-38	*	N.Y. Jets	28,082						66,650
					*- at Me	mphis	, Tenn.							at		41,649
					197	2				2.4						45,20
			9								8/29	L	23-30	at	Seattle	64,759
											198	1				4-0
								ut			8/10	W	34-21	at	L.A. Rams	69,006
				12,300							8/15	W	17-16	at	Tampa Bay	66,553
					9/2	L		at			8/22	W	23-30		Oakland	43,032
		••••			9/10	W	34-30		Detroit	47,684	8/30	W	19-10		Washington	44,078
					107	2				1.5.1	4000					
				-												93,25
																56,431
				20,508				at						dl		50,118
rell, Ma	ass \$-at Ne	w Bru	nswick, N.J											n	втеен вау	39,888
		••••			9/2	L	14-35		Washington	50,369	-at K	IIUAV	ille, ieili	"		
					9/7	L	21-34	at	Detroit	50,104			DDE		EACON	
					*- at Car	nton, (Ohio									
					197	1				1.2			BRE	A	KDOWN	V
											HOM	ır				60 E4 1
			,	15,15/				ut								
6				1-3				at			NEU.	TRA	L			7-21-0
			Buffalo	23,291						18,000	AFC/	AFL				. 28-59-
W			Oakland		9/8	W	27-17		Philadelphia	35,412	NFC/	NFL				88-83-0
L					*-at Spo	kane,	Wash.		•		IIIIV	,				2-2-0
				2,000	107	5				2.2						
heim,	Calif. \$-at I	Aobil	e, Ala.					••••								
7				1-3												
L	13-55	*	N.Y. Jets	16,000				at								
L	3-33							*		51,769	1970	S				. 25-28-1
W	13-10	\$	Buffalo	15,300	9/7	W	31-24			39,502	1980	s				. 18-23-0
			Washington	15,523	*- at Mi	lwauk	ee, Wisc.		•		1990	S				. 17-24-0
					197	6				3-3						
8				1-3			13-7		N.Y. Giants	30,032						
	0-19	at	New Orleans	54,400	8/6	L		*	San Diego	23,800						
L					0, 0											Z4-33-U
L	6-25	*	N.Y. Jets	14,000	8/15	L	14-16		Green Bay	30,552						
L L W	6-25 19-17		Miami	15,003		L W	28-17		Atlanta	30,619	HOM	IE O	PENER	S		. 25-33-1
L W L	6-25	\$	Miami Philadelphia		8/15						HOM	IE O	PENER	S		. 25-33-1
	11 W W W W W W W W W W W W W W W W W W	W 43-6 L 14-24 W 21-7 W 28-14 vidence \$-at Word 1	W 43-6 * L 14-24 W 21-7 \$ W 28-14 # vidence 5-at Worcester 1	W 43-6 * Denver L 14-24 Dallas Texans W 21-7 \$ Buffalo W 28-14 # Oakland vidence \$-4 Worcester #-at Amherst 1	W 43-6 * Denver 4,706 L 14-24 Dallas Texans 11,000 W 21-7 \$ Buffalo 7,500 W 28-14 # Oakland 4,000 W 28-14 # Oakland 4,000 vidence \$-4t Worcester F-at Amberst 1	W 43-6 * Denver	W 43-6 Denver 4,706 8/17 L L 14-24 Dallas Texans 11,000 8/25 L W 28-14 # Oakland 4,000 9/6 L widence \$-4* Worcester #-at Amhest	W 43-6	W 43-6 Denver 4,706 8/17 L 16-34 L 14-24 Dallas Texans 11,000 8/25 L 9-22 \$ W 21-7 \$ Buffalo 7,500 8/25 L 9-22 \$ W 28-14 # Oakland 4,000 9/6 L 0-13 % 34-81 8/-34 8/-3	W 43-6	W 43-6 Denver 4,706 8/17 L 16-34 Atlanta 24,084 L 14-24 Dallas Texans 11,000 8/25 L 9-22 S Detroit 8,212 W 21-1 S Buffalo 7,500 8/31 W 26-10 # Denver 18,375 W 28-14 # Oakland 4,000 9/6 L 0-13 % Miami 18,000 % Miami 18,	W 43-6 Denver 4,706 B/17 L 16-34 Atlanta 24,084 B/13 L 14-24 Dallas Texans 11,000 B/25 L 9-22 S Detroit 8,272 B/12	W 43.6 Deriver			## 47.06 Berryer 47.06 247 1 16-34 Atlanta 24,084 247 3 3 3 3 3 6 Green Bay 27-7 5 Buffalo 7,500 2871 W 28-14 # 0 dakland 4,000 346 L 0-13 % Miami 18,000 9/14 W 45-7 W 24-14 # 0 dakland 4,000 346 L 0-13 % Miami 18,000 9/14 W 29-10 Atlanta 4-15 W 28-10 \$ \$ \$ \$ \$ \$ \$ \$ \$

PATRIOTS IN THE PRESEASON

198	3				0-4	199	2				1-3	200	1				3-1
8/6	L	16-27*		Pittsburgh	42,816	8/8	L			Indianapolis	42,786	8/10	W	14-0		N.Y. Giants	60,292
8/14	L	15-17	at	San Francisco	50,043	8/14	L	10-20		San Diego	18,626	8/18	W	23-8	at	Carolina	71,597
8/20	L	7-13	at	L.A. Rams	40,190	8/22	L	9-42	at	Detroit	53,682	8/25	L	3-20	at	Tampa Bay	65,444
8/26	L	21-41	at	Tampa Bay	52,108	8/29	W	24-10	at	Green Bay	47,152	8/30	W	33-13		Washington	60,292
*-at Kno	oxville,	Tenn.				199	3				1-3	200	2				3-1
198	4				2-2	8/7	L	7-13	at	San Diego	46,286	8/10	L	19-22	at	N.Y. Giants	76,359
8/3	L	20-48		N.Y. Giants	34,751	8/14	L	9-12	*	Cleveland	33,021	8/17	W	16-15		Philadelphia	68,436
8/11	L	13-23	at	Buffalo	19,578	8/20	W	21-17		Green Bay	24,909	8/23	W	23-3		Carolina	68,436
8/17	W	31-27	at	Washington	35,932	8/27	L	20-27		Kansas City	46,501	8/29	W	28-14	at	Washington	70,118
8/24	W	36-7		Kansas City	22,721	*-at Toro							3				4-0
198			••••		1-3	199			••••		3-1	8/7	W	26-6		N.Y. Giants	68,436
8/10	L	20-32		New Orleans	27,014	8/5	W	24-6		New Orleans	37,800	8/16	W	20-13	at	Washington	68,980
8/17	W	31-13	at	Kansas City	35,162	8/13	W		at	L.A. Rams	24,847	8/22	W		at	Philadelphia	66,279
8/23	L			Washington	50,538	8/18	W	27-17		Washington	45,394	8/27	W	38-23		Chicago	68,436
8/31	L			L.A. Rams	39,911	8/26	L			Green Bay	57,722				••••	•••••	
									••••			8/13	W	24-6		Philadelphia	68,756
8/2	W		St.	Louis Cardinals		8/4	L	17-30		Detroit	52,634	8/21	L	3-31		Cincinnati	50,287
8/10	W	18-7		Washington	37,335	8/12	W	21-14		Minnesota	56,241	8/28	L	17-20	at	Carolina	72,829
8/16	W			New Orleans	54,364	8/17	L	7-31		Philadelphia	53,072	9/2	L	0-31		Jacksonville	68,756
8/22	L	10-24		L.A. Raiders	44,352	8/25	L	24-32		Oakland	51,709					C::	
8/30	W	16-9	at	Green Bay	50,642						3-1	8/12	W		at	Cincinnati	55,544
*-at Car					2.2	8/2 8/12	L W	7-24 31-7		Green Bay Dallas	57,918	8/18 8/26	L W	27-37 27-3	2+	New Orleans	68,756
8/16	/	17-19	••••	N.Y. Giants	50,014	8/18	W	37-10	dl	Philadelphia	57,874 55,606	9/1	VV L	3-27	dl	Green Bay N.Y. Giants	69,501 68,756
8/23	-	13-19		Philadelphia	38,734	8/23	W	27-19		Washington	48,242			3-21			
8/29	W		at	Minnesota	49,339					wasiiiigtoii		8/11	L			Atlanta	69,283
9/4	W		*	Atlanta	52,508	7/31	L	3-7		Green Bay	60,778	8/19	W	30-3	uı	Arizona	68,756
*- at Ja	•••			Additu	32,300	8/8	W	16-10	ut	Dallas	60,292	8/26	W	41-0		Washington	68,756
					1-3	8/17	W	31-21		Denver	55,354	8/31	Ľ		at	N.Y. Giants	76,428
8/6	L	30-34		Atlanta	32,949	8/21	W		at	Philadelphia	40,000						
8/13	L	14-27	*	Houston Oilers						· ········	,	8/10	L	10-13		Tampa Bay	65,130
8/20	W		at	Philadelphia	41,502	8/2	L	13-14	at	San Francisco	46,374	8/17	L	24-27		Tennessee	68,756
8/26	L	21-27		Cincinnati	30,941	8/9	L	0-28		Minnesota	54,111	8/24	W	24-7	at	Carolina	72,882
-at Me	mphis,	Tenn.				8/17	W	21-3		Dallas	106,424	8/30	W	27-20		N.Y. Giants	68,756
1989	9				2-2	8/22	W	20-17	at	Washington	63,781	200	8				0-4
8/12	L	17-20		N.Y. Giants	32,398	8/29	W	24-7		Philadelphia	59,001	8/7	L	15-16		Baltimore	68,756
8/19	W	17-12*		Seattle	48,746	*-at Mex	rico City	,				8/17	L	10-27	at	Tampa Bay	63,365
8/26	W	23-7	at	Atlanta	21,118	199	9				1-3	8/22	L	17-27		Philadelphia	68,756
9/1	L	0-16		Green Bay	26,549	8/13	L	14-20		Washington	53,440	8/28	L	14-19	at	N.Y. Giants	76,798
*-at St.	Louis					8/21	W	34-14		Dallas	50,816	200	9				3-1
199	0		••••		0-4	8/28	L	14-45	at	Tampa Bay	64,092	8/13	W	27-25	at	Philadelphia	69,144
8/9	L	14-30*		Pittsburgh	26,869	9/2	L	20-23	at	Carolina	52,976	8/20	L	6-7		Cincinnati	68,756
8/18	L	10-44\$		Tampa Bay	51,066	200					3-2	8/28	W	27-24	at	Washington	69,384
8/24	L ot	10-13		Cincinnati	23,768	7/31	W	20-0*		San Francisco	22,840	9/3	W	38-27		N.Y. Giants	68,756
8/31	L	14-45		Atlanta	24,106	8/4	W	13-10	at	Detroit	48,929				••••		2-2
		\$-at Jackson				8/11	L		at	Washington	67,511	8/12	W	27-24		New Orleans	68,756
						8/20	L	21-31		Tampa Bay	60,292	8/19	W		at	Atlanta	66,783
8/3	L	7-28	at	Green Bay	52,852	8/24	W	29-21		Carolina	60,292	8/26	L	35-36		St. Louis	68,756
8/10	L	6-27		Washington	16,757	*-at Can	ton, Oh	iio				9/2	L	17-20	at	N.Y. Giants	72,146
8/17	L	0-46	at	Phoenix Cardinal													
8/24	W	24-3		N.Y. Giants	21.147												

DATRINTS IN THE DRESEASON

	PATKIUTO IN THE PRESEASUN																
201	1				2-2	201	4	•••••			2-2	201	7				1-3
8/11	W	47-12		Jacksonville	68,756	8/7	L	6-23	at	Washington	67,327	8/10	L	24-31		Jacksonville	65,878
8/18	W	31-14	at	Tampa Bay	49,313	8/15	W	42-35		Philadelphia	68,756	8/19	L	23-27	at	Houston	71,504
8/27	L			Detroit	58,665	8/22	W	30-7		Carolina	68,756	8/25	W			Detroit	53,621
9/1	L	17-18		N.Y. Giants	68,756	8/28	Ĺ		at	N.Y. Giants	74,658	8/31	L	38-40	u.	N.Y. Giants	65,878
201		17-10				201				N.I. Oldins		201				N.I. Oldinis	
8/9	Z W	7-6	••••	New Orleans	68,756	8/13	J L	11-22	•••••	Green Bay	66,829	8/9	W	26-17	••••	Washington	65,878
8/20	Ľ	17-27			68,756	8/22	W			,		8/16	W	37-20			
				Philadelphia						New Orleans	73,004					Philadelphia	71,504
8/24	L			Tampa Bay	47,440	8/28	W	17-16	at	Carolina	71,801	8/24	L			Carolina	73,880
8/29	L	3-6		N.Y. Giants	75,530	9/3	L	9-12		N.Y. Giants	66,829	8/30	W	17-12	at	N.Y. Giants	74,220
201						201				•••••							
8/9	W	31-22	at	Philadelphia	69,144	8/11	W	34-22		New Orleans	66,829						
8/16	W	25-21		Tampa Bay	68,756	8/18	W	23-22		Chicago	66,809						
8/22	L	9-40	at	Detroit	60,921	8/26	W	19-17	at	Carolina	73,816						
8/29	W	28-20		N.Y. Giants	68,756	9/1	L	9-17	at	N.Y. Giants	73,808						
					PI	RESE	AS	SON	SE	RIES R	ECOR	RDS					
Tear	n				GP		W				Т	PCT		PF		PA	
		./St.L. (Car	dinals	3		2				0	.667		51		65	
Atlar	nta F	alcons			12		6		6	6	0	.500		287	,	282	
Balti	mor	e Rave	ns		1		0			1	0	.000		15	i	16	
Buffa	alo E	Bills			13		6				0	.462		191		201	
		Panthe	ers		10		7			-	0	.700		216		147	
	-	Bears			3		3		(0	1.000		88		62	
		ti Beng	•		6		2				0	.333		84		104	
		d Brow			3 5		1 4				0 0	.333 .800		57 123		52 70	
		owboys Broncos			8		3		ŗ		0	.375		193		176	
Detro			5		9		3		(0	.333		152		270	
		ay Pack	cers		14		7				0	.500		249		223	
		Texans			1		0				0	.000		23		27	
India	nap	olis/Ba	lt. (Colts	2		0		2	2	0	.000		17	,	67	
Jack	son	ville Ja	gua	rs	3		1		2	2	0	.333		71		74	
		efs/Dall			6		3				0	.500		132		112	
		ouis Ra		;	9		4		į		0	.444		190		178	
		olphins			2		1				0	.500		19		30	
		ta Vikir	_	_	5		3			=	0	.600		105		96	
N.Y.		eans Sa	JINE	S	12 28		10		18		0 0	.667 .357		261 482		239 520	
		rts /Titans			12		2		10		0	.337		132		298	
		/L.A. Ra		rs	12		5		(1	.434		269		246	
		ohia Ea			23		13		10		0	.565		499		448	
		h Stee	_		5		1		4	1	0	.200		66	,	122	
L.A./	San	Diego	Cha	argers	7		2		į	5	0	.286		118		178	
San I	Fran	icisco 4	19e	rs	4		1				0	.250		55	i	51	
	eattle Seahawks				2		1				0	.500		40		42	
		ay Buc			11		3		8		0	.273		190		302	
				on Oilers	6		0		6		0	.000		81		160	
	_	ton Re	dsk	ins	22 259		14 116		142		0 1	.636		507		432	
TOT	4L5				259		110		144	4	1	.450		4,963	•	5,290	

ALL-TIME SERIES STANDINGS

ALL-TIME RECORD VS. OPPONENTS

OVERALL RECORD (REG. SEASON AND PLAYOFFS)

								FIRST	LAST	PLAYO		FS
Team	GP	W	L	T	PCT	PF	PA	MEETING	MEETING	GP	W	L
Ariz./Phx./St. L. Cardinals	14	7	7	0	.500	279	263	1970	2016	-	-	-
Atlanta Falcons	15	9	6	0	.600	306	335	1972	2017	1	1	0
Baltimore Ravens	13	10	3	0	.769	353	282	1996	2016	4	2	2
Buffalo Bills	118	74	43	1	.631	2,634	2,145	1960	2018	1	1	0
Carolina Panthers	7	3	4	0	.429	174	149	1995	2017	1	1	0
Chicago Bears	14	10	4	0	.714	336	250	1973	2018	1	0	1
Cincinnati Bengals	25	16	9	0	.640	524	518	1968	2016	-	-	-
Cleveland Browns	24	11	13	0	.458	425	448	1971	2016	1	0	1
Dallas Cowboys	12	5	7	0	.417	246	240	1971	2015	-	-	-
Denver Broncos	53	23	30	0	.434	1,173	1,198	1960	2017	5	1	4
Detroit Lions	12	7	5	0	.583	249	249	1971	2018	-	-	-
Green Bay Packers	12	6	6	0	.500	252	293	1973	2018	1	0	1
Houston Texans	11	10	1	0	.909	358	209	2003	2018	2	2	0
Indianapolis/Balt. Colts	81	52	29	0	.642	2,039	1,537	1970	2018	5	4	1
Jacksonville Jaguars	13	11	2	0	.846	347	224	1996	2018	5	4	1
K.C. Chiefs/Dallas Texan		16	18	3	.473	801	929	1960	2018	2	2	0
L.A. Chargers/San Diego	42	25	15	2	.619	1,000	859	1960	2018	4	3	1
L.A./St. Louis Rams	14	9	5	0	.643	307	235	1974	2018	2	2	0
Miami Dolphins	107	52	55	0	.486	2,329	2,284	1966	2018	3	2	1
Minnesota Vikings	13	9	4	0	.692	284	254	1970	2018	-	-	-
New Orleans Saints	14	10	4	0	.714	336	299	1972	2017	-	-	-
N.Y. Giants	12	6	6	0	.500	220	231	1970	2015	2	0	2
N.Y. Jets/Titans	120	65	54	1	.546	2,778	2,467	1960	2018	3	2	1
Oakland/L.A. Raiders	35	19	15	1	.557	797	825	1960	2017	3	2	1
Philadelphia Eagles	14	6	8	0	.429	326	345	1973	2017	2	1	1
Pittsburgh Steelers	32	16	16	0	.500	719	692	1972	2018	5	4	1
San Francisco 49ers	13	5	8	0	.385	262	322	1971	2016	-	-	-
Seattle Seahawks	18	9	9	0	.500	373	350	1977	2016	1	1	0
Tampa Bay Buccaneers	9	7	2	0	.778	201	107	1976	2017	-	-	-
Tenn. Titans/Houston Oile		25	17	1	.593	1,069	871	1960	2018	3	2	1
Washington Redskins	10	4	6	0	.400	232	205	1972	2015	-	-	-
Totals	957	537	411	9	.566	21,729	19,615	1960		57	37	20

2019 opponents in BOLD

PATRIOTS IN PRIMETIME

The Patriots have played in 126 prime-time games (beginning after 7 p.m. ET) and have compiled a 76-50 record in those games.

MON	IDA'	Y NIG	HT	(25-25)	SUN	DAY	NIG	HT	(30-19)	THU	RSD	AY N	IGH	IT (11-4)
ESPN (13-4)			NBC (1	8-10)			NBC (2	2-1)			
Date	W/L	Score		Opponent .	Date	W/L	Score		Opponent	Date	W/L	Score		Opponent
10/30/06	W	31-7	at	Minnesota	09/24/06	L	7-17		Denver	11/22/12	W	49-19	at	N.Y. Jets
10/01/07	W	34-13	at	Cincinnati	11/05/06	L	20-27		Indianapolis	09/10/15	W	28-21		Pittsburgh
12/03/07	W	27-24	at	Baltimore	09/16/07	W	38-14		San Diego	09/07/17	L	27-42		Kansas City
10/20/08	W	41-7		Denver	11/18/07	W	56-10	at	Buffalo	ABC (3	3-1)			
09/14/09	W	25-24		Buffalo	11/25/07	W	31-28		Philadelphia	•	•	C		0
11/30/09	L	17-38	at	New Orleans	10/12/08	L	10-30	at	San Diego	Date	W/L	Score		Opponent Minusi
10/04/10	W	41-14	at	Miami	11/02/08	L	15-18	at	Indianapolis	11/29/79	L	24-39	at	Miami
12/06/10	W	45-3		N.Y. Jets	11/15/09	L	34-35	at	Indianapolis	09/11/86	W	20-6	at	N.Y. Jets
09/12/11	W	38-24	at	Miami	11/14/10	W	39-26	at	Pittsburgh	09/09/04	W	27-24		Indianapolis
11/21/11	W	34-3		Kansas City	12/19/10	W	31-27		Green Bay	09/08/05	W	30-20		0akland
12/10/12	W	42-14		Houston	11/13/11	W	37-16	at	N.Y. Jets	NFL NI	ETW	ORK/CE	3S (5	5-1)
11/18/13	L	20-24	at	Carolina	09/23/12	L	30-31	at	Baltimore	Date	W/L	Score		Opponent (
09/29/14	L	14-41	at	Kansas City	12/16/12	L	34-41		San Francisco	11/13/08	Lot	31-34		N.Y. Jets
11/23/15	W	20-13		Buffalo	09/29/13	W	30-23	at	Atlanta	09/12/13	W	13-10		N.Y. Jets
12/12/16	W	30-23		Baltimore	11/24/13	W ot	34-31		Denver	10/16/14	W	27-25		N.Y. Jets
12/11/17	L	20-27	at	Miami	10/05/14	W	43-17		Cincinnati	10/10/14	W	36-7		Miami
10/29/18	W	25-6	at	Buffalo	11/16/14	W	42-20	at	Indianapolis		W	27-0		
ABC (1	2-21)			12/07/14	W	23-14	at	San Diego	09/22/16	W	27-0 19-14	-4	Houston
Date	W/L	Score		0	10/18/15	W	34-27	at	Indianapolis	10/05/17			at	Tampa Bay
	,-			Opponent Delaiment	11/29/15	L ot	24-30	at	Denver	NFL NI	ETW	ORK/FC	X (1	-0)
11/06/72	L	17-24 7-20		Baltimore Miami	12/13/15	W	27-6	at	Houston	Date	W/L	Score		Opponent (
12/01/75	W	7-20 41-7	at	N.Y. Jets	09/11/16	W	23-21	at	Arizona	10/04/18	W	38-24		Indianapolis
10/18/76			-4		11/13/16	L	24-31		Seattle	TNT (O		00 2 .		maranapons
09/26/77	Lot	27-30 27-34	at	Cleveland	10/22/17	W	23-7		Atlanta	•	•			
09/18/78	L			Baltimore	11/12/17	W	41-16	at	Denver	Date	W/L	Score		Opponent
12/18/78		3-23	at	Miami	09/23/18	L	10-26	at	Detroit	10/18/90	L	10-17	at	Miami
09/03/79	Lot	13-16 14-27		Pittsburgh	10/14/18	W	43-40		Kansas City	CATI		NAV N		III /o. 4\
10/01/79 09/29/80	L W	23-14	at	Green Bay	11/04/18	W	31-17		Green Bay	SAI	UKL	JAY N	G	HT (2-1)
11/10/80	L VV	34-38	at	Denver Houston	ESPN (9-6)				ESPN ((1_1)			
12/08/80	L ot	34-36 13-16	at	Miami	Date	W/Ĺ	Score		Opponent	-				
09/21/81	L	35-21	dl	Dallas	11/08/87	L	10-17	at	N.Y. Giants	Date	W/L	Score		Opponent
					11/20/88	W	6-3	at	Miami	12/23/95	L	7-10	at	Indianapolis
12/16/85 12/22/86	L W	27-30 34-27	at at	Miami Miami	12/10/89	L	10-31	at	Miami	12/20/03	W	21-16	at	N.Y. Jets
09/21/87	L VV	24-43	at	N.Y. Jets	11/10/91	L	20-30	at	Miami	NFL NI	ETW	ORK (1-	0)	
	W	24-43		Miami	11/27/94	W	12-10	at	Indianapolis	Date	W/L	Score	•	Onnonont
12/28/87 10/23/95	W	27-14	at	Buffalo	12/01/96	W	45-7	at	San Diego	12/29/07	W	38-35	-4	Opponent
10/23/95	L VV	13-34	at	Denver	09/13/98	W	29-6		Indianapolis	12/29/07	W	38-35	at	N.Y. Giants
10/00/37	Ĺ	10-28	αι	Green Bay	09/26/99	W	16-14		N.Y. Giants		ÐΕ	IME-	TIN	NF.
12/22/97	W	14-12	at	Miami	12/05/99	W	13-6		Dallas	РΙΔ				ES (8-1)
09/07/98	L	21-27	at	Denver	11/18/01	L	17-24		St. Louis				W	-0 (0 1/
10/19/98	Ĺ	14-24	αι		11/17/02	L	20-27	at	Oakland	All eight g	james į	played on	Saturo	days
11/23/98	W	26-23		N.Y. Jets Miami	12/22/02	L	17-30		N.Y. Jets	CBS (7	'-1)			
11/15/99	L	17-24		N.Y. Jets	11/16/03	W	12-0		Dallas	•	•	C		0
	Ĺ	19-20	at		11/14/04	W	29-6		Buffalo	Date	W/L	Score		Opponent
09/11/00 12/04/00	W	19-20 30-24	at	N.Y. Jets Kansas City	10/30/05	W	21-16		Buffalo	01/19/02	W ot	16-13		0akland
09/09/02	W	30-24		Pittsburgh		21				01/10/04	W	17-14		Tennessee
12/16/02	L VV	7-24	at	Tennessee	TNT (2	•				01/14/06	L	13-27	at	Denver
11/03/03	W	7-24 30-26	at	Denver	Date	W/L	Score		Opponent 1 4 1	01/12/08	W	31-20		Jacksonville
11/22/04	W	27-19	at	Kansas City	10/04/92	L	21-30	at	N.Y. Jets	01/14/12	W	45-10		Denver
12/20/04	L	28-29	at	Miami	09/26/93	L	7-45	at	N.Y. Jets	01/11/14	W	43-22		Indianapolis
11/07/05	L	21-40	αl	Indianapolis	10/08/95	L	3-37		Denver	01/14/17	W	34-16		Houston
12/26/05	W	31-21	at	N.Y. Jets	10/27/96	W	28-25		Buffalo	01/13/18	W	35-14		Tennessee
12/20/03	VV	31-21	αl	N.1. JEIS	09/14/97	W ot	27-24		N.Y. Jets	ABC (1	-0)			
					ABC (1	-0)				Date	W/L	Score		Opponent (
					Date	W/L	Score		Opponent	01/07/06	W	28-3		Jacksonville
					vule	W/L	Score		opponent					

09/24/78 W 21-14 at Oakland

ARIZONA CARDINALS

Patriots 7, Cardinals 7

11/08/70	L	0-31	Α
11/02/75	L	17-24	Α
09/10/78	W	16-6	Α
11/29/81	L	20-27	Н
12/02/84	L	10-33	Н
11/25/90	L	14-34	Α
09/29/91	L	10-24	Α
10/10/93	W	23-21	Α
09/15/96	W	31-0	Н
10/31/99	W	27-3	Α
09/19/04	W	23-12	Α
12/21/08	W	47-7	Н
09/16/12	L	18-20	Н
09/11/16	W	23-21	Α

Note: Franchise located in St. Louis from 1960-87, Named Phoenix Cardinals from 1988-94

ATLANTA FALCONS

Patriots 9, Falcons 6

09/24/72	W	21-20		Н						
12/04/77	W	16-10		Α						
09/14/80	L	21-37		Н						
10/30/83	L	13-24		Α						
11/02/86	W	25-17		Н						
10/15/89	L	15-16		Α						
11/29/92	L	0-34		Α						
10/01/95	L	17-30		Α						
11/08/98	L	10-41		Н						
11/04/01	W	24-10		Α						
10/09/05	W	31-28		Α						
09/27/09	W	26-10		Н						
09/29/13	W	30-23		Α						
02/05/17*	W	34-28	OT	Ν						
10/22/17	W	23-7		Н						
* = Super Bowl LI										

BALTIMORE RAVENS

Patriots 10, Ravens 3

BUFFALO BILLS

Н

Α

Н Н

Н

Н Α Н

Α

Н

Н

Н

Н Н Α Н

Н

Н

Α

Н

Н Α

Н Н

Н Н

Н

Α Н Н Α

Н Α

Н

Α Н Н

Α

Н Α

Α

Н

Н

33-24

10-27

W

11/19/89

10/28/90

Patriots	74,	Bills 43 (1 Ti
09/23/60	L	0-13
12/04/60	L	14-38
09/23/61	W	23-21
10/22/61	W	52-21
11/03/62	T	28-28
11/23/62	W	21-10
10/26/63	L	21-28
12/01/63 12/28/63*	W	17-7 26-8
11/15/64	W	36-28
12/20/64	Ľ	14-24
09/11/65	L	7-24
11/07/65	L	7-23
10/08/66	W	20-10
12/04/66	W	14-3
09/24/67	W	23-0
12/09/67	L	16-44
09/08/68	W	16-7 23-6
10/20/68 10/11/69	W L	16-23
11/23/69	W	35-21
11/01/70	ï	10-45
11/29/70	W	14-10
11/14/71	W	38-33
11/28/71	L	20-27
10/08/72	L	14-38
11/19/72	L	24-27
09/16/73	L	13-31
12/09/73 10/20/74	L	13-37 28-30
11/03/74	L	28-30 28-29
11/23/75	Ĺ	31-45
12/14/75	Ĺ	14-34
10/24/76	W	26-22
11/07/76	W	20-10
11/06/77	L	14-24
11/20/77	W	20-7
11/05/78	W	14-10
12/10/78	W	26-24
11/04/79 11/25/79	W	26-6 13-16 OT
10/26/80	Ĺ	13-31
12/14/80	W	24-2
11/22/81	Ĺ	17-20
12/13/81	L	10-19
01/02/83	W	30-19
10/23/83	W	31-0
11/06/83	W	21-7
09/02/84	W	21-17
11/11/84	W	38-10 17-14
09/22/85 10/13/85	W	14-3
10/13/83	W	23-3
11/23/86	W	22-19
10/11/87	W	14-7
12/20/87	W	13-7
09/18/88	L	14-16
10/23/88	L	20-23
10/01/89	L	10-31

1/18/90	L	0-14		Α
1/03/91	Ĺ	17-22		A
1/24/91	W	16-13		Н
9/27/92	Ľ	7-41		H
1/01/92	Ĺ	7-16		Α
9/05/93	Ĺ	14-38		Α
1/07/93	Ĺ	10-13	OT	Н
9/11/94	Ĺ	35-38	٠.	Н
2/18/94	W	41-17		Α
0/23/95	W	27-14		Н
1/26/95	W	35-25		Α
9/08/96	Ĺ	10-17		Α
0/27/96	W	28-25		Н
0/12/97	W	33-6		Н
1/09/97	W	31-10		Α
1/15/98	L	10-13		Α
1/29/98	W	25-21		Н
1/28/99	L	7-17		Α
2/26/99	L	10-13	OT	Н
1/05/00	L	13-16	OT	Н
2/17/00	W	13-10	OT	Α
1/11/01	W	21-11		Н
2/16/01	W	12-9	OT	Α
1/03/02	W	38-7		Α
2/08/02	W	27-17		Н
09/07/03	L	0-31		Α
2/27/03	W	31-0		Н
0/03/04 1/14/04	W	31-17 29-6		A H
0/30/05	W	21-16		Н
2/11/05	W	35-7		Α
9/10/06	W	19-17		Н
0/22/06	W	28-6		Α
9/23/07	W	38-7		Ĥ
1/18/07	W	56-10		Α
1/09/08	W	20-10		Н
2/28/08	W	13-0		Α
9/14/09	W	25-24		Н
2/20/09	W	17-10		Α
9/26/10	W	38-30		Н
2/26/10	W	34-3		Α
9/25/11	L	31-34		Α
01/01/12	W	49-21		Н
09/30/12	W	52-28		Α
1/11/12	W	37-31		Н
09/08/13	W	23-21		Α
2/29/13	W	34-20		Н
0/12/14	W	37-22 9-17		A H
2/28/14)9/20/15	W	40-32		А
1/23/15	W	40-32 20-13		Н
0/02/16	L	0-16		Н
0/02/16	W	41-25		А
2/03/17	W	23-3		A
2/24/17	W	37-16		Н
0/29/18	W	25-6		Α
2/23/18	W	24-12		Н
= Playoffs				

CAROLINA PANTHERS

Panthers 4, Patriots 3

10/29/95	L	17-20	OT	Н
01/06/02	W	38-6		Α

02/01/04*	W	32-29	N		
09/18/05	L	17-27	Α		
12/13/09	W	20-10	Н		
11/18/13	L	20-24	Α		
10/01/17	L	30-33	Н		
* = Super Bowl XXXVIII					

CHICAGO BEARS

Patriots 10, Bears 4

10/21/73	W	13-10	Α
10/14/79	W	27-7	Α
12/05/82	L	13-26	Α
09/15/85	L	7-20	Α
01/26/86*	L	10-46	N
10/30/88	W	30-7	Н
12/24/94	W	13-3	Α
09/21/97	W	31-3	Н
12/10/00	L	17-24	Α
11/10/02	W	33-30	Α
11/26/06	W	17-13	Н
12/12/10	W	36-7	Α
10/26/14	W	51-23	Н
10/21/18	W	38-31	Α

Note: The game on Nov. 10, 2002 was played in Champaign, III.

* = Super Bowl XX

CINCINNATI BENGALS

Patriots 16, Bengals 9

		_	
12/01/68	W	33-14	Н
11/16/69	W	25-14	Α
12/20/70	L	7-45	Α
09/17/72	L	7-31	Н
10/12/75	L	10-27	Α
10/15/78	W	10-3	Α
09/16/79	W	20-14	Α
10/14/84	W	20-14	Н
12/22/85	W	34-23	Н
12/07/86	L	7-31	Н
10/16/88	W	27-21	Н
09/23/90	L	7-41	Α
12/22/91	L	7-29	Α
12/20/92	L	10-20	Α
12/12/93	W	7-2	Н
09/18/94	W	31-28	Α
11/19/00	W	16-13	Н
09/09/01	L	17-23	Α
12/12/04	W	35-28	Н
10/01/06	W	38-13	Α
10/01/07	W	34-13	Α
09/12/10	W	38-24	Н
10/06/13	L	6-13	Α
10/05/14	W	43-17	Н
10/16/16	W	35-17	Н

CLEVELAND BROWNS

Browns 13, Patriots 11

11/21/71	L	7-27		Α
11/10/74	L	14-21		Н
09/26/77	L	27-30	OT	Α
09/07/80	W	34-17		Н
11/21/82	- 1	7-10		Δ

11/20/83	L	0-30	Н
10/07/84	W	17-16	Α
10/06/85	L	20-24	Α
10/04/87	L	10-20	Н
09/08/91	L	0-20	Н
10/25/92	L	17-19	Н
12/19/93	W	20-17	Α
11/06/94	L	6-13	Α
01/01/95*	L	13-20	Α
09/03/95	W	17-14	Н
10/03/99	W	19-7	Α
11/12/00	L	11-19	Α
12/09/01	W	27-16	Н
10/26/03	W	9-3	Н
12/05/04	W	42-15	Α
10/07/07	W	34-17	Н
11/07/10	L	14-34	Α
12/08/13	W	27-26	Н
10/09/16	W	33-13	Α
* = Playoffs			

DALLAS COWBOYS

Cowboys 7, Patriots 5

	-					
10/24/71	L	21-44		Α		
11/16/75	L	31-34		Н		
12/03/78	L	10-17		Α		
09/21/81	L	21-35		Н		
11/22/84**	L	17-20		Α		
11/15/87	L	17-23	OT	Н		
12/15/96	L	6-12		Α		
12/05/99	W	13-6		Н		
11/16/03	W	12-0		Н		
10/14/07	W	48-27		Α		
10/16/11	W	20-16		Н		
10/11/15	W	30-6		Α		
** = Thankso	** = Thanksqiving					

DENVER BRONCOS

Rroncos 30 Patriots 23

Н Α Н Α Н Α Α

Н Α Н Н Α Α Н

Н

Н Н Α

Bron	cos 30,	Patric	ts 23
09/09/60	L	10-13	
10/23/60	L	24-31	
09/16/61	W	45-17	
12/03/61	W	28-24	
09/21/62	W	41-16	
11/11/62	W	33-29	
09/29/63	L	10-14	
10/18/63	W	40-21	
10/04/64	W	39-10	
11/20/64	W	12-7	
09/24/65	L	10-27	
12/12/65	W	28-20	
09/18/66	W	24-10	
11/06/66	L	10-17	
09/03/67	L	21-26	
09/29/68	W	20-17	
11/03/68	L	14-35	
09/14/69	L	7-35	
12/17/72	L	21-45	
11/28/76	W	38-14	
11/11/79	L	10-45	
09/29/80	W	23-14	
11/04/84	L	19-26	
09/28/86	L	20-27	

01/04/87* 12/06/87 12/07/88 10/27/91 12/01/91 10/08/95 11/17/96 10/06/97 09/07/98 10/24/99 10/01/00 10/28/01 10/27/02 11/03/03 10/16/05 01/14/06* 09/24/06 10/20/08 10/11/09 12/18/11 01/14/12* 10/07/12 11/24/13 01/19/14* 11/02/14 11/02/14 11/12/16* 11/12/17 * = Playoffs	L	17-22 20-31 10-21 6-9 3-20 3-37 8-34 21-27 24-23 28-19 20-31 16-24 30-26 20-28 13-27 7-17 41-7 17-20 41-23 45-10 31-21 34-31 16-26 43-21 24-30 18-20 16-3 41-16	ОТ ОТ	A A A H A A H A A A H A A A H H A A A A
---	---	--	----------	---

DETROIT LIONS

Patriots 7, Lions 5

09/26/71	L	7-34		Н
10/10/76	L	10-30		Α
10/07/79	W	24-17		Н
12/08/85	W	23-6		Н
09/12/93	L	16-19	OT	Н
09/25/94	W	23-17		Α
11/23/00	L	9-34		Α
11/28/02**	W	20-12		Α
12/03/06	W	28-21		Н
11/25/10**	W	45-24		Α
11/23/14	W	34-9		Н
09/23/18	L	10-26		Α
** = Thanksg	jiving			

GREEN BAY PACKERS

Patriots 6, Packers 6				
11/18/73	W	33-24	Н	
10/01/79	L	14-27	Α	
09/08/85	W	26-20	Н	
10/09/88	L	3-45	Α	
10/02/94	W	17-16	Н	
01/26/97*	L	21-35	N	
10/27/97	L	10-28	Н	
10/13/02	L	10-28	Н	
11/19/06	W	35-0	Α	
12/19/10	W	31-27	Н	
11/30/14	L	21-26	Α	
11/04/18	W	31-17	Н	
Note: 1988	game v	was played in		

Milwaukee * = Super Bowl XXXI

HOUSTON TEXANS

Patriots 10, Texans 1

11/23/03	W	23-20	OT	Α
12/17/06	W	40-7		Н
01/03/10	L	27-34		Α
12/10/12	W	42-14		Н
01/13/13*	W	41-28		Н
12/01/13	W	34-31		Α
12/13/15	W	27-6		Α
09/22/16	W	27-0		Н
01/14/17*	W	34-16		Н
09/24/17	W	36-33		Н
09/09/18	W	27-20		Н
* = Playoffs				

INDIANAPOLIS COLTS

Patriots 52, Colts 29

Patriots 52, Colts 29					
10/04/70	L	6-14		Н	
10/25/70	L	3-27		Α	
10/03/71	L	3-23		Н	
12/19/71	W	21-17		Α	
11/06/72	L	17-24		Н	
11/26/72	L	0-31		Α	
10/07/73	W	24-16		Н	
12/16/73	L	13-18		Α	
10/06/74	W	42-3		Н	
11/24/74	W	27-17		Α	
10/19/75	W	21-10		Н	
12/21/75	L	21-34		Α	
09/12/76	L	13-27		Н	
11/14/76	W	21-14		Α	
10/23/77	W	17-3		Н	
12/18/77	L	24-30		Α	
09/18/78	L	27-34		Н	
11/26/78	W	35-14		Α	
10/10/79	L	26-31		Α	
11/18/79	W	50-21		Н	
10/19/80	W	37-21		Α	
11/23/80	W	47-21		Н	
09/06/81	L	28-29		Н	
12/20/81	L	21-23		Α	
09/12/82	W	24-13		Α	
09/04/83	L	23-29	OT	Н	
10/09/83	L	7-12		Α	
11/18/84	W	50-17		Α	
12/16/84	W	16-10		Н	
11/10/85	W	34-15		Н	
12/01/85	W	38-31		Α	
09/07/86	W	33-3		Н	
11/09/86	W	30-21		Α	
10/25/87	L	16-30		Α	
11/22/87	W	24-0		Н	
10/02/88	W	21-17	ОТ.	Н	
10/29/89	W	23-20	OT	Α	
11/27/88	L	21-24		Α	
12/03/89	W	22-16		Н	
09/16/90 11/11/90	W	16-14 10-13		A H	
09/01/91	W	10-13		A	
12/08/91	W	23-17	ОТ	H	
12/08/91	VV	23-17	OT	Н	

12/26/93	W	38-0	Н		
11/27/94	W	12-10	Α		
12/11/94	W	28-13	Н		
11/19/95	L	10-24	Н		
12/23/95	L	7-10	Α		
10/20/96	W	27-9	Α		
11/24/96	W	27-13	Н		
09/07/97	W	31-6	Α		
11/30/97	W	20-17	Н		
09/13/98	W	29-6	Н		
11/01/98	W	21-16	Α		
09/19/99	W	31-28	Н		
12/12/99	L	15-20	Α		
10/08/00	W	24-16	Н		
10/22/00	L	23-30	Α		
09/30/01	W	44-13	Н		
10/21/01	W	38-17	Α		
11/30/03	W	38-34	Α		
01/18/04*	W	24-14	Н		
09/09/04	W	27-24	Н		
01/16/05*	W	20-3	Н		
11/07/05	L	21-40	Н		
11/05/06	L	20-27	Н		
01/21/07*	L	34-38	Α		
11/04/07	W	24-20	Α		
11/02/08	L	15-18	Α		
11/15/09	L	34-35	Α		
11/21/10	W	31-28	Н		
12/04/11	W	31-24	Н		
11/18/12	W	59-24	Н		
01/11/14*	W	43-22	Н		
11/16/14	W	42-20	Α		
01/18/15*	W	45-7	Н		
10/18/15	W	34-27	Α		
10/04/18	W	38-24	Н		
Note: Franchise located in Baltimore					

Note: Franchise located in Baltimore from 1947-83

JACKSONVILLE JAGUARS

Patriots 11, Jaguars 2

09/22/96	W	28-25	OT	Н
01/12/97*	W	20-6		Н
12/07/97	W	26-20		Α
01/03/99*	L	10-25		Α
12/14/03	W	27-13		Н
01/07/06*	W	28-3		Н
12/24/06	W	24-21		Α
01/12/08*	W	31-20		Н
12/27/09	W	35-7		Н
12/23/12	W	23-16		Α
09/27/15	W	51-17		Н
01/21/18*	W	24-20		Н
09/16/18	L	20-31		Α
* = Playoffs				

KANSAS CITY CHIEFS

Chiefs 18, Patriots 16 (3 Ties)

11/18/60	W	42-14	Н
12/11/60	L	0-34	Α
10/29/61	W	18-17	Α
11/03/61	W	28-21	Н
09/08/62	L	28-42	Α

10/12/62	L	7-27		Н
11/17/63	T	24-24		Н
12/14/63	L	3-35		Α
10/23/64	W	24-7		Н
12/06/64	W	31-24		Α
10/03/65	L	17-27		Α
11/21/65	T	10-10		Н
09/25/66	L	24-43		Н
11/20/66	T	27-27		Α
11/12/67	L	10-33		Н
11/17/68	L	17-31		Α
09/21/69	L	0-31		Н
10/11/70	L	10-23		Α
09/23/73	L	7-10		Н
09/18/77	W	21-17		Н
10/04/81	W	33-17		Н
12/02/90	L	7-37		Н
12/13/92	L	20-27		Α
10/15/95	L	26-31		Α
10/11/98	W	40-10		Н
10/10/99	L	14-16		Α
12/04/00	W	30-24		Н
09/22/02	W	41-38	OT	Н
11/22/04	W	27-19		Α
11/27/05	L	16-26		Α
09/07/08	W	17-10		Н
11/21/11	W	34-3		Н
09/29/14	L	14-41		Α
01/16/16*	W	27-20		Н
09/07/17	L	27-42		Н
10/14/18	W	43-40		Н
01/20/19*	W	37-31	OT	Α
Note: Franchise located in Dallas (as				

Dallas Texans) from 1960-62

* = Playoffs

LOS ANGELES CHARGERS

;)

Patriots 2	5, Ch	argers	15 (2 Ties
10/08/60	W	35-0	Α
10/28/60	L	16-45	Н
10/07/61	L	27-38	Н
12/17/61	W	41-0	Α
10/19/62	W	24-20	Н
12/09/62	W	20-14	Α
09/14/63	L	13-17	Α
11/10/63	L	6-7	Н
01/05/64*	L	10-51	Α
09/20/64	W	33-28	Α
10/09/64	L	17-26	Н
10/17/65	T	13-13	Н
10/31/65	W	22-6	Α
09/10/66	L	0-24	Α
10/23/66	W	35-17	Н
09/09/67	L	14-28	Α
10/08/67	T	31-31	Α
11/10/68	L	17-27	Н
10/19/69	L	10-13	Н
12/07/69	L	18-28	Α
11/15/70	L	14-16	Н
12/02/73	W	30-14	Н
11/09/75	W	33-19	Α
10/16/77	W	24-20	Α
10/01/78	W	28-23	Н
09/23/79	W	27-21	Н
10/16/83	W	37-21	Н

37-34 OT Α

0-6

6-9

Н

Α

L

11/15/92

12/06/92

10/31/93

^{* =} Playoffs

Н Α Н Н Α Н Α Н

Α

Н Α Η Α

Н

Α

Н Н

Α Α Н

Α Н

Α

Н

Α Н

Α Н Н Α Н

Н

Α

Н

Н

Α

Α

Н Н

Α Н

Α Н Н Α Α Н

Н

Н

Α

Η

Н

Α

Α

Н

Н

Α

Α

11/20/94 12/01/96 08/31/97 10/14/01 09/29/02 10/02/05 01/14/07* 09/16/07 01/20/08* 10/12/08 10/24/10	W W W L L W W	23-17 45-7 41-7 29-26 14-21 17-41 24-21 38-14 21-12 10-30 23-20	OT	HAHAHAA	
	_				
09/18/11	W	35-21		Н	
12/07/14	W	23-14		Α	
10/29/17	W	21-13		Н	
01/13/19*	W	41-28		Н	
Note: Franchise located in Los					

Angeles in 1960. Located in San Diego from 1961-2016

* = Playoffs

LOS ANGELES RAMS

Patriots 9, Rams 5

W	20-14	H
L	14-17	H
W	21-7	-
W	30-28	-
L	20-24	ŀ
L	0-14	-
L	18-32	-
L	17-24	ŀ
W	20-17	1
W	40-22	, i
W	23-16	ŀ
W	45-7	-
W	26-10	ŀ
W	13-3	1
	W W L L L W W W	L 14-17 W 21-7 W 30-28 L 20-24 L 0-14 L 18-32 L 17-24 W 20-17 W 40-22 W 23-16 W 45-7 W 26-10

Note: Franchise located in Los Angeles from 1946-94. Located in St. Louis from 1995-2015.

MIAMI DOLPHINS

Dolphins 55, Patriots 52

11/27/66	W	20-14	Α
10/15/67	W	41-10	Н
12/17/67	L	32-41	Α
11/24/68	L	10-34	Н
12/08/68	L	7-38	Α
11/09/69	L	16-17	Н
11/30/69	W	38-23	Α
09/20/70	W	27-14	Н
12/06/70	L	20-37	Α
10/17/71	L	3-41	Α
12/05/71	W	34-13	Н
11/12/72	L	0-52	Α
12/03/72	L	21-37	Н
09/30/73	L	23-44	Α
10/28/73	L	14-30	Н
09/15/74	W	34-24	Н
12/15/74	L	27-34	Α
09/28/75	L	14-22	Н

12/01/75	L	7-20	
09/19/76	W	30-14	
10/31/76	L	3-10	
11/13/77	L	5-17	
12/11/77	W	14-10	
10/22/78	W L	33-24	
12/18/78 10/21/79	W	3-23 28-13	
11/29/79	L	24-39	
10/12/80	W	34-0	
12/08/80	ï	13-16	ОТ
11/08/81	Ĺ	27-30	OT
12/06/81	Ĺ	14-24	
12/12/82	W	3-0	
01/08/83*	L	13-28	
09/11/83	L	24-34	
11/13/83	W	17-6	
09/09/84	L	7-28	
10/21/84	L	24-44	
11/03/85	W	17-13	
12/16/85	L	27-30	
01/12/86*	W	31-14	
10/05/86 12/22/86	W	34-7 34-27	
09/13/87	W	28-21	
12/28/87	W	24-10	
11/06/88	W	21-10	
11/20/88	W	6-3	
09/17/89	Ë	10-24	
12/10/89	L	10-31	
09/09/90	L	24-27	
10/18/90	L	10-17	
10/06/91	L	10-20	
11/10/91	L	20-30	
10/18/92	L	17-38	
12/27/92	L	13-16	OT
11/21/93	L	13-17	
01/02/94	W	33-27	OT
09/04/94	L L	35-39	
10/30/94 09/10/95	L	3-23 3-20	
11/12/95	W	34-17	
09/01/96	L	10-24	
11/03/96	W	42-23	
11/23/97	W	27-24	
12/22/97	W	14-12	
12/28/97*	W	17-3	
10/25/98	L	9-12	OT
11/23/98	W	26-23	
10/17/99	L	30-31	
11/21/99	L	17-27	
09/24/00	L	3-10	
12/24/00	L	24-27	

09/01/96	L	10-24	
11/03/96	W	42-23	
11/23/97	W	27-24	
12/22/97	W	14-12	
12/28/97*	W	17-3	
10/25/98	L	9-12	OT
11/23/98	W	26-23	
10/17/99	L	30-31	
11/21/99	L	17-27	
09/24/00	L	3-10	
12/24/00	L	24-27	
10/07/01	L	10-30	
12/22/01	W	20-13	
10/06/02	L	13-26	
12/29/02	W	27-24	OT
10/19/03	W	19-13	OT
12/07/03	W	12-0	
10/10/04	W	24-10	
12/20/04	L	28-29	
11/13/05	W	23-16	
01/01/06	L	26-28	
10/08/06	W	20-10	
12/10/06	L	0-21	

W 49-28

10/21/07

12/23/07	W	28-7	Н		
09/21/08	L	13-38	Н		
11/23/08	W	48-28	Α		
11/08/09	W	27-17	Н		
12/06/09	L	21-22	Α		
10/04/10	W	41-14	Α		
01/02/11	W	38-7	Н		
09/12/11	W	38-24	Α		
12/24/11	W	27-24	Н		
12/02/12	W	23-16	Α		
12/30/12	W	28-0	Н		
10/27/13	W	27-17	Н		
12/15/13	L	20-24	Α		
09/07/14	L	20-33	Α		
12/14/14	W	41-13	Н		
10/29/15	W	36-7	Н		
01/03/16	L	10-20	Α		
09/18/16	W	31-24	Н		
01/01/17	W	35-14	Α		
11/26/17	W	35-17	Н		
12/11/17	L	20-27	Α		
09/30/18	W	38-7	Н		
12/09/18	L	33-34	Α		
Notes: Game on 11/30/69 played in					

Tampa, Fla.

* = Playoffs

MINNESOTA VIKINGS

Patriots 9, Vikings 4

		, ,		
12/13/70	L	14-35		Н
10/27/74	W	17-14		Δ
12/16/79	W	27-23		Н
09/11/88	L	6-36		Α
10/20/91	W	26-23	OT	Н
11/13/94	W	26-20	OT	Н
11/02/97	L	18-23		Α
09/17/00	L	13-21		Н
11/24/02	W	24-17		Н
10/30/06	W	31-7		Α
10/31/10	W	28-18		Н
09/14/14	W	30-7		Α
12/02/18	W	24-10		Н

NEW ORLEANS SAINTS

Patriote 10 Sainte A

Patriots 10, Saints 4					
12/10/72	W	17-10	Α		
12/05/76	W	27-6	Н		
12/21/80	W	38-27	Α		
12/04/83	W	7-0	Н		
11/30/86	W	21-20	Α		
11/12/89	L	24-28	Н		
11/08/92	L	14-31	Н		
12/03/95	L	17-31	Н		
10/04/98	W	30-27	Α		
11/25/01	W	34-17	Н		
11/20/05	W	24-17	Н		
11/30/09	L	17-38	Α		
10/13/13	W	30-27	Н		
09/17/17	W	36-20	Α		
	12/10/72 12/05/76 12/21/80 12/04/83 11/30/86 11/12/89 11/08/92 12/03/95 10/04/98 11/25/01 11/20/05 11/30/09 10/13/13	12/10/72 W 12/05/76 W 12/21/80 W 12/04/83 W 11/30/86 W 11/30/99 L 11/08/92 L 12/03/95 L 10/04/98 W 11/25/01 W 11/20/09 L 10/13/13 W	12/10/72 W 17-10 12/05/76 W 27-6 12/21/80 W 38-27 12/04/83 W 7-0 11/30/86 W 21-20 11/08/99 L 24-28 11/08/92 L 14-31 12/03/95 L 17-31 10/04/98 W 30-27 11/25/01 W 34-17 11/30/09 L 17-38 10/13/13 W 30-27		

^{* =} Super Bowl XXXVI

^{**=} Super Bowl LIII

^{^ =} played in London

23-13

3-26

28-21

30-20

20-13

13-16

20-6

24-31

24-43

28-3

14-13

26-27

13-37

7-42

21-28

6-3

Н

Α

Α

Н

Н

Α

Α

Α

Н

Α

Н

Н

Α

Α

Н

Н

Α

Н

Α

Α Н Α Н Α Н Α Н Α Н OT Н Α Н Α Α Н Α Н Н Α Α Η Н Α Н Α Н Α Α Н Н Α Н Α OT Н Α

W

L

W

W

W

W 26-14

W

L

L

W 42-20

W

W

W 27-24

L

L

L

L

W

09/19/82 09/18/83

11/27/83

09/30/84

10/28/84

10/20/85

11/24/85

12/28/85*

09/11/86

10/12/86

09/21/87

12/13/87

09/04/88

11/13/88

09/10/89

11/05/89

09/30/90

12/23/90

11/17/91

12/15/91

NEW YORK GIANTS

Patriots 6, Giants 6

10/18/70	L	0-16	Н			
09/22/74	W	28-20	Α			
11/08/87	L	10-17	Α			
12/30/90	L	10-13	Н			
12/21/96	W	23-22	Α			
09/26/99	W	16-14	Н			
10/12/03	W	17-6	Н			
12/29/07	W	38-35	Α			
02/03/08*	L	14-17	N			
11/06/11	L	20-24	Н			
02/05/12**	L	17-21	N			
11/15/15	W	27-26	Α			
* = Super Bowl XLII						

NEW YORK JETS

				12/13/31	vv	0-3
Destricto	CE	Jets 54 (1 Tiel	10/04/92	L	21-30
Patriots	05,	Jeis 34 (i iiej	11/22/92	W	24-3
09/16/60	W	28-24	Α	09/26/93	L	7-45
11/11/60	W	38-21	Н	11/28/93	L	0-6
09/09/61	L	20-21	Н	10/16/94	L	17-24
10/01/61	L	30-37	Α	12/04/94	W	24-13
10/06/62	W	43-14	Α	11/05/95	W	20-7
11/30/62	W	24-17	Н	12/10/95	W	31-28
09/08/63	W	38-14	Н	11/10/96	W	31-27
10/05/63	L	24-31	Α	12/08/96	W	34-10
09/27/64	W	26-10	Н	09/14/97	W	27-24
10/31/64	L	14-35	Α	10/19/97	L	19-24
11/14/65	L	20-30	Н	10/19/98	L	14-24
11/28/65	W	27-23	Α	12/27/98	L	10-31
10/02/66	T	24-24	Н	09/12/99	W	30-28
12/17/66	L	28-38	Α	11/15/99	L	17-24
10/29/67	L	23-30	Α	09/11/00	L	19-20
11/19/67	L	24-29	Н	10/15/00	L	17-34
09/22/68	L	31-47	Н	09/23/01	L	3-10
10/27/68	L	14-48	Α	12/02/01	W	17-16
10/05/69	L	14-23	Н	09/15/02	W	44-7
10/26/69	L	17-23	Α	12/22/02	L	17-30
09/27/70	L	21-31	Н	09/21/03	W	23-16
11/22/70	L	3-17	Α	12/20/03	W	21-16
10/10/71	W	20-0	Н	10/24/04	W	13-7
12/12/71	L	6-13	Α	12/26/04	W	23-7
10/15/72	L	13-41	Н	12/04/05	W	16-3
10/29/72	L	10-34	Α	12/26/05	W	31-21
10/14/73	L	7-9	Н	09/17/06	W	24-17
11/11/73	L	13-33	Α	11/12/06	L	14-17
10/13/74	W	24-0	Α	01/07/07*	W	37-16
11/17/74	L	16-21	Н	09/09/07	W	38-14
10/05/75	L	7-36	Α	12/16/07	W	20-10
12/07/75	L	28-30	Н	09/14/08	W	19-10
10/18/76	W	41-7	Н	11/13/08	L	31-34
11/21/76	W	38-24	Α	09/20/09	L	9-16
10/02/77	L	27-30	Α	11/22/09	W	31-14
10/30/77	W	24-13	Н	09/19/10	L	14-28
10/29/78	W	55-21	Н	12/06/10	W	45-3
11/19/78	W	19-17	Α	01/16/11*	L	21-28
09/09/79	W	56-3	Н	10/09/11	W	30-21
12/09/79	L	26-27	Α	11/13/11	W	37-16
10/05/80	W	21-11	Α	10/21/12	W	29-26
11/02/80	W	34-21	Н	11/22/12**	W	49-19
10/11/81	L	24-28	Α	09/12/13	W	13-10

10/16/14	W	27-25		Н
12/21/14	W	17-16		Α
10/25/15	W	30-23		Н
12/27/15	L	20-26	OT	Α
11/27/16	W	22-17		Α
12/24/16	W	41-3		Н
10/15/17	W	24-17		Α
12/31/17	W	26-6		Н
11/25/18	W	27-13		Α
12/30/18	W	38-3		Н
Notos: France	chico	known ac	NV	Titar

Notes: Franchise known as N.Y. Titans from 1960-62. Games on 9/8/63 & 9/27/64 at B.C. Alumni Stadium; 9/22/68 at Legion Field in Birmingham, Ala.

OAKLAND RAIDERS

Patriots 19. Raiders 15 (1 Tie)

Pulliols	19, K	uiueis i	3 (11	ie)
10/16/60	L	14-27		Α
11/04/60	W	34-28		Н
11/17/61	W	20-17		Н
12/09/61	W	35-21		Α
10/26/62	W	26-16		Н
12/16/62	L	0-20		Α
09/22/63	W	20-14		Α
10/11/63	W	20-14		Н
09/13/64	W	17-14		Α
10/16/64	T	43-43		Н
10/08/65	L	10-24		Н
10/24/65	L	21-30		Α
10/30/66	W	24-21		Н
09/17/67	L	7-35		Α
10/22/67	L	14-48		Н
10/06/68	L	10-41		Α
09/28/69	L	23-38		Н
09/19/71	W	20-6		Н
12/01/74	L	26-41		Α
10/03/76	W	48-17		Н
12/18/76*	L	21-24		Α
09/24/78	W	21-14		Α
11/01/81	L	17-27		Α
09/29/85	L	20-35		Н
01/05/86*	W	27-20		Α
11/01/87	W	26-23		Н
11/26/89	L	21-24		A
10/09/94	L	17-21		Н
01/19/02*	W	16-13	OT	Н
11/17/02	L	20-27		A
09/08/05	W	30-20		Н
12/14/08	W	49-26		Α
10/02/11	W	31-19		Α
09/21/14	W	16-9		Н
11/19/17**	W	33-8	lac A	A

Notes: Franchise located in Los Angeles from 1982-94. The games on Oct. 16, 1960 and Dec. 9, 1961 were played in San Francisco. The game on Nov. 19, 2017 was played in Estadio Azteca in Mexico City

Н

Α

Н

Н

Н

Α

Α

OT Н

OT Α

27-30

10/20/13

6-17

11/15/81

^{** =} Super Bowl XLVI

^{* =} Playoffs

^{** =} Thanksgiving

^{* =} Plavoffs

^{**} Played in Mexico City

SERIES RESULTS SAN FRANCISCO 49ERS

PHILADELPHIA EAGLES

Eagles 8, Patriots 6

11/04/73	L	23-24		Α				
11/27/77	W	14-6		Н				
10/08/78	W	24-14		Н				
09/13/81	L	3-13		Α				
12/09/84	L	17-27		Α				
11/29/87	L	31-34	OT	Н				
11/04/90	L	20-48		Α				
12/19/99	L	9-24		Α				
09/14/03	W	31-10		Α				
02/06/05*	W	24-21		N				
11/25/07	W	31-28		Н				
11/27/11	W	38-20		Α				
12/06/15	L	28-35		Н				
02/04/18**	L	33-41		N				
*-Cupor Dow	*=Cuper Dowl VVVIV							

^{*=}Super Bowl XXXIX

PITTSBURGH STEELERS

Patriots 16, Steelers 16

10/22/72 12/08/74 09/26/76 09/03/79 09/27/81 12/26/82 09/25/83 10/19/86 12/17/89 12/09/90 09/15/91 12/05/93	L W L L W W L L	3-33 17-21 30-27 13-16 21-27 14-37 28-23 34-0 10-28 3-24 6-20 14-17	OT OT	A H A A A A A A A A A
12/16/95 01/05/97*	W	27-41 28-3		Н
12/13/97	ï	21-24	OT	Н
01/03/98*	L	6-7		Α
12/06/98	W	23-9		Α
01/27/02*	W	24-17		Α
09/09/02	W	30-14		Н
10/31/04	L	20-34		Α
01/23/05*	W	41-27		Α
09/25/05	W	23-20		Α
12/09/07	W	34-13		Н
11/30/08	L	10-33		Н
11/14/10	W	39-26		Α
10/30/11	L	17-25		Α
11/03/13	W	55-31		Н
09/10/15	W	28-21		Н
10/23/16	W	27-16		Α
01/22/17*	W	36-17		Н
12/17/17	W	27-24		Α
12/16/18	L	10-17		Α

49ers 8, Patriots 5

10/31/71	L	10-27		Α		
10/26/75	W	24-16		Н		
11/30/80	L	17-21		Α		
10/02/83	L	13-33		Н		
12/14/86	L	24-29		Н		
10/22/89	L	20-37		Α		
10/11/92	L	12-24		Н		
09/17/95	L	3-28		Α		
12/20/98	W	24-21		Н		
01/02/05	W	21-7		Н		
10/05/08	W	30-21		Α		
12/16/12	L	34-41		Н		
11/20/16	W	30-17		Α		
Note: Game		,	1989	was		
played in Palo Alto, Calif.						

SEATTLE SEAHAWKS

Patriots 9, Seahawks 9

	,				
10/09/77	W	31-0	Н		
09/21/80	W	37-31	Α		
12/19/82	W	16-0	Α		
12/18/83	L	6-24	Α		
09/16/84	W	38-23	Н		
11/17/85	W	20-13	Α		
09/21/86	L	31-38	Н		
12/04/88	W	13-7	Н		
09/24/89	L	3-24	Н		
10/07/90	L	20-33	Н		
09/20/92	L	6-10	Н		
09/19/93	L	14-17	Н		
10/24/93	L	9-10	Α		
10/17/04	W	30-20	Н		
12/07/08	W	24-21	Α		
10/14/12	L	23-24	Α		
02/01/15*	W	28-24	N		
11/13/16	L	24-31	Н		
* = Super Bowl XLIX					

TAMPA BAY BUCCANEERS

Patriots 7, Buccaneers 2

i diriots i, buccuneers z						
12/12/76	W	31-14		Α		
10/27/85	W	32-14		Α		
12/11/88	W	10-7	OT	Н		
11/16/97	L	7-27		Α		
09/03/00	L	16-21		Н		
12/17/05	W	28-0		Н		
10/25/09*	W	35-7		Α		
09/22/13	W	23-3		Н		
10/05/17	W	19-14		Α		
*= played in	Londo	n				

TENNESSEE TITANS

Patriots 25, Titans 17 (1 Tie)

11/25/60	L	10-24	Н
12/18/60	L	21-37	Α
10/13/61	T	31-31	Н
11/12/61	L	15-27	Α
09/16/62	W	34-21	Н
11/18/62	L	17-21	Α
11/01/63	W	45-3	Н
12/08/63	W	46-28	Α
11/06/64	W	25-24	Н
11/29/64	W	34-17	Α
09/19/65	L	10-31	Α
12/18/65	W	42-14	Н
11/13/66	W	27-21	Н
12/11/66	W	38-14	Α
11/05/67	W	18-7	Н
11/26/67	Ĺ	6-27	A
10/13/68	L	0-16	Н
12/15/68	L	17-45	Α
11/02/69	W	24-0	Н
12/14/69	L	23-27	Α
11/07/71	W	28-20	Н
11/25/73	W	32-0	Α
09/21/75	L	0-7	Н
11/12/78	L	23-26	Н
12/31/78*	L	14-31	Н
11/10/80	L	34-38	Α
10/18/81	W	38-10	Н
11/28/82	W	29-21	Н
10/18/87	W	21-7	Α
09/25/88	L	6-31	Α
10/08/89	W	23-13	Н
09/22/91	W	24-20	Н
10/17/93	L	14-28	Н
09/20/98	W	27-16	Н
12/16/02	L	7-24	Α
10/05/03	W	38-30	Н
01/10/04*	W	17-14	Н
12/31/06	W	40-23	Α
10/18/09	W	59-0	Н
09/09/12	W	34-13	Α
12/20/15	W	33-16	Н
01/13/18*	W	35-14	Н
11/11/18	L	10-34	Α

Notes: Franchise located in Houston from 1960-96. Named Tennessee Oilers from 1997-98.

WASHINGTON REDSKINS

Redskins 6, Patriots 4

10/01/72	W	24-23	Н
09/03/78	L	14-16	Н
10/25/81	L	22-24	Α
09/23/84	L	10-26	Н
12/15/90	L	10-25	Н
10/13/96	L	22-27	Н
09/28/03	L	17-20	Α
10/28/07	W	52-7	Н
12/11/11	W	34-27	Α
11/08/15	W	27-10	Н

* = Playoffs

^{**=}Super Bowl LII

^{* =} Playoffs

PATRIOTS OVERTIME GAMES

The Patriots are 22-23 all-time in regular-season and postseason overtime games during their 59-year history. New England set an NFL record with an eight-game overtime winning streak (including playoffs) from 2000-03. The Patriots are 16-18 when the game is decided by a field goal and 6-5 when a touchdown is the deciding factor. Below is a brief description of each overtime game.

REGULAR SEASON (19-23)

09/26/77 at Cleveland 30. Patriots 27 L

John Smith sent the game into overtime with a 28-yard field goal with no time remaining in regulation. Cleveland's Don Cockroft capped a 10-play, 53-yard drive with a 35-yard game-winning field goal after 4:45 of overtime.

09/03/79 Pittsburgh 16, at Patriots 13 L

Pittsburgh's Matt Bahr drilled a 41-yard field goal to give the Steelers the victory at the 5:10 mark in overtime. The clutch field goal came on Bahr's first professional career attempt.

11/25/79 Buffalo 16, at Patriots 13 L

Buffalo's Nick Mike-Mayer kicked a 29-yard field goal 4:45 into overtime to give the Bills the victory.

12/08/80 at Miami 16, Patriots 13 L

Uwe von Schamann kicked his third field goal of the day, a 23-yard game-winner, which gave Miami the three-point victory, 3:20 into overtime.

09/27/81..... at Pittsburgh 27, Patriots 21 L

The Patriots scored two touchdowns in the fourth quarter to recover from a 21-7 deficit. Unfortunately, Terry Bradshaw hit Lynn Swann with a 24-yard touchdown pass 3:19 into overtime to thwart the Patriots hopes for victory.

11/08/81..... Miami 30, at Patriots 27 L

Patriot John Smith nailed a 34-yard field goal with 10 seconds remaining in regulation that sent the game into overtime. The Dolphins Uwe von Schamann kicked a 30-yard field goal 7:09 into the extra quarter that gave Miami the victory.

09/04/83..... Balt. Colts 29, at Patriots 23...... L

The Colts Raul Allegre kicked a 33-yard field goal as time expired in the fourth quarter to send the game into overtime. On the first play of overtime, Baltimore's LB Johnnie Cooks picked up a Tony Collins fumble and rumbled 52 yards for the game-winning score.

11/24/85 at N.Y. Jets 16, Patriots 13 L

New England's Tony Franklin sent the game into overtime with a 28-yard field goal with 16 seconds remaining in regulation. In the extra session, the Jets Pat Leahy kicked a 32-yard field goal to give the Jets a 16-13 win.

11/15/87...... Dallas 23, at Patriots 17...... L

The Cowboys Roger Ruzek's 20-yard field goal with 28 seconds remaining in regulation tied the game at 17. In overtime, Dallas running back Herschel Walker trotted 60 yards for the game-winning touchdown.

11/29/87 Philadelphia 34, at Patriots 31..... L

The Patriots scored the final 21 points of regulation to send the game into overtime tied at 31. After 12:16 elapsed in overtime, the Eagles Paul McFadden connected from 38 yards, on his second field goal attempt in overtime.

The Patriots were victorious in overtime for the first time in franchise history, snapping their 10-game overtime losing streak. Jason Staurovsky kicked a 27-yard field goal 3:08 into overtime\ for the win.

10/29/89 Patriots 23, at Indianapolis 20 W

New England's Greg Davis kicked a 51-yard field goal, 9:57 into overtime for the 23-20 victory. The Colts Dean Biasucci sent the game into overtime when he kicked a 39-yard field goal with 51 seconds remaining in regulation.

10/20/91..... at Patriots 26, Minnesota 23W

With no time remaining in overtime, New England's Jason Staurovsky nailed a 42-yard field goal that gave the Patriots a 26-23 victory. The field goal attempt was Staurovsky's second in overtime.

12/08/91..... at Patriots 23, Indianapolis 17 W

The Patriots scored the game's final 20 points and won their fourth consecutive overtime game. Hugh Millen connected with Ben Coates for a 2-yard touchdown with seven seconds remaining in regulation and then repeated the feat in overtime when he hit Michael Timpson for the 45-yard game-winning touchdown.

11/15/92...... Patriots 37, at Indianapolis 34...... W

The Patriots Charlie Baumann scored the final six points, including the game-winning 18-yard field goal, 11:35 into the extra session. The win snapped the Patriots nine-game losing streak during the 1992 season. Baumann's 44-yard field goal with two seconds remaining in regulation sent the game into overtime.

12/27/92..... Miami 16, at Patriots 13...... L

The Dolphins were able to clinch the AFC East crown and a bye in the first round of the playoffs after they scored the game's final 13 points to win 16-13. Pete Stoyanovich's 35-yard field goal 6:43 into overtime propelled the Dolphins to victory.

09/12/93 Detroit 19, at Patriots 16 L

Detroit's Jason Hanson kicked a 38-yard field goal, his fourth of the day, 11:04 into overtime to lift the Lions to victory. Drew Bledsoe threw a 2-yard touchdown pass to Vincent Brisby with two seconds remaining in regulation which sent the game into overtime.

11/07/93 Buffalo 13, at Patriots 10 L

Buffalo's Steve Christie kicked a 27-yard field goal with 14 seconds remaining in regulation to send the contest into overtime. Each team had two opportunities to score in the extra session and Christie kicked the game winning 32-yard field goal on Buffalo's second chance.

01/02/94 at Patriots 33, Miami 27W

Drew Bledsoe connected with Michael Timpson for the 36yard game winning touchdown to cap one of the greatest endings in Patriots history. The lead changed four times in the fourth quarter as the two teams combined for 27 points. Miami's Pete Stoyanovich sent the game into overtime with a 24-yard field goal with four seconds remaining in regulation.

The Patriots completed one of the greatest comebacks in team history, recovering from a 20-0 deficit to defeat the Vikings. New England's Matt Bahr sent the game into overtime when he kicked a 23-yard field goal with 14 seconds remaining. Drew Bledsoe completed a 14-yard touchdown pass to Kevin Turner 4:10 into overtime to give the Patriots the victory.

PATRIOTS OVERTIME GAMES

10/29/95 Carolina 20, at Patriots 17

The Patriots scored 14 points in the fourth quarter on two Curtis Martin touchdown runs and tied the score at 17. However, the expansion Panthers were victorious when John Kasay booted a 29-yard field goal with 7:52 remaining in the extra period.

09/22/96 at Patriots 28, Jacksonville 25 W

The Patriots jumped out to a 22-0 first half lead but the Jaguars clawed their way back. Jaguars quarterback Mark Brunell's touchdown passes of 51, 41 and 61 yards gave them life in the second half and Mike Hollis' 27-yard field goal in the fourth quarter tied the game at 25. However, Patriots rookie kicker Adam Vinatieri converted five of six field goal attempts, including a 40-yarder in overtime to give the Patriots the victory.

09/14/97..... at Patriots 27, N.Y. Jets 24...... W

The Patriots won their third consecutive game to open the 1997 season, 27-24, in dramatic fashion when placekicker Adam Vinatieri kicked a 34-yard field goal 6:57 into overtime. The Jets had a chance to win the game at the end of regulation, but defensive end Mike Jones blocked a 29-yard field goal attempt by John Hall with 16 seconds remaining in the game.

12/13/97 Pittsburgh 24, at Patriots 21..... L

The Steelers sent the game into overtime on a touchdown pass from Kordell Stewart to Mark Bruener and a two-point conversion. They capitalized on a Drew Bledsoe interception with just over two minutes remaining in the game. In the overtime period, the Steelers won the toss and took their only possession 61 yards downfield to set up the game-winning Norm Johnson field goal.

10/25/98 at Miami 12, Patriots 9 L

The Dolphins scored the game's final six points, including Olindo Mare's game-winning 43-yard kick. New England's Adam Vinatieri accounted for all of the Patriots nine points, connecting on three of four field goal attempts.

12/26/99 Buffalo 13, at Patriots 10 L

The Patriots missed two field goals, one at the end of regulation and one in overtime, and lost to Buffalo. The Bills scored a touchdown to tie the game at 10 with 4:34 remaining and Steve Christie kicked a 23-yard field goal with 1:51 remaining in overtime for the victory.

11/05/00 Buffalo 16, at Patriots 13 L

Buffalo's Steve Christie booted a 32-yard field goal, the third of his career, in overtime against the Patriots. He also tied the game with a 48-yard kick with four seconds remaining in regulation. The Patriots, playing without Drew Bledsoe, took the lead, 13-10 on a 43-yard field goal by Adam Vinatieri.

12/17/00 Patriots 13, at Buffalo 10 W

Amid a snowstorm in Buffalo, Patriots kicker Adam Vinatieri nailed a 24-yard field goal in overtime for the victory. The game time temperature was 35 degrees, with a wind chill of six, and 40 mile-per-hour winds blew snow across the field making traction difficult for both sides. The Patriots and Bills tied the 1984 and 1985 Denver Broncos and Oakland Raiders for an NFL record as they entered overtime for the third consecutive meeting.

10/14/01...... at Patriots 29, San Diego 26.......W

The Patriots scored 10 points in the final nine minutes of regulation to tie the game at 26. Adam Vinatieri kicked a 23-yard field goal with 3:31 to play and Tom Brady connected with Jermaine Wiggins for a 3-yard touchdown to tie the game with just 36 seconds remaining. In overtime, Vinatieri nailed a 44-yard field goal for the victory.

The Patriots and Bills needed overtime to decide the outcome of their game for the fourth time in five meetings. Adam Vinatieri converted all four of his field goal attempts, including the game-winning 23-yard field goal in overtime. Former Bills RB Antowain Smith led the Patriots with 95 yards rushing, including a 38-yard run in overtime to get New England in field goal position.

The Patriots and Chiefs scored 42 points in the fourth quarter, including the last 14 by the Chiefs to tie the game at 38 at the end of regulation. The Patriots won the toss and drove 53 yards on nine plays and Adam Vinatieri nailed a 35-yard field goal for the Patriots victory. It was also the first overtime game at Gillette Stadium.

The Patriots trailed 21-7 with 1:06 remaining in the first half, but outscored the Dolphins 20-3 the rest of the way for their sixth consecutive overtime victory. New England scored the game's final 11 points on a Tom Brady touchdown pass to Troy Brown, the two-point conversion on a Brady to Christian Fauria pass and then Adam Vinatieri boomed a 43-yard field goal with 1:09 remaining in regulation. New England won the toss and drove 43 yards on seven plays and Vinatieri kicked a 35-yard game-winning field goal.

10/19/03 Patriots 19, at Miami 13 W

Richard Seymour blocked a 35-yard field goal attempt with 2:00 left in the game to send the game into the extra session. In overtime, Miami's Olindo Mare missed another 35-yard attempt wide right, then a Tyrone Poole interception at the Patriots 18-yard line snuffed out another Miami opportunity in overtime. On the next play, Tom Brady hit Troy Brown for an 82-yard touchdown strike, sending the Patriots home with a 19-13 win.

11/23/03 Patriots 23, at Houston 20 W

The Patriots set the all-time NFL mark with their eighth consecutive overtime victory in a nail-biter in the Lone Star State. The Texans took a 20-13 lead into the final minute of the game, but Tom Brady found Daniel Graham for a four-yard touchdown strike to tie the game at 20 with just 40 seconds left in regulation. The extra frame was a possession battle until the Patriots mounted a 76-yard drive in the final minutes of overtime, ending in a 28-yard field goal by Adam Vinatieri with 45 seconds left.

11/13/08...... N.Y. Jets 34, at Patriots 31...... L

The Patriots had their NFL-record eight-game overtime winning streak snapped in a loss to the Jets at Gillette Stadium. New England rallied from a 24-6 second-quarter deficit to tie the game at 24-24 early in the fourth quarter. N.Y. held a 31-24 lead into the final minute, but Randy Moss made a memorable tiptoe catch on a pass from Matt Cassel along the side of the end zone for a 16-yard touchdown with one second left to force overtime. But, N.Y. won the coin toss and marched 64 yards on 14 plays to set up a game-winning 34-yard field goal by Jay Feely.

10/11/09 Denver 20, Patriots 17 L

The Patriots failed to hold onto a 17-7 halftime lead in a 20-17 overtime loss to Denver. QB Tom Brady was limited to five completions for 63 yards in the second half. New England entered the final quarter with a 17-10 lead, but Denver marched 98 yards in 12 plays before QB Kyle Orton completed an 11-yard touchdown pass to WR Brandon Marshall to tie the game at 17 with 5:21 remaining in regulation. With under two minutes remaining, New England moved to the Denver 49-yard line before DE Vonnie Holliday forced a fumble on a Brady sack to end the Patriots scoring threat. Denver took the overtime kickoff and moved 58 yards in 11 plays to set up a 41-yard game-winning field goal.

PATIROTS OVERTIME GAMES

10/17/10...... Patriots 23, Baltimore 20......

Kicker Stephen Gostkowski drilled a 35-yard field goal in overtime to give New England a 23-20 victory over the Baltimore Ravens at Gillette Stadium. Tom Brady, who finished the game 27-of-44 for 292 yards, completed 16-of-24 passes for 156 yards with one touchdown during a fourth quarter rally as New England scored the final 13 points to get the win and overcome a 20-10 fourth quarter deficit.

The Patriots squandered a 10-point fourth-quarter lead but came through in the clutch when Rob Ninkovich and Jermaine Cunningham combined for a strip-sack of Jets QB Mark Sanchez in overtime as the Patriots defense was able to seal the victory following a Stephen Gostkowski field goal in the Patriots opening drive of the extra session. Tom Brady led two clutch drives - one late in the fourth quarter and the other in overtime and Gostkowski drilled two field goals - a 43-yarder as time expired in regulation and the 48-yarder in the first overtime drive.

10/20/13 Patriots 27, N.Y. Jets 30 L

The Patriots 11-point halftime lead evaporated on the second play of the second half when Tom Brady threw an interception to Jets S Antonio Allen, who returned the pick for a 23-yard touchdown. New England netted -5 yards on offense in the third quarter while the Jets scored 17 points in the frame to take a 27-21 lead heading into the fourth quarter. The Patriots managed to tie the score on the final drive of regulation when Stephen Gostkowski drilled a 44-yard field goal with :19 left on the clock. The Patriots won the overtime coin toss but only managed one first down and were forced to punt. New York then engineered a 14-play, 56-yard drive that included a 15-yard unsportsmanlike conduct penalty on the Patriots and Jets K Nick Folk hit a 42-yard field goal to win the game and end a five-game losing streak to New England.

New England fumbled on its first three offensive possessions of a cold, windy November game and entered the locker room down 24-0 at halftime. The Patriots came back in the second half and scored on five straight possessions to take a 31-24 lead in the fourth quarter. Peyton Manning then led Denver on a 10-play, 79 yard touchdown drive to tie the game late in the fourth quarter. The Patriots won the overtime coin toss and took the wind, giving the Broncos the first possession in the extra frame. The two teams traded possessions until a high-arching Patriots punt by Ryan Allen was muffed by Denver and recovered by New England deep in Broncos territory. Stephen Gostkowski drilled a 31-yard field goal to cap the greatest comeback in franchise history.

11/29/15...... Denver 30, Patriots 24L

The Denver Broncos overcame a 21-7 fourth-quarter deficit to win, 30-24, in overtime and hand the visiting Patriots their first loss of the season. Facing a late 21-17 fourth-quarter deficit, Denver OB Brock Osweiler led the Broncos on a 5-play, 83 yard drive capped off by a 4-yard touchdown strike to WR Andre Caldwell that gave the Broncos their first lead of the night at 24-21 with 1:09 left to play. Not to be outdone, Tom Brady then led New England 51 yards down the field into Denver territory, completing three of his four passes, before Stephen Gostkowski connected on a game-tying 47-yard field goal as time expired. The Patriots won the coin toss in overtime and elected to receive but were stopped on three straight plays. On Denver's second play from scrimmage, RB C.J. Anderson scampered 48 yards to the end zone giving Denver a dramatic victory in the snowy conditions at Mile High.

12/27/15 N.Y. Jets 26, Patriots 20 L

Tom Brady rallied the Patriots from a 17-3 deficit to tie the game at 20 with under two minutes to play in regulation on a 9-yard touchdown pass to RB James White. The 11-play, 66 yard drive was highlighted by two critical fourth-down conversions to TE Rob Gronkowski, the second being a 26-yard completion on fourth-and-9 that put New England at the Jets 9-yard line. Brady hit White for the game-tying score on the very next play. After winning the coin toss the Patriots elected to kick, which resulted in a 5-play, 80 yard drive capped off by a 6-yard touchdown reception from WR Eric Decker that gave New York the victory.

POSTSEASON (3-0)

01/19/02 at Patriots 16, Oakland 13* W

Adam Vinatieri boomed a 45-yard field goal with 27 seconds remaining in regulation to tie the game up at 13 and send it into overtime. The game time temperature dipped to 25 degrees and the field was covered by five inches of snow that didn't let up until the game was over. In overtime, the Patriots drove 61 yards on 15 plays and Vinatieri nailed a 23-yard field goal for the 16-13 victory. The Patriots became just the second team in postseason overtime history (16 games) to win the contest on the opening drive of the extra stanza.
*-AFC Divisional Playoff Game

02/05/17...... Patriots 34, Atlanta28*......W

James White's 2-yard touchdown run in overtime sealed a victory and capped off the greatest comeback in Super Bowl history as the Patriots erased a 25-point third quarter deficit. Down 21-3 the Patriots didn't do much to help their cause early in the second half as Atlanta added to their lead on a 6-yard touchdown reception from Matt Ryan to Tevin Coleman to make the score 28-3. From there it was all Patriots, with the key turning point in the game being a fourth quarter strip sack by Dont'a Hightower that gave the Patriots possession deep in Atlanta territory down 28-12 with under nine minutes left to play. A 6-yard Danny Amendola touchdown reception along with a James White 2-point conversion made the score 28-20. After Atlanta's ensuing drive stalled deep in New England territory, Tom Brady led a 10-play, 91-yard drive that ended with a 1-yard James White touchdown run and a second succesful 2-point conversion to tie the score at 28-28. After winning the overtime coin toss, Tom Brady orchestrated an 8-play, 75-yard drive that ended in James White's winning 2-yard touchdown run that captured the Patriots fifth Super Bowl title.

*-Super Bowl LI

01/20/19 Patriots 37, at Kansas City 31*W

Rex Burkhead's 2-yard touchdown run in overtime sent the Patriots to their third straight Super Bowl and clinched a 37-31 AFC Championship victory over the Kansas City Chiefs on a frigid night at Arrowhead Stadium. The Patriots opened up a 14-0 halftime lead in which they dominated the time of possession and held a high-powered Chiefs offense to just 32 total vards of offense. Both teams would trade scores throughout the second half with Kansas City roaring back to take two fourth-quarter leads, the last coming on a 2-yard touchdown run by Damien Williams with 2:03 left to play that put Kansas City ahead, 28-24. Tom Brady then led a 6-play, 65-yard drive capped off by a 4-yard touchdown run by Rex Burkhead to retake the lead briefly before Chiefs kicker Harrison Butker tied the game at 31 at the end of regulation. After winning the overtime coin toss, Brady led a methodical 13-play, 75-yard drive, highlighted by three third-down conversions that culminated in Burkhead's 2-yard game-winning score to send New England on to Super Bowl LIII.

*-AFC Championship Game

YEAR-BY-YEAR ATTENDANCE

			REG	ULAR	SEASON			
	H	IOME GAM	ES	F	ROAD GAM	ES	SEASON T	
7967 1960 1961 1962 1963 1964 1966 1966* 1968** 1969 1970 1971 1972 1973 1974 1975 1977 1978 1981 1982 1983 1984 1983 1984 1985 1989 1990 1991 1992 1993 1994 1995 1995 1996 1997 1997 1998 1999 1999 1999 1999 1999	Grant Grant	Attendonce 118,260 115,610 150,626 169,870 199,652 143,098 190,138 138,861 156,459 149,412 245,537 411,109 426,993 410,443 420,903 411,490 378,994 415,959 478,978 473,141 458,283 414,741 458,283 414,741 458,283 370,958 372,275 388,572 381,673 388,572 381,673 388,572	### Avg. 16,874 16,576 21,578 21,578 22,522 20,443 27,163 23,144 22,351 21,345 35,077 58,730 60,999 58,635 60,129 58,784 59,473 59,473 59,473 59,473 49,034 45,4852 59,473 48,370 49,034 54,852 59,788 54,828 54,858 54,858 55,788 54,858 55,788 54,858 55,788 54,858 55,788 55,788 56,788 57,788 58,635 59,679 57,703 60,292 608,436 668,436 668,436 668,436 668,436		Attendance 110,316 129,984 170,983 143,936 175,246 245,485 240,668 287,279 289,204 284,587 361,842 383,143 402,159 416,802 416,805 379,112 387,432 389,419 455,679 502,492 442,001 443,073 2317,81 416,024 468,464 468,464 458,341 557,779 431,739 440,372 494,981 447,304 433,249 433,249 443,708 441,730 443,708 441,730 443,708 441,730 443,708 441,730 548,281 558,917 548,288	Avg. 15,759 18,569 24,426 20,562 25,035 35,069 34,381 35,910 41,315 40,655 51,692 54,725 51,692 54,725 55,5451 58,599 551,534 551,634 62,203 58,558 57,293 67,225 66,677 50,047 5	70ta/s 228.576 245,594 321,699 313,806 374,898 388,583 430,806 426,140 445,663 443,999 607,379 794,252 829,152 827,248 832,498 790,602 766,426 815,378 975,633 900,284 837,814 380,969 786,982 860,739 897,158 1,015,4641 838,999 883,503 728,927 736,365 739,229 806,672 954,391 971,116 991,120 1,024,949 992,674 1,1015,541 1,007,138 979,371 1,096,069 1,127,515 1,108,210	Avg. 16,352, 17,542, 22,975, 26,778, 27,788, 27,788, 2
2003	0 00 00 00 00 00 00 00 00 00 00 00 00 0	547,488	68,436	8 8 8	580,027	72.503	1,127,515 1,108,210 1,136,903 1,110,770 1,109,366 1,100,148 1,138,000 1,088,753 1,114,691 1,134,738 1,120,817 1,111,983 1,136,287	70,470
2017 2018 Totals	8 8 8 449	527,024 527,024 23,827,723	65,878 65,878 53,068	8 8 8 451	571,914 541,506 25,997,125	71,501 67,688 57,643	1,094,772 1,098,938 1,068,530 49,824,848	68,684 66,783 55,361

POSTSEASON ATTENDANCE											
	Н	IOME GAM	ES	F	ROAD GAN	IES	SEASON	TOTAL			
Year	Gms	Attendance	Avg.	Gms	Attendance	Avg.	Total	Avg.			
1963	-	-		2	64,314	32,157	64,314	32.157			
1976	-	C4 207	64 207	1	54,037	54,037	54,037 61,297	54,037 61,297			
1978 1982	1	61,297	61,297	- 1	68,842	68.842	61,297 68,842	61,297 68,842			
1985	-	-		4^	308,690	77,173	308,690	77,173			
1986				1	76,105	76,105	76,105	76,105			
1994	_	_		i	77,452	77,452	77,452	77 452			
1996	2	120,378	60,189	1^	72.301	72.301	192,679 121,269	64,226 60,635			
1997	1	60,041	60,041	1	61.228	61,228	121,269	60,635			
1998				1.	72,559	72,559	72,559	72,559			
2001	1	60,292	60,292	2^ 1^	137,626	68,111	197,918	65,973			
2003 2004	2	136,872	68,436 68,756	2^	71,525	71,525 71,684	208,397 212,123	69,466 70,708 72,497			
2005	1	68,756 68,756	68,756	1	143,367 76,238	76,238	144,994	70,708			
2006	i	68,756	68,756	ż	126,243	63,122	194,999	65,000			
2007	ż	137,512	68,756	2 1^	71,101	71,101	208,613	69.538			
2009	1	68,756	68,756	-			68,756	68.756			
2010	1	68,756	68,756				68,756	68,756			
2011	2	137,512	68,756	1^	68,658	68,658	206,170	68,723			
2012 2013	4	137,512 68,756	68,756 68,756	1	77,110	77.110	137,512 145,866	68,756 72,933			
2013	2	137,512	68,756	1^	70,288	70,288	207.800	69,267			
2015	ī	66,829	66,829	1	77,112	77.112	143,941	71,971			
2016	ż	133,658	66,829	1^	70,807	70,807	204,465	68,155			
2017	2	131,756	65.878	1^	67.612	67.612	199.368	66.456			
2018	1_	65,878	65,878	2^	147,115	73,558	212,993	70,998			
Totals GRAND TOTALS	27 s 476	1,799,585 25,627,308	66,651 53,839	30 481	2,060,330 28,057,455	68,678 58,332	3,859,915 53,684,733	67,718 56.097			

GRAND TOTALS 476 25,627,308 53,839 481 28,057,455 58,332 53,

*Game vs. Chargers was moved to San Diego due to a World Series scheduling conflict at Fenway Park

**Game vs. Jets was moved to Brimingham, Ala. due to a scheduling conflict at Fenway Park, but still considered a "home" game for the Patriots.

*Super Bowls played at a neutral site.

*Be1982 and 1987 season were shortened due to player strikes.







1960 FINAL STATISTICS (5-9)

HEAD COACH: LOU SABAN • M: BOSTON UNIVERSITY FIELD

		TEAD !	U	ACH. LUU	JADAN
Date	W/L	Score		Opp.	Att.
9/09	L	10-13		Denver	21,597
9/17	W	28-24	at	N.Y. Titans	19,200
9/23	L	0-13		Buffalo	20,732
10/08	W	35-0	at	L.A. Chargers	18,226
10/16	L	14-27	at	0akland	11,500
10/23	L	24-31	at	Denver	12,683
10/28	L	16-45		L.A. Chargers	
11/04	W	34-28		0akland	8,446
11/11	W	38-21		N.Y. Titans	11,653
11/18	W	42-14		Dallas Texan:	
11/25	L	10-24		Houston	27,123
12/04	L	14-38	at	Buffalo	14,335
12/11	L	0-34	at	Dallas Texan:	
12/18	L	21-37	at	Houston	22,352
TEAM S	STATIS	TICS		PATS	OPP
Total F	irst Do	wns		234	237
By R	ushino	1		86	78
By P	assing			126	135
By Penalty				22	24
TOTÁL	NET YA	RDS		4116	4255
Avg. per Game				294.0	303.9
Total Offensive Plays			874	935	
Avq.	per Pl	ay		4.7	4.6
NET YA	RDS R	USHING		1512	1513
Tota	l Rushi	ing Plays		363	477
Avg.	per Ri	ısh		4.2	3.2
Avg.	per Ga	ame		108.0	108.1
NET YA	RDS P	ASSING		2604	2742
Avg.	per Ga	ame		186.0	195.0
Sacl	œd/Yaı	ds Lost		36/261	29/219
Gros	s Yard	s Passing		2865	2958
Att./	Compl	etions		475/223	429/210
Con	pletion	n Pct.		46.9	49.0
Had	Interc	epted		23	25
PUNTS	/AVER/	AGE		78/35.8	74/37.2
PENAL	TIES/Y/	ARDS		69/730	77/825
FUMBL	ES/BA	LLS LOST		36/22	41/20
TOUCH		S		37	46
Rusl				11	21
Pass	sing			25	19
Retu	irns			1	6
SCORE	BY PE	RIODS 1		2 3 4	OT TOTAL

Patriots Opponents	Lino	8	35 36	47 119	117 89	37 105		286 349
SCORING	TD	Ru	Pa	Rt	PAT	FG	s	ΤP
Cappelletti	0	0	0	0	30/32	8/22	0	60
Colclough	9	0	9	0			0	54
Christy	6	4	2	0			0	36
Lofton	4	0	4	0			0	24
Miller	3	1	2	0			0	18
Johnson	3	0	3	0			0	18
Stephens	3	0	3	0			0	18
Crawford	2	2	0	0			0	14
Songin	2	2	0	0			0	12
Beach	1	0	1	0			0	6
Burton	1	1	0	0			0	6
Livingston	1	1	0	0			0	6
Shonta	1	0	0	1			0	6
Wells	1	0	1	0			0	6
Team	0	0	0	0			1	2
Cudzik	0	0	0	0	0/0	0/1	0	0
Patriots	37	11	25	1	30/32	8/23	1	286
Opponents	46	21	19	6	43/46	10/27	0	349
2-Pt. Conve Patriots: 4-5				elleti	ti 3-4, C	rawfor	d 1-1.	

IIII/	U	IΠ	H	ווע	υL
OURTH IN A	FL E	AST •	HOM	E ST/	ADIUI
RUSHING	NO	YDS	AVG	LG	TD
Miller	101	416	4.2	33	1
Christy	78	363	4.7	48	4
Burton	66	280	4.3	77	1
Crawford	51	238	4.7	39t	2
Wells	14	59	4.2	13	0
Greene	7	44	6.3	21	0
Songin	11	40	3.6	20	2
Garron	8	27	3.4	9	0
Crouthamel	4	16	4.0	6	0
Livingston	10	16	1.6	5	1
Washington	2	10	5.0	7	0
White	5	7	1.4	5	0
Beach	6	-4	-0.7	3	0
Patriots	363	1512	4.2	77	11
Opponents	477	1513	3.2	87	21
RECEIVING	NO	YDS	AVG	LG	TD
Colclough	49	666	13.6	61	9
Miller	29	284	9.8	48t	2
Christy	26	268	10.3	53	2
Stephens	22	320	14.5	53	3
Burton	21	196	9.3	35	0
Lofton	19	360	18.9	39	4
Wells	14	206	14.7	78	1
Johnson	11	186	16.9	51t	3
Crawford	10	92	9.2	40	0
Beach	9	132	14.7	51t	1
Green	3	52	17.3	31	0
White	2	24	12.0	13	0
Atchason	2	22	11.0	14	0
Long	2	10	5.0	5	0
Cappelletti	1	28	28.0	28	0
Cudzik	1	11	11.0	11	0
Garron	1	8	8.0	8	0
Livingston	1	0	0.0	0	0
Patriots		2865	12.8	78	25
Opponents .	210	2958	14.1		19
INTERCEPTIONS	NO	YDS	AVG	LG	TD
Cappelletti	4	68	17.0	27	0
Jacobs	4	26	6.5	14	0
Bruney	3	35	11.7	18	0
Washington	3	13	4.3	13	0
O'Hanley	3	1	0.3	1	0
Shonta	2	101	50.5	52	0
Soltis	2	33	16.5	33	0
Rudolph	2	13	6.5	13	0
Dee	1	14	14.0	14	0
Brown	1	8	8.0	- 8	0
Patriots	25	312	12.5	52	0
Opponents	23	336	14.6	66t	3

Burton	21	196	9.3	35	0
ofton .	19	360	18.9	39	4
Vells	14	206	14.7	78	1
ohnson	11	186	16.9	51t	3
Crawford	10	92	9.2	40	0
Beach	9	132	14.7	51t	1
Green	3	52	17.3	31	0
Vhite	2	24	12.0	13	0
itchason	2	22	11.0	14	0
.ong	2	10	5.0	5	0
Cappelletti	1	28	28.0	28	0
Cudzik	1	11	11.0	11	0
Sarron	1	8	8.0	8	0
ivingston	1	0	0.0	0	0
Patriots	223	2865	12.8	78	25
)pponents	210	2958	14.1		19
NTERCEPTIONS	NO	YDS	AVG	LG	TD
Cappelletti	4	68	17.0	27	0
acobs	4	26	6.5	14	0
Bruney	3	35	11.7	18	0
Vashington	3	13	4.3	13	0
)'Hanley	3	1	0.3	1	0
honta	2	101	50.5	52	0
oltis	2	33	16.5	33	0
Rudolph	2	13	6.5	13	0
)ee	1	14	14.0	14	0
Brown	1	8	8.0	8	0
Patriots	25	312	12.5	52	0
)pponents	23	336	14.6	66t	3
PUNTING	NO	YDS	AVG	LG	BLK
ireene	61	2253	36.9	66	1
Vashington	17	539	31.7	48	0
atriots	78	2792	35.8	66	1
)pponents	74	2750	37.2		1

PUNT RETURNS	NO	YDS	AVG	LG	TD
Wells	12	66	5.6	19	0
Christy	8	73	9.1	29	0
Bruney	4	31	7.7	19	0
Beach	1	21	21.0	21	0
Cappelletti	1	3	3.0	3	0
Burton	1	0	0.0	0	0
Patriots	27	194	7.2	29	0
Opponents	21	361	17.2	76t	3
KICK RETURNS	NO	YDS	AVG	LG	TD
Christy	24	617	25.7	52	0
Wells	11	275	28.5	33	0

NO 24 11 7 4 4 2	YDS 617 275 146 161 100 39	AVG 25.7 28.5 20.7 40.3 25.0 19.5	LG 52 33 33 59 37	7 D 0 0 0 0 0 0
11 7 4 4	275 146 161 100	28.5 20.7 40.3 25.0	33 33 59 37	0 0
7 4 4	146 161 100	20.7 40.3 25.0	33 59 37	0
4	161 100	40.3 25.0	59 37	0
4	100	25.0	37	
				0
2	39	40 F		
		19.5	20	0
2	27	13.5	15	0
1	21	21.0	21	0
1	13	13.0	13	0
1	8	8.0	8	0
1	8	8.0	8	0
1	3	3.0	3	0
1	3	3.0	3	0
60	1421	23.7	59	0
50	1123	22.5	88t	1
	2 1 1 1 1 1 60	2 27 1 21 1 13 1 8 1 8 1 3 1 3 60 1421	2 27 13.5 1 21 21.0 1 13 13.0 1 8 8.0 1 8 8.0 1 3 3.0 1 3 3.0 60 1421 23.7	2 27 13.5 15 1 21 21.0 21 1 13 13.0 13 1 8 8.0 8 1 8 8.0 8 1 3 3.0 3 1 3 3.0 3 60 1421 23.7 59

SACKS: Rudolph 3.0, Dee 2.5, Jacobs 2.0, Sardisco 2.0, Addison 1.0, Hauser 0.5, Team 8.0.

FIELD GOALS	1-19	20-29	30-39	40-49	50+
Cappelletti	1-1	4-5	3-6	0-9	0-1
Cudzik				0-1	
Patriots	1-1	4-5	3-6	0-10	0-1
Opponents	4-4	3-6	1-6	2-11	0-0

Cappelletti: (34G) () (50N) (23G,33G) (47N) (12G,48N,42N) (38N,48B) (42N,37N,27G,27G) (39N,30G,45B,43N) () (20G,40N) (43N,27N) () ().

Cudzik: () () () () () () () () () () (48N) ()

OPPONENTS: () (23G) (38N) () (40N)(42N, 47N, 9G) (35B,41N,18G) (47N,38N) (44N) (42N) (35N,20N,32N,16G) (27N,45G) (28N,42N,24G, 49N, 46G) (32G,26G,10G).

EDITORS NOTE: Due to insufficent data, the starting line-ups from 1960-67 are incomplete.

1960 Coaching Staff: Joe Collier, Defensive Backfield, Mike Holovak, Offensive Backfield, Red Miller, Offensive Line, Jerry Smith, Defensive Line.

No AFL All-Star Game Played

PASSING	ATT	СМР	YARDS	CMP%	YDS/ATT	TD	TD%	INT	INT%	LG	SK/YDS	RATING
Songin	392	187	2476	47.7	6.32	22	5.6	15	3.8	78	/	70.9
Greene	63	27	251	42.9	3.98	1	1.6	6	9.5	31	/	20.1
Christy	11	6	94	54.5	8.55	2	18.2	2	18.2	39	/	83.1
White	7	3	44	42.9	6.29	0	0.0	0	0.0	23	/	64.0
Dimitroff	2	0	0	0.0	0.00	0	0.0	0	0.0	0	/	39.6
Patriots	475	223	2865	46.9	6.03	25	5.3	23	4.8	78	36/261	63.7
Opponents	429	210	2958	49.0	6.90	19	4.4	25	5.8		29/216	62.1

1961 FINAL STATISTICS (9-4-1)

HLAD	, coi	TOIL E	vu.	MUMIT (2 J	, with
Date	W/L	Score		Opp.	Att.
9/09	L	20-21		N.Y. Titans	16,683
9/16	W	45-17		Denver	14,479
9/23	W	23-21	at	Buffalo	21,504
10/01	L	30-37	at	N.Y. Titans	15,189
10/07	L	27-38		San Diego	17,748
10/13	T	31-31		Houston	15,070
10/22	W	52-21		Buffalo	9,398
10/29	W	18-17	at	Dallas Texans	
11/03	W	28-21		Dallas Texans	
11/12	L	15-27	at	Houston	35,649
11/17	W	20-17		0akland	17,169
12/03	W	28-24	at	Denver	9,303
12/09	W	35-21	at	0akland	6,500
12/17	W	41-0	at	San Diego	21,339
TEAM S	TATIS	TICS		PATS	OPP
		DOWNS		238	243
Bv R	ushino	1		93	72
By P	assino	ĺ		120	151
By P	enalty			25	20
TOTÁL I				4214	4123
Avg.	per G	ame		301.0	294.5
Tota	I Offer	sive Plav	s	936	967
Avq.	per Pl	ay		4.5	4.3
NET YA	RDS R	USHING		1675	1041
Tota	l Rush	ing Plays		389	350
Avg.	per R	ush		4.3	3.0
Avg.	per G	ame		119.6	74.4
NET YA	RDS P	ASSING		2539	3082
Avg.	per G	ame		181.4	220.1
Sack	ced/Ya	rds Lost		33/256	44/408
Gros	s Yard	s Passing		2795	3490
Att./	Compl	etions		420/206	479/241
	pletio			49.0	50.3
Had	Interc	epted		21	22
PUNTS				64/37.6	71/40.7
		RN /AVG		32.13.0	15/16.3
PENAL1				64/659	67/662
		LLS LOST	Ī	24/9	36/20
TOUCH		IS		52	41
Rush				15	9
Pass				29	27
Retu	irns			8	5
CCODE	DV DE	DIANC 1	, .	2 2 1	OT TOTAL

RUSHING	NO	YDS	AVG	LG	TD
Lott	100	461	4.6	38	5
Garron	69	389	5.6	85t	2
Burton	82	260	3.2	43	2
Parilli	38	183	4.8	24	4
Crawford	41	148	3.6	34	0
West	26	90	3.5	31	0
Yewcic	11	51	4.6	13	1
Songin	8	39	4.9	11	0
Colclough	3 10	37 14	12.3 1.4	16 5	0
Schwedes Washington	10	3	3.0	3	0
Patriots	389	1675	4.3	85t	14
Opponents	350	1041	3.0	29	9
RECEIVING	NO	YDS	AVG	LG	TD
Cappelletti	45	768	17.1	53	8
Colclough	42	757	18.0	58t	9
Lott	32	333	10.4	47	6
Garron	24	341	14.2	51t	2
Stephens	19	186	9.8	31	2
Burton	13	115	8.8	45	0
Crawford	9	85 82	9.4	25 21	0
Johnson Yewcic	6	56	9.1 9.3	46	0
West	5	42	8.4	18	0
Schwedes	1	21	21.0	21	0
Shonta	1	9	9.0	9	0
Patriots	206	2795	13.6	58t	29
Opponents	241	3490	14.5	75t	27
INTERCEPTIONS	NO	YDS	AVG	LG	TD
Webb	5	153	30.6	59	2
Washington	4	45	11.3	33	0
Addison	4	17 20	4.3	10 12	0
Bruney Robotti	2	20 18	9.0	11	0
Hall	2	12	6.0	12	0
Beach	1	37	37.0	37	0
Loudd	i	12	12.0	12	0
Shonta	i	12	12.0	12	0
Patriots	22	326	14.8	59	2
Opponents	21	198	9.4	38	1
PUNTING	NO	YDS	AVG	LG	BLK
Yewcic	64	2406	37.6	64	2
Patriots	64	2406	37.6	64	2
Opponents	71	2887	40.7	70	2

PUNT RETURNS	NO	YDS	AVG	LG	TD
Bruney	23	109	4.7	11	0
Burton	8	128	16.0	62	0
Lott	1	8	8.0	8	0
Patriots	32	245	13.0	62	0
Opponents	15	245	16.3	55	2
KICK RETURNS	NO	YDS	AVG	LG	TD
Garron	16	438	27.4	89	1
Burton	15	401	26.7	91t	1
West	7	191	27.3	37	0
Long	4	24	6.0	11	0
Beach	2	38	19.0	20	0
Webb	1	21	21.0	21	0
Ratkowski	1	17	17.0	17	0
Stephens	1	6	6.0	6	0
Schwedes	1	0	0.0	0	0
Cudzik	1	0	0.0	0	0
Patriots	49	1136	23.2	91t	2
Opponents	53	1255	23.7	90t	1

2.5, Jacobs 1.0, Robutti 1.0, Hall 0.5, Team 3.0.

FIELD GOALS 1-19 20-29 30-39 40-49 50+ Cappelletti 3-3 3-7 9-14 3-3 3-7 9-14 2-8 0-0 Patriots Opponents 4-4 4-7 1-4 0-6 0-2

Cappelletti: (28G,32G,32N) (35G) (36G,35G,27N,46G) (34G,30G,22N,16G,46B) () (42N,17G,42N) (12G) (24G)(47N,27B) (33G,29N) (29G,33G,42N) (32B) (32N,35N,40N) (40G,32N,38G).

OPPONENTS: () (34G,27N,52N) () (26G) (10G, 41N,26N) (35N, 49N,24G) () (25G,42N,32N,38N) (44N) (25G,19G) (16G,60N)(23N,18G,43N, 43N) () ().

EDITORS NOTE: Due to insufficent data, the starting line-ups from 1960-67 are incomplete.

1961 Coaching Staff: Joe Collier, Defensive Backfield, Mike Holovak, Offensive Backfield, Red Miller, Offensive Line, Jerry Smith, Defensive Line.

AFL All-Stars (7): LB Tom Addison (1), DB Fred Bruney (1), WR Gino Cappelletti (1), DE Bob Dee (1), HB Larry Garron (1), DT Jim Hunt (1), G Charlie Leo (1).

Opponents		4		09	51 1	108		313
SCORING	TD	Ru	Pa	Rt	PAT	FG	s	ΤP
Cappelletti	8	0	8	0	48/50	17/32	0	147
Lott	11	5	6	0			0	66
Colclough	9	0	9	0			0	54
Garron	6	2	3	1			0	36
Parilli	5	4	0	1			0	32
Webb	4	0	0	4			0	24
Stephens	3	0	2	1			0	18
Burton	3	2	0	1			0	18
Johnson	1	0	1	0			0	6
Moore	1	0	0	1			0	6
Yewcic	1	1	0	0			0	6
Patriots	52	15	29	8	48/50	17/32	0	413
Opponents	41	9	27	5	40/40	9/23	0	313

2-Pt. Conversions: Parilli 1-1, Songin 0-1. Patriots

1-2, Opp.: 0-1.

PASSING	ATT	СМР	YARDS	CMP%	YDS/ATT	TD	<i>TD</i> %	INT	INT%	LG	SK/YDS	RATING
Songin	212	98	1429	46.2	6.74	14	6.6	9	4.2	58t	/	73.0
Parilli	198	104	1314	52.5	6.64	13	6.6	9	4.5	53	/	76.5
Yewcic	8	3	25	37.5	3.13	1	12.5	2	25.0	18t	/	46.4
Cappelletti	1	1	27	100.0	27.00	1	100.0	0	0.0	27t	/	158.3
Burton	1	0	0	0.0	0.00	0	0.0	1	0.0	0	/	0.0
Patriots	420	206	2795	49.0	6.65	29	6.9	21	5.0	58t	33/256	72.9
Opponents	479	241	3490	50.3	7.29	27	5.6	22	4.6	75t	44/408	74.0

1962 FINAL STATISTICS (9-4-1)

HEAD COACH: MIKE HOLOVAK IIM· ROSTON LINIVERSITY FIELD

9/08 L 28-42 at Dailas Texans 32.00 9/16 W 34-21 * Houston 32.27 9/21 W 41-16 10/06 W 43-14 at N.Y. Titans 14,41 10/12 L 7-27 10/19 W 24-20 San Diego 20,88 10/19 W 24-20 San Diego 20,88 10/19 W 24-20 San Diego 20,88 11/11 W 33-29 at Denver 28,18 11/11 W 33-29 at Denver 28,18 11/11 W 33-29 at Denver 28,18 11/11 W 33-29 at Denver 28,18 11/12 W 21-10 Buffalo 20,07 11/130 W 21-10 Buffalo 20,07 11/130 W 21-10 N.Y. Titans 20,01 11/209 W 20-14 at San Diego 20,08 11/209 W 20-14 at Oakland 8,00 11/209 W 20-14 at Oakland 8,00 11/209 W 20-14 at Oakland 8,00 11/209 W 20-14 at Oakland 9,00 11/20		UF	LAD		
9/16 W 34-21 "Denver 21,03 10/106 W 43-14 at N.Y. Titans 14,4 10/12 L 7-27 Dallas Texans 23,8 10/19 W 26-16 Oakland 12,5 11/103 T 28-28 at Buffalo 33,24 11/11 W 33-29 at Denver 21,03 11/123 W 21-10 Buffalo 20,03 11/130 W 24-17 N.Y. Titans 32,21 11/130 W 24-17 N.Y. Titans 20,00 11/130 W 24-17 N.Y. Titans 20,00 11/130 W 24-17 N.Y. Titans 20,00 11/130 W 20-14 at San Diego 19,88 12/16 L 0-20 at Oakland 8,00 11/130 W 20-14 at Oakland 8,00 11/130 W 20-14 at Oakland 8,00 11/130 W 20-14 at Oakland 8,00 11/130 W 20-14 at Oakland 8,00 11/130 W 20-14 at Oakland 8,00 11/130 W 20-14 at Oakland 8,00 11/130 W 20-14 at Oakland 8,00 11/130 W 20-14 at Oakland 8,00 11/13	-4 D-II T 22 000		Score	W/L	Date
9/16 W 34-21 "Denver 21,03 10/106 W 43-14 at N.Y. Titans 14,4 10/12 L 7-27 Dallas Texans 23,8 10/19 W 26-16 Oakland 12,5 11/103 T 28-28 at Buffalo 33,24 11/11 W 33-29 at Denver 21,03 11/123 W 21-10 Buffalo 20,03 11/130 W 24-17 N.Y. Titans 32,21 11/130 W 24-17 N.Y. Titans 20,00 11/130 W 24-17 N.Y. Titans 20,00 11/130 W 24-17 N.Y. Titans 20,00 11/130 W 20-14 at San Diego 19,88 12/16 L 0-20 at Oakland 8,00 11/130 W 20-14 at Oakland 8,00 11/130 W 20-14 at Oakland 8,00 11/130 W 20-14 at Oakland 8,00 11/130 W 20-14 at Oakland 8,00 11/130 W 20-14 at Oakland 8,00 11/130 W 20-14 at Oakland 8,00 11/130 W 20-14 at Oakland 8,00 11/130 W 20-14 at Oakland 8,00 11/13	at pallas lexans 32.000	а	28-42	L	9/08
9/21		*	34-21	W	9/16
10/10			41-16	W	
10/12 L 7-27 San Diego 20,88		а		W	
10/19 W 24-20 San Diego 20,88 10/26 W 26-16 Oakland 12,5* 11/103 T 28-28 at Buffalo 33,2* 11/11 W 33-29 at Denver 28,18 11/11 W 33-29 at Denver 28,18 11/13 W 21-10 Buffalo 35,25 11/23 W 21-10 N.Y. Titans 20,0* 11/30 W 24-17 N.Y. Titans 20,0* 11/30 W 24-17 N.Y. Titans 20,0* 11/30 W 24-17 N.Y. Titans 20,0* 11/30 W 24-17 N.Y. Titans 20,0* 11/30 W 24-17 N.Y. Titans 20,0* 11/30 W 24-17 N.Y. Titans 20,0* 11/30 W 24-17 N.Y. Titans 20,0* 11/30 W 24-17 N.Y. Titans 20,0* 11/30 W 24-17 N.Y. Titans 20,0* 11/30 W 24-17 N.Y. Titans 20,0* 11/30 W 24-17 N.Y. Titans 20,0* 11/30 W 24-17 N.Y. Titans 20,0* 11/30 W 24-17 N.Y. Titans 20,0* 11/40 T. Titans 20,0* T. Titans 20,0* 11/40 T. Titans 20				ï	
10/26 W 26-16 Oakland 31,25			24-20	W	10/19
11/10 W 33-29 at Denver 28,116				W	
11/11 W 33-29 at Denwer 28,18		а	28-28	T	11/03
11/18		а	33-29	W	11/11
11/23 W 21-10 Buffalo 20,01 11/30 W 24-17 N.Y. Titans 20,01 12/109 W 20-14 at San Diego 19,88 12/16 L 0-20 at 0akland 8,00 14/arvard Stadium 220 220 18/ Ryshing 100 68 18/ By Passing 114 136 18/ By Penalty 16 16 16 10/IAI NET YARDS 4736 4534 Avg. per Game 338.3 333.9 10at Olfensive Plays 943 982 Avg. per Bush 450 450 NET YARDS RUSHING 1970 1426 Net TYARDS PASSING 140,7 101,9 NET YARDS PASSING 2766 3108 Avg. per Game 140,7 101,9 NET YARDS PASSING 2766 3108 Avg. per Game 197.6 222.0 Sacked/Yards Lost 23/164 34/327 Gross Yards Passing 2930 43/327 Att./Completions 23/091 48.0 Adal Intercepted 13 32,5 PUINTS/AVERAGE 69/38.5 79/38.5 PPUNIT/RETURNS/AVG 26/5.3 1114,9 PPNALTIES/YARDS 52/456 62/554 PPNALTIES/YARDS 52/456 62/554		а		- 1	11/18
11/30 W 24-17 N.Y. Titans 20,01				W	
12/09 W 20-14 at San Diego 19,88 12/16 L 0-20 at Oakland 8,00 14/16 L 0-20 at Oakland 8,00 14/16 L 0-20 at Oakland 8,00 14/16 L 0-20 at Oakland 8,00 15/16 L 0-20 at Oakland 8,00 15/16 L 0-20 at Oakland 8,00 15/16 L 0-20 at Oakland 8,00 15/16 L 0-20 L 0-20 C 0-20 15/16 L 0-20 L 0-20			24-17	W	
12/16 L 0-20 at 0akland 8,00		а		W	
Harvard Stadium **TEAM STATISTICS Total First Downs 230 220 By Rushing 100 68 By Passing 114 136 By Penalty 16 16 16 170* 17		a	0-20	ï	12/16
Total First Downs 230 220 By Rushing 100 68 By Passing 114 136 By Penalty 16 16 TOTAL NET YARDS 4736 4534 Avg. per Game 338.3 323.9 Avg. per Flay 943 982 Avg. per Flay 5.0 4.6 NeT YARDS RUSHING 1970 1426 Total Rushing Plays 432 393 Avg. per Game 140.7 101.9 NET YARDS PASSING 2766 3108 Avg. per Game 197.6 222.0 Sacked/Yards Lost 23/164 34/327 Gross Yards Passing 2930 43/327 Att./Completions 382/195 450/216 Completion Pt. 51.0 48.0 Had Intercepted 13 25 PUNTS/AVERAGE 69/38.5 79/38.5 PUNTALTES/YARDS 52/456 62/55.3 114.9 9PRNALTIES/YARDS 52/456 62/554 <td>-,</td> <td></td> <td>iium</td> <td>ard Stad</td> <td>*Harva</td>	-,		iium	ard Stad	*Harva
By Rushing 100 68 By Passing 114 136 By Penalty 16 16 TOTAL MET YARDS 4736 4534 Avg., per Game 338.3 323.9 Avg., per Playy 5.0 4.6 BY YARDS RUSHING 1970 1426 Total Rushing Plays 432 333 Avg., per Play 45.0 4.6 Avg., per Game 140.7 101.9 NET YARDS FASSING 2766 3108 Avg. per Game 140.7 101.9 NET YARDS FASSING 2766 3108 Avg. per Game 197.6 222.0 Sacked/Yards Lost 22/164 34/327 Gross Yards Passing 2930 34335 Att./Completions 382/195 450/216 Completion Pct. 51.0 48.0 Had Intercepted 13 25 PUNTS/AVERAGE 69/38.5 79/38.5 PUNT RETURNS/AVG 26/5.3 1114.9 PUNTALTERURNS/AVG 26/5456 62/554	PATS OPP		TICS	STATIS	TEAM
By Rushing 100 68 By Passing 114 136 By Penalty 16 16 TOTAL MET YARDS 4736 4534 Avg., per Game 338.3 323.9 Avg., per Playy 5.0 4.6 BY YARDS RUSHING 1970 1426 Total Rushing Plays 432 333 Avg., per Play 45.0 4.6 Avg., per Game 140.7 101.9 NET YARDS FASSING 2766 3108 Avg. per Game 140.7 101.9 NET YARDS FASSING 2766 3108 Avg. per Game 197.6 222.0 Sacked/Yards Lost 22/164 34/327 Gross Yards Passing 2930 34335 Att./Completions 382/195 450/216 Completion Pct. 51.0 48.0 Had Intercepted 13 25 PUNTS/AVERAGE 69/38.5 79/38.5 PUNT RETURNS/AVG 26/5.3 1114.9 PUNTALTERURNS/AVG 26/5456 62/554	230 220		wns	First Do	Total F
By Passing 114 136 By Penalty 16 16 TOTAL NET YARDS 4736 4534 Avg. per Game 338.3 323.9 Total Offensive Plays 943 982 Avg. per Play 5.0 4.6 NET YARDS RUSHING 1970 1426 Total Rushing Plays 432 393 Avg. per Game 140.7 101.9 REY YARDS PASSING 2766 318.9 Avg. per Game 197.6 222.0 Sacked/Yards Lost 23/164 34/327 Gross Yards Passing 2930 4352 Att./Completions 382/195 450/216 Completion Pt. 51.0 48.0 Had Intercepted 13 25 PUNTS/AVERAGE 69/38.5 79/38.5 PUNTALTES/YARDS 52/456 62/55.3					
TOTAL NET YARDS 4736 4534 Avg., per Game 338.3 323.9 Total Offensive Plays 943 982 Avg., per Play 5.0 4.6 NET YARDS RUSHING 1970 1426 Total Rushing Plays 432 433 Avg. per Rush 4.6 3.6 Avg. per Game 140.7 101.9 Mry Apper Game 197.6 222.0 Sacked/Yards Lost 23/164 34/327 Gross Yards Passing 2930 3435 Att./Completions 382/195 450/216 Completion Pct. 51.0 48.0 Had Intercepted 13 25 PUNTS/AVERAGE 69/38.5 79/38.5 PUNTALTES/YARDS 52/456 62/55.3	114 136		ĺ	Passing	Bv I
TOTÁL NET YÁRDS 4736 4534 Avg., per Game 338.3 323.9 Total Offensive Plays 943 982 Avg. per Play 5.0 4.6 NET YARDS RUSHING 1970 1426 Total Rushing Plays 422 433 Avg. per Rush 4.6 3.6 Avg. per Game 140.7 101.9 RET YARDS PASSING 2766 3108 Avg. per Game 197.6 222.0 Sacked/Yards Lost 23/164 34/327 Gross Yards Passing 2930 3435 Att./Completion Pct. 51.0 48.0 Completion Pct. 51.0 48.0 Had Intercepted 13 25 PUNTS/AVERAGE 69/38.5 79/38.5 PENALTIES/YARDS 52/456 62/55.3	16 16			Penalty	By I
Avg. per Game 338.3 323.9 Total Offensive Plays 943 982 Avg. per Play 5.0 4.6 NET YARDS RUSHING 1970 1426 Total Rushing Plays 432 393 Avg. per Rush 4.6 3.6 Avg. per Game 140.7 101.9 RET YARDS PASSING 2766 3198 Avg. per Game 197.6 222.0 Sacked/Yards Lost 23/164 34/327 Gross Yards Passing 2930 4352 Att./Completion Pt. 51.0 48.0 Thad Intercepted 13 25 PUNTS/AVERAGE 69/38.5 79/38.5 PUNT RETURNS/AVG 26/5.3 11/4.9 PENALTIES/YARDS 52/456 62/554	4736 4534				
Total Offensive Plays 943 982 Avg., per Playy 5.0 4.6 NET YARDS RUSHING 1970 1426 Total Rushing Plays 432 333 Avg., per Rush 4.6 3.6 Avg. per Game 140.7 101.9 Net YARDS PASSING 2766 3108 Avg. per Game 197.6 222.0 Sacked/Yards Lost 23/164 34/327 Gross Yards Passing 2930 3435 Att./Completions 382/195 450/216 Completion Pct. 51.0 48.0 Had Intercepted 13 25 PUNTS/AVERAGE 69/38.5 79/38.5 PUNTALTES/YARDS 52/456 62/554	338.3 323.9				
Avg., per Play 5.0 4.6 HET YARDS RUSHING 1970 1426 Total Rushing Plays 432 393 Avg., per Rush 4.6 3.6 Avg., per Game 140.7 101.9 HET YARDS PASSING 2766 3108 Avg., per Game 197.6 222.0 Sacked/Yards Lost 23/164 34/327 Gross Yards Passing 2930 3435 Att./Completions 382/195 450/216 Completion Pct. 51.0 48.0 Completion Pct. 51.0 48.0 PUNTS/AVERAGE 69/38.5 79/38.5 PUNTS/AVERAGE 26/5.3 111/4.9 PENALTIES/YARDS 52/456 62/554		vs			
NET YARDS RUSHING 1970 14.26 Total Rushing Plays 4.32 393 Avg. per Rush 4.6 3.6 Avg. per Game 140.7 101.9 RET YARDS PASSING 2766 3108 Avg. per Game 197.6 222.0 Sacked/Yards Lost 23/164 34/327 Gross Yards Passing 2930 43/327 Completion Pt. 51.0 48.0 Had Intercepted 13 25 PUNTSAVERAGE 69/38.5 79/38.5 PENALTIES/YARDS 26/5.3 111/4.9 PENALTIES/YARDS 52/456 62/554		,-			
Avg. per Rush Avg. per Game 140.7 101.9 RET YARDS PASSING 2766 3108 Avg. per Game 197.6 222.0 Sacked/Yards Lost Gross Yards Passing 2930 3425 Att./Completions Completion Pct. Had Intercepted 13 25 PUNTS/AVERAGE 991.8 PUNT RETURNS/AVG 26/5.3 1114.9 PENALTIES/YARDS 52/456 62/554	1970 1426				
Avg. per Rush Avg. per Game 140.7 101.9 RET YARDS PASSING 2766 3108 Avg. per Game 197.6 222.0 Sacked/Yards Lost Gross Yards Passing 2930 3425 Att./Completions Completion Pct. Had Intercepted 13 25 PUNTS/AVERAGE 991.8 PUNT RETURNS/AVG 26/5.3 1114.9 PENALTIES/YARDS 52/456 62/554	432 393	s	ing Play	al Rush	Tota
Avg., per Game 140,7 101,9 NET YARDS PASSING 2766 3108 Avg. per Game 197.6 222.0 Sacked/Yards Lost 23/164 34/327 Gross Yards Passing 2930 435/32 Att./Completions 382/195 450/216 Completion Pct. 51.0 48.0 Had Intercepted 13 25 PUNTS/AVERAGE 69/38.5 79/38.5 PUNTALTES/YARDS 52/456 62/554					
Avg. per Game 197.6 222.0 Sacked/Yards Lost 23/164 34/327 Gross Yards Passing 2930 3435 Att./Completion St. 382/195 450/216 Completion Pct. 51.0 48.0 Had Intercepted 13 25 PUNTS/AVERAGE 69/38.5 79/38.5 PUNT RETURNS/AVG 26/5.3 111/4.9 PENALTIES/YARDS 52/456 62/554	140.7 101.9				
Sarked/Yards Lost 23/164 34/327 Gross Yards Passing 2930 34/35 Att./Completions 382/195 450/216 Completion Pct. 51.0 48.0 Had Intercepted 13 25 PUNTS/AVERAGE 69/38.5 79/38.5 PUNT RETURNS/AWG 26/5.3 1114.9 PENALTIES/YARDS 52/456 62/554	2766 3108		ASSING	ARDS P	NET Y
Sarked/Yards Lost 23/164 34/327 Gross Yards Passing 2930 34/35 Att./Completions 382/195 450/216 Completion Pct. 51.0 48.0 Had Intercepted 13 25 PUNTS/AVERAGE 69/38.5 79/38.5 PUNT RETURNS/AWG 26/5.3 1114.9 PENALTIES/YARDS 52/456 62/554	197.6 222.0		ame	a. per G	Ava
Att./Completions 382/195 450/216 Completion Ptt. 51.0 48.0 Had Intercepted 13 25 PUNTS/AVERAGE 69/38.5 79/38.5 PUNT RETURNS/AVE 26/5.3 11/4.9 PENALTIES/YARDS 52/456 62/554	23/164 34/327				
Att./Completions 382/195 450/216 Completion Ptt. 51.0 48.0 Had Intercepted 13 25 PUNTS/AVERAGE 69/38.5 79/38.5 PUNT RETURNS/AVE 26/5.3 11/4.9 PENALTIES/YARDS 52/456 62/554	1 2930 3435	a	s Passir	oss Yard	Gro
Completion Pct. 51.0 48.0 Had Intercepted 13 25. PUNTS/AVERAGE 69/38.5 79/38.5 PUNT RETURNS/AVG 26/5.3 11/4.9 PENALTIES/YARDS 52/456 62/554		,			
Had Intercepted 13 25 PUNTS/AVERAGE 69/38.5 79/38.5 PUNT RETURNS/AVG 26/5.3 11/4.9 PENALTIES/YARDS 52/456 62/554	51.0 48.0				
PUNTS/AVERAGE 69/38.5 79/38.5 PUNT RETURNS/AVG 26/5.3 11/4.9 PENALTIES/YARDS 52/456 62/554	13 25				
PENALTIES/YARDS 52/456 62/554	69/38.5 79/38.5				
PENALTIES/YARDS 52/456 62/554	26/5.3 11/4.9		NS/AVG	RETUR	PUNT
		T	LLS LO	LES/BA	FUMB
TOUCHDOWNS 41 36	Γ 37/20 26/10		IS	HDOWN	TOUCH
Rushing 11 14				shing	Rus
Passing 25 19	41 36			ssing	Pas
Returns 5 3	41 36 11 14				
SCORE BY PERIODS 1 2 3 4 OT TOTAL	41 36 11 14 25 19			turns	
	41 36 11 14 25 19 5 3	1	DINDS		Ret
	41 36 11 14 25 19 5 3			E BY PE	Ret SCORI

opponents		,	,,	104	33	/ .		233		
SCORING	TD	Ru	Pa	Rt	PAT	FG	s	ΤP		
Cappelletti	5	0	5	0	38/40	20/37	0	128		
Colclough	10	0	10	0			0	60		
Burton	7	2	4	1			0	42		
Garron	6	2	3	1			0	36		
Crawford	4	2	2	0			0	26		
Yewcic	2	2	0	0			0	12		
Parilli	2	2	0	0			0	12		
Romeo	1	0	1	0			0	6		
Addison	1	0	0	1			0	6		
King	1	1	0	0			0	6		
Bruney	1	0	0	1			0	6		
Hall	1	0	0	1			0	6		
Patriots	41	11	25	5	38/40	20/37	0	346		
Opponents	36	14	19	3	32/33	15/26	0	295		
2-Pt. Conversions: Crawford 1-1. Patriots 1-1.										
Opp.: 1-3.										

SECOND IN	AFL	EAST	• H0	ME S	TADI
RUSHING	NO	YDS	AVG	LG	TD
Burton	134	548	4.1	59	2
Crawford	139	459	3.3	22	2
Garron	67	392	5.9	41t	2
Yewcic	33	215	6.5	27t	2
Parilli	28	169	6.0	33t	2
King	21	144	6.9	71t	1
Lott	8	34	4.3	11	0
Colclough	1	14	14.0	14	0
Cappelletti	1	-5	-5.0	-5	0
Patriots	432	1970	4.6	71t	11
Opponents	393	1426	3.6	63t	14
RECEIVING	NO	YDS	AVG	LG	TD
Colclough	40	868	21.7	78t	10
Burton	40	461	11.5	69t	4
Romeo	34	608	17.8	62	1
Cappelletti	34	479	14.0	40	5
Crawford	22	224	10.1	44	2
Garron	18	236	8.4	63t	3
King	5	42	8.4	33	0
Webb	1	11	11.0	11	0
Lott	1	1	1.0	_1	0
Patriots	195	2930	15.0	78t	25
Opponents	216	3435	15.9	97t	19
INTERCEPTIONS	NO	YDS	AVG	LG	TD
O'Hanley	5	83	16.6	28	0
Felt	5	73	14.6	22	0
Addison	5	42	8.4	16	1
Hall	3	94	31.3	47t	1
Bruney	3	70	23.3	33t	1
Buoniconti	2	3	1.5	3	0
Shonta	2	0	0.0	0	0
Patriots	25	365	14.6	47	3
Opponents	13	55	4.2	15	1
PUNTING	NO	YDS	AVG	LG	BLK
Yewcic	69	2654	38.5	56	1
Patriots	69	2654	38.5	56	1

79 3040 38.5 75

Opponents

PUNT RETURNS	NO	YDS	AVG	LG	TD
Burton	21	122	5.8	22	0
Bruney	3	8	2.7	7	0
Buoniconti	1	8	8.0	8	0
Hall	1	0	0.0	0	0
Patriots	26	138	5.3	22	0
Opponents	11	54	4.9	15	0
KICK RETURNS	NO	YDS	AVG	LG	TD
Garron	24	686	28.6	95t	1
Burton	13	238	18.3	42	0
King	9	177	19.7	28	0
Stephens	2	46	23.0	31	0
Crawford	2	24	12.0	18	0
Loudd	1	15	15.0	15	0
Dee	1	14	14.0	14	0
Jacobs	1	0	0.0	0	0
Patriots	53	1200	22.6	95t	1
Opponents	64	1697	26.5	93t	1

1.0, Team 4.0. FIELD GOALS 1-19 20-29 30-39 40-49 50+

 Cappelletti
 7-9
 5-9
 7-11
 1-6
 0-0

 Patriots
 7-9
 5-9
 7-11
 1-6
 0-0

 Opponents
 5-7
 3-5
 3-5
 4-9
 0-0

Cappelletti: (46B) (16N,46G,20G) (28G,33G) (28G,12G,38G) (44N,47N) (13G,31N) (25G,17G,31G,11G) (38N) (35G,37G,18G,14N, 39G) (30N,26G,20N,26N) (25N) (32G) (29N,18G, 43B, 9G) (37N,44N,32N,26N).

OPPONENTS: () (49N,10N) (37B,18G) () (33G,26N,24G) (43G,27G) (19G,27N) (14N,46N) (39N,16G,19G,46G,45N) () (36G) (47N,47N,37G) (42G,42G) (19G,21G).

EDITORS NOTE: Due to insufficent data, the starting line-ups from 1960-67 are incomplete.

1962 Coaching Staff: Fred Bruney, Defensive Backfield, Marion Campbell, Defensive Line, Art Spinney, Offensive Line.

AFL All-Stars (6): LB Tom Addison (2), DB Fred Bruney (2), DE Larry Eisenhauer (1), WR Jim Colclough (1), DB Dick Felt (1), T Charlie Long (1).

PASSING	ATT	СМР	YARDS	CMP%	YDS/ATT	TD	<i>TD</i> %	INT	INT%	LG	SK/YDS	RATING
Parilli	252	140	1988	55.3	7.86	18	7.1	8	3.2	67t	/	91.8
Yewcic	126	54	903	42.9	7.17	7	5.6	5	4.0	78t	/	69.6
Garron	3	1	39	33.3	13.00	0	0.0	0	0.0	39	/	81.9
Patriots	382	195	2930	51.0	7.67	25	6.5	13	3.4	78t	23/164	84.2
Opponents	450	216	3435	48.0	7.63	19	4.2	25	5.6	97t	34/327	64.8

1963 FINAL STATISTICS (7-6-1)

HEAD COACH: MIKE HOLOVAK • FIRST IN AFL EAST • HOME STADIUM: FENWAY PARK

Date	W/L	Score		Opp.			Att.	SCORING	TD	Ru	Pa	Rt	PAT	FG	s	ΤP	PUNTING
9/08	W	38-14	*	N.Y. Je	ets		24.120	Cappelletti	2	0	2	0	35/36	22/38	0	113	Yewcic
9/14	L	13-17	at	San Di	ieao		26.097	Graham	5	0	5	0			0	30	Patriots
9/22	W	20-14	at	0akla			17.131	Crump	5	5	0	0			0	30	Opponents
9/29	ï	10-14	at	Denve			18,636	Parilli	5	5	0	0			0	30	
10/05	Ĺ	24-31	at	N.Y. Je			16,769	Garron	4	2	2	ō			0	24	PUNT RETURNS
10/11	W	20-14	uı	0akla			26,494	Colclough	3	0	3	0			0	18	Suci
10/18	W	40-21		Denve			25.418	Lott	3	2	1	Ö			0	18	Stephens
10/16	ï	21-28	at	Buffal			29,243	Romeo	3	0	3	0			0	18	Garron
11/01	W	45-3	ut	Houst			31.185	Suci	2	0	0	2			0	12	Patriots
11/10	ï	6-7		San Di			28,402	Buoniconti	1	0	0	1			0	6	Opponents
11/17	Ť	24-24		Kansa			17,20	Crawford	i	1	0	0			0	6	орронена
12/01	w	17-7		Buffal			16.981	Yewcic	1	1	0	0			0	6	KICK RETURNS
12/01	w	46-28	at	Houst			23.462	Neumann	i	0	1	0			0	6	Garron
12/14	ï	3-35	at	Kansa			12,598	Hunt	i	0	0	1			0	6	Suci
AFL PLA			αι	Kuiisu	3 City		12,330	Rudolph	0	0	0	0			1	2	Crump
12/28	W	26-8	at	Buffal	0		33.044	TEAM	0	0	0	0			i	2	Watson
1/05	ï	10-51	at	San Di			30,127	Patriots			17		35/36 2	2/38			Yates
		ge Alumn			ego		30,127	Opponents					35/35				Patriots
DUSTOIL	Colle	ye Alullili	ı ətau	lulli				2-Pt. Conve							U	231	Opponents
TEAM ST	TATIS	TICS		F	PATS		OPP	Opp.: 0-0.	13101	is. U	aw	ioiu c	r-1. Falii	ULS U-1,			opponents
TOTAL F	IRST I	DOWNS			227		222	орр о-о.									SACKS: Eisenhau
	ıshing				92		59	RUSHING		N	n	YDS	AVG	LG		TD	dolph 6.0, Antwin
	essing				115		144	Garron		17		750		47t		2	son 1.0, Team 8.0.
	enalty				20		19	Crawford			9 71	233		19		1	SUII I.U, IEdIII 6.U.
TOTAL N		RDS		4	201		3834	Yewcic			2	161		46		1	FIFT D COALS
	per Ga				00.1		273.9	Neumann			4	148		17		0	FIELD GOALS 1
		sive Plays		۰	874		842	Parilli			6	126		19		5	Cappelletti
	per Pl				4.8		4.6	Crump			9	120		21		5	Patriots 2
NET YAR				1	618		1107	Lott			5	78		7		2	Opponents (
		ng Plays			437		310	Cappelletti			1	2		2		0	
	per Ru				3.7		3.6	Patriots		43		1618		47t		16	Cappelletti: (47)
	per Ga			1	15.6		79.1	Opponents		31		1107		68t		12	
NET YAR					583		2727	opponents		31	U	1107	3.0	001		12	(49N,18G) (45N,22
	per G				4.5		194.8	RECEIVING		N	n	YDS	AVG	LG		TD	(48N,40N,37N, 37
		ds Lost			233		56/526	Colclough		4		693		56t		3	43N) (41N,43G) (33
		s Passina			816		3253	Cappelletti			4	493		38		2	
	Comple			410	/184	4	176/230	Romeo			2	418		38		3	OPPONENTS:
	oletion				14.9		48.3	Garron			6	418		76t		2	52N) (36G,38N)
	Interce				29		29	Graham			21	550		77t		5	, , , ,
PUNTS/				75/3		9	8/39.9	Crawford			0	330 89		28		0	(36N,27G,25N,45N
PUNT RI					9.3		5/13.0	Neumann			0	48		16		1	
PENALTI					614		2/1583	Crump			6	46		12		0	EDITORS NOTE: 1
		LLS LOST			9/12	۰	27/13				3					1	line-ups from 1960
TOUCHD					37		35	Lott Patriots		18		61 2816		55t 77t		17	•
Rushi		-			16		12					2816 3253		7/t 74t		1/ 21	1963 Coaching
Passi					17		21	Opponents		23	υ.	3 233	14.1	74(21	field, Marion Car
Retur					4		2	INTERCEPTI	ONC	N	_	YDS	AVG	LG		TD	
netui					7		-	Suci	UNS		U 7	277	39.6	26 98t		עו 2	Offensive Line.
SCORF	RY PF	RIODS	1	2 3	4	01	TOTAL				4	211		98t 17		0	
Patriots		6			98		327	Addison			4 3	81	6.7	35		0	AFL All-Stars (11)
Oppone		5			73		257	Felt				79	27.0 26.3	35 61		0	wine (1), LB Nick
oppose		,	- 0	- 55	,,		20,	O'Hanley			3	79 42		61 26			(2), DE Bob Dee (
								Buoniconti			3 3		14.0	26 14		0	Garron (2), DB Ro
								Hall			3 3	24 15	8.0	14		0	
								Shonta			პ 1	78	5.0				Neighbors (1), QB I
								Hunt			1	78	78.0	78t		1	

Stephens

Patriots

Eisenhauer

Opponents

PUNTING	NO	YDS	AVG	LG	BLK
Yewcic	75	2880	38.4	65	2
Patriots	75	2880	38.4	65	2
Opponents	88	3515	39.9	68	1
PUNT RETURNS	NO	YDS	AVG	LG	TD
Suci	25	233	9.3	22	0
Stephens	14	117	8.3	26	0
Garron	1	23	23.0	23	0
Patriots	40	373	9.3	26	0
Opponents	25	325	13.0	61	0
KICK RETURNS	NO	YDS	AVG	LG	TD
Garron	28	693	24.7	58	0
Suci	17	360	21.1	35	0
Crump	3	33	11.0	14	0
Watson	1	9	9.0	9	0
Yates	1	0	0.0	0	0
Patriots	50	1095	21.9	58	0
Opponents	68	1587	23.3	47	0

SACKS: Eisenhauer 9.0, Dee 7.0, Buoniconti 6.5, Rudolph 6.0, Antwine 4.0, Addison 2.5, Hall 2.0, Richardson 1.0. Team 8.0.

 FIELD GOALS
 1.19
 20-29
 30-39
 40-49
 50+

 Cappelletti
 2.3
 3.4
 12-16
 5.14
 0.1

 Patriots
 2.3
 3.4
 12-16
 5.14
 0.1

 Opponents
 0.1
 1.2
 2.9
 1.8
 0.1

Cappelletti: (47N,316,44N) (356,9N,366) (466,476) (49N,186) (45N,226) (376,326) (246,346,426,326) (23B) (48N,40N,37N, 376) (38N,366,256,37N,55N) (326,40N,43N) (41N,436) (336,38N,326,446) (146).

 OPPONENTS:
 (39N)
 (30N,316)
 ()
 (43N,38N,52N)
 ()
 (40N,42B)
 (46G)
 (12N,48N)
 (36N,27G,25N,45N)
 (37N)
 ()
 (41N,37N,49N)
 (40N,42B)
 (46G)
 (12N,48N)
 (30N,27G,25N,45N)
 (30N,316)
 ()
 (41N,37N,49N)
 (40N,42B)
 (40N,42B)
 (40N,42B)
 (40N,42B)
 (40N,42B)
 (40N,42B)
 (40N,42B)
 (40N,42B)
 (40N,42B)
 (40N,42B)
 (40N,42B)
 (40N,42B)
 (40N,42B)
 (40N,42B)
 (40N,42B)
 (40N,42B)
 (40N,42B)
 (40N,42B)
 (40N,42B)
 (40N,42B)
 (40N,42B)
 (40N,42B)
 (40N,42B)
 (40N,42B)
 (40N,42B)
 (40N,42B)
 (40N,42B)
 (40N,42B)
 (40N,42B)
 (40N,42B)
 (40N,42B)
 (40N,42B)
 (40N,42B)
 (40N,42B)
 (40N,42B)
 (40N,42B)
 (40N,42B)
 (40N,42B)
 (40N,42B)
 (40N,42B)
 (40N,42B)
 (40N,42B)
 (40N,42B)
 (40N,42B)
 (40N,42B)
 (40N,42B)
 (40N,42B)
 (40N,42B)
 (40N,42B)
 (40N,42B)
 (40N,42B)
 (40N,42B)
 (40N,42B)
 (40N,42B)
 (40N,42B)
 (40N,42B)</td

EDITORS NOTE: Due to insufficent data, the starting line-ups from 1960-67 are incomplete.

1963 Coaching Staff: Fred Bruney, Defensive Backfield, Marion Campbell, Defensive Line, Art Spinney, Offensive Line

AFL AIl-Stars (11): LB Tom Addison (3), DT Houston Antwine (1), LB Nick Buoniconti (1), WR/K Gino Cappelletti (2), DE Bob Dee (2), DE Larry Eisenhauer (2), RB Larry Garron (2), DB Ron Hall (1), G Charile Long (2), G Billy Neighbors (1), OB Babe Parilli (1).

PASSING	ATT	СМР	YARDS	CMP%	YDS/ATT	TD	<i>TD</i> %	INT	INT%	LG	SK/YDS	RATING
Parilli	337	153	2345	45.4	6.96	13	3.9	24	7.1	77t	/	52.1
Yewcic	70	29	444	41.4	6.34	4	5.7	5	7.1	57t	/	52.3
Crawford	2	2	27	100.0	13.5	0	0.0	0	0.0	15	/	118.8
Garron	1	0	0	0.0	0.0	0	0.0	0	0.0	0	/	39.6
Patriots	410	184	2816	44.9	6.87	17	4.1	29	7.1	77t	66/626	52.5
Opponents	476	230	3253	48.3	6.83	21	4.4	29	6.1	74t	56/526	60.2

22

29 353

1 0 0.0 0 0

22.0 22

12.2 62t

29 645 22.2 98t

0

1964 FINAL STATISTICS (10-3-1)

HEAD COACH: MIKE HOLOVAK • SECOND IN AFL FAST • HOME STADILIM: FENWAY PARK

Att.		
21,126		
0,568		
2,716		
5,485		
5,096		
3,279		
7,400		
5,003		
28,161		
2,308		
4,979		
7,560		
13,166		
8,021		
OPP 243		
63		
165		
15		
1360		
311.4		
933		
4.7		
1143		
356		
3.2		
81.6		
3217		
229.8		
7/428		
3645		
0/261		
49.2		
31		
41.5		
4/7.7		
/744		
3/16		
36		
10		
23		
3		

Patriots Opponents			61 65	84 81	98 69	12	22		365 297
SCORING	TD	Ru	Pa	Rt	PA	г	FG	s	ΤP
Cappelletti	7	0	7	0	36/3	36	25/39	0	155
Garron	9	2	7	0				0	54
Graham	6	0	6	0				0	36
Colclough	5	0	5	0				0	34
Burton	5	3	2	0				0	30
Romeo	4	0	4	0				0	24
Garrett	2	2	0	0				0	12
Parilli	2	2	0	0				0	12
O'Hanley	1	0	0	1				0	6
Rudolph	0	0	0	0				1	2
Patriots	41	9	31	1	36/3	36	25/39	1	365
Opponents	36	10	23	3	32/3	33	14/30	0	297
2-Pt. Conve	rsior	1 s: C	appe	ellett	i 1-1,	Col	clough	2-2	
Parilli 0-2. Pa							,		

NAK . SECO	ו עאי	IN AF	L EAS	1.1	IUMI
RUSHING	NO	YDS	AVG	LG	TD
Garron	183	585	3.2	16	2
Burton	102	340	3.3	33	3
Garrett	56	259	4.6	58	2
Parilli	34	168	4.9	32	2
Cappelletti	1	7	7.0	7	0
Yewcic	5	2	0.4	2	0
Patriots	381	1361	3.6	58	9
Opponents	356	1143	3.2	71	10
RECEIVING	NO	YDS	AVG	LG	TD
Cappelletti	49	865	17.7	58t	7
Graham	45	720	16.0	80t	6
Garron	40	350	8.8	52t	7
Colclough	32	657	20.5	59t	5
Burton	27	306	11.3	59t	2
Romeo	26	445	17.1	38	4
Garrett	8	101	12.6	57	0
Snyder	1	12	12.0	12	0
Crawford	1	11	11.0	11	0
Patriots	229	3467	15.1	80t	31
Opponents	261	3645	14.0	80t	23
INTERCEPTIONS	NO	YDS	AVG	LG	TD
Hall	11	148	13.5	50	0
Webb	6	43	7.2	25	0
Buoniconti	5	75	15.0	26	0
O'Hanley	3	120	40.0	47	1
Felt	2	10	5.0	8	0
Addison	2	4	2.0	4	0
Shonta	1	21	21.0	21	0
Dukes	1	6	6.0	6	0
Patriots	31	427	13.8	50	1
Opponents	27	485	18.0	70	1
PUNTING	NO	YDS	AVG	LG	BLK
Yewcic	73	2787	38.7	63	1
Parilli	5	180	36.0	45	0
Patriots	78	2967	38.0	63	1
Opponents	82	3401	41.5	67	1
PUNT RETURNS	NO	YDS	AVG	LG	TD
Burton	11	78	7.1	19	0
Cloutier	20	136	6.8	40	0
Stephens	5	34	6.8	11	0
	2	28	14.0	28	0
Garrett					
Garrett Patriots	38	276	7.3	40	0

KICK RETURNS	NO	YDS	AVG	LG	TD
Garrett	32	749	23.4	42	0
Garron	10	198	19.8	31	0
Burton	7	131	18.7	27	0
Dukes	2	33	16.5	17	0
Stephens	2	5	2.5	5	0
Cloutier	1	46	46.0	46	0
Romeo	1	5	5.0	5	0
0akes	1	0	0.0	0	0
Watson	1	0	0.0	0	0
Yates	1	0	0.0	0	0
Patriots	58	1167	20.1	46	0
Opponents	70	1637	23.4	93t	1

SACKS: Eisenhauer 7.5, Antwine 5.5, Buoniconti 4.5, Dee 3.5, St. Jean 3.0, Hunt 2.5, Richardson 2.5, Rudolph 2.5, Dukes 2.0, O'Hanley 1.0, Shonta 1.0, Team 2.0.

FIELD GOALS	1-19	20-29	30-39	40-49	50+
Cappelletti	6-6	5-6	5-9	8-16	1-2
Patriots	6-6	5-6	5-9	8-16	1-2
Onnonents	5-6	0-2	5-8	4-13	0-1

 Cappelletti:
 (47N, 46N, 486)
 (416, 57N,
 45N,

 26N, 326, 376, 376;
 (476, 266,
 49N, 416, 426,
 44N)

 (116, 306, 166,
 476, 146, 176)
 (486)
 (41N, 31N)
 (256)
 (30N)

 256, 336, 226, 416
 0
 (35N, 516)
 (35N, 286, 156, 45N)
 (45N)

OPPONENTS: (47N, 48N) (26N, 306, 126) (406, 47N) (326) (54N, 166, 176) (416, 33N, 376, 9B, 386) (436) () (46N, 23N, 106) (416, 336, 35N) (46N, 39N) (49N, 496, 41N) (426) (12N).

EDITORS NOTE: Due to insufficent data, the starting line-ups from 1960-67 are incomplete.

1964 Coaching Staff: Art Spinney, Offensive Line, Carl Taseff, Defensive Backs, Chuck Weber, Defensive Line/Backfield.

AFL All-Stars (9): LB Tom Addison (4), DT Houston Antwine (2), LB Nick Buoniconti (2), WR/K Gino Cappelletti (3), DE Bob Dee (3), DE Larry Eisenhauer (3), RB Larry Garron (3), C Jon Morris (1), OB Babe Parilli (2).

PASSING	ATT	CMP	YARDS	CMP%	YDS/ATT	TD	<i>TD</i> %	INT	INT%	LG	SK/YDS	RATING
Parilli	473	228	3465	48.2	7.33	31	6.6	27	5.7	80t	27/279	70.8
Garron	2	0	0	0.0	0.0	0	0.0	0	0.0	0	0/0	39.6
Yewcic	1	1	2	100.0	2.0	0	0.0	0	0.0	2	0/0	79.2
Cappelletti	0	0	0	0.0	0.0	0	0.0	0	0.0	0	1/11	
Patriots	476	229	3467	48.1	7.28	31	6.5	27	5.7	80t	29/301	70.6
Opponents	530	261	3645	49.2	6.88	23	4.3	31	5.8	80t	47/428	61.9

1965 FINAL STATISTICS (10-3-1)

HEAD COACH: MIKE HOLOVAK • THIRD IN AFL EAST • HOME STADIUM: FENWAY PARK

			ILA	D CONC			IOTOAW . IIII	ו שא	II AI I	. LAJ	. 11	OINL .	JIADIUM. I LITTIAT TANK
Date	W/L	Score		Opp.		Att.	RUSHING	NO	YDS	AVG	LG	TD	KICK RETURNS NO YDS AVG LG TD
9/11	L	7-24	at	Buffalo		45,502	Nance	111	321	2.9	20	5	Cunningham 17 374 22.0 45 0
9/19	Ĺ	10-31	at	Houston		32,445	Garron	74	259	3.5	59	1	Garrett 12 232 19.3 25 0
9/24	Ĺ	10-27	ut	Denver		26,782	Parilli	50	200	4.0	17	Ö	Burton 7 188 26.9 39 0
10/03	Ĺ	17-27	at	Kansas C	itu	26,773	Garrett	42	147	3.5	26	1	Bellino 7 138 19.7 26 0
10/03	Ĺ	10-24	αt	Oakland	ity	24.824	Burton	45	108	2.4	22	i	Garron 5 141 28.2 36 0
10/08	Ť	13-13		San Diego		20,924	Bellino	24	49	2.4	10	0	Dukes 3 45 15.0 20 0
					D			19	49 29				
10/24	L	21-30	at	Oakland		20,858	Johnson			1.5	9	0	
10/31	W	22-6	at	San Diego	0	33,366	Wilson	8	4	0.5	17	0	Johnson 2 29 14.5 16 0
11/07	L	7-23		Buffalo		24,415	Patriots	373	1117	3.0	59	8	Rudolph 1 4 4.0 4 0
11/14	L	20-30		N.Y. Jets		18,589	Opponents	425	1531	3.6	63t	10	Canale 2 0 0.0 0 0
11/21	T	10-10		Kansas C	ity	13,056							Pyne 1 0 0.0 0 0
11/28	W	27-23	at	N.Y. Jets		59,334	RECEIVING	NO	YDS	AVG	LG	TD	Patriots 60 1191 19.9 45 0
12/12	W	28-20	at	Denver		27,207	Colclough	40	677	16.9	41	3	Opponents 41 946 23.1 102t 1
12/18	W	42-14		Houston		14,508	Cappelletti	37	680	18.4	57t	9	
							Graham	25	316	12.6	33	0	SACKS: Eisenhauer 9.5, Antwine 3.5, Hunt 3.0, Buoni-
TEAM :	STATIS	TICS		PATS		OPP	Whalen	22	381	17.3	67	0	conti 2.0, Pyne 2.0, St. Jean 2.0, Addison 1.0, Hall 1.0,
TOTAL	FIRST	DOWNS		214	ļ	232	Garron	15	222	14.8	52	1	Dukes 0.5, Long 0.5, Team 2.0.
By F	Rushing	l		55		92	Romeo	15	203	13.5	36	2	,,,
By F	Passing			130		127	Nance	12	83	6.9	22	0	FIELD GOALS 1-19 20-29 30-39 40-49 50+
	enalty			29		13	Burton	10	127	12.7	73t	2	
TOTAL		RDS		3624		4131	Garrett	7	49	7.0	15	2	Cappelletti 5/5 4/7 7/11 0/2 1/2
	. per Ga			258.9		295.1	Bellino	5	74		20	0	Patriots 5/5 4/7 7/11 0/2 1/2
		sive Play	c	883		886				14.8			Opponents 11/11 3/5 5/14 3/8 0/2
	. per Pl		3	4.1		4.7	Johnson	4	29	7.3	23	0	opponents 11/11 0/0 0/11 0/0 0/2
		^{ay} USHING		1117		1531	Yewcic	1	13	13.0	13	0	0 " " (474) (220 204 257) (400)
							Patriots	193		14.8	73t	19	Cappelletti: (47N) (33G,38N,25B) (16G)
		ing Plays		373		425	Opponents	206	2891	14.0	85t	17	(18G) (13G) (21G,26B,22G) () (36N,30G,33G)
	. per Rı			3.0		3.6							(29N) (35N,30G,30G,42N) (17G) (33G,53G) ()
	. per G			79.8		109.4	INTERCEPTIONS	NO	YDS	AVG	LG	TD	(36N,20G,50N,10G,24G,31G).
		ASSING		2507		2600	Hall	3	35	11.7	29	0	(3011,200,3011,100,240,310).
	. per G			179.1		185.7	Buoniconti	3	31	10.3	26	0	
	ks/Yard			37/347		30/291	Shonta	2	46	23.0	27	0	OPPONENTS: (34N,36G,30B) (36N,36B,45G)
Gro	ss Yard	s Passing		2854		2891	Webb	2	45	22.5	45	0	(30G,18G) (14G,48G,43N,51N,36N) (47N,39N,38G,37N)
Att.	/Compl	etions		473/193		431/206	Cunningham	2	16	8.0	10	0	(40G,42N,10G) (22G,34N,19G,9G) (49N,42N)
Con	npletio	n Pct.		40.8		47.8	Hennessey	2	14	7.0	14	0	(28G,16G,32G) (16G,19G,14G) (50N,32G,37N) (25N,14G,
Had	Interc	epted		29		21	Graves	2	0	0.0	0	Ö	
PUNTS	/AVER/	AGE		82/40.1		78/42.1	Farmer	1	16	16.0	16	Ö	13G,26G)(27B) ().
PENAL	TIES/Y/	ARDS		58/537	,	72/658	Addison	i	13	13.0	13	0	
FIIMRI	FS/RA	LLS LOS	1	24/12		24/9	Dukes	i	10	10.0	10	0	EDITORS NOTE: Due to insufficent data, the starting
TOUCH				27		34	O'Hanley	i	5	5.0	5	0	line-ups from 1960-67 are incomplete.
	hing			- 8		10	Antwine	1	2	2.0	2	0	and ups from 1500 of the incomplete.
	sing			19		17			233	11.1	45	0	
	urns			0		7	Patriots	21					1965 Coaching Staff: Jesse Richardson, Defensive
Keti	uiiis						Opponents	29	365	12.6	38t	4	Line, Art Spinney, Offensive Line, Chuck Weber, Defen-
SCOPE	RY PE	RIODS	1	2 3	4 0	OT TOTAL	DUNTING	ис	VDC	AUC	10	DI "	sive Line/ Backfield.
Patriot					51		PUNTING	NO	YDS	AVG	LG	BLK	
Oppon						- 302	Yewcic	76	3094	40.7	70	2	AFL All-Stars (4): DT Houston Antwine (3), LB Nick Buon-
oppon	ents		0 0	02 3	13	- 302	Wilson	6	194	36.0	49	1	
SCORI	NG	TD Ru	Pa I	Rt PAT	FG	S TP	Patriots	82	3288	40.1	70	3	iconti (3), DE Bob Dee (4), C Jon Morris (2).
Cappel		9 0		0 27/27		7 0 132	Opponents 1 4 1	78	3281	42.1	64	0	
Nance	ictti	5 5		0 21121	11/21	0 30							
		3 1		0		0 30	PUNT RETURNS	NO	FC	YDS	AVG	LG TD	
Burton							Burton	15	0	61	4.1	12 0	
Colclou		3 0		0		0 18	Cunningham	5	0	35	7.0	13 0	
Garrett		3 1		0		0 18	Hennessey	5	0	21	4.2	9 0	
Romeo		2 0		0		0 12	Garrett	1	0	19	19.0	19 0	
Garron		2 1		0		0 12	Nance	1	0	16	16.0		
Cunnin	gham	0 0		0		1 2	Patriots	27	ŏ	152	5.6		
Team		0 0		0		1 2	Opponents	33	0	232	7.0		
Patriot	ts	27 8	19	0 27/27	17/27	2 244	opponents	აა	U	232	1.0	41 0	

PASSING	ATT	СМР	YARDS	CMP%	YDS/ATT	TD	TD%	INT	INT%	LG	SK/YDS	RATING
Parilli	426	173	2597	40.6	6.10	18	4.2	26	6.1	73t	/	50.0
Wilson	46	20	257	43.5	5.59	1	2.2	3	6.5	30	/	41.7
Yewcic	1	0	0	0.0	0.00	0	0.0	0	0.0	0	/	39.6
Patriots	473	193	2854	40.8	6.03	19	4.0	29	6.1	73t	37/347	49.1
Opponents	431	206	2891	47.8	6.71	17	3.9	21	4.9	85t	30/291	62.7

Team 0 0 0 0 0 1 1 2
Patriots 27 8 19 0 27/27 17/27 2 244
Opponent 34 10 17 7 28/28 22/40 0302

2-Pt. Conversions: Patriots 0-0; Opp. 2-6 (1-4 pass;

1-2 run)

1966 FINAL STATISTICS (8-4-2)

HEAD COACH: MIKE HOLOVAK • SECOND IN AFL EAST • HOME STADIUM: FENWAY PARK

Date	W/L	Score		Opp.	Att.	
9/10	L	0-24	at	San Diego	29,539	
9/18 9/25	W	24-10 24-43	at	Denver	25,337	
9/25 10/02	T.	24-43		Kansas City N.Y. Jets	22,641 27.255	
	W	20-10	-4	N.T. Jets Buffalo		
10/08 10/23	W	35-17	at		45,542	
10/23	W	35-17 24-21		San Diego Oakland	32,371	
11/06	W L	10-17		Denver	26,941 18,154	
11/13	W	27-21		Houston	23,426	
11/20	T	27-27	at	Kansas City	41.475	
11/27	w	20-14	at	Miami	22.754	
12/04	W	14-3	dl	Buffalo	39,350	
12/04	W	38-14	at	Houston	17,100	
12/17	W L	28-38	at	N.Y. Jets	58,921	
12/1/	L	20-30	dl		30,921	
TEAM S				PATS	OPP	
		DOWNS		243	243	
	Rushing			100	68	
	assing			121	153	
	enalty			22	22	
TOTAL				4536	4491	
	per G			324.0	320.8	
		sive Play	S	889	900 5.0 1135	
	per Pl			5.1 1963		
		USHING				
		ing Plays		471 4.2	369 3.1	
	. per Rı				3.1 81.1	
	per G	ASSING		140.2 2573	3356	
				183.8	239.7	
	per G	ds Lost		25/211	239.7	
		as Lost s Passino		2784	3565	
	ss rard Compl			393/186	509/247	
	rpletio			47.3	48.5	
				47.3	48.5	
PUNTS	Interc			76/36.5	86/38.5	
PENAL				64/601	76/757	
		AKDS LLS LOST		25/13	30/15	
TOUCH				25/13	30/15	
	hina			17	7	
Pass				20	26	
Retu				1	3	
CCODE	DV DE	RIODS	_	2 3 4	ΟΤ ΤΟΤΔΙ	

SCORE BY P Patriots Opponents	ERIO		1 58 64	<i>2</i> 111 58	3 89 61	4 57 100	0T 1	315 283
SCORING	TD	Ru	Pa	Rt	PAT	FG	5	TP.
Cappelletti	6	0	6	0	35/36	16/3	32 0	119
Nance	11	11	0	0			0	66
Garron	9	4	5	0			0	54
Graham	4	0	4	0			0	24
Whalen	4	0	4	0			0	24
Cappadonna	1	1	0	0			0	8
Bellino	1	0	1	0			0	6
Hunt	1	0	0	1			0	6
Parilli	1	1	0	0			0	6
Romeo	0	0	0	0			0	2
Patriots	38	17 :	20	1	35/36	16/3	2 0	315
Opponents	36	7	26	3	34/36	11/2	6 0	283
Opponents 36 7 26 3 34/36 11/26 0 283 2-Pt. Conversions: Cappadona 1-1, Romeo 1-1. Patriots 2-2; opp. 0-0.								

0200					•
RUSHING	NO	YDS	AVG	LG	TD
Nance	299	1458	4.9	65t	11
Garron	101	319	3.2	54	4
Cappadona	22	88	4.0	13	1
Parilli	28	42	1.5	17	1
Huarte	7	40	5.7	13	0
Garrett	13	21	1.6	5	0
Yewcic	1	-5	-5.0	-5	0
Patriots	471	1963	4.2	65t	17
Opponents	369	1135	3.1	61	7
RECEIVING	NO	YDS	AVG	LG	TD
Graham	51	673	13.2	42	4
Cappelletti	43	676	15.7	63t	6
Garron	30	416	13.9	61t	5
Whalen	29	502	17.3	45	4
Colclough	16	284	17.8	32	0
Nance	8	103	12.9	45	0
Bellino	6	77	12.8	25t	1
Romeo	2	46	23.0	29	0
Garrett	1	7	7.0	7	0
Patriots	186	2784	15.0	63t	20
Opponents	247	3565	14.4	77t	26
INTERCEPTIONS	NO	YDS	AVG	LG	TD
Hall	6	159	26.5	87	0
Hennessey	6	99	16.5	33	0
Buoniconti	4	43	10.8	41	0
Felt	2	35	17.5	32	0
Shonta	1	9	9.0	9	0
Fraser	1	3	3.0	3	0
Graves	1	0	0.0	0	0
Webb	1	0	0.0	0	0
Patriots	22	348	15.8	87	0
Opponents	21	204	9.7	32t	2
DUNTING	NO	YDS	AVG	LG	BLK
PUNTING					
Fraser	55	2044	37.2	68	2
Fraser	55 21	732	34.9	49	1
	55 21 76				

NO	FC	YDS	AVG	LG	TD
7	0	39	5.6	11	0
7	0	37	5.3	12	0
5	0	43	8.6	18	0
4	0	19	4.8	13	0
1	0	5	5.0	5	0
24	0	143	6.0	18	0
20	0	127	6.4	21	1
	7 7 5 4 1 24	7 0 7 0 5 0 4 0 1 0 24 0	7 0 39 7 0 37 5 0 43 4 0 19 1 0 5 24 0 143	7 0 39 5.6 7 0 37 5.3 5 0 43 8.6 4 0 19 4.8 1 0 5 5.0 24 0 143 6.0	7 0 39 5.6 11 7 0 37 5.3 12 5 0 43 8.6 18 4 0 19 4.8 13 1 0 5 5.0 5 24 0 143 6.0 18

KICK RETURNS	NO	YDS	AVG	LG	TD
Bellino	18	410	22.8	43	0
Cunningham	17	371	21.8	39	0
Purvis	8	185	23.1	34	0
Cappadonna	3	46	15.3	17	0
Garron	2	49	24.5	29	0
Johnson, B.	2	45	22.5	23	0
Singer	1	27	27.0	27	0
Mangum	1	8	8.0	8	0
Colclough	1	2	2.0	2	0
Johnson	1	2	2.0	2	0
Patriots	54	1145	21.2	43	0
Opponents	46	988	21.5	62	0

SACKS: Hunt 9.0, Eisenhauer 4.5, Dee 2.5, Addison 2.0, Farmer 2.0, Antwine 1.5, Fraser 1.5, Team 1.0.

 FIELD GOALS
 1.19
 20-29
 30-39
 40-49
 50+

 Cappelletti
 6/6
 1/4
 6/9
 3/11
 0/2

 Patriots
 6/6
 1/4
 6/9
 3/11
 0/2

 Opponents
 6/6
 1/5
 2/7
 2/7
 0/1

Cappelletti: (45N) (24N,446,146,326) (30G) (51N,176) (10G,47N,316,50N) (47N) (14G,45N) (34B,336,31N,20N) (28G,44G,29N) (31G,19G) (47B,32G,49G,42N) (42N,41B) (13G,35N) ().

OPPONENTS: (106,40N) (186) (116) (48N,38N,30N,176) (33N,36N,376,27N) (25N,436) (45N, 28N,52N) (366,42N) (34N, 48N) (236,406,28N) () (116) () (126).

EDITORS NOTE: Due to insufficent data, the starting line-ups from 1960-67 are incomplete.

1966 Coaching Staff: Rommie Loudd, Linebackers, Jesse Richardson, Defensive Line, Art Spinney, Offensive Line, Chuck Weber, Defensive Line/Backfield.

AFL All-Stars (11): DT Houston Antwine (4), LB Nick Buoniconti (4), WRIX Gino Cappelletti (4), DE Larry Eisenhauer (4), DT Jim Lee Hunt (2), C Jon Morris (3), FB Jim Nance (1), T Tom Neville (1), OB Babe Parilli (3), DB Chuck Shonta (1), G Len St. Jean.

PASSING	ATT	CMP	YARDS	CMP%	YDS/ATT	TD	TD%	INT	INT%	LG	SK/YDS	RATING
Parilli	382	181	2721	47.4	7.12	20	5.2	20	5.2	63t	/	66.9
Huarte	11	5	63	45.5	5.73	0	0.0	1	9.0	17	/	25.9
Patriots	393	186	2784	47.3	7.08	20	5.1	21	5.3	63t	25/211	65.7
Onnonents	509	247	3565	48 5	7.00	26	51	22	43	77t	22/209	70.7

1967 FINAL STATISTICS (3-10-1)

HEAD COACH: MIKE HOLOVAK • FIFTH IN AFL FAST • HOME STADILIM: FENWAY PARK

			IIL	D COACII	. WIIKE I
Date	W/L	Score		Opp.	Att.
9/03	L	21-26	at	Denver	35,488
9/09	L	14-28	at	San Diego	39,227
9/17	L	7-35	at	0akland	26,289
9/24	W	23-0	at	Buffalo	45,748
10/08	T	31-31	at	San Diego	23,620
10/15	W	41-10		Miami	23,955
10/22	L	14-48		Oakland	25,057
10/29	L	23-30	at	N.Y. Jets	62,784
11/05	W	18-7		Houston	19,422
11/12	L	10-33		Kansas City	23,010
11/19	L	24-29		N.Y. Jets	26,790
11/26	L	6-27	at	Houston	28,044
12/09	L	16-44		Buffalo	20,627
12/17	L	32-41	at	Miami	25,969
TEAM S	STATIS	TICS		PATS	OPP
TOTAL	FIRST	DOWNS		219	219
By F	Rushing			80	61
By F	assing			120	138
	enalty			19	20
TOTAL	NET YA	RDS		4027	4206
Avg	. per G	ame		287.6	300.4
Tota	I Offen	sive Play	S	870	871
Avg	. per Pl	ay		4.6	4.8
		USHING		1604	1350
		ing Plays		391	417
	. per Rı			4.1	3.2
	. per G			114.6	96.4
		ASSING		2423	2856
	. per G			173.1	204.0
		ds Lost		45/361	31/267
		s Passing		2784	3123
	Compl			434/191	423/211
	ıpletio			44.0	49.9
	Interc			32	17
PUNTS				65/40.5	73/41.9
PENAL				59/520	70/722
		LLS LOS1	Ī	37/22	26/15
TOUCH		S		33	48
	hing			10	12
	sing			20	28
Reti	ırns			3	8

SCORE BY PI Patriots Opponents	ERIO	DS	1 74 76	2 81 139	60	4 01 65 - 08 -	T	280 389
SCORING	TD	Ru	Pa	Rt	PAT	FG	s	ΤP
Cappelletti	3	0	3	0	29/30	16/31	0	95
Nance	8	7	1	0			0	48
Garron	5	0	5	0			0	30
Whalen	5	0	5	0			0	30
Graham	4	0	4	0			0	24
Trull	3	3	0	0			0	18
Cappadona	1	0	1	0			0	6
Charles	1	0	0	1			0	6
Cunningham	1	0	0	1			0	6
Garrett	1	0	0	1			0	6
Leo	1	0	1	0			0	6
Buoniconti	0	0	0	0			1	2
Hunt	0	0	0	0			1	2
Canale	0	0	0	0	1/1	0/0	0	1
Patriots	33	10	20	3	30/31	16/31	2	280
Opponent	48	12	28	8	44/46	19/31	n	389

OVAK • FIF	ru ik	LACI	EACT	. UA	ME
.UVAK • FIF	NO NO	I AFL YDS	AVG	• HU	TD
Nance	269	1216	4.5	53	7
Garron	46	163	3.5	20	ó
Cappadona	28	100	3.6	11	0
Parilli	14	61	4.4	18	0
Trull	19	35	1.8	10	3
Bellino	6	15	2.5	10	0
Leo	1	7	7.0	7	0
Garrett	5	7	1.4	8	0
Huarte	2	5	2.5	4	0
Graham	1	-5	-5.0	-5	0
Patriots	391	1604	4.1	53	10
Opponents	417	1350	3.2	67	12
RECEIVING	NO	YDS	AVG	LG	TD
Graham	41	606	14.8	79t	4
Whalen	39	651	16.7	41t	5
Cappelletti	35	397	11.3	35	3
Garron	30	507	16.9	66	5
Nance	22	196	8.9	36	1
Colclough	14	263	18.8	52	o.
Cappadona	6	104	17.3	42	1
Leo	1	25	25.0	25t	1
Nichols	i	19	19.0	19	0
Garrett	1	12	12.0	12	0
Romeo	1	4	4.0	4	0
Patriots	191	2784	14.6	79t	20
Opponents	211	3123	10.1	75t	28
INTERCEPTIONS	NO	YDS	AVG	LG	TD
Webb	4	91	22.8	41	0
Buoniconti	4	7	1.8	7	0
Shonta	3	57	19.0	28	0
Mitchell	3	9	3.0	9	0
Cunningham, J.	1	54	54.0	54	0
Charles	1	35	35.0	35t	0
Hall	1	4	4.0	4	0
Patriots	17	257	15.1	54t	2
Opponents	32	640	20.0	68t	7
PUNTING	NO	YDS	AVG	LG	BLK
Swanson	65	2632	40.5	62	0
Patriots	65	2632	40.5	62	0
	72	2002	44.0		4

73 306		41.9	60	0 1		
NO	FC	YDS	AVG	LG	TD	
15	8	129	8.6	18	0	
17	5	105	6.2	44	0	
6	1	124	20.7	52	0	
5	0	54	10.8	43	0	
43 31	14 12	412 252	9.6 8.1	52 39	0	
	15 17 6 5 43	NO FC 15 8 17 5 6 1 5 0 43 14	NO FC YDS 15 8 129 17 5 105 6 1 124 5 0 54 43 14 412	NO FC YDS AVG 15 8 129 8.6 17 5 105 6.2 6 1 124 20.7 5 0 54 10.8 43 14 412 9.6	NO FC YDS AVG LG 15 8 129 8.6 18 17 5 105 6.2 44 6 1 124 20.7 52 5 0 54 10.8 43 43 14 412 9.6 52	

KICK RETURNS	NO	YDS	AVG	LG	TD
Cunningham	30	627	20.9	41	0
Bellino	18	357	19.8	32	0
Leo	11	232	21.1	31	0
Garrett	4	73	18.3	20	0
Garron	3	73	24.3	26	0
Cappadona	3	26	14.5	20	0
Singer	2	29	14.5	20	0
llg _	1	10	10.0	10	0
Johnson	1	9	9.0	9	0
Patriots	73	1436	19.7	41	0
Opponents	45	946	21.0	51	0

SACKS: Antwine 6.0, Eisenhauer 6.0, Hunt 5.0, Dee 2.5, Buoniconti 1.0, Ilg 1.0, Satcher 1.0, Shonta 1.0, Philpott 0.5. Team 2.0.

FIELD GOALS	1-19	20-29	30-39	40-49	50+
Cappelletti	4/6	3/4	3/6	6/11	0/4
Patriots	4/6	3/4	3/6	6/11	0/4
Opponents	7/8	6/7	4/6	2/9	0/1

 Cappelletti:
 () (38N) () (336,236,49N,

 20N,44N,44N,456)
 (37N,51N,416) (36N,178) ()

 (146,426,336)
 (55N,406,138,126,186) (47N,246) (146)

 (400,50N,51N,30G) (40N) (416,206).

OPPONENTS: (206,96) (45N,50N,42N) () (49N,20N,39N) (326,49N) (346,35N) (126,246) (41N,146,216,266,15N) () (336,366) (406,49N) (446,47N,236) (126,116,236) (136,136).

EDITORS NOTE: Due to insufficent data, the starting line-ups from 1960-67 are incomplete.

1967 Coaching Staff: Rommie Loudd, Linebackers, Jesse Richardson, Defensive Line, Art Spinney, Offensive Line, Chuck Weber, Defensive Line/Backfield.

AFL All-Stars (7): DT Houston Antwine (5), LB Nick Buoniconti (5), RB Larry Garron (4), DT Jim Lee Hunt (3), C Jon Morris (4), FB Jim Nance (2), T Don Oakes (1).

PASSING	ATT	СМР	YARDS	СМР%	YDS/ATT	TD	TD%	INT	INT%	LG	SK/YDS	RATING
Parilli	344	161	2317	46.8	6.74	19	5.5	24	7.0	79t	29/250	58.5
Trull	81	27	442	33.3	5.46	1	1.2	7	8.6	52	11/75	20.7
Huarte	9	3	25	33.3	2.78	0	0.0	1	11.1	15	5/36	2.8
Patriots	434	191	2784	44.0	6.41	20	4.6	32	7.4	79t	45/361	50.1
Opponents	423	211	3123	49.9	7.38	28	6.6	17	4.0	75t	31/267	79.7

1968 FINAL STATISTICS (4-10)

HEAD COACH: MIKE HOLOVAK • FOURTH IN AFL EAST • HOME STADIUM: FENWAY PARK

n

76t

				COACII.	MIIIVE III	LOTAIL 1001					
Date	W/L	Score		Opp.	Att.	RUSHING	NO	YDS	AVG	LG	TD
9/08	W	16-7	at	Buffalo	38,865	Nance	177	593	3.4	30t	4
9/22	L	31-47		*N.Y. Jets	29,192	Gamble	78	311	4.0	40t	1
9/29	W	20-17	at	Denver	37,024	Thomas	88	215	2.4	25	2
10/06	L	10-41	at	Oakland	44,253	Garron	36	97	2.7	18	1
10/13	L	0-16		Houston	32,502	Sherman	25	80	3.2	17	0
10/20	W	23-6		Buffalo	21.082	Taliaferro	8	51	6.4	21	0
10/27	L	14-48	at	N.Y. Jets	62,351	Marsh	4	8	2.0	11	0
11/03	L	14-35		Denver	18,304	Johnson	2	6	3.0	6	0
11/10	L	17-27		San Diego	19,278	Cappelletti	1	2	2.0	2	0
11/17	L	17-31	at	Kansas City	48,271	Whalen	1	0	0.0	0	0
11/24	L	10-34		Miami	18,305	Corcoran	1	-1	-1.0	-1	0
12/01	W	33-14		Cincinnati	17,796	Patriots	421	1362	3.2	40t	8
12/08	ï	7-38	at	Miami	24.242	Opponents	479	1825	3.8	55t	22
12/15	ī	17-45	at	Houston	34,198						
* at Bir	minaha	ım. Ala.			- 1,	RECEIVING	NO	YDS	AVG	LG	TD
		,				Whalen	47	718	15.3	87t	7
TEAM S	STATIS	TICS		PATS	OPP	Marsh	19	331	17.4	70t	4
TOTAL	FIRST I	DOWNS		181	237	Murphy	18	268	14.9	26	0
By R	Rushing	l		69	86	Graham	16	242	15.1	34	1
By P	assing			94	123	Nance	14	51	3.6	13	0
By P	enalty			18	28	Cappelletti	13	182	14.0	30	2
TOTAL	NET YA	RDS		3127	4415	Gamble	11	55	5.0	16	1
Avg	. per Ga	ame		223.4	315.4	Thomas	10	85	8.5	32	0
		sive Play	/S	868	922	Colclough	8	136	17.0	44	0
Avg	. per Pl	ay		3.6	4.8	Scarpitto	2	49	24.5	33t	1
NET YA	RDS R	USHING		1362	1825	Garron	1	4	4.0	4	0
Tota	ıl Rushi	ng Plays		421	479	Canale	1	0	0.0	0	0
Avg	. per Rı	ısh		3.2	3.8	Patriots	160	2121	13.3	87t	16
Avg	. per Ga	ame		97.3	130.4	Opponents	200	2826	14.1	90t	20
NET YA	RDS P	ASSING		1765	2590	орронента	200	2020	14.1	301	
				126.1	405.0			YDS	AVG	LG	TD
	. per Ga	ame		120.1	185.0	INTERCEPTIONS	NO				
Avg		ame ds Lost		38/356	185.0 27/236	INTERCEPTIONS Mitchell	NO				
Avg. Sacl	ked/Yar		1			Mitchell	7	41	5.9	20	0
Avg. Sacl Gros	ked/Yar	ds Lost s Passing)	38/356	27/236	Mitchell Philpott	7	41 31	5.9 7.8	20 17	0
Avg. Sacl Gros Att.	ked/Yar ss Yard	ds Lost s Passing etions)	38/356 2121	27/236 2826	Mitchell Philpott Buoniconti	7 4 3	41 31 22	5.9 7.8 7.3	20 17 14	0 0 0
Avg Sacl Gros Att./ Com	ked/Yar ss Yard: /Compl	ds Lost s Passing etions 1 Pct.)	38/356 2121 409/160	27/236 2826 416/200	Mitchell Philpott Buoniconti Johnson	7 4 3 2	41 31 22 33	5.9 7.8 7.3 16.5	20 17 14 19	0 0 0
Avg Sacl Gros Att./ Com	ked/Yar ss Yard Compl pletion	ds Lost s Passing etions 1 Pct. epted)	38/356 2121 409/160 39.1	27/236 2826 416/200 48.1	Mitchell Philpott Buoniconti Johnson McMahon	7 4 3 2 2	41 31 22 33 27	5.9 7.8 7.3 16.5 13.5	20 17 14 19 27	0 0 0 0
Avg. Sact Gros Att., Com Had	ked/Yar ss Yard Compl pletion Interco	ds Lost s Passing etions n Pct. epted AGE)	38/356 2121 409/160 39.1 33	27/236 2826 416/200 48.1 23	Mitchell Philpott Buoniconti Johnson McMahon Charles	7 4 3 2 2	41 31 22 33 27 29	5.9 7.8 7.3 16.5 13.5 29.0	20 17 14 19 27 29	0 0 0 0 0
Avg. Sacl Gros Att./ Com Had PUNTS PENAL	ked/Yar ked/Yard Kompl pletion Interco KAVER/ TIES/Y/	ds Lost s Passing etions n Pct. epted AGE	,	38/356 2121 409/160 39.1 33 96/39.9	27/236 2826 416/200 48.1 23 81/40.5	Mitchell Philpott Buoniconti Johnson McMahon Charles Cheyunski	7 4 3 2 2 1	41 31 22 33 27 29 21	5.9 7.8 7.3 16.5 13.5 29.0 21.0	20 17 14 19 27 29 21	0 0 0 0 0
Avg. Sacl Gros Att./ Com Had PUNTS PENAL	ked/Yarks Yard /Comple npletion Interce /AVER/ TIES/Y/ LES/BA	ds Lost s Passing etions 1 Pct. epted AGE ARDS LLS LOS	,	38/356 2121 409/160 39.1 33 96/39.9 67/682	27/236 2826 416/200 48.1 23 81/40.5 70/874	Mitchell Philpott Buoniconti Johnson McMahon Charles Cheyunski Johnson	7 4 3 2 2 1 1	41 31 22 33 27 29 21 11	5.9 7.8 7.3 16.5 13.5 29.0 21.0 11.0	20 17 14 19 27 29 21	0 0 0 0 0 0
Avg. Sacl Gros Att., Com Had PUNTS PENAL FUMBL TOUCH	ked/Yarks Yard /Comple npletion Interce /AVER/ TIES/Y/ LES/BA	ds Lost s Passing etions 1 Pct. epted AGE ARDS LLS LOS	,	38/356 2121 409/160 39.1 33 96/39.9 67/682 28/20	27/236 2826 416/200 48.1 23 81/40.5 70/874 37/17	Mitchell Philpott Buoniconti Johnson McMahon Charles Cheyunski Johnson Witt	7 4 3 2 2 1 1 1	41 31 22 33 27 29 21 11 4	5.9 7.8 7.3 16.5 13.5 29.0 21.0 4.0	20 17 14 19 27 29 21 11 4t	0 0 0 0 0 0 0
Avg. Sacl Gros Att., Com Had PUNTS PENAL FUMBL TOUCH	ked/Yar ss Yard: /Compl- ipletion Interce /AVER/ TIES/Y/ LES/BA IDOWN hing	ds Lost s Passing etions 1 Pct. epted AGE ARDS LLS LOS	,	38/356 2121 409/160 39.1 33 96/39.9 67/682 28/20 26	27/236 2826 416/200 48.1 23 81/40.5 70/874 37/17 49	Mitchell Philpott Buoniconti Johnson McMahon Charles Cheyunski Johnson Witt Satcher	7 4 3 2 2 1 1 1 1	41 31 22 33 27 29 21 11 4	5.9 7.8 7.3 16.5 13.5 29.0 21.0 4.0 1.0	20 17 14 19 27 29 21 11 4t 1	0 0 0 0 0 0 0 0
Avg. Sacl Gros Att./ Com Had PUNTS PENAL' FUMBL TOUCH	ked/Yar ss Yard /Compl opletion Interce /AVER/ TIES/Y/ LES/BA IDOWN hing sing	ds Lost s Passing etions 1 Pct. epted AGE ARDS LLS LOS	,	38/356 2121 409/160 39.1 33 96/39.9 67/682 28/20 26 8	27/236 2826 416/200 48.1 23 81/40.5 70/874 37/17 49	Mitchell Philpott Buoniconti Johnson McMahon Charles Cheyunski Johnson Witt Satcher Patriots	7 4 3 2 2 1 1 1 1 1 2	41 31 22 33 27 29 21 11 4 1 220	5.9 7.8 7.3 16.5 13.5 29.0 21.0 4.0 1.0 9.6	20 17 14 19 27 29 21 11 4t 1	0 0 0 0 0 0 0 0 0
Avg Saci Gros Att., Com Had PUNTS PENAL FUMBI TOUCH Rus Pass Reti	ked/Yarks Yard: /Completion Intercol/AVER/ TIES/Y/ LES/BA IDOWN hing sing urns	ds Lost s Passing etions 1 Pct. epted AGE ARDS LLS LOS	T	38/356 2121 409/160 39.1 33 96/39.9 67/682 28/20 26 8 16 2	27/236 2826 416/200 48.1 23 81/40.5 70/874 37/17 49 22 20 7	Mitchell Philpott Buoniconti Johnson McMahon Charles Cheyunski Johnson Witt Satcher	7 4 3 2 2 1 1 1 1	41 31 22 33 27 29 21 11 4	5.9 7.8 7.3 16.5 13.5 29.0 21.0 4.0 1.0	20 17 14 19 27 29 21 11 4t 1	0 0 0 0 0 0 0 0
Avg Sacl Gros Att., Com Had PUNTS PENAL' FUMBL TOUCH Russ Retu	ked/Yarks Yard: /Completion Interce //AVER/ TIES/Y/ LES/BA IDOWN hing sing urns	ds Lost s Passing etions n Pct. epted AGE ARDS LLS LOS' S	τ 1 2	38/356 2121 409/160 39.1 33 96/39.9 67/682 28/20 26 8 16 2	27/236 2826 416/200 48.1 23 81/40.5 70/874 37/17 49 22 20 7	Mitchell Philpott Buoniconti Johnson McMahon Charles Cheyunski Johnson Witt Satcher Patriots	7 4 3 2 2 1 1 1 1 23 33	41 31 22 33 27 29 21 11 4 1 220 510	5.9 7.8 7.3 16.5 13.5 29.0 21.0 11.0 4.0 1.0 9.6 15.5	20 17 14 19 27 29 21 11 4t 1 29 94t	0 0 0 0 0 0 0 0 0 1 0 1 3
Avg Sacl Gros Att., Com Had PUNTS PENAL' FUMBL TOUCH Rus Pass Retu	ked/Yardss Yards /Completion pletion Interce /AVER/ TIES/Y/ LES/BA IDOWN hing sing urns EBY PE	ds Lost s Passing etions n Pct. epted AGE ARDS LLS LOS' S	1 2 45 5	38/356 2121 409/160 391-1 33 96/39.9 67/682 28/20 26 8 16 2	27/236 2826 416/200 48.1 23 81/40.5 70/874 37/17 49 22 20 7	Mitchell Philipott Buoniconti Johnson McMahon Charles Cheyunski Johnson Witt Satcher Patriots Opponents	7 4 3 2 2 1 1 1 1 2 3 3 3 8 8 8 8 8 8 8 8 8 8 8 8 8 8 8 8	41 31 22 33 27 29 21 11 4 1 220 510	5.9 7.8 7.3 16.5 13.5 29.0 21.0 4.0 1.0 9.6 15.5	20 17 14 19 27 29 21 11 4t 1 29 94t	0 0 0 0 0 0 0 0 0 0 1 1 0 1 3
Avg Sacl Gros Att., Com Had PUNTS PENAL' FUMBL TOUCH Russ Retu	ked/Yardss Yards /Completion pletion Interce /AVER/ TIES/Y/ LES/BA IDOWN hing sing urns EBY PE	ds Lost s Passing etions n Pct. epted AGE ARDS LLS LOS' S	1 2 45 5	38/356 2121 409/160 39.1 33 96/39.9 67/682 28/20 26 8 16 2	27/236 2826 416/200 48.1 23 81/40.5 70/874 37/17 49 22 20 7	Mitchell Philpott Buoniconti Johnson McMahon Charles Cheyunski Johnson Witt Satcher Patriots Opponents PUNTING	7 4 3 2 2 1 1 1 1 1 23 33 NO 62 34	41 31 22 33 27 29 21 11 4 1 220 510 <i>YDS</i> 2449 1382	5.9 7.8 7.3 16.5 13.5 29.0 21.0 4.0 1.0 9.6 15.5 40.6	20 17 14 19 27 29 21 11 4t 1 29 94t <i>LG</i> 57	0 0 0 0 0 0 0 0 0 0 1 0 0 1 3 3
Avg. Sacle Gross Att./ Com Had PUNTS PENAL: FUMBL TOUCH Russ Return Score Patriot Oppon	ked/Yar ss Yard: /Complingletion Interce /AVER/ TIES/Y/ LES/BA DOWN hing sing urns BY PE	ds Lost s Passing etions n Pct. epted AGE ARDS LLS LOS S	1 2 45 5 83 1	38/356 2121 409/160 39.1 33 96/39.9 67/682 28/20 26 8 16 2 2 2 2 3 4 4 5 7 6 5 6 5 6 5 6 2 2 8 1 8 1 8 1 8 1 8 1 8 1 8 1 8 1 8 1	27/236 2826 416/200 48.1 23 81/40.5 70/874 37/17 49 22 20 7	Mitchell Philipott Buoniconti Johnson McMahon Charles Cheyunski Johnson Witt Satcher Patriots Opponents PUNTING Swanson	7 4 3 2 2 2 1 1 1 1 1 1 23 33 33 <i>NOO</i> 62 34 96	41 31 22 33 27 29 21 11 4 1 220 510 705 2449 1382 3831	5.9 7.8 7.3 16.5 13.5 29.0 21.0 11.0 4.0 1.0 9.6 15.5 AVG 39.5 40.6 39.9	20 17 14 19 27 29 21 11 4t 1 29 94t LG 57 87	0 0 0 0 0 0 0 0 0 1 0 1 3
Avg. Sacl Gross Att. Com Had PUNTS PENAL FUMBL TOUCH Russ Retu Score Oppon	ked/Yar ked/Yar ss Yard /Compl npletion pletion /Interce /AVER/ /TIES/YA LES/BA IDOWN hing sing urns	ds Lost s Passing etions n Pct. epted AGE ARDS LLS LOSS S	1 2 45 ! 83 1	38/356 2121 409/160 39.1 33 96/39.9 67/682 28/20 26 8 16 2 2 27 27 3 4 47 65 62 11 89 123	27/236 2826 416/200 48.1 23 8140.5 70/874 49 22 20 7 0T TOTAL - 229 - 406 6 S TP	Mitchell Philipott Buoniconti Johnson McMahon Charles Cheyunski Johnson Witt Satcher Patriots Opponents PUNTING Swanson Scarpitto	7 4 3 2 2 1 1 1 1 1 23 33 NO 62 34	41 31 22 33 27 29 21 11 4 1 220 510 <i>YDS</i> 2449 1382 3831	5.9 7.8 7.3 16.5 13.5 29.0 21.0 4.0 1.0 9.6 15.5 40.6	20 17 14 19 27 29 21 11 4t 1 29 94t <i>LG</i> 57	0 0 0 0 0 0 0 0 0 0 1 0 0 1 3 3
Avg. Sacl Gros Att., Com Had PUNTS PENAL FUMBL TOUCH Rus Pass Return SCORE Patriot Oppon SCORII Cappell	ked/Yar ked/Yar ked/Yar kes Yard /Compl ppletion I Intercc /AVER/I ILES/YA IDOWN hing sing Jurns LES/BA IDOWN Hing sing Jurns LES/BA IDOWN Hing LES/BA Hing LES/BA Hing LES/BA Hing LES/BA Hing LES/BA Hing LES/BA Hing LES/BA Hing Hing Hing Hing Hing Hing Hing Hing	ds Lost s Passing etions n Pct. epted AGE ARDS LLS LOS S	1 2 45 ! Pa R 2 0	38/356 2121 409/160 39.1 33 96/39.9 67/682 28/20 26 8 16 2 2 27 3 4 57 65 65 2 211 89 123	27/236 2826 416/200 48.1 23 81/40.5 70/874 37/17 49 22 20 7 0T TOTAL - 29/6 6 S TP	Mitchell Philipott Buoniconti Johnson McMahon Charles Cheyunski Johnson Witt Satcher Patriots Opponents PUNTING Swanson Scarpitto Patriots Opponents	7 4 3 2 2 2 1 1 1 1 1 23 33 33 800 62 34 96 81	41 31 22 33 27 29 21 11 4 1 220 510 <i>YDS</i> 2449 1382 3831 3280	5.9 7.8 7.3 16.5 13.5 29.0 21.0 4.0 1.0 9.6 15.5 AVG 39.5 40.6 39.9 40.5	20 17 14 19 27 29 21 11 4t 1 29 94t L6 57 87 87 65	0 0 0 0 0 0 0 0 0 1 1 0 1 3 3
Avg. Sacl Gros Att. Com Hadd PUNTS PENAL: FUMBL TOUCH Rus Pass Retu SCORE Patriot Oppon SCORII Cappell Whalen	ked/Yar ked/Yar ked/Yar kes Yard /Compl ppletion I Intercc /AVER/I ILES/YA IDOWN hing sing Jurns LES/BA IDOWN Hing sing Jurns LES/BA IDOWN Hing LES/BA Hing LES/BA Hing LES/BA Hing LES/BA Hing LES/BA Hing LES/BA Hing LES/BA Hing Hing Hing Hing Hing Hing Hing Hing	ds Lost s Passing etions in Pct. epted AGE ARDS LLS LOS S	1 2 45 5 83 1 Pa R 2 0 7 0	38/356 2121 409/160 39.1 33 96/39.9 67/682 28/20 26 8 8 16 2 2 2 2 3 4 4 77 65 62 2 11 89 123	27/236 2826 416/200 48.1 23 81/40.5 70/874 37/17 49 22 20 7 07 TOTAL - 229 - 406 6 S TP 5/27 0 83 0 42	Mitchell Philipott Buoniconti Johnson McMahon Charles Cheyunski Johnson Witt Satcher Patriots Opponents PUNTING Swanson Scarpito Opponents PUNT RETURNS	7	41 31 22 33 27 29 21 11 4 1 220 510 YDS 2449 1382 3831 3280	5.9 7.8 7.3 16.5 13.5 29.0 21.0 4.0 1.0 9.6 15.5 AVG 39.9 40.5	20 17 14 19 27 29 21 11 4t 1 29 94t LG 57 87 87 65	0 0 0 0 0 0 0 0 0 1 1 3 8LK 2 2 4 0
Avg Sacl Gros Att., Com Had PUNTS PENAL: FUMBI TOUCH Rus Pass: Retu SCORE Patriol Oppon SCORII Cappele Marsh	ked/Yar ked/Yar ked/Yar kes Yard /Compl ppletion I Intercc /AVER/I ILES/YA IDOWN hing sing Jurns LES/BA IDOWN Hing sing Jurns LES/BA IDOWN Hing LES/BA Hing LES/BA Hing LES/BA Hing LES/BA Hing LES/BA Hing LES/BA Hing LES/BA Hing Hing Hing Hing Hing Hing Hing Hing	ds Lost s Passing etions of Pct. epted AGE ARDS LLS LOS'S	1 2 45 5 83 1 Pa R 2 0 7 0 4 0	38/356 2121 409/160 39.1 33 96/39.9 67/682 28/20 26 8 16 2 2 2 2 3 4 4 57 65 62 11 89 123	27/236 2826 416/200 48.1 23 81/40.5 70/874 37/17 49 22 20 7 07 TOTAL - 229 - 406 6	Mitchell Philipott Buoniconti Johnson McMahon Charles Cheyunski Johnson Wit Satcher Patriots Opponents PUNTING Swanson Scarpitto Patriots Opponents PUNT RETURNS POTER	7	41 31 22 33 27 29 21 11 4 1 220 510 <i>YDS</i> 2449 1382 3831 3280	5.9 7.8 7.3 16.5 13.5 29.0 21.0 1.0 9.6 15.5 40.6 39.5 40.6 39.9 40.5 135	20 17 14 19 27 29 21 11 4t 1 29 94t <i>LG</i> 57 87 65	0 0 0 0 0 0 0 0 0 1 1 0 1 3 8LK 2 2 4 0
Avg Sack Gros Att., Com Had PUNTS PENAL' FUMBL TOUCH Russ Pass Retu SCORE Patriot Oppon SCORII Cappell Whalen Marsh Nance	ked/Yar ked/Yar ss Yard: //Compl ppletion I Interco //AVERJ //ES/BA DOWN hing sing yurns EBY PE ts eents	ds Lost s Passing titions of Pas	1 2 45 5 83 1 Pa R 2 0 0 0 0 0	38/356 2121 409/160 39.1 33 96/39.9 67/682 28/20 26 8 16 2 2 2 3 4 67 65 62 11 89 123 26/26 11	27/236 2826 416/200 48.1 23 81/40.5 70/874 37/177 49 22 20 7 07 TOTAL 2229 - 406 6 S TP 5/27 0 83 0 42 0 24	Mitchell Philipott Buoniconti Johnson McMahon Charles Cheyunski Johnson Witt Satcher Patriots Opponents PUNTING Swanson Scarpitto Patriots Opponents PUNT RETURNS PONTER Johnson, B.	7	41 31 22 33 27 29 21 11 4 1 220 510 YDS 2449 1382 3831 3280 FC 5 8	5.9 7.8 7.3 16.5 13.5 29.0 21.0 11.0 4.0 9.6 15.5 40.6 39.9 40.5 135 34	20 17 14 19 27 29 21 11 4t 1 29 94t <i>LG</i> 57 87 65	0 0 0 0 0 0 0 0 0 1 0 1 3 8LK 2 2 4 0
Avg Sacio Gros Att Att Corn Hadd PUNTS PENAL I FOUCH Rus Passa Return Patriot Oppon SCORIE SCORE Patriot Oppon SCORIA SCORE	ked/Yar ked/Yar ss Yard: //Completion Interco //AVER/I ILES/BA	ds Lost s Passing peter peter age age age age age age age age age age	1 2 45 5 83 1 Pa R 2 0 0 0 0 1 0 0 1 0	38/356 2121 409/160 39.1 33 96/39.9 67/682 28/20 26 8 16 6 2 2 2 3 4 4 57 65 62 11 89 123 26/26 11	27/236 2826 416/200 48.1 23 81/40.5 70/874 37/17 49 22 27 07 TOTAL - 229 - 406 6 S TP 5/27 0 83 0 42 0 24 0 24 0 12	Mitchell Philipott Buoniconti Johnson McMahon Charles Cheyunski Johnson Witt Satcher Patriots Opponents PUNTING Swanson Scarpitto Opponents PUNT RETURNS Porter Johnson, B. Leo	7 4 3 2 2 1 1 1 1 1 1 23 33 33 NOO 62 34 96 81 NO 22 10 2	41 31 22 33 27 29 21 11 4 1 220 510 77 55 2449 1382 3831 3280 6 5 8	5.9 7.8 7.3 16.5 13.5 29.0 11.0 4.0 1.0 9.6 15.5 40.6 39.9 40.5 135 34 12	20 17 14 19 27 29 21 11 4t 1 29 94t 26 57 87 65 4VG 6.1 3.4 6.0	0 0 0 0 0 0 0 0 0 1 0 1 3 8 1 2 2 4 0 0
Avg Sack Gros Att., Com Had PUNTS PENAL' FUMBL TOUCH Russ Pass Retu SCORE Patriot Oppon SCORII Cappell Whalen Marsh Nance	ked/Yar ked/Yar ked/Yar ss Yard: (Completion p	ds Lost s Passing titions of Pas	1 2 45 5 83 1 Pa R 2 0 0 0 0 0	38/356 2121 409/160 39.1 33 96/39.9 67/682 28/20 26 8 16 2 2 27 3 4 57 65 65 2 211 89 123 6t PAT F 1 26/26 11	27/236 2826 416/200 48.1 23 81/40.5 70/874 37/177 49 22 20 7 07 TOTAL 2229 - 406 6 S TP 5/27 0 83 0 42 0 24	Mitchell Philipott Buoniconti Johnson McMahon Charles Cheyunski Johnson Witt Satcher Patriots Opponents PUNTING Swanson Scarpitto Patriots Opponents PUNT RETURNS PONTER Johnson, B.	7	41 31 22 33 27 29 21 11 4 1 220 510 YDS 2449 1382 3831 3280 FC 5 8	5.9 7.8 7.3 16.5 13.5 29.0 21.0 4.0 1.0 9.6 15.5 40.6 39.9 40.5 125 135 34 12 11	20 17 14 19 27 29 21 11 4t 1 29 94t <i>LG</i> 57 87 65	0 0 0 0 0 0 0 0 0 1 0 1 3 8LK 2 2 4 0

KICK RETURNS	NO	YDS	AVG	LG	TD
Porter	36	812	22.6	61	0
Johnson, B.	22	442	20.1	36	0
Marsh	4	74	18.5	27	0
Johnson, D.	3	63	21.0	26	0
Long	2	20	10.0	11	0
Thomas	1	22	22.0	22	0
Graham	1	9	9.0	9	0
Cheyunski	1	0	0.0	0	0
Gamble	1	0	0.0	0	0
Patriots	71	1442	20.3	61	0
Opponents	40	901	22.5	63	0

SACKS: Antwine 7.5. Philpott 4.0. Byrd 3.5. Buoniconti 3.0, Witt 3.0, Hunt 1.5, Cheyunski 1.0, Toner 1.0, Eisenhauer 0.5, Team 2.0.

FIELD GOALS 1-19 20-29 30-39 40-49 50+ 4/4 Cannelletti 6/7 4/6 1/8 0/2 Patriots 4/4 6/7 4/6 1/8 0/2 7/8 7/8 4/5 3/8 Opponents

Cappelletti: (10G,28G,30G) (31G) (50N,22G,42N,7G) (24G) (49N) (39G,50N,20G,49N,16G) () () (25N,45N,35G) (29G,34B, 45N,35N) (15G,49N) (27G,42B) () (42G).

OPPONENTS: (42N,47B) (30G, 27G, 27G, 48G) (27G.43N.24N) (19G.33G) (44G.40B.13B.15G.25G) (16G,11G) (12G, 23G) () (32G,33G) (40G,50N) (17G,22G) () (33N,25G) (54N,42N,16G).

STARTERS:

OFFENSE: WR Art Graham (6), Jim Colclough (4), Bill Murphy (4); LT Tom Funchess (12), Don Oakes (2); LG Justin Canale (13), Tom Funchess (1); C Jon Morris (14), RG Lennie St. Jean (13), Carl Singer (1); RT Tom Neville (13), D. Oakes (1); TE Jim Whalen (13), Bobby Nichols (1); WR Aaron Marsh (12), Gino Cappelletti (2); QB Mike Taliaferro (8), Tom Sherman (5), Jim Corcoran (1); RB R.C. Gamble (5), Jim Nance (5), Gene Thomas (3), Bill Murphy (1); FB J. Nance (7), R.C. Gamble (3), Larry Garron (2), G. Thomas (2).

DEFENSE: LE Dennis Byrd (10), Jim Lee Hunt (4); LT J.L. Hunt (10), D. Byrd (4); RE Larry Eisenhauer (8), Mel Witt (6); RT Houston Antwine (14); LLB Ed Philpott (14); MLB Nick Buoniconti (9), Jim Cheyunski (4), Ray Ilg (1); RLB Doug Satcher (13), Ed Koontz (1); LCB Leroy Mitchell (13), Daryl Johnson (1); RCB D. Johnson (10), John Charles (1), Bill Johnson (1), Art McMahon (1), L. Mitchell (1); SS J. Charles (6), Don Webb (4), B. Johnson (3), A. McMahon (1); FS D. Webb (5), J. Charles (4), A. McMahon (3), B. Johnson (1), D. Johnson (1).

1968 Coaching Staff: Claude Gibson, Defensive Backfield, Jesse Richardson, Defensive Line, Art Spinney, Offensive Line, Tom Yewcic Offensive Backfield.

AFL All-Stars (5): DT Houston Antwine (6), WR/K Gino Cappelletti (5), CB Leroy Mitchell (1), C Jon Morris (5), T Tom Neville (2).

PASSING	ATT	СМР	YARDS	CMP%	YDS/ATT	TD	TD%	INT	INT%	LG	SK/YDS	RATING
Sherman	226	90	1199	39.8	5.31	12	5.3	16	7.1	87t	19/190	45.6
Taliaferro	176	67	889	38.1	5.05	4	2.3	15	8.5	70t	18/156	26.9
Corcoran	7	3	33	42.9	4.71	0	0.0	2	28.6	14	1/10	17.9
Patriots	409	160	2121	39.1	5.19	16	3.9	33	8.1	87t	38/356	35.7
Opponents	416	200	2826	48.1	6.79	20	4.8	23	5.5	90t	27/236	63.4

37 19

59 13 197

502 8.5

5.3 24

Opponents

Patriots

0 6

0

0 6

0

Graham

Philpott

Scarpitto

Satcher

Patriots

Witt

0 0 1

Opponents 49 22 20 7 49/49 21/31 0 406

0 1 1 0

2-Pt. Conversions: Patriots 0-0, Opp. 0-0.

1 0 0 1

0 0 0 0 26 8 16 2 26/26 15/27 1 229

1969 FINAL STATISTICS (4-10)

HEAD COACH: CLIVE RUSH • TIED THIRD IN AFL EAST • HOME STADIUM: ALUMNI STADIUM (BOSTON COLLEGE)

Date				INE KOSH	יוונט יי
vate	W/L	Score		Opp.	Att.
9/14	L	7-35	at	Denver	43,679
9/21	L	0-31		Kansas City	22,002
9/28	L	23-38		0akland	19,069
10/05	L	14-23		N.Y. Jets	25,584
10/11	L	16-23	at	Buffalo	46,201
10/19	L	10-13		San Diego	18,346
10/26	L	17-23	at	N.Y. Jets	62,298
11/02	W	24-0		Houston	19,006
11/09	L	16-17		Miami	19,821
11/16	W	25-14	at	Cincinnati	27,927
11/23	W	35-21		Buffalo	25,584
11/30	W	38-23	at	Miami*	32,121
12/07	L	18-28	at	San Diego	33,146
12/14	L	23-27	at	Houston	39,215
*Tampa	ı, Fla.				
TEAM S	STATIS	TICS		PATS	OPP
TOTAL	FIRST	DOWNS		166	278
	Rushing			64	142
By F	assing			87	115
	enalty			15	21
TOTAL				3419	4810
	. per G			244.2	343.6
		sive Play	S	729	898
	. per Pl			4.7	5.4
		USHING		1489	2359
		ing Plays			528
				367	
Avg	. per R			4.1	4.5
Avg Avg	. per G	ame		4.1 106.4	4.5 168.5
Avg Avg NET YA	per G	ame ASSING		4.1 106.4 1930	4.5 168.5 2451
Avg Avg NET YA Avg	per G RDS P per G	ame ASSING ame		4.1 106.4 1930 138.6	4.5 168.5 2451 175.1
Avg Avg NET YA Avg Saci	per G RDS P per G ked/Ya	ame ASSING ame rds Lost		4.1 106.4 1930 138.6 24/261	4.5 168.5 2451 175.1 22/159
Avg Avg NET YA Avg Saci Gro:	per G RDS P per G ked/Ya	ame ASSING ame rds Lost s Passing		4.1 106.4 1930 138.6 24/261 2191	4.5 168.5 2451 175.1 22/159 2619
Avg Avg NET YA Avg Sact Gro: Att.	. per G IRDS P . per G ked/Ya ss Yard Compl	ame ASSING ame rds Lost s Passing etions		4.1 106.4 1930 138.6 24/261 2191 338/162	4.5 168.5 2451 175.1 22/159 2619 348/203
Avg Avg NET YA Avg Saci Gro: Att.i	per G RDS P per G ked/Ya ss Yard Compl	ame ASSING ame rds Lost s Passing etions n Pct.		4.1 106.4 1930 138.6 24/261 2191 338/162 47.9	4.5 168.5 2451 175.1 22/159 2619 348/203 58.3
Avg Avg NET YA Avg Saci Gro: Att., Con Had	per G RDS P per G ked/Yar ss Yard (Compl pletio Interc	ame ASSING ame rds Lost s Passing etions n Pct. epted		4.1 106.4 1930 138.6 24/261 2191 338/162 47.9 18	4.5 168.5 2451 175.1 22/159 2619 348/203 58.3 20
Avg Avg NET YA Avg Saci Gros Att.i Con Had	. per G RDS P . per G ked/Yar ss Yard (Compl pletio Interc /AVER	ame ASSING ame rds Lost s Passing etions n Pct. epted AGE		4.1 106.4 1930 138.6 24/261 2191 338/162 47.9 18 70/41.5	4.5 168.5 2451 175.1 22/159 2619 348/203 58.3 20 55/38.6
Avg Avg NET YA Avg Sacl Gro: Att., Con Had PUNTS PENAL	per G per G ked/Yar ss Yard Compl pletio Interc /AVER	ame ASSING ame rds Lost s Passing etions n Pct. epted AGE ARDS		4.1 106.4 1930 138.6 24/261 2191 338/162 47.9 18 70/41.5 77/837	4.5 168.5 2451 175.1 22/159 2619 348/203 58.3 20 55/38.6 69/810
Avg Avg NET YA Avg Saci Gro: Att.i Con Had PUNTS PENAL' FUMBI	per Garden per Garden	ame ASSING ame rds Lost s Passing etions n Pct. epted AGE ARDS LLS LOST		4.1 106.4 1930 138.6 24/261 2191 338/162 47.9 18 70/41.5 77/837 15/10	4.5 168.5 2451 175.1 22/159 2619 348/203 58.3 20 55/38.6 69/810 33/14
Avg Avg NET YA Avg Saci Gro: Att., Con Had PUNTS PENAL' FUMBI TOUCH	per Gards P. per Gards P. per Gards Yard Completion Interce JAVER JES/YA LES/BA LDOWN	ame ASSING ame rds Lost s Passing etions n Pct. epted AGE ARDS LLS LOST		4.1 106.4 1930 138.6 24/261 2191 338/162 47.9 18 70/41.5 77/837 15/10 32	4.5 168.5 2451 175.1 22/159 2619 348/203 58.3 20 55/38.6 69/810 33/14 38
Avg NET YA Avg Saci Gros Att., Con Had PUNTS PENAL FUMBI TOUCH	. per G . per G . per G ked/Yard /Compl inpletion Interc /AVER ITES/YA LES/BA IDOWN hing	ame ASSING ame rds Lost s Passing etions n Pct. epted AGE ARDS LLS LOST		4.1 106.4 1930 138.6 24/261 2191 338/162 47.9 18 70/41.5 77/837 15/10 32	4.5 168.5 2451 175.1 22/159 2619 348/203 58.3 20 55/38.6 69/810 33/14 38
Avg Avg NET YA Avg Saci Gro: Att., Con Had PUNTS PENAL' FUMBI TOUCH	. per G . per G . per G ked/Yard /Compl inpletion Interc /AVER ITES/YA LES/BA IDOWN hing	ame ASSING ame rds Lost s Passing etions n Pct. epted AGE ARDS LLS LOST		4.1 106.4 1930 138.6 24/261 2191 338/162 47.9 18 70/41.5 77/837 15/10 32	4.5 168.5 2451 175.1 22/159 2619 348/203 58.3 20 55/38.6 69/810 33/14 38

SCORE BY PA Patriots Opponents	ERIO		1 88 78	2 63 82		<i>4</i> 91 64	0T T - -	0TAL 266 316
SCORING	TD	Ru	Pa	Rt	PAT	FG	s	ΤP
Cappelletti	0	0	0	0	26/27	14/34	0	68
Frazier	7	0	7	0			0	42
Garrett	7	5	2	0			0	42
Nance	6	6	0	0			0	36
Sellers	6	0	6	0			0	36
Rademacher	3	0	3	0			0	18
Johnson	1	0	0	1			1	8
Charles	1	0	0	1			0	6
Whalen	1	0	1	0			0	6
Jones	0	0	0	0			1	2
Hammond	0	0	0	0			0	2
Patriots	32	11	19	2	26/27	14/34	2	266
Opponents	38	18	18	2	37/38	17/28	0	316
2-Pt. Conversions: Hammond 1-1, Janik 0-1, Taliaferro 0-1, Patriots 1-3, Opp. 0-0.								

IIRD IN AFL E	AST	• H0	ME ST	radii	UM: A
RUSHING	NO	YDS	AVG	LG	TD
Nance	193	750	3.9	43	6
Garrett	137	691	5.0	80t	5
Gamble	16	35	2.2	9	0
Blanks	7	30	4.3	12	0
Frazier	2	-1	-0.5	9	0
Taliaferro	12	-16	-1.3	2	0
Patriots	367	1489	4.1	80t	11
Opponents	528	2359	4.5	72	18
RECEIVING	NO	YDS	AVG	LG	TD
Garrett	29	267	9.2	34	2
Nance	29	168	5.8	27	0
Sellers	27	705	26.1	77	6
Frazier	19	306	16.1	50t	7
Rademacher	17	217	12.8	40	3
Whalen	16	235	14.7	47	1
Marsh	8	108	13.5	21	0
Gamble	7	74	10.6	20	0
Brown	6	69	11.5	15	0
Blanks	2	16 21	8.0	13 21	0
Cappelletti Richardson	1	5	21.0 5.0	5	0
Patriots	162	2191	13.5	77	19
Opponents	203	2610	12.9	76t	18
INTERCEPTIONS	NO	YDS	AVG	LG	TD
Carwell	4	114	28.5	38	0
Charles	4	46	11.5	25t	1
Philpott	4	37	9.2	16	Ö
Webb	2	32	16.0	32	0
Johnson	2	23	11.5	23	0
Cheyunski	1	37	37.0	37	0
Bramlett	1	26	26.0	26	0
Janik	1	8	8.0	8	0
Schottenheimer	1	3	3.0	3	0
Patriots	20	326	16.3	38	1
Opponents	18	225	12.5	37	1
PUNTING	NO	YDS	AVG	LG	BLK
Janik	70	2903	41.5	56	0
Patriots	70	2903	41.5	56	0
Opponents	55	2123	38.6	56	0
PUNT RETURNS	NO	FC	YDS	AVG	LG TD
Garrett	12	0	159	13.3	45 0
CII	-		42	0.0	12 0

PUNT RETURNS	NO	FC	YDS	AVG	LG	TD
Garrett	12	0	159	13.3	45	0
Carwell	5	0	43	8.6	13	0
Blanks	5	2	10	2.0	12	0
Janik	1	0	0	0.0	0	0
Gamble	0	1	0	0.0	0	0
Gladieux	0	3	0	0.0	0	0
Patriots	23	6	212	9.2	45	0
Opponents	19	21	114	6.0	64	0

KICK RETURNS	NO	YDS	AVG	LG	TD
Garrett	28	792	28.3	63	0
Marsh	6	136	22.7	41	0
Blanks	6	131	21.8	25	0
Scott	6	43	7.2	14	0
Gladieux	4	61	15.3	20	0
Carwell	1	28	28.0	28	0
Gamble	1	23	23.0	23	0
Berger	1	20	20.0	20	0
Schottenheimer	1	13	13.0	13	0
Patriots	54	1247	23.1	63	0
Opponents	56	1068	19.1	47	0

SACKS: Antwine 5.0, Hunt 3.5, Eisenhauer 3.0, Berger 2.0, Cheynunski 1.5, Carwell 1.0, Henke 1.0, Jacobs 1.0, Philpott 1.0, Witt 1.0, Team 2.0.

 FIELD GOALS
 1.19
 20-29
 30-39
 40-49
 50+

 Cappelletti
 6/7
 1/4
 6/12
 1/9
 0/2

 Patriots
 6/7
 1/4
 6/12
 1/9
 0/2

 Opponents
 8/8
 7/9
 2/8
 0/2
 0/1

Cappelletti: (23N) (47N) (50N,166) () (47N,326,29N) (46N,18N,326) (396,49N) (30N,306,41N) (22N,50N,176) (116,366,43N,45N,436,38N,33N) (49N,30N) (37N, 13G) (34N,346) (106,196,276).

OPPONENTS: (35N) (16G) (25G,27N) (34N,16G,24G,13G) (24G,22G,22G) (12G,28G,28N) (38G,37N,32G,13G) (35N) (17G,41N,31N) (55N) () (22G) () (30N,48N,13G,19G).

STARTERS:

OFFENSE: WR Charley Frazier (11), Bill Rademacher (3); LT Tom Funchess (14); L6 Mike Montler (11), Charlie Long (3); C Jon Morris (14); R6 Lennie St. Jean; RT Tom Neville (14); TE Jim Whalen (11), Barry Brown (2), C. Frazier (1); WR Ron Sellers (9), Aaron Marsh (4), B. Rademacher (1); 0B Mike Taliaferro (14); RB Carl Garrett (5), Jim Nance (5), R.C. Gamble (4); FB J. Nance (9), C. Garrett (1), R.C. Gamble (1)

DEFENSE: LE Karl Henke (7), Ray Jacobs (5), John Cagle (1), Mel Witt (1); LT Jim Lee Hunt (14); RE Larry Eisenhauer (13), Ron Berger (1); RE Houston Antwine (14); LLB Ed Phillipott (14); MLB Jim Cheyunski (14); John Bramlett (12), Marty Schottenheimer (1), J.R. William (1); LCB Larry Carwell (13), John Outlaw (1); RCB Daryl Johnson (14); SJ John Charles (11), Don Webb (2), Tom Janik (1); FS D. Webb (12), J. Charles (2).

1969 Coaching Staff: Bruce Beatty, Offensive Line, Bill Elias, Defensive Backfield, John Mazur, Offensive Backfield, John Meyer, Linebackers, Jesse Richardson, Defensive Line, Jerry Stoltz, Receivers.

AFL AII-Stars (5): RB Carl Garrett (1), DT Jim Lee Hunt (4), C Jon Morris (6), WR Ron Sellers (1), QB Mike Taliaferro (1), S Don Webb (1).

PASSING	ATT	CMP	YARDS	CMP%	YDS/ATT	TD	TD%	INT	INT%	LG	SK/YDS	RATING
Taliaferro	331	160	2160	48.3	6.53	19	5.7	18	5.4	77	24/261	66.0
Hammond	6	2	31	33.3	5.17	0	0.0	0	0.0	18	0/0	51.4
Garrett	1	0	0	0.0	0.0	0	0.0	0	0.0	0	0/0	39.6
Patriots	338	162	2191	47.9	6.48	19	5.6	18	5.3	77	24/261	65.6
Opponents	348	203	2610	58.3	7.50	18	5.2	20	5.7	76t	22/159	75.2

1970 FINAL STATISTICS (2-12)

HEAD COACH: CLIVE RUSH (1-6), JOHN MAZUR (1-6) • FIFTH IN AFC EAST • HOME STADIUM: HARVARD STADIUM

		,,,,,,,,,,	·		1. 0/, 50
Date	W/L	Score		Opp.	Att.
9/20	W	27-14		Miami	32,607
9/27	L	21-31		N.Y. Jets	36,040
10/04	L	6-14		Baltimore	38,235
10/11	L	10-23	at	Kansas City	50,698
10/18	L	0-16		N.Y. Giants	39,091
10/25	L	3-27	at	Baltimore	60,240
11/01	L	10-45		Buffalo	31,148
11/08	L	0-31	at	St. Louis	46,466
11/15	L	14-16		San Diego	30,597
11/22	L	3-17	at	N.Y. Jets	61,822
11/29	W	14-10	at	Buffalo	31,427
12/06	L	20-37	at	Miami	51,032
12/13	L	14-35		Minnesota	37,819
12/20	L	7-45	at	Cincinnati	60,157
TEAM S	STATIS	TICS		PATS	OPP
TOTAL	FIRST	DOWNS		184	242
By F	Rushing	1		63	115
By F	assing			98	105
By F	enalty			23	22
TOTAL	NET Y	ARDS		2626	4261
Avg	per G	ame		187.6	304.4
Tota	ıl Offer	sive Play	S	768	865
Avg	per Pl	ay		3.4	4.9
NET YA	RDS R	USHING		1040	2074
Tota	l Rush	ing Plays		334	503
Avg	per R	ush		3.1	4.1
Avg	per G	ame		74.3	148.1
NET YA	RDS P	ASSING		1586	2187
Avg	per G	ame		113.3	156.2
Sac	ks/Yard	ls Lost		42/389	28/243
Gro	ss Yard	s Passing		1975	2430
Att.	Compl	etions		392/176	334/177
	npletio			44.9	53.0
Had	Interc	epted		28	8
PUNTS	/AVER	AGE		86/39.1	63/43.8
PENAL	TIES/Y	ARDS		88/849	101/1096
		LLS LOST	Ī	18/13	33/17
TOUCH	DOWN	IS		18	44
Rus	hing			11	20
Pas	sing			7	19
Reti	ırns			0	5

SCORE BY PERIODS			1	2	3	4 (11	UIAL
Patriots			13	50	41	45 (149
Opponents			92	131	55	83 ()	361
SCORING	TD	Ru	Pa	Rt	PAT	FG	s	ΤP
Nance	7	7	0	0			0	42
Cappelletti	0	0	0	0	12/13	6/15	0	30
Garrett	4	4	0	0			0	24
Sellers	4	0	4	0			0	24
Turner	2	0	2	0			0	12
Gogolak	0	0	0	0	5/5	2/7	0	11
Knief	1	0	1	0			0	6
Patriots	18	11	7	0	17/18	8/22	0	149
Opponents	44	20	19	5	44/44	17/28	1	361

CCORE BY REDIONE 4

I MAZUK (I	UJ "	LILI	п III <i>I</i>	456	EAJI
RUSHING	NO	YDS	AVG	LG	TD
Nance	145	522	3.6	21	7
Garrett	88	272	3.1	26	4
Lawson	56	99	1.8	15	0
Kapp	20	71	3.6	14	0
Blanks	13	44	3.4	12	0
Ray	5	13	2.6	4	0
Taliaferro	3	11	3.7	6	0
Gladieux	4	8	2.0	8	0
Patriots	334	1040	3.1	26	11
Opponents	503	2074	4.1	56t	20
RECEIVING	NO	YDS	AVG	LG	TD
Sellers	38	550	14.5	48	4
Turner	28	428	15.3	43	2
Garrett	26	216	8.3	29	0
Nance	26	148	5.7	16	0
Brown	15	145	9.7	22	0
Beer	11	150	13.6	25	0
Lawson	11	113	10.3	19	0
Frazier	9	86	9.6	16	0
Blanks	5	49	9.8	18	0
Rademacher	4	51	12.8	16	0
Knief	3	39	13.0	22t	1
Patriots	176	1975	11.2	48	7
Opponents	177	2430	13.7	60t	19
INTERCEPTIONS	NO	YDS	AVG	LG	TD
Johnson	2	51	25.5	42	0
McMahon	1	72	72.0	72	0
Philpott	1	23	23.0	23	0
Scott	1	18	18.0	18	0
Bramlett	1	16	16.0	16	0
Webb	1	2	2.0	2	0
Williamson	1	2	2.0	2	0
Patriots	8	184	23.0	72	0
Opponents .	28	302	10.8	59t	2
PUNTING	NO	YDS	AVG	LG	BLK
Janik	86	3364		57	1
Patriots	86	3364		57	1
Opponents	63	2758	43.8	67	0
DIINT DETIIDNE	NO.	EC 1	/nc	AUC	IC T

PUNT RETURNS	NO	FC	YDS	AVG	LG	TD
Garrett	17	0	168	9.9	62	0
Blanks	9	4	83	9.2	22	0
Carwell	3	0	48	16.0	45	0
Johnson	2	3	6	3.0	6	0
Lawson	1	1	0	0.0	0	0
Gladieux	0	1	0	0.0	0	0
Patriots	32	9	305	9.5	62	0
Opponents	42	16	303	7.2	54	0

SACKS: Berger 9.0, Antwine 6.0, Lassiter 3.5, Hunt 2.5, Bramlett 2.0, Cheynunski 1.5, Johnson 1.0, Philpott 0.5, Team 2.0. Patriots 28.0, Opponent 42.0.

AFL All-Star (1): C Jon Morris (7).

NO	YDS	AVG	LG	TD
25	546	21.8	52	0
24	511	21.3	30	0
7	152	21.7	29	0
1	30	30.0	30	0
1	24	24.0	24	0
1	8	8.0	8	0
1	4	4.0	4	0
1	0	0.0	0	0
1	0	0.0	0	0
62	1275	20.6	56	0
41	841	20.5	96t	2
	25 24 7 1 1 1 1 1 1 62	25 546 24 511 7 152 1 30 1 24 1 8 1 4 1 0 1 0 62 1275	25 546 21.8 24 511 21.3 7 152 21.7 1 30 30.0 1 24 24.0 1 8 8.0 1 4 4.0 1 0 0.0 1 0 0.0 62 1275 20.6	25 546 21.8 52 24 511 21.3 30 7 152 21.7 29 1 30 30.0 30 1 24 24.0 24 1 8 8.0 8 1 4 4.0 4 1 0 0.0 0 1 0 0.0 0 62 1275 20.6 56

FIELD GOALS	1-19	20-29	30-39	40-49	50÷
Cappelletti	2/3	3/4	0/2	1/5	0/1
Gogolak	1/1	0/0	1/2	0/3	0/1
Patriots	3/4	3/4	1/4	1/8	0/2
Opponents	4/4	4/7	5/6	4/8	0/3

Cappelletti: (416,50N,226) (40N) (44N, 136,23B,47N,256) (256) (14N) () () () () (35N,96) () (49B,39B) () ().

Gogolak: ()()()()()()(15G,40N,47N)(34N,32G)(48B)()(50N)()()()()().

 OPPONENTS:
 (22N)
 (256)
 (35N)
 (426,446,50N,246)

 (146,186,50N,226)
 (126,486)
 (206,47N)
 (436)

 (45N,25N,23N)
 (376,50N,43N)
 (376)
 (156,396,306)

 (40N) (376)
 (376)
 (376)
 (376)

STARTERS:

OFFENSE: WR Bake Turner (13), Charley Frazier (1); LT Tom Funchess (7), Mike Montler (7); LG Gary Bugenhagen (6), M. Montler (5), T. Funchess (3); C Jon Morris (14); RG Lennie St. Jean (14); RT Tom Neville (13), Rex Mirich (1); TE Barry Brown (10), Tom Beer (4); WR Ron Sellers (13), Bill Rademacher (1); OB Joe Kapp (10), Mike Taliaferro (4); RB Carl Garrett (8), Jim Nance (5), Odell Lawson (1); FB J. Nance (8), C. Garrett (4), O. Lawson (1), Eddie Ray (1).

DEFENSE: LE Mel Vitt (6), Ike Lassiter (5), Dennis Wirgowski (2), T. Funchess (1); I. T Jim Lee Hunt (13), R. Mirich (1); R. Rom Berger (12), D. Wirgowski (2); BE Houston Antwine (14); LLB Ed Phillipott (12), Mike Ballou (2); MLB Jim Cheyunski (11), Marty Scholtenheimer (3); RLB John Bramlett (11), M. Ballou (2), M. Schottenheimer (1); LCB Larry Carwell (8), Randy Beverly (3), Clarence Scott (2), Art McMahon (1); RCB Daryl Johnson (12), L. Carwell (1), C. Scott (1); SS C. Scott (10), Don Webb (2), A. McMahon (1), D. Johnson (1); FS D. Webb (12), D. Johnson (1), C. Scott (1).

1970 Coaching Staff: Bruce Beatty, Offensive Line, Bill Elias, Defensive Backfield, John Mazur, Offensive Backfield, John Meyer, Linebackers, Jerry Richardson, Defensive Line, Jerry Stoltz, Receivers.

PASSING	ATT	CMP	YARDS	CMP%	YDS/ATT	TD	<i>TD</i> %	INT	INT%	LG	SK/YDS	RATING
Карр	219	98	1104	44.7	5.04	3	1.4	17	7.8	48	27/231	32.6
Taliaferro	173	78	871	45.1	5.03	4	2.3	11	6.4	45	15/158	41.8
Patriots	392	176	1975	44.9	5.04	7	1.8	28	7.1	48	42/389	36.7
Onnonents	334	177	2430	53.0	7.28	19	5.7	8	2.4	60t	28/243	85.5

1971 FINAL STATISTICS (6-8)

HEAD COACH: JOHN MAZUR • TIED THIRD IN AFC EAST • HOME STADIUM: SCHAEFER STADIUM

		HEAL	U	JACH: JUH	N WAZU
Date	W/L	Score		Opp.	Att.
9/19	W	20-6		0akland	55,405
9/26	L	7-34		Detroit	61,054
10/03	L	3-23		Baltimore	61,232
10/10	W	20-0		N.Y. Jets	61,357
10/17	L	3-41	at	Miami	58,822
10/24	L	21-44	at	Dallas	65,708
10/31	L	10-27	at	San Francisco	45,092
11/07	W	28-20		Houston	53,155
11/14	W	38-33		Buffalo	57,446
11/21	L	7-27	at	Cleveland	65,238
11/28	L	20-27	at	Buffalo	27,166
12/05	W	34-13		Miami	61,457
12/12	L	6-13	at	N.Y. Jets	63,175
12/19	W	21-17	at	Baltimore	57,942
TEAM S	STATIS	TICS		PATS	OPP
TOTAL	FIRST	DOWNS		190	237
	Rushing			85	106
	assing			94	111
	enalty			11	20
		n: Made/A	Att.	72/198	81/208
	d Dowr			36.3	38.9
TOTAL				3556	4072
	. per G			254.0	290.9
		isive Play	S	786	856
	. per Pl			4.5	4.8
		USHING		1669	1918
		ing Plays		419	481
	. per Rı			4.0	4.0
Avg	. per G	ame		119.2	137.0
		ASSING		1887	2154
	per G			134.8	153.9
		rds Lost		36/319	25/249
		s Passing		2206	2403
	Compl			330/159	350/170
	pletio			48.2	48.6
	Interc			16	15
PUNTS				87/37.3	66/38.8
PENAL				67/657	60/559
LONCH		LLS LOST		26/16	35/14
		13		29 7	35 14
	hing			19	14
Pas: Reti				19	16 5
Kett	II IIS			3	

Patriots Opponents			41 82	64 105		64 0 84 0		238 325
SCORING	TD	Ru	Pa	Rt	PAT	FG	s	ΤP
Gogolak	0	0	0	0	28/28	12/21	0	64
Vataha	9	0	9	0			0	54
Nance	5	5	0	0			0	30
Beer	3	0	3	0			0	18
Sellers	3	0	3	0			0	18
Moss	2	0	1	1			0	12
Garrett	2	1	1	0			0	12
Bryant	1	0	1	0			0	6
Maitland	1	1	0	0			0	6
Carwell	1	0	0	1			0	6
Crabtree	1	0	1	0			0	6
Outlaw	1	0	0	1			0	6
Team	0	0	0	0	0/1		0	0
Patriots	29	7	19	3	28/29	12/21	0	238

Opponents 35 14 16 5 34/35 27/36 0 325

2 3 4 OT TOTAL

Gladieux

Gardin

Patriots

Opponents

31 17 181

SCORE BY PERIODS 1

TIED THIRI) IN	AFC E	AST	• H0	ME S
RUSHING	NO	YDS	AVG	LG	TD
Garrett	181	784	4.3	38	1
Nance	129	463	3.6	50t	5
Plunkett	45	210	4.7	16	0
Gladieux	37	175	4.7	31	0
Maitland	13	25	1.9	6	1
Lawson	8	8	1.0	6	0
Bryant	4	1	0.3	1	0
Crabtree	2	11	5.5	18	0
Neville	0	-8	-	-8	0
Patriots	419	1669	4.0	50t	7
Opponents	481	1918	4.0	56t	14
RECEIVING	NO	YDS	AVG	LG	TD
Vataha	51	872	17.1	88t	9
Garrett	22	265	12.0	80t	1
Nance	18	95	5.3	12	0
Sellers	14	222	15.9	49	3
Bryant	14	212	15.1	48	1
Beer	12	191	15.9	31t	3
Moss	9	124	13.8	20t	1
Crabtree	9	120	13.3	31t	1
Gladieux	6	60	10.0	25	0
Rucker	2	24	12.0	19	0
Sykes	1	15	15.0	15	0
Maitland	1	6	6.0	6	0
Patriots	159	2206	13.9	88t	19
Opponents	170	2403	14.1	74t	16
INTERCEPTIONS	NO	YDS	AVG	LG	TD
Carwell	5	72	14.4	53t	1
Kiner	4	25	6.3	14	0
Outlaw	3	89	29.7	60t	1
Beverly	2	19	9.5	19	0
Cheyunski	1	24	24.0	24	0
Patriots	15	229	15.3	60t	2
Opponents	16	157	9.8	25t	1
PUNTING	NO	YDS	AVG	LG	BLK
Janik	87	3249	37.3	58	0
Patriots	87	3249	37.3	58	0
Opponents	66	2564	38.8	64	1
PUNT RETURNS	NO	FC	YDS	AVG	LG TL
Bryant	10	1	24	2.4 15.5	16 (

19

14 3.5 5 0

0.0

9 0

5.8 50 0

78 68t 1

MIL JI	ADIUM. JUMA	LI LN	JIAL	/IUINI		
TD	KICK RETURNS	NO	YDS	AVG	LG	TD
1	Garrett	24	538	22.4	37	0
5	Gardin	14	321	22.9	34	0
0	Bryant	10	252	25.2	45	0
0	Gladieux	6	85	14.2	20	0
1	Lawson	2	47	23.5	25	0
0	Rucker	2	45	22.5	21	0
0	Maitland	2	40	20.0	21	0
0	Mallory	1	19	19.0	19	0
0	Hagen	1	7	7.0	7	0
7	Janik	1	0	0.0	0	0
14	Webb	1	0	0.0	0	0
	Patriots	64	1354	21.2	45	0
TD 9	Opponents	49	1427	29.1	94t	1
1	CACKS: Kinor 6 5	Adams	5 N La	ccitar A	O Roro	or 3

SACKS: Kiner 6.5, Adams 5.0, Lassiter 4.0, Berger 3.0, May 2.5, Weisacosky 2.0, Philpott 1.0, Rowe 1.0, Weisaeosky 1.0. Patriots 26.0, Opponents 36.0.

 FIELD GOALS
 1-19
 20-29
 30-39
 40-49
 50+

 Gogolak
 1/1
 1/3
 6/7
 3/7
 1/3

 Patriots
 1/1
 1/3
 6/7
 3/7
 1/3

 Opponents
 8/9
 4/5
 5/6
 9/14
 1/2

Gogolak: (466,226) (-) (346,468,46N) (36N,53N) (516) () (51N,48N,326) (25N) (386) (20B) (406,176) (376,356) (346,476) (47B).

 OPPONENTS:
 (21N)
 (236,276)
 (426,416,506)
 ()

 (346,46N,426)
 (166,176,45N,126)
 (356,416,40N)
 (256,416,37N)
 (176,486,176,126)
 (346,15N,316)

 (51N,486,416)
 (266,306)
 (166,42N,426)
 (126,40N)
 (126,40N)

STARTERS:

OFFENSE: WR Randy Vataha (13), Alfred Sykes (1); LT Mike Montler (14); L B Halvor Hagen (14); C Jon Morris (13), Bill Lenkaitis (1); RE Lennie St. Jean (13), B. Lenkaitis (1); RT Tom Neville (14); TE Tom Beer (8), Roland Moss (6); WR Ron Sellers (8), Fric Crabtree (4), Hubie Bryant (2); OB Jim Plunkett (14); RB Carl Garrett (14); FB Jim Nance (13), Odell Lawson (1).

DEFENSE: LE Ike Lassiter (12), Art May (2); LT Dave Rowe (9), Ron Berger (5); RE Dennis Wirgowski (8), A. May (5), R. Berger (1); RT Julius Adams (11), Houston Antwine (3); LLB Ed Weisacosky (10), Ed Philipott (4); MLB Jim Cheyunski (14); RLB Steve Kiner (14); LCB Larry Carwell (11), Randy Beverly (2), Perry Pruett (1); RCB John Outlaw (13), Rickie Harris (1); SS R. Harris (6), Clarence Scott (4), Don Webb (4); FS D. Webb (8), R. Harris (3), Tom Janik (2), J. Outlaw (1).

1971 Coaching Staff: Bruce Beatty, Offensive Line, Dick Evans, Defensive Line, Tom Fletcher, Defensive Backfield, John Meyer, Linebackers, Sam Rutigliano, Off. Backs/Receivers, Jerry Stoltz, Receivers.

PASSING	ATT	CMP	YARDS	CMP%	YDS/ATT	TD	TD%	INT	INT%	LG	SK/YDS	RATING
Plunkett	328	158	2158	48.2	6.58	19	5.8	16	4.9	88t	36/319	68.6
Gladieux	2	1	48	50.0	24.0	0	0.0	0	0.0	48	0/0	95.8
Patriots	330	159	2206	48.2	6.68	19	5.8	16	4.8	88t	36/319	69.1
Opponents	350	170	2403	48.6	6.87	16	4.6	15	4.3	74t	25/249	68.5

1972 FINAL STATISTICS (3-11)

HEAD COACH: JOHN MAZUR (2-7), PHI T • HOME STADIUM: SCHAEFER STADIUM

Date				IN MALUK	
	W/L	Score		Opp.	Att.
9/17	L	7-31		Cincinnati	60,999
9/24	W	21-20		Atlanta	60,999
10/01	W	24-23		Washington	60,999
10/08	L	14-38	at	Buffalo	41,749
10/15	L	13-41		N.Y. Jets	60,999
10/22	L	3-33	at	Pittsburgh	46,081
10/29	L	10-34	at	N.Y. Jets	62,867
11/06	L	17-24		Baltimore	60,999
11/12	L	0-52	at	Miami	80,010
11/19	L	24-27		Buffalo	60,999
11/26	ī	0-31	at	Baltimore	54.907
12/03	ī	21-37		Miami	60,999
12/10	w	17-10	at	New Orleans	64.889
12/17	ï	21-45	at	Denver	51,656
12,17		21 10	ut	Deniter	01,000
TEAM S	TATIS	TICS		PATS	0PP
TOTAL F	IRST	DOWNS		236	288
By R	ushing	1		89	143
By P	assing			126	124
By P	enalty			24	21
Third	d Dow	n: Md/Att		66/188	96/192
Third	Dow	n: Eff.		35.1	50.0
TOTAL I	NET YA	ARDS		3647	5248
	per G			260.5	374.9
Total	Offer	sive Play	S	840	888
	per Pl			4.3	5.9
		USHING		1532	2717
		ing Plays		386	548
	per R			4.0	5.0
	per G			109.4	194.1
NET YA				2127	2522
	per G			151.9	180.1
		rds Lost		44/452	15/101
		s Passino		2579	2623
		etions		412/198	325/174
	pletio			48.1	53.5
	Interc			28	10
PUNTS/				75/38.1	48/40.4
PENALT				66/761	88/862
		LLS LOS		26/10	22/12
				24	54
TOUCH		13		13	27
TOUCH					
Rush				10	2.4
	ing			10 1	24 3

								_	,
SCORING	TD	Ru	Pa	Rt	PAT	FG	s	ΤP	
Garrett	5	5	0	0			0	30	
Gogolak	0	0	0	0	9/9	6/8	0	27	
Ashton	4	3	1	0			0	24	
Walker	0	0	0	0	15/15	2/8	0	21	
Dowling	3	3	0	0			0	18	
Rucker	3	0	3	0			0	18	
T. Reynolds	2	0	2	0			0	12	
Tarver	2	1	1	0			0	12	
Vataha	2	0	2	0			0	12	
Carwell	1	0	0	1			0	6	
Plunkett	1	1	0	0			0	6	
Windsor	1	0	1	0			0	6	
Patriots	24	13	10	1	24/24	8/16	0	192	
Opponents	54	27	24	3	54/54 22/36		1	446	

66 165 117 98 0

DENCCTON	14 41	. FI	CTIL II	NI A F		A C T
. BENGSTON RUSHING	(1-4) NO	YDS	FIFIII AVG			43 I TD
Ashton	NU 128	546	4.3	35		И
Garrett	131	488	3.7	41		5
Plunkett	36	230	6.4	21		1
Tarver	42	132	3.1	18		i
Gladieux	24	56	2.3	11		0
Maitland	13	33	2.5	6		0
Dowling	7	35	5.0			3
Rucker	3	5	1.7	8		0
Studstill	1	11	11.0	11		0
Windsor	1	-4	-4.0	-4		0
Patriots	386	1532	4.0	41		13
Opponents	548	2717	5.0	47		27
RECEIVING	NO	YDS	AVG	LG		TD
Rucker	44	681	15.5	62		3
Windsor	33	383	11.6	24		1
Garrett	30	410	13.7	43		0
Vataha	25	369	14.8	43		2
Ashton	22	207	9.4	24		1
Gladieux	19	192	10.1	31		0
Tarver	11	112	10.1	22		1
T. Revnolds	8	152	19.0	36		2
Maitland	4	33	8.3	9		0
Beer	2	40	20.0	21		0
Patriots	198	2579	13.0	62		10
Opponents	174		15.1	62		24
INTERCEPTIONS	NO	YDS	AVG	LG		TD
Jackson	4	133	33.3	55		0
Harris	3	45	15.0	32		0
Hoey	1	25	25.0	25		0
Blanchard	1	20	20.0	20		0
Carwell	1	0	0.0	0		0
Patriots	10	223	22.3	55		0
Opponents	28	490	17.5	61		2
PUNTING	NO	YDS	AVG	LG	F	RLK
Studstill	75	2859	38.1	57	_	1
Patriots	75	2859	38.1	57		1
Opponents	48	1937	40.4	60		0
PUNT RETURNS	NO	FC	YDS	AVG	LG	TD
Garrett	6	0	36	6.0	27	0
Carwell	5	1	2	0.4	4	0
Harris	4	3	5	1.3	5	0
Gladieux	2	4	-6	-3.0	-6	0
Patriots	17	8	37	2.2	27	ŏ
Opponents	34		366	10.8	59	1
KICK RETURNS	NO	YD	S AI	VG	LG	TD
Garrett	16	4			49	0
Ashton	15	30		0.6	31	0
Hoey	9				30	0

Patriots Opponents	17 34	8 3 24 36			0
					_
KICK RETURNS	NO	YDS	AVG	LG	TD
Garrett	16	410	25.6	49	0
Ashton	15	309	20.6	31	0
Hoey	9	210	23.3	30	0
Rucker	8	227	28.4	43	0
Matthews	3	74	24.7	29	0
Maitland	3	48	16.0	19	0
Beer	1	15	15.0	15	0
Patriots	55	1293	23.5	49	0
Opponents	32	784	24.5	73	0

SACKS: Adams 4.0, Rowe 2.5, Harris 2.0, Wirgowski 2.0, Hagen 1.0, Weisacosky 1.0, White 1.0, Cash 1.0, Team 0.5. Patriots 15.0, Opponents 44.0.

FIELD GOALS	1-19	20-29	30-39	40-49	50 +
Walker	0/0	0/0	2/4	0/3	0/1
Gogolak	1/1	2/3	2/2	1/1	0/1
Patriots	1/1	2/3	4/6	1/4	0/2
Opponents	6/8	3/4	10/13	3/8	0/3

Gogolak: () () (23G.42N) () (36G.25G.50B) (16G) (20G) (366)()()()()()()().

Walker: ()()()()()()()()(48B)(39N,36G)(48B) (40N,51N) (30N,36G) (-).

OPPONENTS: (38G,51B) (38G,21G,32B, 10N) (27N,50N) (11G) (37G,37G) (19G, 22G, 35G,33G,32N) (21G,39N,31G) (9G.52N.18N) (16G.49N.48B) (44G.45G) (40G.45N) (36G,10G,18G) (40N,30G,45N) (35G).

OFFENSE: WR Randy Vataha (14); LT Bob Reynolds (10), Mike Montler (4); LG M. Montler (10), Bill Lenkaitis (3), Sam Adams (1); C Jon Morris (13), B. Lenkaitis (1); RG Lennie St. Jean (14); RT Tommy Neville (14); TE Bob Windsor (14); WR Reggie Rucker (14); QB Jim Plunkett (14); RB Carl Garrett (5), Josh Ashton (4), Bob Gladieux (3), John Tarver (2); FB J. Ashton (8), B. Gladieux (3), C. Garrett (2), John Tarver (1).

DEFENSE: LE Julius Adams (6), Jim White (6), Ron Berger (2); LT Dave Rowe (9), J. Adams (5); RE Dennis Wirgowski (13), R. Berger (1); RT Rick Cash (13), D. Wirgowski (1); LLB Ed Weisacosky (13), Dick Blanchard (1); MLB Jim Cheyunski (11), Ralph Cindrich (3); RLB Ron Acks (13), Roin Kadziel (1); LCB Larry Carwell (14); RCB John Outlaw (5), Ron Bolton (4), George Hoey (3), Honor Jackson (2); SS H. Jackson (6), Clarence Scott (6), Rickie Harris (1), G. Hoey (1); FS R. Harris (10), G. Hoey (2), H. Jackson (2).

1972 Coaching Staff: Bruce Beatty, Offensive Line, Dick Evans, Defensive Line, Tom Fletcher, Defensive Backfield, John Meyer, Linebackers, Burnie Miller, Special Teams, Sam Rutigliano, Off. Backs/Receivers, Jerry Stoltz. Receivers.

PASSING	ATT	CMP	YARDS	CMP%	YDS/ATT	TD	TD%	INT	INT%	LG	SK/YDS	RATING
Plunkett	355	169	2196	47.6	6.19	8	2.3	25	7.0	62	39/385	45.7
Dowling	54	29	383	53.7	7.09	2	3.7	1	1.9	42	4/63	81.0
Garrett	1	0	0	0.0	0.0	0	0.0	1	100.0	0	1/4	0.0
Gladieux	1	0	0	0.0	0.0	0	0.0	1	100.0	0	0/0	0.0
Studstill	1	0	0	0.0	0.0	0	0.0	0	0.0	0	0/0	39.6
Patriots	412	198	2579	48.1	6.26	10	2.4	28	6.8	62	44/452	48.0
Opponents	326	175	2634	53.7	8.08	23	7.1	10	3.1	62	15/101	91.2

1973 FINAL STATISTICS (6-8)

HEAD COACH: CHUCK FAIRBANKS • THIRD IN AFC EAST • HOME STADIUM: SCHAEFER STADIUM

		IILAD	vv	AUII. UIIU	OK I AIN
Date	W/L	Score		Opp.	Att.
9/16	L	13-31		Buffalo	56,114
9/23	L	7-10		Kansas City	57,918
9/30	L	23-44	at	Miami	80,047
10/07	W	24-16		Baltimore	57,044
10/14	L	7-9		N.Y. Jets	58,659
10/21	W	13-10	at	Chicago	55,701
10/28	L	14-30		Miami	61,279
11/04	L	23-24	at	Philadelphia	65,070
11/11	L	13-33	at	N.Y. Jets	60,737
11/18	W	33-24		Green Bay	61,279
11/25	W	32-0	at	Houston	27,344
12/02	W	30-14		San Diego	58,150
12/09	ï	13-37	at	Buffalo	75,841
12/16	ī	13-18	at	Baltimore	52,065
12/10	-	15 10	ut	Buitimore	32,003
TEAM S	STATIS	TICS		PATS	OPP
		DOWNS		237	215
	Rushing			97	142
	assing			122	67
	enalty			18	6
Thir	d Dow	n: Md/Att.		73/192	69/185
Thir	d Dow	n: Eff.		38.0	37.3
TOTAL	NET Y	ARDS		3843	4188
Avg	. per G	ame		274.5	299.1
Tota	ol Offer	sive Play	S	871	832
Avq	. per Pl	ay		4.4	5.0
NET YA	RDS R	USHING		1612	2850
Tota	al Rush	ing Plays		454	560
	. per R			3.6	5.1
	. per G			115.1	203.6
		ASSING		2231	1338
	. per G			159.4	95.6
		rds Lost		37/350	32/262
		s Passing		2581	1600
	/Compl			380/195	240/134
	npletio			51.3	55.8
	Interc			17	13
PUNTS				61/37.7	62/40.5
PENAL				50/550	77/693
		LLS LOST		51/25	27/18
TOUCH				31/23	32
	hing	13		15	16
	iiiig sina			13	11
	urns			3	5
Rett	ui ii3			3	
			-		

Patriots Opponents	EKIU	כעי	48 57	69 86	74 77	67 0 80 0		258 300
	70						_	
SCORING	TD		Pa		PAT	FG	S	ΤP
White	0	0	0	0	21/25	14/25	-	63
Plunkett	5	5	0	0			0	30
Cunningham	5	4	1	0			0	30
Herron	4	2	1	1			0	24
Tarver	4	4	0	0			0	24
Windsor	4	0	4	0			0	24
Rucker	3	0	3	0			0	18
Vataha	3	0	2	1			0	18
Stingley	2	0	2	0			0	12
Bell	0	0	0	0	4/5	1/4	0	7
Foster	1	0	0	1			0	6
Kiner	0	0	0	0			1	2
Team	0	0	0	0	0/1	0	0	0
Patriots	31	15	13	3	25/31	15/29	1	258
Opponents	32	16	11	5	30/32	26/32	0	300

3 4 OT TOTAL

SCORE RY PERIODS 1

	•				
NKS • THIR					
RUSHING	NO	YDS	AVG	LG	TD
Cunningham	155	516	3.3	25	4
Tarver	72	321	4.5	28	4
Ashton	93	305	3.3	34	0
Plunkett	44	209	4.8	20	5
Herron	61	200	3.3	17	2
Stingley	6	64	10.7	19	0
McCall	10	15	1.5	14	0
B. Adams	2	7	3.5	4	0
Gipson	5	-1	-0.2	4	0
Rucker	2	-1	-0.5	0	0
Welch	1	-2	-2.0	-2	0
Windsor	1	-6	-6.0	-6	0
Vataha	2	-15	-7.5	-11	0
Patriots	454	1612	3.6	34	15
Opponents	560	2850	5.1	80t	16
RECEIVING	NO	YDS	AVG	LG	TD
Rucker	53	743	14.0	64	3
Windsor	23	348	15.1	36	4
Stingley	23	339	14.7	25	2
Vataha	20	341	17.1	48	2
Herron	18	265	14.7	29	1
Cunningham	15	144	9.6	34t	1
B. Adams	14	197	14.1	30	0
Ashton	11	113	10.3	51	0
Tarver	9	51	5.7	13	0
Welch	6	22	3.7	8	0
McCall	3	18	6.0	14	0
Patriots	195	2581	13.2	64	13
Opponents	134	1600	11.9	50	11
INTERCEPTIONS	NO	YDS	AVG	LG	TD
Bolton	6	65	10.8	56	0
Durko	3	26	8.7	16	0
Anderson	2	3	1.5	3	0
Acks	1	11	11.0	11	0
Jackson	1	0	0.0	0	0
Patriots	13	105	8.1	56	0
Opponents	17	285	16.8	47 t	1
PUNTING	NO	YDS	AVG	LG	BLK
Barnes	55	2134	38.8	53	0
White	6	163	27.1	51	0
Patriots	61	2297	37.7	53	ō

Opponents	62	2509	40.5	58		1
PUNT RETURNS	NO	FC	YDS	AVG	LG	TD
Herron	27	8	282	10.4	54	0
Stingley	3	2	21	7.0	16	0
Durko	3	2	21	7.0	15	0
Patriots	33	12	324	9.8	54	0
Opponents	29	23	154	5.3	27	0

KICK RETURNS	NO	YDS	AVG	LG	TD
Herron	41	1092	26.6	92t	1
Stingley	6	143	23.8	29	0
Rucker	5	103	20.6	43	0
McCall	2	17	8.5	17	0
Tarver	1	17	17.0	17	0
Windsor	1	0	0.0	0	0
Hannah	1	0	0.0	0	0
Patriots	57	1372	24.1	92t	1
Opponents .	40	963	24.1	90t	1

SACKS: Adams 8.0, Hamilton 5.5, Moore 4.0, Cash 3.0, Rowe 2.5, Acks 1.5, Forster 1.0, Kiner 1.0, Lunsford 1.0, Smith 1.0, Bolton 0.5, Chandler 0.5, King 0.5, Tanner 0.5, Team 2.0. Patriots 32.0, Opponents 37.0.

FIELD GOALS	1-19	20-29	30-39	40-49	50+
White	6/8	2/3	3/5	3/7	0/2
Bell	0/0	0/0	1/3	0/0	0/1
Patriots	6/8	2/3	4/8	3/7	0/3
Opponents	3/3	6/7	12/14	5/8	0/0

Bell: (53N) (30N) (33B,36G).

White: (406,18B) (34N) (326,116,43N) () (49N,336,43N,18N,47B) () (196,216,266,18G) (486,26N,51N,366,46G) (11G) (146,12G) (52N,36N).

OPPONENTS: (44N,486) (336,33N,39B) (406,366,406) (386,276,386) (406,396,226) (306) (256,386,236) (126) (446,226,286,396) (336,20N) (43B) (47B) (346,346,196) (166,326)

STARTERS:

OFFENSE: WR Reggie Rucker (8), Darryl Stingley (6); LT Sam Adams (5), Leon Gray (5), Bob Reynolds (4); LG John Hannah (14); C Bill Lenkaitis (12); Jon Morris (2); RG Lennie St. Jean (14); RT Tom Neville (9), L. Gray (3), S. Adams (2); TE Bob Windsor (9), Bob Adams (5); WR R. Rucker (6), D. Stingley (4), Randy Vataha (4); OB Jim Plunkett (14); RB Josh Ashton (8), John Tarver (3), Sam Cunningham (1), Mack Herron (1), Bob McCall (1); FB S. Cunningham (9), J. Tarver (4), Claxton Welch (1).

DEFENSE: LE Ray Hamilton (14); NT Dave Rowe (14); RE Rick Cash (14); RT Julius Adams (14); LLB Steve Kiner (14); MLB Edgar Chandler (11), Brian Stenger (2), Will Foster (1); RLB Ron Acks (14); LCB George Hoey (12), Donald Martin (2); RCB Ron Bolton (14); SS Sandy Durko (14), FS Ralbh Anderson (10). Honor Jackson (3). Dave Mason (11).

1973 Coaching Staff: Hank Bullough, Defensive Line, Ron Erhardt, Offensive Backfield, Red Miller, Offensive Line, Bill Nelsen, Quarterbacks, Sam Rutigliano, Off. Backs/Receivers, Charlie Sumner, Linebackers/Secondary, Jim Valek, Special Teams, Larry Weaver, Defensive Backfield.

PASSING	ATT	CMP	YARDS	CMP%	YDS/ATT	TD	TD%	INT	INT%	LG	SK/YDS	RATING
Plunkett	376	193	2550	51.3	6.78	13	3.5	17	4.5	64	37/350	65.8
Shiner	4	2	31	50.0	7.75	0	0.0	0	0.0	23	0/0	76.0
Patriots	380	195	2581	51.3	6.79	13	3.4	17	4.5	64	37/350	65.9
Opponents	240	134	1600	55.8	6.67	11	4.6	13	5.4	50	32/262	69.1

1974 FINAL STATISTICS (7-7)

HEAD COACH: CHUCK FAIRBANKS • TIED THIRD IN AFC EAST • HOME STADIUM: SCHAEFER STADIUM

Date	W/L	Score		Opp.	Att.	RUSHING	NO	YDS	AVG
9/15	W	34-24		Miami	55,006	Herron	231	824	3.6
9/22	W	28-20	at	N.Y. Giants	49,267	Cunningham	166	811	4.9
9/29	W	20-14		L.A. Rams	61,279	Plunkett	30	161	5.4
10/06	W	42-3		Baltimore	59,502	Tarver	41	101	2.5
10/13	W	24-0	at	N.Y. Jets	61,400	Ashton	26	99	3.8
10/20	L	28-30	at	Buffalo	80,020	Stingley	5	63	12.6
10/27	W	17-14	at	Minnesota	48,497	Wilson	15	57	3.8
11/03	L	28-29		Buffalo	61,279	Vataha	3	21	7.0
11/10	L	14-21		Cleveland	61,279	Hinton	1	1	1.0
11/17	L	16-21		N.Y. Jets	61,279	Johnson	2	-4	-2.0
11/24	W	27-17	at	Baltimore	38,971	Patriots	520	2134	4.1
12/01	L	26-41	at	0akland	54,020	Opponents .	467	1587	3.4
12/08	L	17-21		Pittsburgh	61,279				
12/15	L	27-34	at	Miami	79,420	RECEIVING	NO	YDS	AVG
						Herron	38	474	12.5
TEAM :				PATS	OPP	Rucker	27	436	16.1
TOTAL	FIRST	DOWNS		255	240	Vataha	25	561	22.4
By F	Rushing	J		123	100	Cunningham	22	214	9.7
By F	Passing			113	129	Adams, B.	17	244	14.4
	Penalty			19	11	Windsor	12	127	10.6
		n: Md/Att.		96/202	73/192	Stingley	10	139	13.9
	rd Dow			47.5	38.0	Tarver	9	37	4.1
TOTAL				4474	4067	Johnson	8	147	18.4
Avg	. per G	ame		319.6	290.5	Wilson	3	38	12.7
Tota	al Offer	sive Play	S	900	879	Hinton	2	36	18.0
Avg	. per Pl	ay		5.0	4.6	Tanner	2	23	11.5
NET YA	ARDS R	USHING		2134	1587	Schubert	1	21	21.0
Tota	al Rush	ing Plays		520	467	Marshall	1	17	17.0
Avg	. per R	ush		4.1	3.4	Patriots	177	2514	
Avg	. per G	ame		152.4	113.4	Opponents .	210	2774	13.2
NET YA	ARDS P	ASSING		2340	2480				
Avg	. per G	ame		167.1	177.1	INTERCEPTIONS	NO	YDS	AVG
Sac	ked/Ya	rds Lost		21/174	38/294	Bolton	7	18	2.6
Gro	ss Yard	s Passing		2514	2774	Sanders	5	57	11.4
Att.	/Compl	etions		359/177	374/210	Hunt	3	66	22.0
Con	npletio	n Pct.		49.3	56.1	McCray	3	61	20.3
Had	Interc	epted		23	24	Mildren	3	51	17.0
PUNTS	/AVER	AGE		71/36.2	75/38.4	Geddes	2	32	16.0
PENAL	TIES/Y	ARDS		87/843	76/642	King	1	9	9.0
FUMBL	LES/BA	LLS LOST		26/15	29/14	Patriots	24	294	12.3
TOUCH	IDOWN	IS		43	37	Opponents .	23	331	14.4
Rus	hing			21	16				
Pas	sing			19	17	PUNTING	NO	YDS	AVG
Reti	urns			3	4	Barnes	45		35.6
						Chapple	26		37.2
			1	2 3 4	OT TOTAL	Patriots	71	2571	
Patriot	ts	8	6 1	116 64 82	0 348	Opponents	75	2882	38.4

SCORE BY PERIODS	1	2	3	4	OT	TOTAL
Patriots	86	116	64	82	0	348
Opponents	68	92	49	80	0	289

SCORING	TD	Ru	Pa	Rt	PAT	FG	s	ΤP
Smith	0	0	0	0	42/43	16/22	0	90
Herron	12	7	5	0			0	72
Cunningham	11	9	2	0			0	66
Rucker	4	0	4	0			0	24
Vataha	3	0	3	0			0	18
Plunkett	2	2	0	0			0	12
Stingley	2	1	1	0			0	12
Tarver	2	2	0	0			0	12
Geddes	1	0	0	1			0	6
Hannah	1	0	0	1			0	6
Marshall	1	0	1	0			0	6
Sanders	1	0	0	1			0	6
Schubert	1	0	1	0			0	6
Tanner	1	0	1	0			0	6
Windsor	1	0	1	0			0	6
Patriots	43	21	19	3	42/43	16/22	0	348
Onnonents	37	16	17	4	32/37	11/18	1	289

RUSHING	NO	YDS	AVG	LG	TD
Herron	231	824	3.6	28	7
Cunningham	166	811	4.9	75t	9
Plunkett	30	161	5.4	37	2
Tarver	41	101	2.5	18	2
Ashton	26	99	3.8	22	0
Stingley	5	63	12.6	23t	1
Wilson	15	57	3.8	12	0
Vataha	3	21	7.0	24	0
Hinton	1	1	1.0	1	0
Johnson	2	-4	-2.0	-2	0
Patriots	520	2134	4.1	75t	21
Opponents	467	1587	3.4	34	16

110	VDC	AUC	10	TD
210	2774	13.2	67t	17
177	2514	14.2	69t	19
1	17	17.0	17t	1
1	21	21.0	21t	1
2	23	11.5	21	1
2	36	18.0	20	0
3	38	12.7	23	0
8	147	18.4	34	0
9	37	4.1	12	0
10	139	13.9	20t	1
12	127	10.6	20	1
17	244	14.4	24	0
22	214	9.7	37	2
25	561	22.4	59t	3
27	436	16.1	69t	4
38	474	12.5	18	5
NU	כעז	AVG	LG	TD
	38 27 25 22 17 12 10 9 8 3 2 2 1 1	27 436 25 561 22 214 17 244 12 127 10 139 9 37 8 147 3 38 2 36 2 23 1 21 1 17 177 2514 210 2774	38 474 12.5 27 436 16.2.4 25 561 22.4 22 214 9.7 17 224 14.4 12 127 10.6 10 139 13.9 37 4.1 8 147 18.4 3 38 12.7 2 36 18.0 2 23 11.5 1 27 12.0 1 17 7.7 2514 14.2 210 2774 13.2	38

Sanders	5	57	11.4	23t	1
Hunt	3	66	22.0	27	0
McCray	3	61	20.3	33	0
Mildren	3	51	17.0	41	0
Geddes	2	32	16.0	29t	1
King	1	9	9.0	9	0
Patriots	24	294	12.3	41	2
Opponents	23	331	14.4	72t	2
PUNTING	NO	YDS	AVG	LG	BLK
Barnes	45	1604	35.6	50	0
Chapple	26	967	37.2	57	0

10

59

PUNT RETURNS	NO	FC	YDS	AVG	LG	T
Herron	35	4	517	14.8	66	0
Schubert	3	2	15	5.0	11	0
Durko	1	1	1	1.0	1	0
Hinton	1	0	0	0.0	0	0
Johnson	0	3	0	0.0	0	0
Sanders	0	1	0	0.0	0	0
Patriots	40	11	533	13.3	66	0
Opponents	41	5	314	7.7	42	0

KICK RETURNS	NO	YDS	AVG	LG	TD
Herron	28	629	18.0	62	0
Johnson	15	303	20.2	41	0
Schubert	5	112	22.4	32	0
Hinton	3	83	27.7	53	0
Wilson	2	33	16.5	18	0
Tanner	2	17	8.5	17	0
Hunt	1	21	21.0	21	0
Durko	1	0	0.0	0	0
Smith, D.	1	0	0.0	0	0
Patriots	58	1198	20.7	62	0
Opponents	64	1678	26.2	88t	1

SACKS: Adams 8.0, Hamilton 5.0, Lunsford 5.0, McGee 4.5, Webster 4.5, King 3.5, Smith 3.0, Moore 2.0, Hunt 1.5, Nelson 1.0, Carter 0.5. Patriots 38.0, Opponents

FIELD GOALS	1-19	20-29	30-39	40-49 50+
Smith	0/0	6/7	8/10	2/5 0/0
Patriots	0/0	6/7	8/10	2/5 0/0
Opponents	0/0	5/5	2/4	4/9 0/0

Smith: (216,21N,266) (30N) (39G,23G) () (37G) () (37G) (47N,46B) () (32G,34N,44G,35G) (33G,28G) (22G,35G) (20G,44N) (46G,34G).

OPPONENTS: (336) () (41B) (31N,27G) () (35G) (43N,34N) (45G,20G,46N,47G) () () (48N,25G) () (40G,27G,47N)

STARTERS:

OFFENSE: WR Reggie Rucker (9), Andy Johnson (3), Eddie Hinton (1), Darryl Stingley (1); LT Leon Gray (14); LG John Hannah (14); C Bill Lenkaitis (14); RG Sam Adams (13). Bill DuLac (1): RT Tom Neville (14): TE Bob Adams (7). Bob Windsor (7); WR Randy Vataha (9), Steve Schubert (3), R. Rucker (1), D. Stingley (1); QB Jim Plunkett (14); RB Mack Herron (14); Sam Cunningham (10), Josh Tarver (4).

DEFENSE: LE Mel Lunsford (7), Julius Adams (5), Ray Hamilton (1), Tony McGee (1); NT/LT R. Hamilton (13), M. Lunsford (1); RE/RT J. Adams (6), George Webster (5), M. Lunsford (2), J. Tanner (1); LOLB/RE G. Webster (7), M. Lunsford (3), J. Adams (3), J. Tanner (1); LILB/LLB Steve Nelson (9), Bob Geddes (5); RILB Sam Hunt (14); ROLB Steve King (14); LCB John Sanders (10), Willie Osley (3), Ron Bolton (1); RCB R. Bolton (13), W. Osley (1); SS Jack Mildren (9), Sandy Durko (4), Prentice McCray (1); FS P. McCray (13), J. Mildren (1).

1974 Coaching Staff: Hank Bullough, Defensive Line. Ron Erhardt, Offensive Backfield, Red Miller, Offensive Line, Bill Nelsen, Quarterbacks, Ray Perkins, Receivers, Charlie Sumner, Linebackers/ Secondary, Jim Valek, Special Teams, Larry Weaver, Defensive Backfield.

PASSING	ATT	CMP	YARDS	CMP%	YDS/ATT	TD	TD%	INT	INT%	LG	SK/YDS	RATING
Plunkett	352	173	2457	49.1	6.98	19	5.4	22	6.3	69t	21/174	64.1
Shiner	6	3	37	50.0	6.17	0	0.0	1	16.7	18	0/0	29.9
Graff	1	1	20	100.0	20.0	0	0.0	0	0.0	20	0/0	118.8
Patriots	359	177	2514	49.3	7.00	19	5.3	23	6.4	69t	21/174	63.3
Opponents	374	210	2774	56.1	7.42	17	4.5	24	6.4	67t	38/294	68.2

1975 FINAL STATISTICS (3-11)

HEAD COACH: CHUCK FAIRBANI E STADIUM: SCHAEFER STADIUM

		100	nvi	011001	IMINDAN	INS THEFT OF	,,,,,,,,,,,,,,,,,,,,,,,,,,,,,,,,,,,,,,,
Date	W/L	Score		Opp.	Att.	RUSHING	NO
9/21	L	0-7		Houston	54,212	Cunningham	169
9/28	L	14-22		Miami	61,279	Johnson	117
10/05	ī	7-36	at	N.Y. Jets	61,415	Herron	61
10/12	ĩ	10-27	at	Cincinnati	55.856	Grogan	30
10/19	W	21-10	ut	Baltimore	56,844	Calhoun	23
10/13	W	24-16		San Francisco		Carter	22
11/02	Ĭ.	17-24	at	St. Louis			33
	W				47,263	McQuay	
11/09		33-19	at	San Diego	26,090	Stingley	6
11/16	L	31-34		Dallas	61,279	Dressler	3
11/23	L	31-45	at	Buffalo	69,207	Plunkett	4
12/01	L	7-20	at	Miami	68,480	Vataha	1
12/07	L	28-30		N.Y. Jets	57,539	Graff	2
12/14	L	14-34		Buffalo	59,646	Anderson	1
12/21	L	21-34	at	Baltimore	50,801	Patriots	472
						Opponents	555
TEAM S				PATS	0PP		
		DOWNS		253	254	RECEIVING	NO
By F	Rushing			94	118	Vataha	46
By F	assing			133	120	Francis	35
By F	enalty			26	16	Cunningham	32
Thir	d Down	n: Md/Att.		82/195	90/216	Johnson	26
Thir	d Down	n: Eff.		42.1	41.7	Stingley	21
TOTAL	NET YA	RDS		4283	4464	Burks	6
Avn	per G	ame		305.9	318.9	Windsor	6
		sive Play	c	912	956	Calhoun	5
	. per Pl		3	4.7	4.7	Herron	5 5
		USHING		1845	2220		4
		ing Plays		472	555	Wright	
	. per Ri			3.9	4.0	McQuay	4
	. per Ga			131.8	158.6	Carter	2
		ASSING		2438	2244	Dressler	. 1
				174.1	160.3	Patriots	193
	. per G					Opponents	213
		ds Lost s Passina		39/330 2768	33/271 2515		
				401/193	368/213	INTERCEPTIONS	NO
	Compl					Bolton	5
	ıpletio			48.1	57.9	Howard	3
	Interc			28	13	Nelson	2
PUNTS				83/38.8	77/39.5	Reilly	1
PENAL				89/719	103/759	Sanders	1
		LLS LOST	Ī	43/22	31/16	Webster	1
TOUCH	DOWN	S		33	42	Patriots	13
Rus	hing			14	20	Opponents	28
Pas	sing			16	18	-pponents	
Reti				3	4	PUNTING	NO
						Patrick	83
SCORE	BY PF	RIODS	1	2 3 4	OT TOTAL	Patriots	83
Patrio			37 10		0 258		03 77
Oppon	-		57		0 358	Opponents	11

SCORE BY P Patriots Opponents	ERIO		1 37 67	2 107 77	-	76 0		258 358
SCORING	TD	Ru	Pa	Rt	PAT	FG	s	ΤP
Smith	0	0	0	0	33/33	9/17	0	60
Cunningham	8	6	2	0			0	48
Vataha	6	0	6	0			0	36
Francis	4	0	4	0			0	24
Johnson	4	3	1	0			0	24
Grogan	3	3	0	0			0	18
Calhoun	2	1	1	0			0	12
Stingley	2	0	2	0			0	12
Carter	1	0	0	1			0	6
Hamilton	1	0	0	1			0	6
Howard	1	0	0	1			0	6
Plunkett	1	1	0	0			0	6
Patriots	33	14	16	3	33/33	9/17	0	258
Opponents	42	20	18	4	37/42	23/35	0	358

• TIED FO	URTH	I IN A	FC EA	ST •	HON
RUSHING	NO	YDS	AVG	LG	TD
Cunningham	169	666	3.9	17	6
Johnson	117	488	4.2	66t	3
Herron	61	274	4.5	53	0
Grogan	30	110	3.7	14	3
Calhoun	23	104	4.5	38t	1
Carter	22	95	4.3	19	0
McQuay	33	47	1.4	9	0
Stingley	6	39	6.5	21	0
Dressler	3	8	2.7	6	0
Plunkett	4	7	1.8	5	1
Vataha	1	4	4.0	4	0
Graff	2	2	1.0	2	0
Anderson	1	1	1.0	1	0
Patriots	472	1845	3.9	66t	14
Opponents	555	2220	4.0	63t	20
RECEIVING	NO	YDS	AVG	LG	TD
Vataha	46	720	15.7	47	6
Francis	35	636	18.2	48	4
Cunningham	32	253	7.9	24	2
Johnson	26	294	11.3	29	1
Stingley	21	378	18.0	45	2
Burks	6	158	26.3	76	0
Windsor	6	57	9.5	12	0
Calhoun	5	111	22.2	62t	1
Herron	5	50	10.0	19	0
Wright	4	46	11.5	20	0
McQuay	4	27	6.8	16	0
Carter	2	39	19.5	26	0
Dressler	1	-1	-1.0	-1	0
Patriots	193	2768	14.3	76	16
Opponents	213	2515	11.8	77t	18
INTERCEPTIONS	NO	YDS	AVG	LG	TD
Bolton	5	33	6.6	15	0
Howard	3	52	17.3	44t	1
Nelson	2	8	4.0	4	0
Reilly	1	54	54.0	54	0
Sanders	1	18	18.0	18	0
Webster	1	0	0.0	0	0
Patriots	13	165	12.7	54	1
Opponents	28	388	13.9	58	1
PUNTING	NO	YDS	AVG	LG	BLK
Patrick	83	3223	38.8	62	0
Patriots	83	3223	38.8	62	0
Opponents	77	3042	39.5	65	1

•••		00.0	•••		•
NO	FC	YDS	AVG	LG	TD
15	2	113	7.5	29	0
12	2	89	7.4	17	0
6	4	60	10.0	15	0
33	8	262	7.9	29	0
42	12	513	12.2	69t	1
	15 12 6 33	15 2 12 2 6 4 33 8	15 2 113 12 2 89 6 4 60 33 8 262	15 2 113 7.5 12 2 89 7.4 6 4 60 10.0 33 8 262 7.9	15 2 113 7.5 29 12 2 89 7.4 17 6 4 60 10.0 15 33 8 262 7.9 29

KICK RETURNS	NO	YDS	AVG	LG	TD
Carter	32	879	27.5	99t	1
McQuay	15	252	16.8	34	0
Johnson	10	188	18.8	32	0
Burks	4	65	16.3	25	0
Herron	2	75	37.5	40	0
Stingley	2	44	22.0	24	0
Calhoun	1	17	17.0	17	0
Patriots	66	1520	23.0	99t	1
Opponents	46	1142	24.8	59	0

SACKS: McGee 9.0, Hamilton 6.0, Adams 4.0, Hanneman 4.0, Zabel 3.0, Hunt 2.0, Nelson 2.0, Cusik 1.0, King 1.0, Webster 1.0. Patriots 33.0, Opponents 39.0.

FIELD GOALS	1-19	20-29	30-39	40-49	50+
Smith	1/1	1/1	5/6	2/8	0/1
Patriots	1/1	1/1	5/6	2/8	0/1
Opponents	1/1	11/11	6/10	5/13	0/0

Smith: (44N,46N) (40N) () (35G) (52N) (44G,41B) (32G) (38G,19G,35G,46G) (29G) (42B,34G) (43N) (33B) () ().

OPPONENTS: (36N) (26G,26G,33G) (46N,47G) (29G,21G) (34G) (47N,28G) (44B,21G) (41G,49N,30G,25G,37G) (43G, 26G) (28G,43N) (25G,39G) (42G,27G,48B,44G,46B,38N) (31N) (19G,44N,37N, 31G).

STARTERS:

OFFENSE: WR Randy Vataha (14); LT Leon Gray (14); LG John Hannah (14); C Bill Lenkaitis (11), Doug Dumler (3); RG Sam Adams (13), Bill DuLac (1); RT Shelby Jordan (14); TE Russ Francis (11), Bob Windsor (3); WR Darryl Stingley (14); QB Steve Grogan (7), Jim Plunkett (5), Neil Graff (2); RB Andy Johnson (9), Mack Herron (5); FB Sam Cunningham (13), Don Calhoun (1).

DEFENSE: LE Tony McGee (10), Mel Lunsford (4); LT/NT Ray Hamilton (14); RE/RT Julius Adams (8), Marlin Imhof (3), Craig Hanneman (2), Sam Hunt (1); LOLB/RE George Webster (9), Steve Zabel (2), C. Hanneman (1), Steve King (1), Kevin Reilly (1); LILB/LLB Steve Nelson (13), G. Webster (1); RILB/MLB S. Hunt (12), Bob Geddes (1), S. Nelson (1); ROLB/RLB S. King (7), S. Zabel (7); LCB Bob Howard (14), RCB Ron Bolton (13), Jim Massey (1); SS Prentice McCray (14): FS John Sanders (14).

1975 Coaching Staff: Hank Bullough, Defensive Line, Rollie Dotsch, Outside Linebackers, Ron Erhardt, Offensive Backfield, Red Miller, Offensive Line, Ray Perkins, Receivers, John Polonchek, QBs/Special Asst. to Head Coach, Charlie Sumner, Linebackers/Secondary, Jim Valek, Special Teams, Larry Weaver, Defensive Backfield.

PASSING	ATT	СМР	YARDS	CMP%	YDS/ATT	TD	TD%	INT	INT%	LG	SK/YDS	RATING
Grogan	274	139	1976	50.7	7.21	11	4.0	18	6.6	62t	22/207	60.4
Plunkett	92	36	571	39.1	6.21	3	3.3	7	7.6	76	13/89	39.7
Graff	35	18	221	51.4	6.31	2	5.7	3	8.6	31t	4/34	54.6
Patriots	401	193	2768	48.1	6.90	16	4.0	28	7.0	76	39/330	55.2
Opponents	368	213	2515	57.9	6.83	18	4.9	13	3.5	77t	33/271	80.4

1976 FINAL STATISTICS (11-3)

HEAD COACH: CHUCK FAIRBANKS • SECON IER) • HOME STADIUM: SCHAEFER STADIUM

							•	٠	•
Date	W/L	Score		Opp.	Att.	SCORING	TD	R	ı
9/12	L	13-27		Baltimore	43,637	Smith	0	0	
9/19	W	30-14		Miami	46,227	Grogan	13	12	
9/26	W	30-27	at	Pittsburgh	50,350	Johnson	10	6	
10/03	W	48-17		0akland	61,279	Stingley	4	0	
10/10	L	10-30	at	Detroit	63,711	Cunningham	3	3	
10/18	W	41-7		N.Y. Jets	51,236	Francis	3	0	
10/24	W	26-22	at	Buffalo	50,383	Chandler	3	0	
10/31	L	3-10	at	Miami	57,984	Forte	2	1	
11/07	W	20-10		Buffalo	61,279	Haynes	2	0	
11/14	W	21-14	at	Baltimore	60,020	McCray	2	0	
11/21	W	38-24	at	N.Y. Jets	58,509	Calhoun	1	1	
11/28	W	38-14		Denver	61,279	Phillips	1	1	
12/05	W	27-6		New Orleans	54,057	Briscoe	1	0	
12/12	W	31-14	at	Tampa Bay	46,475	Brock	1	0	
AFC PLA	AYOFF	S				Vataha	1	0	
12/18	L	21-24	at	0akland	54,037	Hunt	1	0	
						Zabel	0	0	
TEAM S	TATIS	TICS		PATS	OPP	Team	0	0	
TOTAL F	IRST	DOWNS		260	258	Patriots	48	24	٠
By R	ushing	1		150	102	Opponents	29	12	٠
By Pa	assing			95	134		_	_	-
By Po	enalty			15	22	RUSHING		- 1	IC
Third	1 Dow	n: Md/Att.		76/192	90/209	Cunningham		- 1	17
Third	Dow	n: Eff.		39.6	43.0	Calhoun		1	2
TOTAL N	NET YA	ARDS		4694	4022	Johnson		1	6
Avg.	per G	ame		335.3	287.3	Grogan			6
Total	Offer	sive Play	S	918	947	Phillips			2
Avg.	per Pl	ay		5.1	4.2	Forte			2
NET YAI	RDS R	USHING		2948	1847	Stingley			
Total	Rush	ing Plays		591	462	Francis			
Avg.	per R	ush		5.0	4.0	Burks			
Avg.	per G	ame		210.6	131.9	Patrick			
NET YAI	RDS P	ASSING		1746	2175	Patriots		5	9
Avg.	per G	ame		124.7	155.4	Opponents		4	6
Sack	ed/Ya	rds Lost		19/164	47/429				-
Gros	s Yard	s Passing		1910	2604	RECEIVING		-	N
Att./	Compl	etions		309/146	437/229	Johnson			29
Com	pletio	n Pct.		47.6	52.4	Cunningham			2
Had	Interc	epted		20	23	Francis			26
PUNTS/	AVER	AGE		67/40.1	75/38.8	Stingley			1
PENALT	IES/Y	ARDS		102/914	88/764	Calhoun			12
FUMBL	ES/BA	LLS LOST		28/16	37/27	Vataha			1
TOUCHI	DOWN	IS		48	29	Briscoe			10
Rush	ing			24	12	Chandler			į
	:			18	16	Forte			3
Pass	ıng								
Pass Retu				6	1	Burks			2
						Burks Feacher			

40 91 30 75 SACKS: McGee 9.5, Barnes 8.0, Hamilton 6.5, Bishop 6.0, Adams 5.0, Zabel 4.0, Lunsford 2.5, Tipton 2.0, King 1.5, Nelson 1.0. Patriots 47.0, Opponents 19.0.

Patriots

Opponents

54 133 97 92 0 376

0 236

	_	٠							٠.	
IN AFC EA		•								
SCORING	TD					PAT	FG		s	ΤP
Smith	0	0	0	0	4	2/46	15/	25	0	87
Grogan	13	12	0	1					0	78
Johnson	10	6	4	0					0	60
Stingley	4	0	4	0					0	24
Cunningham	3	3	0	0					0	18 18
Francis Chandler	3	0	3	0					0	18
Forte	2	1	1	0					0	12
Haynes	2	0	0	2					0	12
McCray	2	0	0	2					0	12
Calhoun	1	1	0	0					0	6
Phillips	1	1	0	0					0	6
Briscoe	1	0	1	0					0	6
Brock	1	0	1	0					0	6
Vataha	1	0	1	0					0	6
Hunt	1	0	0	1					0	6
Zabel	0	0	0	0		1/1		0/0	0	1
Team	0	0	0	0	_	0/1		0/0	0	0
			18 16	6		3/48 5/29	15/ 12			376 236
Opponents :	29	12	10			0/29	12	"	U	230
RUSHING		NO		YDS		AV		LG		TD
Cunningham		17		82		4.8		24		3
Calhoun		12		72		5.6		54		1
Johnson		16		69		4.1		69		6
Grogan		6		39		6.6		41	İ	12
Phillips Forte		2	4	16 10		6.8		26		1
Stingley			8	4		5.6		27		0
Francis			2		2	6.0		8		0
Burks			1		2	2.0		2		0
Patrick			1	-1	6	-16.0		-16		0
Patriots		59		294		5.0		69	t	24
Opponents		46	2	184	7	4.0		46		12
RECEIVING		N	0	YDS		AVG		LG		TD
Johnson		29	9	34	3	11.8		53		4
Cunningham		2		29		11.1		41		0
Francis		20		36		14.1		48		3
Stingley		1		37		21.8		58	t	4
Calhoun		12		5		4.7		12		0
Vataha Briscoe		10		19 13		17.5 13.6		44 21		1
Chandler			5	4		9.8		29		3
Forte			3		9	3.0		6	ŀ	ა 1
Burks			,		7	13.5		17		0
Feacher			2	3		19.0		21		0
Phillips			1		8	18.0		18		0
Brock			1		6	6.0		6		1
Patriots		146		191		13.1		58	t	18
Opponents		229	9	260	4	11.4		55		16
INTERCEPTION	ONS	N	0	YD:	s	AVG		LG		TD
Haynes			3	9	0	11.3		28		0
McCray			5	18	2	36.4		63	t	2
Fox			3	6		22.3		29		0
Howard			3	2	8	9.3		15		0
Hunt			2		c					4

Patriots Opponents	146 229	1910 2604	13.1 11.4	58t 55	18 16
INTERCEPTIONS	NO	YDS	AVG	LG	TD
Haynes	8	90	11.3	28	0
McCray	5	182	36.4	63t	2
Fox	3	67	22.3	29	0
Howard	3	28	9.3	15	0
Hunt	2	106	53.0	68t	1
Nelson	2	32	16.0	34	0
Patriots	23	505	22.0	68t	3
Opponents	20	380	19.0	76	0
PUNTING NO	YDS	AV	G LG	TB	IN20

PUNTING	NO	YDS	AVG	LG	TB	IN20
Patrick	67	2688	40.1	52	12	12
Patriots	67	2688	40.1	52	12	12
Onnonents	75	2909	38 S	57	8	7

PUNT RETURNS	NO	FC	YDS	AVG	LG	TL
Haynes	45	0	608	13.5	89t	2
Beaudoin	2	0	18	9.0	11	0
Stingley	1	0	2	2.0	2	0
Patriots	48	0	628	13.1	89t	2
Opponents	37	7	288	7.8	32	0

opponents	31	,	200	7.0	32	U
KICK RETURNS	NO	YD	s	AVG	LG	TD
Phillips	14	39	7	28.4	71	0
Feacher	10	24	0	24.0	46	0
Calhoun	9	18	3	20.3	33	0
Beaudoin	6	13	4	22.3	44	0
Forte	3	6	2	20.7	29	0
Conn	2	2	9	14.5	26	0
Carter	1	1	9	19.0	19	0
McKay	1	2	3	23.0	23	0
Patriots	46	108	7	23.6	71	0
Opponents	71	155	9	22.1	58	0

FIELD GOALS 1-19 20-29 30-39 40-49 50+ 4/6 7/14 0/0 0/1 4/4 4/6 7/14 0/0 Opponents 1/1 2/2 4/5

Smith: (316,276,39B) (42N,22G,47N) (42G,40G,26G,37N) () (41G) () (44G,32G) (43G) (46G,33G) (48N,44N) (28G) (44N,19N,49G,41N) (43N) (30G).

OPPONENTS: (286,326) () (326,416,48N) (44G) (44N,36G) () (46G,34N) (47G) (31G) (40N) (19G) () (50G,47N, 29G) ().

STARTERS:

OFFENSE: WR Randy Vataha (8), Darryl Stingley (4), Marlin Briscoe (2); LT Leon Gray (14); LG John Hannah (14); C Bill Lenkaitis (14); RG Sam Adams (14); RT Bob McKay (14); TE Russ Francis (12), Al Chandler (2); WR D. Stingley (9), M. Briscoe (3), Steve Burks (1), A. Chandler (1); QB Steve Grogan (14); RB Andy Johnson (12), Sam Cunningham (1), Ike Forte (1); FB S. Cunningham (10), Don Calhoun (3), A. Johnson (1).

DEFENSE: LE Tony McGee (13), Mel Lunsford (1); NT Ray Hamilton (14); RE Julius Adams (14); LOLB Steve Zabel (14); LILB Steve Nelson (11), Sam Hunt (2), Donnie Thomas (1); RILB S. Hunt (9), George Webster (3), Jim Romaniszyn (2); ROLB Pete Barnes (7), Steve King (7); LCB Bob Howard (14): RCB Mike Havnes (14): SS Prentice McCray (14): FS Tim Fox (13), Dick Conn (1).

1976 Coaching Staff: Hank Bullough, Defensive Line, Rollie Dotsch, Outside Linebackers, Ron Erhardt, Offensive Backfield, Red Miller, Offensive Line, Ray Perkins, Receivers, John Polonchek, QBs/Special Asst. to Head Coach, Charlie Sumner, Linebackers/Secondary, Larry Weaver, Defensive Backfield, Tom Yewcic, Offensive Backfield/Special Teams.

Pro Bowl (4): TE Russ Francis (1), T Leon Gray (1), G John Hannah (1), CB Mike Haynes (1).

PASSING	ATT	СМР	YARDS	CMP%	YDS/ATT	TD	TD%	INT	INT%	LG	SK/YDS	RATING
Grogan	302	145	1903	48.0	6.30	18	6.0	20	6.6	58t	18/155	60.6
0wen	5	1	7	20.0	1.40	0	0.0	0	0.0	7	0/0	39.6
Johnson	2	0	0	0.0	0.0	0	0.0	0	0.0	0	0/0	39.6
Briscoe	0	0	0	0.0	0.0	0	0.0	0	0.0	0	1/9	
Patriots	309	146	1910	47.2	6.25	18	5.8	20	6.5	58t	19/164	59.7
Opponents	437	229	2604	52.4	5.96	16	3.7	23	5.3	55	47/429	60.9

Opponents

SCORING

Smith

Stinalev

Calhoun

Francis

Cunningham

Hasselbeck

Clayborn

Morgan Forte

Grogan

Phillips

Patriots

1977 FINAL STATISTICS (9-5)

HEAD COACH: CHIICK FAIRBANKS • THIRD IN AFC EAST • HOME STADIUM: SCHAEFER STADIUM

		HEAD	L	UA	CH:	CHI	JUI	∖ ΓΑΙ	KD.	4MK2 . 11	ПІК	או ע	ALC	EAS	١.	HU.	MIE	: 21
Date	W/L	Score			Opp.			Att.		RUSHING		NO	YDS	Al	/G	LG	T	D
9/18	W	21-17			Kansa	s City		58,288		Cunningham		270	1015	3.	8	31t		4
9/26	L	27-30	at	t	Clevela	and OT		77,910		Calhoun		198	727	3	.7	25		4
10/02	L	27-30	at	t	N.Y. Je	ts		49,801		Grogan		61	324	5.	3	41		1
10/09	W	31-0			Seattle	9		54,363		Forte		62	157	2.	5	16		2
10/16	W	24-20	at	t :	San Di	ego		51,143		Phillips		5	27	5.	.4	13		1
10/23	W	17-3			Baltim	ore		61,279		Stingley		3	33	11.	0	34t		1
10/30	W	24-13			N.Y. Je	ts		61,279		lvory		3	10	3.	3	9		0
11/06	L	14-24			Buffalo)		61,279		Morgan		1	10	10.	0	10		0
11/13	L	5-17	at	t	Miami			67,907		Patriots		603	2303	3.	8	41	1	3
11/20	W	20-7	at	t	Buffalo)		31,157		Opponents		452	1605	3.	6	66		8
11/27	W	14-6			Philad	elphia		58,192							_		_	_
12/04	W	16-10	at	t .	Atlanta	3		60,738		RECEIVING		NO	YDS	AV	G	LG	T	D
12/11	W	14-10			Miami			61,279		Cunningham		42	370	8.	8	35		1
12/18	L	24-30	at	t	Baltim	ore		60,763		Stingley		39	657	16.	8	68		5
									-	Morgan		21	443	21	.1	64t		3
TEAM S						ATS		0PF		Francis		16	229	14.	3	31t		4
		DOWNS			_	247		215		Calhoun		13	152	11	.7	47		0
	Rushing					132		86		Hasselbeck		9	76	8.	4	21		4
	Passing					101		111		Forte		8	88	11.	0	22		0
	Penalty					14		18		Chandler		7	68	9	.7	16		0
		n: Md/Att.			98/			74/196		Burks		5	79	15.	8	22		0
	d Dow					9.0		38.0		Patriots		160	2162	13.	5	68	1	7
TOTAL	NET Y	ARDS				310		3638		Opponents		188	2504	13.	3	78	1	6
Avg	. per G	ame)7.9		259.9							_		_	_
Tota	al Offer	sive Play	3			922		866		INTERCEPTI	ONS	NO	YDS	AV	G	LG	T	D
	. per Pl					4.7		4.7		Haynes		5	54	10.	8	22		0
NET YA	RDS R	USHING			23	303		1605		McCrav		4	61	15.	2	48		0
Tota	al Rush	ing Plays				603		452		Howard		4	10	2.	2	6		0
	. per R					3.8		3.6		Fox		3	39	13.	0	27		0
	. per G					4.5		114.6		Hunt		2	17	8.	5	10		0
		ASSING				007		2033		Barnes		1	13	13.	0	13		0
Avg	. per G	ame			14	3.4		145.2	2	Patriots		19	194	10.	2	48		0
		rds Lost				155		58/47		Opponents		21	279	13.	3	45		2
		s Passing				162		2504									_	_
	/Compl				305/			356/188		PUNTING	NO	YDS	AVG	LG	ΤB	IN2) I	BLK
	npletio				5	2.5		52.8		Patrick	68	2354	34.6	64	6	13		3
	Interc					21		19		Patriots	68	2354	34.6	64	6	13		3
PUNTS					68/3			78/39.1		Opponents	78	3048	39.1	65	9	10		0
PENAL					112/9			71/610			_				_		_	_
		LLS LOST			28	/15		20/10		PUNT RETU	RNS	NO	FC	YD.	S	AVG	LG	TD
TOUCH		IS				33		26		Morgan		16	2	220)	13.8	53	0
	hing					13		8		Haynes		24	2	200)	8.3	46	0
	sing					17		16		Forte		2	1	9)	4.5	6	0
Reti	urns					3		2	2	Beaudoin		1	0	()	0.0	0	0
			_		_				-	Westbrook		0	1	()	0.0	0	0
			1	2	3	4		TOTAL		Patriots		43	6	429		10.0	53	0
Patrio	ts		79	65		60	0	278		Opponents		33	6	270)	8.2	23	0
Onnon	ents		8	23	61	72	3	217		71.								

58 23 61 72

PAT FG s

33 13 17 3 33/33 15/21 1 278

33/33 15/21 0

TD Ru Pa Rt

0 0 0 0

6 1 5 0

3

0 0

0 0

Opponents 26 8 16 2 22/26 13/21 0 217

5 4 1 0

4 4 0 0

4 0 4 0

4 0 4 0

2 2 0 0 3 217

78

20 18

n 36

0 30

0 24

0 24

0 12

n 6

Λ 6

D. 10 1111 . 3 0 1 11 1					
KICK RETURNS	NO	YDS	AVG	LG	TD
Clayborn	28	869	31.0	101t	3
Phillips	6	93	15.5	22	0
Beaudoin	4	73	18.3	30	0
McKay	1	16	16.0	16	0
Patriots	39	1051	26.9	101t	3
Opponents	52	1086	20.9	73	0

SACKS: McGee 12.0. Hamilton 10.0. Adams 9.5. Shoate 6.0, Barnes 5.0, Nelson 5.0, Boyd 2.5, Fox 2.0, Lunsford 1.5, Bishop 1.0, Clayborn 1.0, Hunt 1.0, King 1.0, Zabel 0.5. Patriots 58.0, Opponents 14.0.

FIELD GOALS	1-19	20-29	30-39	40-49	50+
Smith	1/1	4/5	9/11	1/4	0/0
Patriots	1/1	4/5	9/11	1/4	0/0
Opponents	0/1	5/5	7/11	1/4	0/0

Smith: () (356,286) (446,246) (366,26WR) (28G) (18G) (30G) () (37N,35G) (33G,25G,44N) () (47S.36G.32G.29G.35B) (47B) (30G).

OPPONENTS: (22G) (37G 37G 35G 44WR 39R) (38R 37G) (1) () (40G) (36G,40WL,21G) (30G) (33G) () (19B,33WL) (25G) (28G) (38WL,28G,45WL).

STARTERS:

OFFENSE: WR Stanley Morgan (14): LT Leon Gray (11). Shelby Jordan (3); LG John Hannah (11), Pete Brock (3); C Bill Lenkaitis (14); RG Sam Adams (13), P. Brock (1); RT Tom Neville (13), Bob McKay (3); TE Russ Francis (10), Al Chandler (3), Don Hasselbeck (1); WR Darryl Stingley (14); QB Steve Grogan (14); RB Don Calhoun (14); FB Sam Cunningham (14).

DEFENSE: LE Mel Lunsford (13), Tony McGee (1): NT Ray Hamilton (14); RE Julius Adams (14); LOLB Steve Zabel (10), Steve King (4); LILB Steve Nelson (13), Ray Costict (1); RILB Sam Hunt (13), R. Costict (1); ROLB Pete Barnes (11), Rod Shoate (3); LCB Bob Howard (12), Raymond Clayborn (2); RCB Mike Haynes (14); SS Prentice McCray (14); FS Tim Fox (14).

1977 Coaching Staff: Hank Bullough, Defensive Line, Ron Erhardt, Offensive Backfield, Leon McLaughlin, Offensive Line, Ray Perkins, Receivers, John Polonchek, QBs/Special Asst. to Head Coach, Charlie Sumner, Linebackers/ Secondary, Dick Walker, Defensive Backs, Tom Yewcic, Offensive Backfield/ Special Teams.

Pro Bowl (2): TE Russ Francis (2), CB Mike Haynes (2).

PASSING	ATT	СМР	YARDS	CMP%	YDS/ATT	TD	TD%	INT	INT%	LG	SK/YDS	RATING
Grogan	305	160	2162	52.5	7.09	17	5.6	21	6.9	68	14/155	65.2
Patriots	305	160	2162	52.5	7.09	17	5.6	21	6.9	68	14/155	65.2
Opponents	356	188	2504	52.8	7.03	16	4.5	19	5.3	78	58/471	68.1

1978 FINAL STATISTICS (11-5)

HEAD COACH: CHUCK FAIRBANKS (11-4), RON ERHARDT & HANK BOLLOUGH CO-HEAD COACHES (0-1) • AFC EAST CHAMPIONS • HOME STADIUM: SCHAEFER STADIUM

W/L U W L W W	14-16 16-6 27-34 21-14	at	Opp. Washington St. Louis Baltimore Oakland	Att. 55,063 49,555 57,503		
W L W	16-6 27-34 21-14		St. Louis Baltimore	49,555 57,503		
L W W	27-34 21-14		Baltimore	57,503		
W	21-14	at				
W		at				
				53,500		
W			San Diego	61,297		
			Philadelphia	61,297		
		at	Cincinnati	56,257		
			Miami	61,297		
•••			N.Y. Jets	61,297		
		at		46,101		
-				61,297		
				60,372		
				49,404		
		at		65,045		
				59,927		
		at	Miami	75,445		
L	14-31		Houston	61,297		
			PATS	OPP		
				258		
				100		
			143			
				15		
				96/220		
				43.6		
				4615		
				288.4		
		S		971		
				4.8		
				1852		
				511 3.6		
				115.8		
				2763 172.7		
				35/296		
				3059		
				425/235		
				425/235 55.3		
				55.3 22		
				78/39.5		
				81/683		
			35/21	34/21		
			46			
nwn	IS			38		
	IS					
ng	IS		30 15	38 14 21		
103		L 23-26 Houston W 19-17 at W.7 Jets W 35-14 at Baltimore L 10-17 at Dallas W 26-24 Buffalo L 3-23 at Miami POFFS RST DOWNS 322 shing 181 sssing 125 nally 16 Down: Eff. 45.3 EF YARDS 5965 EF YARDS 5965 RUSHING 372.8 EF YARDS 5965 Rushing Plays 1085 EF YARDS 5965 Rushing Plays 1085 EF YARDS 1085 EF Game 372.8 EF YARDS 1085 EF GAME 375.8 EF GAME 197.8 E				

SCORE BY PERIODS	1	2	3	4	ОТ	TOTAL
Patriots	77	122	63	96	0	358
Opponents	55	60	71	97	0	286

SCORING	TD	Ru	Pa	Rt	PAT	FG	s	ΤP
lvory	11	11	0	0			0	66
Posey	0	0	0	0	29/31	11/22	0	62
Cunningham	8	8	0	0			0	48
Jackson	6	0	6	0			0	36
Grogan	5	5	0	0			0	30
Morgan	5	0	5	0			0	30
Francis	4	0	4	0			0	24
Johnson	3	3	0	0			0	18
McAlister	2	2	0	0			0	12
Smith	0	0	0	0	6/7	1/1	0	9
Lowery	0	0	0	0	7/7	0/1	0	7
Calhoun	1	1	0	0			0	6
Haynes	1	0	0	1			0	6
Bishop	0	0	0	0			1	2
Fox	0	0	0	0			1	2
Wilson	0	0	0	0	0/1	0/0	0	0
Patriots Opponents	46	30 14	15 21	1	42/46 31/38	12/24 9/19		358 286

RUSHING	NO	YDS	AVG	LG	TD
Cunningham	199	768	3.9	52t	8
lvory	141	693	4.9	28	11
Johnson	147	675	4.6	52	3
Grogan	81	539	6.7	31	5
Calhoun	76	391	5.1	73	1
McAlister	19	77	4.1	16	2
Morgan	2	11	5.5	6	0
Jackson	1	7	7.0	7	0
Tatupu	3	6	2.0	3	0
Wilson	1	0	0.0	0	0
Westbrook	1	-2	-2.0	-2	0
Patriots	671	3165	4.7	73	30
Opponents	511	1852	3.6	32t	14
RECEIVING	NO	YDS	AVG	LG	TD
Francis	39	543	13.9	53	4
Jackson	37	743	20.1	57	6
Morgan	34	820	24.1	75t	5
Cunningham	31	297	9.6	31	0
Jonnson	26	267	10.3	31	0
lvory	14	122	8.7	18	0
Hasselbeck	7	107	15.3	24	0
Westbrook	3	38	12.7	19	0
Calhoun	3	29	9.7	15	0
Pennywell	1	28	28.0	28	0
McAlister	1	12	12.0	12	0
Patriots	196	3006	15.3	75t	15
Opponents	235	3059	13.0	67t	21

INTERCEPTIONS	NO	YDS	AVG	LG	T
Haynes	6	123	20.5	50	
Nelson	5	104	20.8	37	(
Clayborn	4	72	18.0	44	(
Beaudoin	3	25	8.3	13	(
Fox	2	10	5.0	10	(
Conn	1	24	24.0	24	(
Zabel	1	0	0.0	0	(
Patriots	22	358	16.3	50	•
Opponents	25	252	10.1	49	•

DUNT DETU				vnc			
Opponents							Ō
Patriots	61	2137	35.0	57	4	16	0
Patrick	7	216	30.9	47	0	2	0
Wilson	54		35.6		4	14	0

PUNTING NO YDS AVG LG TB IN20 BLK

PUNT RETURNS	NO	FC	YDS	AVG	LG	TD
Morgan	32	4	335	10.5	48	0
Haynes	14	2	183	13.1	35	0
Conn	1	2	2	2.0	2	0
Patriots	47	8	520	11.1	48	0
Opponents	29	10	272	9.4	30	0

KICK RETURNS	NO	YDS	AVG	LG	TD
Clayborn	27	636	23.6	60	0
McAlister	10	186	18.6	32	0
Westbrook	7	125	17.9	33	0
lvory	7	165	23.6	33	0
Morgan	1	17	17.0	17	0
Wheeler	1	0	0.0	0	0
Conn	1	26	26.0	26	0
Tatupu	1	17	17.0	17	0
Patriots	55	1172	21.3	60	0
Opponents	69	1576	22.8	90t	1

SACKS: McGee 11.5, Bishop 7.0, Hamilton 5, Shoate 5, Lunsford 3.5, Costict 1, Hawkins 1, Nelson 1. Patriots 35.0, Opponents 24.0.

FIELD GOALS	1-19	20-29	30-39	40-49	50+	
Smith	0/0	1/1	0/0	0/0	0/0	
Lowery	0/0	0/0	0/0	0/1	0/0	
Posey	1/1	3/4	5/11	2/6	0/0	
Patriots	1/1	4/5	5/11	2/7	0/0	
Opponents	0/0	5/6	1/5	2/5	1/3	

Smith: () (24G) (). Lowery: () (45WL).

 Posey:
 (426,36WL)
 (196)
 (296,37WR)
 ()
 (48N)

 (326,346,376,38WL,25WL)
 (48N,476,246)
 (31S)

 (46B,306,36B,39N)
 (425,216)
 (356)

OPPONENTS: (266,54WR) () () (35WL,47WL) (38WL,416)
() (25WR,44WL,526,51WR) (296,45WL) () (216) ()
(456,33N) (31WL) (266) (266) (306).

STARTERS:

OFFENSE: WR Stanley Morgan (16); LT Leon Gray (16); LG John Hannah (16); C Bill Lenkaitis (16); RG Sam Adams (16); RT Shelby Jordan (16); TE Russ Francis (15), Don Hasselbeck (1); WR Harold Jackson (13); OB Steve Grogan (16); RB Andy Johnson (13), Horace Ivory (3); FB Sam Cunningham (14), Don Calhoun (2); 2nd TE D. Hasselbeck (3).

DEFENSE: LE Mel Lunsford (15), Tony McGee (1); NT Ray Hamilton (16); RE Richard Bishop (15), Julius Adams (1); LOLB Steve Zabel (11), Steve King (5); LILB Steve Nelson (15), Ray Costict (1); RLIB Sam Hunt (16), R. Costict (1); ROLB Rod Shoate (15); R. Costict (1); LCB Ray Clayborn (16); RCB Michael Haynes (16); SS Doug Beaudoin (13), Timox (2), Prentice McCray (1); FS T. Fox (14), P. McCray (2).

1978 Coaching Staff: Raymond Berry, Receivers, Hank Bullough, Defensive Line, Ron Erhardt, Offensive Backfield, John Polonchek, Øbs/Special Asst. to Head Coach, Jim Ringo, Offensive Line, Fritz Shurmur, Defensive Line, Charlie Sumner, Linebackers/Secondary, Tom Yewcic, Offensive Backfield/Special Teams.

Pro Bowl (4): FB Sam Cunningham (1), TE Russ Francis (3), T Leon Gray (2), G John Hannah (2), CB Mike Haynes (3).

PASSING	ATT	CMP	YARDS	CMP%	YDS/ATT	TD	TD%	INT	INT%	LG	SK/YDS	RATING
Grogan	362	181	2824	50.0	7.80	15	4.1	23	6.4	75t	21/184	63.6
0wen	26	15	182	57.7	7.00	0	0.0	2	7.7	23	3/22	47.3
Johnson	2	0	0	0.0	0.00	0	0.0	0	0.0	0	0/0	39.6
Patriots	390	196	3006	50.3	7.71	15	3.8	25	6.4	75t	24/206	62.2
Opponents	425	235	3059	55.3	7.19	21	4.9	22	5.1	67t	35/296	73.1

1979 FINAL STATISTICS (9-7)

HFAD COACH: RON ERHARDT • SECOND IN AFC EAST • HOME STADIUM: SCHAEFER STADIUM

		HEA	DC	OACH: RO)N ERHAR	DI • SECOND) IN	AFC E	ASI •	HΟ
Date	W/L	Score		Opp.	Att.	RUSHING	NO	YDS	AVG	LG
9/03	L	13-16		Pittsburgh 0		Cunningham	159	563	3.5	27
9/09	W	56-3		N.Y. Jets	53,113	lvory	143	522	3.7	52
9/16	W	20-14	at	Cincinnati	41,805	Calhoun	137	456	3.3	29
9/23	W	27-21		San Diego	60,916	Grogan	64	368	5.8	26
10/01	L	14-27	at	Green Bay	52,842	Johnson	43	132	3.1	15
10/07	W	24-17		Detroit	60,629	Clark	19	84	4.4	19
10/14	W	27-7	at	Chicago	54,128	Tatupu	23	71	3.1	12
10/21	W	28-13		Miami	61,096	Morgan	7	39	5.6	17
10/28	L	26-31	at	Baltimore	41,029	Jackson	3	12	4.0	12
11/04	W	26-6	at	Buffalo	67,935	Westbrook	2	8	4.0	4
11/11	L	10-45	at	Denver	74,379	0wen	2	-1	-0.5	0
11/18 11/25	W	50-21		Baltimore	60,879	Cavanaugh	1	-2	-2.0	-2
11/25	L	13-16 24-39		Buffalo OT Miami	60.991 69.174	Patriots	603	2252	3.7	52
12/09	Ĺ	26-27	at	Miami N.Y. Jets		Opponents	495	1770	3.6	39
12/09	W	27-23	at	Minnesota	60,372 54,719					
12/10	W	21-23		Millilesota	34,713	RECEIVING	NO		AVG	LG
TEAM S	STATIS	TICS		PATS	OPP	Jackson	45	1013	22.5	59
		DOWNS		318	283	Morgan	44	1002	22.8	63t
	Rushino			132	118	Francis	39	557	14.3	44
	assina			159	139	Cunningham	29	236	8.1	20
	enalty			27	26	lvory	23	216	9.4	24
		n: Md/Att.		113/254	85/225	Calhoun	15	66	4.4	14
	d Dowr			44.4	37.7	Hasselbeck	13	158	12.2	41
TOTAL	NET YA	RDS		5470	4323	Westbrook	9	173	19.2	38
Ava.	per G	ame		341.9	270.2	Johnson	9	68	7.6	11
		sive Plays		1127	1019	Pennywell	4	35	8.8	13t
Avg.	per Pl	ay		4.8	4.3	Clark	2	35	17.5	20
NET YA	RDS R	USHING		2252	1770	Javis	2	30	15.0	15t
Tota	I Rushi	ing Plays		603	495	Tatupu	2	9	4.5	5
Avg.	. per Rı	ısh		3.7	3.6	Chandler	1	2	2.0	2
	. per Ga			140.8	110.6	Patriots	237	3600	15.2	63t
		ASSING		3218	2553	Opponents	246	3065	12.5	82
	. per Ga			201.1	159.6					
		ds Lost		49/382	57/512	INTERCEPTIONS			AVG	LG
		s Passing		3600	3065	Clayborn	5	56	11.2	27
	Compl			475/237	467/246	Haynes	3	66	22.0	33
	ıpletio			49.9	52.7	McCray	3	48	16.0	26
	Interc			23	20	Fox	2	38	19.0	25
PUNTS				84/36.2	94/38.7	Hawkins	2	35	17.5	35t
PENAL				99/864	103/917	Sanford	1	39	39.0	12
		LLS LOST		28/15	35/22	Beaudoin	1	30	30.0	30
TOUCH		S		49	39	Costict	1	22	22.0	22
Rusi				16	22	Nelson	1	18	18.0	18
Pass				30	13	Shoate	1	0	0.0	0
Retu	ırns			3	4	Patriots	20	352	17.6	35t
SCORE	DV DE	RIODS 1	,	2 3 4	OT TOTAL	Opponents	23	417	18.1	56
Patriot		ו כעטוא 8		37 60 129	01 101AL 0 411		1/0/	- 41/0		

SCORE BY PERIODS	1	2	3	4	ОТ	TOTAL
Patriots	85	137	60	129	0	411
Opponents	87	93	71	69	6	326

SCORING	TD	Ru	Pa	Rt	PAT	FG	s	ΤP
Smith	0	0	0	0	46/49	23/33	0	115
Morgan	13	0	12	1			0	78
Jackson	7	0	7	0			0	42
Calhoun	6	5	1	0			0	36
Francis	5	0	5	0			0	30
Cunningham	5	5	0	0			0	30
lvory	3	1	2	0			0	18
Clark	2	2	0	0			0	12
Grogan	2	2	0	0			0	12
Hawkins	1	0	0	1			0	6
Sanford	1	0	0	1			0	6
Westbrook	1	0	1	0			0	6
Penneywell	1	0	1	0			0	6
Johnson	1	1	0	0			0	6
Jarvis	1	0	1	0			0	6
Patriots	49	16	30	3	46/49	23/33	1	411
Opponents	39	22	13	4	36/39	18/26	1	326

KUSHINU	MU	IUS	AVU	LU	עו
Cunningham	159	563	3.5	27	5
lvory	143	522	3.7	52	1
Calhoun	137	456	3.3	29	5
Grogan	64	368	5.8	26	2
Johnson	43	132	3.1	15	1
Clark	19	84	4.4	19	2
Tatupu	23	71	3.1	12	0
Morgan	7	39	5.6	17	0
Jackson	3	12	4.0	12	0
Westbrook	2	8	4.0	4	0
0wen	2	-1	-0.5	0	0
Cavanaugh	1	-2	-2.0	-2	0
Patriots	603	2252	3.7	52	16
Opponents	495	1770	3.6	39	22
RECEIVING	NO	YDS	AVG	LG	TD
Jackson	45	1013	22.5	59	7
Morgan	44	1002	22.8	63t	12
Francis	39	557	14.3	44	5
Cunningham	29	236	8.1	20	0
lvory	23	216	9.4	24	2
Calhoun	15	66	4.4	14	1

morgan	-1-1	1002	22.0	UJI	12
Francis	39	557	14.3	44	5
Cunningham	29	236	8.1	20	0
lvory	23	216	9.4	24	2
Calhoun	15	66	4.4	14	1
Hasselbeck	13	158	12.2	41	0
Westbrook	9	173	19.2	38	1
Johnson	9	68	7.6	11	0
Pennywell	4	35	8.8	13t	1
Clark	2	35	17.5	20	0
Javis	2	30	15.0	15t	1
Tatupu	2	9	4.5	5	0
Chandler	1	2	2.0	2	0
Patriots	237	3600	15.2	63t	30
Opponents	246	3065	12.5	82	13
INTERCEPTIONS	NO	YDS	AVG	LG	TD
Clayborn	5	56	11.2	27	0
Haynes	3	66	22.0	33	0
McCray	3	48	16.0	26	0
		20	40.0	25	^

PUNTING	NO	YDS	AVG	LG 1	B IN20	BL
Opponents		23	417	18.1	56	0
Patriots		20	352	17.6	35t	1
Shoate		1	0	0.0	0	0
Nelson		1	18	18.0	18	0
Costict		1	22	22.0	22	0
Beaudoin		1	30	30.0	30	0
Sanford		1	39	39.0	12	0
Hawkins		2	35	17.5	35t	1

I UNITING	110	נטו	AVU	LU	ı	11120	, D	LN
Hare	83	3038	36.6	58	11	20		1
Patriots	84	3038	36.2	58	11	20		1
Opponents	94	3641	38.7	63	9	11		1
PUNT RETU	RNS	NO	FC	YD	s	AVG	LG	TD
Morgan		29	21	28	9	10.0	80t	1
Haynes		5	1	1	6	3.2	5	0

PUNT RETURNS	NO	FC	YDS	AVG	LG TD	
Morgan	29	21	289	10.0	80t 1	
Haynes	5	1	16	3.2	5 0	
Westbrook	2	0	5	2.5	5 0	
Sanford	1	0	1	1.0	1 0	
Patriots	37	22	311	8.4	80t 1	
Opponents	28	17	317	11.3	75t 1	

KICK RETURNS	NO	YDS	AVG	LG	TD
Clark	37	816	22.1	38	0
Sanford	10	179	17.9	23	0
Westbrook	11	151	13.7	30	0
Clayborn	2	33	16.5	20	0
Tatupu	3	15	5.0	12	0
Washington	1	18	18.0	18	0
lvory	1	15	15.0	15	0
Morgan	1	12	12.0	12	0
Patriots	66	1239	18.8	38	0
Opponents	80	1621	20.3	45	0

SACKS: McGee 10.5. Bishop 8.5. Lunsford 8.0. Hamilton 7.0, Hawkins 7.0, Adams 6.0, Shoate 4.0, Costict 2.0, Nelson 2.0, Clayborn 1.0, Fox 1.0. Patriots 57.0, Opponents 49 0

FIELD GOALS	1-19	20-29	30-39	40-49	50+
Smith	0/0	6/6	11/13	6/14	0/0
Patriots	0/0	6/6	11/13	6/14	0/0
Opponents	0/0	7/7	5/7	5/11	1/1

Smith: (316,326) () (37N,47B,39G,39G) (31G,31G) (42N) (44N,48N,29G) (21G,29G) (48N) (42G,39G) (48N,49B,33G, 37G) (42G) (24G,29G,42G) (47G,40N,32G) (28G) (47G,34N) (42G 30G)

OPPONENTS: (43N,41G) (30G) (37N) (48N) () (26G) () (53G,40G) (37G,44N) (39G,40G,37N,49N,40N) (49G) () (29G, 26G,29G) (31G,33G,27G) (39G,25G) (24G,43S).

STARTERS:

OFFENSE: WR Stanley Morgan (16); LT Dwight Wheeler (10), Pete Brock (6); LG John Hannah (16); C Bill Lenkaitis (16); RG Sam Adams (13), Bob Cryder (2), P. Brock (1); RT Shelby Jordan (12), Garry Puetz (4); TE Russ Francis (13), Don Hasselbeck (3); WR Harold Jackson (16); QB Steve Grogan (16); RB Horace Ivory (9), Sam Cunningham (3), Andy Johnson (3), Don Calhoun (1); FB S. Cunningham (9), D. Calhoun (5), A. Johnson (2).

DEFENSE:LE Mel Lunsford (15), Richard Bishop (1); NT Ray Hamilton (16); RE R. Bishop (13), Julius Adams (2), M. Lunsford (1); LOLB Mike Hawkins (14); LILB Steve Nelson (15), Bill Matthews (1); RILB Sam Hunt (15), John Zamberlin (1); ROLB Rod Shoate (14), Ray Costict, Steve King (1); LCB Raymond Clayborn (16); RCB Mike Haynes (15), Rick Sanford (1); SS Doug Beaudoin (8), Prentice McCray (5), R. Sanford (3); FS Tim Fox (16), 4th DL Tony McGee (2).

1977 Coaching Staff: Raymond Berry, Receivers, Hank Bullough, Defensive Line, Gino Cappelletti, Special Teams, Billy Kinard, Defensive Backfield, John Polonchek, QBs/Special Asst. to Head Coach, Jim Ringo, Offensive Line, Fritz Shurmur, Defensive Line, Tom Yewcic, Offensive Backfield.

Pro Bowl (3): G John Hannah (3), CB Mike Havnes (4), WR Stanley Morgan (1).

PASSING	ATT	СМР	YARDS	CMP%	YDS/ATT	TD	<i>TD</i> %	INT	INT%	LG	SK/YDS	RATING
Grogan	423	206	3286	48.7	7.77	28	6.6	20	4.7	63t	45/341	77.4
0wen	47	27	248	57.4	5.28	2	4.3	3	6.4	32	4/41	59.5
Westbrook	2	2	52	100.0	26.0	0	0.0	0	0.0	28	0/0	118.8
Cavanaugh	1	1	10	100.0	10.0	0	0.0	0	0.0	10	0/0	108.3
Hare	1	1	4	100.0	4.0	0	0.0	0	0.0	4	0/0	83.3
Jackson	1	0	0	0.0	0.0	0	0.0	0	0.0	0/0	0/0	39.6
Patriots	475	237	3600	49.9	7.58	30	6.3	23	4.8	63t	49/382	76.1
Opponents	467	246	3065	52.7	6.56	13	2.8	20	4.3	82	57/512	64.8

1980 FINAL STATISTICS (10-6)

HEAD COACH: RON ERHARDT • SECOND IN AFC EAST • HOME STADIUM: SCHAEFER STADIUM

Date	W/L	Score		Opp.	Att.
9/07	W	34-17		Cleveland	49,222
9/14	L	21-37		Atlanta	48,321
9/21	W	37-31	at	Seattle	61,035 59,602
9/29 10/05	W	23-14 21-11	a t	Denver N.Y. Jets	
10/05	W	34-0	at	N.T. Jets Miami	53,603 60,377
10/12	W	37-21	at	Baltimore	53,924
10/19	W L	13-31	at	Buffalo	75,092
11/02	W	34-21	αι	N.Y. Jets	60.834
11/10	Ĭ.	34-38	at	Houston	51.524
11/16	ì	14-17	αt	L.A. Rams	60,609
11/23	W	47-21		Baltimore	60,994
11/30	ï	17-21	at	San Francisco	
12/08	ĭ	13-16	at	Miami OT	63,292
12/14	w	24-2	ut	Buffalo	58.324
12/21	w	38-27	at	New Orleans	38,277
_			at	New Orleans	30,277
	STATIS	T <i>ICS</i> Downs		PATS	OPP
	rıksı ı Rushino			319 139	270 118
	assing			154	141
	enalty			26	11
		n: Md/Att.		98/210	79/214
	d Dowi			46.7	36.9
TOTAL				5435	4762
	. per Ga			339.7	297.6
		sive Plav	c	1026	983
	. per Pl		3	5.3	4.8
		USHING		2240	1876
		ing Plays		588	481
	per Ri			3.8	3.9
	per G			140.0	117.3
		ASSING		3195	2886
	per G			199.7	180.4
		ds Lost		25/200	44/346
		s Passing		3395	3232
	Compl			413/240	458/266
	pletio			58.1	58.1
	Interc			27	24
PUNTS				63/38.0	92/41.0
PUNT F	RETUR	NS/AVG		28/8.5	60/8.6
NET PU	INTING	AVG.		33.6	33.3
PENAL	TIES/Y/	ARDS		79/696	92/833
FUMBL	ES/BA	LLS LOST	Г	19/9	31/10
TOUCH	DOWN	S		52	40
	hing			19	12
Pas	sing			27	28
Reti	ırns			6	0
SCORE	BY PE	RIODS	1	2 3 4	OT TOTAL

SCORE BY PERIODS	1	2	3	4	01	TOTAL
Patriots	77	132	110	122	0	441
Opponents .	64	97	56	105	3	325

SCORING	TD	Ru	Pa	Rt	PAT	FG	s	ΤP
Smith	0	0	0	0	51/51	26/34	0	129
Calhoun	9	9	0	0			0	54
Francis	8	0	8	0			0	48
Morgan	6	0	6	0			0	36
Jackson	5	0	5	0			0	30
Hasselbeck	4	0	4	0			0	24
lvory	3	2	0	1			0	18
Johnson	3	0	3	0			0	18
Tatupu	3	3	0	0			0	18
Clark	2	1	0	1			0	12
Ferguson	2	2	0	0			0	12
Foreman	1	1	0	0			0	6
Grogan	1	1	0	0			0	6
Pennywell	1	0	1	0			0	6
Haynes	1	0	0	1			0	6
James	1	0	0	1			0	6
Shoate	1	0	0	1			0	6
Sanford	1	0	0	1			0	6
Team	0	0	0	0	0/1	0/0	0	0
Patriots	52	19	27	6	51/52	26/34	0	441
Opponents	40	12	28	0	39/40	14/20	2	325

RUSHING	NO	YDS	AVG	LG	TD
Ferguson	211	818	3.9	44	2
Calhoun	200	787	3.9	22t	9
Grogan	30	112	3.7	19	1
Ivory	42	111	2.6	20t	2
Tatupu	33	97	2.9	11	3
Cavanaugh	19	97	5.1	22	0
Foreman	23	63	2.7	7	1
Clark	9	56	6.2	15	1
Jackson	5	37	7.4	16	0
Morgan	4	36	9.0	16	0
Johnson	11	26	2.4	11	0
Hubach	1	0	0.0	0	0
Patriots	588	2240	3.8	44	19
Opponents	481	1876	3.9	33	12
RECEIVING	NO	YDS	ΔVG	IG	TD

Morgan	45	991	22.0	71	6
Francis	41	664	16.2	39	8
Jackson	35	737	21.1	40	5
Calhoun	27	129	4.8	12	0
Johnson	24	259	10.8	22	3
Ferguson	22	173	7.9	18	0
Foreman	14	99	7.1	18	0
lvory	12	95	7.9	19	0
Hasselbeck	8	130	16.3	35t	4
Westbrook	4	60	15.0	21	0
Pennywell	4	31	7.8	16	1
Tatupu	4	27	6.8	11	0
Patriots	240	3395	14.1	71	27
Opponents	266	3232	12.2	79t	28
Opponents INTERCEPTIONS			12.2 AVG	79t <i>LG</i>	28 TD
		3232			
INTERCEPTIONS	NO	3232 YDS	AVG	LG	TD
INTERCEPTIONS Clayborn	NO 5	3232 YDS 87	AVG 17.4	LG 29	TD 0
INTERCEPTIONS Clayborn Fox	NO 5 4	3232 <i>YDS</i> 87 41	AVG 17.4 10.2	LG 29 23	TD 0 0
INTERCEPTIONS Clayborn Fox James	5 4 4 3 3	YDS 87 41 32	AVG 17.4 10.2 8.0	LG 29 23 19	7 D 0 0 0
INTERCEPTIONS Clayborn Fox James Shoate	NO 5 4 4 3 3 3 2	YDS 87 41 32 50	AVG 17.4 10.2 8.0 16.7	29 23 19 42t	7D 0 0 0
INTERCEPTIONS Clayborn Fox James Shoate Nelson	5 4 4 3 3	YDS 87 41 32 50 37	AVG 17.4 10.2 8.0 16.7 12.3	29 23 19 42t 33	7D 0 0 0 1

Chapple	26	967	37.2	57		0
Patriots	71	2571	36.2	57		0
Opponents	75	2882	38.4	59		0
PUNT RETURNS	NO	FC	YDS	AVG	LG	T
James	33	3	331	10.0	75t	1
Haynes	17	2	140	8.2	35	0

0 0.0 0 0

1604 35.6

288 12.0 42t

27 369 13.7 80 0

NO YDS AVG LG

45

Sanford

Patriots

Opponents

PUNTING

Barnes

PUNT RETURNS	NO	FC	YDS	AVG	LG	TD
James	33	3	331	10.0	75t	1
Haynes	17	2	140	8.2	35	0
Brown	10	1	42	4.2	14	0
Patriots	60	6	513	8.6	75t	1
Opponents	28	13	237	8.5	25	0
-pp			_3,	0.0		-

KICK RETURNS	NO	YDS	AVG	LG	TD
lvory	36	992	27.6	98t	- 1
Brown	9	156	17.3	26	0
Currier	6	98	16.3	26	0
Westbrook	1	14	14.0	14	0
Clark	3	21	7.0	13	0
Pennywell	1	0	0.0	0	0
Patriots	56	1281	22.9	89t	1
Opponents	90	1649	18.3	35	0

SACKS: Adams 9.0, Hamilton 8.0, McGee 7.5, Shoate 6.0, Bishop 5.5, Zamberlin 2.5, Hawkins 2.0, Haynes 1.0, McGrew 1.0, Sanford 1.0, McDougald 0.5. Patriots 44.0, Opponents 25.0.

FIELD GOALS	1-19	20-29	30-39	40-49	50+	
Smith	2-2	11-11	10-14	3-7	0-0	
Patriots	2-2	11-11	10-14	3-7	0-0	
Opponents	0-0	8-8	4-8	2-3	0-1	

Smith: (376,356) () 196,306,44W,296) (266,196,366) () 306,34W,366) (276,296,376) (416,326) (216, 276,44W) (266,446,32B) (475) (226,356) (37W, 426) (236,336,35B) (40W,276) (226).

OPPONENTS: (256) (266,276,396) (336) (73S) (49B,39W,406) () (35W) (236,39W) () (456) (296) (39W) () (276,246,236) () (306,386).

STARTERS:

BLK

50

OFFENSE: WR Stanley Morgan (16); LT Dwight Wheeler (15), Garry Puetz (1); LG John Hannah (16); C Bill Lenkaitis (16); RG Sam Adams (15), Bob Cryder (1); RT Shelby Jordon (16); TE Russ Francis (15), Don Hasselbeck (1); WR Harold Jackson (16); QB Steve Grogan (12), Matt Cavanaugh (4); RB Vagas Ferguson (16); FB Don Calhoun (16).

DEFENSE: LE Mel Lunsford (12), Richard Bishop (4); NT Ray Hamilton (15), R. Bishop (1); RE Julius Adams (16); LOLB Mike Hawkins (16), LUB Steve Nelson (16); RILB John Zamberlin (13), Bob Golic (3); ROLB Rod Shoote (16); LCB Raymond Clayborn (15), Mike Haynes (1); RCB M. Haynes (11), Rick Sanford (4), R. Clayborn (1); SS Roland James (10), R. Sanford (6); FS Tim Fox (16).

1980 Coaching Staff: Raymond Berry, Receivers, Gino Cappelletti, Special Teams, Billy Kinard, Defensive Backfield, Bill Parcells, Linebackers, John Polonchek, OBs/ Special Asst. to Head Coach, Jim Ringo, Offensive Line, Fitz Shurmur, Defensive Coordinator/Line, Tom Yewcic, Offensive Backfield.

Pro Bowl (7): DE Julius Adams (1), FS Tim Fox (1), G John Hannah (5), CB Mike Haynes (5), WR Stanley Morgan (2), LB Steve Nelson (1), K John Smith (1).

PASSING	ATT	СМР	YARDS	CMP%	YDS/ATT	TD	TD%	INT	INT%	LG	SK/YDS	RATING
Grogan	306	175	2475	57.2	8.09	18	5.9	22	7.2	71	17/138	73.1
Cavanaugh	105	63	885	60.0	8.43	9	8.6	5	4.8	40	8/62	95.9
Jackson	2	2	35	100.0	17.5	0	0.0	0	0.0	23	0/0	118.8
Patriots	413	240	3395	58.1	8.22	27	6.5	27	6.5	71	25/200	79.3
Onnonents	458	266	3232	58.1	7.06	28	6.1	24	5.2	79t	44/346	78.4

1981 FINAL STATISTICS (2-14)

HEAD COACH: RON ERHA DIUM: SCHAEFER STADIUM

Date	W/L	Score		Opp.	Att.	RUSHING	NO	YDS
9/06	Ĺ	28-29		Baltimore	49,572	Collins	204	873
9/13	L	3-13	at	Philadelphia	71.089	Ferguson	78	340
9/21	L	21-35		Dallas	60,311	Cunningham	86	269
9/27	L	21-27	at	Pittsburah OT	53,344	Calhoun	57	205
10/04	W	33-17		Kansas City	55,931	Tatupu	38	201
10/11	L	24-28	at	N.Y. Jets	55,093	Cavanaugh	17	92
10/18	W	38-10		Houston	60,474	Grogan	12	49
10/25	L	22-24	at	Washington	50.394	Morgan	2	21
11/01	L	17-27	at	Oakland	44,246	Pennywell	1	3
11/08	L	27-30		Miami OT	60,436	Johnson	2	1
11/15	L	6-17		N.Y. Jets	45,342	Jackson	2	-14
11/22	L	17-20	at	Buffalo	71.593	Patriots	499	2040
11/29	L	20-27		St. Louis	39,946	Opponents	644	2950
12/06	L	14-24	at	Miami	50,421		-	
12/13	L	10-19		Buffalo	42.549	RECEIVING	NO	YDS
12/20	L	21-23	at	Baltimore	17,073	Hasselbeck	46	808
						Morgan	44	1029
TEAM :				PATS	0PP	Jackson	39	669
		DOWNS		306	328	Johnson	39	429
	Rushing			124	160	Collins	26	232
By F	assing			166	148	Tatupu	12	132
By F	enalty			16	20	Cunningham	12	92
Thir	d Dow	n: Md/Att.		77/208	100/230	Dawson	7	126
Thir	d Dow	n: Eff.		37.0	43.5	Westbrook	7	122
TOTAL	NET Y	RDS		5623	5827	Calhoun	7	71
	. per G			351.4	364.2	Toler	5	70
Tota	I Offer	sive Play	S	1026	1103	Ferguson	4	39
	. per Pl			5.5	5.3	Pennywell	3	49
NET YA	RDS R	USHING		2040	2950	Grogan	2	27
Tota	l Rush	ing Plays		499	644	Cavanaugh	1	9
Avg	. per R	ısh		4.1	4.5	Patriots	254	3904
	. per G			127.5	184.4	Opponents	243	3052
		ASSING		3583	2877			
	. per G			223.9	179.8	INTERCEPTIONS	NO	YDS
		ds Lost		45/321	20/175	Sanford	3	28
		s Passing		3904	3052	Fox	3	20
	Compl			482/254	439/243	Clayborn	2	39
	ıpletio			52.7	55.3	James	2	29
	Interc			34	16	Buben	1	49
PUNTS				75/39.3	74/38.8	Hawkins	1	16
NET PU				31.8	34.5	Zamberlin	1	11
PENAL				88/725	86/763	Haynes	1	3
		LLS LOST		32/16	34/17	Shoate	1	0
TOUCH		S		40	42	K. Lee	1	0
	hing			23	20	Patriots	16	195
Pas				17	18	Opponents	34	570
Reti	ırns			0	4			
						PUNTING NO	YDS	AVG

Patriots	EKIU	כעו	68	92	67	95 0		322
Opponents			78	117	90	76 9		370
SCORING	TD	Ru	Pa	Rt	PAT	FG	s	ΤP
Smith	0	0	0	0	37/39	15/24	0	82
Collins	7	7	0	0			0	42
Morgan	6	0	6	0			0	36
Hasselbeck	6	0	6	0			0	36
Cunningham	4	4	0	0			0	24
Cavanaugh	3	3	0	0			0	18
Ferguson	3	3	0	0			0	18
Tatupu	3	2	1	0			0	18
Calhoun	2	2	0	0			0	12
Grogan	2	2	0	0			0	12
Westbrook	2	0	2	0			0	12
Pennywell	1	0	1	0			0	6
Johnson	1	0	1	0			0	6
Team	0	0	0	0	0/1	0/0	0	0
Patriots	40	23	17	0	37/40	15/24	0	322
Opponents	42	20	18	4	39/41	25/39	2	370
	_	_	_	_	_		-	_

DT • FIFTH I	N AF	C EA	ST • H	OME	STAL
RUSHING	NO	YDS	AVG	LG	TD
Collins	204	873	4.3	29	7
Ferguson	78	340	4.4	19t	3
Cunningham	86	269	3.1	12	4
Calhoun	57	205	3.6	33	2
Tatupu	38	201	5.3	43	2
Cavanaugh	17	92	5.4	11	3
Grogan	12	49	4.1	24t	2
Morgan	2	21	10.5	11	0
Pennywell	1	3	3.0	3	0
Johnson	2	1	0.5	5	0
Jackson	2	-14	-7.0	-5	0
Patriots	499	2040	4.1	43	23
Opponents	644	2950	4.6	75t	20
RECEIVING	NO	YDS	AVG	LG	TD
Hasselbeck	46	808	17.6	51	6
Morgan	44	1029	23.4	76t	6
Jackson	39	669	17.2	45	0
Johnson	39	429	11.0	36	1
Collins	26	232	9.0	22	0
Tatupu	12	132	11.0	41	1
Cunningham	12	92	7.7	12	0
Dawson	7	126	18.0	42	0
Westbrook	7	122	17.4	32	2
Calhoun	7	71	10.1	20	0
Toler	5	70	14.0	23	0
Ferguson	4	39	9.8	20	0
Pennywell	3	49	16.3	22t	1
Grogan	2	27	13.5	16	0
Cavanaugh	1	9	9.0	9	0
Patriots		3904	15.4	76t	17
Opponents	243	3052	12.6	55	18
INTERCEPTIONS	NO	YDS	AVG	LG	TD
Sanford	3	28	9.3	21	0
Fox	3	20	6.7	20	0
Clayborn	2	39	19.5	39	0
James	2	29	14.5	21	0
Buben	1	49	49.0	49	0
Hawkins	1	16	16.0	16	0
Zamberlin	1	11	11.0	11	0
Haynes	1	3	3.0	3	0
Chasta	4				

Opponents		34	5/0	16.	8	6/	1
PUNTING	NO	YDS	AVG	LG	ТВ	IN20	BLK
Camarillo	47	1959	41.7	9	12	75	0
Hubach	19	726	38.2	2	2	56	0
Hartley	9	266	30.0	2	0	41	0
Patriots	75	2951	39.3	13	14	75	0
Opponents	74	2872	38.8	6	22	65	0

0.0

0.0 0

12.2 49

0

PUNT RETURNS	NO	FC	YDS	AVG	LG	TD
Morgan	15	4	116	7.7	26	0
James	7	2	56	8.0	18	0
Haynes	6	1	12	2.0	6	0
Collins	3	0	15	5.0	15	0
Patriots	31	7	199	6.4	26	0
Opponents	35	8	305	8.7	75t	1

KICK RETURNS	NO	YDS	AVG	LG	TD
Collins	39	773	19.8	30	0
Toler	9	148	16.4	32	0
Sanford	4	82	20.5	27	0
Johnson	3	53	17.7	19	0
Dombroski	2	45	22.5	24	0
Calhoun	2	38	19.0	22	0
K. Lee	2	20	10.0	16	0
lvory	1	19	19.0	19	0
Hasselbeck	1	7	7.0	7	0
Matthews	1	5	5.0	5	0
Hamilton	1	0	0.0	0	0
Patriots	65	1190	18.3	32	0
Opponents	68	1326	19.5	53	0

SACKS: McGee 5.5, Bishop 4.5, Lee 3.0, Adams 3.0, Shoate 2.0, Hawkins 1.0, Hamilton 1.0. Patriots 20.0, Opponents 45.0.

FIELD GOALS 1-19 20-29 30-39 40-49 50+ 0-0 7-7 2-6 5-7 1-4 **0-0 7-7 2-6 5-7 1-4** Smith Opponents 1-1 11-12 6-10 6-14 1-2

Smith: (50W,39W) (22G) (43S) () (50G,43G) (22G) (32W,216) (25G,22G,46G,53S) (38G) (27G,34G) (42G,29G) (43G, 35B) (39W) (49N, 50N) (42G) ().

OPPONENTS: (48G.19G.35G) (46G.22G.44W) (26G,40W,26G,27G,25G) (39W,48W) (40W,35G) (50W,43W) (42G) (40B,34G) (51G,27W,26G) (24G,26G,30G) (47G,39W) (28G,42W,23G,38W) (44G,45G) (32G,37N) (29G) (30G,46S).

STARTERS:

OFFENSE: WR Stanley Morgan (13), Carlos Pennywell (2), Don Westbrook (1); LT Dwight Wheeler (11), Brian Holloway (5); LG John Hannah (16); C Pete Brock (16); RG Bob Cryder (15), Gary Puetz (1); RT Shelby Jordan (16); TE Don Hasselbeck (14), Lin Dawson (2); WR Harold Jackson (15); QB Matt Cavanaugh (8), Steve Grogan (7), Tom Owen (1); RB Tony Collins (11), Vagas Ferguson (5); FB Sam Cunningham (8), Don Calhoun (7), Mosi Tatupu (1); 3rd TE L. Dawson (1).

DEFENSE: LE Tony McGee (9), Mark Buben (4), John Lee (3); NT Richard Bishop (16); RE Julius Adams (16); LOLB Mike Hawkins (15), Steve King (1); LILB Steve Nelson (12), Bob Golic (4); RILB Bill Mathews (9), B. Golic (5), J. Lee (1), John Zamberlin (1); ROLB Rod Shoate (16); LCB Raymond Clayborn (16); RCB Mike Haynes (6), Keith Lee (6), Roland James (3), Rick Sanford (1); SS R. Sanford (13), R. James (3); FS Tim Fox (16).

1981 Coaching Staff: Raymond Berry, Receivers, Gino Cappelletti, Special Teams, Bobby Grier, Offensive Backfield, Rick Lantz, Linebackers, Babe Parilli, Quarterbacks, Jim Ringo, Offensive Line, Dick Roach, Defensive Backs, Fritz Shurmur, Defensive Coordinator/Line.

Pro Bowl (1): G John Hannah (5).

PASSING	ATT	СМР	YARDS	СМР%	YDS/ATT	TD	TD%	INT	INT%	LG	SK/YDS	RATING
Cavanaugh	219	115	1633	52.5	7.46	5	2.3	13	5.9	65	24/165	59.8
Grogan	216	117	1859	54.2	8.61	7	3.2	16	7.4	76t	19/137	63.0
0wen	36	15	218	41.7	6.05	1	2.8	4	11.1	28	2/19	31.7
Johnson	9	7	194	77.7	21.5	4	44.0	1	11.1	66t	0/0	118.8
Jackson	1	0	0	0.0	0.00	0	0.0	0	0.0	0	0/0	39.6
Collins	1	0	0	0.0	0.00	0	0.0	0	0.0	0	0/0	39.6
Patriots	482	254	3904	52.7	8.10	17	3.5	34	7.0	76t	45/321	62.1
Opponents	439	243	3052	55.3	6.95	18	4.1	16	3.6	55	20/175	75.7

1982 FINAL STATISTICS (5-4)

IUM: SCHAEFER STADIUM

		п	LAL	COA	, 111.	NUN	IVIE
Date	W/L			Opp.			Att.
9/12	W	24-13	at	Baltim			,055
9/19	L	7-31		N.Y. Je			,515
11/21	L	7-10	at	Clevela			7,281
11/28	W	29-21		Housto			,602
12/05	L	13-26	at	Chicag	0		,973
12/12	W	3-0		Miami			5,716
12/19	W	16-0	at	Seattle			,457
12/26	L	14-37	at	Pittsbu			,515
1/02 AFC PL	W NVOEE	30-19		Buffalo)	36	,218
1/08	L	13-28	at	Miami		68	,842
TEAM S	TATIS	TICS		P	4 <i>TS</i>		OPP
TOTAL I	FIRST	DOWNS		1	46		185
By R	ushing	1			74		87
By P	assing				63		88
By P	enalty				9		10
Third	d Down	n: Md/Att		37/	109	47	//122
	d Down			3	3.9		38.5
		vn: Md/A	tt.		4/7		5/8
		vn: Eff.			57.1		62.5
TOTAL I					33		808
	per Ga				2.6	3	12.0
		isive Play	S		526		602
	per Pl				5.0		4.6
		USHING			47	1	289
		ing Plays			324		315
	per Ri				4.2		4.1
	per G				9.7		43.2
		ASSING			86		1519
	per G				2.9		68.8
		rds Lost		15/)/172
		s Passing			120		1691
	Compl			187			7/142
	pletio			4	9.7		53.2
	Interc			49/4		42/	39.7
PUNTS/ NET PU					3. <i>1</i> 7.7		39. <i>1</i> 33.7
PENAL1				53/4			33.7 290
		LLS LOS	r		6/8		9/11
TOUCH					17	'	18
Rush					3		9
Pass					12		9
Retu					2		0
SCORE				2 3	4	от то	OTAL
Patriot Oppon				33 37 19 13	50 61	0	143 157

Opponents			34	49	13	61	0	157
SCORING	TD	Ru	Pa	Rt	PAT	FG	s	ΤP
Smith	0	0	0	0	6/7	5/8	0	21
Collins	3	1	2	0			0	18
Morgan	3	0	3	0			0	18
Toler	2	0	2	0			0	12
Miller	0	0	0	0	4/4	2/3	0	10
Robinson	0	0	0	0	5/5	1/2	0	8
Bradshaw	1	0	1	0			0	6
Brown	1	0	1	0			0	6
Dawson	1	0	1	0			0	6
Grogan	1	1	0	0			0	6
Hasselbeck	1	0	1	0			0	6
Sanford	1	0	0	1			0	6
R. Smith	1	0	0	1			0	6
van Eeghen	1	0	1	0			0	6
Weathers	1	1	0	0			0	6
Crump	0	0	0	0			1	2
Team	0	0	0	0	0/1	0/0	0	0
Patriots	17	3	12	2	15/17	8/13	1	143
Opponents	18	9	9	0	17/18	10/15	1	157

· THIRD	IN	AFC	EAS	[• H	IOM	E STAD
RUSHING		NO	YDS	AVG	; L6	TD
Collins		164	632	3.9	54	1
van Eeghen		82	386	4.7	17	0
Tatupu		30	168	5.6	26	0
Weathers		24	83	3.5	18	1
Grogan		9	42	4.7	19	1
Cunningham		9	21	2.3	4	0
Ferguson		1	5	5.0	5	0
Toler		1	4	4.0	4	0
Cavanaugh		2	3	1.5	3	0
Morgan		2	3	1.5	3	0
Patriots		324	1347	4.2	54	3
Opponents		315	1289	4.1	48	9
RECEIVING		NO	YDS	AVG	LG	TD
Morgan		28	584	20.9	75t	3
Collins		19	187	9.8	33	2
Hasselbeck		15	158	10.5	41	1
Dawson		13	160	12.3	26	1
Bradshaw		6	111	18.5	48	1
Brown		4	114	28.5	41	1
Weathers		3	24	8.0	22	0
Toler		2	63	31.5	33t	2
van Eeghen		2	14	7.0	9	1
Jones		1	5	5.0	5	0
Patriots		93	1420	15.3	75t	12
Opponents		142	1691	11.9	46t	9
INTERCEPTION	vs	NO	YDS	AVG	LG	TD
Haynes		4	26	6.5	26	0
James		3	12	4.0	12	0
Sanford		2	105	52.5	99t	1
Blackmon		2	7	3.5	7	0
Clayborn		1	26	26.0	26	0
Patriots		12	176	14.7	99t	1
Opponents		9	100	11.1	44	0
PUNTING	NO	YDS	AVG	ТВ	IN20	LG BLK
Camarillo	49	2140	43.7	5	10	76 0

16 16 26	FC 8 8 9	<i>YDS</i> 139 139 139	8.7 8.7 7.3	19 19 19 21	0 0 0 0
NO	YDS	Al	IG I	LG	TD
24	567	23	.6	98t	1
2	46	23	.0	27	0
1	19	19	.0	19	0
1	14	14	.0	14	0
28	646				1
	16 16 26 NO 24 2 1	16 8 16 8 26 9 NO YDS 24 567 2 46 1 19 1 14 28 646	16 8 139 16 8 139 26 9 191 NO YDS AL 24 567 23 2 46 23 1 19 19 1 14 14 28 646 23	16 8 139 8.7 16 8 139 8.7 26 9 191 7.3 NO YDS AVG 1 24 567 23.6 9 2 46 23.0 1 1 19 19.0 1 1 14 14.0 28 646 23.1 9	16 8 139 8.7 19 16 8 139 8.7 19 26 9 191 7.3 21 NO YDS AVE L6 24 567 23.6 98t 2 46 23.0 27 1 19 19.0 19 1 14 01 14,0 14 28 646 23.1 98t

49 2140 43.7 5

Opponents 43 1709 39.7 6

10 76 0

12 81 0

Patriots

SACKS: Blackmon 4.5, Sims 3.0, Adams 2.0, James 2.0, Weishuhn 2.0, Williams, L. 2.0, McGrew 1.5, Crump 1.0, Henson 1.0, Zamberlin 1.0. Patriots 20.0, Opponents

FIELD GOALS	1-19	20-29	30-39	40-49 50+
Smith	0-1	2-2	2-2	1-3 0-0
Miller	0-0	2-2	0-1	0-0 0-0
Robinson	1-1	0-1	0-0	0-0 0-0
Patriots	0-1	5-5	2-4	1-3 0-0
Opponents	0-0	4-4	2-3	4-5 0-3

Robinson: (24G) () (33N).

Miller: (23G.25G) (36B).

Smith: (18N.33G) (21G.41B.37G.48W.23G) () (42G).

OPPONENTS: (496,37WR,30G) (30G) (24G) (52S) (53W,43G) (45B) (52B) (21G,25G,44G) (46G,25G).

STARTERS:

OFFENSE: WR Stanley Morgan (9); LT Brian Holloway (9); LG John Hannah (8), Bob Cryder (1); C Pete Brock (9); RG Ron Wooten (7), B. Cryder (2); RT Shelby Jordan (9); TE Don Hassleback (5), Lin Dawson (4); WR Morris Bradshaw (5), Preston Brown (4); QB Steve Grogan (6), Matt Cavanaugh (3); RB Tony Collins (9); FB Mark van Eeghen (5), Sam Cunningham (2), Robert Weathers (2).

DEFENSE: LE Kenneth Sims (9); NT Lester Williams (9); Julius Adams (9); LOLB Lawrence McGrew (8), Andre Tippett (1); LILB Steve Nelson (9); RILB Clayton Weishuhn (9); Don Blackmon (9); LCB Mike Haynes (9) RCB Raymond Clayborn (9); SS Roland James (7), Keith Lee (2); FS Rick Sanford (9).

1982 Coaching Staff: Tommy Brasher, Linebackers, Clev Bryant, Offensive Backfield, LeBaron Caruthers, Strength/ Conditioning, Steve Endicott, Receivers, Lew Erber, QB's/Offensive Coordinator, Jim Mora, Defensive Coordinator, Bill Muir, Offensive Line, Dante Scarnecchia, Special Teams/TE's, Steve Sidwell, Linebackers, Steve Walters, Defensive Backs,

Pro Bowl (2): G John Hannah (6), CB Mike Haynes (6).

PASSING	ATT	СМР	YARDS	CMP%	YDS/ATT	TD	<i>TD</i> %	INT	INT%	LG	SK/YDS	RATING
Grogan	122	66	930	54.1	7.62	7	5.7	4	3.3	62t	8/48	84.4
Cavanaugh	60	27	490	45.0	8.17	5	8.3	5	8.3	75t	7/86	66.7
Flick	5	0	0	0.0	0.00	0	0.0	0	0.0		0/0	39.6
Patriots	187	93	1420	49.7	7.59	12	6.4	9	4.8	75t	15/134	76.5
Opponents	267	142	1691	53.2	6.33	9	3.4	12	4.5	46t	20/172	65.3

1983 FINAL STATISTICS (8-8)

HEAD COACH: RON MEYER MILIDATZ NAVI LIIZ •MILIDAT

		HEAL) C(DACH: RON	MEYE
Date	W/L	Score		Opp.	Att.
9/04	L	23-29		Baltimore (OT)	45,526
9/11	L	24-34	at	Miami	59,343
9/18	W	23-13		N.Y. Jets	43,182
9/25	W	28-23	at	Pittsburgh	58,282
10/02	L	13-33		San Francisco	54,293
10/09	L	7-12	at	Baltimore	35,618
10/16	W	37-21		San Diego	59,016
10/23	W	31-0	at	Buffalo	60,424
10/30	L	13-24	at	Atlanta	47,546
11/06	W	21-7		Buffalo	42,604
11/13	W	17-6		Miami	60,771
11/20	L	0-30		Cleveland	40,987
11/27	L	3-26	at	N.Y. Jets	48,620
12/04	W	7-0		New Orleans	24,579
12/11	W	21-7	at	L.A. Rams	46,503
12/18	L	6-24	at	Seattle	59,688
TEAM :	STATIS	TICS		PATS	OPP
TOTAL	FIRST	DOWNS		284	326
By F	Rushing	1		130	129
By F	Passing			138	172
By F	Penalty			16	25
Thir	d Down	n: Md/Att.		82/205	101/234
	d Down			40.0	43.1
		vn: Md/At	t.	4/12	8/19
		vn: Eff.		33.3	42.1
TOTAL	NET YA	ARDS		5311	5576
	. per G			331.9	348.5
		sive Play	S	995	1102
	. per Pl			5.3	5.1
		USHING		2605	2281
		ing Plays		538	549
	. per Rı			4.8	4.2
	. per G			162.8	142.6
		ASSING		2706	3295
	. per G			169.1	205.9
		rds Lost		45/334	39/270
		s Passing		3040	3565
	/Compl			412/220	514/277
	npletio			53.4	53.9
	Interc			18 81/44.6	17 78/42.0
PUNTS					
NET PU PENAL				37.1 90/815	34.8
		AKDS LLS LOST		47/20	84/674 30/19
TOUCH				36	30/19
	hing	13		36 19	9
	sing			16	19
Reti				1	3
			1		OT TOTAL
Patriot	ts	5	3	71 40 110	0 274

Opponents			53 47	110		59 6		274 289
SCORING	TD	Ru	Pa	Rt	PAT	FG	s	ΤP
Collins	10	10	0	0			0	60
Ramsey	6	0	6	0			0	36
Steinfort	0	0	0	0	16/17	6/15	0	34
Tatupu	5	4	1	0			0	30
Smith	0	0	0	0	12/15	3/6	0	21
C. Weathers	3	0	3	0			0	18
Grogan	2	2	0	0			0	12
Morgan	2	0	2	0			0	12
Starring	2	0	2	0			0	12
van Eeghen	2	2	0	0			0	12
Dawson	1	0	1	0			0	6
Jones	1	0	1	0			0	6
R. Weathers	1	1	0	0			0	6
Weishuhn	1	0	0	1			0	6
Zendejas	0	0	0	0	3/4	0/1	0	3
Patriots	36	19	16	1	31/36	9/22	0	274
Opponents	31	9	19	3	29/30	24/31	1	289

	_	•	• • •			-
TIED SEC	ON	D IN	AFC	EAST	• HO	ME ST
RUSHING		NO	YDS	AVG		TD
Collins		219	1049	4.8	50t	10
Tatupu		106	578	5.5	55	4
R. Weathers		73	418	5.7	77	1
van Eeghen		95	358	3.8	11	2
Grogan		23	108	4.7	17	2
Eason		19	39	2.1	12	0
C. Weathers		1	28	28.0	28	0
Kerrigan		1	14	14.0	14	0
Morgan		1	13	13.0	13	0
Patriots Opponents		538 549	2605 2281	4.8 4.2	77 29	19 9
RECEIVING		NO	YDS	AVG	LG	TD
Morgan		58	863	14.9	50t	2
Collins		27	257	9.5	20	0
Ramsev		24	335	14.0	39	6
R. Weathers		23	212	9.2	19	0
Jones		20	323	16.2	30	1
C. Weathers		19	379	19.9	58t	3
Starring		17	389	22.9	76t	2
van Eeghen		10	102	10.2	23	0
Tatupu		10	97	9.7	17	1
Dawson		9	84	9.3	14	1
Hasselbeck		1	7	7.0	7	0
B. Williams		1	0	0.0	0	0
Grogan		1	-8	-8.0	-8	0
Patriots		220	3040	13.8	76t	16
Opponents		277	3565	12.9	68t	19
INTERCEPTI	ONS	NO	YDS	AVG	LG	TD
Sanford		7	24	3.4	16	0
James		5	99	19.8	46	0
Marion		2	4	2.0	4	0
Blackmon		1	39	39.0	39	0
Nelson		1	6	6.0	6	0
McGrew Weishuhn		0	27	3.0	3 27t	1
Patriots		17	202	11.9	46	1
Opponents		18	361	20.1	65t	1
PUNTING	NO	YDS	AVG	LG 1	TB IN20) BLK
Camarillo	81	3615	44.6	11 2	5 70	0
Patriots	81	3615	44.6	11 2	5 70	Ö
Opponents	78	3273	42.0	8 2	1 62	0
PUNT RETUI	RNS	NO	FC	YDS	AVG	LG TD
R. Smith		38	12	398	10.5	55 0
C. Weathers		4	0	1	0.3	3 0
Sanford		1	2	0	0.0	0 0
Lee		1	0	0	0.0	0 0
Patriots		44	14	399	9.1	55 0
Opponents .		48	6	392	8.2	22 0
KICK RETUR	NS	NO			LG	TD
R. Smith		42				0
R. Weathers		3			7 29	0
C Washing		-	F0	10 1	າ າາ	

טוטווו. שוטוע	LIV	411 311	ווטועו	1	
FIELD GOALS	1-19	20-29	30-39	40-49	50 +
Steinfort	0-0	3-4	3-5	0-6	0-0
Smith	0-0	1-1	1-4	1-1	0-0
Zendejas	0-0	0-0	0-0	0-1	0-0
Patriots	0-0	4-5	4-9	1-8	0-0
Opponents	2-2	12-13	6-8	1-2	3-6
Smith: (36WR.	33WI	396) (226) (43G) () (37WR)	

Steinfort: (41WL) (35G,20G,32G) (47WL,48WR,22G) () (46B) (44WR, 20G) () (39WL, 33G) (37S, 48WL, 24WL).

Zendejas: (41WL) ().

OPPONENTS: (256.526.336) (286.236) () (206.346.286) (45G,35G,36G,24G) (52G) () (54WL,47WL) (23G) (24WL) (52G,29G,53WL) (22G,20G,20G) (18G,34G,35G,19G) (35WL) (41WL) (29G,34WR).

SACKS: Tippett 8.5, Adams 8.0, Owens 4.0, Blackmon 3.5, Browning 2.0, James 2.0, McGrew 2.0, Rembert 2.0. Weishuhn 2.0. Williams, T. 2.0. Nelson 1.0. Williams, L. 1.0, Harris O.5, Rogers O.5. Patriots 39.0, Opponent

OFFENSE: WR Stanley Morgan (16); LT Brian Holloway (16); LG John Hannah (16); C Pete Brock (13), Dwight Wheeler (3); RG Ron Wooten (16); RT Bob Cryder (14), Darryl Haley (2); TE Lin Dawson (10), Derrick Ramsey (6); WR Cedric Jones (12), Stephen Starring (3); QB Steve Grogan (12), Tony Eason (4); RB Tony Collins (16); FB Mark van Eeghen (10), Robert Weathers (5), Mosi Tatupu (1); 2nd TE Derrick Ramsey (1).

DEFENSE: LE Toby Williams (10), Kenneth Sims (2), Marshall Harris (2), Ron Spears (1), Lester Williams (1); NT Dennis Owens (14), Luther Henson (2); RE Julius Adams (16); LOLB Andre Tippett (12), Larry McGrew (4); LILB Johnny Rembert (8), Steve Nelson (7), Tim Golden (1); RILB Clayton Weishuhn (16); ROLB Don Blackmon (14), L. McGrew (1), A. Tippett (1): LCB Ronnie Lippett (16): RCB Raymond Clayborn (16); SS Roland James (16); FS Rick Sanford (16).

1983 Coaching Staff: Tommy Brasher, Linebackers, Cleve Bryant, Offensive Backfield, LeBaron Caruthers, Strength/ Conditioning, Steve Endicott, Receivers, Lew Erber, QB's/Offensive Coordinator, Bill Muir, Offensive Line, Rod Rust, Defensive Coordinator, Dante Scarnecchia, Special Teams/TE's , Steve Sidwell, Linebackers, Steve Walters, Defensive Backs.

Pro Bowl (5): P Rich Camarillo (1), CB Raymond Clayborn (1), RB Tony Collins (1), G John Hannah (7), T Brian Holloway

PASSING	ATT	CMP	YARDS	CMP%	YDS/ATT	TD	TD%	INT	INT%	LG	SK/YDS	RATING
Grogan	303	168	2411	55.4	7.95	15	4.9	12	3.9	76t	29/195	81.4
Eason	95	46	557	48.4	5.86	1	1.0	5	5.2	35	16/139	48.4
Kerrigan	14	6	72	42.9	5.14	0	0.0	1	7.1	19	0/0	29.5
Patriots	412	220	3040	53.4	7.37	16	4.3	18	4.3	76t	45/334	72.1
Opponents	514	277	3565	53.9	6.93	19	3.6	17	3.3	68t	39/270	74.4

4 63 15.8 23 0

4 40 10.0 19 0

57 1155

56 1082

10 10.0 10 0

19 3 33

20.3 53 0

19.3 60

C. Weathers

lones

Golden

Patriots

Opponents

Lee

1984 FINAL STATISTICS (9-7)

HEAD COACH: RON MEYER (5-3), RAYMOND BERRY (4-4) • SECOND IN AFC EAST • HOME STADIUM: SULLIVAN STADIUM

					(0 0/,
Date	W/L	Score		Opp.	Att.
9/02	W	21-17	at	Buffalo	48,528
9/09	L	7-28	at	Miami	66,083
9/16	W	38-23		Seattle	43,140
9/23	L	10-26		Washington	60,503
9/30	W	28-21	at	N.Y. Jets	68,978
10/07	W	17-16	at	Cleveland	53,036
10/14	W	20-14		Cincinnati	48,154
10/21	L	24-44		Miami	60,711
10/28	W	30-20		N.Y. Jets	60,513
11/04	L	19-26	at	Denver	74,908
11/11	W	38-10		Buffalo	43,313
11/18	W	50-17	at	Indianapoli	s 60,009
11/22	L	17-20	at	Dallas	55,341
12/02	L	10-33		St. Louis	53,558
12/09	L	17-27	at	Philadelphi	a 41,581
12/16	W	16-10		Indianapoli	
TEAM S	TATIS	TICS		PATS	OPP
TOTAL I	FIRST	DOWNS		315	311
By R	ushino	1		104	109
By P	assing			186	182
By P	enalty			25	20
Third	d Dow	n: Md/Att		83/214	90/255
Third	d Dow	n: Eff.		39.0	40.0
Four	th Dov	wn: Md/A	tt.	4/5	9/18
Four	th Dov	wn: Eff.		80.0	50.0
TOTAL I	NET YA	ARDS		5263	5100
Avg.	per G	ame		328.9	318.7
Tota	l Offer	sive Play	S	1048	1066
Avg.	per Pl	lay ´		5.0	4.8
NET YA	RDS R	USHING		2032	1886
Tota	l Rush	ing Plays		482	498
Avg.	per R	ush		4.2	3.8
Avg.	per G	ame		127.0	117.8
		ASSING		3231	3214
Avg.	per G	ame		201.9	200.8
		rds Lost		66/454	55/452
Gros	s Yard	s Passing		3685	3666
Att./	Compl	letions		500/292	513/283
Com	pletio	n Pct.		58.4	55.2
	İnterc			14	17
PUNTS				92/42.4	83/40.3
NET PU	NTING	G AVG.		35.0	33.4
PENAL1				86/674	87/773
		LLS LOS	Γ	29/15	33/8
TOUCH	DOWN	IS		42	42
Rush	ning			15	11
Pass	ing			26	25
Retu	irns			1	6
SCORE	BY PE	RIODS	1	2 3 4	OT TOTAL

SCORE BY PERIODS	1	2	3	4	OT :	TOTAL
Patriots	68	74	108	112	0	362
Opponents	78	115	84	75	0	352

SCORING	TD	Ru	Pa	Rt	PAT	FG	s	ΤP
Franklin	0	0	0	0	42/42	22/28	0	108
Ramsey	7	0	7	0			0	42
Collins	5	5	0	0			0	30
Eason	5	5	0	0			0	30
Morgan	5	0	5	0			0	30
Dawson	4	0	4	0			0	24
Starring	4	0	4	0			0	24
Tatupu	4	4	0	0			0	24
Jones	3	0	2	1			0	18
C. Weathers	2	0	2	0			0	12
C. James	1	1	0	0			0	6
Robinson	1	0	1	0			0	6
Fryar	1	0	1	0			0	6
R. James	0	0	0	0			1	2
Patriots	42	15	26	1	42/42	22/28	1	362
Opponents	42	11	25	6	37/42	21/31	0	352

RUSHING	NO	YDS	AVG	LG	TD
C. James	160	790	4.9	73	1
Tatupu	133	553	4.2	20t	4
Collins	138	550	4.0	21	5
Eason	40	154	3.9	25t	5
Grogan	7	12	1.7	13	0
Fryar	2	-11	-5.5	0	0
Starring	2	-16	-8.0	0	0
Patriots	482	2032	4.2	73	15
Opponents	498	1886	3.8	53	11
RECEIVING	NO	YDS	AVG	LG	TD
Ramsey	66	792	12.0	34	7
Starring	46	657	14.3	65t	4
Dawson	39	427	10.9	27	4
Morgan	38	709	18.7	76t	5
C. James	22	159	7.2	16	0
Jones	19	244	12.8	22	2
Tatupu	16	159	9.9	24	0
Collins	16	100	6.2	19	0
Fryar	11	164	14.9	26	1
C. Weathers	8	115	14.4	29	2

opponents	203	3000	13.0	001	23
INTERCEPTIONS	NO	YDS	AVG	LG	TD
Clayborn	3	102	34.0	85	0
Lippett	3	23	7.7	13	0
Marion	2	39	19.5	26	0
R. James	2	14	7.0	14	0
Gibson	2	4	2.0	4	0
Sanford	2	2	1.0	2	0
Dombroski	1	23	23.0	23	0
Blackmon	1	3	3.0	3	0
Nelson	1	0	0.0	0	0
Patriots	17	210	12.4	85	0
Opponents	14	237	16.9	86t	3

32 8.0 17

12.6 76t 26

292 3685

Hawthorne

Robinson

Patriots

PUNTING	NU	YUS	AVG	IR	IN2	U LG	BLK
Camarillo	48	2020	42.1	7	12	61	0
Prestridge	44	1884	42.8	5	8	89	0
Patriots	92	3904	42.4	12	20	89	0
Opponents	83	3345	40.3	7	17	64	0

PUNT RETURNS	NO	FC	YDS	AVG	LG	TD
Fryar	36	10	347	9.6	55	0
Starring	10	1	73	7.3	16	0
C. Weathers	1	0	7	7.0	7	0
Gibson	1	0	3	3.0	3	0
Sanford	0	2	0	0.0	0	0
R. James	0	2	0	0.0	0	0
Patriots	48	15	430	9.0	55	0
Opponents	45	12	442	9.8	47t	1

SACKS: Tippett 18.5, Owens 6.5, Williams, T. 6.0, Blackmon 5.0, Adams 4.0, Nelson 4.0, Sims 3.5, Henson 2.0, Rogers 2.0, Williams L. 1.5, Marion 1.0, McGrew 0.5, Rembert 0.5. Team 55.0 Opp. 66.0.

KICK RETURNS	NO	YDS	AVG	LG	TD
Collins	26	544	20.9	46	0
J. Williams	23	461	20.0	29	0
Fryar	5	95	19.0	22	0
Lee	3	43	14.3	17	0
Robinson	3	38	12.7	14	0
Smith	1	22	22.0	22	0
Jones	1	20	20.0	20	0
Hawthorne	1	14	14.0	14	0
Tatupu	1	9	9.0	9	0
Patriots	64	1246	19.5	46	0
Opponents	73	1373	18.8	69	0

 FIELD GOALS
 1.19
 20-29
 30-39
 40-49
 50-4

 Franklin
 2.2
 10-10
 4.7
 6-8
 0-1

 Patriots
 2.2
 10-10
 4.7
 6-8
 0-1

 Opponents
 2.2
 9-9
 4-8
 5-10
 1-2

Franklin: () () (326) (44S,226) (33WL,49WL) (456) (206,276) (486) (206,276,476) (306,406,36WR,476,196) (216) (286,406) (296,565) (196) (246,38WL) (216,346,366).

 OPPONENTS:
 (45WL,276)
 (39WL,42WL)
 (426)

 (196,426,226,276)
 () (246, 486, 276, 36WL)
 (375,35WR)

 (286)
 (466,186)
 () (346,43WL)
 (356,61S)
 (286,236)

 (366,336)
 (506,466,48WR)
 (256,42B)
 (256,42B)
 (256,42B)

STARTERS:

OFFENSE: WR Stanley Morgan (12), Irving Fryar (2), Cedris Jones (2); IT Brian Holloway (16); 16 John Hannah (15), Guy Morriss (1); C Pete Brock (12), G. Morriss; R6 Ron Wooten (16); RT Darryl Haley (16); TE Lin Dawson (15), Derrick Ramsey (1); WR Stephen Starring (16); OB Jony Eason (13), Steve Grogan (3); RB Craig James (7), Tony Collins (5); Mosi Tatupu (4); H-Back D. Ramsey (12), Greg Hawthorne (1), Bo Robinson (1); 3rd WR 1. Fryar (1), C. Jones (1).

DEFENSE: LE Kenneth Sims (16), NT Dennis Owens (16): RE Toby Williams (15), Julius Adams (1): DLB Andre 10): pett (16), LLIB Steve Nelson (16); RLIB Lawrence McGrew (15), Clayton Weishuhn (1); ROLB Don Blackmon (16): LCB Ernest Gibson (8), Ronnie Lippett (8); RCB Raymond Clayborn (16); SS Roland James (15), Fred Marion (1); FS F. Marion (9), Rick Sanford (7).

1984 Coaching Staff: Tommy Brasher, Linebackers, Clev Bryant, Offensive Backfield, LeBaron Caruthers, Strength' Conditioning, Steve Endiott, Receivers, Lew Erber, OB'sOffensive Coordinator, Bill Muir, Offensive Line, Rod Rust, Defensive Coordinator, Dante Scarnecchia, Special Teams/TE's , Steve Sidwell, Linebackers, Steve Walters. Defensive Backs.

Pro Bowl (4): G John Hannah (8), T Brian Holloway (2), LB Steve Nelson (2), LB Andre Tippett (1).

PASSING	ATT	СМР	YARDS	CMP%	YDS/ATT	TD	TD%	INT	INT%	LG	SK/YDS	RATING
Eason	431	259	3228	60.1	7.49	23	5.3	8	1.8	76t	59/409	93.4
Grogan	68	32	444	47.1	6.53	3	4.4	6	8.8	65t	7/45	46.4
Kerrigan	1	1	13	100.0	13.0	0	0.0	0	0.0	13	0/0	118.8
Patriots	500	292	3685	58.4	7.37	26	5.2	14	2.8	76t	66/454	87.1
Onnononte	512	283	3666	55.2	71/	25	49	17	33	68+	55/452	80.3

1985 FINAL STATISTICS (11-5)

HEAD COACH, DAVIAGND DEDDY	TIED CECOND IN ACC CACE (MILE	CARD DI AVOET GUALIFIEDI	HOME STADIUM: SULLIVAN STADIUM
HEAD CUACH: KAYMUND BERKY	•IIED SECOND IN ALC EAST IMILE	I CAKD PLATUFF GUALIFIEKI	• HOME STADIOM: SOFFINAN STADIOM

Date 9/08 W/2	HEAD	COA	CH: R/	YM	10	ID B	ERRY	•TIE	D SEC	(
9/15 L 7-20 at Chicago 60,533 9/12 W 17-14 at Buffalo 60,686 10/16 L 20-24 at Cleveland 62,139 10/16 L 20-35 at Cleveland 62,139 10/17 W 14-3 Buffalo 60,686 10/10/2 W 20-13 at Cleveland 62,139 10/27 W 20-13 at Suffalo 60,686 11/10/3 W 17-13 Miami 58,811 11/10 W 34-15 Indianapolis 58,811 11/10 W 34-15 Indianapolis 58,811 11/10 W 34-15 Indianapolis 58,811 11/10 W 34-15 Indianapolis 58,811 11/10 W 34-15 Indianapolis 58,811 11/10 W 34-15 Indianapolis 58,811 11/10 W 34-15 Indianapolis 56,740 11/17 W 20-13 at Seattle 60,345 11/12 L 13-16 at N.Y. Jets 07 74,100 12/01 W 33-31 at Indianapolis 56,740 12/01 W 33-31 at Indianapolis 56,740 12/01 W 34-23 Clincinnati 57,953 AFC PLAYOFFS 12/12 W 34-23 Clincinnati 57,953 AFC PLAYOFFS 10/12 W 31-14 at Miami 57,953 AFC PLAYOFFS 11/12 W 31-14 at Miami 57,953 AFC PLAYOFFS 11/12 W 31-14 at Miami 74,978 11/12 W 31-14 at Miami 74,978 11/12 W 31-14 at Miami 16 11/16 University 15 QPA 11/16 L 10-46 vs. Chicago 73,818 TEAM STATISTS 10/16 L 72-70 at L.A. Raiders 88,936 11/2 W 31-14 at Miami 174,978 11/16 L 10-46 vs. Chicago 73,818 TEAM STATISCS PAIS 0PP 10/16 L 10-46 vs. Chicago 74,100 10/16 L 10-46 vs. Chicago 74,100 10/16 L 10-46 vs. Chicago 74,100 10/16 L 10-46 vs. Chicago 74,100 10/16 L 10-46 vs. Chicago 74,100 10/16 L 10-46 vs. Chicago 74,100 10/16 L 10-46 vs. Chicago 74,100 10/16 L 10-46 vs. Chicago 74,100 10/16 L 10-46 vs. Chicago 74,100 10/16 L 10-46 vs. Chicago 74,100 10/17 L 11/17										
9/22										
9/29										
10076 L 20-24 at Cleveland 62,139 10173 W 14-3 Buffalo 40,462 10120 W 20-13 M.Y. Jets 58,163 10127 W 32-14 at Tampa Bay 34,661 10103 W 71-13 Miami 58,811 111/10 W 34-15 Indianapolis 54,176 111/17 W 20-13 at Scattle 60,345 11/24 L 13-16 at N.Y. Jets 01 74,100 12/101 W 38-31 at Indianapolis 56,740 12/108 W 23-6 Detroit 59,078 12/108 L 27-30 at Miami 69,489 12/122 W 34-23 Cincinnati 69,489 12/122 W 34-23 Cincinnati 69,489 10722 W 34-23 Cincinnati 77,953 AFC PLAVOFFS 11/2 W 27-20 at LA Raiders 88,936 11/2 W 31-14 at Miami 74,978 SUPER BOWL XX (at New Orleans, La.) 12/5 L 10-46 v x.Chicago 73,818 TEAM STATISTICS PATS UTOAL FIRST DOWNS 294 284 By Rushing 126 92 By Passing 153 68 By Penalty 15 24 11hird Down: Eff. 37,0 33,0 168 By Penalty 15 37,0 33,0 17,0 17,0 17,0 17,0 17,0 17,0 17,0 17				at						
10/13 W 14-3 Buffalo 40,462 10/20 W 20-13 N. / Jets 58,163 10/27 W 32-14 at Tampa Bay 34,661 11/10 W 17-13 Miami 58,811 11/10 W 34-15 Indianapolis 58,811 11/17 W 20-13 at Seattle 60,345 11/17 W 20-13 at Seattle 60,345 11/17 W 20-13 at Indianapolis 56,740 12/01 W 38-31 at Indianapolis 56,740 12/01 W 38-31 at Indianapolis 56,740 12/08 W 23-6 Detroit 59,078 12/16 L 27-30 at Miami 69,489 12/12 W 34-23 Cincinnati 69,489 17/12 W 31-14 at Miami 74,978 17/12 W			20-35					60	1,686	
10/20				dί						
10727 W 32-14 at Tampa Bay 34-661 1103 W 17-13 Minim 58,811 11100 W 34-15 Minim 54,176 11017 W 20-13 at Seattle 60,345 11177 W 20-13 at Seattle 60,345 1107 W 20-13 at Seattle 60,345 1107 W 20-13 at Seattle 60,345 1107 W 23-6 Detroit 59,078 2706 E 27-30 at Minim 69,489 12722 W 24-23 Cincinnati 69,489 12722 W 24-23 Cincinnati 69,489 17222 W 24-23 At Minim 69,489 17222 W 24-24 at M.Y. Jets 70,598 172 W 31-14 at Minim 74,978 SUPER BOWL XX (at New Orleans, La.) 176 L 10-46 vs. Chicago 73,818 EEMSTATISTICS PATS POPP TOTAL FIRST DOWNS 294 284 284 29										
11/10 W 17-13 Miami S8,811				at						
11/10				at			Day			
11/17 W 20-13 at Seattle 60,345							anolis			
11/24		W		at						
12/16 L 27-30 at Miami 69,489 12/12 W 34-23 at Miami 69,489 12/12 W 34-23 at Miami 69,489 12/12 W 34-23 at Miami 69,489 12/12 W 34-23 at Miami 69,489 12/12 W 34-23 at Miami 67,953 arc PLAVOFFS 70,598 10/28 W 26-14 at N.Y. Jets 70,598 10/28 W 27-20 at L.A. Raiders 88,936 10/28 W 31-14 at Miami 74,978 SUPER BOWL XX (at New Orleans, La.) 1/26 L 10-46 vs. Chicago 73,818 TEAM STATISTICS PATS OPP TOTAL FIRST JOWNS 294 284 By Rushing 126 92 284 By Rushing 126 92 By Passing 153 168 By Penalty 15 24 11ird Down: Mid/Att. 83/223 74/227 71ird Down: Eff. 37.0 33.0 75 75 75 75 75 75 75 7	11/24	L	13-16	at	1	I.Y. Je	ts OT			
12/16	12/01		38-31	at	- 1	ndian	apolis			
12722 W 34-23 Cincinnati 57,953							İ			
AFC PLAYOFFS 12/28 W 26-14 at N.Y. Jets 70.598 12/28 W 26-14 at N.Y. Jets 70.598 1075 W 27-20 at L.A. Raiders 88,936 1172 W 31-14 at Miami 74,978 SUPER BOWL XX (at New Orleans, La.) 12/6 L 10-46 vs. Chicago 73,818 TEAM STATISTICS PATS 1076 PASSING 153 168 By Penalty 126 92 By Passing 153 168 By Penalty 15 24 Third Down: Eff. 37.0 33.0 Fourth Down: Eff. 37.0 33.0 Fourth Down: Eff. 37.0 33.0 Fourth Down: Eff. 37.0 33.0 TOTAL NET YARDS 5499 4714 Avg. per Game 343.7 294.6 Total Offensive Plays 1061 1042 Avg. per Rush 41 32.23 Total Rushing Plays 565 466 Avg. per Rush 41 3.6 Avg. per Game 145.7 103.4 RVT YARDS RUSHING 1365 Total Rushing Plays 565 466 Avg. per Rush 41 3.6 Avg. per Game 198.0 193.1 Sacked/Yards Lost 39/315 51/334 Gross Yards Passing 3483 3059 AVg. per Game 198.0 193.2 Sacked/Yards Lost 39/315 51/334 Gross Yards Passing 3483 3059 AVg. per Game 198.0 193.2 Sacked/Yards Lost 39/315 55/262 Completion Pct. 55.8 49.9 Had Intercepted 92.2 23 PUNITS/AVERAGE 92/42.9 97/40.5 NET PUNITING AVG. 33.7 20.5 NET PUNITING AVG. 33.7 32.5 PENALTIESYARDS 114/842 83/9699 FUNINELS/FARDS 114/842 83/9699 FUNINELS/FARDS 15 15 Passing 20 14 Returns 6 3 3 ECORE BY PERIODS 1 2 3 4 07 TOTAL Patriots 54 115 44 149 0 362 Opponents 75 64 56 92 3 290				at						
12728					(incini	ıati	5	7,953	
1005 W 27-20 at LA Raiders 74,978								70		
1/12 W 31-14 at Miami 74,978 SUPER BOWL XX (at New Orleans, La.) 1/26 L 10-46 vs.Chicago 73,818 TEAM STATISTICS PATS OPP TOTAL FIRST DOWNS 294 284 By Rushing 153 168 By Penalty 15 24 Thirid Down: Eff. 37.0 33.0 Fourth Down: Md/Att. 470 5/15 Fourth Down: Md/Att. 470 5/15 Fourth Down: Md/Att. 470 33.0 Toral NET YARDS 549 4714 Avg. per Game 343.7 294.6 Total Offensive Plays 1061 1042 Avg. per Game 343.7 294.6 Total Rushing Plays 52 4.5 NET YARDS RUSHING 2331 1655 Total Rushing Plays 41 3.6 Avg. per Game 145.7 103.4 MET YARDS RUSHING 236 368 <										
SUPER BOWL XX (at New Orleans, La.) 1/26 L 10-46 vs.Chicago 73,818 TEAM STATISTICS PATS OPP TOTAL FIRST DOWNS 294 284 By Rushing 126 92 By Passing 153 168 By Penalty 15 24 Third Down: Md/Att. 83/223 74/227 Third Down: Eff. 37.0 33.0 Fourth Down: Eff. 40.0 33.0 TOTAL HEX YARDS 5499 4714 Avg. per Game 343.7 294.6 Total Offensive Plays 1061 1042 Avg. per Plays 1061 1042 Avg. per Rush 4.1 3.6 Avg. per Rush 4.1 3.6 Avg. per Rush 4.1 3.6 Avg. per Game 145.7 103.4 Nay. per Game 345.7 103.4 Avg. per Game 345.7 103.4 Avg. per Game 345.7 355 Total Rushing Plays 565 466 Avg. per Rush 4.1 3.6 Avg. per Game 145.7 103.4 Avg. per Game 345.7 3163 Avg. per Game 3768 3059 Avg. per Kush 4.1 3.6 Avg. per Game 198.0 191.2 Sacked/Yards Lost 39/315 51/334 Gross Yards Passing 3483 3059 Avg. per Game 198.0 191.2 Sacked/Yards Lost 39/315 51/334 Gross Yards Passing 3483 3059 Att./Completions 457/255 525/262 Completion Pct. 55.8 49.9 Had Intercepted 22 2 DINITS/AVERAGE 92/42.9 97/40.5 NET PUINTING RAGE 327/20 35/24 TOUCHOOWNS 41 32 Rushing 15 15 Passing 20 14 Returns 6 3 SCORE BY PERIODS 1 2 3 4 07 TOTAL Patriots 54 115 44 149 0 362 Opponents 75 64 56 92 3 290							liders			
Transparent Transparent							la۱	/-	+,570	
TOTAL FIRST DOWNS 294 284							La.,	73	3,818	
By Rushing 126 92 By Passing 153 168 By Penalty 15 24 Third Down: MidAtt. 15 24 Third Down: Eff. 37.0 33.0 Fourth Down: Eff. 40.0 33.0 TOTAL NET YARDS 5499 4714 Avr., per Game 1041 01652 Total Offensive Plays 1061 1042 Avr., per Play 5.2 4.5 MET YARDS RUSHING 2331 1655 Total Rushing Plays 565 466 Avr., per Rush 4.1 3.6 Avr., per Game 145.7 103.4 Net YARDS Passing 3168 3059 Avr., per Rush 4.1 3.6 Avr., per Game 198.0 3191.2 Sacked/Yards Lost 39/315 51/334 Gross Yards Passing 3483 3393 Att./Completions 457/255 525/262 Completion Pct. 55.8 49.9 Had Intercepted 92/42.9 97/40.5 NET PUNTING AVG. 33.7 32.5 PENALTIES 700 144 32 PUNTS/AVERAGE 92/42.9 97/40.5 NET PUNTING AVG. 37/20 35/24 TOUCHOOWNS 41 32 Rushing 15 15 Passing 20 14 Returns 6 3 SCORE BY PERIODS 1 2 3 4 07 TOTAL Patriots 54 115 44 149 0 362 Opponents 75 64 56 92 3 290	TEAM S	TATIS	TICS			P	ATS		OPP	
By Passing 153 168 By Penalty 15 24 Third Down: Eff. 37.0 33.0 Fourth Down: Eff. 40.0 33.0 Fourth Down: Eff. 40.0 33.0 TOTAL NET VARDS 5499 4714 Avg. per Game 343.7 294.6 Total Offensive Plays 1061 1042 Avg. per Game 1051 1042 Total RUSHING 2331 1655 Total RUSHING Plays 565 466 Avg. per Game 145.7 103.4 Mery Ager Rush 4.1 3.6 Avg. per Game 198.0 191.2 Sacked/Yards Lost 39/315 51/334 Gross Yards Passing 3483 3393 Att./Completions 457/255 525/262 Completion Pct. 55.8 49.9 Had Intercepted 92 22 PUNITS/AVERAGE 317.2 32/4 PUNITS/AVERAGE 31/482 33/699 F	TOTAL F	FIRST	DOWNS			2	94		284	
By Penalty	By R	ushing	1						92	
Third Down: Md/Att.										
Third Down: Eff. 37.0 33.0 5/15										
Fourth Down: Md/Mtt. Fourth Down: Eff. Fourth Do										
Fourth Down: Eff. 40,0 33,0 70TAL NET YARDS 5499 4714 Awg. per Game 343,7 294,6 1042 0167 1042 36,0 37,0										
Northern New York				II.						
Awg, per Game Total Offensive Plays Net YARDS RUSHING Awg, per Play NET YARDS RUSHING Total Rushing Plays Awg, per Rush Awg, per Game Awg, per										
Total Offensive Plays										
Avg. per Play 5.2 4.5 NET YARDS RUSHING 2331 1655 Iotal Rushing Plays 565 466 Avg. per Rush 4.1 3.6 Avg. per Game 145.7 103.4 NET YARDS PASSING 3168 3059 Avg. per Game 198.0 191.2 Sacked/Wards Lost 39/315 51/334 Gross Yards Passing 348.3 3393 Att./Completions 457/255 525/262 Completion Pct. 55.8 25.5/262 Completion Pct. 45.8 49.9 Had Intercepted 22 23 PUNTS/AVERAGE 92/42.9 97/40.5 NET PUNTING AVG. 33.7 32.5 PENALTIES/YARDS 11/4842 83/699 FUMBLES/BALLS LOST 37/20 35/24 Rushing 15 15 Passing 20 14 Returns 6 3 SCORE BY PERIODS 1 2 3 4 07 107AL Patriots 54 115 44 149 0 362 Opponents 75 64 56 92 3 290				S						
Total Rushing Plays							5.2		4.5	
Avg. per Rush Avg. per Game Later 145.7 Avg. per Game Later 145.7 Avg. per Game Later 145.7 Avg. per Game Later 198.0 Later 19	NET YA	RDS R	USHING			23	331	1	655	
Avg. per Game 145.7 103.4 MET YARDS PASSING 3168 3059 Avg. per Game 198.0 191.2 Sacked/Yards Lost 39/315 51/334 Gross Yards Passing 3483 3393 Att./Completions 457/255 525/262 Completion Pct. 55.8 49.9 Had Intercepted 22 23 PUNITS/AVERAGE 92/42.9 97/40.5 NET PUNTING AVG. 33.7 32.5 PENALTIES/YARDS 114/834 33/699 PUNIMELES/BALLS LOST 37/20 35/24 TOUCHDOWNS 41 32 Rushing 15 15 Passing 20 14 Returns 6 3 SCORE BY PERIODS 1 2 3 4 Patriots 54 115 44 149 O 362 Opponents 75 64 56 92 3 20 3 20 Complete 30 30 Complete 30 30 Complete 30 30 Complete 30 30 Complete 30 30 Complete 30 30 Complete 30 30 Complete 30 30 Complete 30 30 Complete 30 30 Complete 30 30 Complete 30 30 Complete 30 30 Complete 30 30 Complete 3										
NET YARDS PASSING 3168 3059										
Avg. per Game 198.0 191.2 51/334 67058 781/354 67058 781/354 67058 781/354 67058 781/354 67058 781/354 67058 781/354 67058 781/354										
Sacked/Yards Lost 39/315 51/334 Gross Yards Passing 3483 3393 Att./Completions 457/255 525/262 Completion Pct. 55.8 49.9 Had Intercepted 22 23 PUNTS/AVERAGE 92/42.9 97/40.5 NET PUNTING AVG. 33.7 32.5 PENALTIES/YARDS 114/842 83/699 FUMBLES/BALLS LOST 37/20 35/24 TOUCHDOWNS 41 32 Rushing 15 15 Passing 20 14 Returns 6 3 SCORE BY PERIODS 1 2 3 4 07 TOTAL Patriots 54 115 44 149 0 362 Opponents 75 64 56 92 3 290										
Gross Yards Passing 3483 3393 Att./Completions 457/255 525/262 Completion Pct. 55.8 49.9 Had Intercepted 22 22 PUNITS/AVERAGE 92/42.9 97/40.5 NET PUNTING AVG. 33.7 32.5 PENALTIES/YARDS 114/842 83/699 FUMBLES/BALLS LOST 37/20 35/24 TOUCHDOWNS 41 32 Rushing 15 15 Passing 20 14 Returns 6 3 SCORE BY PERIODS 1 2 3 4 07 TOTAL Patiots 54 115 44 149 0 362 Opponents 75 64 56 92 3 290	Avg.	per G	ame							
Att./Completions										
Completion Pct. 55.8 49.9 Had Intercepted 22 23 PUNTS/AVERAGE 92/42.9 97/40.5 NET PUNTING AVG. 33.7 32.5 PENALTIES/YARDS 11/4842 83/699 FUMBLES/BALLS LOST 37/20 35/24 TOUCHDOWNS 41 32 Rushing 15 15 Passing 20 14 Returns 6 3 SCORE BY PERIODS 1 2 3 4 07 107AL Patiots 54 115 44 149 0 362 Opponents 75 64 56 92 3 290 Patron State 15 15 15 Passing 20 14 Patron State 15 15 Passing 20 14 Patron State 15 15 Passing 20 14 Patron State 23 4 Patron State 24 149 0 362 Patron State 32 3 Patron State 33 Patron State 34										
Hadi ntercepted 92 42.9 97 40.5 NET PUNITING AVG. 33.7 32.5 PENALTIES/YARDS 114 842 83/699 FUNBLES/SAILS LOST 37 20 35/24 TOUCHDOWNS 41 32 Rushing 15 15 Passing 20 14 Returns 6 3 SCORE BY PERIODS 1 2 3 4 Patriots 54 115 44 149 0 362 Opponents 75 64 56 92 3 290										
PUNTS/AVERAGE 92/42.9 97/40.5 NET PUNTING AVG. 33.7 32.5 PENALTIES/YARDS 114/842 83/699 FUMBLES/BALLS LOST 37/20 35/24 TOUCHDOWNS 41 32 Rushing 15 15 Passing 20 14 Returns 6 3 SCORE BY PERIODS 1 2 3 4 0T TOTAL Patriots 54 115 44 149 0 362 Opponents 75 64 56 92 3 290						۰				
PENALTIES/YARDS 114/842 83/699 FUMBLES/BALLS LOST 37/20 35/24 TOUCHDOWNS 41 32 Rushing 15 15 Passing 20 14 Returns 6 3 SCORE BY PERIODS 1 2 3 4 0T TOTAL Patriots 54 115 44 149 0 362 Opponents 75 64 56 92 3 290						92/4		97/4		
FUMBLES/BALLS LOST 37/20 35/24 TOUCHDOWNS 41 32 Rushing 15 15 Passing 20 14 Returns 6 3 SCORE BY PERIODS 1 2 3 4 07 TOTAL Patriots 54 115 44 149 0 362 Opponents 75 64 56 92 3 29	NET PU	NTING	AVG.							
TOUCHDOWNS 41 32 Rushing 15 15 Passing 20 14 Returns 6 3 SCORE BY PERIODS 1 2 3 4 0T TOTAL Patriots 54 115 44 149 0 362 Opponents 75 64 56 92 3 290										
Rushing Passing Returns 15 20 6 15 3 SCORE BY PERIODS 1 Patriots 2 54 54 56 3 54 56 0 56				Ī		37		3!		
Passing Returns 20 14 3 3 Returns 6 3 3 SCORE BY PERIODS 1 2 3 4 007 TOTAL Patriots 54 115 44 149 0 362 0pponents 75 64 56 92 3 290			IS							
Returns 6 3 SCORE BY PERIODS 1 2 3 4 0T TOTAL Patriots 54 115 44 149 0 362 Opponents 75 64 56 92 3 290										
SCORE BY PERIODS 1 2 3 4 OT TOTAL Patriots 54 115 44 149 0 362 Opponents 75 64 56 92 3 290										
Patriots 54 115 44 149 0 362 Opponents 75 64 56 92 3 290										
Opponents 75 64 56 92 3 290										
777										
				_	-			_		

SCORING	ΤD	Ru	Pa	Rt	PAT	FG	s	ΤP
Franklin	0	0	0	0	40/41	24/30	0	112
Fryar	10	1	7	2			0	60
C. James	7	5	2	0			0	42
Collins	5	3	2	0			0	30
Morgan	5	0	5	0			0	30
Jones	3	0	2	1			0	18
Grogan	2	2	0	0			0	12
Tatupu	2	2	0	0			0	12
Eason	1	1	0	0			0	6
Weathers	1	1	0	0			0	6
Hawthorne	1	0	1	0			0	6
D. Ramsey	1	0	1	0			0	6
Tippett	1	0	0	1			0	6
Rembert	1	0	0	1			0	6
Clayborn	1	0	0	1			0	6
Blackmon	0	0	0	0			2	4
Patriots	41	15	20	6	40/41	24/30	2	362
Opponents	32	15	14	3	30/32	22/25	1	290

RUSHING	NO	YDS	AVG	LG	TD
C. James	263	1227	4.7	65t	5
Collins	163	657	4.0	28	3
Weathers	41	174	4.2	42t	1
Tatupu	47	152	3.2	11	2
Eason	22	70	3.2	23	1
Grogan	20	29	1.5	12	2
Fryar	7	27	3.9	13	1
Morgan	1	0	0.0	0	0
Franklin	1	-5	-5.0	-5	0
Patriots	565	2331	4.1	65t	15
Opponents	466	1655	3.6	24	15
RECEIVING	NO	YDS	AVG	LG	TD
Collins	52	549	10.6	49	2
Morgan	39	760	19.5	50t	5
Frvar	39	670	17.2	56	7

Opponents	262	3393	13.0	88t	14
Patriots	255	3483	13.7	90t	20
Tatupu	2	16	8.0	15	0
Weathers	2	18	9.0	13	0
Hawthorne	3	42	14.0	28t	1
D. Williams	9	163	18.1	30	0
Dawson	17	148	8.7	26	0
Starring	16	235	14.7	40	0
Jones	21	237	11.3	29t	2
C. James	27	360	13.3	90t	2
D. Ramsey	28	285	10.2	26	1
Fryar	39	670	17.2	56	7
Morgan	39	760	19.5	50t	5
Collins	52	549	10.6	49	2

NO	YDS	AVG	LG	TD
7	189	27.0	83	0
6	80	13.3	38	1
4	51	12.8	39	0
3	93	31.0	58	0
1	14	14.0	14	0
1	0	0.0	0	0
1	0	0.0	0	0
23	427	18.6	83	1
22	243	11.0	38t	2
	7 6 4 3 1 1 23	7 189 6 80 4 51 3 93 1 14 1 0 1 0 23 427	7 189 27.0 6 80 13.3 4 51 12.8 3 93 31.0 1 14 14.0 1 0 0.0 1 0 0.0 23 427 18.6	7 189 27.0 83 6 80 13.3 38 4 51 12.8 39 3 93 31.0 58 1 14 14.0 14 1 0 0.0 0 1 0 0.0 0 23 427 18.6 83

PUNTING	NO	YDS	AVG	LG	TB	IN20	BLK
Camarillo	92	3953	43.0	13	17	75	0
Patriots	92	3953	43.0	13	17	75	0
Opponents	97	3925	40.5	11	26	64	0

PUNI KETUKNS	NU	ru	כעז	AVG	LU	עו
Fryar	37	15	520	14.1	85t	2
R. James	2	0	13	6.5	13	0
Starring	2	0	0	0.0	0	0
Marion	0	1	0	0.0	0	0
Bowman	1	0	-3	-3.0	-3	0
Patriots	42	16	530	12.6	85t	2
Opponents	56	7	597	10.7	46	0

KICK RETURNS	NO	YDS	AVG	LG	TD
Starring	48	1012	21.1	53	0
Fryar	3	39	13.0	24	0
Jones	3	37	12.3	20	0
Weathers	1	18	18.0	18	0
Hawthorne	1	13	13.0	13	0
C. James	1	0	0.0	0	0
Patriots	57	1119	19.6	53	0
Opponents	77	1434	18.6	58	0

SACKS: Tippett 16.5, Veris 10.0, Blackmon 8.0, Sims 5.5, Adams 5.0, Nelson 2.0, T. Williams 2.0, McGrew 1.0, L. Williams 1.0. Team, 51.0, Opponent, 39.0.

FIELD GOALS	1-19	20-29	30-39	40-49	50+	
Franklin	1/1	7/9	9/9	5/9	2/2	
Patriots	1/1	7/9	9/9	5/9	2/2	
Opponents	0/0	8/8	6/8	6/7	2/2	

Frnklin: (346) () (326) (476,206) (296,336,47WL) (20WR) (196,446) (356,506,496,28WR) (386) (416,306) () (41WL,236,286) (356) (386,47WL,506,226) (226,496) (256,42WR,306)

OPPONENTS: (40B) (216,28G) () () (36WL,44G) (47G) (536,52G) () (266,32G) () (37WR,326,31G) (216,216,32G) (25G) (266,37G) (446,496,47G) (426,226,30G).

STARTERS.

OFFENSE: WR Stanley Morgan (13), Cedric Jones (3); LT Brian Holloway (16); LG John Hannah (14), Guy Morriss (2); C Pete Brock (8), G. Morriss (8); RG Ron Wooten (14), Paul Fairchild (2); RT Steve Moore (16); TE Lin Dawson (13), Derrick Ramsey (3); WR Irving Fryar (14), Stephen Starring (1), Derwin Williams (1); OB Tony Eason (10), Steve Grogan (6); RB Tony Collins (16); FB Craig James (14), Mosi Tatupu (2).

DEFENSE: LE Ken Sims (13), Garin Veris (3); NT Dennis Owens (13), Lester Williams (3); RE Julius Adams (12), Toby Williams (3), G. Veris (1); LOLB Andre Tippett (16); LILB Steve Nelson (15), Johnny Rembert (1); RILB Lawrence McGrew (12), J. Rembert (4); ROLB Don Blackmon (14), L. McGrew (2); LCB Ronnie Lippett (16); RCB Raymond Clayborn (16); SS Roland James; FS Fred Marion (16).

1985 Coaching Staff: Dean Brittenham, Strength/
Conditioning, Jim Carr, Defensive Backfield, Bobby Grier,
Offensive Backfield, Ray Hamilton, Asst. Defensive Line,
Rod Humenuik, Asst. Head Coach/Offensive Line, Harold
Jackson, Receivers, Eddie Khayat, Defensive Line, John
Polonchek, OBS/Special Asst. to Head Coach, Rod Rust,
Defensive Coordinator, Dante Scarnecchia, Special
Teams/TEs, Don Shinnick, Linebackers, Les Steckel,
Quarterbacks/Receivers.

Pro Bowl (8): CB Raymond Clayborn (2), KR Irving Fryar (1), G John Hannah (9), T Brian Holloway (3), RB Craig James (1), FS Fred Marion (1), LB Steve Nelson (3), LB Andre Tippett (2).

PASSING	ATT	CMP	YARDS	CMP%	YDS/ATT	TD	TD%	INT	INT%	LG	SK/YDS	RATING
Eason	299	168	2156	56.2	7.2	11	3.7	17	5.7	90t	28/229	67.5
Grogan	156	85	1311	54.5	8.4	7	4.5	5	3.2	56	11/86	84.1
C. James	2	2	16	100.0	8.0	2	1.0	0	0.0	11t	0/0	139.6
Patriots	457	255	3483	55.8	7.6	20	4.4	22	4.8	90t	39/315	74.9
Opponents	525	262	3393	49.9	6.5	14	2.7	23	4.4	88t	51/334	61.2

1986 FINAL STATISTICS (11-5)

HEAD COACH: RAYMOND BERRY • AFC EAST DIVISION CHAMPIONS • HOME STADIUM: SULLIVAN STADIUM

Date	W/L	Score		Opp.	Att.	RUSHING	NO	YDS	AVG
9/07	W	33-3		Indianapolis	55,208	C. James	154	427	2.8
9/11	W	20-6	at	N.Y. Jets	72,422	Collins	156	412	2.6
9/21	L	31-38		Seattle	58,977	Tatupu	71	172	2.4
9/28	L	20-27	at	Denver	75,804	Eason	35	170	4.9
10/05	W	34-7		Miami	60,689	Fryar	4	80	20.0
10/12	L	24-31		N.Y. Jets	60,342	Weathers	21	58	2.8
10/19	W	34-0	at	Pittsburgh	54,743	Dupard	15	39	2.6
10/26	W	23-3	at	Buffalo	77,808	Grogan	9	23	2.6
11/02	W	25-17		Atlanta	60,597	Hawthorne	1	5	5.0
11/09	W	30-21	at	Indianapolis	56,890	Starring	1	0	0.0
11/16	W	30-28	at	L.A. Rams	64,339	Ramsey	i	-6	-6.0
11/23	W	22-19		Buffalo	60,455	Jones	i	-7	-7.0
11/30	W	21-20	at	New Orleans	58,259	Patriots	469	1373	2.9
12/07 12/14	L	7-31 24-29		Cincinnati	60,633		510	2203	4.3
12/14	L W	34-29	-4	San Francisco Miami		Opponents	310	2203	4.3
AFC PL			at	MIAIIII	74,516	RECEIVING	NO	YDS	AVG
1/04	ATUFF	3 17-22	at	Denver	76.105		NU 84	1491	17.8
1/04	L	17-22	αι	Delivei	70,103	Morgan			
TEAM S	TATIC	TICC		PATS	OPP	Collins	77	684	8.9
		DOWNS		314	286	Fryar	43	737	17.1
	ushino			77	118	Baty	37	331	8.9
	assing			202	153	Hawthorne	24	192	8.0
	enalty			35	15	C. James	18	129	7.2
		n: Md/Att		77/227	79/219	Starring	16	295	18.4
	d Down			33.9	36.1	Tatupu	15	145	9.7
		vn: Md/At	H	8/11	7/12	Jones	14	222	15.9
		wn: Eff.		72.7	58.3	Scott	8	41	5.1
TOTAL				5327	5181	D. Williams	2	35	17.5
	per Ga			332.9	323.8	Weathers	1	14	14.0
		sive Play	s	1073	1031	Holloway	1	5	5.0
	per Pl			5.0	5.0	Patriots	340	4321	12.7
		USHING		1373	2203	Opponents	255	3324	13.0
Tota	l Rushi	ing Plays		469	510				
Avg.	per Ri	ısh		2.9	4.3	INTERCEPTIO	NS NO	YDS	AVG
Avg.	per Ga	ame		85.8	137.7	Lippett	8	76	9.5
NET YA	RDS P	ASSING		3954	2978	Clayborn	3	4	1.3
Avg.	per Ga	ame		247.1	186.1	Marion	2	56	28.0
		ds Lost		47/367	48/346	McGrew	2	44	22.0
		s Passing		4321	3324	R. James	2	39	19.5
	Compl			557/340	473/255	Nelson	2	21	10.5
	ıpletio			61.0	53.9	Rembert	1	37	37.0
	Interc			13	21	McSwain	1	3	
PUNTS				92/40.7	90/39.8		0		3.0
NET PU				33.1	33.4	Tippett		32	44.0
PENAL				87/672	106/866	Patriots	21	312	14.9
		LLS LOST		27/11	38/19	Opponents	13	151	11.6
TOUCH		2		45	35	BUUTUUC	WO WES	4140	TD :
Rusi				10	19	PUNTING	NO YDS	AVG	TB I
Pass				29	15	Camarillo	89 3746	42.1	7
Retu	ırns			6	1	Patriots	90 3746	42.1	7
SCORE	BY PE	RIODS	1	2 3 4	OT TOTAL	Opponents	90 3585	39.8	9

Opponents	i		82 34	83		129 0		307
SCORING	TD	Ru	Pa	Rt	PAT	FG	s	ΤP
Franklin	0	0	0	0	44/45	32/41	0	140
Morgan	10	0	10	0			0	60
Collins	8	3	5	Λ			Λ	48

FIdIIKIIII	U	U	U	U	44/45	32/41	U	140
Morgan	10	0	10	0			0	60
Collins	8	3	5	0			0	48
Fryar	7	0	6	1			0	42
C. James	4	4	0	0			0	24
Scott	3	0	3	0			0	18
Baty	2	0	2	0			0	12
Starring	2	0	2	0			0	12
Tatupu	2	1	0	1			0	12
Grogan	1	1	0	0			0	6
Jones	1	0	1	0			0	6
Marion	1	0	0	1			0	6
McSwain	1	0	0	1			0	6
Rembert	1	0	0	1			0	6
B. Williams	1	0	0	1			0	6
Weathers	1	1	0	0			0	6
Patriots	45	10	29	6	44/45	32/41	1	412
Opponents	35	19	15	1	34/35	21/28	0	301

DUCUING	ш	VDC	AUC		TD
RUSHING	NO	YDS	AVG	LG	TD
C. James	154	427	2.8	16	4
Collins	156	412	2.6	17	3
Tatupu	71	172	2.4	13	1
Eason	35	170	4.9	26	0
Fryar	4	80	20.0	31	0
Weathers	21	58	2.8	16t	1
Dupard	15	39	2.6	11	0
Grogan	9	23	2.6	10	1
Hawthorne	1	5	5.0	5	0
Starring	1	0	0.0	0	0
Ramsey	1	-6	-6.0	-6	0
Jones	1	-7	-7.0	-7	0
Patriots	469	1373	2.9	31	10
Opponents	510	2203	4.3	58t	19
RECEIVING	NO	YDS	AVG	LG	TD
Morgan	84	1491	17.8	44t	10
Collins					
	77	684	8.9	49	5
Fryar	77 43	684 737	8.9 17.1	49 69t	5 6
Fryar Baty					
	43	737	17.1	69t	6
Baty Hawthorne	43 37	737 331	17.1 8.9	69t 22	6
Baty Hawthorne C. James	43 37 24	737 331 192	17.1 8.9 8.0	69t 22 17	6 2 0
Baty	43 37 24 18	737 331 192 129	17.1 8.9 8.0 7.2	69t 22 17 17	6 2 0 0

C. James		18	129	7.2	17	0
Starring		16	295	18.4	47	2
Tatupu		15	145	9.7	25	0
Jones		14	222	15.9	28	1
Scott		8	41	5.1	8t	3
D. Williams		2	35	17.5	26	0
Weathers		1	14	14.0	14	0
Holloway		1	5	5.0	5	0
Patriots		340	4321	12.7	69t	29
Opponents		255	3324	13.0	67t	15
INTERCEPTIO	INS	NO	YDS	AVG	LG	TD
Lippett		8	76	9.5	43	0
Clayborn		3	4	1.3	4	0
Marion		2	56	28.0	37t	1
McGrew		2	44	22.0	27	0
R. James		2	39	19.5	21	0
Nelson		2	21	10.5	17	0
Rembert		1	37	37.0	37	0
McSwain		1	3	3.0	3	0
Tippett		0	32	-	32	0
Patriots		21	312	14.9	69	1
Opponents		13	151	11.6	26	0
PUNTING	NO	YDS	AVG	TB II	N20 LG	BLK
Camarillo	89	3746	42.1	7	16 64	3
Patriots	90	3746	42.1	7	16 64	3
Opponents	90	3585	39.8	9	21 73	3

NO	FC	YDS	AVG	LG	TD
35	10	366	10.5	59t	1
6	0	18	3.0	12	0
1	1	12	12.0	12	0
0	1	0	0.0	0	0
42	12	396	9.4	59t	1
60	4	565	9.4	39	0
	35 6 1 0 42	35 10 6 0 1 1 0 1 42 12	35 10 366 6 0 18 1 1 12 0 1 0 42 12 396	35 10 366 10.5 6 0 18 3.0 1 1 12 12.0 0 1 0 0.0 42 12 396 9.4	35 10 366 10.5 59t 6 0 18 3.0 12 1 1 12 12.0 12 0 1 0 0.0 0 42 12 396 9.4 59t

SACKS: Veris 11.0, Tippett 9.5, Blackmon 7.5, B. Williams 7.0 Rembert 4.0, Hodge 1.0, R. James 1.0, McGrew 1.0, Nelson 1.0, Owens 1.0, Reynolds 1.0, Ruth 1.0, Thomas 1.0. Sims 0.5. T. Williams 0.5. Patriots 48.0. Opponents 47 N

					••
KICK RETURNS	NO	YDS	AVG	LG	TI
Starring	36	802	22.3	52	0
Fryar	10	192	19.2	33	0
Jones	4	63	15.8	20	0
Dupard	3	50	16.7	21	0
Rembert	3	27	9.0	14	0
Hawthorne	2	13	6.5	13	0
Patriots	58	1147	19.8	52	0
Opponents	81	1480	18.3	39	0

FIELD GOALS	1-19	20-29	30-39	40-49	50÷
Franklin	1/1	7/7	15/17	9/16	0/0
Patriots	1/1	7/7	15/17	9/16	0/0
Opponents	0/0	7/7	8/9	6/8	0/4

Franklin: (256,386,396,496) (49N,456,426) (26G,36N) (42N,34G,37G) (21G,31G) (45N,26G) (47N,31G,36G) (31G 47N,27G, 26G) (31G,32G,32G, 33G) (38G,31G,24G) (42G,45G,19G) (37G,47G) (49N) (44N) (41G) (47G,44G,39N).

OPPONENTS: (25G,57N) (33G,47G) (33G) (44G,34G) (55N) (47G) () (53N,26G) (41G,36N,53N) () (42N) (28G,33G,34G, 48G) (28G, 38G) (24G,44N) (20G,31G, 36G) (42G,21G).

STARTERS.

OFFENSE: WR Stanley Morgan (16); LT Brian Holloway (15), Steve Moore (1); LG Paul Fairchild (15), Trevor Matich (1); C Pete Brock (16); RG Ron Wooten (16); RT Steve Moore (10), Darryl Haley (6); TE Greg Hawthorne (10), Greg Baty (6); WR Irving Fryar (13), Stephen Starring (3); QB Tony Eason (15), Steve Grogan (1); RB Tony Collins (15), Craig James (1); FB C. James (11), Mosi Tatupu (5); 2nd TE G. Baty (1).

DEFENSE: LE Brent Williams (16); NT Toby Williams (15), Dennis Owens (1); RE Garin Veris (15), Ben Thomas (1); LOLB Andre Tippett (11), Lawrence McGrew (4), D. Owens (1); LILB Steve Nelson (12), Johnny Rembert (4); RILB L. McGrew (9), J. Rembert (5), Ed Reynolds (2); ROLB Don Blackmon (15), L. McGrew (1); LCB Ronnie Lippett (15), Ernest Gibson (1); RCB Raymond Clayborn (16); Roland James (15), Jim Bowman (1); FS Fred Marion (16).

1986 Coaching Staff: Dean Brittenham, Strength/ Conditioning, Jim Carr, Defensive Backfield, Bobby Grier, Offensive Backfield, Ray Hamilton, Asst. Defensive Line, Rod Humenuik Asst Head Coach/Offensive Line Harold Jackson, Receivers, Eddie Khayat, Defensive Line, John Polonchek, QBs/Special Asst. to Head Coach, Rod Rust, Defensive Coordinator, Dante Scarnecchia, Special Teams/TE's , Don Shinnick, Linebackers, Les Steckel, Quarterhacks/ Receivers

Pro Bowl (5): CB Raymond Clayborn (3), K Tony Franklin (1), WR Stanley Morgan (3), Spt Mosi Tatupu (1), LB Andre Tippett (3).

PASSING	ATT	СМР	YARDS	СМР%	YDS/ATT	TD	TD%	INT	INT%	LG	SK/YDS	RATING
Eason	448	276	3328	61.6	7.43	19	4.2	10	2.2	49	43/336	89.2
Grogan	102	62	976	60.8	9.57	9	8.8	2	2.0	69t	4/31	113.8
C. James	4	1	10	25.0	2.50	1	25.0	1	25.0	10t	0/0	39.6
Ramsey	3	1	7	33.3	2.33	0	0.0	0	0.0	7	0/0	42.4
Patriots Opponents	557 473	340 255	4321 3324	61.0 53.9	7.76 7.02	29 15	5.2 3.2	13 21	2.3 4.4	69t 67t	47/367 48/346	92.9 68.4

1987 FINAL STATISTICS (8-7)

HEAD COACH: RAYMOND BERRY • TIED SECOND IN AFC EAST • HOME STADIUM: SULLIVAN STADIUM

						לאו י וובט					
Date W/	L Score		Opp.		Att.	RUSHING	NO	YDS	AVG	LG	TD
9/13 W	28-21		Miami		54,642	Collins	147	474	3.2	19	3
9/21 L	24-43	at	N.Y. Jets		70,847	Dupard	94		3.4	49	3
							79			19	
9/27		lled Stri			shington	Tatupu			3.1		0
10/04 L	10-20		Clevelar	ıd	14,830	Perryman	4		4.6	48	0
10/11 W	14-7		Buffalo		11,878	LeBlanc	49	170	3.5	42	1
10/18 W	21-7	at	Houston	1	26,294	Ramsev	13	75	5.8	19	1
10/25 L	16-30	at	Indianap		48,850	Fryar	Ċ		5.8	16	Ó
11/01 W	26-23	αt	L.A. Raid	dore	60,664	Hansen	16		2.8	7	Ö
11/08 L	10-17	at	N.Y. Giar		73,817	Davis	9		4.8	27	0
11/15 L	17-23		Dallas 0		60,567	Flutie	6		7.2	13	0
11/22 W	24-0		Indianap	oolis	56,906	Grogan	20	37	1.9	8	2
11/29 L	31-34		Philadel		54.198	Eason	3	25	8.3	13	0
12/06 L	20-31	at	Denver		75,794	C. McSwain	ġ		2.6	9	Ō
12/13 W	42-20	ut	N.Y. Jets			Woods	Ž			13	1
				5	60,617				5.0		
12/20 W	13-7	at	Buffalo		74,945	Starring	2		6.5	10	0
12/28 W	24-10	at	Miami		61,192	C. James	4	10	2.5	5	0
						Camarillo		0	0.0	0	0
TEAM STATI	STICS		PAT	rs	OPP	Bleier		-5	-1.0	1t	1
TOTAL FIRST			26		293	Whitten	2		-3.0	-2	Ö
										49	12
By Rushii				34	112	Patriots	513		3.5	49	
By Passir	1g		15		159	Opponents	490	1778	3.6	60t	13
By Penalt				24	22						
Third Dov	vn: Md/At	t.	81/21	19	84/228	RECEIVING	NC.	YDS	AVG	LG	TD
Third Dov	wn: Eff		36	9	36.8	Collins	44	347	7.9	29	3
	own: Md//	۸++	9/	1/1	11/23	Morgan	40		16.8	45	3
Fourth D		net.	64				3			40	5
					47.8	Fryar			15.1		
TOTAL NET Y			445		4877	Jones	25		15.5	29	3
Avg. per	Game		296		325.1	Starring	17		17.0	34t	3
Total Offe	ensive Pla	VS	98	36	1053	Baty	15	138	9.2	22	2
Avg. per			4		4.6	Tatupu	15		9.1	23	Ō
NET YARDS		:	177		1778	Dawson	12		6.8	14	Ö
			51		490	Linne	1		14.4	30	2
	hing Play	5									
Avg. per				.5	3.6	Scott			7.0	15	1
Avg. per			118		118.5	Coffey	3		22.0	35	0
NET YARDS	PASSING		268	13	3099	Gadbois	3	51	17.0	20	0
Avg. per	Game		178	.9	206.6	D. Williams	3	30	10.0	12	0
Sacked/Y			33/24	16	43/339	Perryman	3		4.3	7	0
	rds Passin	п	292		3438	Dupard	3		0.3	2	Ō
Att./Com		9	440/23		520/273	Frain	7		11.0	11	0
						LeBlanc	2				
Completi			53.		52.5				1.5	3	0
Completi Had Inter	rcepted		1	18	21	Hansen		22	22.0	22	0
Completi	rcepted			18		Hansen		22			
Completi Had Inter PUNTS/AVE	rcepted RAGE		89/37.	18 . 6	21	Hansen Pickering		22	22.0 10.0	22 10	0
Completi Had Inter PUNTS/AVE NET PUNTIN	rcepted RAGE IG AVG.		89/37. 30.	18 . 6 . 5	21 77/38.1 33.8	Hansen Pickering Patriots	236	22 10 2929	22.0 10.0 12.4	22 10 45	0 0 22
Completi Had Inter PUNTS/AVEI NET PUNTIN PENALTIES/	rcepted RAGE IG AVG. YARDS	T.	89/37. 30. 64/50	18 .6 .5 16 1	21 77/38.1 33.8 110/846	Hansen Pickering	236	22 10 2929	22.0 10.0	22 10	0
Completi Had Inter PUNTS/AVE NET PUNTIN PENALTIES/ FUMBLES/B	rcepted RAGE IG AVG. YARDS ALLS LOS	ST.	89/37. 30. 64/50 36/1	18 .6 .5 16 1	77/38.1 33.8 110/846 42/21	Hansen Pickering Patriots Opponents	236 273	22 10 2929 3438	22.0 10.0 12.4 12.6	22 10 45 61t	0 0 22 17
Completi Had Inter PUNTS/AVE NET PUNTIN PENALTIES/ FUMBLES/B TOUCHDOW	rcepted RAGE IG AVG. YARDS ALLS LOS	51	89/37. 30. 64/50 36/1	18 .6 .5 16 1 13	21 77/38.1 33.8 110/846 42/21 34	Hansen Pickering Patriots Opponents	236 273 710NS NO	22 10 2929 3438 705	22.0 10.0 12.4 12.6	22 10 45 61t	0 0 22 17
Completi Had Inter PUNTS/AVE NET PUNTIN PENALTIES/ FUMBLES/B TOUCHDOW Rushing	rcepted RAGE IG AVG. YARDS ALLS LOS	51	89/37. 30. 64/50 36/1	18 .6 .5 .6 16 1 13 12	21 77/38.1 33.8 110/846 42/21 34 13	Hansen Pickering Patriots Opponents INTERCEPT Marion	236 273 TIONS NO	22 10 2929 3438 7DS 53	22.0 10.0 12.4 12.6 <i>AVG</i> 13.3	22 10 45 61t <i>LG</i> 25	0 0 22 17 7D 0
Completi Had Inter PUNTS/AVE NET PUNTIN PENALTIES/ FUMBLES/B TOUCHDOW	rcepted RAGE IG AVG. YARDS ALLS LOS	5 T	89/37. 30. 64/50 36/1	18 .6 .5 .6 1 13 19 12	21 77/38.1 33.8 110/846 42/21 34 13 17	Hansen Pickering Patriots Opponents	236 273 710NS NO	22 10 2929 3438 705 53 103	22.0 10.0 12.4 12.6 13.3 34.3	22 10 45 61t 25 45t	0 0 22 17 7D 0 2
Completi Had Inter PUNTS/AVEI NET PUNTIN PENALTIES/ FUMBLES/B TOUCHDOW Rushing Passing	rcepted RAGE IG AVG. YARDS ALLS LOS	5T	89/37. 30. 64/50 36/1	18 .6 .5 .6 1 13 19 12	21 77/38.1 33.8 110/846 42/21 34 13	Hansen Pickering Patriots Opponents INTERCEPT Marion Lippett	236 273 710NS NO	22 10 2929 3438 7DS 53	22.0 10.0 12.4 12.6 13.3 34.3	22 10 45 61t <i>LG</i> 25	0 0 22 17 7D 0
Completi Had Inter PUNTS/AVE NET PUNTIN PENALTIES/ FUMBLES/B TOUCHDOW Rushing	rcepted RAGE IG AVG. YARDS ALLS LOS	51	89/37. 30. 64/50 36/1	18 .6 .5 .6 16 1 13 12	21 77/38.1 33.8 110/846 42/21 34 13 17	Hansen Pickering Patriots Opponents INTERCEPT Marion Lippett Clayborn	236 273 FIONS NO.	22 10 2929 3438 705 53 103 24	22.0 10.0 12.4 12.6 AVG 13.3 34.3 12.0	22 10 45 61t <i>LG</i> 25 45t 24	0 0 22 17 7D 0 2 0
Completi Had Inter PUNTS/AVE NET PUNTIN PENALTIES/ FUMBLES/B TOUCHDOW Rushing Passing Returns	rcepted RAGE IG AVG. YARDS PALLS LOS		89/37. 30. 64/50 36/1	18 .6 .5 .5 .6 .13 .89 .12 .22 .5	21 77/38.1 33.8 110/846 42/21 34 13 17 4	Hansen Pickering Patriots Opponents INTERCEPT Marion Lippett Clayborn E. Gibson	236 273 710NS NG 4 3 2 2	22 10 2929 3438 705 53 103 24 17	22.0 10.0 12.4 12.6 AVG 13.3 34.3 12.0 8.5	22 10 45 61t 25 45t 24 17	0 0 22 17 7D 0 2 0 0
Completi Had Inter PUNTS/AVEI NET PUNTIN PENALTIES/ FUMBLES/B TOUCHDOW Rushing Passing Returns SCORE BY F	rcepted RAGE IG AVG. YARDS FALLS LOS	1 2	89/37. 30. 64/50 36/1	18 .6 .5 .5 .6 .13 .13 .12 .22 .5 .5 .4 .0	21 77/38.1 33.8 110/846 42/21 34 13 17 4	Hansen Pickering Patriots Opponents INTERCEPI Marion Lippett Clayborn E. Gibson Bowman	236 273 710NS NO 4 3 2 2 2 2	22 10 2929 3438 705 53 103 24 17 3	22.0 10.0 12.4 12.6 13.3 34.3 12.0 8.5 1.5	22 10 45 61t 25 45t 24 17 3	0 0 22 17 7D 0 2 0 0 0
Completi Had Inter PUNTS/AVE NET PUNTIN PENALTIES/ FUMBLES/B TOUCHDOW Rushing Passing Returns SCORE BY P Patriots	rcepted RAGE IG AVG. YARDS ALLS LOS	1 2 76 11:	89/37. 30. 64/50 36/1 3	18 16 16 18 19 12 12 12 12 14 16 16 17 18 19 19 10 10 10 10 10 10 10 10 10 10	21 77/38.1 33.8 110/846 42/21 34 13 17 4 7 TOTAL 0 320	Hansen Pickering Patriots Opponents INTERCEPI Marion Lippett Clayborn E. Gibson Bowman E. Williams	236 273 710NS NG 4 3 2 2 2 2 1	22 10 2929 3438 705 53 103 24 17 3 51	22.0 10.0 12.4 12.6 13.3 34.3 12.0 8.5 1.5 51.0	22 10 45 61t 25 45t 24 17 3 51	0 0 22 17 7D 0 2 0 0 0
Completi Had Inter PUNTS/AVEI NET PUNTIN PENALTIES/ FUMBLES/B TOUCHDOW Rushing Passing Returns SCORE BY F	rcepted RAGE IG AVG. YARDS ALLS LOS	1 2	89/37. 30. 64/50 36/1 3	18 16 16 18 19 12 12 12 12 14 16 16 17 18 19 19 10 10 10 10 10 10 10 10 10 10	21 77/38.1 33.8 110/846 42/21 34 13 17 4	Hansen Pickering Patriots Opponents INTERCEPI Marion Lippett Clayborn E. Gibson Bowman E. Williams R. James	236 273 710NS NG 4 3 2 2 2 2 1 1	22 10 2929 3438 705 53 103 24 17 3 51 27	22.0 10.0 12.4 12.6 13.3 34.3 12.0 8.5 1.5 51.0 27.0	22 10 45 61t 25 45t 24 17 3 51 27	0 0 22 17 7D 0 2 0 0 0 0
Completi Had Inter PUNTS/AVE NET PUNTIN PENALTIES/ FUMBLES/B TOUCHDOW Rushing Passing Returns SCORE BY P Patriots Opponents	rcepted RAGE IG AVG. YARDS IALLS LOS	1 2 76 11 39 68	89/37. 30. 64/50 36/1 3 1 72 3 71 1	18 .6 .5 .6 .5 .6 .7 .7 .7 .7 .7 .7 .7 .7 .7 .7	21 77/38.1 33.8 110/846 42/21 34 13 17 4 7 TOTAL 0 320 9 293	Hansen Pickering Patriots Opponents INTERCEPI Marion Lippett Clayborn E. Gibson Bowman E. Williams R. James R. McSwain	236 273 TIONS NO 4 3 2 2 2 2 1 1 1	22 10 2929 3438 7 YDS 53 103 24 17 3 51 27 17	22.0 10.0 12.4 12.6 13.3 34.3 12.0 8.5 1.5 51.0 27.0 17.0	22 10 45 61t 25 45t 24 17 3 51 27	0 0 22 17 7D 0 2 0 0 0 0 0
Completi Had Inter PUNTS/AVE NET PUNTIN PENALTIES/ FUMBLES/B TOUCHDOW Rushing Passing Returns SCORE BY P Patriots Opponents SCORING	rcepted RAGE IG AVG. YARDS IALLS LOSINS	1 2 76 11 39 68	89/37. 30. 64/50 36/1 3 1 72 3 71 1	18 .6 .5 .5 .6 .7 .7 .7 .7 .7 .7 .7 .7 .7 .7	21 77/38.1 33.8 110/846 42/21 34 13 17 4 7 TOTAL 0 320 9 293 5 TP	Hansen Pickering Patriots Opponents INTERCEPI Marion Lippett Clayborn E. Gibson Bowman E. Williams R. James R. McSwain Shegog	236 273 NCTIONS NC 4 4 3 2 2 2 2 1 1 1 1 1 1 1 1 1	22 10 2929 3438 7 YDS 53 103 24 17 3 51 27 17	22.0 10.0 12.4 12.6 13.3 34.3 12.0 8.5 1.5 51.0 27.0 17.0 7.0	22 10 45 61t 25 45t 24 17 3 51 27 17 7	0 0 22 17 7D 0 2 0 0 0 0 0 0 0
Completi Had Inter PUNTS/AVE NET PUNTIN PENALTIES/F TOUCHDOW Rushing Passing Returns SCORE BY P Patriots Opponents SCORING Franklin	rcepted RAGE IG AVG. YARDS SALLS LOS INS	1 2 76 11: 39 68	89/37. 30. 64/50 36/1 3 1 72 3 71 1	18 .6 .5 .6 .5 .6 .7 .7 .7 .7 .7 .7 .7 .7 .7 .7	21 77/38.1 33.8 110/846 42/21 34 13 17 4 7 TOTAL 0 320 9 293 5 TP 0 82	Hansen Pickering Patriots Opponents INTERCEP! Marion Lippett Clayborn E. Gibson Bowman E. Williams R. James R. McSwain Shegog Holmes	236 273 273 273 273 20 20 20 21 11 11	22 10 2929 3438 703 24 17 3 51 27 17 7	22.0 10.0 12.4 12.6 13.3 34.3 12.0 8.5 1.5 51.0 27.0 17.0 7.0 4.0	22 10 45 61t 25 45t 24 17 3 51 27 17 7 4	0 0 22 17 7D 0 2 0 0 0 0 0 0 0
Completi Had Inter PUNTS/AVE NET PUNTIN PENALTIES/F TOUCHDOW Rushing Passing Returns SCORE BY P Patriots Opponents SCORING Franklin	rcepted RAGE IG AVG. YARDS SALLS LOS INS	1 2 76 11 39 68	89/37. 30. 64/50 36/1 3 1 72 3 71 1	18 .6 .5 .5 .6 .7 .7 .7 .7 .7 .7 .7 .7 .7 .7	21 77/38.1 33.8 110/846 42/21 34 13 17 4 7 TOTAL 0 320 9 293 5 TP	Hansen Pickering Patriots Opponents INTERCEP! Marion Lippett Clayborn E. Gibson Bowman E. Williams R. James R. McSwain Shegog Holmes	236 273 NCTIONS NC 4 4 3 2 2 2 2 1 1 1 1 1 1 1 1 1	22 10 2929 3438 7 YDS 53 103 24 17 3 51 27 17	22.0 10.0 12.4 12.6 13.3 34.3 12.0 8.5 1.5 51.0 27.0 17.0 7.0 4.0	22 10 45 61t 25 45t 24 17 3 51 27 17 7	0 0 22 17 7D 0 2 0 0 0 0 0 0 0
Completi Had Inter PUNTS/AUE NET PUNTIN PENALTIES/ TOUCHDOW Rushing Passing Returns SCORE BY P Patriots Opponents SCORING Franklin Collins	rcepted RAGE IG AVG. YARDS HALLS LOS INS	1 2 76 11 39 68 0 0 3 0	89/37. 30. 64/50 36/1 3 1 72 3 71 1	18 .6 .5 .5 .6 .7 .7 .7 .7 .7 .7 .7 .7 .7 .7	21 77/38.1 33.8 110/846 42/21 34 13 17 4 7 TOTAL 0 320 9 293 5 TP 0 82 0 36	Hansen Pickering Patriots Opponents INTERCEPI Marion Lippett Clayborn E. Gibson Bowman E. Williams R. James R. McSwain Shegog Holmes Rembert	236 273 5 273 6 273 2 2 2 2 2 2 1 1 1 1 1 1 1 1 1 1 1 1 1 1	22 10 2929 3438 703 24 17 3 51 27 17 7 4	22.0 10.0 12.4 12.6 13.3 34.3 12.0 8.5 1.5 51.0 27.0 17.0 4.0	22 10 45 61t 25 45t 24 17 3 51 27 17 7 4	0 0 22 17 7D 0 2 0 0 0 0 0 0 0 0
Completing Had Interpreted to the Had Interpr	rcepted RAGE IG AVG. YARDS SALLS LOS PERIODS	1 2 76 11: 39 68 0 0 3 0 5 0	89/37. 30. 64/50 36/1 3 1 72 3 71 1 1 PAT 37/38	18 .6 .5 .5 .6 .7 .7 .7 .7 .7 .7 .7 .7 .7 .7	21 77/38.1 33.8 110/846 42/21 34 13 17 4 7 TOTAL 0 320 9 293 5 TP 0 82 0 36 0 30	Hansen Pickering Patriots Opponents INTERCEPI Marion Lippett Clayborn E. Gibson Bowman E. Williams R. James R. McSwain Shegog Holmes Rembert P. Williams	2363 273 273005 NC 4 33 22 2 2 2 1 1 1 1 1 1 1 1 1 1 1 1 1 1	22 10 2929 3438 7705 53 103 24 17 3 51 27 17 7 4 1	22.0 10.0 12.4 12.6 13.3 34.3 12.0 8.5 1.5 51.0 27.0 17.0 7.0 4.0 1.0	22 10 45 61t 25 45t 24 17 3 51 27 17 7 4 1	0 0 22 17 7D 0 2 0 0 0 0 0 0 0 0 0 0
Completing Had Interpreted to the Point's Avenue FrenkTies/ FrumBles/ FrumBles/ Rushing Returns SCORE BY Patriots Opponents SCORING Franklin Collins Fryar Dupard	rcepted RAGE IG AVG. YARDS. ALLS LOSINS PERIODS TD Ru 0 0 6 3 5 0 0 3 3 3	1 2 76 11: 39 68 0 0 3 0 5 0	89/37. 30. 64/50 36/1 31 72 3 71 1	18 .6 .5 .5 .6 .7 .7 .7 .7 .7 .7 .7 .7 .7 .7	21 77/38.1 33.8 110/846 42/21 34 13 17 4 7 TOTAL D 320 9 293 S TP 0 82 0 36 0 30 0 18	Hansen Pickering Patriots Opponents INTERCEPI Marion Lippett Clayborn E. Gibson Bowman E. Williams R. James R. McSwain Shegog Holmes Rembert P. Williams Peterson	236 273 7710NS NC 4 4 3 2 2 2 2 2 1 1 1 1 1 1 1 1 1	22 10 2929 3438 775 53 103 24 17 3 51 27 17 7 4 1 0 0	22.0 10.0 12.4 12.6 13.3 34.3 12.0 8.5 1.5 51.0 27.0 17.0 4.0 0.0 0.0	22 10 45 61t 25 45t 24 17 3 51 27 17 7 4 1 0 0	0 0 22 17 7D 0 2 0 0 0 0 0 0 0 0 0 0 0
Completing that Interpreted the Complete PUNTIS/AVE NET PUNTIN PENALTIES, FUMBLES/B TOUCHOWN Rushing Passing Passing Passing Popponents SCORE PENALTIES Opponents SCORING Franklin Collins Fryar Dupard Jones	rcepted RAGE IG AVG. YARDS INS PERIODS TD Ru 0 0 6 3 5 0 3 3 3 3 0	1 2 76 11: 39 68 0 0 3 0 5 0 0 0 3 0	89/37. 30, 64/50 36/1 3 1 72 3 71 1 1t PAT 37/38	18 .6 .5 .5 .6 .7 .7 .7 .7 .7 .7 .7 .7 .7 .7	21 77/38.1 33.8 110/846 42/21 34 13 17 4 7 TOTAL D 320 9 293 5 TP 0 82 0 36 0 36 0 38 0 18	Hansen Pickering Patriots Opponents INTERCEPI Marion Lippett Clayborn E. Gibson Bowman E. Williams R. James R. McSwain Shegog Holmes Rembert P. Williams Peterson Patriots	236 273 270 270 273 273 274 275 275 275 275 275 275 275 275 275 275	22 10 2929 3438 775 53 103 24 17 3 51 27 7 7 4 1 0 0 307	22.0 10.0 12.4 12.6 13.3 34.3 12.0 8.5 51.0 27.0 17.0 7.0 4.0 0.0 0.0 14.6	22 10 45 61t 25 45t 24 17 3 51 27 17 7 4 1 0 0	0 0 22 17 7D 0 2 0 0 0 0 0 0 0 0 0 0 0 0 0 0 0 0 0
Complete Had Intel PUNTS/AVE HAD INTEL PUNTIN PENALTIES/ FUMBLES/B TOUCHOM Rushing Passing Returns SCORB BY P Patriots Opponents SCORING Franklin Collins Fryar Dupard Jones Morgan	rcepted RAGE 16 AVG. 17 AVG. 1	1 276 11139 68	89/37. 30/0 64/50 36/1 3 1 72 3 71 1 2t PAT 37/38	18 .6 .5 .5 .6 .7 .7 .7 .7 .7 .7 .7 .7 .7 .7	21 77//38.1 33.8 110/846 42/21 34 13 17 4 1 TOTAL 0 320 9 293 5 TP 0 82 0 36 0 30 0 18 0 18	Hansen Pickering Patriots Opponents INTERCEPI Marion Lippett Clayborn E. Gibson Bowman E. Williams R. James R. McSwain Shegog Holmes Rembert P. Williams Peterson	236 273 270 270 273 273 274 275 275 275 275 275 275 275 275 275 275	22 10 2929 3438 775 53 103 24 17 3 51 27 17 7 4 1 0 0	22.0 10.0 12.4 12.6 13.3 34.3 12.0 8.5 1.5 51.0 27.0 17.0 4.0 0.0 0.0	22 10 45 61t 25 45t 24 17 3 51 27 17 7 4 1 0 0	0 0 22 17 7D 0 2 0 0 0 0 0 0 0 0 0 0 0
Completing that Intelligence of the Complete o	rcepted RAGE IG AVG. YARDS PERIODS TD Ru 0 0 6 3 3 0 3 0 3 0 3 0	1 276 11139 68	89/37. 30/64/50 36/1 3 1 72 3 71 1 1 PAT 37/38	18 .6 .5 .5 .6 .7 .7 .7 .7 .7 .7 .7 .7 .7 .7	21 77/38.1 33.8 110/846 42/21 34 13 17 4 7 TOTAL 0 320 9 293 5 TP 0 82 0 36 0 30 0 18 0 18 0 18	Hansen Pickering Patriots Opponents INTERCEP! Marion Lippett Clayborn E. Gibson Bowman E. Williams R. James R. McSwain Shegog Holimes Rembert P. Williams Opponents Opponents	236s 273 270NS NO.4 33 22 22 21 11 11 11 11 11 11 11	22 10 2929 3438 703 24 177 3 51 277 17 7 4 1 0 0 307	22.0 10.0 12.4 12.6 13.3 34.3 12.0 8.5 51.0 27.0 17.0 7.0 4.0 0.0 0.0 14.6 8.9	22 10 45 61t 25 45t 24 17 3 51 7 7 4 4 1 0 0 5 5 13 8	0 0 22 17 7D 0 0 2 0 0 0 0 0 0 0 0 0 0 0 0 0 0 0 0
Complete Had Intel PUNTS/AVE HAD INTEL PUNTIN PENALTIES/ FUMBLES/B TOUCHOM Rushing Passing Returns SCORB BY P Patriots Opponents SCORING Franklin Collins Fryar Dupard Jones Morgan	rcepted RAGE 16 AVG. 17 AVG. 1	1 276 11139 68	89/37. 30/64/50 36/1 3 1 72 3 71 1 1 PAT 37/38	18 .6 .5 .5 .6 .7 .7 .7 .7 .7 .7 .7 .7 .7 .7	21 77//38.1 33.8 110/846 42/21 34 13 17 4 1 TOTAL 0 320 9 293 5 TP 0 82 0 36 0 30 0 18 0 18	Hansen Pickering Patriots Opponents INTERCEPI Marion Lippett Clayborn E. Gibson Bowman E. Williams R. James R. McSwain Shegog Holmes Rembert P. Williams Peterson Patriots	236 273 270 270 273 273 274 275 275 275 275 275 275 275 275 275 275	22 10 2929 3438 703 24 177 3 51 277 17 7 4 1 0 0 307	22.0 10.0 12.4 12.6 13.3 34.3 12.0 8.5 51.0 27.0 17.0 7.0 4.0 0.0 0.0 14.6 8.9	22 10 45 61t 25 45t 24 17 3 51 27 17 7 4 1 0 0	0 0 22 17 7D 0 0 2 0 0 0 0 0 0 0 0 0 0 0 0 0 0 0 0
Completing the complete of the	rcepted RAGE IG AVG. YARDS PERIODS TD Ru 0 0 6 3 3 0 3 0 3 0 3 0	1 276 11139 68	89/37. 30. 64/50 36/1 3 1 72 3 71 1 1t PAT 37/38	18 .6 .5 .5 .6 .7 .7 .7 .7 .7 .7 .7 .7 .7 .7	21 77/38.1 33.8 110/846 42/21 34 13 17 4 7 TOTAL 0 320 9 293 5 TP 0 82 0 36 0 30 0 18 0 18 0 18	Hansen Pickering Patriots Opponents INTERCEP! Marion Lippett Clayborn E. Gibson Bowman E. Williams R. James R. McSwain Shegog Holimes Rembert P. Williams Opponents Opponents	236s 273 270NS NO.4 33 22 22 21 11 11 11 11 11 11 11	22 10 2929 3438 775 53 103 24 17 3 51 27 7 7 4 1 1 0 0 307 160	22.0 10.0 12.4 12.6 13.3 34.3 12.0 8.5 51.0 27.0 17.0 7.0 4.0 0.0 0.0 14.6 8.9	22 10 45 61t LG 25 45t 27 17 3 51 27 17 7 7 4 4 1 0 0 0 5 1 3 8 8 8 8 8 8 8 8 8 8 8 8 8 8 8 8 8 8	0 0 22 17 7D 0 2 0 0 0 0 0 0 0 0 0 0 0 0 0 0 0 0 0
Completing that Intelligence of the Complete o	TD Ru 0 0 6 3 3 5 0 3 0 3 0 2 0 2 2	1 276 11:39 68	89/37. 30, 64/50 36/1 3 1 72 3 71 1 tt PAT 37/38	18 .6 .5 .5 .6 .7 .7 .7 .7 .7 .7 .7 .7 .7 .7	21 77/38.1 33.8 10/846 42/21 34 13 17 4 1 TOTAL 0 320 9 293 S TP 0 826 0 36 0 30 0 18 0 18 0 18 0 18 0 18 0 12	Hansen Pickering Patriots Opponents INTERCEPI Marion Lippett Clayborn E, Gibson Bowman E, Williams R, James R, MGwain Shegog Holimes Rembert P, Williams Peterson Patriots Opponente PUNTING Camarillo	236 273 710NS NG 4 3 2 2 2 2 2 1 1 1 1 1 1 1 1 1 1 1 1 1 1	22 10 2929 3438 705 513 24 177 3 51 27 17 7 7 4 1 0 0 307 160	22.0 10.0 12.4 12.6 12.4 12.6 13.3 34.3 12.0 55.1 55.0 27.0 0.0 0.0 14.6 8.9 16 18 18 18 18 18 18 18 18 18 18 18 18 18	22 10 45 61t LG 25 45t 17 3 5 51 7 7 4 4 1 0 0 0 51 38 IN 24 73	0 0 22 17 7D 0 2 0 0 0 0 0 0 0 0 0 0 0 0 0 0 0 0 0
Completi Had Inter PUNTS/AVE NET PUNTIN PENALTIES, FUMBLES/B TOUCHDOW Rushing Passing Returns SCORE BY P Patriots Opponents SCORING Franklin Collins Fryar Dupard Jones Morgan Starring Baty Grogan Linne	TD Ru 0 0 0 6 3 3 5 0 0 3 0 0 2 0 0 2 2 0 2 2 0	1 2 76 11: 39 68 0 0 0 3 0 5 0 0 0 3 0 3 0 2 0 0 0 2 0	89/37. 30. 64/50 36/1 3 1 72 3 71 1 1t PAT 37/38	18 .6 .5 .5 .6 .7 .7 .7 .7 .7 .7 .7 .7 .7 .7	21 77/38.1 33.8 10/846 42/21 34 13 17 4 7 TOTAL 0 320 9 293 S TP 0 82 0 36 0 36 0 30 0 18 0 18 0 18 0 18 0 18 0 18 0 18 0 1	Hansen Pickering Patriots Opponents INTERCEPI Marion Lippett Clayborn Bowman E. Williams E. Williams R. James Rembert P. Williams Peterson Patriots Opponents PUNTING Camarillo Herline	236 273 770NS NO 4 3 3 3 2 2 2 2 2 1 1 1 1 1 1 1 1 1 1 1 1	22 100 200 100 100 100 100 100 100 100 1	22.0 10.0 10.0 12.4 12.6 13.3 34.3 12.0 8.5 51.0 27.0 17.0 0.0 0.0 14.6 8.9 14.6 18.8 1	22 10 45 61t LG 25 45t 24 17 3 51 27 7 4 1 0 0 51 38	0 0 22 17 7D 0 2 0 0 0 0 0 0 0 0 0 0 0 0 0 0 0 0 0
Completi Had Inlet Had Inl	rcepted RAGE IG AVG. YARDS IG AVG. YARDS IALLS LOS INS IALLS LOS I	1 276 11:39 68 0 0 0 0 0 0 0 0 0 0 0 0 0 0 0 0 0 0	89/37, 30, 64/50, 36/1 3 1 72 3 71 1 2t PAT 37/38	18 .6 .5 .5 .6 .7 .7 .7 .7 .7 .7 .7 .7 .7 .7	21 77/38.1 33.8 10/846 42/21 34 13 17 4 7 TOTAL 0 320 9 293 S IP 0 82 0 36 0 30 0 18 0 18 0 18 0 18 0 18 0 18 0 12 0 12 0 12 0 12	Hansen Pickering Patriots Opponents INTERCEPI Marion Lippett Clayborn E. villian Bowman R. James R. James R. James Rembert P. Willian Petriots Opponents Opponents Canaillo Herline Patriots Patriote Pa	236 273 273 273 274 274 275 275 275 275 275 275 275 275 275 275	22 22 2929 3438 YDS 53 53 53 54 17 7 7 7 4 1 1 0 0 0 307 160 13438	22.0 10.0 10.0 12.4 12.6 12.6 13.3 34.3 12.0 8.5 51.0 27.0 1.0 0.0 0.0 14.6 8.9	22 10 45 61t LG 25 45t 17 3 51 27 17 7 4 1 0 0 0 51 38 IN2 2 4 73 35 5 73 7 7 7 8 1 7 7 7 8 1 7 7 7 8 1 7 7 8 1 7 7 7 8 1 7 7 7 8 1 7 7 7 8 1 7 7 7 8 1 7 7 7 8 1 7 7 7 7	0 0 22 17 7D 0 2 0 0 0 0 0 0 0 0 0 0 0 0 0 0 0 0 0
Completi Had Intel Had Intel Had Intel Had Intel PENALTIES, FUMBLES/B TOUCHDOW Rushing Passing Returns SCORE BY P Patriots Opponents SCORING Franklin Collins Fryar Dupard Jones Morgan Starring Baty Grogan Linne Lippett Scott	TO Ru O 0 0 6 3 5 0 0 3 3 0 3 0 0 2 0 2 0 2 0 2 0 2 0	1 276 11: 76 11: 78 8 0 0 0 0 0 0 0 0 0 0 0 0 0 0 0 0 0 0	89/37, 30, 64/50, 36/1, 3, 1, 72, 3, 71, 1, 1, 72, 3, 71, 1, 1, 72, 3, 71, 1, 1, 72, 3, 71, 1, 1, 72, 3, 71, 1, 1, 72, 3, 71, 1, 72, 1, 72, 1, 72, 1, 73, 1, 74, 14, 14, 14, 14, 14, 14, 14, 14, 14, 1	18 .6 .5 .5 .6 .7 .7 .7 .7 .7 .7 .7 .7 .7 .7	21 77/38.1 33.8 33.8 110/846 42/21 34 13 17 4 7 TOTAL 0 320 9 293 5 TP 0 82 0 36 0 18 0 18 0 18 0 12 0 12 0 12 0 12	Hansen Pickering Patriots Opponents INTERCEPI Marion Lippett Clayborn Bowman E. Williams E. Williams R. James Rembert P. Williams Peterson Patriots Opponents PUNTING Camarillo Herline	236 273 3 273 6 273 7 2 2 2 2 2 1 1 1 1 1 1 1 1 1 1 1 1 1 1 1	22 22 2929 3438 YDS 53 53 53 54 17 7 7 7 4 1 1 0 0 0 307 160 13438	22.0 10.0 10.0 12.4 12.6 13.3 34.3 12.0 8.5 51.0 27.0 17.0 0.0 0.0 14.6 8.9 14.6 18.8 1	22 10 45 61t LG 25 45t 17 3 51 27 17 7 4 1 0 0 0 51 38 IN2 2 4 73 35 5 73 7 7 7 8 1 7 7 7 8 1 7 7 7 8 1 7 7 8 1 7 7 7 8 1 7 7 7 8 1 7 7 7 8 1 7 7 7 8 1 7 7 7 8 1 7 7 7 7	0 0 22 17 7D 0 2 0 0 0 0 0 0 0 0 0 0 0 0 0 0 0 0 0
Completi Had Inlet Had Inl	TO REAL TO SERVICE SER	1 2 76 11: Pa R R R R R R R R R R R R R R R R R R	89/37/30/30/64/50/36//36//36//36//36//3/36//3/3/3/3/3/3/	18 .6 .5 .5 .6 .7 .7 .7 .7 .7 .7 .7 .7 .7 .7	7711 33.8 33.8 33.8 310/846 42/21 34 13 17 4 4 7 TOTAL 0 320 0 36 0 0 0 0 0 0 0 0 0 0 0 0 0 0 0 0 0	Hansen Pickering Patriots Opponents INTERCEPI Marion Lippett Clayborn E. Gibson Bowman E. Williams R. James R. James R. James Rembert P. Williams Peterson Patriots Opponents Punting Camarillo Herling Opponents	236 273 273 270 270 270 270 271 271 271 271 271 271 271 271 271 271	22 2929 3438 705 53 103 24 17 7 7 7 7 7 7 7 7 7 	22.0 10.0 10.0 112.4 12.6 212.6 AVG 13.3 34.3 12.0 8.5 51.0 27.0 0.0 0.0 14.6 8.9 LG 12 12 12 12 16 21 16 21 16 21 16 21 17 18 18 18 18 18 18 18 18 18 18 18 18 18	22 10 45 61t 45 25 45t 24 17 3 51 27 17 7 4 4 1 0 0 5 5 1 3 8 8 8 8 8 8 8 8 8 8 8 8 8 8 8 8 8 8	0 0 22 17 7D 0 2 2 0 0 0 0 0 0 0 0 0 0 0 0 0 0 0 0
Completi Had Intel Had Intel Had Intel PUNTIS/AVE NET PUNTIN PENALTIES, FUMBLES/B TOUCHODW Rushing Returns SCORE BY P Patriots Opponents SCORING Franklin Collins Fryar Dupard Jones Morgan Starring Baty Grogan Linne Lippett Scott Bleier	TO REVIEW OF THE PROPERTY OF T	1 2 76 111 78 8 8 8 8 8 8 8 8 8 8 8 8 8 8 8 8	89/377 30. 64/50 36/4 1 72 3 71 1 1 72 3 71 1 3 7/38	18 .6 .5 .5 .6 .7 .7 .7 .7 .7 .7 .7 .7 .7 .7	77138.1 33.8 310/846 42/21 34 31 37 4 7 TOTAL D 320 9 293 5 TP 0 82 0 0 18 0 18 0 18 0 18 0 12 0 12 0 12 0 12 0 12 0 12	Hansen Pickering Patriots Opponents INTERCEPI Marion Lippett Clayborn Bowman E. Williams R. James R. McSwain Shegog Holimes P. Williams Peterson Patriots Opponents PUNTING Camarillo Herline Patriots Opponents PUNT RETI	236 273 770NS NG 4 4 3 2 2 2 2 1 1 1 1 1 1 1 1 1 1 1 1 1 1 1	22 22 32 3438 3	22.0 10.0 10.0 10.0 12.4 12.6 12.6 13.3 34.3 34.3 312.0 0.0 10.0 10.0 10.0 10.0 10.0 10.0 1	22 10 45 61t 25 45t 24 17 3 51 27 7 4 4 1 0 0 0 0 5 5 5 8 8 8 8 8 8 8 8 8 8 8 8 8	0 0 22 17 7D 0 2 2 0 0 0 0 0 0 0 0 0 0 0 0 0 0 0 0
Completi Had Inlet Had Inl	TO REAL TO SERVICE SER	1 2 76 11: 76 11	89/37.30. 64/50.36/1. 36/1. 3 3 1 72 3 71 1 t PAT 37/38	18 .6 .5 .5 .6 .7 .7 .7 .7 .7 .7 .7 .7 .7 .7	211 733.8 73.8 73.8 73.8 73.8 73.8 73.8 73.	Hansen Pickering Patriots Opponents INTERCEPI Marion Lippett Clayborn E. Gibson Bowman E. Williams R. James R. James R. James Rembert P. Williams Peterson Patriots Opponents Punting Camarillo Herling Opponents	236 273 273 270 270 270 270 271 271 271 271 271 271 271 271 271 271	22 2929 3438 103 103 103 104 17 7 7 160 15 27 160 16 27 38.1 FC 12	22.0 10.0 10.0 112.4 12.6 212.6 AVG 13.3 34.3 12.0 8.5 51.0 27.0 0.0 0.0 14.6 8.9 LG 12 12 12 12 16 21 16 21 16 21 16 21 17 18 18 18 18 18 18 18 18 18 18 18 18 18	22 10 45 61t 25 45t 24 17 3 51 27 7 7 4 1 1 0 0 0 51 38 8 8 8 8 8 1 8 1 8 1 8 1 8 1 8 1 8 1	0 0 0 22 17 7D 0 0 0 0 0 0 0 0 0 0 0 0 0 0 0 0 0 0
Completi Had Inlet Had Inl	TO REVIEW OF THE PROPERTY OF T	1 2 76 111 78 8 8 8 8 8 8 8 8 8 8 8 8 8 8 8 8	89/37.30. 64/50.36/1. 36/1. 3 3 1 72 3 71 1 t PAT 37/38	18 .6 .5 .5 .6 .7 .7 .7 .7 .7 .7 .7 .7 .7 .7	2711 738.1 738.1 738.1 738.1 738.1 738.1 738.1 74 74 74 77 74 77 74 77 74 77 77 74 77 77	Hansen Pickering Patriots Opponents INTERCEPI Marion Lippett Clayborn E. Kilson Bowman E. Williams R. James R. McSwain Shegog Holimes Petrson Patriots Opponents PUNTING Camarillo Herline Puntraett Puntraett Puntraett Puntraett Puntraett Puntraett Puntraett Puntraett Puntraett Puntraett Pyarraett Pyarraett Pyarraett Pyarraett Puntraett Pyarraet	236 273 770NS NG 4 4 3 2 2 2 2 1 1 1 1 1 1 1 1 1 1 1 1 1 1 1	22 22 32 3438 3	22.0 10.0 10.0 10.0 12.4 12.6 12.6 13.3 34.3 34.3 312.0 0.0 10.0 10.0 10.0 10.0 10.0 10.0 1	22 10 45 61t 25 45t 24 17 3 51 27 7 4 4 1 0 0 0 0 5 5 5 8 8 8 8 8 8 8 8 8 8 8 8 8	0 0 22 17 7D 0 2 2 0 0 0 0 0 0 0 0 0 0 0 0 0 0 0 0
Completi Had Inter Had Inter PUNTS/AVEI NET PUNTIN PENALTIES/ FUMBLES/B TOUCHODW Rushing Returns SCORE BY F Patriots Opponents SCORING Franklin Collins Fryar Dupard Jones Morgan Linne Grogan Linne Lippett Scott Bleier Clayborn LeBlanc Ramsey	CEPIDED (CEPIDED CEPID	1 2 76 11: 76 11	89/377 30. 64/50 36/4 3 71 1 72 3 71 1 1 72 71 1 1 74 74 37/38	18 .6 .5 .5 .6 .7 .7 .7 .7 .7 .7 .7 .7 .7 .7	77738.1 33.8 33.8 33.8 33.8 32.8 32.8 32.8 32.8	Hansen Pickering Patriots Opponents INTERCEPI Marion Lippett Clayborn E. Gibson Bowman E. Williams R. James R. Ames Rembert Stepog Holmes Petriots Opponents Punting Camarillo Herline Patriots Opponents Punt RETE Fryar Linne	236 273 770NS NG 4 3 3 2 2 2 2 1 1 1 1 1 1 1 1 1 1 1 1 1 1	222 2929 3438 9 YDS 53 103 244 17 77 77 77 160 0 0 307 160 11 13 34.3 35 11 17 17 17 17 17 17 17 17 17	22.0 10.0 10.0 10.0 10.0 10.0 10.0 10.0	22 10 45 61t 25 45t 27 17 3 51 17 7 4 4 1 0 0 0 5 5 138 8 8 8 18 17 3 7 4 17 7 7 4 1 7 7 7 4 1 7 7 7 8 1 8 1 7 7 8 1 8 1 7 8 1 8 1 8	0 0 0 0 0 0 0 0 0 0 0 0 0 0 0 0 0 0 0
Complete Had nier Had	CEPIED RAGE IG AVG. YARDS INS PERIODS 1D Ru 6 3 3 3 0 0 3 0 0 3 0 0 0 0 0 0 0 0 0 0	1 2 76 11: 78 68 0 0 0 3 0 0 0 0 0 3 0	89/377. 30. 64/50/ 36/4/50 31. 72. 2. 3. 1. 72. 2. 3. 7. 1. 72. 7. 3. 71. 11. 7. 71. 37/38	18 .6 .5 .5 .6 .7 .7 .7 .7 .7 .7 .7 .7 .7 .7	211 733.8 73.8 73.8 73.8 73.8 73.8 73.8 74 74 74 75 75 75 75 75 76 76 77 76 76 77 76 76 77 76 76 77 76 76	Hansen Pickering Patriots Opponents INTERCEPI Marion Lippett Clayborn Bowman E. Williams R. James R. Mawsin Shegog Holmes Peterson Patriots Opponents PUNTING Camarillo Herline Patriots Opponents PUNTING Camarillo Herline Patriots Opponents PUNTING Marion PATRETE PUNTING Marion Marion	700NS NO 3 3 3 2 2 2 2 2 2 2 1 1 1 1 1 1 1 1 1 1	2029 2029 3438 773 244 177 351 277 177 44 110 00 307 160 307 160 160 170 170 170 170 170 170 170 17	22.0 10.0 10.0 112.4 112.6 AVG 13.3 34.3 34.3 34.3 34.3 15.5 1.5 10.0 27.0 0.0 0.0 0.0 0.0 1.0 0.0 0.0 1.0 0.0 0	22 10 45 45 61t 25 45t 27 17 3 51 27 17 7 4 1 1 0 0 5 5 1 3 8 8 8 8 1 1 7 3 8 8 8 8 8 9 9 9 9 9 9 9 9 9 9 9 9 9 9	0 0 0 0 22 2 17 7 70 0 0 2 2 0 0 0 0 0 0 0 0 0 0 0 0 0
Completi Had Intel Had Int	TO REALISTON NO. 1 1 1 1 1 1 1 1 1 1 1 1 1 1 1 1 1 1 1	1 2 76 11: Pa R R R R R R R R R R R R R R R R R R	89/37/30.3 30/37/30.3 36/455/36/6/3 3 1 72 3 71 1 1 17 2 2 3 71 1 3 71 3 71 3 71 3	18 6 6 6 6 1 1 1 1 1 1 1 1 1 1 1 1 1 1 1	77138.1 33.8 33.8 442/21 34 13 17 7 70742 0 9 293 5 7P 0 82 0 36 0 30 0 18 0 18 0 18 0 18 0 12 0 12 0 12 0 12 0 12 0 12 0 16 0 16 0 16 0 16 0 16 0 16 0 16 0 16	Hansen Pickering Patriots Opponents INTERCEPI Marion Lippett Clayborn Bowman E. Williams R. Almes R. McSwain Shegog Holmes Putliams Peterson Patriots Opponents Putline Patriots Opponents Putline Patriots Opponents Putline Patriots Opponents Putline Starring Marion Starring	236 273 NC NC NC NC NC NC NC NC NC NC NC NC NC	20299 3438 9 YDS 53 103 24 17 3 51 57 7 7 4 4 1 0 0 0 307 160 134.3 37 38.1 FC 12 2 2 2 1	22.0 10.0 10.0 112.4 122.6 13.3 34.3 12.0 12.5 1.5 1.0 27.0 1.0 0.0 0.0 14.6 8.9 12 11 12 11 12 17 17 17 17 17 17 17 17 17 17 17 17 17	22 10 45 61t 45 65t 45t 24 17 3 51 27 17 7 4 1 0 0 51 38 8 8 8 8 8 8 8 8 8 8 8 8 8 8 8 8 8 8	0 0 0 22 17 7D 0 0 2 2 0 0 0 0 0 0 0 0 0 0 0 0 0 0 0
Completi Had Inter Had Int	REPRICED STATE	1 2 76 111 39 68 0 0 0 0 0 0 0 0 0 0 0 0 0 0 0 0 0 0	89/37/30. 64/55/36/4/55/36/4/55/36/4/55/36/4/55/36/4/55/36/4/55/36/4/55/36/4/56/4/5	186 6.5 163 199 122 222 5 4 4 661 15/26	211 7/38.	Hansen Pickering Patriots Opponents INTERCEPI Marion Lippett Clayborn Bowman E. Williams E. Williams R. James R. McSwain Sheggy Holimes Peterson Patriots Opponents PUNTING Camarillo Herline Patriots Opponents PUNT RETU Fryar Lime Marion Starring Patriots Patriots Opponents	236 273 770NS NO 3 3 3 2 2 2 2 2 1 1 1 1 1 1 1 1 1 1 1 1	2029993438 703 103 103 103 103 103 103 103 103 103 1	22.0 10.0 12.4 12.6 12.4 12.6 13.3 34.3 34.3 34.3 12.0 27.0 17.0 17.0 14.6 8.9 12.1 12.1 16.2 17.0 17.0 17.0 17.0 17.0 17.0 17.0 17.0	22 10 45 61t 45 61t 24 17 3 51 27 17 7 7 4 4 1 0 0 0 51 38 8 62 AVG 9.7 4.4 0.0 0 17.0 8.5	0 0 22 17 17 0 0 2 2 0 0 0 0 0 0 0 0 0 0 0 0 0 0 0
Completi Had Inlet Had Inl	TO Rule 1 1 1 1 1 1 1 1 1 1 0 0 1 39 12 12 139 12 14 15 16 16 16 16 16 16 16 16 16 16 16 16 16	1 2 76 11: Pa R R R R R R R R R R R R R R R R R R	89/37, 30.0 64/55/36/6/36/6/36/6/36/6/36/6/36/6/36/6	186 6.5 163 199 121 122 122 5 5 4 0 0 6 15/26	77/38.1 77/38.1 77/38.1 77/38.1 33.8 33.8 42/21 34 13 4 4 7 77/34 7 77/34 7 77/34 7 10 32 9 293 5 7P 0 82 0 12 0 12 0 12 0 12 0 12 0 12 0 12 0 1	Hansen Pickering Patriots Opponents INTERCEPI Marion Lippett Clayborn E. Gibson Bowman E. Williams R. Almes R. McSwain Shegog Holmes P. Williams Peterson Patriots Opponents Puntine Patriots Opponents Punt RETL Fryar Linne Marion Starring Sarpines	236 273 770NS NO 3 3 3 2 2 2 2 2 1 1 1 1 1 1 1 1 1 1 1 1	20299 3438 9 YDS 53 103 24 17 3 51 57 7 7 4 4 1 0 0 0 307 160 134.3 37 38.1 FC 12 2 2 2 1	22.0 10.0 10.0 112.4 122.6 13.3 34.3 12.0 12.5 1.5 1.0 27.0 1.0 0.0 0.0 14.6 8.9 12 11 12 11 12 17 17 17 17 17 17 17 17 17 17 17 17 17	22 10 45 61t 45 65t 45t 24 17 3 51 27 17 7 4 1 0 0 51 38 8 8 8 8 8 8 8 8 8 8 8 8 8 8 8 8 8 8	0 0 0 22 17 7D 0 0 2 2 0 0 0 0 0 0 0 0 0 0 0 0 0 0 0
Completi Had Inter Had Int	REPRICED STATE	1 2 76 111 39 68 0 0 0 0 0 0 0 0 0 0 0 0 0 0 0 0 0 0	89/37, 30.0 64/55/36/6/36/6/36/6/36/6/36/6/36/6/36/6	186 6.5 163 199 122 222 5 4 4 661 15/26	211 7/38.	Hansen Pickering Patriots Opponents INTERCEPI Marion Lippett Clayborn Bowman E. Williams E. Williams R. James R. McSwain Sheggy Holimes Peterson Patriots Opponents PUNTING Camarillo Herline Patriots Opponents PUNT RETU Fryar Lime Marion Starring Patriots Patriots Opponents	236 273 770NS NO 3 3 3 2 2 2 2 2 1 1 1 1 1 1 1 1 1 1 1 1	2029993438 703 103 103 103 103 103 103 103 103 103 1	22.0 10.0 12.4 12.6 12.4 12.6 13.3 34.3 34.3 34.3 12.0 27.0 17.0 17.0 14.6 8.9 12.1 12.1 16.2 17.0 17.0 17.0 17.0 17.0 17.0 17.0 17.0	22 10 45 61t 45 61t 24 17 3 51 27 17 7 7 4 4 1 0 0 0 51 38 8 62 AVG 9.7 4.4 0.0 0 17.0 8.5	0 0 22 17 17 0 0 2 2 0 0 0 0 0 0 0 0 0 0 0 0 0 0 0
Completi Had Intel Had Int	TO Rule 1 1 1 1 1 1 1 1 1 1 0 0 1 39 12 12 139 12 14 15 16 16 16 16 16 16 16 16 16 16 16 16 16	1 2 76 11: Pa R R R R R R R R R R R R R R R R R R	89/37, 30.0 64/55/36/6/36/6/36/6/36/6/36/6/36/6/36/6	186 6.5 163 199 121 122 122 5 5 4 0 0 6 15/26	77/38.1 77/38.1 77/38.1 77/38.1 33.8 33.8 42/21 34 13 4 4 7 77/34 7 77/34 7 77/34 7 77/34 7 10 32 9 293 5 7P 0 82 0 12 0 12 0 12 0 12 0 12 0 12 0 12 0 1	Hansen Pickering Patriots Opponents INTERCEPI Marion Lippett Clayborn Bowman E. Williams E. Williams R. James R. McSwain Sheggy Holimes Peterson Patriots Opponents PUNTING Camarillo Herline Patriots Opponents PUNT RETU Fryar Lime Marion Starring Patriots Patriots Opponents	236 273 770NS NO 3 3 3 2 2 2 2 2 1 1 1 1 1 1 1 1 1 1 1 1	2029993438 703 103 103 103 103 103 103 103 103 103 1	22.0 10.0 12.4 12.6 12.4 12.6 13.3 34.3 34.3 34.3 12.0 27.0 17.0 17.0 14.6 8.9 12.1 12.1 16.2 17.0 17.0 17.0 17.0 17.0 17.0 17.0 17.0	22 10 45 61t 45 61t 24 17 3 51 27 17 7 7 4 4 1 0 0 0 51 38 8 62 AVG 9.7 4.4 0.0 0 17.0 8.5	0 0 22 17 17 0 0 2 2 0 0 0 0 0 0 0 0 0 0 0 0 0 0 0
Completi Had Inlet Had Inl	TO Rule 1 1 1 1 1 1 1 1 1 1 0 0 1 39 12 12 139 12 14 15 16 16 16 16 16 16 16 16 16 16 16 16 16	1 2 76 11: Pa R R R R R R R R R R R R R R R R R R	89/37, 30, 30, 36, 4/55 (36, 36, 4/55), 36/13 (37, 37, 17, 17, 17, 17, 17, 17, 17, 17, 17, 1	186 6.5 163 199 121 122 122 5 5 4 0 0 6 15/26	77/38.1 77/38.1 77/38.1 77/38.1 33.8 33.8 42/21 34 13 4 4 7 77/34 7 77/34 7 77/34 7 77/34 7 10 32 9 293 5 7P 0 82 0 12 0 12 0 12 0 12 0 12 0 12 0 12 0 1	Hansen Pickering Patriots Opponents INTERCEPI Marion Lippett Clayborn Bowman E. Williams E. Williams R. James R. McSwain Sheggy Holimes Peterson Patriots Opponents PUNTING Camarillo Herline Patriots Opponents PUNT RETU Fryar Lime Marion Starring Patriots Patriots Opponents	236 273 770NS NO 3 3 3 2 2 2 2 2 1 1 1 1 1 1 1 1 1 1 1 1	222 100 2929 3438 YDS 53 103 24 17 7 7 7 7 7 7 7 7	22.0 10.0 10.0 10.0 10.0 10.0 10.0 10.0	22 10 45 61t 45 61t 24 17 3 51 27 17 7 7 4 4 1 0 0 0 51 38 8 62 AVG 9.7 4.4 0.0 0 17.0 8.5	0 0 22 17 17 0 0 2 2 0 0 0 0 0 0 0 0 0 0 0 0 0 0 0

JIADIOIII. JO	,,,,,,,,,,,,,,,,,,,,,,,,,,,,,,,,,,,,,,,	711 2	יוערוו	,,,,	
KICK RETURNS	NO	YDS	AVG	LG	TI
Starring	23	445	19.3	43	0
Fryar	6	119	19.8	31	0
Davis	5	134	26.8	43	0
Dupard	4	61	15.3	21	0
Perryman	3	43	14.3	16	0
LeBlanc	2	31	15.5	24	0
C. McSwain	2	32	16.0	24	0
Alexander	1	4	4.0	4	0
Collins	1	18	18.0	18	0
Hansen	1	14	14.0	14	0
Patriots	48	901	18.8	43	0
Opponents	63	1130	17.9	60	0

SACKS: Tippett 12.5, Veris 7.0, B. Williams 5.0, T. Williams 4.5, Rembert 2.0, Reynolds 2.0, Sims 1.5, Blackmon 1.0, Hodge 1.0, Lippett, 1.0, Mangiero 1.0, McCabe 1.0, McGrew 1.0, Wichard 1.0, Wilburn 1.0, Bowman, 0.5. Team, 43.0, Opponents, 33.0.

FIELD GOALS	1-19	20-29	30-39	40-49	50+
Franklin	0/0	5/5	6/11	3/7	1/3
Schubert	0/0	1/1	0/0	0/1	0/0
Patriots	0/0	6/6	6/11	3/8	1/3
Opponents	2/2	7/7	6/9	3/8	0/1

Franklin: (39N,47N) (48N,32G) () () (52N) (38G,31G,49G) (50G,27G,25G, 29G) (50N,46G) (35N,41G) (37N,34G,37N) (43N,21G,31N,46N) (38G,27G) () () (31G).

Schubert: () () (23G,40N).

OPPONENTS: () (226,34G) (286,216,37N) () (48N,34N) (486,386,246) (316,316,396,41N) (196,41N) (20G) (46N) (19G,44N,39N,38G) (52N,24G) (24G,42G) () (47G).

STARTERS:

OFFENSE: WR Stanley Morgan (9), Cedric Jones (3), OFFERS. WE Statilety mought 19; Ceutin Joines 39; Wayne Coffer 31; IL Danny Willar (7), Steve Moore (4), George Colton (3), Art Plunkett (1); LG Sean Farrell (15), Paul Fairchild (1); C Guy Morriss (7), Treory Matich (4), Pete Brock (3), P. Fairchild (1); RG Ron Wooten (13), Eric Stokes (1), Darren Twombly (1); RT Bruce Armstrong (12), Greg Robinson (3); TE Lin Dawson (11), Todd Frain (2), Willie Scott (1); WR Irving Fryar (11), Larry Linne (3), C. Jones (1); QB Steve Grogan (6), Tony Eason (3), Tom Ramsey (3), Bob Bleier (2), Doug Flutie (1); RB Tony Collins (11) Reggie Dupard (2), Matt LeBlanc (2); FB Mosi Tatupu (9), Bruce Hansen (2), R. Dupard (1), Chuck McSwain (1), Bob Perryman (1). 3rd WR I. Fryar (1), Stephen Starring (1).

DEFENSE: LE Kenneth Sims (8), Brent Williams (4), Benton Reed (3); NT Toby Williams (12), John Guzik (2), Tom Porell (1); RE Garin Veris (12), Steve Wilburn (3); LOLB Andre Tippett (13), Mel Black (2); LILB Steve Nelson (11), Jerry McCabe (3), Johnny Rembert (1); RILB Lawrence Jerry MrcLabe (3), Johnny Mehilder (1), Rt. B. Lawberg, McGrew (12), Greg Moore (3), Ed Reynolds (1); ROLB Ed Williams (7), Don Blackmon (4), Rogers Alexander (2), L. McGrew (1), Randy Sealby (1); LGB Ronnie Lippett (12), Joe Peterson (3); RCB Raymond Clayborn (9), Ernest Gibson (5), Fred Marion (1); SS, Jim Bowman (3), Roland James (4), Ron Shegog (3); FS F. Marion (11), Darryl Holmer (3), D. Clayborn (1) Holmes (3), R. Clayborn (1).

1987 Coaching Staff: Dean Brittenham, Strength/Conditioning, Jim Carr, Defensive Backfield, Bobby Grier, Offensive Backfield, Ray Hamilton, Asst. Defensive Line, Rod Humenuik, Asst. Head Coach/Offensive Line, Harold Jackson, Receivers, Eddie Khayat, Defensive Line, John Polonchek, QBs/Special Asst. to Head Coach, Rod Rust, Defensive Coordinator, Dante Scarnecchia, Special Teams/TE's, Don Shinnick, Linebackers, Les Steckel, Quarterbacks/Receivers.

Pro Bowl (2): WR Stanley Morgan (4), LB Andre Tippett (4).

PASSING	ATT	СМР	YARDS	CMP%	YDS/ATT	TD	TD%	INT	INT%	LG	SK/YDS	RATING
Grogan	161	93	1183	57.8	7.34	10	6.2	9	5.6	40	7/55	78.2
Ramsey	134	71	898	53.0	6.70	6	4.5	6	4.5	40	14/90	70.4
Eason	79	42	453	53.2	5.73	3	3.8	2	2.5	45	8/70	72.4
Bleier	39	14	181	35.9	4.64	1	2.6	1	2.6	35	3/28	49.2
Flutie	25	15	199	60.0	7.96	1	4.0	0	0.0	30	0/0	98.6
Jones	1	0	0	0.0	0.0	0	0.0	0	0.0	0	0/0	39.6
Tatupu	1	1	15	100.0	15.0	1	100.0	0	0.0	15t	0/0	158.3
Patriots	440	236	2929	53.6	6.65	22	5.0	18	4.1	45	33/246	74.1
Opponents	520	273	3438	52.5	6.61	17	3.3	21	4.0	61t	43/339	67.5

1988 FINAL STATISTICS (9-7)

HEAD COACH: RAYMOND BER E STADIUM: SULLIVAN STADIUM

Patriot Oppone				77 57	102			NS NO
SCORE				2 3 87 50		<i>OT TOTAL</i> 3 250	Opponents	86 36
Retu	irns			2		0	Feagles Patriots	91 34 91 34
Pass				12		13	PUNTING	NO Y
Rush				17		20	**	
TOUCH		S		31		33	Opponents	2
		LLS LOS	Γ	19/10		29/15	Patriots	20
PENALT	IES/Y	ARDS		87/66	5	108/858		
NET PU	NTING	AVG.		34.1		35.5	Lippett	
PUNTS/				91/38	.3	86/42.2	McGrew	
Had	Interc	epted		28		20	Jordan	
Com	pletio	1 Pct.		51.2		53.7	Rembert	
Att./	Compl	etions		389/19	99	436/234	McSwain	
Gros	s Yard	s Passing	1	2333		2801	R. James	
Sack	ed/Yar	ds Lost		23/160)	29/219	Marion	
Avg.	per Ga	ame		135.8		161.4	Clayborn	
NET YA	RDS P	ASSING		2173		2582	INTERCEPTIO	ONS N
	per G			132.5		131.2		
	per Ri			3.6		4.2	Opponents	23
		ing Plays		588		496	Patriots	199
		USHING		2120		2099	Farrell	
	per Pl		3	4.3		4.9	Johnson	
		sive Play	c	1000		961	Scott	
	per Ga			268.3		292.6	Martin	
TOTAL I				04.2 4293		4681	Tatupu	
		vn: Mo/A vn: Fff.	ιι.	64.2		50.0	Dawson	
	d Down	1: ETT. vn: Md/A	+	36.1 9/14		29.1 9/18	Francis	1
		n: Md/Att		79/219	,	58/199	Stephens	1
	enalty	. Md/A+		26	,	15	C. James	1
	assing			112		138	Perryman	1
	ushing			126		119	Jones	2
TOTAL F				264		272	Morgan	3
TEAM S				PATS		OPP	Fryar	3:
*****		T100				200	Dupard	3
*At Milv	vaukee	, Wisc.					RECEIVING	N
12/17	L	10-21	at	Denver		70,910	Фринина	
12/11	W	10-7		Tampa	Bay OT	39,889	Opponents	490
12/04	W	13-7		Seattle		59,068	Patriots	588
11/27	L	21-24	at	Indiana	polis	58,157	Morgan	
11/20	W	6-3	at	Miami	-	53,526	Ramsey Feagles	
11/13	W	14-13	at	N.Y. Jet	s	48,358	Grogan	
11/06	w	21-10		Miami	,	60,840	Fryar	
10/23	W	30-7	ut	Chicago		60,821	C. James	
10/10	Ľ	20-23	at	Buffalo		76,824		
			ďĺ					
			-1					2
			at					5
								3
	_		at	Minnes			Perryman	14
9/04							Stephens	29
9/04 9/11 9/18 9/25 10/02 10/09 10/16	W/L W L L W L	28-3 6-36 14-16 6-31 21-17 3-45 27-21	at at at	Opp. N.Y. Jet Minnes Buffalo Housto Indiana Green E Cincinn	ota n ipolis Bay*	44,027 55,545 55,945 38,646 58,050 51,932 59,969		1

		70	•••	31	102 0		204
TD	Ru	Pa	Rt	PAT	FG	s	ΤP
6	6	0	0			0	36
0	0	0	0	14/15	7/11	0	35
5	0	5	0			0	30
5	4	0	1			0	30
0	0	0	0	11/16	6/13	0	29
4	0	4	0			0	24
2	0	2	0			0	12
2	2	0	0			0	12
2	2	0	0			0	12
1	1	0	0			0	6
1	1	0	0			0	6
1	1	0	0			0	6
1	0	1	0			0	6
1	0	0	1			0	6
31	17	12	2	25/31	13/24	0	250
33	20	13	0	33/33	17/26	1	284
	6 0 5 5 0 4 2 2 2 1 1 1 1 1 3	TD Ru 6 6 6 0 0 0 5 0 5 4 0 0 0 2 0 2 2 2 2 1 1 1 1 1 1 1 0 1 0 31 17	TD Ru Pa 6 6 0 5 0 5 5 4 0 0 0 0 0 0 0 0 2 2 2 2 0 2 2 2 0 1 1 1 0 1 1 0 1 0 1 1 0 0 31 17 12	6 6 0 0 0 0 0 0 5 5 0 5 0 5 0 5 0 0 0 0	TID Ru Pa Rt PAT 6 6 6 0 0 0 0 0 0 14/15 5 0 5 0 5 0 5 0 0 14/15 0 0 0 0 0 0 11/16 4 0 0 4 0 0 4 0 0 4 0 0 4 0 0 4 0 0 4 0 0 4 0 0 4 0 0 0 0 0 1 1 1 0 0 0 0	TO Ru Pa Rt PAT F6 6 6 0 0 0 0 0 0 14/15 7/11 5 0 5 0 1 0 0 0 0 11/16 6/13 4 0 0 1 2 0 2 0 2 2 0 0 0 1 1 1 0 0 0 0	TD Ru Pa Rt PAT FG S 6 6 0 0 0 0 0 0 14/15 7/11 0 0 5 0 5 0 0 0 11/16 6/13 0 0 0 0 0 0 0 0 0 0 0 0 0 0 0 0 0 0 0

• TIED SE	COND	IN A	FC EA	ST •	HO
RUSHING	NO	YDS	AVG	LG	TD
Stephens	297	1168	3.9	52	4
Perryman	146	448	3.1	16	6
Flutie	38	179	4.7	16	1
Dupard	52	151	2.9	15	2
Tatupu	22	75	3.4	22	2
Allen	7	40	5.7	12	0
Eason	5	18	3.6	10	0
C. James	4	15	3.8	8t	1
Fryar	6	12	2.0	6	0
Grogan	6	12	2.0	6	1
Ramsey	3	8	2.7	9	0
Feagles	1	0	0.0	0	0
Morgan	_ 1	-6	-6.0	-6	0
Patriots	588	2120	3.6	52	17
Opponents .	496	2099	4.2	36	20
RECEIVING	NO	YDS	AVG	LG	TL
Dupard	34	232	6.8	15	0
Fryar	33	490	14.8	80t	5
Morgan	31	502	16.2	32	4
Jones	22	313	14.2	41t	1
Perryman	17	134	7.9	18	0
C. James	14	171	12.2	32	0
Stephens	14	98	7.0	17	0
Francis	11 8	161 106	14.6 13.3	51 38	0
Dawson	8	58	7.3	38 17	0
Tatupu Martin	4	50 51	12.8	21	0
Scott	1	8	8.0	8	0
Johnson	1	5	5.0	5	0
Farrell	1	4	4.0	4	0
Patriots	199	2333	11.7	80t	12
Opponents	234	2801	12.0	51t	13
INTERCEPTION	IS NO	YDS	AVG	LG	TL
Clayborn	4	65	16.3	31	0
Marion	4	47	11.8	22	0
R. James	4	30	7.5	22	0
McSwain	2	51	25.5	42	0
Rembert	2	10	5.0	6	0
Jordan	1	31	31.0	31	0
McGrew	1	6	6.0	6	0
Lippett	1	4	4.0	4	0
Bowman	1	0	0.0	0	0
Patriots	20	244	12.2	42	0

PUNTING	NO	YDS	AVG	TB	IN20	LG	BLK
Feagles	91	3482	38.3	8	24	74	0
Patriots	91	3482	38.3	8	24	74	0
Opponents	86	3633	42.2	9	19	70	0

PUNT RETURNS	NO	FC	YDS	AVG	LG	TD
Fryar	38	8	398	10.5	30	0
Bowman	0	1	0	0.0	0	0
Patriots	38	9	398	10.5	30	0
Opponents	37	17	217	5.9	19	0

SACKS: B.Williams 8.0, Tippett 7.0, Jordan 3.0, Rembert 3.0, Goad 2.0, McGrew 2.0, Veris 2.0, Hodge 1.0, Team 1.0. Patriots 29.0, Opponents 23.0.

NO	YDS	AVG	LG	TD
31	735	23.7	95t	1
18	391	21.7	30	0
6	106	17.7	24	0
1	3	3.0	3	0
1	13	13.0	13	0
57	1248	21.9	95t	1
45	888	19.7	51	0
	31 18 6 1 1 57	31 735 18 391 6 106 1 3 1 13 57 1248	31 735 23.7 18 391 21.7 6 106 17.7 1 3 3.0 1 13 13.0 57 1248 21.9	31 735 23.7 95t 18 391 21.7 30 6 106 17.7 24 1 3 3.0 3 1 13 13.0 13 57 1248 21.9 95t

FIELD GOALS	1-19	20-29	30-39	40-49	50+
Staurovsky	0/0	3/4	4/5	0/2	0/0
Garcia	0/0	2/3	1/3	2/5	1/2
Patriots	0/0	5/7	5/8	2/7	1/2
Opponents	0/0	6/7	5/5	5/11	1/3

Garcia: (47WL,39G,24G,47G) (50G,23G) () () (31WL) (43G,42WL) (43WR) (25WL, 52WL,39B).

Staurovsky: (35G) () () (22G.34G) (43WL.27WL) (34G,22G) (36S,27G) (32G,40WL).

OPPONENTS: (29G) (39G,24G) (38G,44G,41G) (46WL,46WR,49G) (20G) (25G,43WL) () (30G,35G,33G) () (51G) (47G.48G) (27G.54WL.50WR.23WL) (28G) (47WR. 41WR) (40S) ().

STARTERS:

OFFENSE: WR Stanley Morgan (14), Cedric Jones (1); LT Danny Villa (14), Trevor Matich (2); LG Sean Farrell (15), Paul Fairchild (1); C Mike Baab (12), T. Matich (4); RG Ron Wooten (15), P. Fairchild (1); RT Bruce Armstrong (16); TE Russ Francis (8), Lin Dawson (6), Steve Johnson (1), Willie Scott (1): WR Irving Frvar (14), C. Jones (1): QB Doug Flutie (9), Steve Grogan (4), Tony Eason (2), Tom Ramsey (1); RB John Stephens (14), Reggie Dupard (2); FB Robert Perryman (16); 2nd TE Steve Johnson (2).

DEFENSE: LE Brent Williams (14), Milford Hodge (1), Kenneth Sims (1); NT Tim Goad (14), B. Williams (2); RE Garin Veris (9), M. Hodge (6), Edmund Nelson (1); LOLB Andre Tippett (11), Tim Jordan (5): LILB Ed Revnolds (14), Vincent Brown (2); RILB Johnny Rembert (15), V. Brown (1); ROLB Lawrence McGrew (15), Tim Jordan (1); LCB Ronnie Lippett (15), Rod McSwain (1); Raymond Clayborn (16); SS Roland James (15), Jim Bowman (1); FS Fred Marion (16).

1988 Coaching Staff: Don Blackmon, Staff Assistant, Jim Carr, Defensive Backfield, Bobby Grier, Offensive Backfield, Ray Hamilton, Asst. Defensive Line, Rod Humenuik, Asst. Head Coach/Offensive Line, Harold Jackson, Receivers, Eddie Khayat, Defensive Line, Guy Morriss, Asst. Offensive Line, John Polonchek, QBs/ Special Asst. to Head Coach, Dante Scarnecchia, Special . Teams/TE's, Don Shinnick, Linebackers, Jerry Simmons,, Strength/Conditioning, Les Steckel, Quarterbacks/

Pro Bowl (3): RB John Stephens (1), LB Andre Tippett (5), LB Johnny Rembert (1).

opponents oo		,,,,,,,,,,,,,,,,,,,,,,,,,,,,,,,,,,,,,,,										
PASSING	ATT	СМР	YARDS	СМР%	YDS/ATT	TD	TD%	INT	INT%	LG	SK/YDS	RATING
Flutie	179	92	1150	51.4	6.42	8	4.5	10	5.6	80t	11/65	63.3
Grogan	140	67	834	47.9	5.95	4	2.9	13	9.3	41t	8/77	37.6
Eason	43	28	249	65.1	5.79	0	0.0	2	4.7	26	2/12	61.1
Ramsey	27	12	100	44.4	3.70	0	0.0	3	11.1	23	2/6	15.0
Patriots	389	199	2333	51.2	5.99	12	3.1	28	7.2	80t	23/160	50.0
Opponents	436	234	2801	53.7	6.42	13	2.9	20	4.6	51t	29/219	64.4

1989 FINAL STATISTICS (5-11)

NE STADIUM: SULLIVAN STADIUM

		HEAD	CO	ACH: RAYN	IOND	BERRY • FOU	IRTH II	I AFC	EAST	• H(OM
Date	W/L	Score		Opp.	Att.	. RUSHING	NO	YDS	AVG	LG	1
9/10	W	27-24	at	N.Y. Jets	64,541	1 Stephens	244	833	3.4	35t	
9/17	L	10-24		Miami	57,043	3 Perryman	150	562	3.7	18	
9/24	L	3-24		Seattle	48,025	5 Flutie	16	87	5.4	22	
10/01	L	10-31	at	Buffalo	78,921		25	63	2.5	10	
10/08	W	23-13		Houston	59,828		11	51	4.6	18	
10/15	L	15-16	at	Atlanta	39,697		7	42	6.0	11	
10/22	L	20-37	at	San Francisco	70,000) Tatupu	11	38	3.5	20	
10/29	W	23-20	at	Indianapolis OT	59,356		3	20	6.7	15t	
11/05	L	26-27		N.Y. Jets	53,366		2	20	10.0	13	
11/12	L	24-28		New Orleans	47,680		9	19	2.1	7	
11/19	W	33-24		Buffalo	49,663		2	15	7.5	11	
11/26	L	21-24	at	L.A. Raiders	38,747		1	3	3.0	3	
12/03	W	22-16		Indianapolis	32,234		2	-2	-1.0	0	
12/10	L	10-31	at	Miami	55,913		2	-2	-1.0	0	
12/17	L	10-28	at	Pittsburgh	26,594		485	1749 1978	3.6 4.0	35t 58t	1
12/24	L	20-24		L.A. Rams	37,940	Opponents	490	13/0	4.0	201	'
TEAM S	TATIS	TICS		PATS	OPP		NO	YDS	AVG	LG	1
TOTAL F	FIRST	DOWNS		335	297	7 Sievers	54	615	11.4	46	
By R	ushing			114	110	Dykes	49	795	16.2	42	
By P	assing			87	176	6 C. Jones	48	670	14.0	65t	
By P	enalty			34	11	1 Fryar	29	537	18.5	52	
Third	d Down	n: Md/Att.		92/240	72/199	Perryman	29	195	6.7	16	
Third	d Down	n: Eff.		38.3	36.2	2 Morgan	28 21	486	17.4	55t 37	
Four	th Dov	vn: Md/At	tt.	10/29	5/12	2 Stephens	13	207 229	9.9 17.6	37	
		vn: Eff.		34.5	41.7		12	101	8.4	17	
TOTAL I	NET YA	RDS		5456	5644	Totunu	10	54	5.4	11	
	per Ga			341.0	352.8	Dunard	6	70	11.7	45	
		sive Play	S	1129	975	Cook	3	13	4.3	5	
	per Pl			4.8	5.8	Datriota		3972	13.2	65t	1
		USHING		1749	1978	Onnononte		3905	15.1	74t	2
		ing Plays		485	495		200	3303	10.1	7-10	_
	per Ri			3.6	4.0		NS NO	YDS	AVG	LG	1
	per G			109.3	123.6	b Hurst	5	31	6.2	16t	
NET YA				3707	3666		2	50	25.0	28	
	per G			231.7	229.1		2	19	9.5	18	
		ds Lost		34/265	31/239		1	18	18.0	18	
		s Passing		3972	3905		1	4	4.0	4	
	Compl			610/302	449/259		1	1	1.0	1	
	pletio			49.5	57.7		1	0	0.0	0	
	Interc			27	16		1	0	0.0	0	
PUNTS/				64/37.4	81/42.1	DIUWII	1	-1	-1.0	-1	
NET PU				31.3 63/509	35.2 111/954	a Wicolew	1	-4	-4	-4	
PENALT		AKDS LLS LOST		26/12	22/12	ratifots	16	118	19.7	28	
TOUCH				30	48		27	338	12.5	55	
Rush		-		12	19		NO YDS	AVG A	IET TB	INO	ıc
Pass				17	27		53 2392		1.3 2		64
Retu				1	2		64 2392				54 54
				-	_	1 441013	7 2332	J. 4 J	2		

SCORE BY P Patriots Opponents	ERIO	DS	1 47 82	2 66 144	<i>3</i> 71 58	4 110 107	01 3 0		77AL 297 391
SCORING	TD	Ru	ı Pa	Rt	PAT	FG		s	ΤP
Davis	0	0	0	0	13/16	16/2	23	0	61
Staurovsky	0	0	0	0	14/14	14/	17	0	56
Stephens	7	7	0	0				0	42
C. Jones	6	0	6	0				0	36
Dykes	5	0	5	0				0	30
Fryar	3	0	3	0				0	18
Morgan	3	0	3	0				0	18
Perryman	2	2	0	0				0	12
Allen	1	1	0	0				0	6
Dupard	1	1	0	0				0	6
Equ	1	1	0	0				0	6
Hurst	1	0	0	1				0	6
Patriots	30	12	17	12	27/30	30/4	0	0	297
Opponents	48	19	27	2 4	16/48	19/2	6	0	391

NU	ĭυS	AVG	LG	ıυ
244	833	3.4	35t	7
150	562	3.7	18	2
16	87	5.4	22	0
25	63	2.5	10	1
11	51	4.6	18	1
7	42	6.0	11	0
11	38	3.5	20	0
3	20	6.7	15t	1
	20	10.0	13	0
	19	2.1	7	0
	15	7.5	11	0
1	3	3.0	3	0
2	-2	-1.0	Ō	0
2	-2	-1.0	Ō	0
485	1749	3.6	35t	12
495	1978	4.0	58t	19
NO	YDS	ΔVG	IG	TD
				0
				5
				6
				3
			16	0
	155			
28	486	17 A	55t	
28 21	486 207	17.4	55t 37	3
21	207	9.9	37	3
21 13	207 229	9.9 17.6	37 37	3 0 0
21 13 12	207 229 101	9.9 17.6 8.4	37 37 17	3 0 0 0
21 13 12 10	207 229 101 54	9.9 17.6 8.4 5.4	37 37 17 11	3 0 0 0
21 13 12 10 6	207 229 101 54 70	9.9 17.6 8.4 5.4 11.7	37 37 17 11 45	3 0 0 0 0
21 13 12 10	207 229 101 54	9.9 17.6 8.4 5.4	37 37 17 11	3 0 0 0
	150 16 25 11 7 11 3 2 9 2 1 2 2 485	150 562 16 87 25 63 11 51 7 42 11 33 2 02 2 20 9 19 9 19 2 15 1 3 2 -2 2 2 2 2 2 2 485 1749 495 1978 48 679 48 679 48 679 579	150 562 3.7 16 87 5.7 16 87 2.5 11 51 4.6 7 42 6.0 11 38 3.5 3 20 67, 2 20 10,0 9 19 21 2 15 7.5 1 3 3.0 2 -2 -1,0 485 1749 3.6 495 1978 4.0 NO YDS AVG 48 670 14.0 29 537 18.5	150 562 3.7 18 16 87 5.4 22 25 63 2.5 10 11 51 4.6 18 7 42 6.0 11 11 38 3.5 20 3 20 6.7 15t 2 20 10.0 13 9 19 21 7 2 15 3.0 13 9 19 21 7 2 15 3.0 13 2 -2 -1.0 0 2 -2 -1.0 0 485 1749 3.6 35t 495 1978 4.0 58t NO YDS AVG L6 49 795 16.2 42 48 670 14.0 65t 29 537 18.5 52

DUNTING	HO MDC	41/0	TO		
Opponents	27	338	12.5	55	2
Patriots	16	118	19.7	28	1
McGrew	1	-4	-4	-4	0
Brown	1	-1	-1.0	-1	0
Rembert	1	0	0.0	0	0
Clayborn	1	0	0.0	0	0
Coleman	1	1	1.0	1	0
Feggins	1	4	4.0	4	0
McSwain	1	18	18.0	18	0
Marion	2	19	9.5	18	0
James	2	50	25.0	28	0
HILLIST	J	JI	0.2	101	

PUNTING	NO	YDS	AVG	NET	TB	IN20	LG	BLK
Feagles	63	2392	38.0	31.3	2	13	64	1
Patriots	64	2392	37.4	31.3	2	13	64	1
Opponents	81	3413	42.1	35.2	9	15	76	0

PUNT RETURNS	NO	FC	YDS	AVG	LG	TD
Martin	19	2	164	8.6	28	0
Tucker	13	1	102	7.8	25	0
Fryar	12	1	107	8.9	20	0
Hurst	1	0	6	6.0	6	0
Taylor	0	2	0	0.0	0	0
Patriots	45	6	379	8.4	28	0
Opponents .	38	6	346	9.1	17	0

KICK RETURNS	NO	YDS	AVG	LG	TD
Martin	24	584	24.3	38	0
Tucker	13	270	20.8	37	0
Rice	11	242	22.0	46	0
Allen	6	124	20.7	29	0
Taylor	3	52	17.3	22	0
Wonsley	3	69	23.0	40	0
Egu	2	26	13.0	22	0
Hodge	2	19	9.5	11	0
Timpson	2	13	6.5	13	0
Fryar	1	47	47.0	47	0
Rehder	1	14	14.0	14	0
Tatupu	1	2	2.0	2	0
Patriots	69	1462	21.2	47	0
Opponents	61	1199	19.7	60	0

SACKS: B. Williams 8.0. Jeter 7.0. McGrew 4.5. Brown 4.0, Sims 3.0, Rembert 2.5, Goad 1.0, Team 1.0. Patriots 31.0, Opponents 34.0.

FIELD GOALS	1-19	20-29	30-39	40-49	50+
Davis	0/0	3/3	6/9	5/9	2/2
Staurovsky	0/0	4/4	5/7	4/5	1/1
Patriots	0/0	7/7	11/16	9/14	3/3
Opponents	3/3	6/7	8/10	2/4	0/2

Davis: () (40WR,28G) (35G) (35G,37WL) (30G, 45S,34G,43G) (52G,32G,32G) (49G,21G) (47G, 38WR,48G,46WR,51G) (47G,43WR,26G,39S).

Staurovsky: (446) (346,246,346,386) () (40WR,446,376,345,246,506,236) (366) (206,37NG) (44G,48G).

OPPONENTS: (40G) (31G) (23G) (36G) (46G,22G) (30G,30G,40W,22G) (33B,23G,45B) (32G,39G) (18G,23G) () (24WR, 31G) (45WL, 32G) (18) (23) () (19G, 50S, 50WL).

OFFENSE: WR Stanley Morgan (10), Hart Lee Dykes (6); LT Danny Villa (13), David Viaene (3); LG Sean Farrell (15), D. Villa (1); C Mike Baab (16); RG Paul Fairchild (15), D. D. Villa (1); C mice baday [10], no roun rainthing [10], Villa (1); RT Bruce Armstrong (16); TE Lin Dawson (13), Eric Sievers (3); WR Cedric Jones (11), Irving Fryar (4), Sammy Martin (1); QB Steve Grogan (6), Tony Eason (3), Marc Wilson (3), Doug Flutie (3); RB John Stephens (12), Reggie Dupard (2); FB Robert Perryman (14); 3rd WR I. Fryar (1), C. Jones (1); 2nd TE E. Sievers (2).

DEFENSE: LE Ken Sims (15), Milford Hodge (1); NT Tim Goad (16); RE Brent Williams (16); LOLB Johnny Rembert (8), Jim Jordan (4) Vincent Brown (2), Bruce Scholtz (2); LILB Ed Reynolds (16) RILB V. Brown (8), J. Rembert (8); ROLB Lawrence McGrew (16); LCB Maurice Hurst (14), Rod McSwain (2); RCB Raymond Clayborn (14), R. McSwain (2); SS Roland James (14), Jim Bowman (2); FS Fred Marion (16).

1989 Coaching Staff: Don Blackmon, Linebackers, Jim Carr, Defensive Backfield, Bobby Grier, Offensive Backfield, Ray Hamilton, Asst. Defensive Line, Harold Jackson, Receivers, Eddie Khayat, Defensive Line, Guy Morriss, Asst. Offensive Line, John Polonchek, QBs/Special Asst. to Head Coach, Keith Rowan, Special Teams, Don Shinnick, Linebackers, Jerry Simmons, Strength/ Conditioning, Richard Wood, Receivers.

Pro Bowl (1): LB Johnny Rembert (2).

PASSING	ATT	CMP	YARDS	CMP%	YDS/ATT	TD	TD%	INT	INT%	LG	SK/YDS	RATING
Grogan	261	133	1697	51.0	6.50	9	3.4	14	5.4	55t	8/64	60.8
Wilson	150	75	1006	50.0	6.71	3	2.0	5	3.3	65t	10/71	64.5
Eason	105	57	761	54.3	7.25	3	2.9	4	3.8	45	10/78	71.2
Flutie	91	36	493	39.6	5.42	2	2.2	4	4.4	36	6/52	46.6
Feagles	2	0	0	0.0	0.0	0	0.0	0	0.0	0	0/0	39.6
Tatupu	1	1	15	100.0	15.00	0	0.0	0	0.0	15	0/0	147.9
Patriots	610	302	3972	49.5	6.51	17	2.8	27	4.4	65t	34/265	61.3
Opponents	449	259	3905	57.7	8.70	27	6.0	16	3.6	74t	31/239	91.6

1990 FINAL STATISTICS (1-15)

HEAD COACH: ROD RUST • FIFTH IN AFC EAST • HOME STADIUM: FOXBORO STADIUM

				111	Ų	CU	ACH:	KUU	KU2	1 . LILIH	IN I	AFC	EAS	и . и	UMI	: 31	ADIU	M: LOYROR	(0.21	ADIU	IVI		
Date		Sco)pp.		Att	•	RUSHING		NO	YDS				TD	SACKS: Willian					
9/09	L	24-				Miami		45,30		Stephens Allen		212 63	808 237	3.8	26		2	ton, 3.0, Agnev					
9/16	W	16-1		at		ndiana		49,25		Adams		28	111				0	Veris 2.0, Willia					
9/23	L	7-41		at		Cincinr		56,47		Perryman		32	97		13		1	olds 1.0, Ganno	on 0.5.	Patriots	33.0, 0	ponent	s 58.0.
9/30	L	13-3				1.Y. Je		36,72		Hodson		12	79		23		Ö						
10/07	L	20-	33			eattle		39,73)	Tatupu		16	56		15		Ŏ	FIELD GOALS			30-39		
10/14						SYE We	ek			Overton		5	8		6		0	Staurovsky	1/1	3/3	3/3	8/11	1/4
10/18	L	10-1		at		Miami		62,63		Wilson		5 2	7		. 6		0	Patriots	1/1	3/3	3/3	8/11	1/4
10/28	L	10-2				Buffalo		51,95		Morris			4		3		0	Opponents	4/4	6/6	9/10	6/7	2/4
11/04	L	20-		at			elphia	65,51		Gannon		1	(0		0						
11/11	L	10-1				ndiana		28,92		Hansen Frvar		1	-4		-1		0	Staurovsky: (A2G 579	(/au	1 306 27	C 256)	() [//66
11/18	L	0-14		at		Buffalo		74,72		Grogan		4		-2.u	- (0	40G) (53G,48G					
11/25	L	14-3		at		hoeni		30,11		Patriots		383	1398		29		4					,49NU,4	46) (296)
12/02	L	7-37				(ansas		26,28		Opponents		565	2676		80		29	()()()(49G)(4	126) (50	WL) (19	5,42WL).		
12/09	L	3-2		at		ittsbu		48,35															
12/15	L	10-2				Vashir		22,28		RECEIVING		NO	YDS		LG		TD	OPPONENTS:	(316, 37)	G) ()	(46G,23	G) (24G	,18G,46G)
12/23	L	7-42		at		1.Y. Je		30,25		Fryar		54	856	15.9	56		4	(31G,19G,55WR	(47G)	(356,3)	5G) (270	6,34G) (54G,38G)
12/30	L	10-1	13		N	I.Y. Gi	ants	60,41)	Cook		51	455	8.9	35		5		NG,29G			2G,45G)	(42G)
TF444		7100	_	_		_			_	Dykes		34	549	16.1	35	t	2	(196,386,266)				20, 100,	(120)
TEAM S							475	0P		Stephens		28	196	7.0	43		1	(130,300,200)	(/ (110,	T111L,2	10).		
TOTAL			NS			2	39	30		McMurtry		22	240 301	10.9 14.3	26		0						
	ushin						65	15		Jones Adams		21 16	146	9.1	26 28		0	STARTERS:					
	assing						156	13		Perryman		15	88	5.9	15		0	OFFENSE: WR					
	enalty		/A · ·			00"	18	0.4/40		Sievers		8	77	9.6	25		0	Armstrong (16)	; LG CI	ıris Gaı	mbol (14), David	Douglas
	d Dow					86/2		84/19		Mowatt		6	67	11.2	16		Ö	(2); C Danny Vi	illia (8),	Gene C	hilton (3), D. Do	uglas (3).
	d Dow					_	7.9	43.	-	Allen		6	48	8.0	19		0	Paul Fairchild					
	rth Do			t.			/12	7/1:		Timpson		5	91	18.2	42		0	(8), David Viae					
	rth Do						6.7	53.		Martin		4	65	16.3	19		1						
POSSES						28		31:3		0verton		2	19	9.5	15		0	Marv Cook (16)					
TOTAL							63	569		Tatupu		2	10	5.0	- 6		0	(5), C. Jones (1					
	per G						0.2	356.		Patriots			3208	11.7	56 86		14	Steve Grogan (
	I Offer		Play:	5			955	97		Opponents		218	3245	14.9	86	τ	21	(1), Marvin Alle	en (1); F	B Robei	rt Perryn	an (7),	G. Adams
	per P						4.4	5.		INTERCEPTIO)NC	NO	YD5	S AVG	LG		TD	(6), M. Allen (2)), 2nd TI	Eric Si	evers (1).		
NET YA							98	2670		Lippett	113	4	94		73		0						
	I Rush		ays				383	56	-	Hurst		4	61				Õ	DEFENSE: LE E	Rront Wi	lliams	15) Mar	ion Hoh	hv (1): NT
	per G						7.4	167.	-	Marion		4	17		16		Ō						2
NET YA			NG				65	302		Rembert		2	22	11.0	11		0	Tim Goad (16),					
	per G						2.8	188.		Patriots		14	194		73		0	Veris (2), Chris					
	ked/Ya					58/4		33/22		Opponents 1 4 1		20	143	7.2	42		0	cent Brown (6)), Chris	Singlet	on (1), Ri	chard T	ardits (1),
	s Yard						208	324		DUNTING		·n.c	41/0	uer :	n			Ed Williams (1);	LILB Ri	chard H	arvey (8)	, Johnny	Rembert
	Comp					514/2		374/21			NO Y 10 3				B IN2	69 69		(5), V. Brown (3	3); RILB	E. Reyn	olds (12)	, V. Brov	vn (2), B.
	pletio					5	3.3	58.				752 752			o 10 B 18	69	2 2	Williams (1), M	. Hobby	(1): RO	LB A. Tipi	oett (6).	V. Brown
	Interd		1			00/4	20	1.		Opponents 5					5 17	70		(3), C. Singleto					
PUNTS						92/40		56/40.8		орронения с								Jarostchuk (1);					
NET PU							3.6	36.0		PUNT RETUR	NS	NO	YDS	S AVG	LG								
PENALI						99/7		73/488		Martin		25	515			3 0)	Hurst (16); Rod	WC2M9	III (12),	Kolana J	ames (4); FS Fred
FUMBL			.031			33				Allen		11	168	15.				Marion (16).					
TOUCH		NS					19	5		Morris		11	202										
Rush							4	2		Robinson		11	211	19.				1990 Coachii	ng Staf	ff: Don	Blackm	on, Lin	ebackers,
Pass							4	2		Overton		10	188	18.5 20.				Steve Crosby,					
Retu	irns						1		4	Timpson P.Coleman		2	62 18					Offensive Back					
CC00-	nv =				_	_		AT TAT-		Jones Jones		2	18 24					Dale Lindsey, D					
SCORE		KIUU			2	3		OT TOTA		Adams		1	7	7.									
Patriot	-				81		40	0 18		McSwain		1	Ó					John Polonchel					
Oppon	ents		12	U 1	28	88	110	0 440	•	Patriots		77	1395					Raye, Offensiv					,
CCOP	uc.	70	n	n-	n.	D4-	FC		_	Opponents		38	665					mons, Strength					
SCORII		TD .			Rt	PAT 10/10	FG	S TF								_		Coordinator/ Se	econdar	y, Richa	rd Wood	Receive	ers.
Staurov	sky		0		0	19/19	16/22			KICK RETURI	VS	NO	YDS				TD						
Cook		5	0		0			0 3		Martin		25	515					Pro Bowl (1):	T Bruce	Armstro	na (1).		
Fryar		4	0		0			0 2		Allen		11	168		3	4 0					21.1.		
Stepher	ns	3	2		0			0 1		Morris		11	202										
Dykes		2	0		0			0 1		Robinson Overton		11 10	211 188	19.1 18.1									
Adams		1	0		0			0		Timpson		3	62	20.									
Allen		1	1		0				õ	P.Coleman		2	18	9.1									
Martin		1	0		0				ŝ	Jones		2	24										
Perrym		1	1		0				ŝ	Adams		1	7	7.									
B. Willia		1	0	-	1				ŝ	McSwain		1	Ó	0.0) (0)						
Patriot							16/22		-	Patriots		77	1395										
Oppon	ents	54 2	29	21	2	51/52	27/3	1 1 440	5	Opponents		38	665	17.	3	3 0)						
_																							
PASSIN	IG			Α	П		СМР	YARI	s	CMP%	YDS	/ATT	1	TD	TD9	6	INT	INT%	LG		SK/YDS		RATING
Wilson					65		139	162		52.5		6.13		6	2.:		11	4.2	36t		29/228		61.6
Hodson					56		85	9(54.5		6.21		4	2.		5	3.2	56		20/147		68.5
Grogan					92		50		15	54.3		6.68		4	4.		3	3.2	48		9/68		76.1
					1		0	0	0			0.00		0			1	100.0	40		0/0		
Stepher				_			•		•	0.0				•	0.0						0,0		0.0
Patriot	S			5	14		274	320	N N	53.3	- (6.24		14	2.	,	20	3.9	56		58/443		65.4

8.68

Opponents

89.9

33/224

1991 FINAL STATISTICS (6-10)

STADIUM: FOXBORO STADIUM

		HEAD	COA	ICH: DICK I	ИАСРНІ
Date	W/L	Score		Opp.	Att.
9/01	W	16-7	at	Indianapolis	49,961
9/08	L	0-20		Cleveland	35,377
9/15	L	6-20	at	Pittsburgh	53,703
9/22	W	24-20		Houston	30,702
9/29	L	10-24	at	Phoenix	26,043
10/06	L	10-20		Miami	49,749
10/13				BYE Week	
10/20	W	26-23		Minnesota OT	45,367
10/27	L	6-9		Denver	43,994
11/03	L	17-22	at	Buffalo	78,278
11/10	L	20-30	at	Miami	56,065
11/17	W	21-28 16-13		N.Y. Jets	30,743
11/24	W	3-20	-4	Buffalo	47,053 67,116
12/01 12/08	W	3-20 23-17	at	Denver	
12/08	W	6-3	at	Indianapolis OT N.Y. Jets	55,689
12/13	W L	0-3 7-29	at	Cincinnati	46,394
12/22	L	1-29	dl	CIIICIIIIdu	40,394
TEAM S	TATIS	TICS		PATS	OPP
TOTAL F	IRST	DOWNS		259	312
	ushing			93	94
	assing			155	199
	enalty			11	19
		n: Md/Att.		72/213	95/228
	d Dow			33.8	41.7
		vn: Md/At	tt.	6/13	4/14
		vn: Eff.		46.2	28.6
POSSES				29:27	30:33
TOTAL I				4473	5431
	per G			279.6	339.4
		sive Play	S	977 4.4	1050
	per Pl	ushing		4.4 1467	5.9 1579
		ing Plays		433	460
	per G			91.7	98.7
		ASSING		3006	3852
	per G			187.9	240.8
		rds Lost		63/436	25/183
		s Passino		3442	4035
		etions		481/284	565/335
	pletio			59.0	59.3
	Interc			22	12
PUNTS/			82/39.0	69/42.2	
NET PU	NTING	AVG.		34.6	36.2
PENALT	IES/Y	ARDS		97/667	83/608
		LLS LOST	Г	34/20	31/19
TOUCH		IS		22	31
					5
Rush				9	
Rush Pass Retu	ing			11 2	25 1

opponents			ວວ	12.	2 32	90 ('	303
SCORING	TD	Ru	Pa	Rt	PAT	FG	s	ΤP
Staurovsky	0	0	0	0	10/11	13/19	0	49
Baumann	0	0	0	0	9/10	7/10	0	30
Russell	4	4	0	0			0	24
Cook	3	0	3	0			0	18
Fryar	3	0	3	0			0	18
Vaughn	3	2	0	1			0	18
McMurtry	2	0	2	0			0	12
Stephens	2	2	0	0			0	12
Timpson	2	0	2	0			0	12
Childress	1	0	0	1			0	6
Coates	1	0	1	0			0	6
Millen	1	1	0	0			0	6
Patriots	22	9	11	2	19/21	20/29	0	211
Opponents	31	5	25	13	30/31	29/42	1:	305

40 55

SCORE BY PERIODS 1

Patriots

RSON • FOUR	THI	N AF	C EAST	• }	ЮМЕ
RUSHING	NO	YDS	AVG	LG	TD
Russell	266	959	3.6	24	4
Stephens	63	163	2.6	13	2
Vaughn	31	146	4.7	23	2
Millen	31	92	3.0	14	1
Hunter	18	53	2.9	9	0
Allen	13	50	3.8	11	0
Fryar	2	11	5.5	9	0
Adams	2	3	1.5	2	0
Chilton	1	0	0.0	0	0
Hodson	4	0	0.0	0	0
Timpson	1	-4	-4.0	-4	0
Coates	1	-6	-6.0	-6	0
Patriots		1398	3.7	29	4
Opponents .	460	1598	3.4	37	5
RECEIVING	NO	YDS	AVG	LG	TD
Cook	82	808	9.9	49	3
Fryar	68	1,014	14.9	56t	3
McMurtry	41	614	15.0	40	2
Timpson	25	471	18.8	60t	2
Russell	18	81	4.5	18	0
Stephens	16	119	7.4	24	0
Hunter	11	97	8.8	25	0
Coates	10	95	9.5	17	1
Vaughn	9	89	9.9	32	0
Carpenter	3	45	15.0	23	0
Allen	1	9	9.0	9	0
Patriots		3442	12.1	60t	11
Opponents	335	4035	12.0	65t	25
INTERCEPTIONS	NO	YDS	AVG	LG	TD
Hurst	3	21		21	0
Marion	2	33		33	0
Lippett	2	27		27	0
Henderson	2	2	1.0	2	0
Washington	2	0	0.0	0	0
Tippett	1	10		10	0
Patriots	12	93		33	0
Opponents	22	154	7.0	27	0

Opponents 1 4 1	69	2909	42.2	36.2	10	16	71	0
		3198					93	2
Wagner		548				0	54	0
McCarthy		2650				17	93	2
PUNTING	NO	O YDS	AVG	NET	ΤB	IN20	LG	BLI

27 10 10 5.0 10 0

Henderson

Fryar

ΟΤ ΤΟΤΔΙ

211

23 84 9

201

7.4 39 0

Pool	- 1	0	0	0.0	0	1
Zackery	1	0	0	0.0	0	1
Patriots	31	14	211	6.8	39	(
Opponents	37	20	303	8.2	40	
KICK RETURNS	NO	YDS	AVG	LG	TD	
Vaughn	34	717	21.1	99t	1	
Allen	8	161	20.1	31	0	
Martin	8	178	22.3	26	0	
Hobby	2	0	0.0	0	0	
Timpson	2	37	18.5	21	0	
Coates	1	6	6.0	6	0	
Rakoczy	1	9	9.0	9	0	
Rembert	0	0	0.0	0	0	
Patriots	56	1108	19.8	99t	1	
Opponents	51	850	16.7	49	0	

SACKS: Tippett 8.5, Veris 4.0, B. Williams 3.5, Brown 3.0, Agnew 2.0, Hobby 2.0, Howard 1.0, Singleton 1.0. Patriots, 25.0, Opponents, 63.0.

FIELD GOALS	1-19	20-29	30-39	40-49	50 +
Staurovsky	1/1	2/3	9/12	1/3	0/0
Baumann	0/0	2/2	1/3	4/4	0/1
Patriots	1/1	4/5	10/15	5/7	0/1
Opponents	2/2	12/14	7/7	8/17	0/2

Staurovsky: (356,396,366) () (45N,336,286) (33G) (38N,39G) (37G) (38G,36N,42G) (20G,17G,25N) (46N.36G.35N).

Baumann: (446,37G) (39N) (51B,46G,32N) (23G) (24G) (45G 41G) ()

OPPONENTS: (44WL,52WR,42WL,48B) (30G,32G) (49G,32G) (28G,38G) (42N,47G) (47G,58N,25G) (23G,32G,47N,23G) (35G.18G.47N.34G) (19G.47N.21G.42G) (21G.42G.49N.44G) () (23G 29G) (20G 24G) (43N 40G)(23N 23G 27N) (49G 25G)

OFFENSE: WR Irving Frvar (15), Rob Carpenter (1): LT Bruce Armstrong (16); LG Elbert Crawford (16); C Gene Chilton (16): RG Danny Villa (10), Jon Melander (3), Gregg Rakoczy (2), Freddie Childress (1); RT Pat Harlow (16); TE Marv Cook (16); WR Greg McMurtry (12), Michael Timpson (2), Jon Vaughn (1); QB Hugh Millen (13), Tommy Hodson (3); RB Leonard Russell (15), John Stephens (1); FB Ivy Joe Hunter (11), J. Stephens (2); George Adams (1), J. Vaughn (1); 2nd TE Ben Coates (2).

DEFENSE: LE Ray Agnew (9), Garin Veris (3), Brent Williams (3), Marion Hobby (1); NT Tim Goad (15), Fred Smerlas (1); RE B. Williams (13), R. Agnew (1), Sean Smith (1), G. Veris (1); LOLB Andre Tippett (16); LILB Eugene Lockhart (13), RILB Vincent Brown (16); ROLB Chris Singleton (11), David Howard (5); LCB Ronnie Lippett (13), Tim Gordon (1), Jerome Henderson (1), Mickey Washington (1); RCB Maurice Hurst (14), M. Washington (2); SS Harry Colon, T. Gordon (1), M. Washington (1); FS Fred Marion (11), T. Gordon (5); 5th DB David Pool (3).

1991 Coaching Staff: Joel Collier Asst. Running Backs/ Receivers, Joe Collier, Defensive Coordinator, Dick Coury, Offensive Coordinator, Ivan Fears, Wide Receivers, Norm Gerber, Inside Linebackers, Bobby Grier, Offensive Backfield, Rod Humenuik, Offensive Line, Stan Jones, Defensive Line, Myrel Moore, Outside Linebackers, Dante Scarnecchia, Special Teams/TE's, Dave Uyrus, Asst. Special Teams/Defensive Line, Charlie West, Defensive Backs

Pro Bowl (2): T Bruce Armstrong (2), TE Marv Cook (1).

PASSING	ATT	CMP	YARDS	CMP%	YDS/ATT	TD	TD%	INT	INT%	LG	SK/YDS	RATING
Millen	409	246	3073	60.1	7.51	9	2.2	18	4.4	60t	54/379	72.5
Hodson	68	36	345	52.9	5.07	1	1.5	4	5.9	32	9/57	47.7
Vaughn	2	1	13	50.0	6.50	1	50.0	0	0.0	13t	0/0	110.4
Fryar	1	0	0	0.0	0.00	0	0	0	0	0	0/0	39.6
McCarthy	1	1	11	100.0	11.0	0	0.0	0	0.0	11	0/0	112.5
Patriots	481	284	3442	59.0	7.16	11	2.3	22	4.6	60t	63/436	69.7
Opponents	565	335	4035	59.3	7.14	25	4.4	12	2.1	65t	25/183	87.1

1992 FINAL STATISTICS (2-14)

HEAD COACH: DICK MACPHERSON • FIFTH IN AFC EAST • HOME STADIUM: FOXBORO STADIUM

		1111	.Au	·	U	wii.	טוע	K MACE II
Date 9/06	W/L	Sc	ore			Opp. BYE We	nale.	Att.
9/13	L	0-1	4	a		L.A. Ra		40,402
9/13	Ĺ	6-1		d	L	Seattle		
9/20	i	7-4				Buffalo		42,327 52.527
				_		N.Y. Je		52,527
10/4	Ļ	21-		a	Į			60,108
10/11	L	12-				San Fr	ancisco	
10/18	L	17-		a,	t	Miami		57,282
10/25	L	17-				Clevela		32,219
1/01	L	7-1		g,	t	Buffalo		78,268
11/08	L	14-				New 0		45,413
11/15	W	37-		9,	t	Indian		
11/22	W	24				N.Y. Je		27,642
11/29	L	0-3		a,	t	Atlanta		54,494
2/06	L	0-6				Indian	apolis	19,429
2/13	L	20	-27	a	t	Kansa:	s City	52,208
2/20	L	10-	20	a	t	Cincini	ıati -	45,355
2/27	L	13-	16			Miami	OT	34,726
EAM S	TATIS	TICS					PATS	OPP
OTAL F			NS				215	292
By Ru	ıshing	1					71	112
By Pa	issing						130	149
By Pe	nalty						14	31
Third	Down	1: Mo	d/Att.			72	/223	77/214
Third	Down	ı: Eff					32.3	36.0
Fourt	h Dov	vn: N	/ld/At	t.			8/19	6/15
Fourt	h Dov	vn: F	ff.				42.1	40.0
POSSES						28	3:28	31:32
TOTAL N							584	5048
	per Ga					2	24.0	315.5
	Offen		Plav	ç		_	928	1000
	per Pl						3.9	5.0
NET YAF	DS R	IISH	ING			1	550	1951
	Rushi						419	521
	per G		iuys				96.6	121.9
IET YAF			NG				034	3097
	per Ga		NO				127.1	193.6
	per oa ed/Yar		00+				/458	20/114
							1436 2492	3211
	Yard							459/258
	ompl						/244	
	oletio						55.0	56.2
	nterc		d				19	14
PUNTS/						103/4		75/40.6
NET PUI							35.4	35.3
PENALT						111/1		90/673
FUMBLE			LOST			43	3/26	30/15
OUCHE		S					25	40
Rush							6	15
Passi							13	22
Retu	ns						6	3
SCORE		RIO			2	3	4	OT TOTAL
Patriots			6		51	32	58	3 205 3 363
Oppone	iits		8	4	80	88	108	3 363
SCORIN	-	TD	Ru				FG	
Bauman	П	0	0	0	0	22/24	11/1	
ryar		4	0	4	0			0 24
Coates		3	0	3	0			0 18

Passing Returns						6		3
SCORE BY P Patriots Opponents	ERIO		1 61 84	2 51 80	<i>3</i> 32 88	<i>4</i> 58 108	0T 1 3 3	0TAL 205 363
SCORING	TD	Ru	ı Pa	Rt	PAT	FG	s	TP
Baumann	0	0	0	0	22/24	11/1	7 0	55
Fryar	4	0	4	0			0	24
Coates	3	0	3	0			0	18
Brown	2	0	0	2			0	12
Cook	2	0	2	0			0	12
Russell	2	2	0	0			0	12
Stephens	2	2	0	0			0	12
Turner	2	0	2	0			0	12
Vaughn	2	1	0	1			0	12
Gash	1	1	0	0			0	6
Goad	1	0	0	1			0	6
McMurtry	1	0	1	0			0	6
Pool	1	0	0	1			0	6
Singleton	1	0	0	1			0	6
Timpson	1	0	1	0			0	6
Patriots	25		13	6	22/25	11/17		205
Opponents		15		3	40/40			363

NJON			AI U	LAJI	110	WIL.
RUSHING		NO	YDS	AVG	LG	TD
Vaughn		113	451	4.0	36	1
Russell		123	390	3.2	23	2
Stephens		75	277	3.7	19	2
Lockwood		35	162	4.6	23	0
Millen		17	108	6.4	26	0
Zolak		18	71	3.9	19	0
Turner		10	40	4.0	11	0
Carlson		11	32	2.9	7	0
Hodson		5	11	2.2	5	0
Gash		5	7	1.4	4	1
Fryar		1	6	6.0	6	0
McMurtry		2	3	1.5	2	0
Coates		1	2	2.0	2	0
McCarthy		3	-10	-3.3	0	0
Patriots		419	1550	3.7	36	6
Opponent	S	521	1951	3.7	53	15
RECEIVING	G	NO	YDS	AVG	LG	TD

RECEIVING	NO	YDS	AVG	LG	TD
Fryar	55	791	14.4	54t	4
Cook	52	413	7.9	27	2
McMurtry	35	424	12.1	65t	1
Timpson	26	315	12.1	25	1
Stephens	21	161	7.7	32	0
Coates	20	171	8.6	22t	3
Vaughn	13	84	6.5	28	0
Russell	11	24	2.2	12	0
Turner	7	52	7.4	19t	2
Stanley	3	63	21.0	36	0
Hodson	1	-6	-6.0	-6	0
Patriots	244	2492	10.2	65t	13
Opponents	258	3211	12.4	56	22

INTERCEPTIONS	NO	YDS	AVG	LG	TD	
Henderson	3	43	14.3	34	0	
Hurst	3	29	9.7	27	0	
Pool	2	54	27.0	41t	1	
Robbins	2	27	13.5	20	0	
Singleton	1	82	82.0	82t	1	
Brown	1	49	49.0	49t	1	
Howard	1	1	1.0	1	0	
Smith	1	0	0.0	0	0	
Patriots	14	285	20.4	82t	3	
Opponents	19	232	12.2	47	0	

61	0
61	0
59	0
	61

FC 17

227 8.1 50 0

28

AVG LG TD

PUNT RETURNS

Stanley

Timpson	8	2	47	5.9	14	0
Lambert	1	0	0	0.0	0	0
Fryar	0	1	0	0.0	0	0
Patriots	37	20	274	7.4	50	0
Opponents	59	21	484	8.2	53t	1
KICK RETURNS	NO	YDS	AVG	LG	TD)
Stanley	29	529	18.2	40	0	
Vaughn	20	564	28.2	100t	1	
Lockwood	11	233	21.2	36	0	
Timpson	2	28	14.0	28	0	
Hobby	1	11	11.0	11	0	
Turner	1	11	11.0	11	0	
Patriots	64	1376	21.5	100t	1	
Opponents	45	749	16.6	39	0	

SACKS: Tippett 7.0, B. Williams 4.0, Goad 2.5, Agnew 1.0, Edwards 1.0, Howard 1.0, Lambert 1.0, Rembert 1.0, Sabb 1.0, Brown 0.5. Patriots 20.0, Opponents 65.0.

FIELD GOALS	1-19	20-29	30-39	40-49	50 +
Baumann	2/2	4/4	3/7	2/4	0/0
Patriots	2/2	4/4	3/7	2/4	0/0
Opponents	0/0	9/10	11/16	6/12	1/3

Baumann: (38N) () () (39N) (24G,44G) (19G,44B) (30G) () () (36G,44G,18G) (32G) (48N) (37N) (38N) (27G) (25G, 29G).

 OPPONENTS:
 (47N,39N,25N)
 (256,33N)

 (426,306)
 (376,406,476)
 (51N,366)
 (346)

 (296,286,216,54N,44N,31N,326)
 ()
 (403,35N,42N,486,336)
 (276)
 (43N,266,546)
 (31N,306,486)

 (300,266)
 (47N,42N,216,390)
 (386,236,356)
 (370,486,236,356)
 (370,486,236,356)

STARTERS:

OFFENSE: WR Irving Fryar (14), Michael Timpson (2); LT Bruce Armstrong (8), Pat Harlow (8); LG Reggie Redding (14), Calvin Stephens (1), Larry (Nilliams (1); C Gene Chilton (16); RG L Williams (8), Eugene Chung (6), Gregg Rakoczy (2); RT P. Harlow (8), E. Chung (8); TE Marv Cook (15), Ben Coates (1); WR Greg McMurtry (15); QB Hugh Millen (7), Scott Zolak (4), Tommy Hodson (3), Jeff Carlson (2); RB Leonard Russell (10), Jon Vaughn (5), John Stephens (1); FB J. Stephens (15), Kevin Turner (1); 3rd TE B. Coates (1).

DEFENSE: LE Ray Agnew (14), Tim Edwards (1), Marion Hobby (1); NT Tim Goad (16); RE Brent Williams (15), M. Hobby (1); LOLB Andre Tippett (13), Dwayne Sabb (2), Vincent Brown (1); LUB V. Brown (12), Johnny Rembert (2), David Howard (1), Eugene Lockhart (1); RILB J. Rembert (8), E. Lockhart (7); ROLB D. Howard (9), Chris Singleton (7); LCB David Pool (14), Jerome Henderson (2); RCB Marche Hurst (16); SS Tim Gordon (7), Reggie Robbins (6), Roger Brown (2); J. Henderson (1); FS R. Robbins (9), J. Henderson (6), R. Brown (1).

1992 Coaching Staff: Joel Collier, Asst. Running Backs/ Receivers, Joe Collier, Defensive Coordinator, Dick Coury, Offensive Coordinator, Ivan Fears, Wide Receivers, Norm Gerber, Inside Linebackers, Bobby Grier, Offensive Backfield, Rod Humenuik, Offensive Line, Stan Jones, Defensive Line, Myrel Moore, Outside Linebackers, Dante Scarnecchia, Special Teams/TE's, Dave Uyrus, Asst. Special Teams/Defensive Line, Charlie West, Defensive Backs.

Pro Bowl (1): TE Marv Cook (2).

PASSING	ATT	СМР	YARDS	СМР%	YDS/ATT	TD	TD%	INT	INT%	LG	SK/YDS	RATING
Millen	203	124	1203	61.1	5.93	8	3.9	10	4.9	39	33/204	70.3
Zolak	100	52	561	52.0	5.61	2	2.0	4	4.0	65t	17/137	58.8
Hodson	91	50	496	54.9	5.45	2	2.2	2	2.2	54t	12/96	68.8
Carlson	49	18	232	36.7	4.73	1	2.0	3	6.1	40	3/21	33.7
McMurtry	1	0	0	0.0	0.00	0	0.0	0	0.0	0	0/0	39.6
Patriots	444	244	2492	55.0	5.61	13	2.9	19	4.3	65t	65/458	63.2
Opponents	459	258	3211	56.2	7.00	22	4.8	14	3.1	56	20/114	81.3

1993 FINAL STATISTICS (5-11)

HEAD COACH: BILL PARCELLS • FOURTH IN AFC EAST • HOME STADIUM: FOXBORO STADIUM

		HEA	D C	OACH: BII	LL PARCE	LLS • FOUI	RTH
Date	W/L	Score		Opp.	Att.	RUSHING	
9/05	L	14-38	at	Buffalo	79,751	Russell	
9/12	L	16-19		Detroit OT	54,151	Turner	
9/19	L	14-17		Seattle	50,392	Croom	
9/26	L	7-45	at	N.Y. Jets	64,836	Gash	
10/03				BYE WEEK		Bledsoe	
10/10	W	23-21	at	Phoenix	36,115	Secules	
10/17	L	14-28		Houston	51,037	Saxon	
10/24	L	9-10	at	Seattle	56,526	Zolak	
10/31	L	6-9	at	Indianapolis	46,522	Crittenden	
11/07	L	10-13		Buffalo OT	54,326	Patriots	
11/14				BYE WEEK		Opponents	į
11/21	L	13-17	at	Miami	59,982		
11/28	L	0-6		N.Y. Jets	42,810	RECEIVING	
12/05	L	14-17	at	Pittsburgh	51,358	Coates	
12/12	W	7-2		Cincinnati	29,794	Brisby	
12/19	W	20-17	at	Cleveland	48,618	Timpson	
12/26	W	38-0		Indianapolis	26,571	Turner	
1/02	W	33-27		Miami OT	53,883	Russell	
						McMurtry	
TEAM :				PATS	OPP	Cook	
		DOWNS		315	269	Crittenden	
	Rushing			116	97	Gash	
	assing			169	161	Croom	
	enalty			30	11	T. Brown	
		n: Md/Att.		92/237	96/231	Patriots	
	d Dow	n: ett. vn: Md/A1		38.8 13/27	41.6 5/13	Opponents	
			II.			opponents	
POSSE		vn: Eff.		48.1 29:43	38.5 30:17	INTERCEPTION	ONC
TOTAL				5065	4796	Hurst	JIIJ
	per G			316.6	299.8	Wren	
		anne Isive Plav		1091	1013	Barnett	
	. per Pl		5	4.6	4.7	V. Brown	
		USHING		1780	1951		
		ing Plays		502	505	Collins	
	. per G			111.3	121.9	Thompson	
		ASSING		3285	2845	Lambert	
	per G			205.3	177.8	Ray Patriots	
		rds Lost		23/127	34/242		
		s Passing		3412	3087	Opponents 1	
	Compl			566/289	474/280	DUNTING	NO Y
	pletio			51.1	59.1		
	Interc			24	13		73 30
PUNTS				76/40.7	90/41.2		76 30
NET PL				34.8	34.7	Opponents 9	ĐU 37
PENAL				65/468	111/803		
		LLS LOSI		30/10	20/9	PUNT RETUR	INS
TOUCH				26	32	T. Brown	
	hina	-		9	9	Harris	
Pas				17	20	Crittenden	
Reti				0	3	Smith	
					-	Patriots	!

Patriots Opponents	33 41	60	54	85 110	6	
SCODING TO D	ı Da	D+	DAT	FG	_	C TD

Sisson	0	0	0	0	15/15	14/26	0	57
Coates	8	0	8	0			0	48
Russell	7	7	0	0			0	42
Bahr	0	0	0	0	10/10	5/5	0	25
Brisby	2	0	2	0			0	12
Timpson	2	0	2	0			0	12
Turner	2	0	2	0			0	12
Cook	1	0	1	0			0	6
Crittenden	1	0	1	0			0	6
Croom	1	1	0	0			0	6
Gash	1	1	0	0			0	6
McMurtry	1	0	1	0			0	6
Patriots	26	9	17	0	25/25	19/31	0	238
Opponents	32	9	20	3	32/32	20/24	1	286

RUSHING	NO	YDS	AVG	LG	TD
Russell	300	1088	3.6	21	7
Turner	50	231	4.6	49	0
Croom	60	198	3.3	22	1
Gash	48	149	3.1	14	1
Bledsoe	32	82	2.6	15	0
Secules	8	33	4.1	13	0
Saxon	2	2	1.0	2	0
Zolak	1	0	0.0	0	0
Crittenden	1	-3	-3.0	-3	0
Patriots	502	1780	3.5	49	9
Opponents	505	1951	3.9	57	9
RECEIVING	NO	YDS	AVG	LG	TD
Coates	53	659	12.4	54t	8
Brisby	45	626	13.9	39	2
Timpson	42	654	15.6	48	2
Turner	39	333	8.5	26	2
Russell	26	245	9.4	69	0
McMurtry	22	241	11.0	20	1
Cook	22	154	7.0	17	1
Crittenden	16	293	18.3	44	1

14 93 6.6 15

8 92 11.5 21 0

289 3412

280 3087 11.0

INTERCEPTIONS	NO	YDS	AVG	LG	TD
Hurst	4	53	13.3	24	0
Wren	3	-7	-2.3	2	0
Barnett	1	40	40.0	40	0
/. Brown	1	24	24.0	24	0
Collins	1	8	8.0	8	0
Thompson	1	4	4.0	4	0
Lambert	1	0	0.0	0	0
Ray	1	0	0.0	0	0
Patrints	13	122	9.4	40	0

201 8.4 34

22 11.0 14 0

 PUNTING
 NO YDS
 AVG
 NET
 18 IN20 LG
 BLK

 Saxon
 73 3096
 42.4 34.8 7
 7 25 59 3

 Patriots
 76 3096
 40.7 34.8 7
 7 25 59 3

 Opponents 90 3709
 41.2 34.7 6 19 58 0

PUNT RETURNS	NO	FC	YDS	AVG	LG	TD
T. Brown	25	9	224	9.0	19	0
Harris	23	4	201	8.7	21	0
Crittenden	2	1	37	18.5	30	0
Smith	1	0	0	0.0	0	0
Patriots	51	14	462	9.1	30	0
Opponents	34	6	313	9.2	47t	1
						_

KICK RETURNS	NO	YDS	AVG	LG	TD
Crittenden	23	478	20.8	44	0
T. Brown	15	243	16.2	29	0
Harris	6	90	15.0	19	0
Sabb	2	0	0.0	0	0
Cook	1	8	8.0	8	0
Coates	0	0	0.0	0	0
Patriots	47	819	17.4	44	0
Opponents	44	921	20.9	42	0

SACKS: Slade 9.0, Tippett 8.5, A. Jones 3.5, Pitts 3.0, Sabb 2.0, Williams 2.0, Agnew 1.5, Brown 1.0, Collins 1.0, Hurst 1.0, Thompson 1.0, Goad 0.5. Patriots, 34.0, Opponents, 23.0.

FIELD GOALS	1-19	20-29	30-39	40-49	50+
Sisson	1/1	8/13	3/4	2/6	0/2
Bahr	1/1	1/1	3/3	0/0	0/0
Patriots	2/2	9/14	6/7	2/6	0/2
Opponents	0/0	12/12	7/7	1/2	0/3

 Sisson:
 ()
 (266,216,326,28WR)
 (54\$)
 ()

 (37WL,296,236,316)
 (42B)
 (485,41WR,366,256,196)

 (406,45WL,266)
 (28WR,276)
 (286,26WL,406)

 (54WL,28B) ()
 (27WR).

Bahr: (236,346) (196) (316,376).

OPPONENTS: (286) (52WR,226,266,236, 386) (52WL,246) (53WL,426) () () (306) (276,386,376) (40WL,276,326) (236) (336,236) (356) () (236) () (296,246).

STARTERS:

OFFENSE: WR Vincent Brisby (12), Ray Crittenden (1); LT Bruce Armstrong (16); L & Eugene Chung (16); C Mike Arthur (12), Bill Lewis (5); RG Rich Baldinger (15), Todk Card ci (1); RT Pat Harlow (16); TE Marv Cook (12), Sen Coates (4); WR Greg McMurtry (8), Michael Timpson (7); OB Drew Bledsoe (12), Scott Secules (4); RB Leonard Russell (15), Corey Croom (1); FB Kevin Turner (9), Sam Gash (4); 2nd TE B. Coates (6); 3rd WR R. Crittenden (1).

DEFENSE: LE Mike Pitts (15), Ray Agnew (1); NT Tim Goad (15); RE John Washington (13), Brent Williams (2); LOLB Andre Tippett (16); LLB Vincent Brown (16); RLB Todd Collins (12), Chris Singleton (4); ROLB Dwayne Sabb (7), Chris Slade (5), Aaron Jones (1); LCB Rod Smith (7), Daryl Wren (5), Reyna Thompson (4); RCB Maurice Hurst (16); SS Corwin Brown (12), Adrian White (4); FS Harlon Barnett (12), Dion Lambert (3), Terry Ray (1).

1993 Coaching Staff: Dave Atkins, Offensive Backs, Romeo Crennel, Defensive Line, Al Groh, Defensive Coordinator/Linebackers, Fred Hoaglin, Offensive Line, Chris Palmer, Wide Receivers, Johnny Parker, Strength/Conditioning, Ray Perkins, Offensive Coordinator, Dante Scarnecchia, Special Assistant, Mike Sweatman, Special Feams, Bob Trott, Defensive Backs, Charlie Weis, Tight Finds.

PASSING	ATT	СМР	YARDS	СМР%	YDS/ATT	TD	TD%	INT	INT%	LG	SK/YDS	RATING
Bledsoe	429	214	2494	49.9	5.81	15	3.5	15	3.5	54t	16/99	65.0
Secules	134	75	918	56.0	6.85	2	1.5	9	6.7	82	7/28	54.3
Zolak	2	0	0	0.0	0.00	0	0.0	0	0.0	0	0/0	39.6
Turner	1	0	0	0.0	0.00	0	0.0	0	0.0	0	0/0	39.6
Patriots	566	289	3412	51.1	6.03	17	3.0	24	4.2	82	23/127	62.1
Opponents	474	280	3087	59.1	6.51	20	4.2	13	2.7	56	34/242	81.1

1994 FINAL STATISTICS (10-6)

HEAD COACH: BILL PARCELLS • SECON) • HOME STADIUM: FOXBORO STADIUM

HEA	ט ע	JACH:	RILL	PAKCELL	2 . 2ECA		
Date	W/L	Score		Opp.	Att.		
9/04	L	35-39	at	Miami	69,613		
9/11	L	35-38		Buffalo	60,274		
9/18	W	31-28	at	Cincinnati	46,640		
9/25	W	23-17	at	Detroit	59,618		
10/02	W	17-16		Green Bay	57,522		
10/09	L	17-21		L.A. Raiders	59,889		
10/16	L	17-24	at	N.Y. Jets	71,123		
10/23				BYE WEEK			
10/30	L	3-23		Miami	59,167		
11/06	L	6-13	at	Cleveland	73,878		
11/13	W	26-20		Minnesota OT	58,382		
11/20	W	23-17		San Diego	59,690		
11/27	W	12-10	at	Indianapolis	43,839		
12/04	W	24-13		N.Y. Jets	60,138		
12/11	W	28-13		Indianapolis	57,656		
12/18	W	41-17	at	Buffalo	56,784		
12/24	W	13-3	at	Chicago	60,178		
AFC PL				CI I I	77.450		
1/01	L	13-20	at	Cleveland	77,452		
TEAM S				PATS	OPP		
		DOWNS		348	280		
	ushing			83	86		
	assing			243	173		
	enalty			22	21		
		n: Md/Att		106/257	72/215		
	d Dow			41.2	33.5		
		wn: Md/A	tt.	18/35	6/16		
		wn: Eff.		51.4	37.5		
POSSES				32:08	27:52 5207		
TOTAL I				5776			
	per G			361.0	325.4		
		isive Play	S	1199	1006		
	per P			4.8	5.2		
		USHING		1332	1760		
		ing Plays		478	422		
	per G			83.3	110.0		
		ASSING		4444	3447		
	per G			277.8	215.4		
		rds Lost		22/139	39/290		
		s Passing	l	4583	3737		
		etions		699/405	545/298		
	pletio			57.9 27	54.7 22		
	Interd				83/40.2		
PUNTS/				69/41.2	34.6		
NET PU Penali				35.7 78/597	34.6 111/795		
				28/11	34/18		
			1	28/11 39			
FUMBL		13			36		
FUMBL TOUCH					44		
FUMBL TOUCH Rush	ning			12	11		
FUMBL TOUCH	ning sing			12 25 2	11 21 4		

SCORING	TD	Ru	Pa	Rt	PAT	FG	s	ΤP
Bahr	0	0	0	0	36/36	27/34	0	117
Butts	8	8	0	0			0	48
Coates	7	0	7	0			0	42
Thompson	7	2	5	0			0	42
Brisby	5	0	5	0			0	30
Crittenden	3	0	3	0			0	18
Timpson	3	0	3	0			0	18
Turner	3	1	2	0			0	18
Reynolds	2	0	0	2			0	12
Thomas	1	1	0	0			0	6
O'Neill	0	0	0	0	0/0	0/1	0	0
Patriots	39	12	25	2	36/36	27/35	0	351
Opponents	36	11	21	4	32/33	20/25	0	312
2-Pt. Conve	rsion	ıs: P	atrio	ts 0	-2, Opp.	2-3		

Patriots **Opponents** 46 95 94 110 6 351

312

53 133 56 70 0

IN AFC EAS	T (W	ILD C	ARD	QUAL	IFIER
RUSHING	NO	YDS		LG	TD
Butts	243	703	2.9	26	8
Thompson	102	312	3.1	13	2
Turner	36	111	3.1	13	1
Gash	30	86	2.9	10	0
Thomas	19	67	3.5	13	1
Bledsoe	44	40	0.9	.7	0
Timpson	2	14	7.0	10	0
Coates Zolak	1	0 -1	0.0 -1.0	0 -1	0
Patriots	478	1332	2.8	26	12
Opponents	478	1760	4.2	26 52	11
opponents	422	1700	4.2	32	
RECEIVING	NO	YDS	AVG	LG	TD
Coates	96	1174	12.2	62t	7
Timpson	74	941	12.7	37	3
Thompson	65	465	7.2	27t	5 5 2 3
Brisby	58	904	15.6	43	5
Turner	52 28	471	9.1 13.5	32 32	2
Crittenden Burke		379 86	9.6	32 17	0
Burke Gash	9	61	6.8	19	0
Butts	9	54	6.0	15	0
Hawkins	2	22	11.0	14	0
Thomas	2	15	7.5	9	0
Harris	1	11	11.0	11	0
Patriots	405	4583	11.3	62t	25
Opponents	298	3737	12.5	65t	21
INTERCEPTIONS	NO	YDS	AVG	LG	TD
Hurst	7	68	9.7	24	0
H. Barnett	3	51	17.0	24	0
V. Brown	3 3 2	22	7.3	12	0
Guyton	2	18	9.0	15	0
Smith	2	10	5.0	10	0
Sabb	2	6	3.0	5	0
Whigham	1	21	21.0	21	0
Reynolds	1	11	11.0	11t	1
Ray	1	2	2.0	2	0
Patriots	22	209	9.5	24	1
Opponents	27	252	9.3	90t	2

PUNTING	NO	YDS	AVG	NET	ΤB	IN20	LG	BLK
O'Neill	69	2841	41.2	35.7	6	25	67	0
Patriots	69	2841	41.2	35.7	6	25	67	0
Opponents	83	3333	40.2	34.6	4	21	53	0

10 202 8.4 8.2

155

26 8.7 12

26

PUNT RETURNS

T. Brown

Harris

Patriots

Crittenden

Opponents	34	9	260	7.6	30 (
KICK RETURNS	NO	YDS	AVG	LG	TD
Crittenden	24	460	19.2	36	0
Thompson	18	376	20.9	30	0
Croom	10	172	17.2	24	0
Burke	3	11	3.7	6	0
Thomas	3	40	13.3	16	0
T. Brown	1	14	14.0	14	0
De0ssie	1	14	14.0	14	0
Gash	1	9	9.0	9	0
Guyton	1	-1	-1.0	-1	0
Timpson	1	28	28.0	28	0
Patriots	63	1123	17.8	36	0
Opponents	63	1375	21.8	80t	1

SACKS: Slade 9.5, M. Jones 6.0, McGinest 4.5, A. Jones 4.0, Sabb, 3.5, Goad 3.0, Hurst 2.0, Reynolds 2.0, V. Brown 1.5, T. Barnett 1.0, Pitts 1.0, Agnew 0.5, Smith 0.5. Patriots 39.0, Opponents 22.0.

FIELD GOALS	1-19	20-29	30-39	40-49	50 +
Bahr	0/0	14/14	9/12	4/8	0/0
O'Neill	0/0	0/0	0/0	0/1	0/0
Patriots	0/0	14/14	9/12	4/9	0/0
Opponents	0/0	5/5	5/8	8/10	2/2

Baumann: () () (436,246,286,356) (206,286,216) (485, 32WL.33G) (24G) (40G) (48G)(20G.39G) (38G.39WL.23G) (44WR,39G,48WL,38G,23G) (22G,37G,25G,42G) (33G) (36WL) (33G,20G) (29G,22G,46WL).

O'Neill: () () () () () () (475) () () () () () () () () ().

OPPONENTS: (426) (326) () (276) (276) (-) (32WL,376) (44G,50G,48G) (33G,41G) (40G,33G) (48S,34G) (42WR.50G) (46G.26G) (27G.47G) (24G) (44G.38B.36WL).

STARTERS:

OFFENSE: WR Vincent Brisby (11), Ray Crittenden (1); LT Bruce Armstrong (16); LG Bob Kratch (16); C Mike Arthur (11), Mike Gisler (5); RG Todd Rucci (10), Doug Skene (6); RT Pat Harlow (16); TE Ben Coates (16); WR Michael Timpson (14), R. Crittenden (1); QB Drew Bledsoe (16); RB Marion Butts (15), Leroy Thompson (1); FB Kevin Turner (9), Sam Gash (6); 2nd TE John Burke (6).

DEFENSE: LE Mike Pitts (16); NT Tim Goad (13), Ray Agnew (3); RE Mike Jones (16); LOLB Dwayne Sabb (8), Willie McGinest (7); LILB Vincent Brown (16); RILB Todd Collins (7), David Bayaro (5); Marty Moore (4); ROLB Chris Slade (16); LCB Ricky Reynolds (10), Rod Smith (6); RCB Maurice Hurst (16); SS Harlon Barnett (16); FS Myron Guyton (16); 5th DB R. Smith (1).

1994 Coaching Staff: Maurice Carthon, Offensive Assistant, Romeo Crennel, Defensive Line, Al Groh, Defensive Coordinator/ Linebackers, Fred Hoaglin, Offensive Line, Chris Palmer, Wide Receivers, Johnny Parker, Strength/ Conditioning, Ray Perkins, Offensive Coordinator, Mike Pope, Running Backs, Dante Scarnecchia, Special Assistant, Mike Sweatman, Special Teams, Bob Trott, Defensive Backs, Charlie Weis, Tight Ends.

Pro Bowl (3): T Bruce Armstrong (3), QB Drew Bledsoe (1), TE Ben Coates (1).

PASSING	ATT	CMP	YARDS	CMP%	YDS/ATT	TD	TD%	INT	INT%	LG	SK/YDS	RATING	
Bledsoe	691	400	4555	57.9	6.59	25	3.6	27	3.9	62t	22/139	73.6	
Zolak	8	5	28	62.5	3.50	0	0.0	0	0.0	13	0/0	68.8	
Patriots	699	405	4583	57.9	6.56	25	3.6	27	3.9	62t	22/139	73.5	
Opponents	545	298	3737	54.7	6.86	21	3.9	22	4.0	65t	39/290	72.2	

1995 FINAL STATISTICS (6-10)

HEAD COACH: BILL PARCELLS • FOURTH IN AFC EAST • HOME STADIUM: FOXBORO STADIUM YDS 1487

NO

368

60 250 42 25 2

13

20 28 1.4 15 0

8 24 3.0 9 0

AVG IG ΤŊ

4.0 49 14

4.2

48

RUSHING

Martin

Meggett

Bledsoe

Croom

Gash

7nlak

		HEA	ט ע	UACH: BIL	L PAKU
Date	W/L	Score		Opp.	Att.
9/03	W	17-14		Cleveland	60,126
9/10	- 1.	3-20		Miami	60,239
9/17	ī	3-28	at	San Francisco	66,179
9/24				BYF WFFK	,
10/01	- 1.	17-30	at	Atlanta	47,114
10/08	ī	3-37		Denver	60.074
10/15	Ĺ	26-31	at	Kansas City	77,992
10/23	W	27-14		Buffalo	60,203
10/29	ï	17-20		Carolina OT	60,064
11/05	W	20-7	at	N.Y. Jets	61.462
11/12	W	34-17	at	Miami	70,339
11/19	L	10-24		Indianapolis	59,544
11/26	W	35-25	at	Buffalo	69,384
12/03	L	17-31		New Orleans	59,876
12/10	W	31-28		N.Y. Jets	46,617
12/16	L	27-41	at	Pittsburgh	57,158
12/23	L	7-10	at	Indianapolis	54,685
TEAM :	STATIS	TICS		PATS	OPP
		DOWNS		335	308
	hina			106	106
	sing			207	181
	altv			22	21
		lade/Att.		99/260	80/215
3rd Do				38.1	37.2
4th Do	wn: M	ade/Att.		17/39	7/13
4th Do	wn %			43.6	53.8
POSSE	SSION	AVG.		29:33	30:27
TOTAL	NET YA	ARDS		5457	5764
Avq	. Per G	ame		341.1	360.3
Tota	al Plays			1187	1034
Avq	. Per Pl	ay		4.6	5.6
NET Y	RDS R	ÚSHING		1866	1878
Avq	. Per G	ame		116.6	117.4
Tota	al Rush	es		474	448
		ASSING		3591	3886
Avg	. Per G	ame		224.4	242.9
Sac	ked/Yd:	s Lost		27/198	37/221
	ss Yard			3,789	4,107
	/Compl			686/351	549/342
Con					C2 2
	npletio			51.2	62.3
Had	Interc	epted		16	15
Had PUNTS	interc AVER	epted AGE		16 79/39.2	15 86/38.8
Had PUNTS NET PU	interc AVER	epted AGE AVG.		16 79/39.2 79/32.9	15 86/38.8 86/32.0
PUNTS NET PU PENAL	interc AVER INTING TIES/Y	epted AGE AVG. ARDS		16 79/39.2 79/32.9 84/676	15 86/38.8 86/32.0 104/816
PUNTS NET PU PENAL FUMBI	interc / AVER JNTING TIES/Y LES/BA	epted AGE AVG. ARDS LLS LOST	ī	16 79/39.2 79/32.9 84/676 32/20	15 86/38.8 86/32.0 104/816 24/14
PUNTS NET PU PENAL FUMBI TOUCH	i interc / AVER JNTING TIES/YA LES/BA IDOWN	epted AGE AVG. ARDS LLS LOST	ī	16 79/39.2 79/32.9 84/676 32/20 32	15 86/38.8 86/32.0 104/816 24/14 44
PUNTS NET PU PENAL FUMBI TOUCH Rus	i interc JAVER JNTING TIES/Y LES/BA IDOWN hing	epted AGE AVG. ARDS LLS LOST	ſ	16 79/39.2 79/32.9 84/676 32/20 32 16	15 86/38.8 86/32.0 104/816 24/14 44 12
PUNTS NET PU PENAL FUMBI TOUCH Rus Pas	i interc / AVER JNTING TIES/YA LES/BA IDOWN	epted AGE AVG. ARDS LLS LOST	ſ	16 79/39.2 79/32.9 84/676 32/20 32	15 86/38.8 86/32.0 104/816 24/14 44

Patriots Opponents			49 60	84 143	59 72	102 99	3		294 377
SCORING	TD	Ru	Pa	Rt	PAT	FG		s	ΤP
Bahr	0	0	0	0	27/27	23/	33	0	96
Martin	15	14	1	0				0	92
Coates	6	0	6	0				0	36
Brisby	3	0	3	0				0	18
Meggett	2	2	0	0				0	16
Graham	2	0	2	0				0	12

SCORE RY PERIODS 1

2 3 4 OT TOTAL

Opponents

Meggett

T. Brown

Gisler

Frisch

Burke

Grant

Patriots

Opponents

KICK RETURNS

40 11 342

NO YDS AVG LG TD

38 964 25.4 62 n

31

2 19 95 14 14.0 14 0

1 8 8.0 8 n

1 7 7.0 7 0

75

86 42 0

21.7 11 Λ

7.0 7 0

> 62 0

1.691 22.5

67 1,405 21.0 58

T. Brown 0 6 1 0 6 Gash 1 W Moore 0 Slade 0 Patriots 32 16 14 2 27/27 23/33 0 294 Opponents 44 12 29 3 40/41 23/32 0 377

2-Pt. Conversions: Meggett 2, Martin. Patriots 3-5, Opp. 2-3.

Zolak		4		19	4.8	12		0
Lee		1		4	4.0	4		0
Patriots		474	1,86	6 :	3.9	49		16
Opponents		448	1,87	18	4.2	66t		12
RECEIVING		NO	YD:	s	AVG	LG		TD
Coates		84	91	5 1	0.9	35		6
Brisby		66	97	4 1	4.8	72		3
Meggett		52	33	4	6.4	19		0
W. Moore		43	50	2 '	11.7	33		1
Martin		30	26	i1	8.7	27		1
Gash		26	24	2	9.3	30		1
Burke		15	13	6	9.1	21		0
T. Brown		14	15	9 1	11.4	31		0
Graham		10	15	6 1	5.6	37t		2
Lee		8	10	7 1	3.4	33		0
Croom		1		8	8.0	8		0
Grant		1		4	4.0	4		0
Bledsoe		1		9 -	9.0	-9		0
Patriots		351	3,78	9 1	0.8	72		14
Opponents 4 1		342	4,10	7 1	2.0	70t	2	29
INTERCEPT	IONS	. NO	YD:	s A	IVG	LG		TD
V. Brown		4		1	0.3	1		0
Guyton		3	6	8 2	2.7	45		0
Law		3	4	7 1	15.7	38		0
Reynolds		3		6	2.0	4		0
Ray		1	2	1 2	1.0	21		0
Hurst								
		1	(0	0.0	0		0
			143	-	0.0 9.5	0 45		0
Patriots		1		3 !				-
Patriots	NO	1 15	143	3 !	9.5 10.1	45		0
Patriots Opponents PUNTING	NO 41	1 15 16	143 16	1 1	9.5 10.1	45 69t		0
Patriots Opponents PUNTING O'Neill		15 16 YDS	143 16	3 ! 1 1	9.5 10.1 <i>TB</i>	45 69t	LG	0 1 <i>BL</i>
Patriots Opponents PUNTING O'Neill Wagner	41	1 15 16 <i>YDS</i> 1514	143 16 AVG 36.9	3 ! 1 1 <i>NET</i> 31.2	9.5 10.1 TB 3	45 69t IN20 14	LG 57	0 1 BL 0
Patriots Opponents PUNTING O'Neill Wagner Bahr	41 37 1	1 15 16 <i>YDS</i> 1514 1557	143 16 AVG 36.9 42.1 29.0	NET 31.2 35.4 9.0	9.5 10.1 TB 3 4 1	45 69t IN20 14 13	LG 57 57	0 1 BL 0 0
Patriots Opponents	41 37 1 79	1 15 16 <i>YDS</i> 1514 1557 29 3100	143 16 36.9 42.1 29.0 39.2	3 ! 1 1 NET 31.2 35.4 9.0 32.9	9.5 10.1 TB 3 4 1 8	45 69t IN20 14 13 0	LG 57 57 29	0 1 BL 0 0
Patriots Opponents PUNTING O'Neill Wagner Bahr Patriots	41 37 1 79 86	1 15 16 <i>YDS</i> 1514 1557 29 3100 3339	143 16 36.9 42.1 29.0 39.2	NET 31.2 35.4 9.0 32.9 32.0	9.5 10.1 TB 3 4 1 8	45 69t 1820 14 13 0 27	<i>LG</i> 57 57 29 57 64	0 1 BL 0 0 0 0
Patriots Opponents PUNTING O'Neill Wagner Bahr Patriots Opponents	41 37 1 79 86	1 15 16 <i>YDS</i> 1514 1557 29 3100 3339	143 166 36.9 42.1 29.0 39.2 38.8	NET 31.2 35.4 9.0 32.9 32.0	9.5 10.1 TB 3 4 1 8 10	45 69t 1820 14 13 0 27 21	<i>LG</i> 57 57 29 57 64	0 1 BL 0 0 0 0 0

SACKS: McGinest 11.0. V. Brown 4.0. Collons 4.0. Slade 4.0, M. Jones 3.0, Reynolds 2.5, Barnett 2.0, Lewis 1.5, White 1.5, A. Jones 1.0, Law 1.0, T. Roberts 1.0, Johnson 0.5. Patriots 37.0, Opponents 27.0

FIELD GOALS 1-19 20-29 30-39 40-49 50+ 3/7 5/7 Bahr 1/2 12/12 2/5 **Patriots** 1/2 12/12 3/7 5/7 2/5 **Opponents** 1/1 7/8 11/15 1/4 3/4

Bahr: (21G,21G,28G), (29G) (34WR,43G), (27G), (51G) (296,206) (396,428,246) (195) (416,296) (196,556,476) (41G) (29G.43G) (39G.43WL) (31WR.35WL.30WL.31G) (236,226) (545,555,505).

OPPONENTS: () (226,54B,19G) () (346,546,316,32G, 33G) (37G,31G,51G) (27G) (23G,23G,47WL) (38WR, 27G,39WR,29G) () (29WL,36G) (36G) (51G,48G) (24G) (33WR) (43WL, 32G, 32G) (44WL, 35WR, 30G).

STARTERS:

OFFENSE: WR Vincent Brisby (16); LT Bruce Armstrong (16); LG William Roberts (11), Bob Kratch (5); C David Wohlabaugh (11), Jeff Dellenbach (5); RG B. Kratch (11), Todd Rucci (5); RT Max Lane (16); TE Ben Coates (15), John Burke (1); WR Will Moore (13), Kevin Lee (2), Hason Graham (1); QB Drew Bledsoe (15), Scott Zolak (1); RB Curtis Martin (15), Corey Croom (1); FB Sam Gash (12), Rubert Grant (1); 2nd TE J. Burke (3).

DEFENSE: LE Tim Roberts (12), Ferric Collons (3); NT Reggie White (7), Bruce Walker (5), Mike Jones (3); RE Troy Barnett (15), F. Collons (1); LOLB Willie McGinest (16); LILB Vincent Brown (16); RILB Ted Johnson (12), Marty Moore (2), Bobby Abrams (1); ROLB Chris Slade (16); LCB Ricky Reynolds (16): RCB Maurice Hurst (10). Tv Law (6): SS Terry Ray (12), Myron Guyton (4); FS M. Guyton (10), T. Ray (4), Corwin Brown (2); 5th DB Vernon Lewis (2); 6th DB T. Law (1).

1995 Coaching Staff: Maurice Carthon, Offensive Assistant, Romeo Crennel, Defensive Line, Al Groh, Defensive Coordinator/ Linebackers, Fred Hoaglin, Offensive Line, Chris Palmer, Wide Receivers, Johnny Parker, Strength/ Conditioning, Ray Perkins, Offensive Coordinator, Mike Pope, Tight Ends, Dante Scarnecchia, Defensive Asst./ LB's, Mike Sweatman, Special Teams, Bob Trott, Defensive Backs, Charlie Weis, Running Backs.

Pro Bowl (3): T Bruce Armstrong (4), TE Ben Coates (2), RB Curtis Martin (1).

PASSING	ATT	CMP	YARDS	CMP%	YDS/ATT	TD	TD%	INT	INT%	LG	SK/YDS	RATING
Bledsoe	636	323	3507	50.8	5.51	13	2.0	16	2.5	47t	23/170	63.7
Zolak	49	28	282	57.1	5.76	1	2.0	0	0.0	72	4/28	80.5
Meggett	1	0	0	0.0	0.00	0	0.0	0	0.0	0	0/0	39.6
Patriots	686	351	3789	51.2	5.52	14	2.0	16	2.3	72	27/198	64.8
Opponents	549	342	4107	62.3	7.48	29	5.3	15	2.7	70t	37/221	91.4

1996 FINAL STATISTICS (11-5)

HEAD COACH: BILL PARCELLS • AFC EAST DIVISION CHAMPIONS • HOME STADIUM: FOXBORO STADIUM

	- "	LAD C	UHL	II. DILL FAI	(CELES	ALC ENST DE	AISIC	IN CIT	HIVI
Date	W/L	Score		Opp.	Att.	RUSHING	NO	YDS	Α
9/01	Ļ	10-24	at	Miami	71,542	Martin	316	1152	3
9/08	L	10-17	at	Buffalo	78,104	Meggett	40	122	
9/15 9/22	W	31-0 28-25		Arizona Jacksonville OT	59,118 59,446	Grier	27	105	3
9/22	W	20-20		BYF WFFK	39,440	Glenn	5		8
10/06	W	46-38	at	Baltimore	63,569	Bledsoe	24		,
10/13	ï	22-27	ut	Washington	59,638				
10/20	W	27-9	at	Indianapolis	58,725	Gash	8		
10/27	W	28-25		Buffalo	58,858	Jefferson	1		6
11/03	W	42-23		Miami	58,942	Byars LG	2		
11/10	W	31-27	at	N.Y. Jets	61,715	Byars TM	2		-
11/17 11/24	L W	8-34 27-13		Denver	59,452	Zolak	4	-3	
12/01	W	45-7	at	Indianapolis San Diego	58,226 59,209	Patriots	427	1468	3
12/08	w	34-10	at	N.Y .Jets	54,621	Opponents	434	1502	3
12/15	ï	6-12	at	Dallas	64,578				
12/21	W	23-22	at	N.Y. Giants	65,387	RECEIVING	NO	YDS	Al
AFC PL						Glenn	90	1132	12
1/05	W	28-3		Pittsburgh	60,188	Coates	62	682	11
1/12 CUDED	W	20-6	l Mari	Jacksonville	60,190		50	771	
30PER 1/26	L	21-35	ı new	(Orleans, La.) Green Bay	72,301	Jefferson			15
1/20		21-33		oreen bay	72,301	Martin	46	333	7
TEAM S	STATIS	TICS		PATS	OPP	Meggett	33	292	8
		DOWNS		339	305	Gash	33	276	8
	hing			103	102	Byars LG	32	289	9
	sing			206 30	178 25	Byars TM	27	249	9
Pen 3rd		Made/At	t	84/228	82/228	T. Brown	21	222	10
	Down		L	36.8	36.0	Graham	5	64	12
		Made/Att	t	19/34	12/22	W. Moore	3	37	12
	Down			55.9	54.5	Burke	1	19	19
	SSION			30:11	29:49	Grier	1	8	8
	NET Y/			5369 335.6	5305	Jells	1	5	5
	. Per G al Plays			1085	331.6 1063	Bartrum	1	1	1
	. Per Pl			4.9	5.0	Patriots	374	4091	10
		ÜSHING		1468	1502	Opponents	322	4055	12
Avg	. Per G	ame		91.8	93.9	opponents	322	4033	12
	l Rush			427	434	INTERCERTION	. NO	YDS	AI
	. Per G	ASSING		3901 243.8	3803 237.7	INTERCEPTIONS			
		rds Lost		30/190	33/252	Clay	4	50	12
	ss Yard			4091	4055	Law	3	45	15
	/Compl			628/374	596/322	Smith LG	2	20	10
	npletio			59.6	54.0	Smith TM	2	20	10
	Interc			15	23	Hitchcock	2	14	7
PUNTS				64/43.2	82/42.5	Milloy	2	14	7
NET PU Penal				64/35.8 97/716 1	82/33.6 39/1189	Henderson	2	7	3
		LL LOST		25/12	23/11	Reynolds	2	7	3
TOUCH				48	34	McGinest	1	46	46
	hing	-		15	14	Ray	1	43	43
Pas	sing			27	17	Collins	1	7.7	73
Reti	urns			6	3	Slade	1	2	2
ccorr	. DV C	nione -			T TOTAL				
S <i>CORE</i> Patrio		RIODS 1			OT TOTAL 3 418	Johnson	1	0	0
Oppon		5		23 106 105 . 05 75 74	- 313	Sabb	1	0	0
- Phon	- mu		- "	,, ,4	3.3	Patriots	23	255	11
SCORI	NG	TD Ru			S TP	Opponents	15	191	12
Vinatie	ri	0 0			0 120				_
Martin		17 1/	2	n	0 10/	DUNTING NO	VDC	ALC: I	UFT

RUSHING	NO	YDS	AVG	LG	TD
Martin	316	1152	3.6	57	14
Meggett	40	122	3.1	12	0
Grier	27	105	3.9	26	1
Glenn	5	42	8.4	26	0
Bledsoe	24	27	1.1	8	0
Gash	8	15	1.9	3	0
Jefferson	1	6	6.0	6	0
Byars LG	2	2	1.0	3	0
Byars TM	2	2	1.0	3	0
Zolak	4	-3	7	0	0
Patriots	427	1468	3.4	57	15
Opponents	434	1502	3.5	36	14
RECEIVING	NO	YDS	AVG	LG	TD
Glenn	90	1132	12.6	37t	6
Coates	62	682	11.0	84t	9
Jefferson	50	771	15.4	42	4
Martin	46	333	7.2	41	3
Meggett	33	292	8.8	26	0
Gash	33	276	8.4	28	2
Byars LG	32	289	9.0	27	2
Byars TM	27	249	9.2	27	2
T. Brown	21	222	10.6	38	0
Graham	5	64	12.8	23	0
W. Moore	3	37	12.3	16	0
Burke	1	19	19.0	19	0
Grier	1	8	8.0	8	0
Jells	1	5	5.0	5	0
Bartrum	1	1	1.0	1t	1
Patriots	374	4091	10.9	84t	27
Opponents	322	4055	12.6	63t	17
INTERCEPTIONS	NO	YDS	AVG	LG	TD
Clay	4	50	12.5	35	0
Law	3	45	15.0	38t	1
Smith LG	2	20	10.0	11	0
Smith TM	2	20	10.0	11	0
Hitchcock	2	14	7.0	14	0
Milloy	2	14	7.0	14	0
Henderson	2	7	3.5	7	0
Reynolds	2	7	3.5	7	0
McGinest	1	46	46.0	46t	1
Ray	1	43	43.0	43	0
Collins	1	7	7.0	7	0
Slade	1	2	2.0	2	0
Johnson	1	0	0.0	0	0
				0	0
Sabb	1	0	0.0		-
Patriots Opponents	23	255 191	11.1 12.7	46t 60	2

PUNTING	NO	YDS	AVG	NET	ТВ	IN20	LG	BLK
Tupa	63	2739	43.5	36.0	7	14	62	0
Vinatieri	1	27	27.0	27.0	0	1	27	0
Patriots	64	2766	43.2	35.8	7	15	62	0
Opponents	82	3483	42.5	33.6	7	18	58	1
PUNT RETU	RNS	NO	FC	YDS	-	IVG	LG	TD
Meggett		52	9	588	1	11.3	60t	1
Patriote		52	Q	500		11 2	60t	- 1

KICK RETURNS YDS AVG TD Meggett 781 23.0 T. Brown 29 634 21.9 51 0 Gisler q 9.0 9 0 1424 **Patriots** 22.3 54 n **Opponents** 21 1683 20.8 70 0

SACKS: McGinest 9.5, Slade 7.0, Bruschi 4.0, Sagapolutele 3.0, Jones 2.0, Eaton 1.0, Milloy 1.0, Ray 1.0, Smith 1.0, Wheeler 1.0, Wyman 1.0, Collons 0.5, McGruder 0.5, Sabb 0.5, Patriots 33.0, Opponents 30.0,

FIELD GOALS 1-19 20-29 30-39 40-49 50+ 9/10 8/8 8/14 1/2 Vinatieri 1/1 8/8 8/14 1/2 0/0 10/10 10/11 2/6 1/2

Vinatieri: (256) (42G,45N,25N,47B) (23G.30G.29G.44N.41G.40G) (22G.35G.50G) (24G.35G.29G.43N) (44G.36G) (40G.32G.54N) () (30G) (40N) (26G, 22G) (47G) (19G, 41G) (21G, 30G) (40G).

OPPONENTS: (34G) (33G.37N) () (42N.27G) () (21G,48N,24G) (21G,35G,38G) (33G) (45N,39G) (48N,26G,32G) (52N,28G,47G) (42G,50G) () (27G) (236,366,356,296) (306,276).

STARTERS:

OFFENSE: WR Shawn Jefferson (15), Dietrich Jells (1); LT Bruce Armstrong (16); LG William Roberts (16); C Dave Wohlabaugh (16): RG Todd Rucci (12), Bob Kratch (4): RT Max Lane (16); TE Ben Coates (15), John Burke (1); WR Terry Glenn (15), Will Moore (1); QB Drew Bledsoe (16); RB Curtis Martin (15), David Meggett (1); FB Sam Gash (9), Keith Byars (1); 3rd TE K. Byars (4), J. Burke (1).

DEFENSE: LE Mike Jones (7), Ferric Collons (4), Willie McGinest (3), Chris Slade (2); LDT Mark Wheeler (14), M. Jones (2); RDT Pio Sagapolutele (10), Devin Wyman (4), F. Collons (1), M. Wheeler (1); RE W. McGinest (13), Mike Jones (3); LLB Todd Collins (5), Monty Brown (4), C. Slade (4), Dwayne Sabb (2); MLB Ted Johnson (15); RLB D. Sabb (5), T. Collins (4), M. Brown (3), C. Slade (3); LCB Ty Law (12), Ricky Reynolds (4); RCB Jimmy Hitchcock (5), R. Reynolds (5), Otis Smith (5), Willie Clay (1); SS Terry Ray (7), Lawyer Milloy (8); FS W. Clay (15), L. Milloy (1).

1996 Coaching Staff: Bill Belichick, Assistant Head Coach/Secondary, Maurice Carthon, Running Backs, Romeo Crennel, Defensive Line, Al Groh, Defensive Coordinator/ Linebackers, Fred Hoaglin, Offensive Line, Chris Palmer, Quarterbacks, Johnny Parker, Strength/ Conditioning, Ray Perkins, Offensive Coordinator, Mike Pope, Tight Ends, Dante Scarnecchia, Defensive Asst./ LB's, Mike Sweatman, Special Teams, Charlie Weis, Running Backs.

Pro Bowl (6): T Bruce Armstrong (5), QB Drew Bledsoe (2), TE Ben Coates (3), RB Curtis Martin (2), RE Willie Mc-Ginest (1), KR David Meggett (1).

A. H. A. A. A.												
PASSING	ATT	СМР	YARDS	CMP%	YDS/ATT	TD	TD%	INT	INT%	LG	SK/YDS	RATING
Bledsoe	623	373	4086	59.9	6.56	27	4.3	15	2.4	84t	30/190	83.7
Tupa	2	0	0	0.0	0.00	0	0.0	0	0.0	0	0/0	39.6
Grier	1	0	0	0.0	0.00	0	0.0	0	0.0	0	0/0	39.6
Meggett	1	0	0	0.0	0.00	0	0.0	0	0.0	0	0/0	39.6
Zolak	1	1	5	100.0	5.00	0	0.0	0	0.0	5	0/0	87.5
Patriots	628	374	4091	59.6	6.51	27	4.3	15	2.4	84t	30/190	83.2
Onnononto	E06	222	4055	E4 0	6 00	17	20	22	2.0	62+	22/252	60 0

Coates

Glenn

Jefferson

Byars LG

Rvars TM

McGinest

Bartrum

C. Brown

4-6 Opponents 5-6

Bruschi

Grier

Law Meggett

Gash

0

Ö

0 Ö

0 0

Ō 0

0 Λ

0 ñ

Λ Λ Patriots 48 15 27 6 39/42 27/35 1 418 Opponents 34 14 17 3 28/28 23/29 1 313 2-Pt. Conversions: Byars, Coates, Gash, Martin, Team

4 Ō 4 Ō 0 104

Ō 0

Ō

Ō 6

0 6

56

24 14 14

Opponents

1997 FINAL STATISTICS (10-6)

HEAD COACH: PETE CARROLL • AFC EAST DIVISION CHAMPIONS • HOME STADIUM: FOXBORO STADIUM

	HE/	D CO	ACH	I: PETE CAI	RROLL •
Date	W/L	Score		Opp.	Att.
8/31	W	41-7		San Diego	60,190
9/07	W	31-6	at	Indianapolis	53,632
9/14	W	27-24 31-3		N.Y. Jets OT	60,072
9/21 9/28	W	31-3		Chicago Bye Week	59,873
10/06	L	13-34	at	Denver	75,821
10/12	W	33-6	αι	Buffalo	59,802
10/19	ï	19-24	at	N.Y. Jets	71,061
10/27	Ĺ			Green Bay	59,972
11/02	L	18-23	at	Minnesota	62,917
11/09	W	31-10	at	Buffalo	65,783
11/16	L	7-27	at	Tampa Bay	70,479
11/23	W	27-24		Miami	59,002
11/30	W	20-17		Indianapolis	58,507
12/07	W	26-20	at	Jacksonville	73,446
12/13 12/22	L W	21-24 14-12		Pittsburgh OT Miami	60,013
AFC PL			at	Miami	74,379
12/28	W	17-3		Miami	60,041
1/03	ï	6-7	at	Pittsburgh	61,228
TEAM S	CTATIC	TICC		PATS	OPP
		DOWNS		267	322
	hina	DO 11113		71	114
Pass				173	183
Pen				23	25
		Made/Att		88/218	90/233
	Down			40.4	38.6
		Made/Att		3/13	16/30
	Down			23.1	53.3
POSSE:				28:08 5014	31:52 5085
	Per G			313.4	317.8
	ı Plavs			960	1100
	. Per Pl			5.2	4.6
		USHING		1464	1616
	Per G			91.5	101.0
	l Rush			398	436
		ASSING		3550	3469
	. Per G			221.9	216.8
		rds Lost		30/258	45/303
	ss Yard			3808	3772
	Compl opletio			532/321 60.3	619/368 59.5
	Interc			15	59.5 19
PUNTS				79/45.2	74/44.4
NET PU				79/36.1	74/36.5
PENAL				99/845	106/763
FUMBL	ES/BA	LL LOST		17/7	29/13
TOUCH		IS		42	33
	hing			6	16
Pass				31	14
Retu	ırns		5	3	

SCORE BY PERIODS	1	2	3	4	OT TOTAL
Patriots	82	126	61	97	3 369
Opponents	60	39	89	98	3 289

SCORING	TD	Ru	Pa	Rt	PAT	FG	s	ΤP
Vinatieri	0	0	0	0	40/40	25/29	0	115
Coates	8	0	8	0			0	48
Brown	6	0	6	0			0	36
Martin	5	4	1	0			0	30
Byars	3	0	3	0			0	18
Gásh	3	0	3	0			0	18
Purnell	3	0	3	0			0	18
Brisby	2	0	2	0			0	12
Glenn	2	0	2	0			0	12
Jefferson	2	0	2	0			0	12
Meggett	2	0	2	0			0	12
Clay	1	0	0	1			0	6
Cullors	1	0	0	1			0	6
Grier	1	1	0	0			0	6
Hitchcock	1	0	0	1			0	6
Slade	1	0	0	1			0	6
Whigham	1	0	0	1			0	6
Patriots	42	6	31	5	40/40	25/29	1	369
Opponents	33	16	14	3	29/29	20/29	0	289
2-Pt. Conve	rsion	ıs: Te	eam	0-2.	Oppone	ents 1-4.		

RUSHING	NO	YDS	AVG	LG	TD
Martin	274	1160	4.2	70t	4
Cullors	22	101	4.6	24	0
Grier	33	75	2.3	12	1
Meggett	20	60	3.0	10	1
Bledsoe	28	55	2.0	8	0
Byars	11	24	2.2	5	0
Gash	6	10	1.7	4	0
Zolak	3	-3	-1.0	-1	0
Brown	1	-18	-18.0	-18	0
Patriots	398	1464	3.7	70t	6
Opponents	436	1616	3.7	34	16
RECEIVING	NO	YDS	AVG	LG	TD
Coates	66	737	11.2	35	8
Jefferson	54	841	15.6	76	2
Brown	41	607	14.8	67	6
Martin	41	296	7.2	22	1
Glenn	27	431	16.0	50	2
Brisby	23	276	12.0	31	2
Gash	22	154	7.0	19	3

opponents	300	3112	10.3	91	14
INTERCEPTIONS	NO	YDS	AVG	LG	TD
Clay	6	109	18.2	53t	1
Law	3	70	23.3	40	0
Milloy	3	15	5.0	15	0
Hitchcock	2	104	52.0	100t	1
Whigham	2	60	30.0	60t	1
Moore	2	7	3.5	7	0
Slade	1	1	1.0	1t	1
Patriots	19	366	19.3	100t	4
Opponents	15	213	14.2	45	2

19 203 10.7 49t

5 57 11.4 20t 3

2 8

321 3808

368 3773

4.0

11.9 76 31

10.3

9 9.0 9 0

6 0

Meggett

Purnell

Cullors

Patriots

Jells

NO YDS AVG NET TB IN20 LG BLK Tupa 78 3569 45.8 36.1 14 24 73 1 Patriots 78 3569 45.8 36.1 14 24 73 1 Opponents 74 3288 44.4 36.5 6 17 66

8

45

45 8 467

YDS

467

AVG IG TD

10.4 47 0

10.4 47 0

PIINT RETURNS NO

Meggett

Patriots

Opponents	38	11	11 437		26 0
KICK RETURNS	NO	YDS	AVG	LG	TD
Meggett	33	816	24.7	61	0
Cullors	15	386	25.7	86t	1
Canty	4	115	28.8	63	0
Coates	1	20	20.0	20	0
Patriots	53	1337	26.2	86t	1
Opponents	75	1651	22.0	92t	1

SACKS: Slade 9.0. Thomas 7.0. Bruschi 4.0. Johnson 4.0, Jones 4.0, Wheeler 4.0, Canty 2.0, McGinest 2.0, Whigham 2.0, Collins 1.5, Eaton 1.0, Israel 1.0, McGruder 1.0, Law 0.5; Patriots 45.0, Opponents 30.0.

FIELD GOALS	1-19	20-29	30-39	40-49	50+
Vinatieri	0/0	11/11	7/9	6/8	1/1
Team	0/0	11/11	7/9	6/8	1/1
Opponents	0/0	7/8	7/10	5/8	1/3

Vinatieri: (216,266) (216) (336,346) (276) (266,496) (20G,23G,41G,52G) (24G) (38G) (22G,25G) (42G,42N, 45N) () (36G,27G,30N) (32G,48G) (44G,41G, 33G,39G,32N)()().

OPPONENTS: () (456,38G) (276,29B) (38G) (21G,48N,33G) (34N) (35N,35G,68N,36N) (24G,23G,41G) (23G) (44G,44G) (25G) (24G,42N) (44N) (36G,34G,31G) (50G,41G,51N).

STARTERS:

1

OFFENSE: WR Shawn Jefferson (14); LT Bruce Armstrong (16); LG Max Lane (15), Heath Irwin (1); C Dave Wohlbaugh (14), Mike Gisler (2); RG Todd Rucci (16); RT Zefross Moss (15), M. Lane (1); TE Ben Coates (16); QB Drew Bledsoe (16); RB Curtis Martin (13), David Meggett (2), Derrick Cullors (1); FB Keith Byars (8), Sam Gash (5); 3rd WR Vincent Brisby (3); 2nd TE Lovett Purnell (2).

DEFENSE: LE Chris Sullivan (7), Ferric Collons (5), Mike Jones (4); LDT Mark Wheeler (14), Chad Eaton (1), M. Jones (1); RDT Henry Thomas (16); RE Willie McGinest (11), C. Sullivan (3), M. Jones (2); LLB Chris Slade (16); MLB Ted Johnson (16); RLB Todd Collins (15), Tedy Bruschi (1); LCB Ty Law (16); RCB Jimmy Hitchcock (15), Chris Canty (1); SS Lawyer Milloy (16); FS Willie Clay (16).

1997 Coaching Staff: Paul Boudreau. Offensive Line. Jeff Davidson, Tight Ends, Ray Hamilton, Defensive Line, Larry Kennan, Offensive Coordinator, Ron Lvnn. Defensive Backs, Johnny Parker, Strength/ Conditioning, Andre Patterson, Defensive Assistant, Bo Pelini, Linebackers, Dante Scarnecchia, Special Teams, Steve Sidwell, Defensive Coordinator, Carl Smith, Asst. Head Coach/Quarterbacks, Steve Walters, Wide Receivers, Kirby Wilson, Running Backs.

Pro Bowl (5): T Bruce Armstrong (6), QB Drew Bledsoe (3), TE Ben Coates (4), LB Chris Slade (1), SpT Larry Whigham (1).

PASSING	ATT	СМР	YARDS	CMP%	YDS/ATT	TD	TD%	INT	INT%	LG	SK/YDS	RATING
Bledsoe	522	314	3706	60.2	7.10	28	5.4	15	2.9	76	30/258	87.7
Zolak	9	6	67	66.7	7.44	2	22.2	0	0.0	20t	0/0	128.2
Meggett	1	1	35	100.0	35.0	1	100.0	0	0.0	35t	0/0	158.3
Patriots	532	321	3808	60.3	7.16	31	5.8	15	2.8	76	30/258	89.9
Opponents	619	368	3772	59.5	6.09	14	2.3	19	3.1	51	45/303	71.8

1998 FINAL STATISTICS (9-7)

HEAD COACH: PETE CARROLL • FOURTH IN AFC EAST (WILD CARD PLAYOFF QUALIFIER) • HOME STADIUM: FOXBORO STADIUM

HEAL	CO	ACH: P	EIE	CARRO	OLL •	FOURII	H IN AFC EAST	(N	/ILD	Ĺ,
Date	W/L	Score		Opp.		Att.	RUSHING		NO	
9/07	L	21-27	at	Denver		74,745	Edwards		291	
9/13	W	29-6		Indiana		60,068	Shaw		48	
9/20	W	27-16		Tennes		59,973	Cullors		18	
9/27				Bye We		E 0 470	Bledsoe		28	
10/04	W	30-27	at	New Or		56,172			6	
10/11	W	40-10		Kansas		59,749	Floyd			
10/19	Ļ	14-24 9-12		N.Y. Je		60,062	Jefferson		1	
10/25 11/01	L W	9-12 21-16	at	Miami		73,973	Carter		2	
11/01	W	10-41	at	Indiana Atlanta		58,056 59,790	Zolak		5	
11/15	Ĺ	10-41	at	Buffalo		72,020	Glenn		2	
11/23	w	26-23	αt	Miami		58,729	Tupa		2	
11/29	w	25-21		Buffalo		58,304	Patriots		403	
12/06	w	23-9	at	Pittsbu		58.632	Opponents		447	
12/13	ï	18-32	at	St. Lou		48,946	Фронсии		• • • •	
12/20	W	24-21		San Fra	ncisco		RECEIVING		NO	
12/27	L	10-31	at	N.Y. Jet	ts	74,302				
AFC PL	AYOFF	S					Coates		67	
1/03	L	10-25	at	Jackso	nville	72,559	Glenn		50	
_							 Edwards 		35	
TEAM S					ATS	0PP	Jefferson		34	
		DOWNS		2	281	305	Simmons		23	
Rush					68	76	Brown		23	
Pass				1	184	208	Carter		18	
Pena		Madalla		007	29	21	Cullors		14	
	Down: Down	Made/Att	I	90/2	237 8.0	98/230 42.6	Purnell		12	
		Made/Att			8.0 /21	42.6 4/14	Brisby		7	
	Down. Down				7.6	28.6	,		6	
POSSES				28:		31:26	Shaw			
TOTAL					40	5182	Ellard		5	
	Per G				1.3	323.9	Floyd		1	
	l Plays				999	1053	Patriots		295	
	Per P				5.1	4.9	Opponents 1 4 1		336	
NET YA	RDS R	USHING		14	80	1547		_		-
	Per G				2.5	96.7	INTERCEPTION	ONS	NO	,
	l Rush				103	447	Law		9	
		ASSING			60	3635	Milloy		6	
	Per G				8.8	227.2	Clay		3	
		rds Lost		40/3		36/222	Israel		3	
	s Yard				004	3857				
		etions		556/2	295 i3.1	570/336	Thomas		1	
	pletio Interc			5	17	58.9 24	Canty		1	
PUNTS				74/44		73/42.5	Whigham		1	
NET PU				74/35		73/34.9	Patriots		24	
PENAL1				108/8		104/787	Opponents		17	
		LL LOST			0/7	16/7				_
TOUCH					35	36	PUNTING	NO	YDS	
Rush		-			9	8	Tupa		3294	
Pass					23	26			3294	,
Retu					3	2	Opponents			
SCORE	BY PE	RIODS	1	2 3	4	OT TOTAL	Opponents	13	3100	_

SCORE BY PERIODS	1	2	3	4	ОТ	TOTAL
Patriots	60	116	62	99	0	337
Opponents	64	111	67	84	3	329

SCORING	TD	Ru	Pa	Rt	PAT	FG	s	ΤP
Vinatieri	0	0	0	0	32/32	31/39	0	127
Edwards	12	9	3	0			0	72
Coates	6	0	6	0			0	36
Glenn	3	0	3	0			0	18
Simmons	3	0	3	0			0	18
Brisby	2	0	2	0			0	12
Jefferson	2	0	2	0			0	12
Purnell	2	0	2	0			0	12
Brown	1	0	1	0			0	6
Cullors	1	0	1	0			0	6
Law	1	0	0	1			0	6
Milloy	1	0	0	1			0	6
Thomas	1	0	0	1			0	6
Patriots	35	9	23	3	32/32	31/39	0	337
Opponents	36	8	26	2	30/30	27/32	0	329
2-Pt. Conve	rsion	ıs: P	atrio	ts 1-	3, Oppor	1-1 nents	ŝ.	

RUSHING	NO	YDS	AVG	LG	TD
Edwards	291	1115	3.8	53	9
Shaw	48	236	4.9	71	0
Cullors	18	48	2.7	15	0
Bledsoe	28	44	1.6	10	0
Floyd	6	22	3.7	10	0
Jefferson	1	15	15.0	15	0
Carter	2	3	1.5	3	0
Zolak	5	0	0.0	4	0
Glenn	2	-1	-0.5	7	0
Tupa	2	-2	-1.0	-1	0
Patriots	403	1480	3.7	71	9
Opponents	447	1547	3.5	34t	8
RECEIVING	NO	YDS	AVG	LG	TD
Coates	67	668	10.0	33	6

Patriots Opponents	295 336	4004 3857	13.6 11.5	86t 84t	23 26
Floyd	1	6	6.0	6	0
Ellard	5	86	17.2	19	0
Shaw	6	30	5.0	11	0
Brisby	7	96	13.7	27	2
Purnell	12	92	7.7	22	2
Cullors	14	146	10.4	43	1
Carter	18	166	9.2	49	0
Brown	23	346	15.0	52	1
Simmons	23	474	20.6	63t	3
Jefferson	34	771	22.7	61t	2
Edwards	35	331	9.5	46	3
Glenn	50	792	15.8	86t	3

INTERCET HORS	no	103	AVU	LU	עו
Law	9	133	14.8	59t	1
Milloy	6	54	9.0	30t	1
Clay	3	19	6.3	19	0
Israel	3	13	4.3	12	0
Thomas	1	24	24.0	24t	1
Canty	1	12	12.0	12	0
Whigham	1	0	0.0	0	0
Patriots	24	255	10.6	59t	3
Onnononto	17	107	11 6	26	0

PUNTING	NO	YDS	AVG	NET	ΤB	IN20	LG	BLK	
Tupa	74	3294	44.5	35.4	9	13	64	0	
Patriots	74	3294	44.5	35.4	9	13	64	0	
Opponents	73	3100	42.5	34.9	8	20	58	0	

PUNT RETURNS	NO	FC	YDS	AVG	LG	TL
Brown	17	8	225	13.2	39	0
Canty	16	7	170	10.6	36	0
Clay	0	2	0		-	0
Patriots	33	17	395	12.0	39	0
Opponents	43	8	493	11.5	76	0
KICK RETURNS	NO	YDS	AV	'G LG		TD

		-			
KICK RETURNS	NO	YDS	AVG	LG	TD
Cullors	45	1085	24.1	68	0
Canty	11	198	18.0	29	0
Sullivan	2	14	7.0	9	0
Bruschi	1	4	4.0	4	0
Eaton	1	13	13.0	13	0
Shaw	1	16	16.0	16	0
Whigham	1	0	0.0	0	0
Patriots	62	1330	21.5	68	0
Opponents	71	1335	18.8	37	0

SACKS: Thomas 6.5, Eaton 6.0, Slade 4.0, McGinest 3.5, Spires 3.0, Bruschi 2.0, Israel 2.0, Johnson 2.0, Mitchell 2.0, Sullivan 2.0, Canty 1.0, C. Carter 1.0, Milloy 1.0; Patriots 36.0, Opponents 40.0.

FIELD GOALS	1-19	20-29	30-39	40-49	50+
Vinatieri	3/3	8/8	9/14	9/12	2/2
Patriots	3/3	8/8	9/14	9/12	2/2
Opponents	0/0	9/9	8/11	8/10	2/2

Vinatieri: (39N,37B) (196,236,526,42N) (436,416) (346,496,276) (326,386,276,206) () (45N,416,306,366) () (406) (39N,386,39N) (256,446,456,246) (446,47N) (216,296,356) (376,416,556,176) (32N,356) (196).

OPPONENTS: (536,426) () (346,266,456) (216,376) (336) (388,236) (486,386,256,436) (506) (478,406,326) (316,206,40N) (216) (35N,346,266,226) (496,266,436) (486) (31B) (366).

STARTERS:

OFFENSE: WR Shawn Jefferson (16); LT Bruce Armstrong (16); LG Max Lane (9), Damon Denson (4), Heath Irwin (3); C Dave Wohlabaugh (16); RG Todd Rucci (16); RT Zefross Moss (14), M. Lane (2); TE Ben Coates (14), Lovett Purnell (2); WR Terry Glenn (9), Tony Simmons (6), Vincent Brisby (1); 08 Drew Bledsoe (14), Scott Zolak (2); RB Robert Edwards (15), Harold Shaw (1); FB Tony Carter (7), Chris Floyd (2); 3rd TE Rod Rutledge (4), L. Purnell (3).

DEFENSE: DE Ferric Collons (13), Chris Sullivan (3); NT Chad Eaton (14), Mark Wheeler (1), Henry Thomas (1); DT H. Thomas (14), C. Sullivan (1), M. Wheeler (1); Elephant Willie McGinest (8), C. Sullivan (6), Brandon Mitchell (1), Greg Spires (1); SLB Chris Slade (15), Vernon Crawford (1); MLB Ted Johnson (13), Marty Moore (2), Todd Collins (1); WLB T. Collins (9), Tedy Bruschi (7); LCB Ty Law (16); RCB Chris Canty (9), Steve Israel (7); SS Lawyer Milloy (16); FS Willie Clay (16).

1998 Coaching Staff: Paul Boudreau, Offensive Line, Jeff Davidson, Asst. Offensive Line, Ray Hamilton, Defensive Line, Ron Lynn, Defensive Backs, Johnny Parker, Strength/ Conditioning, Bo Pelini, Linebackers, Jack Reilly, Quarterbacks, Dante Scarmecchia, Special Teams, Steve Sidwell, Defensive Coordinator, Carl Smith, Tight Ends, DeWayne Walker, Defensive Assistant - Secondary, Steve Walkers, Wide Receivers, Kirby Wilson, Running Backs, Ernie Zampese, Offensive Coordinator.

Pro Bowl (3): TE Ben Coates (5), CB Ty Law (1), SS Lawyer Milloy (1).

PASSING	ATT	СМР	YARDS	CMP%	YDS/ATT	TD	TD%	INT	INT%	LG	SK/YDS	RATING
Bledsoe	481	263	3633	54.7	7.55	20	4.2	14	2.9	86t	36/295	80.9
Zolak	75	32	371	42.7	4.95	3	4.0	3	4.0	61t	4/49	54.9
Patriots	556	295	4004	53.1	7.20	23	4.1	17	3.1	86t	40/344	77.4
Opponents	570	336	3857	58.9	6.77	26	4.6	24	4.2	84t	36/222	77.1

1999 FINAL STATISTICS (8-8)

HEAD COACH: PETE CARROLL • TIED FOURTH IN AFC EAST • HOME STADIUM: FOXBORO STADIUM

IG TD

9 0 12 0

6 0

8 0

-1 Λ

16 TD

17 n

2 0

8 0

0 0

0 0

1t 1

8

0

Λ

0

0

9

4

6

1

2

2

0

1

0

0

0

19

23

TD

2

		TEAD (LUF	ICH: PEI	E CAKKULL	• HED LOOP	(III	IN AF	C EAS	1.1
Date	W/L	Score		Opp.	Att.	RUSHING	NO	YDS	AVG	LG
9/12	W	30-28	at	N.Y. Jets	78,227	Allen	254	896	3.5	39
9/19	W	31-28		Indianapoli	s 59,640	Faulk	67	227	3.4	43
9/26	W	16-14		N.Y. Giants	59,169	Warren	35	120	3.4	18
10/03	W	19-7	at	Cleveland	72,368	Bledsoe	42	101		25
10/10	L	14-16	at	Kansas City		T. Carter	6	26	4.3	9
10/17	L	30-31		Miami	60,006		9	20	2.6	12
10/24	W	24-23		Denver	60,011	Shaw				
10/31	W	27-3	at	Arizona	55,830	L. Johnson	2	13	6.5	13
11/07				Bye Week		Floyd	6	12	2.0	6
11/15	L	17-24		N.Y. Jets	59,077	Ellison	2	10	5.0	8
11/21	L	17-27	at	Miami	74,295	C. Carter	0	0		
11/28	L	7-17	at	Buffalo	72,111	Friesz	2	-2	-1.0	-1
12/05	W	13-6		Dallas	58,444	Patriots	425	1426	3.4	43
12/12	L	15-20	at	Indianapoli		Opponents	486	1795	3.7	60
12/19	Ļ	9-24	at	Philadelphi		орронения			0.,	
12/26 1/02	L W	10-13 20- 3		Buffalo OT Baltimore	55,014	RECEIVING	NO	YDS	AVG	LG
1/02	W	20- 3		baitiiiioie	50,263	Glenn	69	1147	16.6	67
TEAM S	CTATIC	TICC		PATS	OPP					
		DOWNS		280	281	Jefferson	40	698	17.5	68t
	hina	DOMAS		72	106	Brown	36	471	13.1	37
	sing			184	154	Coates	32	370	11.6	27
Pen				24	21	Warren	29	262	9.0	21
		Made/Att		79/223	81/231	T. Carter	20	108	5.4	20
	Down			35.4	35.1	Simmons	19	276	14.5	58t
		Made/Att		4/13	5/18	Brisby	18	266	14.8	40
	Down			30.8	27.8	Allen	14	125	8.9	38
POSSE				28:49	31:11	Faulk	12	98	8.2	19
TOTAL				5062	4808	Rutledge	7	66	9.4	13
Ava	. Per G	ame		316.4	300.5		4	50	12.5	23
	al Plays			1021	1048	Ellison				
Avg	. Per Pl	lay		5.0	4.6	Shaw	2	31	15.5	29
NET YA	ARDS R	USHING		1426	1795	Floyd	2	16	8.0	11
	. Per G			89.1	112.2	Bartrum	1	1	1.0	1t
	al Rush			425	486	Patriots	305	3985	13.1	68t
		ASSING		3636	3013	Opponents	293	3281	11.2	69t
	. Per G			227.3	188.3					
		rds Lost		56/349	42/268	INTERCEPTIONS	NO	YDS	AVG	LG
	ss Yard			3985	3281	Milloy	4	17	4.3	17
	/Compl			540/305	520/293	Serwanga	3	2	0.7	2
	npletio			56.5	56.3	C. Carter	3	13	4.3	8
	Interc			21	16	Law	2	20	10.0	27t
PUNTS				90/41.5	95/41.2		1	57		57t
NET PU				90/34.6	95/33.7	Katzenmoyer			57.0	
PENAL		AKDS LL LOST		95/812 27/12	102/775 29/15	Bruschi	1	1	1.0	1
TOUCH				32	29/15 30	Israel	1	0	0.0	0
Rushin		13		32 9	6	Slade	1	0	0.0	0
Passino				19	23	Patriots	16	110	6.9	57t
Returns				4	1	Opponents	21	299	14.2	84
SCORE	BY PE	RIODS	1	2 3 4	OT TOTAL	PUNTING NO	YDS	AVG N	IET TB	IN20

2 84 70 101 56 54

SCORING	TD	Ru	Pa	Rt	PAT	FG	5	ΤP
Vinatieri	0	0	0	0	29/30	26/33	0	107
Allen	9	8	1	0			0	54
Jefferson	6	0	6	0			0	36
Glenn	4	0	4	0			0	24
Coates	2	0	2	0			0	12
Faulk	2	1	1	0			0	12
Simmons	2	0	2	0			0	12
Bartrum	1	0	1	0			0	6
Brown	1	0	1	0			0	6
Eaton	1	0	0	1			0	6
Katzenmoyer	1	0	0	1			0	6
Law	1	0	0	1			0	6
McGinest	1	0	0	1			0	6
Warren	1	0	1	0			0	6
Patriots	32	9	19	4	29/30	26/33	0	299
Opponents	30	6	23	1	27/27	25/30	1	284

2-Pt. Conversions: Team 0-2, Opponents 0-3.

N20 LG BIK L. Johnson 90 3735 41.5 34.6 14 23 58 0 Patriots 90 3735 41.5 34.6 14 23 58 Opponents 95 3914 41.2 33.7 11 20 65 1

PIINT RETURNS NO YDS AVG IG TD 38 13 405 10.7 52 0 Brown 9 0 20 0 Faulk 10 4 90 **Patriots** 48 17 495 10.3 52 0 **Opponents** 36 20 345 9.6 45 0

KICK RETURNS VDS AVG NO LG TD Faulk 39 943 24.2 95 n Brown 8 33.9 54 Simmons 6 132 22.0 29 0 28 Jones 113 22.6 0 Warren 25 12.5 16 0 **Fllison** 13.0 13 Sullivan 1.0 0 1498 **Patriots** 62 24.2 95 0 **Opponents** 64 1441 22.5 58 O

SACKS: McGinest 9.0, Slade 4.5, Katzenmoyer 3.5, Eaton 3.0, Mitchell 3.0, Thomas 3.0, Whigham 3.0, Bruschi 2.0, Collons 2.0, T. Johnson 2.0, Milloy 2.0, C. Carter 1.0, Israel 1.0, Serwanga 1.0, Sullivan 1.0, Law 0.5, Spires 0.5, Team 42.0, Opponents 56.0

FIELD GOALS 1-19 20-29 30-39 40-49 50+ Vinatieri 1/1 14/14 5/7 5/9 1/2 **Patriots** 1/1 14/14 5/7 5/9 1/2 1/3 2/2 11/11 5/6 6/8 Opponents

Vinatieri: (33G,21G,23G) (26G) (386 196 416) (22G,21G,42N) (48N,32N) (41G,39G,34G) (28G) () (22G) (27G) () (41G,23G) (28G,28G,26G) (23G,43G,56N,46G) (44N,38G,33N,44N) (25G,51G)

OPPONENTS: () () (41N) (38N) (22G,41G,23G) (20G.33G.45G.45G.41G.53G) (40G.28G.30G.59N) (24G) (26G) (19G,23G) (28G) (20G,43N,34G) (28G,31G) (43G,51N) (39G,23G) (19G).

STARTERS:

OFFENSE: WR Shawn Jefferson (16): LT Bruce Armstrong (16); LG Heath Irwin (13), Max Lane (3); C Damien Woody (16); RG Todd Rucci (14); M. Lane (2); RT Zefross Moss (13), M. Lane (2), Ed Ellis (1); TE Ben Coates (15), Rod Rutledge (1); WR Terry Glenn (13), Vincent Brisby (1), Troy Brown (1) Tony Simmons (1), QB Drew Bledsoe (16); RB Terry Allen (13), Kevin Faulk (2), Lamont Warren (1); FB Tony Carter (14); 3rd TE R. Rutledge (1); 2nd RB I Warren (1)

DEFENSE: DE Brandon Mitchell (16); NT Chad Eaton (16); DT Henry Thomas (16); Elephant Willie McGinest (16); SLB Chris Slade (16); MLB Andy Katzenmoyer (11), Ted Johnson (5): WLB Tedy Bruschi (14), Marty Moore (2): LCB Ty Law (13), Kato Serwanga (3); RCB Steve Israel (13), Tebucky Jones (2), Terry Billups (1): SS Lawyer Milloy (16): FS Chris Carter (15), Tony George (1).

1999 Coaching Staff: Jeff Davidson, Asst. Offensive Line, Ivan Fears, Wide Receivers, Ray Hamilton, Defensive Line, Ron Lynn, Defensive Backs, Johnny Parker, Strength/ Conditioning, Bo Pelini, Linebackers, Jack Reilly, Quarterbacks, Dante Scarnecchia, Offensive Line, Brad Seely, Special Teams, Steve Sidwell, Defensive Coordinator, Carl Smith, Tight Ends, DeWayne Walker, Defensive Assistant - Secondary, Kirby Wilson, Running Backs, Ernie Zampese, Offensive Coordinator.

Pro Bowl (2): WR Terry Glenn (1), SS Lawyer Milloy (2).

PASSING	ATT	СМР	YARDS	СМР%	YDS/ATT	TD	<i>TD</i> %	INT	INT%	LG	SK/YDS	RATING
Bledsoe	539	305	3985	56.6	7.39	19	3.5	21	3.9	68t	55/ 342	75.6
Brown	1	0	0	0.0	0.00	0	0.0	0	0.0	0	0/0	39.6
Warren	0	0	0			0		0			1/7	
Patriots	540	305	3985	56.5	7.38	19	3.5	21	3.9	68t	56/349	75.4
Opponents .	520	293	3281	56.3	6.31	23	4.4	16	3.1	69t	42/ 268	77.3

2000 FINAL STATISTICS (5-11)

HEAD COACH: BILL BELICHICK • FIFTH IN AFC EAST • HOME STADIUM: FOXBORO STADIUM

Date 9/03 9/11 9/17 9/24 10/01 10/08 10/15 10/22 11/05 11/12 11/19 11/23 12/04 12/17 12/24	W/L	Score 16-21 19-20 13-21 3-10 28-19 24-16 17-34 23-30 13-16 11-19 16-13 9-34 30-24 17-24 13-10 24-27	at at at at at	Opp. Tampa Bay N.Y. Jets Minnesota Miami Denver Indianapolis N.Y. Jets Indianapolis N.Y. Jets Indianapolis N.Y. Jets Cleveland Cincinnati Detroit Kansas City Chicago Buffalo OT Miami	Att. 60,292 77,687 60,292 73,344 75,684 60,292 60,292 72,618 60,292 77,923 60,292 66,944 47,230 60,292
Rusis Passa Penia 3rd 4th 4th 4th POSSE: TOTAL I Avg. Tota Avg. NET YA Avg. Saci Gro. Att.// Com Had	FIRST I hing sing Down: Down I Down I Down I Per Ga I Plays Per FI I Rush RDS P. Per Ga Ked/Yan Lord July P. Ked Ga July P. Ked Ga July P. Ked Ga July P. July	Made/Att Pct. Made/Att Pct. Made/Att Pct. AVG. AVG. AVG. AVG. AVG. AVG. AVG. AVG		PATS 283 80 172 31 81 20234 35.0 13/26 50.0 28:56 4571 285.7 1037 1037 44 1390 424 3181 198.8 48/280 3461 555/328 552.1 15	0PP 326 108 184 34 103/237 43.5 9/10 900 31:04 5353 334.6 5.0 1831 114.4 495 3522 220.1 29/172 5984 54/321 59.0
Rusi Pass Retu	INTING FIES/YA ES/BA DOWN hing sing irns	AVG. ARDS LL LOST	1	90/36.8 99/815 23/10 28 9 18 1	87/40.4 87/31.9 95/897 27/13 38 12 23 3

Patriots Opponents			76 53	86 122	30 52			276 338
SCORING	TD	Ru	Pa	Rt	PAT	FG	s	ΤP
Vinatieri	0	0	0	0	25/25	27/33	0	106
Glenn	6	0	6	0			0	36
Faulk	5	4	1	0			0	32
Brown	5	0	4	1			0	30
Redmond	3	1	2	0			0	18
Bjornson	2	0	2	0			0	12
Bledsoe	2	2	0	0			0	12
Carter	2	2	0	0			0	12
Wiggins	1	0	1	0			0	6
Rutledge	1	0	1	0			0	6
Simmons	1	0	1	0			0	6
Patriots	28	9	18	1	25/25	27/33	0	276
Opponents	38	12	23	3	34/34	24/32	1	338
2-Pt. Conve	rsion	ıs: P	atrio	ts 1-	3 (Faulk	d), Oppo	nent	s 1-4.

RUSHING	NO.	YDS	AVG	LG	TD
Faulk	164	570	3.5	18	4
Redmond	125	406	3.2	20	1
Bledsoe	47	158	3.4	16	2
Carter	37	90	2.4	9	2
Pass	18	58	3.2	11	0
Brown	6	46	7.7	35	0
Glenn	4	39	9.8	35	0
Shaw	9	12	1.3	5	0
Bishop	7	-1	1	2	0
R. Harris	3	14	4.7	7	0
Floyd	2	-1	5	0	0
L. Johnson	2	-1	5	0	0
Patriots	424	1390	3.3	35	9
Opponents	495	1831	3.7	32	12
RECEIVING	NO	YDS	AVG	LG	TD

RECEIVING	NU	τυσ	AVG	LU	ıυ
Brown	83	944	11.4	44t	4
Glenn	79	963	12.2	39t	6
Faulk	51	465	9.1	52t	1
Bjornson	20	152	7.6	19	2
Redmond	20	126	6.3	20	2
Wiggins	16	203	12.7	59	1
Rutledge	15	103	6.9	16	1
Simmons	14	231	16.5	46	1
Carter	9	73	8.1	21	0
Calloway	5	95	19.0	28	0
Jackson	5	44	8.8	13	0
Pass	4	17	4.3	15	0
S. Davis	2	12	6.0	9	0
Shaw	2	11	5.5	8	0
R. Harris	2	1	0.5	2	0
Floyd	1	21	21.0	21	0
Patriots	328	3461	10.6	59	18
Opponents	321	3694	11.5	81t	23
INTERCEPTIONS	NO	YDS	AVG	LG	TD
Law	2	32	16.0	32	0
Jones	2	20	10.0	20	0
Milloy	2	2	1.0	2	0
Smith	1	56	56.0	56	0
Langham	1	24	24.0	24	0
Thomas	1	16	16.0	16	0
A. Harris	1	11	11.0	11	0
Patriots	10	161	16.1	56	0

PUNTING	NO	YDS	AVG	NET	TB	IN20	LG	BLK
L. Johnson	89	3798	42.7	36.8	5	31	62	1
Patriots	90	3798	42.2	36.8	5	31	62	1
Opponents	87	3513	40.4	31.9	9	23	62	0

15

Opponents

208 13.9 101t

PUNT RETURNS	NO	FC	YDS	AVG	LG	TD
Brown	39	19	504	12.9	66t	1
Faulk	6	3	58	9.7	35	0
Patriots	45	22	562	12.5	66t	1
Opponents	43	21	384	8.9	56	0

SACKS: McGinest 6.0, Spires 6.0, Thomas 4.5, Slade 4.0, Eaton 2.5, Serwanga 2.0, Hamilton 1.5, Bruschi 1.0, A. Harris 1.0, T. Johnson 0.5, Patriots 29.0, Opponents 48.0.

Opponents .	62	1350	21.8	87t	1
Patriots	64	1335	20.9	47	0
Redmond	1	25	25.0	25	0
Hamilton	1	0	0.0	0	0
Carter	1	16	16.0	16	0
S. Davis	2	45	22.5	32	0
Bruschi	2	13	6.5	7	0
Brown	2	15	7.5	9	0
Simmons	4	82	20.5	39	0
Jackson	13	323	24.8	47	0
Faulk	38	816	21.5	40	0
KICK RETURNS	NO	YDS	AVG	LG	TD

FIELD GOALS	1-19	20-29	30-39	40-49	50 +
Vinatieri	0/0	11/13	8/9	7/8	1/3
Patriots	0/0	11/13	8/9	7/8	1/3
Opponents	1/1	5/7	11/13	7/11	0/0

Vinatieri: (306,55N) (326,356,306,336,29N) (44N) (406,53N) () (216) (236) (276,266,286) (486,436) (386) (386,216,226) (246,476,436) (486,536,37N,276) (406) (226,27N,246) (336).

OPPONENTS: () () () (436) (206,43N) (336,336,346) (386,46N,276) (366) (196,486,326) (396,436,356,356) (286,30N,456) (316,366) (426) (246,47N) (256,23B,30B) (476,47N,28N,496).

STARTERS:

OFFENSE: WR Troy Brown (15); LI Bruce Armstrong (16); LG Joe Andruzzi (11), Adrian Klemm (3), Derrick Fletcher (2); C Damien Woody (16); BG Sale Isaia (14), Max Lane (2); RT Grant Williams (8), Greg Robinson-Randall (4), M. Lane (3), A. Klemm (1); TE Rod Rutledge (10), Eric Bjornson (6); WR Terry Glenn (16); OB Drew Bledsoe (16); R8 Kevin Faulk (9), J.R. Redmond (5), Patrick Pass (2); FB Tony Carter (6); Znd TE Jermaine Wiggins (2), R. Rutledge (1), Chris Eitzmann (1); 3rd WR Chris Calloway (2) Curtis Jackson (2), Tony Simmons (2), Shockmain Davis (1).

DEFENSE: DE/OLB Willie McGimest (14), Brandon Mitchell (I), Greg Spires (I); DE B. Mitchell (B), Garrett Johnson C.Q. Chad Eaton (I), G. Spires (I), Henry Thomas (I); TC. Eaton (12), H. Thomas (4); RDE Bobby Hamilton (16), SLB Chris Slade (15); ILB Ted Johnson (11), Rob Holmberg (B), Andy Katzenmoyer (I); WLB Tedy Bruschi (16); 4th LB A. Katzenmoyer (2), R. Holmberg (I); LCB Ty Law (IS), Antonio Langham (I); RCB Otis Smith (12), A. Langham (4); SS Lawyer Milloy (16), FS Tebucky Jones (9), Larry Whigham (4), O. Smith (12), A. Langham (1); 5th DB A. Langham (1), C. A. Langham (1), Sth DB A. Langham (1), Shandam

2000 Coaching Staff: Ned Burke, Coaching Assistant: Brian Daboll, Coaching Assistant; Jeff Davidson, Assistant Offensive Line; Van Fears, Wide Receivers; Mark Jackson, coaching assistant; Pepper Johnson, Assistant Linebackers; Eric Mangini, Defensive Backs; Randy Melvin, Defensive Line; Markus Paul, Assistant Strength and Conditioning; Dick Rehbein, Quarterbacks; Rob Ryan, Linebackers; Dante Scarmecchia, Assistant Head Coach' Offensive Line; Brad Seely, Special Teams; DeWayne Walker, Defensive Assistant; Charlie Weis, Offensive Coordinator/ Running Backs; Mike Woicik, Strength and Conditioning.

Pro Bowl (0)

2

PASSING	ATT	CMP	YARDS	CMP%	YDS/ATT	TD	<i>TD</i> %	INT	INT%	LG	SK/YDS	RATING
Bledsoe	531	312	3291	58.8	6.20	17	3.2	13	2.4	59	45/ 264	77.3
Friesz	21	11	66	52.4	3.14	0	0.0	1	4.8	17	3/16	39.0
Bishop	9	3	80	33.3	8.89	1	11.1	1	11.1	44t	0/0	64.4
Brady	3	1	6	33.3	2.00	0	0.0	0	0.0	6	0/0	42.4
L. Johnson	1	1	18	100.0	18.00	0	0.0	0	0.0	18	0/0	118.8
Patriots	565	328	3461	58.1	6.13	18	3.2	15	2.7	59	48/ 280	75.5
Opponents	544	321	3694	59.0	6.79	23	4.2	10	1.8	81t	29/ 172	86.0

2001 FINAL STATISTICS (11-5)

HEAD COACH: BILL BELICHICK • AFC EAST DIVISION CHAMPIONS • HOME STADIUM: FOXBORO STADIUM

	HEA	U CUA	LH:	RILL RELI	CHICK
Date	W/L	Score		Opp.	Att.
9/09	L	17-23	at	Cincinnati	51,521
9/23	L	3-10		N.Y. Jets	60,292
9/30	W	44-13		Indianapolis	60,292
10/07	L	10-30	at	Miami	73,024
10/14	W	29-26		San Diego OT	60,292
10/21	W	38-17	at	Indianapolis	56,022
10/28	L	20-31	at	Denver	74,750
11/04	W	24-10	at	Atlanta	45,572
11/11	W	21-11		Buffalo	60,292
11/18	L	17-24		St. Louis	60,292
11/25	W	34-17		New Orleans	60,292
12/02	W	17-16	at	N.Y. Jets	78,712
12/09	W	27-16		Cleveland	60,292
12/16	W	12-9	at	Buffalo OT	45,527
12/22	W	20-13		Miami BYE WEEK	60,292
1/06	W	38-6	at	Carolina	71,907
AFC PL	.AYOFI				,
1/19	W	16-13		Oakland OT	60.292
1/27	W	24-17	at	Pittsburgh	64,704
SUPER	BOWL	XXXVI (a	at Nev	w Orleans, La.)	
2/03	W	20-17		St. Louis	72,922
TEAM :	STATIS	TICS		PATS	OPP
TOTAL	FIRST	DOWNS		292	303
Rus	hing			101	99
Pas	sing			163	171
Pen	alty			28	33
		Made/At	t	91/221	80/215
	Down			41.2	37.2
		Made/Att	İ	7/17	5/15
	Down			41.2	33.3
POSSE				30:48	29:12
TOTAL				4882	5352
	Per G			305.1	334.5
	I Plays			1001	1016
	. Per Pl			4.9	5.3
		USHING		1793	1855
	Per G			112.1	115.9
	l Rush	es Assing		473 3089	429 3497
	. Per G			193.1	218.6
		rds Lost		46/237	41/234
	ss Yard			3326	3731
	Compl			482/306	546/299
	pletio			63.5	54.8
	Interc			15	22
PUNTS				74/41.1	73/39.5
NET PL				74/38.1	73/31.6
PENAL				92/802	93/839
		LL LOST		29/13	23/13
TOUCH	DOWN	IS		43	26
Rus	hing			15	7
Pas	sing			21	15
Reti	ırns			7	4

SCORE BY PERIOD.	51	2	3	4	OΤ	TOTAL	
Patriots	74	133	58	100	6	371	
Opponents	54	51	94	73	0	272	

SCORING	TD	Ru	Pa	Rt	PAT	FG	S	ΤP
Vinatieri	0	0	0	0	41/42	24/30	0	113
A. Smith	13	12	1	0			0	78
Brown	7	0	5	2			0	42
Patten	5	1	4	0			0	30
Wiggins	4	0	4	0			0	24
M. Edwards	3	1	2	0			0	18
Faulk	3	1	2	0			0	18
Law	2	0	0	2			0	12
O. Smith	2	0	0	2			0	12
Buckley	1	0	0	1			0	6
Glenn	1	0	1	0			0	6
C. Johnson	1	0	1	0			0	6
Pass	1	0	1	0			0	6
Patriots	43	15	21	7	41/42	24/30	0	371
Opponents	26	7	15	4	22/22	30/41	0	272
2-Pt. Conve	rsion	ıs: P	atrio	ts 0	-1, Oppo	nents 2-	4	

DECEIVING	NO	vnc	AVC	IC	TD
Opponents	429	1855	4.3	58	7
Patriots	473	1793	3.8	44	15
L. Johnson	1	-19	-19.0	-19	0
Pass	1	7	7.0	7	0
Bledsoe	5	18	3.6	8	0
Brady	36	43	1.2	12	0
Patten	5	67	13.4	29t	1
Brown	11	91	8.3	31	0
Redmond	35	119	3.4	16	0
M. Edwards	51	141	2.8	14	1
Faulk	41	169	4.1	24	1
A. Smith	287	1157	4.0	44	12
RUSHING	NO	YDS	AVG	LG	TD

RECEIVING	NO	YDS	AVG	LG	TL
Brown	101	1199	11.9	60t	į
Patten	51	749	14.7	91t	4
Faulk	30	189	6.3	28	2
M. Edwards	25	166	6.6	17	1
A. Smith	19	192	10.1	41t	
Glenn	14	204	14.6	23	
Wiggins	14	133	9.5	31	4
C. Johnson	14	111	7.9	24t	
Redmond	13	132	10.2	17	(
Pass	6	66	11.0	23t	
Rutledge	5	35	7.0	9	(
Small	4	29	7.3	11	(
Emanuel	4	25	6.3	16	(
Coleman	2	50	25.0	46	(
Jackson	2	16	8.0	12	(
Brady	1	23	23.0	23	(
Cox	1	7	7.0	7	(
Patriots	306	3326	10.9	91t	2
Opponents	299	3731	12.5	68	15

Opponents	15	273	18.2	49t	2
Patriots	22	422	19.2	78t	5
T. Jones	1	-4	-4.0	-4	0
Stevens	1	9	9.0	9	0
Phifer	1	14	14.0	14	0
Pleasant	2	0	0.0	0	0
Bruschi	2	7	3.5	4	0
Milloy	2	21	10.5	21	0
Vrabel	2	27	13.5	15	0
Buckley	3	76	25.3	52t	1
Law	3	91	30.3	46t	2
O. Smith	5	181	36.2	78t	2

AVG LG TD

INTERCEPTIONS NO YDS

PUNTING	NO	YDS	AVG	NET	ΤB	IN20	LG	BLK
Walter	49	1964	40.1	38.1	2	24	58	0
L. Johnson	24	1045	43.5	38.3	3	3	76	0
Vinatieri	1	33	33.0	33.0	0	1	33	0
Patriots	74	3042	41.1	38.1	5	28	76	0
	70	2005	20 5	24.0	-	40		•

PUNT RETURNS	NO	FC	YDS	AVG	LG	TD
Brown	29	15	413	14.2	85t	2
Faulk	4	0	27	6.8	10	0
Patriots	33	15	440	13.3	85t	2
Opponents	26	17	124	4.8	26	0

SACKS: Hamilton 7.0, McGinest 6.0, Pleasant 6.0, Milloy 3.0, Seymour 3.0, Vrabel 3.0, Bruschi 2.0, Phifer 2.0, 0.Smith 2.0, Buckley 1.0, T. Jones 1.0, Law 1.0, Mitchell 1.0, Parker 1.0, Patriots 41.0,0pponents 46.0

KICK RETURNS	NO	YDS	AVG	LG	TD
Faulk	33	662	20.1	42	0
Pass	10	222	22.2	33	0
Kelly	7	123	17.6	28	0
Jackson	2	30	15.0	19	0
Patten	2	44	22.0	24	0
Redmond	2	57	28.5	30	0
Brown	1	13	13.0	13	0
Bruschi	1	10	10.0	10	0
M. Edwards	1	23	23.0	23	0
Patriots	59	1184	20.1	42	0
Opponents	75	1658	22.1	64	0

FIELD GOALS	1-19	20-29	30-39	40-49	50+
Vinatieri	1/1	8/8	7/8	7/12	1/1
Patriots	1/1	8/8	7/8	7/12	1/1
Opponents	2/2	11/12	8/9	7/14	2/4

Vinatieri: (396) (246) (476,486,356) (376) (266, 44N,236,446) (436) (246,446) (486) (43N,45N) (336) (46N) (286) (546,386,39N,48N) (406,326,256,236) (326,236) (196).

 OPPONENTS:
 (366,476,336)
 (266)
 ()
 (196,346,276)

 (216,36N,276,59N)
 (468,426,258,426,246)
 (506)

 (58N,49N)
 (42N,356)
 (48N,438,316)

 (196,406,506)
 (276,396,226)
 (43N,416,256,416)

 (366,366)
 (296,406)
 (43N,416,256,416)

STARTERS.

OFFEMSE: WR Troy Brown (13), Charles Johnson (1), David Patten (1); LT Matt Light (12), Grant Williams (4); L6
Mike Compton (15), Danien Woody (1); C D. Woody (14),
M. Compton (1), Grey Ruegamer (1); R6 Joe Andruzzi (16);
RT Greg Robinson-Randall (16); TE Rod Rutledge (13),
Jermaine Wiggins (3); WR D. Patten (13), Bert Emanuel
(1); OB Tom Brady (14), Drew Bledsoe (2); R8 Antowain
Smith (15), Kevin Faulk (1); FB Marc Edwards (13); 2nd
TE. J. Wiggins (3), R. Rutledge (1); 3rd WR C. Johnson (3);
L. Glenn (1).

DEFENSE: DE Bobby Hamilton (15), Willie McGinest (1); NI/DI Brandom Mitchell (11), Richard Seymour (3), Jace Sayler (1), DEI/O Anthony Pleasant (9), R. Seymour (7); OLB/DE A. Pleasant (7), Mike Vrabel (6), W. McGinest (3); LIB/OLB Bryan Cox (7), M. Vrabel (6), W. McGinest (1); LIB/MLB Tedy Bruschi (9), Ted Johnson (5); OLB Roman Phifer (16); LCB Ty Law (16); RCB Otts Smith (16), Terrell Buckley (1); SS Lawyer Milloy (16); FS Tebucky Jones (12), Matt Stevens (3); 5th DB Brennec Shaw (4), Antwan Harris (1); 6th DB M. Sevens (1).

2001 Coaching Staff: Ned Burke, Coaching Assistant; Romeo Crennel, Defensive Coordinator, Brian Daboll, Coaching Assistant; Jeff Davidson, Assistant Offensive Line; Ivan Fears, Wide Receivers; Pepper Johnson, Inside Linebackers; Eric Mangini, Defensive Backs; Randy Melvin, Defensive Line; Markus Paul, Assistant Strength and Conditioning; Rob Ryan, Outside Linebackers; Dante Scarnecchia, Assistant Head Coach/Offensive Line; Brad Seely, Special Teams; Charlie Weis, Offensive Coordinator/ Running Backs; Mike Woicik, Strength and Conditioning.

Pro Bowl (4): QB Tom Brady (1), WR Troy Brown (1), CB Ty Law (2), S Lawyer Milloy (3).

PASSING	ATT	СМР	YARDS	CMP%	YDS/ATT	TD	<i>TD</i> %	INT	INT%	LG	SK/YDS	RATING
Brady	413	264	2843	63.9	6.88	18	4.4	12	2.9	91t	41/216	86.5
Bledsoe	66	40	400	60.6	6.06	2	3.0	2	3.0	58	5/21	75.3
Patten	2	1	60	50.0	30.00	1	50.0	1	50.0	60t	0/0	95.8
Faulk	1	1	23	100.0	23.00	0	0.0	0	0.0	23	0/0	118.8
Patriots	482	306	3326	63.5	6.90	21	4.4	15	3.1	91t	46/237	85.3
Opponents	546	299	3731	54.8	6.83	15	2.7	22	4.0	68	41/234	68.6

2002 FINAL STATISTICS (9-7)

HEAD COACH: BILL BELICHICK • SECOND IN AFC EAST • HOME STADIUM: GILLETTE STADIUM

Date W/I	Score		Opp.	Att.
9/09 W	30-14		Pittsburgh	68,436
9/15 W	44-7	at	N.Y. Jets	78,726
9/22 W	41-38		Kansas City OT	68,436
9/29 L	14-21	at	San Diego	66,463
10/06 L	13-26	at	Miami	73,369
10/13 L	10-28		Green Bay	68,436
			BYE WEEK	
10/27 L	16-24		Denver	68,436
11/03 W	38-7	at	Buffalo	73,448
11/10 W	33-30	at	Chicago	63,105
11/17 L	20-27	at	Oakland	62,552
11/24 W	24-17		Minnesota	68,436
11/28 W	20-12	at	Detroit	62,109
12/08 W	27-17		Buffalo	68,436
12/16 L	7-24	at	Tennessee	68,809
12/22 L	17-30		N.Y. Jets	68,436
12/29 W	27-24		Miami OT	68,436
TEAM STATI	STIFS		PATS	OPP
TOTAL FIRST			304	315
Rushina	DOMAS		99	129
Passing			184	158
Penalty			21	28
	: Made/At		94/220	95/221
3rd Down		L	42.7	43.0
	: Made/Att		9/20	10/16
4th Down			45.0	62.5
POSSESSIOI			29:11	30:49
TOTAL NET Y			5085	5377
Avg. Per			317.8	336.1
Total Play	sume s		1031	1032
Ava. Per l			4.9	5.2
NET YARDS			1508	2198
Avg. Per			94.3	137.4
Total Rus			395	467
NET YARDS			3577	3179
Avg. Per			223.6	198.7
Sacked/Y			31/190	34/199
Gross Yar			3767	3378
Att./Comp			605/374	531/314
Completi	netions on Det		61.8	59.1
Had Inter			14	18
PUNTS/AVEI			71/38.4	68/39.4
NET PUNTIN			71/33.3	68/32.4
PENALTIES/			108/895	99/928
FUMBLES/B			24/10	21/11
TOUCHDOW			24/10 43	41
Rushing	nJ		9	17
Passing			28	23
Returns				
			6	1

SCORE BY PERIODS	1	2	3	4	OT	TOTAL
Patriots	65	95	99	116	6	381
Opponents	57	120	93	76	0	346

SCORING	TD	Ru	Pa	Rt	PAT	FG	S	ΤP
Vinatieri	0	0	0	0	36/36	27/30	0	117
A. Smith	8	6	2	0			0	50
Fauria	7	0	7	0			0	44
Faulk	7	2	3	2			0	42
Patten	5	0	5	0			0	30
Brown	3	0	3	0			0	20
Branch	2	0	2	0			0	12
Bruschi	2	0	0	2			0	12
D. Hayes	2	0	2	0			0	12
Brady	1	1	0	0			0	6
Cleeland	1	1	0	0			0	6
Givens	1	0	1	0			0	6
Graham	1	0	1	0			0	6
V. Green	1	0	0	1			0	6
T. Jones	1	0	0	1			0	6
Vrabel	1	0	1	0			0	6
Patriots	43	9	28	6	36/36			381
Opponents	41	17		1		20/34		346
2-Pt. Conve	rsion	ıs: Pa	atrio	ts 3-	7, Oppor	ents 0-	0.	

RUSHING	NO	YDS	AVG	LG	TD
A. Smith	252	982	3.9	42t	6
Faulk	52	271	5.2	45t	2
Brady	42	110	2.6	15	1
Edwards	31	96	3.1	17	0
Pass	4	27	6.8	13	0
Brown	3	14	4.7	21	0
Patten	2	6	3.0	7	0
Huard	1	4	4.0	4	0
Redmond	4	2	0.5	5	0
Branch	2	0	0.0	4	0
Davey	2	-4	-2.0	-2	0
Patriots	395	1508	3.8	45t	9
Opponents	467	2198	4.7	58t	17

opponents	407	2130	4./	301	17
RECEIVING	NO	YDS	AVG	LG	TD
Brown	97	890	9.2	38	3
Patten	61	824	13.5	39	5
Branch	43	489	11.4	49t	2
Faulk	37	379	10.2	36t	3
A. Smith	31	243	7.8	35	2
Fauria	27	253	9.4	33	7
Edwards	23	196	8.5	27	0
Cleeland	16	112	7.0	22	1
Graham	15	150	10.0	31	1
D. Hayes	12	133	11.1	40t	2
Givens	9	92	10.2	30	1
Redmond	2	5	2.5	3	0
Vrabel	1	1	1.0	1t	1
Patriots	374	3767	10.1	49t	28
Opponents	314	3378	10.8	52t	23
INTERCEPTIONS	NO	YDS	AVG	LG	TD
Buckley	4	50	12.5	39	0
Law	4	33	8.3	29	0
Bruschi	2	75	37.5	48t	2
O. Smith	2	21	10.5	22	0

vrapei				U	0.0	U		U
Patriots		18	2	77	15.4	90t		3
Opponents		14	1	77	12.6	46		1
PUNTING	NO	YDS	AVG	NE	т тв	IN20	LG	BLK
Walter	70	2723	38.9	33.	3 9	19	55	1
Patriots	71	2723	38.4	33.	3 9	19	55	1
Opponents	68	2680	39.4	32.	4 9	15	62	0

1 0 0.0 0 0

90 90.0

6

0 0.0 0 0

6.0 6

2.0 2 0

V. Green

Sevmour

McGinest

Hamilton

T. Jones

PUNT RETURNS	NO	FC	YDS	ΔVG	LG	TD
Brown	24	10	175	7.3	27	0
Faulk	8	4	65	8.1	16	0
Branch	2	0	58	29.0	40	0
Patriots	34	14	298	8.8	40	0
Opponents	24	18	181	7.5	34	0

SACKS: McGinest 5.5, Seymour 5.5, Bruschi 4.5, Vrabel 4.5, Pleasant 3.0, J. Green 2.5, Hamilton 2.0, Johnson 1.5, T. Jones 1.5, Holsey 1.0, Law 1.0, Phifer 0.5, Patriots 34.0, Opponents 31.0.

KICK RETURNS	NO	YDS	AVG	LG	TD
Branch	36	863	24.0	63	0
Faulk	26	725	27.9	87t	2
Pass	7	123	17.6	28	0
Edwards	3	27	9.0	15	0
Bruschi	1	11	11.0	11	0
J. Green	1	10	10.0	10	0
Redmond	1	12	12.0	12	0
Patriots	75	1771	23.6	87t	2
Opponents	73	1493	20.5	57	0

FIELD GOALS	1-19	20-29	30-39	40-49	50-
Vinatieri	0/0	6/6	12/12	8/10	1/2
Patriots	0/0	6/6	12/12	8/10	1/2
Opponents	1/1	6/7	8/10	5/14	0/2

Vinatieri: (456,286,276) (286,316,406) (376356) (4111) () (326) (266) (466) (576,316,426,256) (366,316,52N) (346) (316,296) (396,466,43N) ()(496) (416,366,436,356).

OPPONENTS: (39N) () (396) (50B) (45N,406,336) (42N) (48N,196,39N) (50N,25N,45N) (396,406,326) (396,49B,286) (43B,386,41N) (236,456,396,466) (266) (45N,286) (396,236,436) (47N,286).

STARTERS:

OFFENSE: WR Troy Brown (13), Deion Branch (2), Donald Hayes (1); LT Matt Light (16); LG Mike Compton (15), Joe Andruzzi (1); C Damien Woody (13), Grey Ruegamer (2), M. Compton (1); RG J. Andruzzi (12), D. Woody (2), Adrian Klemm (1), Stephen Neal (1); RT Kenyatta Jones (11), Greg Randall (3), A. Klemm (2); Te Christian Fauria (13), Daniel Graham (2), Cameron Cleeland (1); WR David Patten (14); OB Tom Brady (16); RB Antowain Smith (15); FB Marc Edwards (11); 2nd TE D. Graham (4); 3rd WR D. Branch (5).

DEFENSE: DE Bobby Hamilton (9), Willie McGinest (7); DTNT B. Hamilton (6), Steve Martin (5), Richard Seymour (3), Rick Iyle (2); DTJDE R. Seymour (13), Anthony Pleasant (2), W. McGinest (1); DEFUGB A. Pleasant (9), Jarvis Green (4), Mike Vrabel (3); OLB/ILB M. Vrabel (10), Tedy Bruschi (3), W. McGinest (1); MLB/ILB Ted Johnson (11), T. Bruschi (5); OLB/ILB M. Vrabel (10), Tedy Bruschi (3), W. McGinest (1), LCB Ty Law (16); RCB Otts Smith (13), Terrell Buckley (2), Leonard Myers (1); SS Lawyer Milloy (16); ST Sebucky Jones (12), Victor Green (4); 5th Defensive Back V. Green (2).

2002: Coaching Staff: Romeo Crennel, Defensive Coordinator/Defensive Line; Brian Daboll, Wide Receivers; Jeff Davidson, Assistant Offensive Linefijnt Ends; Ivan Fears, Running Backs; Pepper Johnson, Inside Linebackers; Eric Mangini, Defensive Backs; Markus Paul, Assistant Strength and Conditioning; Rob Ryan, Outside Linebackers; Dante Scarnecchia, Assistant Head Coach/Offensive Line; Brad Seely, Special Teams; Charlie Weis, Offensive Coordinator/Quarterbacks; Mike Woicik, Strength and Conditioning.

Pro Bowl (6): SpT Larry Izzo (2); CB Ty Law (3), S Lawyer Milloy (4), DT Richard Seymour (1), K Adam Vinatieri (1), C Damien Woody (1).

PASSING	ATT	СМР	YARDS	CMP%	YDS/ATT	TD	TD%	INT	INT%	LG	SK/YDS	RATING
Brady	601	373	3764	62.1	6.26	28	4.7	14	2.3	49t	31/ 190	85.7
Davey	2	1	3	50.0	1.50	0	0.0	0	0.0	3	0/0	56.3
Faulk	1	0	0	0.0	0.00	0	0.0	0	0.0	0	0/0	39.6
Patten	1	0	0	0.0	0.00	0	0.0	0	0.0	0	0/0	39.6
Patriots	605	374	3767	61.8	6.23	28	4.6	14	2.3	49t	31/190	85.3
Opponents	531	314	3378	59.1	6.36	23	4.3	18	3.4	52t	34/199	78.2

HEAD COACH: BILL BELICHICK • AFC EAST DIVISION CHAMPIONS • HOME STADIUM: GILLETTE STADIUM

	ПЕА	D COP	4CH	: BILL	BEI	.IUHIUK	•
Date	W/L			Opp.		Att.	
9/07	L	0-31	at	Buffalo		73,262	
9/14	W	31-10	at	Philade	lphia	67,624	
9/21	W	23-16		N.Y. Jet		68,436	
9/28	L	17-20	at	Washin	qton	83,632	
10/05	W	38-30		Tennes		68,436	
10/12	W	17-6		N.Y. Gia	ints	68,436	
10/19	W	19-13	at	Miami (73,650	
10/26	W	9-3		Clevela	nd	68,436	
11/03	W	30-26	at	Denver		68,436	
				BYE WE		,	
11/16	W	12-0		Dallas		68,436	
11/23	W	23-20	at	Housto	n OT	70,719	
11/30	W	38-34	at	Indiana		57,102	
12/07	W	12-0		Miami		68,436	
12/14	W	27-13		Jackso	nville	68,436	
12/20	W	21-16	at	N.Y. Jet		77,835	
12/27	W	31-0		Buffalo		68,436	
AFC PL				Danialo		00,100	
1/10	W	17-14		Tennes	see	68,436	
1/18	W	24-14		Indiana		68,436	
SUPER	BOWL	XXXVIII	(at H	ouston,	Texas)	
2/01	W	32-29	•	Carolin		71,525	
TEAM S	TATIC	TICC		PA	TC	OPP	
		DOWNS			94	293	
Rusi		DOWNS			91	91	
Pass					77	177	
Pen					26	25	
		Made/Att		84/2		81/235	
	Down I		L	37		34.5	
		Made/Att			14	6/16	
	Down I			42		37.5	
POSSE				30:5		29:10	
TOTAL	NFT YA	RDS		503		4666	
	Per Ga			314		291.6	
	l Plavs			10-		1060	
	Per Pl	av			.8	4.4	
		ÜSHING		160		1434	
	Per Ga			100	.4	89.6	
	l Rush			4	73	401	
NET YA	RDS P	ASSING		343	32	3232	
Avq.	Per Ga	ame		214	.5	202.0	
Sacl	ced/Yar	ds Lost		32/2	19	41/253	
Gros	s Yard	S		36	51	3485	
Att./	Compl	etions		537/32	20	618/328	
Con	pletio	ı Pct.		59	.6	53.1	
Had	Interc	epted			13	29	
PUNTS	AVER	AGE		88/37		90/40.6	
NET PU				88/33		90/34.4	
PENAL				111/99		107/845	
		LL LOST		25/		31/12	
TOUCH		S		3	39	23	
	Rushing				9	10	
	Passing				23	11	
Retu	irns				7	2	
	DV DE	DIANC 1		2 2	1	OT TOTAL	

SCORE BY PERIO	DDS 1	2	3	4	ОТ	TOTAL
Patriots	80	83	79	97	9	348
Opponents	42	73	51	72	0	238

SCORING Vinatieri	TD 0	Ru 0	Pa 0	Rt 0	PAT 37/38	FG 25/34	0	<i>TP</i> 112
Givens	6	0	6	0	31/30	23/34	0	36
Cloud	5	5	Ö	ŏ			0	30
T. Brown	4	0	4	Ö			0	24
Graham	4	0	4	0			0	24
Branch	3	0	3	0			0	18
B. Johnson	3	0	2	1			0	18
Smith	3	3	0	0			0	18
Bruschi	2	0	0	2			0	12
Fauria	2	0	2	0			0	12
Brady	1	1	0	0			0	6
Centers	- 1	0	1	0			0	6
Chatham	1	0	0	1			0	6
Law	1	0	0	1			0	6
McGinest	1	0	0	1			0	6
Samuel	1	ō	0	1			ō	ē
Ward	1	ō	1	0			ō	ē
Patriots	39		23	ž	37/38	25/34		348
Opponents			11	2		25/35		

RUSHING	NO	YDS	AVG	LG	TD
Smith	182	642	3.5	30	3
Faulk	178	638	3.6	23	0
Cloud	27	118	4.4	42	5
Centers	21	82	3.9	13	0
Brady	42	63	1.5	11	1
T. Brown	6	27	4.5	11	0
Pass	6	27	4.5	11	0
Branch	1	11	11.0	11	0
Klecko	2	5	2.5	5	0
Patten	1	4	4.0	4	0
McCrary	3	3	1.0	4	0
Walter	2	0	0.0	0	0
Huard	1	-1	-1.0	-1	0
B. Johnson	1	-12	-12.0	-12	0
Patriots	473	1607	3.4	42	9
Opponents	401	1434	3.6	23	10
RECEIVING	NO	YDS	AVG	LG	TD
RECEIVING Branch	NO 57	YDS 803	AVG 14.1	LG 66t	TD 3
Branch	57	803	14.1	66t	3
Branch Faulk	57 48	803 440	14.1 9.2	66t 27	3
Branch Faulk T. Brown	57 48 40	803 440 472	14.1 9.2 11.8	66t 27 82t	3 0 4
Branch Faulk T. Brown Graham	57 48 40 38	803 440 472 409	14.1 9.2 11.8 10.8	66t 27 82t 38	3 0 4 4
Branch Faulk T. Brown Graham Givens	57 48 40 38 34	803 440 472 409 510	14.1 9.2 11.8 10.8 15.0	66t 27 82t 38 57	3 0 4 4 6
Branch Faulk T. Brown Graham Givens Fauria	57 48 40 38 34 28	803 440 472 409 510 285	14.1 9.2 11.8 10.8 15.0 10.2	66t 27 82t 38 57 28	3 0 4 4 6 2
Branch Faulk T. Brown Graham Givens Fauria Centers	57 48 40 38 34 28 19	803 440 472 409 510 285 106	14.1 9.2 11.8 10.8 15.0 10.2 5.6	66t 27 82t 38 57 28	3 0 4 4 6 2
Branch Faulk T. Brown Graham Givens Fauria Centers B. Johnson	57 48 40 38 34 28 19 16	803 440 472 409 510 285 106 209	14.1 9.2 11.8 10.8 15.0 10.2 5.6 13.1	66t 27 82t 38 57 28 14 45	3 0 4 4 6 2 1
Branch Faulk T. Brown Graham Givens Fauria Centers B. Johnson Smith	57 48 40 38 34 28 19 16 14	803 440 472 409 510 285 106 209 92	14.1 9.2 11.8 10.8 15.0 10.2 5.6 13.1 6.6	66t 27 82t 38 57 28 14 45 16	3 0 4 4 6 2 1 2
Branch Faulk T. Brown Graham Givens Fauria Centers B. Johnson Smith Patten	57 48 40 38 34 28 19 16 14	803 440 472 409 510 285 106 209 92 140	14.1 9.2 11.8 10.8 15.0 10.2 5.6 13.1 6.6 15.6	66t 27 82t 38 57 28 14 45 16 42	3 0 4 4 6 2 1 2 0
Branch Faulk T. Brown Graham Givens Fauria Centers B. Johnson Smith Patten Ward	57 48 40 38 34 28 19 16 14 9	803 440 472 409 510 285 106 209 92 140 106	14.1 9.2 11.8 10.8 15.0 10.2 5.6 13.1 6.6 15.6	66t 27 82t 38 57 28 14 45 16 42 31t	3 0 4 4 6 2 1 2 0 0
Branch Faulk T. Brown Graham Givens Fauria Centers B. Johnson Smith Patten Ward	57 48 40 38 34 28 19 16 14 9 7	803 440 472 409 510 285 106 209 92 140 106 21	14.1 9.2 11.8 10.8 15.0 10.2 5.6 13.1 6.6 15.6 15.1 5.3	66t 27 82t 38 57 28 14 45 16 42 31t	3 0 4 4 6 2 1 2 0 0

INTERCEPTIONS	NO	YDS	AVG	LG	TD
Law	6	112	18.7	65t	1
Poole	6	81	13.5	44	0
Wilson	4	18	4.5	10	0
Bruschi	3	26	8.7	18t	2
Harrison	3	0	0.0	2	0
Samuel	2	55	27.5	55t	1
Vrabel	2	18	9.0	14	0
Morris	1	33	33.0	33	0
McGinest	1	15	15.0	15t	1
Izzo	1	0	0.0	0	0
Patriots	29	358	12.3	65t	5

8 8.0 9 0

0.0

11.4 82t 23

10.6

320 3651

328 3485

Λ

Λ

Cloud

Andruzzi

Patriots

Opponents

Opponents

PUNTING	NO	YDS	AVG	NET	TB	IN20	LG	BL
Walter	76	2865	37.7	33.6	3	25	52	1
Barnard	10	365	36.5	32.5	1	4	49	0
Brady	1	36	36.0	36.0	0	1	36	0
Patriots	88	3266	37.1	33.5	4	30	52	1
Opponents	90	3658	40.6	34.4	5	21	71	0

13 122

9.4 37t

PUNT RETURNS	NO	FC	YDS	AVG	LG	TD
T. Brown	29	13	293	10.1	23	0
Poole	11	3	75	6.8	18	0
Faulk	5	6	66	13.2	19	0
Branch	4	1	26	6.5	11	0
B. Johnson	1	0	2	2.0	2	0
Ward	0	2	0			0
Patriots	50	25	462	9.2	23	0
Opponents .	38	11	240	6.3	57t	1

SACKS: Vrabel 9.5, Seymour 8.0, McGinest 5.5, Harrison 3.0, Bruschi 2.0, Colvin 2.0, Green 2.0, Washington 2.0, Chatham 1.5, Klecko 1.5, Banta-Cain 1.0, Cherry 1.0, Pleasant 1.0, Warren 1.0, Patriots 41.0, Opponents 32.0.

KICK RETURNS	NO	YDS	AVG	LG	TD
B. Johnson	30	847	28.2	92t	1
Pass	11	254	23.1	36	0
Faulk	10	207	20.7	30	0
Cloud	2	38	19.0	19	0
Givens	2	31	15.5	20	0
Klecko	2	20	10.0	10	0
Vrabel	2	22	11.0	14	0
Bruschi	1	9	9.0	9	0
Patriots	60	1428	23.8	92t	1
Opponents	77	1623	21.1	75	0

FIELD GOALS	1-19	20-29	30-39	40-49	50+
Vinatieri	0/0	16/17	4/8	5/8	0/1
Patriots	0/0	16/17	4/8	5/8	0/1
Opponents	1/1	8/8	8/11	7/14	1/1

Vinatieri: () (276) (246,226,476) (236,46N) (34N,39N, 486) (42N,286) (256,306) (276,48N,286,386) (406,466, 286) (236,266) (216,38N,326,378,286) (436) (296,54N) (226,316) () (24N,246).

OPPONENTS: (44G) (57G) (41G,39G,30G,42N) (38G,29G, 48B) (48G,43G,46N,33G,37G,41G) (22G,47N,49N,34G) (23G,34G,35B,35N) (29G) (44N,43G) () (19G,31G) (40G,29G) (1) (24G,23G,34N) (29G) (40N).

STARTERS:

OFFENSE: WR Troy Brown (10), David Givens (3), Bethel Johnson (3); LT Matt Light (16); LG Damien Woody (12), Mike Compton (2), Joe Andruzzi (1), Russ Hochstein (1); C Dan Koppen (15), Damien Woody (1); RG Joe Andruzzi (15), Damien Woody (1); RT Tom Ashworth (13), Adrian Klemm (3); TE Christian Fauria (13), Daniel Graham (3); WR Deion Branch (9), David Patten (5); OB Tom Brady (16); RB Kevin Faulk (8), Antowain Smith (6), Michael Cloud (1); FB Larry Centers (3), Fred McCrary (3); 3rd WR Deion Branch (2), David Givens (2), Bethel Johnson (1); Att WR Bethel Johnson (1); Znd TE Daniel Graham (5).

DEFENSE: LE Bobby Hamilton (16); D7/NT Ted Washington (10), Ty Warren (4), Rick Lyle (1), Dan Klecko (1); D7/RE Richard Seymour (14), Jarvis Green (2); B/C18 Willie McGinest (9), Jarvis Green (5), Rosevelt Colvin (2); OLB/ILB Roman Phifer (12), Willie McGinest (2), Ted Johnson (2); MLB/ILB Tedy Bruschi (16); OLB/OLB Mike Vrabel (9), Matt Chatham (4), Roman Phifer (3); LCB Ty Law (14), Tyrone Poole (1), Asante Samuel (1); RCB Tyrone Poole (15), Ty Law (1); SS Rodney Harrison (16); FS Eugene Wilson (15), Antwan Harris (1).

2003 Coaching Staff: Romeo Crennel, Defensive Coordinator/Defensive Line; Brian Daboll, Wide Receivers; Jeff Davidson, Assistant Offensive Line/Tight Ends; Ivan Fears, Running Backs; John Hufnagel, Quarterbacks; Pepper Johnson, Inside Linebackers; Eric Mangini, Defensive Backs; Markus Paul, Assistant Strength and Conditioning; Rob Ryan, Outside Linebackers; Dante Scarnecchia, Assistant Head Coach/Offensive Line; Brad Seely, Special Teams; Charlie Weis, Offensive Coordinator; Mike Woicik, Strength and Conditioning.

Pro Bowl (3): CB Ty Law (4), LB Willie McGinest (2), DL Richard Seymour (2).

PASSING	ATT	СМР	YARDS	CMP%	YDS/ATT	TD	TD%	INT	INT%	LG	SK/YDS	RATING
Brady	527	317	3620	60.2	6.87	23	4.4	12	2.3	82t	32/219	85.9
Davey	7	3	31	42.9	4.43	0	0.0	0	0.0	16	0/0	56.3
Faulk	1	0	0	0.0	0.0	0	0.0	0	0.0	0	0/0	39.6
Givens	1	0	0	0.0	0.0	0	0.0	1	100.0	0	0/0	0.0
Huard	1	0	0	0.0	0.0	0	0.0	0	0.0	0	0/0	39.6
Patriots	537	320	3651	59.6	6.80	23	4.3	13	2.4	82t	32/219	84.3
Opponents	618	328	3485	53.1	5.64	11	1.8	29	4.7	67	41/253	56.2

HEAD COACH: BILL BELICHICK • AFC EAST DIVISION CHAMPIONS • HOME STADIUM: GILLETTE STADIUM

9/09 W 27-24 Indianapolis 68,756 9/19 W 23-12 at Artzona 51,557 10/103 W 31-17 at Buffalb 72,698 10/10 W 34-0 Miami 68,756 10/17 W 30-20 Seattle 68,756 10/17 W 13-7 N, Jets 68,756		HEA	יטט עו	1011	. DILL DLL	ICITICK
909 W 27-24 Indianapolis 68,756	Date	W/L	Score		Opp.	Att.
9/19 W 23-12 at Arizona' 51,557	9/09	W	27-24			68,756
1003 W 31-17 at BYF WEEK Midfalo 72,698 10010 W 24-10 Miami 68,756 10074 W 13-7 W, Jest 68,756 10074 W 13-7 W, Jest 66,107 W 10071 W 20-2 at St. Louis 66,107 W 10722 W 27-19 at Kansas City Kansas	9/19	W	23-12	at		
1903 W 31-17 at Buffalo 72,698 19010 W 24-10 Maimi 82,756 19017 W 30-20 Seattle 68,756 19017 W 30-20 Seattle 68,756 19013 L 20-34 at Pittsburgh 64,737 19017 W 40-22 at St. Louis 66,107 19017 My 40-22 at St. Louis 66,107 19017 My 40-22 at St. Louis 66,107 19017 My 40-22 at Kansas Gity 78,431 19017 My 42-15 at Cleveland 73,028 1200 W 24-23 at Miami 73,629 12012 W 24-37 at My, Jest 77,5102 W 21-7 San Francisco 68,756 MRC PLAYOFFS MrC PLAYOF						. ,
1010 W 24-10 Miami 68,756	10/03	W	31-17	at		72.698
1017 W 30.2 Seattle 68.756	10/10					
10/24 W 13-7 N.Y. Jets 68,756	10/17		30-20			68,756
10/31 L 20-34 at Pittsburgh 64,737	10/24					
11/10	10/31			at		64,737
11/14 W 29-6 Suffalo 68,756						66.107
11/12 W 27-19 at Kansas Gity 78,431 11/28 W 24-3 at Mansas Gity 78,431 11/28 W 24-3 at Mindimore 68,756 12/20 W 23-7 at Mindimore 77,3629 12/20 W 23-7 at NY, Jets 77,975 12/20 W 23-7 at NY, Jets 77,975 12/20 W 24-21 Indianapolis 68,756 12/20 W 24-21 Indianapolis 68,756 12/20 W 24-21 Philadelphia 78,125 12/20 W						
11/28 W 24-3 Baltimore 68,756 12/05 W 24-5 at Cleveland 73,72 12/05 W 24-5 at Clincinnati 68,756 12/07 W 25-29 at M.Y. Jets 77,975 12/08 W 23-7 at M.Y. Jets 77,975 12/08 W 23-7 at M.Y. Jets 77,975 12/08 W 20-3 Indianapolis 68,756 12/3 W 41-27 at Pittsburgh 65,242 12/08 W 24-21 Philadelphia 78,125 12/08 W 24-21 Philadelphia 78,125 12/08 W 24-21 Philadelphia 78,125 12/08 M 24-2				at		78 431
12/10 W 42-15 at Cleveland 73,028 12/12 W 35-28 Clinicimatis 68,756 12/20 L 28-29 at Miami 73,629 12/26 W 23-7 M Y. Jets 77,975 10/20 W 24-7 San Fractisco 68,756 AFC PLAYOFFS Midamapolis 68,756 MFC PLAYOFFS Midamapolis 68,756 MFC PLAYOFFS MFC PLAYOF				ut		
12/12 W 35-28 Cincinnati 68,756 12/20 L 28-29 at Miamin 73,975 12/20 L 29-3 at NY, Jets 77,975 12/20 W 23-7 at NY, Jets 77,975 12/20 W 23-7 at NY, Jets 77,975 12/20 W 20-3 Indianapolis 68,756 12/20 W 24-21 at Pittsburgh 14,000 12/20 W 24-21 Philadelphia 78,125 12/20 W 24-21 Philadelphia 78,125 12/20 W 24-21 Philadelphia 78,125 12/20 W 24-21 Philadelphia 78,125 12/20 M 24-21 Philadelphia				at		
12/20 L 28-29 at Miami 73,629 12/26 W 23-7 at M. Jest 73,629 12/26 W 21-7 at M. Jest 73,629 12/37 W 21-7 at Missing 68,756 12/38 W 41-27 at Pittsburgh 65,242 12/39 W 41-27 at Pittsburgh 65,242 12/30 W 24-21 Philadelphia 78,125 12/30 W 24-21 Philadelphia 78,125 12/30 W 24-21 Philadelphia 78,125 12/30 W 24-21 Philadelphia 78,125 12/30 W 24-21 Philadelphia 78,125 12/30 M 24-21 Philadelphia 78,125 12/30 M 24-21 Philadelphia 78,125 12/30 M 24-21 Philadelphia 78,125 12/30 M 24-21 Philadelphia 78,125 12/30 M 24-21 Philadelphia 78,125 12/30 M 24-21 Philadelphia 78,125 12/30 M 24-21 Philadelphia 78,125 12/30 M 24-21 Philadelphia 78,125 12/30 M 24-21 Philadelphia 78,125 12/30 M 24-21 Philadelphia 78,125 12/30 M 24-21 Philadelphia 78,125 12/30 M 24-21 Philadelphia 78,125 12/30 M 24-21 Philadelphia 78,125 12/30 M 24-21 Philadelphia 78,125 12/30 M 24-21 Philadelphia 78,125 12/30 M 24-21 Philadelphia 78,125 12/30 M 24-21 Philadelphia 78,125 12/30 M 24-21 Philadelphia 78,125 12/30 M 24-21 M 24-21 M 24-21 12/30				at		
12/26 W 23-7 at N.Y. Jets 77,975 10/2 W 21-7 San Francisco 68,756 AFC PLAYOFFS AFC PLAYOFFS AFC PLAYOFFS 16 W 20-3 Indianapolis 68,756 16 W 20-3 Indianapolis 68,756 17 W 41-27 at Pittsburgh 12,000 18 W 41-27 at Pittsburgh 18,125 18 W 41-27 at Pittsburgh 18,125 18 W 24-21 Philadelphia 78,125 18 W 344 290 18 W 344 290 18 W 344 290 19 W 344 290 19 W 345 344 290 19 W 345 344 290 19 W 345 345 345 19 W 345 347 347 19 W 347 347 347 19 W 347 347 347 19 W 347 347 347 19 W 347 347 347 19 W 347 347 347 19 W 347 347 347 19 W 347 347 19				at		
1/102 W 21-7 San Francisco 68,756 ARC PLAYOFFS 1/16 W 20-3 Indianapolis 68,756 1/12 W 41-27 at Pittsburgh 65,242 SUPFER BOWL XXXIX (at Jacksonville, Fla.) 20/16 W 24-21 Philadelphia 78,125 78						
AFC PLAYOFFS 1/16 W 20-3 Didianapolis 68,756 1/23 W 41-27 at Pittsburgh 65,242 SUPFER ROWL XXIX (at Jacksonville, Fla.) 78,125 1/206 W 24-21 Pittsburgh 78,125 TEAM STATISTICS PATS OPP 1/21 PATS OPP 1/22 PATS OPP 1/23 PATS OPP 1/24 PATS OPP 1/25 PATS OPP 1/26 PATS OPP 1/26 PATS OPP 1/27 PATS OP				αι		
11/16 W 20-3 Indianapolis 68,756 12/3 W 41-27 Pittsburgh 65,242 12/16 W 24-21 Philadelpha 78,125 12/16 W 24-21 Philadelpha 78,125 12/16 W 24-21 Philadelpha 78,125 12/16 M 24-21 Philadelpha 78,125 12/16 M 24-21 Philadelpha 78,125 12/16 M 24-21 Philadelpha 78,125 12/16 M 24-21 Philadelpha 78,125 12/16 M 24-21 Philadelpha 78,125 12/16 M 24-21 M 24-21 M 29 12/16 M 24-21 M 24-21					Jan Francisco	00,750
1/23 W 41-27 at Pittsburgh 65,242 SUPFR BOWL XXXIX (at Jacksonville, Fla.) 78,125 FEAM STATISTICS PATS 0PP 700 710					Indiananolis	62 756
SUPER BOWL XXXIX (at Jacksonville, Fla.) 78,125 ZUO6 W 24-21 Philadelphia 78,125 PATS OPP OPP TEAM STATISTICS PATS OPP POTAL FIRST DOWNS 344 290 Rushing 120 83 Passing 193 130 3rd Down Pct. 45.1 38.8 4th Down: Made/Att 470 130.8 4th Down Pct. 40.0 43.3 POSSESSION AvG. 31.22 28.38 ROSSESSION AvG. 31.22 28.38 Avg. Per Game 35.6 310.8 10fal Plays 1035 988 Note Per Play 5.5 5.0 NET YARDS RUSHING 334 98.3 10fal Rushes 524 405 Net Yard Surfards Lost 26/162 45/311 Net Yard Surfards Lost 26/162 45/311 Gross Yards 3750 3371 337 Completion Pct. 60.4 58.6 <t< td=""><td></td><td></td><td></td><td>at</td><td></td><td></td></t<>				at		
Team Statistics						
TEAM STATISTICS PATS OPP				at Jak		
TOTAL FIRST DOWNS 344 290 Rushing 120 83 Rushing 193 177 Penalty 31 300 3rd Down Pct. 45.1 38.8 4th Down Pct. 45.1 38.8 4th Down Pct. 40.0 43.3 POSSESSION AVG. 31.22 28.3 TOTAL NET YARDS 5722 497.2 Avg. Per Game 35.6 310.8 Rug. Per Game 35.6 310.8 Rug. Per Game 133.4 98.3 Nug. Per Game 134.4 98.3 Net Y ARDS PASSIMG 3588 3400 Net Y ARDS PASSIMG 3588 3400 Net Y ARDS PASSIMG 3588 3400 Net Y ARDS PASSIMG 3588 3400 Net Y ARDS PASSIMG 3588 3400 Net Y ARDS PASSIMG 3588 3523 Aug. Per Game 224.3 22.5 Sacked/Yards Lost 26/162 45/311 Gross Yards		-"			Jeipina	. 5,120
Rushing 120 83 Passing 193 137 Penalty 31 30 3rd Down: Made/Att 93/206 81/209 3rd Down: Ptcl. 45.1 38.8 4th Down: Made/Att 4/10 13/30 4th Down: Ptcl. 40.0 43.3 4th Down Ptcl. 40.0 43.3 4th Down Ptcl. 40.0 43.3 10TIA NET YARDS 5722 497.2 Avg. Per Game 357.6 310.8 10tal Plays 1035 988 10tal Plays 5.5 5.0 Nay, Per Game 133.4 98.3 10tal Plays 405 34 40ry Per Game 214 405 10tal Rushes 524 405 Nay, Per Game 224.3 212.5 Sacked/Yards Lost 36/162 4531 60fice 4531 56/52.9 12tt./Completions 456/293 5383 24tl./Lompletions 456/293						
Passing 193 177 Pensalty 31 30 Ord Down Pt. 451 38.8 4th Down: Made/Alt 451 38.8 4th Down Pt. 40.0 43.3 POSSESSION AVG. 31.22 28.3 TOTAL NET YARDS 5722 4972 Avg. Per Game 357.6 310.8 Avg. Per Game 357.6 310.8 Joial Plays 5.5 5.0 Avg. Per Game 133.4 98.3 Jotal Rushes 524 405 Net Y ARDS PASSING 3588 3400 Avg. Per Game 2243 212-3 Avg. Per Game 224,3 212-5 Sacked/Yards Lost 26/162 45/311 Gross Yards 3750 3711 Att.L/Completions 485/293 538/315 Completion Pct. 60.4 58.6 Had Intercepted 14 20 TWINTS/AVERAGE 56/42.9 69/41.5 FORALTIES/YARDS <t< td=""><td></td><td></td><td>DOWNS</td><td></td><td></td><td></td></t<>			DOWNS			
Penalty 31 30 30 37 30 37 30 37 30 37 37						
3rd Dówn: Made/Alt 93/206 81/209 3rd Dówn Pt. 45.1 38.8 4th Down Pt. 45.1 38.8 4th Down Pt. 40.0 43.3 POSSESSION AVG. 31:22 28:3 TOTAL NET YARDS 5722 497.2 Avg. Per Game 35.7 370.2 IoIal Plays 1035 98.8 Avg. Per Game 133.4 98.3 IoIal Plays 5.5 5.0 NET YARDS RUSHING 2134 1572 Ner F Game 133.4 98.3 IoIal Rushes 524 405 NET YARDS PASSING 3588 3400 Ner Jer Game 224.3 212.5 Sacked/Vards Lost 26/162 45/311 Gross Yards 3750 3711 Att.L/Completions 485/293 538/315 Completion Pct. 60.4 58.6 Had Intercepted 14 2.0 PUNTS/AVERAGE 56/42.9 69/41.5 FENALTIES/YARD						
3rd Down Pct. 45.1 38.8 4th Down: MadelAlt 4/10 13/04 4th Down Pct 40.0 43.3 7075 47.2 47.0 47.0 8.3 47.2 28.38 8.4 47.0 13/05 8.5 57.2 4972 8.4 4972 8.4 4972 8.4 4972 8.5 5.0 8.6 4972 8.5 5.0 8.6 4972 8.6 4972 8.7 4972 8.7 4972 8.7 4972 8.7 4972 8.7 4972 8.7 4972 8.7 4972 8.7 4972 8.7 4972 8.7 4972 8.7 4972 8.7 4972 8.7 4972 8.7 4972 8.7 4972 8.7 4972 8.7 4972 8.7 4972 8.7 4972 8.8 8.8 4972 8.8 8.8 4972 8.8						
## Down: Made/Att #/10 13/30 ## Down Pt #0.0 43.3 POSSESSION AVG. 31:22 28:38 POSSESSION AVG. 31:22 28:38 POSSESSION AVG. 31:22 28:38 POSSESSION AVG. 31:22 28:38 POSSESSION AVG. 31:22 28:38 POSSESSION AVG. 31:22 49:7				t		
4th Down Pct. 40.0 43.3 POSSESSION AVG. 31:22 28:38 TOTAL NET YARDS 5722 497.2 Avg. Per Game 35.7.6 310.8 Total Plays 1035 988 Avg. Per Play 5.5 5.0 NET YARDS RUSHING 2134 1572 Avg. Per Game 133.4 98.3 Total Rushes 524 405 NET YARDS PASSING 3588 3400 NET YARDS PASSING 3588 3400 Avg. Per Game 224.3 272.5 Sacked/Yards Lost 26/162 45/311 Gross Yards 3750 3711 Att./Completions 455/293 538/315 Completion Pct. 60.4 58.6 Had Intercepted 14 20 PUNTS/AVERAGE 56/42.9 69/41.5 NET PUNTING AVG. 56/33.7 69/38.6 PENALTIESTYARDS 101/822 118/1014 FUNDING SAGGE 31 18/1014 FUNDING SA						
POSSESSION AVG. 31:22 28:38 TOTIAL NET YARDS 5722 49:72 Avg. Per Game 35.6 310.8 Total Pleys 1035 98 New, Per Play 5.5 5.0 NET YARDS RUSHING 2134 1572 Avg. Per Game 133.4 98.3 Total Rushes 524 405 KUF YARDS PASSING 388 3400 Avg. Per Game 224.3 212.5 Sacked/Yards Lost 26/16/2 45/16/2 Afficiant Forman 485/293 53/31 Att./Completions 485/293 53/31 Completion Pct. 60.4 58.6 Had Intercepted 14 20 PENALTIES/YARDS 56/32.7 69/36.8 PENALTIES/YARDS 10/1822 118/10/14 PENALTIES/YARDS 24/13 31/16 TOUCHDOWNS 49 31 Returns 5 8 Returns 5 4				t		
TOTAL NET YARDS 5722 4972 Aug. Per Game 357.6 310.8 Aug. Per Game 1035 98 Aug. Per Jay 5.5 5.0 HET YARDS RUSHING 2134 1572 Aug. Per Game 133.4 98.3 Notal Rushes 524 405 NET YARDS PASSING 3588 3400 Aug. Per Game 224.3 212.5 Sacked/Yards Lost 26f162 45/311 Gross Yards 3750 3711 Att./L'Completions 485/293 538/315 Completion Pct. 60.4 58.6 Had Intercepted 14 20 Had Intercepted 56/42.9 69/41.5 NET PUNTING AVERAGE 56/33.7 69/32.9 PENALTIES/YARDS 101/822 118/1014 TUMBLES/RAIL LOST 24/13 31/16 TOUCHDOWNS 49 31 Returns 5 4						
Awg. Per Game 357.6 310.8 Total Plays 1035 988 Awg. Per Plays 5.5 5.0 MEY YARDS RUSHING 2134 1572. Awg. Per Game 133.4 98.3 Total Rushies 524 405 1051 Plays 1051 Pl						
Iofal Plays 1035 988 Aug. Per Play 5.5 5.5 Net YARDS RUSHING 2134 1572 Avg. Per Game 133.4 98.3 Iofal Rushes 524 405 NET YARDS PASSING 3588 3400 Avg. Per Game 224.3 212.5 Sacked/Yards Lost 26/162 45/311 Gross Yards 3750 3710 Att./Completions 485/293 538/315 Completion Pct. 60.4 58.6 Had Intercepted 14 20 PUNITS/AVERAGE 56/42.9 69/41.5 RET PUNITIOS AVER 56/33.7 69/32. PENALTIES/YARDS 101/822 118/1014 FUMBLES/RALL LOST 24/13 31/16 TOUCHOWINS 49 31 Returns 5 4	TOTAL	NET Y/	ARDS			
Avg. Per Play Avg. Per Game 133.4 98.3 Total Rushes 524 405 NET YARDS PASSING Net YARDS PASSING Net YARDS PASSING Avg. Per Game 224.3 212.5 Sacked/Yards Lost 60.6 40.7 Edit German 24.3 27.5 Sacked/Yards Lost 60.4 40.5 Edit German 3750 3711 Att./Completions 45.7 Edit German 40.7 Edit Germ						
NET YABOS RUSHING 2134 1572 Avg. Per Game 133.4 98.3 Total Rushes 524 405 Net YARDS PASSING 3588 3400 Avg. Per Game 224.3 212.5 Sacked/Yards Lost 26/162 45/311 Gross Yards 3750 3710 Att./Completions 485/293 538/315 Completion Pct. 60.4 58.6 Had Intercepted 14 20 PUNITS/AVERAGE 56/42.9 69/41.5 RET PUNITIO AVE 56/33.7 69/36.2 PENALTIES/YARDS 101/822 118/1014 TUMBLES/RALL LOST 24/13 31/16 TOUCHOWINS 49 31 Rushling 15 9 Passing 29 18 Returns 5 4						
Avg. Per Game 133.4 98.3 Total Rushes 524 405 NET YARDS PASSING 3588 3400 Avg. Per Game 224.3 212.5 Sacked/fards Lost 26/162 45/311 Gross Yards 3750 3711 Att./Completions 485/293 53871 Completion Pct. 60.4 58.6 Had intercepted 14 20 PUNITS/AVERAGE 56/42.9 69/41.5 NET PUNITION 504 56/33.7 69/36.8 PENALTIESTYARDS 101/822 118/1014 PUNITISA/BALL LOST 24/13 31/16 TOUCHOOWINS 49 31 Rushing 15 9 18 Returns 5 4 4	Avg	. Per Pl	ay			
ToTal Rushes 524 405 NET YARDS PASSING 3858 3400 Nay, Per Game 224,3 212,5 Sacked/Yards Lost 26/162 45/311 Gross Yards 3750 3771 Att./Completions 485/293 538/315 Completion Pct. 60.4 48.6 Had Intercepted 14 20 PINTALTSAVERAGE 56/32.7 69/36.8 PENALTIESY/ARDS 100/822 118/1014 PENALTIESY/ARDS 101/822 118/1014 TOUCHOOWNS 49 31 Rushing 15 9 Passing 29 18 Returns 5 4						
NET VARDS PASSING 3588 3400 Aug. Per Game 224.3 212.5 Sacked/Yards Lost 26/162 45/311 Gross Yards 3750 3711 Att./Completions 485/293 538/315 Completion Pct. 60.4 58.6 Had Intercepted 14 20 PUNTS/AVERAGE 56/42.9 69/41.5 NET PUNTING AVG. 56/3.7 69/3.8 FORMATIES YARDS 101/822 118/1014 FUNDELS PARTILLOST 24/13 31/16 TOUCHDOWNS 49 31 Rushing 15 9 Passing 29 18 Returns 5 4						
Avg. Per Game 224.3 212.5 Sacked/Yards Lost 26/162 45/311 Foross Yards 3750 3711 Att./Completions 485/293 538/315 Completion Pct. 60.4 88.6 Had Intercepted 14 20 PUNTS/AVERAGE 56/32.7 69/34.5 NET PUNTING AVG. 56/33.7 69/35.8 PENALTIES/YARDS 100/822 118/1014 TUMBLES/PABLL LOST 24/13 31/16 TOUCHOOWIS 49 31 Rushing 15 9 Passing 29 18 Returns 5 4						
Sacked/Yards Lost 26/162 45/311 Gross Yards 3750 37150 3711 Att./Completions 485/293 538/315 538/315 Completion Pct. 60.4 58.6 48.6 48.2 69/41.5 Had Intercepted 14 20 69/41.5 69/41.5 69/41.5 69/41.5 18/1014						
Gross Yards 3750 3711 Att / Completions 485/293 538736 Completion Pct. 460.4 58.6 Had intercepted 14 20 PUNTS/AVERAGE 56/42.9 69/41.5 HET PUNTING ANG. 56/33.7 69/36.8 FET PUNTING ANG. 56/33.7 69/36.8 FUNDELS 24/13 31/16 TOUCHDOWNS 49 31 Rushing 15 9 Rasting 29 18 Returns 5 4 4						
Att./Completions 485/293 538/315 Completion Pct. 60.4 58.6 Had Intercepted 14 20 PUNTS/AVERAGE 56/42.9 69/41.5 HET PUNTING AVIG. 56/33.7 69/36.8 PENALTIES/YARDS 101/822 118/1014 FUNDELS/RAIL LOST 24/13 31/16 TOUCHOOWNS 49 31 Rushing 15 9 Returns 5 44 Returns 5 44						
Completion Pct. 60.4 58.6 Had intercepted 14 20 PUNTS/AVERAGE 56/32.9 69/41.5 NET PUNTING AVG. 56/33.7 69/36.8 PERALITIES/YARDS 10/1822 118/1014 TUMBLES/BALL LOST 24/13 31/16 TOUCHDOWNS 49 31 Rushing 15 9 Passing 29 18 Returns 5 4						
Completion Pct. 60.4 58.6 Had intercepted 14 20 PUNITS/AVERAGE 56/42.9 69/41.5 NET PUHTING AVG. 56/32.7 69/32.3 PENALTIES/YARDS 101/822 118/1014 FUNDIES/BALL LOST 24/13 31/36 Rushing 15 9 Passing 29 18 Returns 5 4						
Had intercepted 14 20 PUNTS/AVERAGE 56/42.9 69/13.5 NET PUNTING AVG. 56/33.7 69/35.8 PENALTIESY/ARDS 101/822 118/1014 PUMBLES/PAILLOST 24/13 31/16 TOUCHOOWIS 49 31 Rushing 15 9 Passing 29 18 Returns 5 4						
NET PUNTING AVG. 56/33.7 69/36.8 PENALTIES/YARDS 101/822 118/1014 PUMBLES/BALL LOST 24/13 31/16 TOUCHOWNS 49 31 Rushing 15 9 Passing 29 18 Returns 5 4						
NET PUNTING AVG. 56/33.7 69/36.8 PENALTIES/YARDS 101/822 118/1014 PUMBLES/BALL LOST 24/13 31/16 TOUCHOWNS 49 31 Rushing 15 9 Passing 29 18 Returns 5 4	PUNTS	/AVER	AGE		56/42.9	69/41.5
FUMBLES/BALL LOST TOUCHDOWNS 24/13 9 31/16 31/16 Rushing 15 9 Passing 29 18 Returns 5 4	NET PU	JNTING	AVG.		56/33.7	
FUMBLES/BALL LOST TOUCHDOWNS 24/13 9 31/16 31/16 Rushing 15 9 Passing 29 18 Returns 5 4	PENAL [®]	TIES/Y	ARDS		101/822	118/1014
Rushing 15 9 Passing 29 18 Returns 5 4	FUMBI	LES/BA	LL LOST			
Rushing 15 9 Passing 29 18 Returns 5 4	TOUCH	DOWN	IS			31
Passing 29 18 Returns 5 4					15	9
Returns 5 4						
CODE DV DEDIODE 4 2 2 4 OT TOTAL						4
	cconr	. DV DE	nione	_	2 2 4	OT TOTAL

SCORE BY PERIODS	1	2	3	4	ОТ	TOTAL
Patriots	87	159	102	89	0	437
Opponents	55	94	45	66	0	260

SCORING	TD	Ru	Pa	Rt	PAT	FG	s	ΤP
Vinatieri	0	0	0	0	48/48	31/33	0	141
Dillon	13	12	1	0			0	80
Graham	7	0	7	0			0	42
Patten	7	0	7	0			0	42
Branch	4	0	4	0			0	24
Faulk	3	2	1	0			0	18
Givens	3	0	3	0			0	18
Fauria	2	0	2	0			0	12
B. Johnson	2	0	1	1			0	12
Vrabel	2	0	2	0			0	12
Abdullah	1	1	0	0			0	6
Brown	1	0	1	0			0	6
Gay	1	0	0	1			0	6
Green	1	0	0	1			0	6
Samuel	1	0	0	1			0	6
Seymour	1	0	0	1			0	6
Patriots	49		29	5	48/48	31/33	0	437
Opponents		9	18		23/23	15/18		260
2-Pt. Conversions: Patriots 1-1 (Dillon), Opp. 3-8.								

DIVIDIO	,,,	IAIIII	10113	- "
NO	YDS	AVG	LG	TD
345	1635	4.7	44	12
54	255	4.7	20	2
39	141	3.6	19	0
22	50	2.3	13	0
43	28	0.7	10	0
13	13	1.0	5	1
2	8	4.0	11	0
1	5	5.0	5	0
1	0	0.0	0	0
4	-1	2	3	0
524	2134	4.1	44	15
405	1572	3.9	34	9
NO	YDS	AVG	LG	TD
	345 54 39 22 43 13 2 1 1 4 524 405	345 1635 54 255 39 141 22 50 43 28 13 13 2 8 1 0 4 -1 524 2134 405 1572	345 1635 4.7 54 255 4.7 39 141 3.6 22 50 2.3 43 28 0.7 13 13 1.0 2 8 4.0 1 5 5 5.0 1 0 0.0 4 -12 524 2134 4.1 405 1572 3.9	345 1635 4.7 44 54 255 4.7 20 39 141 3.6 19 22 50 2.3 13 43 28 0.7 10 13 13 1.0 5 2 8 4.0 11 1 5 5.0 5 1 0 0.0 0 4 -1 -2 3 524 2134 4.1 44 405 1572 3.9 34

opponents	405	13/2	3.9	34	9
RECEIVING	NO	YDS	AVG	LG	TD
Givens	56	874	15.6	50	3
Patten	44	800	18.2	48t	7
Branch	35	454	13.0	26t	4
Graham	30	364	12.1	48	7
Pass	28	215	7.7	22	0
Faulk	26	248	9.5	31t	1
Brown	17	184	10.8	22	1
Fauria	16	195	12.2	25	2
Dillon	15	103	6.9	20	1
B. Johnson	10	174	17.4	48	1
Weaver	8	93	11.6	25	0
Klecko	3	18	6.0	11	0
Watson	2	16	8.0	14	0
Vrabel	2	3	1.5	2t	2
Abdullah	1	9	9.0	9	0
Patriots	293	3750	12.8	50	29
Opponents	315	3711	11.8	65t	18

INTERCEPTIONS	NO	YDS	AVG	LG	TD
Wilson	4	51	12.8	24	0
Bruschi	3	70	23.3	36	0
Brown	3	22	7.3	17	0
Gay	2	23	11.5	13	0
Harrison	2	12	6.0	12	0
Samuel	1	34	34.0	34t	1
McGinest	1	27	27.0	27	0
Phifer	1	26	26.0	26	0
Poole	1	21	21.0	21	0
Banta-Cain	1	4	4.0	4	0
Law	1	0	0.0	0	0
Patriots	20	290	14.5	36	1
Onnonents	14	242	17 3	65	1

PUNTING	NO	YDS	AVG	NET	TB	IN20	LG	BL
Jo. Miller	56	2350	42.0	33.7	5	19	69	0
Patriots	56	2350	42.0	33.7	5	19	69	0
Opponents	69	2866	41.5	36.8	5	21	63	0

PUNT RETURNS	NO	FC	YDS	AVG	LG	TD
Faulk	20	11	133	6.7	16	0
Brown	12	3	83	6.9	23	0
B. Johnson	4	1	8	2.0	6	0
Poole	2	0	6	3.0	6	0
Branch	1	0	0	0.0	0	0
Gay	1	0	0	0.0	0	0
Patriots	40	15	230	5.8	23	0
Opponents	31	7	365	11.8	71	1

SACKS: McGinest 9.5, Vrabel 5.5, Colvin 5.0, Seymour 5.0, Green 4.0, Bruschi 3.5, Warren 3.5, Harrison 3.0, Wilfork 2.0, Banta-Cain 1.5, Phifer 1.5, T. Johnson 1.0; Patriots 45.0, Opponents 26.0.

Opponents	86	2003	23.3	98t	1
Patriots	56	1302	23.3	93t	1
Patten	1	16	16.0	16	0
Banta-Cain	1	21	21.0	21	0
Kasper	3	61	20.3	21	0
Faulk	4	73	18.3	24	0
Pass	6	115	19.2	24	0
B. Johnson	41	1016	24.8	93t	1
KICK RETURNS	NO	YDS	AVG	LG	TD

FIELD GOALS	1-19	20-29	30-39	40-49	50+
Vinatieri	0/0	13/13	7/7	11/12	0/1
Patriots	0/0	13/13	7/7	11/12	0/1
Opponents	1/1	5/5	5/6	2/3	2/3

Vinatieri: (326,436) (296,286,246) (426) (406,47N) (406,396,306) (416,276) (436,256) (436,316,456,366) (276,246,206,456,376) (376,286) (286,406,486) ()() ()(286,296,50N,266) ().

OPPONENTS: (326,48N) (516,526,58N) (336) (296) (336,406,286,316) () (196,296) () () (446,246) (226) () () (306) () (39N).

STARTERS:

OFFENSE: WR Deion Branch (9), David Patten (6), Bethel Johnson (1); LT Mat Light (16); LG Joe Andruzzi (14), Russ Hochstein (2); C Dan Koppen (16); R6 Stephen Neal (14), Joe Andruzzi (2); RT Brandon Gorin (10) Tom Ashworth (6); TE Daniel Graham (14), Christian Fauria (2); WR David Givens (11), David Patten (3); OB Tom Brady (16); R6 Corey Dillon (14), Kevin Faulk (1); FB Patrick Pass (4), Dan Klecko (2); 3rd WR David Patten (2), David Givens (1); 2nd TE Christian Fauria (8), Benjamin Watson (1); 3rd TE Jed Weaver (1).

DEFENSE: LE Ty Warren (16); NT Keith Traylor (10), Vince Wilfork (6); RE Richard Seymour (15), Jarvis Green (1); UB Willie McGinest (16); LB Ted Johnson (15), Roman Phifer (1); LB Tedy Bruschi (16); OLB Mike Vrabel (15), Rossevelt Cohru (1); LCB Ty Law (7), Asante Samuel (3), Eugene Wilson (3), Earthwind Moreland (2), Randall Gay (7), Asante Samuel (5), Tyrone Poole (4); SS Rodney Harrison (16); FS Eugene Wilson (11), Don Davis (2), Dexter Reid (2), Randall Gay (1).

2004: Coaching Staff: Romeo Crennel, Defensive Coordinator; Brian Daboll, Wide Receivers; Jeff Davidson, Assistant Offensive Line/Tight Ends; Iwan Fears, Running Backs; Pepper Johnson, Defensive Line; Eric Mangini, Defensive Backs; Josh McDaniels, Quarterbacks; Matt Patricia, Coaching Assistant; Markus Paul, Assistant Strength and Conditioning; Dean Pees, Linebackers; Dante Scarnecchia, Assistant Head Coach/Offensive Line; Brad Seely, Special Teams; Cory Undlin, Coaching Assistant; Charlie Weis, Offensive Coordinator; Mike Woicik, Strength and Conditioning.

Pro Bowl (5): QB Tom Brady (2), LB Tedy Bruschi (1), SpT Larry Izzo (3), DL Richard Seymour (3), K Adam Vinatieri (2).

PASSING	ATT	CMP	YARDS	CMP%	YDS/ATT	TD	<i>TD</i> %	INT	INT%	LG	SK/YDS	RATING
Brady	474	288	3692	60.8	7.79	28	5.9	14	3.0	50	26/162	92.6
Davey	10	4	54	40.0	5.40	0	0.0	0	0.0	20	0/0	57.9
Vinatieri	1	1	4	100.0	4.00	1	100.0	0	0.0	4t	0/0	122.9
Patriots	485	293	3750	60.4	7.73	29	6.0	14	2.9	50	26/162	92.5
Opponents	538	315	3711	58.6	6.90	18	3.3	20	3.7	65t	45/311	75.3

HEAD COACH: BILL BELICHICK • AFC EAST DIVISION CHAMPIONS • HOME STADIUM: GILLETTE STADIUM

		D 007		. DILL DE	
Date	W/L	Score		Opp.	Att.
9/08	W	30-20		Oakland	68,756
9/18	ï	17-27	at	Carolina	73,528
9/25	W	23-20	at	Pittsburgh	64,868
10/02	L	17-41		San Diego	68,756
10/09	W	31-28	at	Atlanta	71,079
10/16	L	20-28	at	Denver	76,571
				BYE WEEK	
10/30	W	21-16		Buffalo	68,756
11/07	ï	21-40		Indianapolis	68,756
11/13	W	23-16	at	Miami	73,405
			dl		
11/20	W	24-17		New Orleans	68,756
11/27	L	16-26	at	Kansas City	78,025
12/04	W	16-3		N.Y. Jets	68,756
12/11	W	35-7	at	Buffalo	71,810
12/17	W	28-0		Tampa Bay	68,756
12/26	W	31-21	at	N.Y. Jets	77,569
1/01	ï	26-28	ut	Miami	68,756
AFC PL				MIGIIII	00,730
				1-4	C0 7FC
1/07	W	28-3		Jacksonville	68,756
1/14	L	13-27	at	Denver	76,238
TEAM S	STATIS	TICS		PATS	OPP
TOTAL	FIRST	DOWNS		334	306
Rus	hina			101	94
Pass				204	179
Pen				29	33
		Made/Att		93/221	92/219
	Down			42.1	42.0
		Made/Att		13/17	3/9
4th	Down I	Pct.		76.5	33.3
POSSE	SSION	AVG.		30:19	29:41
TOTAL	NFT YA	RDS		5632	5283
	Per G			352.0	330.2
	l Plays			1031	997
	Per Pl			5.5	5.3
		USHING		1512	
					1580
	Per G			94.5	98.8
	l Rush			439	437
NET YA	RDS P	ASSING		4120	3703
Ava.	Per G	ame		257.5	231.4
Sacl	ced/Ya	rds Lost		28/202	33/223
	s Yard			4322	3926
	Compl			564/352	527/296
	pletio			62.4	56.2
Had	Interc	epted		15	10
PUNTS				77/44.6	81/43.7
NET PU				77/38.3	81/37.8
PENAL	TIES/Y	ARDS		110/921	132/1068
		LL LOST		19/9	13/8
TOUCH				46	38
	hing			16	11
				28	25
Pass					
Kett	irns			2	2

SCORE BY PERIODS	1	2	3	4	01	IOIAL	
Patriots	90	74	97	118	0	379	
Opponents	55	117	56	110	0	338	

SCORING	TD	Ru	Pa	Rt	PAT	FG	s	ΤP
Vinatieri	0	0	0	0	40/41	20/25	0	100
Dillon	13	12	1	0			0	78
Branch	5	0	5	0			0	30
Watson	4	0	4	0			0	24
Vrabel	4	0	3	1			0	24
Pass	3	3	0	0			0	18
Dwight	3	0	3	0			0	18
Graham	3	0	3	0			0	18
Givens	2	0	2	0			0	12
Fauria	2	0	2	0			0	12
T. Brown	2	0	2	0			0	12
Brady	1	1	0	0			0	6
Ashworth	1	0	1	0			0	6
Sanders	1	0	0	1			0	
Johnson	1	0	1	0			0	6 6 2
A. Davis	1	0	1	0			0	6
Evans	0	0	0	0			1	2
Flutie	0	0	0	0	1/1	0/0	0	1
Patriots	46	16	28	2	41/42	20/25	1	379
Opponents	38	11	25		34/34	24/30	1	338
	rcior	ıc. D	atrio	tc 1.	A (Fyanc	Onnon	οni	tc 1_/

RUSHING	NO	YDS	AVG	LG	TD
Dillon	209	733	3.5	29	12
Pass	54	245	4.5	31	3
Evans	51	192	3.8	21	0
Faulk	51	145	2.8	13	0
Brady	27	89	3.3	15	1
Cloud	23	59	2.6	15	0
Zereoue	7	14	2.0	12	0
Givens	2	13	6.5	9	0
Cassel	6	12	2.0	9	0
Dwight	4	11	2.8	12	0
Flutie	5	-1	-0.2	2	0
Patriots	439	1512	3.4	31	16
Opponents	437	1580	3.6	68	11
RECEIVING	NO	YDS	AVG	LG	TD
Branch	78	998	12.8	51	5
Givens	59	738	12.5	40	2
T.Brown	39	466	11.9	71	2
Watson	29	441	15.2	35	4
Faulk	29	260	9.0	23	0
Pass	22	227	10.3	39	0
Dillon	22	181	8.2	25	1
Dwight	19	332	17.5	59	3
Graham	16	235	14.7	45t	3
Evans	10	88	8.8	19	0
A.Davis	9	190	21.1	60t	1
Fauria	8	57	7.1	18	2
Johnson	4	67	16.8	55t	1
Childress	3	32	10.7	21	0
Vrabel	3	4	1.3	2t	3

opponents	250	3920	13.3	031	23
INTERCEPTIONS	NO	YDS	AVG	LG	TD
Samuel	3	15	5.0	15	0
Hobbs	3	8	2.7	8	0
Vrabel	2	23	11.5	24t	1
Sanders	1	39	39.0	39t	1
Wilson	1	0	0.0	0	0
Patriots	10	85	8.5	39t	2
Opponents	15	188	12.5	74t	2

5 5.0 5

352 4322 12.3

1 1

1.0

Zereoue

Ashworth

Patriots

PUNTING	NO	YDS	AVG	NET	ΤB	IN20	LG	BLK
J. Miller	76	3431	45.1	38.3	4	22	59	1
Patriots	76	3431	44.6	38.3	4	22	59	1
Opponents	81	3537	43.7	37.8	8	27	68	0

PUNT RETURNS	NO	FC	YDS	AVG	LG	TD
Dwight	32	13	273	8.5	29	0
T.Brown	7	5	30	4.3	7	0
Johnson	1	0	11	11.0	11	0
Patriots	40	18	314	7.9	29	0
Opponents	42	14	405	9.6	76	0

SACKS: Colvin 7.0, McGinest 6.0, Vrabel 4.5, Seymour 4.0, Green 2.5, Bruschi 2.0, Warren 1.5, Poteat 1.0, Chatham 1.0, Beisel 1.0, Hawkins 1.0, Klecko 0.5, Wilfork 0.5, Banta-Cain 0.5; Patriots 33.0, Opponents 28.0.

KICK RETURNS	NO	YDS	AVG	LG	TD
Johnson	31	694	22.4	54	0
Hobbs	15	361	24.1	37	0
Dwight	10	250	25.0	38	0
Faulk	4	81	20.3	26	0
A.Davis	3	108	36.0	65	0
Pass	2	31	15.5	21	0
Cloud	1	15	15.0	15	0
Banta-Cain	1	14	14.0	14	0
Watson	1	1	1.0	1	0
Stone	1	0	0.0	0	0
Izzo	1	0	0.0	0	0
Patriots	70	1555	22.2	65	0
Opponents	68	1487	21.9	46	0

FIELD GOALS	1-19	20-29	30-39	40-49	50+	
Vinatieri	0/0	7/7	9/10	4/6	0/2	
Patriots	0/0	7/7	9/10	4/6	0/2	
Opponents	0/0	6/6	9/12	6/8	3/4	

Vinatieri: (266) (456) (53N,486,356,436) (37N,246) (296) (396,53N,386) (44N) () (356,326,336) (376) (296) (45N,216,346,226) () () (266) (496,336).

OPPONENTS: (266) (456) (53N,486,356,436) (37N,246) (296) (396,53N,386) (44N) () (356,326,336) (376) (296) (45N,216,346,226) () () (266) (496,336).

STARTERS:

1

1t

71 28

OFFENSE: WR Deion Branch (15); LT Nick Kaczur (11), Matt Light (3), Tom Ashworth (2); L6 Logan Mankins (16); C Dan Koppen (9), Russ Hockstein (7); R6 Stephen Neal (16); RT Brandon Gorin (8) Tom Ashworth (8); TE Daniel Graham (9), Christian Fauria (5), Benjamin Watson (2); WR David Givens (10), Andre' Davis (3), Troy Brown (1); WR David Givens (10), Andre' Davis (3), Troy Brown (1); WB Corey Dillon (10), Patrick Pass (3), Kevin Faulk (2), Heath Evans (1); FB Patrick Pass (1); 3rd WR Bethel Johnson (1), Tim Dwight (1), Troy Brown (2), Andre' Davis (1); 2nd TE Benjamin Watson (7), Christian Fauria (4); 3rd TE Christian Fauria (1), Tom Ashworth (1).

DEFENSE: LE Ty Warren (16); NT/DT Vince Wilfork (16); BE/ DT Richard Seymour (12), Janvis Green (4): DLB/DE Willie McGinest (11), Mike Vrabel (4), Janvis Green (1): LLB/DLB Mike Vrabel (12), Monty Beisel (4); LLB/MLB Fedy Bruschi (9), Chad Brown (5), Monty Beisel (2); OLB Rosevelt (5), LGB Asante Samuel (15), Hank Poteat (1): RCB Ellis Hobbs (8), Duane Starks (6), Pyrone Poole (1), Randall Gay (1); Sc Artrell Hawkins (4), Rodney Harrison (3), Michael Stone (3), Guss Scott (2), James Sanders (2), Arturo Freeman (1), Randall Gay (1); FS Lucene Wilson (16).

2005 Coaching Staff: Joel Collier, Assistant Secondary; Brian Daboll, Wide Receivers; Ivan Fears, Running Backs; Piepper Johnson, Defensive Line; Fric Mangini, Defensive Coordinator; Pete Mangurian, Tight Ends; Josh McDaniels, Quarterbacks; Harold Nash, Assistant Strength and Conditioning; Matt Patricia, Assistant Offensive Line; Dean Pees, Linebackers; Dante Scarnecchia, Assistant Head Coach/Offensive Line; Brad Seely, Special Teams; Mike Woick; Strength and Conditioning.

Pro Bowl (2): QB Tom Brady (3), DL Richard Seymour (4).

PASSING	ATT	CMP	YARDS	CMP%	YDS/ATT	TD	<i>TD</i> %	INT	INT%	LG	SK/YDS	RATING
Brady	530	334	4110	63.0	7.75	26	4.9	14	2.6	71	26/188	92.3
Cassel	24	13	183	54.2	7.63	2	8.3	1	4.2	36	1/1	89.4
Flutie	10	5	29	50.0	2.90	0	0.0	0	0.0	13	1/13	56.3
Patriots	564	352	4322	62.4	7.66	28	5.0	15	2.7	71	28/202	91.5
Opponents	527	296	3926	56.2	7.45	25	4.7	10	1.9	85t	33/223	87.8

HOME STADIUM: GILLETTE STADIUM

AVG LG TD

	HEA	D CO	ACH	: BILL B	ELICHICK	 AFC EAST 	DI	VISI	ON (CH
Date	W/L	Score		Opp.	Att.	RUSHING		NO	Y	DS
9/10	W	19-17		Buffalo	68.756	Dillon		199		12
9/17 9/24	W	24-17 7-17	at	N.Y. Jets Denver	77,595 68.756	Maroney		175		45
10/01	W	38-13	at	Cincinnati	66,035	Faulk		25		23
10/08	W	20-10		Miami	68.756	Evans		27		17
10/22	W	28-6	at	BYE WEEK Buffalo	72.180	Brady		49		02
10/22	W	31-7	at	Minnesota		Jackson		4		22
11/05	L	20-27		Indianapo	lis 68.756	Pass		6		21
11/12	L	14-17		N.Y. Jets	68.756	Brown		2		18
11/19 11/26	W	35-0 17-13	at	Green Bay Chicago	70,753 68.756	Kight Caldwell		1		5
12/03	W	28-21		Detroit	68.756	Cassel		2		4
12/10	L	0-21	at	Miami	74,033	Testaverde		8		-8
12/17 12/24	W	40-7 24-21	at	Houston Jacksonvil	68.756 le 67,164	Patriots		499	196	-
12/31	W	40-23	at	Tennessee		Opponents		388	150	
AFC PL										_
1/07	W	37-16	a.t	N.Y. Jets	68,756	RECEIVING		NO	Y	DS
1/14 1/21	W	24-21 34-38	at at	San Diego Indianapo	68,810 lis 57,433	Caldwell		61	76	60
_						Watson		49	-	43
TEAM S				PATS	OPP	Brown		43		84
	FIKSI I hina	DOWNS		330 121	264 67	Faulk		43		56
Pass				181	164	Gabriel		25		44
Pen	alty			28	33	Maroney		22		94
	Down: Down I	Made/At	t	96/226	75/209 35.9	Graham		21		35
		rci. Made/At	t	42.5 16/20	3/11	Dillon		15 13		47 52
4th	Down I	Pct.		80.0	27.3	Jackson Thomas		11		52 59
POSSE				31:35	28:25	Gaffney		11		59 42
TOTAL Avg. Po				5369 335.6	4710 294.4	Evans		7		34
Tota	il Plays	ic		1055	950	Pass		2		24
	. Per Pl			5.1	5.0	Childress		2		7
	. Per Ga	USHING		1969 123.1	1507 94.2	Kight		1		9
	l Rush			499	388	Patriots		326	359	90
		ASSING		3400	3203	Opponents		294	348	34
	Per G	ame ds Lost		212.5 29/190	200.2 44/281		_			_
	ss Yard			3590	3484	INTERCEPTI	ONS		YD	_
		ompleti	ons	527/326	518/294	Samuel		10	12	20
	ıpletio			61.9	56.8	Vrabel		3		0
PUNTS.	Interc			12 69/41.3	22 79/41.6	Hobbs		2		79
NET PU				69/34.6	79/34.4	Scott		2		32
PENAL				98/940	102/918	Sanders Bruschi		1		21
FUMBL TOUCH		LL LOST		27/15 46	24/13 24	Harrison		1		2
	hing	3		20	11	Hawkins		1		0
Pass	sing			25	10	Seymour		1		0
Retu	ırns			1	3	Patriots		22	26	52
SCORE	RY PF	RIODS	1	2 3 4	OT TOTAL	Opponents		12		72
Patriot		7	14 1	28 73 11	0 0 385					_
0ppon	ents	3	32	74 80 5	1 0 237	PUNTING	NO	YDS	AVG	N
SCORII	NG	TD Ru	Pa	Rt PAT	FG S TP	Miller	43	1848	43.0	35
Gostko		0 0	0	0 43/44	20/26 0 103	Walter	16	591		33
Dillon		13 13		0	0 78	Sauerbrun	10		40.8	30
Marone Caldwe		7 6 4 0		0	0 42 0 26	Patriots		2847		34
Brown	:11	4 0	4	0	0 26	Opponents	79	3283	41.6	34
Faulk		3 1	2	0	0 18	DUNT DETU	nuc			_
Jackson Watson		3 0 3 0		0	0 18 0 18	PUNT RETUI Faulk	KNS	NO 31	FC 5	
Gabriel		3 0		0	0 18	Jackson		31	0	
300.701		2 0	ž	:	0 10	Jackson		3	U	

Ö 12

Ō

0 6

43/44 20/26 1 385

11 10 3 23/23 22/30 1 237

LG TD 120 12.0 33 0 0.0 2 0 0 79 39.5 70 0 32 16.0 32 21 21.0 21 0 8 8.0 8 0 2.0 0 n n 0.0 n n 0.0 n n 11.9 70 38 6.0 0

AVG

NET TB IN20 LG BLK n 35.8 7 12 62 9 33.7 Λ 5 47 Λ 8. 30.7 2 58 .3 34.6 7 19 62 0 .6 34.4 7 27 61 0

FC YDS AVG LG TD 5 330 10.6 43 Λ Jackson 39 0 25.3 12 Brown 2 9 16 8.0 0 Patriots 36 14 422 11.7 43 0 **Opponents**

SACKS: Colvin 8.5, Green 7.5, Warren 7.5, Banta-Cain 5.5, Vrabel 4.5, Seymour 4.0, Bruschi 1.5, Harrison 1.0. Sanders 1.0. Seau 1.0. Wilfork 1.0: Patriots 44.0. Opponents 29.0.

KICK RETURNS	NO	YDS	AVG	LG	TD
Maroney	28	783	28.0	77	0
Faulk	17	364	21.4	31	0
Hobbs	10	360	36.0	93t	1
Banta-Cain	2	25	12.5	16	0
Jackson	1	21	21.0	21	0
Patriots	58	1553	26.8	93t	1
Opponents	68	1547	22.8	70	0

FIELD GOALS 1-19 20-29 30-39 40-49 50+ Gostkowski 0/0 10/11 7/10 2/4 1/1 **Patriots** 0/0 10/11 7/10 2/4 1/1 **Opponents** 6/7 8/12 1/3

Gostkowski: (32G) (20G. 29B) (37B) (48N. 24G) (35G. 31G) () (23G) (49G,36N,26G) (31G,21G) () (52G) (25G,27G) () (36G,32G,31G,21G) (48G,49N) (28G,26G,33N).

OPPONENTS: (53G) (42G) (23G) (40G,45G) (40B,40G,50N) (40G,46G) () (23G,37N,31G,46N) (34G) (44N) (45B,46G,32G) (29G,38G,49G,26G) (35G,33G) () (53N) (25G.23N.27G.27G).

OFFENSE: WR Reche Caldwell (14). Chad Jackson (1): LT Matt Light (16); LG Logan Mankins (16); C Dan Koppen (16); RG Stephen Neal (13), Billy Yates (3); RT Nick Kaczur (9), Ryan O'Callaghan (6), Wesley Britt (1); TE Benjamin Watson (13), Daniel Graham (2), David Thomas (1); WR Troy Brown (9), Doug Gabriel (4), Jabar Gaffney (2); QB Tom Brady (16); RB Corey Dillon (13), Kevin Faulk (1); 2nd TE Daniel Graham (9), David Thomas (1); 3rd TE David Thomas (1); 3rd WR Jabar Gaffney (4); 4th WR Doug Gabriel (1), Kelvin Kight (1); FB Heath Evans (3).

DEFENSE: LE: Ty Warren (15), Jarvis Green (1); NT/LDT Vince Wilfork (13), Mike Wright (3); RE/RDT Richard Seymour (14), Mike Wright (1), Jarvis Green (1); RE/OLB Rosevelt Colvin (8), Tully Banta-Cain (5), Jarvis Green (2), Richard Seymour (1); ILB Tedy Bruschi (14), Mike Vrabel (2); ILB/OLB Junior Seau (10), Mike Vrabel (6); OLB Mike Vrabel (8). Rosevelt Colvin (7): LCB Chad Scott (6). Asante Samuel (6), Ellis Hobbs (4); RCB Asante Samuel (9), Ellis Hobbs (5), Chad Scott (2); SS Rodney Harrison (10), James Sanders (5), Chad Scott (1); FS Artrell Hawkins (12), Eugene Wilson (4); 5th Defensive Back Hank Poteat (1).

2006: Coaching Staff: Joel Collier, Secondary; Brian Daboll, Wide Receivers; Ivan Fears, Running Backs; Pepper Johnson, Defensive Line; Pete Mangurian, Tight Ends; Josh McDaniels, Offensive Coordinator/Quarterbacks: Harold Nash, Assistant Strength and Conditioning; Matt Patricia, Linebackers; Dean Pees, Defensive Coordinator; Dante Scarnecchia, Assistant Head Coach/ Offensive Line; Brad Seely, Special Teams; Mike Woicik, Strength and Conditioning.

Pro Bowl (2): DL Richard Seymour (5), T Matt Light (1).

PASSING	ATT	СМР	YARDS	CMP%	YDS/ATT	TD	TD%	INT	INT%	LG	SK/YDS	RATING
Brady	516	319	3529	61.8	6.8	24	4.7	12	2.3	62t	26/175	87.9
Cassel	8	5	32	62.5	4.0	0	0.0	0	0.0	10	3/15	70.8
Testaverde	3	2	29	66.7	9.7	1	33.3	0	0.0	23	0/0	137.5
Patriots	527	326	3590	61.9	6.8	25	4.7	12	2.3	62t	29/190	88.4
Onnononto	E40	204	2404	EC O	67	10	10	22	4.2	024	44/204	CC 1

Graham

Gaffney

Thomas

Hobbs

Evans

Patriots 46 20 25 1

Opponents 24

2 0 2

Ō Ō

0 0

n 0

ŏ

Ō 0

2-Pt. Conversions: Patriots 2-2 (Brown, Caldwell),

DII

Opponents

	HEA	ID CO	ACH	: RILL REL	ICHICK	•
Date	W/L	Score		Opp.	Att.	
9/09	W	38-14	at	N.Y. Jets	77,900	
9/16	W	38-14		San Diego	68,756	
9/23	W	38-7		Buffalo	68,756	
10/01	W	34-13	at	Cincinnati	66,113	
10/07	W	34-17		Cleveland	68,756	
10/14	W	48-27	at	Dallas	63,984	
10/21	W	49-28	at	Miami	71,951 68,756	
10/28 11/04	W	52-7 24-20	at	Washington Indianapolis	57,540	
11/04	W	24-20	αι	BYF WFFK	37,340	
11/18	W	56-10	at	Buffalo	71,338	
11/25	W	31-28		Philadelphia	68,756	
12/03	W	27-24	at	Baltimore	71,382	
12/09	W	34-13		Pittsburgh	68,756	
12/16	W	20-10		N.Y. Jets	68,756	
12/23	W	28-7		Miami	68,756	
12/29	W	38-35	at	N.Y. Giants	79,110	
AFC PL 1/12	AYOFF W	31-20		lacksomill-	CO TEC	
1/12	W	31-20 21-12		Jacksonville San Diego	68,756 68,756	
CHDED	DUM!	VI II /a+	Clone	Jalo Ariz \	00,/30	
2/03	DOWL	14-17	oieiic	dale, Ariz.) N.Y. Giants	71,101	
TEAM S				PATS	OPP	
		DOWNS		393	278	
Rush				124	91	
Pass Pena				243 26	172 15	
		Made/At		92/191	63/187	
	Down. Down		L	48.2	33.7	
		Made/Att	+	15/21	11/20	
	Down			71.4	55.0	
POSSES				32:33	27:27	
TOTAL I	NET Y/	ARDS		6580	4613	
Avg.	Per G	ame		411.3	288.3	
Tota	l Plays			1058	933	
Avg.	Per Pl	lay		6.2	4.9	
		USHING		1849 115.6	1572 98.3	
AVG.	Per G	ame		451	98.3 360	
		ASSING		4731	3041	
	Per G			295.7	190.1	
		rds Lost		21/128	47/340	
	s Yard			4859	3381	
		etions		586/403	526/314	
Com	pletío	n Pct.		68.8	59.7	
Had	Interc	epted		9	19	
PUNTS	AVER	AGE		45/40.5	76/43.4	
NET PU				45/36.1	76/36.9	
PENALI				78/690	96/764	
LONCH	F2/RY	LL LOST		14/6 75	25/12 34	
Rush		13		13	3 4 7	
Pass	ina			50	23	
Retu				8	4	
	-					

SCORE BY PERIODS	1	2	3	4	OT	TOTAL
Patriots	134	199	104	152	0	589
Opponents	41	96	58	79	0	274

SCORING Moss	TD 23	Ru 0	Pa 23	R t	PAT	FG	S	<i>TP</i> 138
Gostkowski	0	ő	0	Ö	74/74	21/24	Ö	137
Welker	8	ŏ	8	ŏ	14/14	21/27	ŏ	48
Maroney	6	6	Ö	ŏ			ŏ	38
Watson	6	Ö	6	Ö			Ö	36
Gaffney	6		5	Ö			Ö	30
Evans	3	0 3 3 0	Ő	ŏ			ŏ	18
Morris	3	3		ŏ			ŏ	18
Stallworth	3	ň	3	ŏ			ŏ	18
K. Brady	ž	ň	ິ້າ	ŏ			ŏ	12
T. Brady	2	2	0 3 2 0	ŏ			ŏ	12
Eckel	5 3 3 2 2 2 2 2 1	2 2	ŏ	ŏ			ŏ	12
Hobbs	2	Õ	Ö	2			Ö	12
Vrabel	2	ŏ	2	Õ			ŏ	12
Andrews	1	Ö	2	1			ŏ	6
Cassel	- i	ĭ	ŏ	ó			Ö	6
Colvin	- i	ó	ŏ	1			ŏ	6
Faulk	- i	ŏ	ĭ	ó			ŏ	6
Gay	1	ŏ	ó	1			ŏ	6
Samuel	- 1	Ö	Ö	i			Ö	6
A. Thomas	- i	ŏ	ŏ	i			ŏ	6
Wilson	- i	ŏ	ŏ	i			ŏ	6
Patriots	75		5Ŏ	8	74/74	21/24	ŏ	589
Opponents	34	7	23	4	34/34		ŏ	274
2-Pt. Conve	ersion	1S: F	atri	ots 1	l-1 (Marc	oney). O)nn(onent
0-0.					,	.,,,		

KUSHINU	MU	IUS	AVO	LU	עו
Maroney	185	835	4.5	59t	6
Morris	85	384	4.5	49	3
Faulk	62	265	4.3	14	0
Evans	34	121	3.6	11	3
T. Brady	37	98	2.6	19	2
Eckel	33	90	2.7	14	2
Welker	4	34	8.5	27	0
Cassel	4	12	3.0	15t	1
Stallworth	1	12	12.0	12	0
Watson	1	11	11.0	11	0
Gutierrez	5	-13	-2.6	-1	0
Patriots	451	1849	4.1	59t	17
Opponents	360	1572	4.4	49	7
RECEIVING	NO	YDS	AVG	LG	TD
Welker	112	1175	10.5	42	8
Moss	98	1493	15.2	65t	23
Faulk	47	383	8.1	23	1
Stallworth	46	697	15.2	69t	3
Gaffney	36	449	12.5	56t	5
Watson	36	389	10.8	35	6
K. Brady	9	70	7.8	20	2
Morris	6	35	5.8	18	0
Maroney	4	116	29.0	43	0
Evans	4	43	10.8	29	0
Vrabel				2t	2
vianci	2	3	1.5	Zl	
	1	9	1.5 9.0	9	0
D. Thomas	_	-			
D. Thomas Eckel Mankins	1	9	9.0	9	0

INTERCEPTIONS	NO	YDS	AVG	LG	TD
Samuel	6	89	14.8	42	1
Gay	3	52	17.3	31	0
Seau	3	28	9.3	23	0
Sanders	2	43	21.5	42	0
A. Thomas	1	65	65.0	65t	1
Wilson	1	5	5.0	5t	1
Colvin	1	4	4.0	4	0
Harrison	1	2	2.0	2	0
Hobbs	1	0	0.0	0	0
Patriots	19	288	15.2	65t	3
Opponents	9	131	14.6	36t	1

314 3381 10.8

73t 23

PUNTING	NO	O YDS	AVG	NET	ΤB	IN20) LG	BLK
Hanson	44	1821	41.4	36.1	6	13	64	1
Patriots	45	1821	40.5	36.1	6	13	64	1
Opponents	76	3297	43.4	36.9	9	16	75	1

PUNT RETURNS	NO	FC	YDS	AVG	LG	TD
Welker	25	7	249	10.0	35	0
T. Brown	6	2	55	9.2	28	0
C. Jackson	2	0	7	3.5	6	0
Faulk	0	9	0			0
Patriots	33	18	311	9.4	35	0
Opponents	14	8	75	5.4	33	0

SACKS: Vrabel 12.5, Green 6.5, A. Thomas 6.5, Colvin 4, Warren 4, Seau 3.5, Bruschi 2, Harrison 2, Wilfork 2, Seymour 1.5, Hobbs 1, (group) 1, Wright 0.5. Patriots 47.0, Opponents 21.0.

C EASI	DIVISION	UII	MIVIE	IUNS	* 111	DIVIL STADION.	UII		JIM	ויוטוע	
ISHING	NO	YDS	AVG	LG	TD	KICK RETURNS	N	O YDS	AVG	L LG	TD
roney	185	835	4.5	59t	6	Hobbs	3	5 911	26.0	108t	1
rris	85	384	4.5	49	3	Welker		7 176	25.1	1 33	0
ulk	62	265	4.3	14	0	C. Jackson		5 85	17.0	39	0
ans	34	121	3.6	11	3	Andrews		4 149	37.3	3 77t	1
Bradv	37	98	2.6	19	2	Faulk		2 47	23.5	27	0
cel .	33	90	2.7	14	2	Evans		1 13	13.0	13	0
lker	4	34	8.5	27	0	Vrabel		1 3	3.0) 3	0
	-				4	Patriots	5	5 1384	25.2	108t	2
ssel	4	12	3.0	15t	- 1	Opponents	9	2 2030	22.1	1 74t	1
llworth	1	12	12.0	12	0						
tson	1	11	11.0	11	0	FIELD GOALS 1	1-19	20-29	30-39	40-49	50+
tierrez	5	-13	-2.6	-1	0	Gostkowski (0/0	10/10	8/9	3/5	0/0
triots	451 1	849	4.1	59t	17	Patriots ()/0	10/10	8/9	3/5	0/0

Opponents	0/0	5/5	2/3	4/4	1/2	
Gostkowski:						

(48N,42G,28G) (26G,34G) () (37G,45G,37G).

OPPONENTS: () () () (40G,48G) (42G) (38G,23G) () () (50N,21G,25G) (52G) () (29G) (23G,44G) (33G,35N) () ().

OFFENSE: WR Randy Moss (16); LT Matt Light (16); LG Logan Mankins (16); C Dan Koppen (15), Russ Hochstein (1); RG Stephen Neal (8), Russ Hochstein (7), Billy Yates (1); RT Nick Kaczur (15), Ryan O'Callaghan (1); TE Benjamin Watson (8), Kyle Brady (5); WR Wes Welker (13), Donte Stallworth (1), Jabar Gaffney (1); QB Tom Brady (16); RB Kevin Faulk (8), Laurence Maroney (6), Sammy Morris (2); 2nd TE Kyle Brady (4), Wesley Britt (1); 3rd WR Donte Stallworth (8), Jabar Gaffney (6); FB Heath Evans (1).

DEFENSE: LE: Ty Warren (16); NT/DT Vince Wilfork (16); RE/DT Richard Seymour (8), Jarvis Green (7), Mike Wright (1); RE/OLB Rosevelt Colvin (9), Jarvis Green (3), Adalius Thomas (4); ILB Tedy Bruschi (16); ILB/OLB Adalius Thomas (11), Junior Seau (4), Rodney Harrison (1); OLB Mike Vrabel (15), Rosevelt Colvin (1); LCB Asante Samuel (14), Randall Gay (2); RCB Ellis Hobbs (16); SS Rodney Harrison (10), James Sanders (6); FS James Sanders (9), Eugene Wilson (6), Randall Gay (1).

2007 Coaching Staff: Nick Caserio. Wide Receivers: Joel Collier, Secondary; Don Davis, Assistant Strength and Conditioning; Ivan Fears, Running Backs; Pepper Johnson, Defensive Line; Pete Mangurian, Tight Ends; Josh McDaniels, Offensive Coordinator/Quarterbacks; Harold Nash, Assistant Strength and Conditioning; Matt Patricia, Linebackers; Dean Pees, Defensive Coordinator; Dante Scarnecchia, Assistant Head Coach/Offensive Line; Brad Seely, Special Teams; Mike Woicik, Strength and Conditioning.

Pro Bowl (8): QB Tom Brady (4), C Dan Koppen (1), T Matt Light (2), G Logan Mankins (1), WR Randy Moss (6), CB Asante Samuel (1), LB Mike Vrabel (1), NT Vince Wilfork (1).

PASSING	ATT	CMP	YARDS	CMP%	YDS/ATT	TD	TD%	INT	INT%	LG	SK/YDS	RATING
T. Brady	578	398	4806	68.9	8.31	50	8.7	8	1.4	69t	21/128	117.2
Cassel	7	4	38	57.1	5.43	0	0.0	1	14.3	21	0/0	32.7
Gutierrez	1	1	15	100.0	15.00	0	0.0	0	0.0	15	0/0	118.8
Patriots	586	403	4859	68.8	8.29	50	8.5	9	1.5	69t	21/128	116.0
Opponents	526	314	3381	59.7	6.43	23	4.4	19	3.6	73t	47/340	78.1

HEAD COACH: BILL BELICHICK • SECOND IN AFC EAST • HOME STADIUM: GILLETTE STADIUM

Date	W/L	Score		Opp.	Att.
9/07	W	17-10		Kansas City	68,756
9/14	W	19-10	at	N.Y. Jets	78,554
9/21	L	13-38		Miami	68,756
				BYE WEEK	
10/05	W	30-21	at	San Francisco	67,650
10/12	L	10-30	at	San Diego	68,704
10/20	W	41-7		Denver	68,756
10/26	W	23-16		St. Louis	68,756
11/02	L	15-18	at	Indianapolis	66,508
11/09	W	20-10		Buffalo	68,756
11/13	L	31-34		N.Y. Jets OT	68,756
11/23	W	48-28	at	Miami	67,146
11/30	L	10-33		Pittsburgh	68,756
12/07	W	24-21	at	Seattle	68,077
12/14	W	49-26	at	Oakland	62,179
12/21	W	47-7		Arizona	68,756
12/28	W	13-0	at	Buffalo	71,282
TEAM :	STATIS	TICS		PATS	OPP
TOTAL	FIRST	DOWNS		356	268
Rus	hing			145	78
Pas	sina			186	176
Pen	alty			25	14
		Made/At	t	96/222	91/205
3rd	Down	Pct.		43.2	44.4
4th	Down:	Made/Att	t	17/22	2/10
4th	Down	Pct.		77.3	20.0
POSSE	SSION	AVG.		32:09	27:51
	NET YA	ARDS		5847	4944
TOTAL		ame		365.4	309.0
	. Per G			1095	920
Avg	. Per G Il Plays				
Avg Tota				5.3	5.4
Avg Tota Avg	l Plays Per Pl				
Avg Tota Avg NET YA	l Plays Per Pl	ay USHING		5.3	5.4
Avg Tota Avg NET YA Avg	I Plays Per Pl RDS R	ay USHING ame		5.3 2278	5.4 1722
Avg Tota Avg NET YA Avg Tota	Per Pl RDS R Per G Per G	ay USHING ame		5.3 2278 142.4	5.4 1722 107.6
Avg Tota Avg NET YA Avg Tota NET YA	Per Pl RDS R Per G Per G	ay USHING ame es ASSING		5.3 2278 142.4 513	5.4 1722 107.6 415
Avg Tota Avg NET YA Avg Tota NET YA	Per Pl RDS R Per G Per G Rush RDS P Per G	ay USHING ame es ASSING		5.3 2278 142.4 513 3569	5.4 1722 107.6 415 3222
Avg Tota Avg NET YA Avg Tota NET YA Avg Saci	Per Pl RDS R Per G Per G Rush RDS P Per G	ay USHING ame es ASSING ame rds Lost		5.3 2278 142.4 513 3569 223.1	5.4 1722 107.6 415 3222 201.4
Avg Tota Avg NET YA Avg Tota NET YA Avg Saci Gros	I Plays Per Pl RDS R Per G I Rush RDS P Per G ked/Ya	ay USHING ame es ASSING ame rds Lost	ıns	5.3 2278 142.4 513 3569 223.1 48/221	5.4 1722 107.6 415 3222 201.4 31/239
Avg Tota Avg NET YA Avg Tota NET YA Avg Saci Gros	I Plays Per Pl RDS R Per G I Rush RDS P Per G ked/Ya	ay USHING ame es ASSING ame rds Lost s Completio	ıns	5.3 2278 142.4 513 3569 223.1 48/221 3790	5.4 1722 107.6 415 3222 201.4 31/239 3461
Avg Tota Avg NET YA Avg Tota NET YA Avg Saci Gros Atte Con	I Plays Per Pl RDS R Per G I Rush RDS P Per G ked/Yai ss Yard	ay USHING ame es ASSING ame rds Lost s Completion n Pct.	ons	5.3 2278 142.4 513 3569 223.1 48/221 3790 534/339	5.4 1722 107.6 415 3222 201.4 31/239 3461 474/288
Avg Tota Avg NET YA Avg Tota NET YA Avg Saci Gros Atte Con Had	I Plays Per Pl RDS R Per G I Rush RDS P Per G ked/Yai ss Yard mpts/C Interc	ay USHING ame es ASSING ame rds Lost s Completion n Pct. epted	ons	5.3 2278 142.4 513 3569 223.1 48/221 3790 534/339 63.5	5.4 1722 107.6 415 3222 201.4 31/239 3461 474/288 60.8
Avg Tota Avg NET YA Avg Tota NET YA Avg Saci Gros Atte Con Had	I Plays Per Pl RDS R Per G I Rush RDS P Per G ked/Yai ss Yard mpts/C inpletion Interc //AVER	ay USHING ame es ASSING ame rds Lost s Completion n Pct. epted AGE	ıns	5.3 2278 142.4 513 3569 223.1 48/221 3790 534/339 63.5 11	5.4 1722 107.6 415 3222 201.4 31/239 3461 474/288 60.8
Avg Tota Avg NET YA Avg Tota NET YA Avg Sact Gros Atte Con Had PUNTS NET PU	I Plays Per Pl RDS R Per G Rush RDS P Per G ked/Yar ss Yard mpts/C npletion Interc /AVER.	ay USHING ame es ASSING ame rds Lost s Completion n Pct. epted AGE G AVG.	ons	5.3 2278 142.4 513 3569 223.1 48/221 3790 534/339 63.5 11 50/44.0	5.4 1722 107.6 415 3222 201.4 31/239 3461 474/288 60.8 14 75/43.0
Avg NET YA Avg NET YA Avg Saci Gros Atte Con Had PUNTS NET PU PENAL	I Plays Per Plays Per Gi RDS P. Per Gi RDS P. Per Gi ked/Yai ss Yard mpts/Ci pletion Interce /AVER. INTING	ay USHING ame es ASSING ame rds Lost s Completion n Pct. epted AGE G AVG.	ns	5.3 2278 142.4 513 3569 223.1 48/221 3790 534/339 63.5 11 50/44.0 36.8	5.4 1722 107.6 415 3222 201.4 31/239 3461 474/288 60.8 14 75/43.0 36.2
Avg NET YA Avg Tota NET YA Avg Sacl Gro: Atte Con Had PUNTS NET PU PENAL' FUMBI	I Plays Per Plays Per G RUS P RUS P ROS P Per G Red/Yai SS Yard Interc Interc INTING ITES/Y ES/BA	ay USHING ame es ASSING ame rds Lost s Completio n Pct. epted AGE G AVG. ARDS LL LOST	nns	5.3 2278 142.4 513 3569 223.1 48/221 3790 534/339 63.5 11 50/44.0 36.8 57/501	5.4 1722 107.6 415 3222 201.4 31/239 3461 474/288 60.8 14 75/43.0 36.2 81/636
Avg Tota Avg NET YA Avg Tota NET YA Avg Saci Gro: Atte Con Had PUNTS NET PU PENAL' FUMBI TOUCH	I Plays Per Plays Per G RUS P RUS P ROS P Per G Red/Yai SS Yard Interc Interc INTING ITES/Y ES/BA	ay USHING ame es ASSING ame rds Lost s Completio n Pct. epted AGE G AVG. ARDS LL LOST	ns	5.3 2278 142.4 513 3569 223.1 48/221 3790 534/339 63.5 11 50/44.0 36.8 57/501 17/10	5.4 1722 107.6 415 3222 201.4 31/239 3461 474/288 60.8 14 75/43.0 36.2 81/636 17/8
Avg Tota Avg NET YA Avg Tota NET YA Avg Saci Gro: Atte Con Had PUNTS NET PU PENAL' FUMBI TOUCH	Il Plays Il Plays Il Plays Il Per Pl Il Rush I	ay USHING ame es ASSING ame rds Lost s Completio n Pct. epted AGE G AVG. ARDS LL LOST	ns	5.3 2278 142.4 513 3569 223.1 48/221 3790 534/339 63.5 11 50/44.0 36.8 57/501 17/10	5.4 1722 107.6 415 3222 201.4 31/239 3461 474/288 60.8 14 75/43.0 36.2 81/636 17/8

SCORE BY PERIODS	1	2	3	4	OT	TOTAL
Patriots	84	123	106	97	0	410
Opponents .	75	79	61	91	3	309

SCORING	ΤD	Ru	Pa	Rt	PAT	FG	s	ΤP
Gostkowski	0	0	0	0	40/40	36/40	0	148
Moss	11	0	11	0	0/0	0/0	0	66
Morris	7	7	0	0	0/0	0/0	0	42
Faulk	6	3	3	0	0/0	0/0	0	36
Green-Ellis	5	5	0	0	0/0	0/0	0	30
Jordan	4	4	0	0	0/0	0/0	0	24
Welker	3	0	3	0	0/0	0/0	0	20
Gaffney	2	0	2	0	0/0	0/0	0	14
Watson	2	0	2	0	0/0	0/0	0	12
Cassel	2	2	0	0	0/0	0/0	0	12
Hobbs	1	0	0	1	0/0	0/0	0	6
Patriots	43	21	21	1	40/40	36/40	0	410
Opponents	37	8	27	2	34/35	17/21	1	309
2-Pt. Conve	rsion	s: P	atrio	ts 2-	3 (Gaffn	ey, Welk	(er)	,
Opponents: 1	l-2.							

RUSHING NO YDS AVG LG TD 156 727 4.7 Morris 35 Faulk 83 507 61 11 3 Jordan 4.5 49t 4 Green-Ellis 74 275 3.7 15 5 Cassel 73 270 3.7 19 2 Maroney 28 93 3.3 17 Welker 8.7 19 0 3 26 Evans 11 23 2.1 4 0 Moss 2 0 0.0 -6 -2.0 0 O'Connell 3 -2 **Patriots** 513 2278 4.4 49t 21 4.1 62t **Opponents** 415 1722 8

RECEIVING	NO	YDS	AVG	LG	TD
Welker	111	1165	10.5	64	3
Moss	69	1008	14.6	76t	11
Faulk	58	486	8.4	22	3
Gaffney	38	468	12.3	37	2
Watson	22	209	9.5	29	2
Morris	17	161	9.5	42	0
D.Thomas	9	93	10.3	18	0
Aiken	8	101	12.6	43	0
Evans	3	59	19.7	28	0
Green-Ellis	3	37	12.3	20	0
Washington	1	3	3.0	3	0
Patriots	339	3790	11.2	76t	21
Opponents	288	3461	12.0	78t	27
INTERCEPTIONS	NO	YDS	AVG	LG	TD
Meriweather	4	25	6.3	19	0
O'Neal	3	49	16.3	47	0
Hobbs	3	0	0.0	4	0

PUNTING	NO	YDS	AVG	NET	ТВ	IN20) LG	BLK
Hanson	49	2143	43.7	36.4	10	19	70	0
Cassel	1	57	57.0	57.0	0	1	57	0
Patriots	50	2200	44.0	36.8	10	20	70	0
Onnonents	75	3228	43.0	36.2	7	20	82	0

16 16.0

0.0 0

9 9.0 9 0

5 5.0 5 0

104 7.4 47 0

1

14

11 186 16.9 89 0

Wilhite

J.Sanders

Vrabel

Harrison

Patriots

Opponents

PUNT RETURNS	NO	FC	YDS	AVG	LG	TD
Welker	24	6	237	9.9	44	0
Faulk	10	9	132	13.2	24	0
O'Neal	2	1	2	1.0	2	0
Patriots	36	16	371	10.3	44	0
Opponents	11	13	158	14.4	30	0

KICK RETURNS	NO	YDS	AVG	LG	TD
Hobbs	45	1281	28.5	95t	1
Slater	11	155	14.1	31	0
Morris	2	37	18.5	24	0
Faulk	2	36	18.0	25	0
Neal	1	27	27.0	27	0
Welker	1	26	26.0	26	0
Patriots	62	1562	25.2	95t	1
Opponents	75	1672	22.3	92t	2

SACKS: Seymour 8.0, A.Thomas 5.0, Vrabel 4.0, Wright 2.5, Meriweather 2.0, Wilfork 2.0, Green 2.0, Warren 2.0, Hobbs 1.5, Woods 1.0; Patriots 31.0, Opponents 48.0

 FIELD GOALS
 1-19
 20-29
 30-39
 40-49
 50+

 Gostkowski
 0/0
 10/12
 16/16
 9/11
 1/1

 Patriots
 0/0
 10/12
 16/16
 9/11
 1/1

 Opponents
 0/0
 10/10
 3/4
 3/6
 1/1

Gostkowski: (376) (216,376,286,276) (376,446) (356,406,496) (48N,476) (316,406) (306,276,416) (296,356,256) (326,498),376) (426,316,476) (306,306) (296,27N) (506,426,276) () (386,356,246,306) (336,26N,236).

OPPONENTS: (40G) (31N,21G) (39G) () (25G,44N,35G,23G) () (20G,44G,25G) (52G) (25G) (22G,34G) () (20G,25G,20G,40N,45G) () () () (47N).

STARTERS:

OFFENSE: WR Randy Moss (16); LT Matt Light (16); LG Logan Mankins (16); C Dan Koppen (16); RG Stephen Neal (9), Billy Yates (7); RT Nick Kaczur (14), Mark LeVoir (2); TE Benjamin Watson (9), David Thomas (5); WR Wes-Welker (14); OB Matt Cassel (15), Tom Brady (1); RB Sammy Morris (7), Kevin Faulk (3), BenJarvus Green-Ellis (3), Laurence Maroney (3); 2nd TE David Thomas (5); 3rd WR Jabar Gaffney (7); 4th WR Sam Aiken (2); FB Heath Evans (4), Russ Hochstein (2).

DEFENSE: LE Ty Warren (13), Mike Wright (2), Jarvis Green (1); NT/DT Vince Wilfork (16); RE/DT Richard Seymour (15), Jarvis Green (1); RE/DLB Adalius Thomas (8), Rosevelt Colvin (3), Pierre Woods (3), Jarvis Green (1), Gary Guyton (1); ILB Jerod Mayo (16); ILB Tedy Bruschi (12), Junior Seau (2), Gary Guyton (1); OLB Mike Vrabel (14), Adalius Thomas (1); LCB Deltha O'Neal (10), Jonathan Wilhitle (4), Lewis Sanders (1), Terrence Wheatley (1); RCB Ellis Hobbs (16); SS Brandon Meriweather (10), Rodney Harrison (6); FS James Sanders (14), Lewis Sanders (2); Sth DB Brandon Meriweather (1), Lewis Sanders (2); Sth DB Brandon Meriweather (1), Lewis Sanders (1)

2008: Coaching Staff: Dom Capers, Special Assistant/ Secondary; Ivan Fears, Running Backs; Pepper Johnson, Defensive Line; Pete Mangurian, Tight Ends; Josh McDaniels, Offensive Coordinator/Quarterbacks; Harold Nash, Assistant Strength and Conditioning; Bill O'Brien, Wide Receivers; Matt Patricia, Linebackers; Dean Pees, Defensive Coordinator; Dante Scarnecchia, Assistant Head Coach/Offensive Line; Brad Seely, Special Teams; Mike Woicik, Strength and Conditioning.

Pro Bowl (2): K Stephen Gostkowski (1), WR Wes Welker

PASSING	ATT	СМР	YARDS	CMP%	YDS/ATT	TD	TD%	INT	INT%	LG	SK/YDS	RATING
M.Cassel	516	327	3693	63.4	7.16	21	4.1	11	2.1	76t	47/219	89.4
T.Brady	11	7	76	63.6	6.91	0	0.0	0	0.0	26	0/0	83.9
K.O'Connell	6	4	23	66.7	3.83	0	0.0	0	0.0	12	1/2	73.6
K.Faulk	1	1	-2	100.0	-2.00	0	0.0	0	0.0	-2	0/0	79.2
Patriots Opponents	534 474	339 288	3790 3461	63.5 60.8	7.10 7.30	21 27	3.9 5.7	11 14	2.1 3.0	76t 78t	48/221 31/239	89.1 89.8

AFC EAST DIVISION CHAMPIONS • HOME STADIUM: GILLETTE STADIUM

9/20 L 9-16 at N. 9/27 W 26-10 Att 10/04 W 27-21 at 10/01 L 17-20 at 10-10/18 W 59-0 T 10/05 W 35-7 at 16 W 11/05 W 35-7 at 16 W 11/05 W 36-7 at 16 W 11/05 W 11/0	ffalo 68,756 Lets 38,756 Litimore 68,756 Litimore 76,011 Linessee 68,756 Litimore 68,756 Litimore 68,756 Litimore 68,756 Litimore 68,756 Lets 68,756 W Orleans 70,768 Lets 68,756 Tallo 70,000 Tallo 68,756 Tallo 68,756 Tallo 68,756 Tallo 68,756 Tallo 68,756 Tallo 68,756 Tallo 68,756 Tallo 68,756 Tallo 68,756 Tallo 68,756 Tallo 68,756
9/20 L 9-16 at N. 9/27 W 26-10 Att 10/10/4 W 27-21 at 50/27 be 10/25 W 35-7 at 16 10/25 W 35-7 at 16 10/25 W 35-7 at 16 10/25 W 35-7 at 16 10/25 W 35-7 at 16 10/25 W 31-14 at 16 10/26 L 27-27 at 16 10/26 L 27-27 at 16 10/26 L 27-27 at 16 10/26 L 27-27 at 16 10/26 L 27-27 W 35-7 Ja 12/27 Ja 12/27 W 35-7 Ja 12/27 Ja 12/27 Ja 12/27 Ja 12/27 Ja 12/27 Ja 12/27 Ja 12/27 Ja 12/27 Ja 12/27 Ja 12/27 Ja 12/27 Ja 12/27 Ja	/ Jets 78,312 anta 68,756 thimore 68,756 nyaer 07 76,071 nuerssee 68,756 nya Bay* 84,254 kami 68,756 dianapolis 67,476 w Orleans 70,768 ami 70,102 rolina 68,756 ffalo 68,756 ffalo 68,756 ffalo 68,756 ffalo 68,756
9/27 W 26-10 Att 10/04 W 27-21 Ba 10/11 L 17-20 at De 10/18 W 59-0 IE 10/018 W 59-0 IE 10/025 W 35-7 Bt 11/08 W 27-17 11/15 L 34-35 at In 11/122 W 31-4 Ba 11/122 W 31-4 M 11/20 L 17-38 at In 11/20 M 20-10 C 12/20 W 17-10 d Bu 12/20 W 17-10 d Bu 12/210 W 20-10 C 12/20 W 17-10 d Bu 12/217 W 35-7 J 13 L 27-34 at Ho 12/217 W 35-7 J 13 L 27-34 at Ho 12/217 W 35-7 J 13 L 33-14 Ba 17/217 Ba 18/217 Ba	anta 68,756 nver 01 76,011 nessee 68,756 nmpa Bay* 84,254 K ami 68,756 f. Jets 68,756 w Orleans 70,102 ami 70,102 rollina 68,756 ffalo 70,000 cksonville 68,756
1004 W 27-21 Ba	Itimore 68,756 mpa Bay* 84,254 K ami 68,756 dianapolis 67,476 61. Jets 68,756 dw Orleans 70,102 rolina 68,756 fialo 70,000 cksonville 83,756
10/11 L 17-20 at De 10/18 W 59-0 Te 10/18 W 59-0 Te 10/15 W 35-7 at Ta 10/15 W 35-7 at Ta 11/16 W 27-17 Thirt 11/16 L 34-35 at In 11/12 W 31-14 M 11/13 W 20-10 Ca 12/20 W 17-10 at Bu 12/20 W 17-10 at Bu 12/21 W 35-7 at Ho 12/22 W 35-7 at Ho 12/27 W 35-7 at Ho 12/27 W 35-7 at Ho 12/27 W 35-7 at Ho 12/27 W 35-7 at Ho 12/27 W 35-7 at Ho 12/27 W 35-7 at Ho 13/13 L 27-34 at Ho	nver 0T 76,011 nnessee 68,756 npa Bay* 84,254 K ami 68,756 lianapolis 67,476 f. Jets 68,756 ami 70,002 rolina 68,756 ffalo 70,000 cksonville 68,756
10/18 W 59-0 Te	nnessee 68,756 mpa Bay* 84,254 K ami 68,756 ilianapolis 67,476 w Orleans 70,768 ami 70,102 rolina 68,756 fifalo 70,000 cksonville 68,756
10/25 W 35-7 at 1a BYYEWE 11/108 W 27-17 11/105 L 34-35 at 1n 11/107 L 34-35 at 1n 11/107 L 34-35 at 1n 11/108 L 17-38 at Ne 11/108 L 17-38 at Ne 11/108 L 27-34 at Ne 11/109 L 35-7 at Ne 11/109 L 35-7 at Ne 11/109 L 33-14 Ne 11/10 L 33-14 Ne 11	mpa Bay* 84,254 K 68,756 Idianapolis 67,476 f. Jets 68,756 w Orleans 70,768 ami 70,102 rolina 68,756 ffalo 70,000 cksonville 68,756
NEW WEST NEW WEST	K ami 68,756 ilianapolis 67,476 f. Jets 68,756 w Orleans 70,768 ami 70,102 rolina 68,756 ffalo 70,000 cksonville 68,756
11/108 W 27-17 11/11/5 L 34-35 at Int 11/12 W 31-14 W 11 11/12 W 31-14 W 11 11/12 W 31-14 W 11 11/12 W 31-14 W 11 11/12 W 31-14 W 11 11/12 W 20-10 Ca 11/12/13 W 20-10 Ca 11/12/13 W 20-10 Ca 11/12/13 W 20-10 Ca 11/12/12 W 35-7 Ja 13 L 27-34 at He 11/12/12 W 35-7 Ja 13/13 L 27-34 at He 11/12/12 W 35-7 Ja 13/13 L 27-34 at He 11/12/12 W 35-7 Ja 13/13 W 20-10 Ca 11/12/12 W 35-7 Ja 13/13 W 20-10 Ca 11/12/12 W 35-7 Ja 13/13 W 20-10 Ca 13/13 W 20-10 Ca 13/13 W 20-10 Ca 13/13 W 20-10 Ca 13/13 W 20-10 Ca 14/13 W 20-10 Ca	ami 68,756 dianapolis 67.476 f. Jets 68,756 w Orleans 70,768 ami 70,102 rolina 68,756 ffalo 70,000 cksonville 68,756
11/15 L 34-35 at In. 11/12 W 31-14 N. 11/12 W 31-14 N. 11/13 L 17-38 at M. 11/13 U 17-38 at M. 11/13 U 20-10 C at M. 11/13 W 20-10 C at M. 11/13 W 20-10 C at M. 11/14 W 35-7 J at Bu 12/12 W 35-7 J at M. 11/15 L 27-34 at Ho 11/16 L 33-14 Ba 11/16 L 33-14 Ba 11/16 M 37-15	lianapolis 67.476 f. Jets 68,756 w Orleans 70,768 ami 70,102 rolina 68,756 ffalo 70,000 cksonville 68,756
11/12 W 31-14 N. 11/30 L 17-38 at Net 12/106 L 21-22 at Min 12/106 L 21-22 at Min 12/107 W 20-10 at Burley 12/12 W 35-7 Ja 13 L 27-34 at Ho 13 L 27-34 at Ho 14 AGC PLAYOFFS 170 L 33-14 Ba 18 Barc PLAYOFFS 170 L 33-14 Ba 18 Barc PLAYOFFS 170 L 33-14 Ba 18 Barc PLAYOFFS 170 L 33-14 Ba 18 Barc PLAYOFFS 170 L 33-14 Ba 18 Barc PLAYOFFS 170 L 33-14 Ba 18 Barc PLAYOFFS 170 L Barc PLAYOFFS 1	7. Jets 68,756 w Orleans 70,768 ami 70,102 rolina 68,756 ffalo 70,000 cksonville 68,756
11/30	w Orleans 70,768 ami 70,102 rolina 68,756 ffalo 70,000 cksonville 68,756
12/105	ami 70,102 rolina 68,756 ffalo 70,000 cksonville 68,756
12/13 W 20-10 12/20 W 17-10 at Bu 12/27 W 35-7 Jav 13 L 27-34 at Ho 12/27 W 35-7 Jav 13 L 27-34 at Ho 12/27 W 35-7 Jav 13 L 27-34 at Ho 12/27 W 35-7 Jav 14/20 L 33-14 Ba 14/20	rolina 68,756 ffalo 70,000 cksonville 68,756
12/20 W 17-10 at Bu 12/27 W 35-7 Ja 12/27 W 35-7 Ja 13 L 27-34 at Ho 1_London	ffalo 70,000 cksonville 68,756
12/27 W 35-7 Ja 13 L 27-34 at Ho London MEC PLAYOFFS TO 13-14 Ba TEAM STATISTICS TOTAL FIRST DOWNS Rushing Penalty Passing Penalty Ard Down Pct. A	cksonville 68,756
I/3 L 27-34 at Ho London AFC PLAYOFFS I/10 L 33-14 Ba IFEAM STATISTICS IOTAL FIRST DOWNS Rushing Passing Penalty Passing Penalty 3rd Down: Made/Att 3rd Down: Made/Att 4th Down Pct. Postan Made/Att 4th Down Pct. Postan Net YARDS Avg. Per Game Total Plays Avg. Per Game Total Plays Avg. Per Game Iotal Plays Avg. Per Game Iotal Plays Avg. Per Game Iotal Plays Avg. Per Game Iotal Plays Avg. Per Game Iotal Plays Avg. Per Game Iotal Plays Avg. Per Game Iotal Plays Avg. Per Game Iotal Plays Avg. Per Game Iotal Plays Interval Play Interval In	
London Arc PLAYOFFS I/10 L 33-14 Ba TEAM STATISTICS TOTAL FIRST DOWNS Rushing Passing Penalty Penalty Ard Down Ptd. 4th Down: Made/Att 4th Down Ptd. POSSESSION AVG. TOTAL NET YARDS Avg. Per Game Total Plays Avg. Per Play ETY YARDS RUSHING Avg. Per Game Total Plays Avg. Per Game Total Rushes NET YARDS PASSING Avg. Per Game Sacked/Yards Lost Gross Yards Attempts/Completions 5	
IC PLAYOFFS OIAL TISTICS OIAL FIRST DOWNS Rushing Passing Penalty Passing Penalty Ard Down Pct. OSSESSION AVG. OTAL NET YARDS AVg. Per Game Total Plays Avg. Per Play ETT YARDS RUSHING AVg. Per Game Total Plays Avg. Per Play ETT YARDS RUSHING AVg. Per Game Sacked/Yards Lost Gross Yards Aktempts/Completions 5	uston 71,025
ITEAM STATISTICS OTIAL FIRST DOWNS RUSHing Passing Penalty 3rd Down Pct. 4th Down: Made/Att 4th Down: Made/Att 4th Down Pct. OSSESSION AVG. OTIAL NET YARDS Avg. Per Game Total Plays Avg. Per Game Total Plays Avg. Per Game Total Plays Avg. Per Game Solal Rushing Avg. Per Game Sola Rushing Avg. Per Game Sola Rushing Avg. Per Game Sola Rushing Avg. Per Game Sola Rushing Avg. Per Game Sola Rushing Avg. Per Game Sola Rushing Avg. Per Game Sola Rushing Avg. Per Game Sola Rushing Avg. Per Game Socked/Yards Lost Gross Yards Attempts/Completions 5	
Rushing Penalty Passing Penalty Passing Penalty Ard Down Pt. 4th Down Pt. 4th Down Pt. Possession AvG. IOTAL NET YARDS Avg. Per Game Total Plays Avg. Per Play ETY YARDS RUSHING Avg. Per Game Total Plays Fer Game Total Plays Avg. Per Game Total Plays Avg. Per Game Sacked/Yards Lost Gross Yards Attempts/Completions 5	Itimore 68,756
Rushing Passing Passing Penalty 3rd Down Pct. 4th Down: Made/Att 4th Down Pct. OSSESSION AVG. FOTAL NET YARDS Avg. Per Game Total Plays Avg. Per Game Total Rushes Net YARDS RUSHING Avg. Per Game Total Rushes NET YARDS SASSING Avg. Per Game Stal Rushes Avg. Per Game Total Rushes Net YARDS PASSING Avg. Per Game Stacked/Tards Lost Gross Yards Attempts/Completions 5	PATS OPP
Passing Penalty Penalty Ard Down Ptd. Ard Down Ptd. Ath Down: Made/Att Ath Down Ptd. POSSESSION AVG. FOSSESSION AVG. FOTAL NET YARDS Avg. Per Game Total Plays Avg. Per Play ETY YARDS RUSHING Avg. Per Game Total Rushes NET YARDS PASSING Avg. Per Game Stal Rushes NET YARDS PASSING Avg. Per Game Stacked/Yards Lost Gross Yards Attempts/Completions 5	373 289
Penalty 3rd Down: Made/Att 3rd Down: Made/Att 4th Down: Made/Att 4th Down: Made/Att 4th Down: Pet. Postal Pet Service Stock Pet Game Total Plays Avg. Pet Game Total Plays Avg. Per Play Net YARDS RUSHING Avg. Per Game Total Rushes Net YARDS PASSING Avg. Pet Game Sacked/Wards Lost Gross Yards Attempts/Completions 5	114 80
3rd Dówn: Made/Att 3rd Down Pct. 4th Down: Made/Att 4th Down Pct. POSSESSION AVG. TOTAL NET YARDS Avg. Per Game Total Plays Avg. Per Play Avg. Per Game Total Rushes Net YARDS RUSHING Avg. Per Game Total Rushes NET YARDS SASING Avg. Per Game	222 193
3rd Down Pt. 4th Down: Made/Alt 4th Down: Made/Alt 4th Down Pt. CPOSSION AVG. FOITAL NET YARDS AVG. Per Game Total Plays AVG. Per Play EVET YARDS RUSHING AVG. PER Game Total Rushes NET YARDS PASSING AVG. PER Game Sacked/Yards Lost Gross Yards Attempts/Completions 5	37 16
4th Down: Made/Att 4th Down Pt. POSSESSION AVG. TOTAL NET YARDS Avg. Per Game Total Plays Avg. Per Play NeT YARDS RUSHING Avg. Per Game Total Rushes NET YARDS SING Avg. Per Game Stal Rushes NET YARDS PASSING Avg. Per Game Avg.	90/206 72/194
4th Down Pct. POSSESSION AVG. IOTAL NET YARDS Avg. Per Game Total Plays Avg. Per Play EVET YARDS RUSHING Avg. Per Game Total Rushes NET YARDS PASSING Avg. Per Game Sacked/Yards Lost Gross Yards Attempts/Completions 5	43.7 37.1
POSSESSION AVG. TOTAL NET YARDS Avg. Per Game Total Plays Avg. Per Play NET YARDS RUSHING Avg. Per Game Total Rushes NET YARDS PASSING Avg. Per Game Sacked/Yards Lost Gross Yards Attempts/Completions 5	11/22 10/21
IOTAL NET YARDS Avg. Per Game Total Plays Avg. Per Play EVET YARDS RUSHING Avg. Per Game Total Rushes NET YARDS PASSING Avg. Per Game Sacked/Yards Lost Gross Yards Attempts/Completions 5	
Avg, Per Game Total Plays Avg, Per Play NET YARDS RUSHING Avg, Per Game Total Rushes Net YARDS PASSING Avg, Per Game Sacked/Yards Lost Gross Yards Attempts/Completions 5	50.0 47.6
Total Plays Avy, Per Play NET YARDS RUSHING Avg, Per Game Total Rushes NET YARDS PASSING Avg. Per Game Sacked/Yards Lost Gross Yards Attempts/Completions 5	32:55 27:05
Avg. Per Play NET YARDS RUSHING Avg. Per Game Total Rushes NET YARDS PASSING Avg. Per Game Sacked/Yards Lost Gross Yards Attempts/Completions 5	32:55 27:05 6357 5123
NET YÄRDS RÜSHING Avg., Per Game Total Rushes NET YARDS PASSING Avg., Per Game Sacked/Yards Lost Gross Yards Attempts/Completions	32:55 27:05 6357 5123 397.3 320.2
Avg. Per Game Total Rushes MET YARDS PASSING Avg. Per Game Sacked/Yards Lost Gross Yards Attempts/Completions 5	32:55 27:05 6357 5123 397.3 320.2 1076 941
Total Rushes NET YARDS PASSING Avg. Per Game Sacked/Yards Lost Gross Yards Attempts/Completions 5	32:55 27:05 6357 5123 397.3 320.2 1076 941 5.9 5.4
NET YARDS PASSING Avg. Per Game Sacked/Yards Lost Gross Yards Attempts/Completions 5	32:55 27:05 6357 5123 397.3 320.2 1076 941 5.9 5.4 1921 1768
Avg. Per Game Sacked/Yards Lost Gross Yards Attempts/Completions 5	32:55 27:05 6357 5123 397.3 320.2 1076 941 5.9 5.4 1921 1768 120.1 110.5
Sacked/Yards Lost Gross Yards Attempts/Completions 5	32:55 27:05 6357 5123 397.3 320.2 1076 941 5.9 5.4 1921 1768 120.1 110.5 466 398
Gross Yards Attempts/Completions 5	32:55 27:05 6357 5123 397.3 320.2 1076 941 5.9 5.4 1921 1768 120.1 110.5 466 398 4436 3355
Attempts/Completions 5	32:55 27:05 6357 5123 397.3 320.2 1076 941 5.9 5.4 1921 1768 120.1 110.5 466 398 4436 3355 277.3 209.7
	32:55 27:05 6357 5123 397.3 320.2 1076 941 5.9 5.4 1921 1768 120.1 110.5 466 398 4436 3355 277.3 209.7 18/104 31/229
Completion Pct.	32:55 27:05 6357 5123 397.3 320.2 1076 941 5.9 5.4 1921 1768 120.1 110.5 466 398 4436 3355 277.3 209.7 18/104 31/259 4540 3258
Had Intercepted	32:55 27:05 6357 5123 397.3 320.2 1076 941 5.9 5.4 1921 1768 120.1 110.5 466 398 4436 3355 277.3 209.7 18/104 31/229
	32:55 27:05 6357 5123 397.3 320.2 1076 941 5.9 5.4 1921 1768 120.1 110.5 466 398 4436 3355 277.3 209.7 87.04 3584 92/390 512/390 512/390 55.8 6
NET PUNTING AVG.	32:55 27:05 6357 5123 397.3 320.2 1076 941 5.9 5.4 1921 1768 120.1 110.5 466 398 4436 3355 277.3 209.7 87.04 3584 92/390 512/390 512/390 55.8 6
	32:55 27:05 6357 5123 397.3 320.2 1076 941 15.9 5.4 1921 1768 120.1 110.5 466 398 4436 3355 277.3 209.7 18/104 37/229 4540 3584 92/390 512/300 65.9 58.6 13 18
FUMBLES/BALL LOST	32:55 27:05 6357 5123 397.3 320.2 1076 941 15.9 54 1921 1768 120.1 110.5 1466 338 4436 3355 277.3 209.7 18/104 31/229 4540 3584 4540 3584 65.9 58.6 13 13 18 1739.0 79/41.4 387/43 91/80
TOUCHDOWNS	32:55 27:05 6357 5123 397.3 320.2 1076 941 1921 1768 1921 1768 1921 1768 1921 1768 456 3355 456 3355 277.3 209.7 18/104 31/229 4540 3384 4436 329.3 18/104 31/229 512/300 65.9 58.6 13 18 18/104 31/229 18/104 31/22
Rushing	32:55 27:05 6357 5123 397.3 320.2 1076 941 1921 1768 1921 1768 1921 1768 1921 277.3 209.7 18704 31229 4540 3385 4540 3385 4540 3385 13 18 13 18 17799.0 79/41.4 481/743 91/780 50 35 50 35
Passing	32:55 27:05 6357 5123 3913 320.2 1076 941 1921 1768 1921 1768 1921 1768 1921 3768 1921 3768 1921 3768 1921 3768 1931 318 19450 1931 184 341 341 341 341 354 481773 91780 50 66
Returns	32:55 27:05 6357 5123 397.3 320.2 1076 941 1921 1768 1921 1768 1921 1768 1921 277.3 209.7 18704 31229 4540 3385 4540 3385 4540 3385 13 18 13 18 17799.0 79/41.4 481/743 91/780 50 35 50 35

SCORE BY PERIO	DS 1	2	3	4	ОТ	TOTAL	
Patriots	99	183	70	75	0	427	
Opponents	47	89	53	93	3	285	

SCORING	TD	Ru	Pa	Rt	PAT	FG	s	ΤP
Gostkowski	0	0	0	0	47/47	26/31	0	125
Moss	13	0	13	0	0/0	0/0	0	80
Maroney	9	9	0	0	0/0	0/0	0	54
Watson	5	0	5	0	0/0	0/0	0	30
F. Taylor	4	4	0	0	0/0	0/0	0	24
Welker	4	0	4	0	0/0	0/0	0	24
Faulk	3	2	1	0	0/0	0/0	0	18
Aiken	2	0	2	0	0/0	00/	0	12
Baker	2	0	2	0	0/0	00/	0	12
Morris	2	2	0	0	0/0	0/0	0	12
Bodden	1	0	0	1	0/0	0/0	0	6
Brady	1	1	0	0	0/0	0/0	0	6
Butler	1	0	0	1	0/0	0/0	0	6
Edeleman	1	0	1	0	0/0	0/0	0	6
Hoyer	1	1	0	0	0/0	0/0	0	6
Meriweather	1	0	0	1	0/0	0/0	0	6
Patriots	50	19	28	3	47/47	26/31	0	427
Opponents	35	6	25	4	33/34	14/20	0	285
2-Pt. Conve	rsion	ıs: P	atrio	ts 1-	3 (Moss)	, Oppon	ent	s: 0-1.

0 27.01 2		,,,				
RUSHING	NO	YDS	AVG	LG	TD	
Maroney	194	757	3.9	45t	9	
Faulk	62	335	5.4	29	2	
Morris	73	319	4.4	55	2	
F. Taylor	63	269	4.3	19	4	
Green-Ellis	26	114	4.4	29	0	
Brady	29	44	1.5	9	1	
Welker	5	36	7.2	11	0	
Hoyer	10	25	2.5	20	1	
Tate	1	11	11.0	11	0	
Slater	1	6	6.0	6	0	
Edelman	2	5	2.5	5	0	
Patriots	466	1921	4.1	55	6	
Opponents	398	1768	4.4	50	6	
RECEIVING	NO	YDS	AVG	LG	TD	
Welker	123	1348	11.0	58	4	
Moss	83	1264	15.2	71t	13	
Edelman	37	359	9.7	29	1	
Faulk	37	301	8.1	38t	1	
Watson	29	404	13.9	36	5	
Aiken	20	326	16.3	81t	2	
Morris	19	180	9.5	35	0	
Baker	14	142	10.1	36t	2	
Maroney	14	99	7.1	17	0	
Galloway TM	7	67	9.6	19	0	

INTERCEPTIONS	NO	YDS	AVG	LG	TD
Meriweather	5	149	29.8	56	1
Bodden	5	60	12.0	53t	1
Butler	3	91	30.3	91t	1
Wilhite	2	17	8.5	17	0
Springs	1	8	8.0	8	0
Chung	1	2	2.0	2	0
Moss	1	0	0.0	0	0
Patriots	18	327	18.2	91t	3
Opponents .	13	146	11.2	38	1

22 7.3 9 0

11 5.5 6 0

> 11.6 81t 28

11.9

75t 25

AVG IG TD

3

2 17 8.5 13 Λ

390 4540

300 3584

Stanback

F. Taylor

Green-Ellis

Patriots

Opponents

PUNTING	NO	YDS	AVG	NET	ΤB	IN20	LG	BLK
Hanson	56	2221	39.7	34.1	5	18	56	1
Patriots	57	2221	39.0	34.1	5	18	56	1
Opponents	79	3267	41.4	35.4	2	22	64	0

FC. YDS

PIINT RETURNS NO

Opponents

Welker	27	16	338	12.5	69	0
Edelman	6	1	63	10.5	35	0
Faulk	5	2	31	6.2	15	0
Patriots	38	19	432	11.4	69	0
Opponents	20	16	180	9.0	31	0
KICK RETURNS	NO	YDS	AVG	LG	TE	,
Maroney	13	279	21.5	52	0	
Edelman	11	241	21.9	32	0	
Slater	11	269	24.5	35	0	
Faulk	6	144	24.0	32	0	
Butler	5	104	20.8	26	0	
Tate	4	106	26.5	34	0	
Welker	2	45	22.5	27	0	
Connolly	1	16	16.0	16	0	
Stanback	1	22	22.0	22	0	
Patriots	54	1226	22.7	52	0	

SACKS: Banta-Cain 10.0, D. Burgess 5, Wright 5, A. Thomas 3, Chung 2, Guyton 1.5, Mayo 1.5, Green 1, Ninkovich 1, Warren 1; Patriots 31.0, Opponents 18.0.

FIELD GOALS 1-19 20-29 30-39 40-49 50+ 5/8 2/3 Gostkowski 0/0 7/7 12/13 Patriots 0/0 7/7 12/13 5/8 2/3 **Opponents** 0/0 6/6 4/6 3/4 1/4

Gostkowski: (41N, 20G, 28G) (45G.25G.29G) (21G,33G,22G,33G) (32G,33G) (53G,40N) (39N,33G) () (30G,38G,34G,40G) (31G, 36G) (26G,40N) (36G,50N) () (48G,47G) (30G) () (51G,43G).

OPPONENTS: (40G) (33G,24G,39G) (26G) ((48N,24G,41G) () () (52G) () () (30G,37N) (29G,24G,41G) (53N.36G) (25G.56N) () (56N.38N).

STARTERS:

OFFENSE: WR Randy Moss (16); LT Matt Light (11), Sebastian Vollmer (5); LG Logan Mankins (16); C Dan Koppen (16): RG Stephen Neal (12). Dan Connolly (4): RT Nick Kaczur (13), Sebastian Vollmer (3); TE Benjamin Watson (7), Chris Baker (2); WR Wes Welker (13); Joey Galloway (2); QB Tom Brady (16); Kevin Faulk (7), Laurence Maroney (5), RB Sammy Morris (3), Fred Taylor (1); 2nd TE Chris Baker (5); 3rd WR Sam Aiken (7), Julian Edelman (5); 4th WR Julian Edelman (2), Isaiah Stanback (2), Brandon Tate (1); FB Sammy Morris (1); 2nd RB Sammy Morris (1).

DEFENSE: LE Ty Warren (12), Ron Brace (1), Derrick Burgess (1), Mike Wright (1); LDT Vince Wilfork (2); NT Vince Wilfork (6), Mike Wright (2), Ron Brace (1): DT Vince Wilfork (5), Mike Wright (3); RE Jarvis Green (10), Mike Wright (3) Tully Banta-Cain (1), Derrick Burgess (1); RT Jarvis Green (2); OLB Adalius Thomas (10), Tully Banta-Cain (9), Pierre Woods (5), Derrick Burgess (4), Gary Guyton (1); ILB Jerod Mayo (12), Gary Guyton (13); MLB Gary Guyton (2), Adalius Thomas (1); LCB Shawn Springs (8), Jonathan Wilhite (4), Darius Butler (3), Leigh Bodden (1); RCB Leigh Bodden (13), Jonathan Wilhite (3); SS Brandon Meriweather (16); FS Brandon McGowan (11), James Sanders (5); 5th DB Darius Butler (2), Patrick Chung (1), Jonathan Wilhite (1).

2009 Coaching Staff: Josh Boyer, Defensive Back; Ivan Fears, Running Backs; Pepper Johnson, Defensive Line; Harold Nash, Assistant Strength and Conditioning; Bill O'Brien, Quarterbacks; Scott O'Brien, Special Teams; Chad O'Shea, Receivers; Matt Patricia, Linebackers; Dean Pees, Defensive Coordinator; Dante Scarnecchia, Assistant Head Coach/Offensive Line; Shane Waldron, Tight Ends; Mike Woicik, Strength and Conditioning.

Pro Bowl (5): QB Tom Brady (5), G Logan Mankins (2), S Brandon Meriweather (1), WR Wes Welker (2), NT Vince Wilfork (2),),

PASSING	ATT	СМР	YARDS	СМР%	YDS/ATT	TD	<i>TD</i> %	INT	INT%	LG	SK/YDS	RATING
Brady	565	371	4398	65.7	7.78	28	5.0	13	2.3	81t	16/86	96.2
Hoyer	27	19	142	70.4	5.26	0	0.0	0	0.0	17	2/18	82.6
Patriots	592	390	4540	65.9	7.67	28	4.7	13	2.2	81t	18/104	95.6
Opponents	512	300	3584	58.6	7.00	25	4.9	18	3.5	75t	31/229	81.7

70 1705 24.4 51 0

HEAD COACH: BILL BELICHICK • AFC EAST DIVISION CHAMPIONS • HOME STADIUM: GILLETTE STADIUM NO YDS 1008

547 5.6 36t

155

229

97

43

5 62 12.4 22 0

20 56 AVG LG TD

4.4 33t 13

3.6 24 0

2.8

9 0

5

SACKS: Wright 5.5, Banta-Cain 5.0, Ninkovich 4.0, G.

Warren 3.5, Guyton 3.0, Deaderick 2.0, Fletcher 2.0,

Mayo 2.0, Moore 2.0, Wilfork 2.0, Cunningham 1.0, Love

1.0, McCourty 1.0, Woods 1.0, Crable 0.5, Pryor 0.5;

Patriots 36.0, Opponents 25.0.

RUSHING

Green-Ellis

Woodhead

Taylor

Morris

Tate

Opp.

Cincinnati

N.Y. Jets

Buffalo

BYE WEEK

Baltimore OT

Miami

68,756

78,535

68,756

69,090

68.756

Date

9/12 W 38-24

9/19

9/26 W 38-30

10/04

W/L Score

W 41-14

W 23-20

14-28

	23-20	p	Baltimore 0	T 68,756	Morris	20	56	2.8	9	0						
				68,836	Hernandez	3	47	15.7	18	0	FIELD GOALS	1-10	20-20	30-39	10-10	50+
			San Diego		Faulk	8	45	5.6	11	0						
	28-18		Minnesota	68,756							Gostkowski	0/0	2/2	6/7	2/3	0/1
1/07 L			Cleveland	66,292	Brady	31	30	1.0	9	1	Graham	1/1	5/5	5/5	1/1	0/0
			Pittsburgh	64,359	Clayton	6	17	2.8	5	0	Patriots	1/1	7/7	11/12	3/4	0/1
1/21 W	31-28	- II	ndianapolis	68,756	Edelman	2	14	7.0	13	0	Opponents	1/1	6/7	9/9	2/4	1/5
1/25 W	45-24	at D	Detroit	60,965		10	-8	8	1	0	opponents	1/1	0/1	3/3	2/4	1/3
	45-3		V.Y. Jets	68,756	Hoyer											
12/12 W			Chicago	62,347	Patriots	454	1973	4.3	36t	19	Gostkowski:	(32G,47	N,56N)	(37N)	(43G) (23G,30G)
	31-27		Green Bay	68,756	Opponents	409	1728	4.2	36	10	(386,246,356)	(40G 35)	G 35G) (0000	000	000
					орронения						(300,240,330)	(100,33	0,550)	./ (/ (/ (/	(/(/(/	(/(/(/-
			Buffalo	68,281							0.0					
/02 W	38-7	N	Miami	68,756	RECEIVING	NO	YDS	AVG	LG	TD	Graham: () ()	()()()()()()(31G,36G)	(25G) (1	19G) (41G)
AFC PLAYOFFS	S				Welker	86	848	9.9	35	7	(30G,25G,29G)	(38G) (3	4G.26G) (28G).		
1/16 L	21-28	١	N.Y. Jets	68,756	Branch	48	706	14.7	79t	5	(,,	, ,, ,-	,	(===).		
												/= + o\ / + o		1000 00		411 (EOD)
TEAM STATIST	ics		PATS	OPP	Hernandez	45	563	12.5	46	6	OPPONENTS:					
TOTAL FIRST D			335	348	Gronkowski	42	546	13.0	28	10	(26G,25G) (32I	G,28G,50)N) (240	J) (38G,3	7G) (220	G,26N)()
Rushing	OHIII		119	99	Woodhead	34	379	11.1	50	1	(44G,46N) (53N	1 39G) ()	(31G 19	G) (26G)	(40N)	
			196		Tate	24	432	18.0	65t	3	(110,1011) (001	1,000, ()	(010,10	0) (200)	(1011).	
Passing				226												
Penalty			20	23	Green-Ellis	12	85	7.1	16	0	STARTERS:					
3rd Down: N	Made/Att		95/197	99/210	Moss TM	9	139	15.4	35t	3	OFFENSE: WR	Wes Well	ker (11),	Brandon	Tate (5); LT Matt
3rd Down Po	ct.		48.2	47.1	Edelman	7	86	12.3	40	0	Light (16); LG L					
4th Down: N	Made/Att		7/14	12/20												
4th Down Po			50.0	60.0	Morris	7	77	11.0	22	0	Koppen (16); R					
POSSESSION A			29:00	31:00	Faulk	6	62	10.3	21	0	Wendell (2); R1	l Sebasti	an Volln	ner (16);	TÉ Alge	Crumpler
			5820	5864	Crumpler	6	52	8.7	27	2	(10), Aaron He	rnandez	(5); WR	Deion R	ranch (9), Randv
TOTAL NET YAF					Price	3	41	13.7	18	0	Moss (3), Julia					
Avg. Per Gar	ıme		363.8	366.5												
Total Plays			986	1056	Taylor	2	6	3.0	7	0	Brady (16); RB					
Avg. Per Pla	ay		5.9	5.6	Patriots	331	4022	12.2	79t	37	head (3), Kevir	n Faulk (2	2): 2nd	TE Rob G	rownko	wski (11).
NET YARDS RU	JSHING		1973	1728	Opponents	388	4348	11.2	66t	25	Aaron Hernand					
Avg. Per Gar			123.3	108.0	орронена	500	4540	11.2	001				JIU WIK	Dianuon	iate (5	, Tui Wik
Total Rushes			454	409							Julian Edelmar	n (1).				
NET YARDS PA			3847	4136	INTERCEPTIONS	NO.	YDS	AVG	LG	TD						
			240.4		McCourty	7	110	15.7	50	0	DEFENSE: LE	Vince Wil	fork (6)	. Ron Br	ace (3).	Brandon
Avg. Per Gar				258.5	Chung	3	96	32.0	51t	1						
Sacked/Yard			25/175	36/212							Deaderick (2),					
Gross Yards			4022	4348	Sanders	3	60	20.0	32t	1	Vince Wilfork	(3); Gera	rd Warr	en (1); N	T Gerar	d Warren
Attempts/Co	ompletion	S	507/331	611/388	Meriweather	3	39	13.0	39	0	(4), Vince Wilfo	ork (4), R	on Brac	e (1), Kvl	e Love (1). Myron
Completion	Pct.		65.3	63.5	Guyton	2	72	36.0	59t	1	Pryor (1), Mike					
Had Interce			5	25												
PUNTS/AVERA			58/43.2	58/41.8	Ninkovich	2	1	0.5	1	0	Wilfork (1), Mil					
NET PUNTING		•	38.4		Page	2	0	0.0	0	0	Wright (2), Bra	ındon De	aderick	(2), Eric	Moore	(2), Vince
				34.2	Arrington	1	36	36.0	36t	1	Wilfork (2), Ro					
PENALTIES/YA	IKD2		83/766	84/687	Spikes	1	5	5.0	5	0						
FUMBLES/BAL			9/5	20/13							(11), Rob Ninko					
TOUCHDOWNS	S		65	36	Fletcher	1	0	0.0	0	0	ton (2), Eric N	Aoore (1)	; ILB J	erod Ma	/o (16),	Brandon
Rushing			19	10	Patriots	25	419	16.8	59t	4	Spikes (8), Ga	rv Guvto	n (6): I	CB Devi	n McCo	urtv (12).
Passing			37	25	Opponents	5	12	2.4	12	0	Kyle Arrington					
			9	1	орронена	•		2.7		•						
Returns											(12), Devin Mc					
Returns					PUNTING NO	YDS			IN20 L		Meriweather	(13), Jan	nes Sar	ıders (6)	; 5th D	B James
	DIANG 1	, ,	2 /	OT TOTAL						5 0	Sanders (3), Da	arius Dut				
SCORE BY PER			3 4	OT TOTAL	Mesko 58	2505	43.2	38.4 5	19 6			diius Diii	ler (1).	Jarrad Pa	aae (1).	Jonathan
SCORE BY PER Patriots	10	3 152	138 122	3 518						5 0	Wilhite (1)	diius Dul	ler (1), .	Jarrad Pa	age (1),	Jonathan
SCORE BY PER Patriots	10		138 122	3 518	Patriots 58	2505	43.2	38.4 5	19 6		Wilhite (1).	diius Dul	ier (1), .	Jarrad Pa	ige (1),	Jonathan
SCORE BY PER Patriots Opponents	10 3	3 152 9 91	138 122 77 106	3 518 0 313		2505	43.2	38.4 5	19 6							
SCORE BY PER Patriots Opponents SCORING	10 3 TD Ru P	3 152 9 91 Pa Rt	138 122 77 106	3 518 0 313 FG S TP	Patriots 58 Opponents 58	2505 2422	43.2 3 41.8 3	38.4 5 34.2 4	19 6 23 6	1 1	2010: Coachi	ing Staf	f: Josh	Boyer, I	Defensiv	re Backs;
SCORE BY PER Patriots Opponents SCORING	10 3 TD Ru P	3 152 9 91	138 122 77 106 PAT 0/0	3 518 0 313 FG S TP 0/0 0 78	Patriots 58	2505	43.2	38.4 5 34.2 4	19 6 23 6		2010: Coachi	ing Staf	f: Josh	Boyer, I	Defensiv	re Backs;
SCORE BY PER Patriots Opponents SCORING Green-Ellis 1	10 3 TD Ru P 13 13 (3 152 9 91 Pa Rt	138 122 77 106 PAT 0/0	3 518 0 313 FG S TP	Patriots 58 Opponents 58 PUNT RETURNS	2505 2422 <i>NO</i>	43.2 : 41.8 3 <i>FC</i>	38.4 5 34.2 4 YDS	19 6 23 6 AVG	1 1 LG TD	2010: Coachi Corwin Brown	ing Staf	f: Josh	Boyer, I	Defensiv Fears,	e Backs; Running
SCORE BY PER Patriots Opponents SCORING 1 Green-Ellis 1 Graham	10 3 TD Ru P 13 13 (0 0 (3 152 9 91 Pa Rt 0 0 0 0	138 122 77 106 PAT 0/0 35/37 12	3 518 0 313 FG S TP 0/0 0 78 2/12 0 71	Patriots 58 Opponents 58 PUNT RETURNS Edelman	2505 2422 NO 21	43.2 3 41.8 3 FC 6	38.4 5 34.2 4 <i>YDS</i> 321	19 6 23 6 AVG 15.3 9	1 1 LG TD 04t 1	2010: Coachi Corwin Brown Backs; Brian F	ing Staf ı, Defens Ferentz,	f: Josh sive Bao Offensiv	Boyer, I cks; Ivan ve Assista	Defensiv Fears, ant Coa	re Backs; Running ch; Brian
SCORE BY PER Patriots Opponents SCORING Green-Ellis Graham Gronkowski 1	7D Ru P 13 13 13 0 0 0 0	3 152 9 91 Pa Rt 0 0 0 0 0 0	138 122 77 106 PAT 0/0 35/37 12 0/0	3 518 0 313 FG S TP 0/0 0 78 2/12 0 71 0/0 0 60	Patriots 58 Opponents 58 PUNT RETURNS Edelman Welker	2505 2422 NO 21 5	43.2 3 41.8 3 FC 6 7	38.4 5 34.2 4 YDS 321 36	19 6 23 6 AVG 15.3 9 7.2 2	1 1 LG TD 14t 1 12 0	2010: Coachi Corwin Brown Backs; Brian F Flores, Assista	ing Staf , Defens Ferentz, etn Coach	f: Josh sive Bac Offensiv	Boyer, I cks; Ivan ve Assista se/Specia	Defensiv Fears, ant Coa	re Backs; Running ch; Brian s; Patrick
SCORE BY PER Patriots Opponents SCORING Green-Ellis Graham Gronkowski Gostkowski	10 Ru F 13 13 13 0 0 0 0 10 0 10 0 0 0	3 152 9 91 Pa Rt 0 0 0 0 0 0 0 0	138 122 77 106 PAT 0/0 35/37 12 0/0 26/26 10	3 518 0 313 FG S TP 0/0 0 78 2/12 0 71 0/0 0 60 0/13 0 56	Patriots 58 Opponents 58 PUNT RETURNS Edelman	2505 2422 NO 21	43.2 3 41.8 3 FC 6	38.4 5 34.2 4 <i>YDS</i> 321	19 6 23 6 AVG 15.3 9	1 1 LG TD 04t 1	2010: Coachi Corwin Brown Backs; Brian F Flores, Assista	ing Staf , Defens Ferentz, etn Coach	f: Josh sive Bac Offensiv	Boyer, I cks; Ivan ve Assista se/Specia	Defensiv Fears, ant Coa	re Backs; Running ch; Brian s; Patrick
SCORE BY PER Patriots Opponents SCORING 1 Green-Ellis 1 Graham Gronkowski 1 Gostkowski Welker	TD Ru P 13 13 13 0 0 0 0 10 0 10 0 0 0 7 0	3 152 9 91 Pa Rt 0 0 0 0 0 0 7 0	138 122 77 106 PAT 0/0 35/37 12 0/0 26/26 10 1/1	3 518 0 313 FG S TP 0/0 0 78 2/12 0 71 0/0 0 60 0/13 0 56 0/0 0 43	Patriots 58 Opponents 58 PUNT RETURNS Edelman Welker Tate	2505 2422 NO 21 5 1	43.2 3 41.8 3 FC 6 7 0	38.4 5 34.2 4 YDS 321 36 4	19 6 23 6 AVG 15.3 9 7.2 2 4.0	1 1 LG TD 04t 1 12 0 4 0	2010: Coachi Corwin Brown Backs; Brian F Flores, Assista Graham, Defe	ing Staf , Defens erentz, itn Coach nsive As	f: Josh sive Bad Offensiv n Offens sistant	Boyer, I cks; Ivan ve Assista se/Specia Coach; I	Defensiv Fears, ant Coa Il Teams Pepper	re Backs; Running ch; Brian s; Patrick Johnson,
SCORE BY PER Patriots Opponents SCORING Green-Ellis 16 Graham Gronkowski 0 Gostkowski Welker Hernandez	10 3 TD Ru F 13 13 (0 0 (10 0 1 0 0 (7 0 6	23 152 9 91 2a Rt 0 0 0 0 0 0 0 0 7 0 6 0	138 122 77 106 PAT 0/0 35/37 12 0/0 26/26 10 1/1 0/0	3 518 0 313 FG S TP 0/0 0 78 2/12 0 71 0/0 0 60 0/13 0 56 0/0 0 43 0/0 0 36	Patriots 58 Opponents 58 PUNT RETURNS Edelman Welker Tate Faulk	2505 2422 NO 21 5 1 0	43.2 : 41.8 3 FC 6 7 0 1	38.4 5 34.2 4 YDS 321 36 4 0	19 6 23 6 AVG 15.3 9 7.2 2 4.0 0	1 1 LG TD 14t 1 12 0 4 0 0 0	2010: Coachi Corwin Brown Backs; Brian F Flores, Assista Graham, Defe Defensive Line	ing Staf , Defens Ferentz, Itn Coach nsive As e; Haroli	f: Josh sive Bac Offensiv n Offens sistant d Nash	Boyer, I cks; Ivan ve Assista se/Specia Coach; I , Assista	Defensive Fears, ant Coa of Teams Pepper nt Stree	re Backs; Running ch; Brian s; Patrick Johnson, ngth and
SCORE BY PER Patriots Opponents SCORING Green-Ellis 1 Graham Gronkowski 1 Gostkowski Welker Hernandez Woodhead	10 3 TD Ru F 13 13 (0 0 (10 0 1 0 0 (7 0 6 0 (6 5	3 152 9 91 Pa Rt 0 0 0 0 0 0 0 0 7 0 6 0 1 0	77 106 PAT 0/0 35/37 12 0/0 26/26 10 1/1 0/0 0/0	3 518 0 313 FG 5 TP 0/0 0 78 2/12 0 71 0/0 0 60 0/0 0 60 0/0 0 43 0/0 0 36 0/0 0 36	Patriots 58 Opponents 58 PUNT RETURNS Edelman Welker Tate Faulk Patriots	2505 2422 NO 21 5 1 0 27	43.2 3 41.8 3 FC 6 7 0 1 14	38.4 5 34.2 4 <i>YDS</i> 321 36 4 0 361	19 6 23 6 4VG 15.3 9 7.2 2 4.0 0 13.4 9	1 1 16 TD 14t 1 12 0 4 0 0 0 14t 1	2010: Coachi Corwin Brown Backs; Brian F Flores, Assista Graham, Defe Defensive Line Conditioning;	ing Staf , Defens Ferentz, Itn Coach nsive As e; Harolo Bill O'Bri	f: Josh sive Bao Offensiv n Offens sistant d Nash, en, Qua	Boyer, I cks; Ivan ve Assista se/Specia Coach; I , Assista arterback	Defensiv Fears, ant Coa Il Teams Pepper nt Strei	re Backs; Running ch; Brian s; Patrick Johnson, ngth and t O'Brien,
SCORE BY PER Patriots Opponents SCORING Green-Ellis 1 Graham Gronkowski 1 Gostkowski Welker Hernandez Woodhead	10 3 TD Ru F 13 13 (0 0 (10 0 1 0 0 (7 0 6 0 (6 5	23 152 9 91 2a Rt 0 0 0 0 0 0 0 0 7 0 6 0	77 106 PAT 0/0 35/37 12 0/0 26/26 10 1/1 0/0 0/0	3 518 0 313 FG S TP 0/0 0 78 2/12 0 71 0/0 0 60 0/13 0 56 0/0 0 43 0/0 0 36	Patriots 58 Opponents 58 PUNT RETURNS Edelman Welker Tate Faulk	2505 2422 NO 21 5 1 0	43.2 : 41.8 3 FC 6 7 0 1	38.4 5 34.2 4 YDS 321 36 4 0	19 6 23 6 4VG 15.3 9 7.2 2 4.0 0 13.4 9	1 1 LG TD 14t 1 12 0 4 0 0 0	2010: Coachi Corwin Brown Backs; Brian F Flores, Assista Graham, Defe Defensive Line	ing Staf , Defens Ferentz, Itn Coach nsive As e; Harolo Bill O'Bri	f: Josh sive Bao Offensiv n Offens sistant d Nash, en, Qua	Boyer, I cks; Ivan ve Assista se/Specia Coach; I , Assista arterback	Defensiv Fears, ant Coa Il Teams Pepper nt Strei	re Backs; Running ch; Brian s; Patrick Johnson, ngth and t O'Brien,
SCORE BY PER Patriots Opponents SCORING Green-Ellis Greaham Gronkowski Gostkowski Welker Hernandez Woodhead Branch	7D Ru P 13 13 13 10 0 0 10 10 0 10 0 10 0 10 0	3 152 9 91 Pa Rt 0 0 0 0 0 0 0 0 0 0 7 0 6 0 1 0 5 0	77 106 PAT 0/0 35/37 12 0/0 26/26 10 1/1 0/0 0/0 0/0	3 518 0 313 FG S TP 0/0 0 78 2/12 0 71 0/0 0 60 0/13 0 56 0/0 0 43 0/0 0 36 0/0 0 36 0/0 0 36	Patriots 58 Opponents 58 PUNT RETURNS Edelman Welker Tate Faulk Patriots	2505 2422 NO 21 5 1 0 27	43.2 3 41.8 3 FC 6 7 0 1 14	38.4 5 34.2 4 <i>YDS</i> 321 36 4 0 361	19 6 23 6 4VG 15.3 9 7.2 2 4.0 0 13.4 9	1 1 16 TD 14t 1 12 0 4 0 0 0 14t 1	2010: Coachi Corwin Brown Backs; Brian F Flores, Assista Graham, Defe Defensive Line Conditioning; Special Teams;	ing Staf , Defens Ferentz, itn Coach nsive As: e; Harolo Bill O'Bri ; Chad O'	f: Josh sive Bad Offensiv n Offens sistant d Nash en, Qua Shea, R	Boyer, I cks; Ivan ve Assista se/Specia Coach; I , Assista arterback eceivers;	Defensiv Fears, ant Coa Il Teams Pepper nt Streess; Scott Matt	re Backs; Running ch; Brian s; Patrick Johnson, ngth and t O'Brien, Patri-
SCORE BY PER Patriots Opponents SCORING Green-Ellis Graham Gronkowski Goostkowski Welker Hernandez Woodhead Branch late	10 3 TD Ru F 13 13 13 0 0 1 10 0 1 10 0 0 0 7 0 6 0 0 6 5 5 0 5 5 0 5	3 152 9 91 Pa Rt 0 0 0 0 0 0 0 0 7 0 6 0 1 0 5 0 3 2	77 106 PAT 0/0 35/37 12 0/0 26/26 10 1/1 0/0 0/0 0/0 0/0 0/0	3 518 0 313 F6 5 TP 0/0 0 78 2/12 0 71 0/0 0 60 0/13 0 56 0/0 0 43 0/0 0 36 0/0 0 36 0/0 0 30	Patriots 58 Opponents 58 PUNT RETURNS Edelman Welker Tate Faulk Patriots Opponents	2505 2422 NO 21 5 1 0 27 25	43.2 : 41.8 3 FC 6 7 0 1 14 14	38.4 5 4 YDS 321 36 4 0 361 179	19 6 23 6 AVG 15.3 9 7.2 2 4.0 0 13.4 9 7.2 1	1 1 16 TD 14t 1 122 0 4 0 0 0 14t 1 8 0	2010: Coachi Corwin Brown Backs; Brian F Flores, Assista Graham, Defe Defensive Linu Conditioning; Special Teams; cia, Linebacke	ing Staf , Defens Ferentz, I In Coach nsive As: e; Harolo Bill O'Bri ; Chad O' rs; Dante	f: Josh sive Bao Offensiv n Offens sistant d Nash en, Qua Shea, R	Boyer, I cks; Ivan ve Assista se/Specia Coach; I , Assista arterback deceivers;	Defensiv Fears, ant Coa Il Teams Pepper nt Strees; Scott Matt , Assist	re Backs; Running ch; Brian s; Patrick Johnson, ngth and o'Brien, Patri- ant Head
SCORE BY PER Patriots Opponents SCORING Freen-Ellis Foraham Gronkowski Welker Hernandez Woodhead Branch Tate Moss	7D Ru F 13 13 10 0 0 11 10 0 0 11 10 0 0 11 10 0 0 11 10 0 0 11 10 0 0 11 10 10	3 152 9 91 Pa Rt 0 0 0 0 0 0 0 0 0 7 0 6 0 1 0 5 0 3 2 3 0	138 122 77 106 PAT 0/0 35/37 12 0/0 26/26 10 1/1 0/0 0/0 0/0 0/0 0/0	3 518 0 313 FG 5 TP 0/0 0 78 2/12 0 71 0/0 0 60 0/13 0 56 0/0 0 43 0/0 0 36 0/0 0 36 0/0 0 30 0/0 0 30	Patriots 58 Opponents 58 PUNT RETURNS Edelman Welker Tatle Faulk Patriots Opponents KICK RETURNS	2505 2422 NO 21 5 1 0 27 25	43.2 : 41.8 3 FC 6 7 0 1 14 14 14	38.4 5 4 YDS 321 36 4 0 361 179 AVG	19 6 23 6 AVG 1 15.3 9 7.2 2 4.0 0 13.4 9 7.2 1	1 1 LG TD 14t 1 12 0 4 0 0 0 4t 1 8 0	2010: Coachi Corwin Brown Backs; Brian I Flores, Assista Graham, Defe Defensive Lim Conditioning; Special Teams; cia, Linebacke Coach/Offensiv	ing Staf , Defens Ferentz, Itn Coach nsive As: e; Harold Bill O'Bri ; Chad O' rs; Dante ve Line; S	f: Josh sive Bac Offensiv n Offens sistant d Nash, en, Qua Shea, R e Sca Shane V	Boyer, I cks; Ivan ve Assista se/Specia Coach; I , Assista arterback eceivers; arnecchia Valdron,	Defensiv Fears, ant Coa Il Teams Pepper nt Strees; Scott Matt , Assist	re Backs; Running ch; Brian s; Patrick Johnson, ngth and o'Brien, Patri- ant Head
SCORE BY PER Patriots Opponents SCORING Green-Ellis Graham Gronkowski Gostkowski Welker Hernandez Woodhead Branch Tate Moss Arrington	TD Ru F 13 13 13 0 0 0 11 10 0 0 11 0 0 0 11 0 0 0 16 0 16 0 0 16	23 152 9 91 Pa Rt 0 0 0 0 0 0 0 0 0 0 0 0 0 0 0 0 0 0 0	138 122 77 106 PAT 0/0 35/37 12 0/0 26/26 10 1/1 0/0 0/0 0/0 0/0 0/0	3 518 0 313 FG S TP 0/0 0 78 2/12 0 71 0/0 0 60 0/13 0 56 0/0 0 43 0/0 0 36 0/0 0 36 0/0 0 30 0/0 0 30 0/0 0 18	Patriots 58 Opponents 58 PUNT RETURNS Edelman Welker Tate Faulk Patriots Opponents	2505 2422 NO 21 5 1 0 27 25	43.2 : 41.8 3 FC 6 7 0 1 14 14	38.4 5 4 YDS 321 36 4 0 361 179	19 6 23 6 AVG 15.3 9 7.2 2 4.0 0 13.4 9 7.2 1	1 1 16 TD 14t 1 122 0 4 0 0 0 14t 1 8 0	2010: Coachi Corwin Brown Backs; Brian F Flores, Assista Graham, Defe Defensive Linu Conditioning; Special Teams; cia, Linebacke	ing Staf , Defens Ferentz, Itn Coach nsive As: e; Harold Bill O'Bri ; Chad O' rs; Dante ve Line; S	f: Josh sive Bac Offensiv n Offens sistant d Nash, en, Qua Shea, R e Sca Shane V	Boyer, I cks; Ivan ve Assista se/Specia Coach; I , Assista arterback eceivers; arnecchia Valdron,	Defensiv Fears, ant Coa Il Teams Pepper nt Strees; Scott Matt , Assist	re Backs; Running ch; Brian s; Patrick Johnson, ngth and o'Brien, Patri- ant Head
SCORE BY PER Patriots Opponents SCORING Green-Ellis 1 Goraham Gronkowski Welker Hernandez Woodhead Branch Tate Moss Arrington Crumpler	10 3 TD Ru F F 13 13 13 10 10 10 10 10 10 10 10 10 10 10 10 10	23 152 9 91 2a Rt 0 0 0 0 0 0 0 0 0 7 0 0 6 0 0 1 0 5 0 3 2 3 0 0 2 2 0	138 122 77 106 PAT 0/0 35/37 12 0/0 26/26 10 1/1 0/0 0/0 0/0 0/0 0/0 0/0	3 518 0 313 FG 5 TP 0/0 0 78 2/12 0 71 0/0 0 60 0/13 0 56 0/0 0 36 0/0 0 36 0/0 0 36 0/0 0 30 0/0 0 30 0/0 0 12 0/0 0 12	Patriots 58 Opponents 58 PUNT RETURNS Edelman Welker Tate Faulk Patriots Opponents KICK RETURNS Tate	2505 2422 NO 21 5 1 0 27 25 NO 41	43.2 : 41.8 3 FC 6 7 0 1 14 14 14 YDS 1057	38.4 5 4 YDS 4 321 36 4 0 361 179 AVG 25.8	19 6 23 6 AVG 1 15.3 9 7.2 2 4.0 0 13.4 9 7.2 1 LG	1 1 16 TD 14t 1 12 0 4 0 0 0 4t 1 8 0	2010: Coachi Corwin Brown Backs; Brian I Flores, Assista Graham, Defe Defensive Lim Conditioning; Special Teams; cia, Linebacke Coach/Offensiv	ing Staf , Defens Ferentz, Itn Coach nsive As: e; Harold Bill O'Bri ; Chad O' rs; Dante ve Line; S	f: Josh sive Bac Offensiv n Offens sistant d Nash, en, Qua Shea, R e Sca Shane V	Boyer, I cks; Ivan ve Assista se/Specia Coach; I , Assista arterback eceivers; arnecchia Valdron,	Defensive Fears, ant Coall Teams Pepper nt Streets; Scott Matt	re Backs; Running ch; Brian s; Patrick Johnson, ngth and o'Brien, Patri- ant Head
SCORE BY PER Patriots Opponents SCORING Green-Ellis 1 Gorsham Gronkowski Welker Hernandez Woodhead Branch Iate Moss Arrington Crumpler	10 3 TD Ru F F 13 13 13 10 10 10 10 10 10 10 10 10 10 10 10 10	23 152 9 91 Pa Rt 0 0 0 0 0 0 0 0 0 0 0 0 0 0 0 0 0 0 0	138 122 77 106 PAT 0/0 35/37 12 0/0 26/26 10 1/1 0/0 0/0 0/0 0/0 0/0 0/0	3 518 0 313 FG S TP 0/0 0 78 2/12 0 71 0/0 0 60 0/13 0 56 0/0 0 43 0/0 0 36 0/0 0 36 0/0 0 30 0/0 0 30 0/0 0 18	Patriots 58 Opponents 58 PUNT RETURNS Edelman Welker Tate Faulk Patriots Opponents KICK RETURNS Tate Crumpler	2505 2422 NO 21 5 1 0 27 25 NO 41 5	43.2 : 41.8 3 FC 6 7 0 1 14 14 14 YDS 1057 18	38.4 5 4 YDS 321 36 4 0 361 179 AVG 25.8 3.6	19 6 23 6 AVG 1 15.3 9 7.2 2 4.0 0 13.4 9 7.2 1 LG 103t 7	1 1 LG TD 14t 1 122 0 4 0 0 0 14t 1 8 0	2010: Coachi Corwin Brown Backs; Brian F Flores, Assista Graham, Defe Defensive Lin Conditioning; Special Teams; cia, Linebacke Coach/Offensiv Woicik, Streng	ing Stafi , Defens Ferentz, I th Coach nsive As: e; Haroli Bill O'Bri ; Chad O' rs; Dante ve Line; S th and Co	f: Josh sive Bac Offensiv n Offens sistant d Nash, en, Qua Shea, R e Sca Shane V	Boyer, I cks; Ivan ve Assista se/Specia Coach; I , Assista arterback eceivers; arnecchia Valdron, ing.	Defensive Fears, ant Coa al Teams Pepper nt Streets; Scott Matt , Assist Tight Er	re Backs; Running ch; Brian s; Patrick Johnson, ngth and c O'Brien, Patri- ant Head nds; Mike
SCORE BY PER Patriots Opponents SCORING Green-Ellis Graham Gronkowski Gostkowski Welker Hernandez Woodhead Branch Tate Moss Arrington Crumpler Guyton	10 Ru F F F F F F F F F F F F F F F F F F	3 152 9 91 Pa Rt 0 0 0 0 0 0 0 0 0 0 0 0 0 0 0 0 0 0 0	138 122 77 106 PAT 0/0 35/37 12 0/0 26/26 10 1/1 0/0 0/0 0/0 0/0 0/0 0/0 0/0	3 518 0 313 FG 5 7P 0/0 0 78 2/12 0 71 0/0 0 60 0/0 0 43 0/0 0 36 0/0 0 36 0/0 0 36 0/0 0 30 0/0 0 12 0/0 0 12	Patriots 58 Opponents 58 PUNT RETURNS Edelman Welker Tate Faulk Patriots Opponents KICK RETURNS Tate Crumpler Morris	2505 2422 NO 21 5 1 0 27 25 NO 41 5	43.2 : 41.8 3 FC 6 7 0 1 14 14 14 YDS 1057 18 66	38.4 5 4 4 YDS 4 321 36 4 0 361 179 AVG 25.8 3.6 13.2	19 6 23 6 AVG 15.3 9 7.2 2 4.0 0 13.4 9 7.2 1 LG 103t 7 23	1 1 LG TD 14t 1 122 0 4 0 0 0 14t 1 18 0 TD 2 0	2010: Coachi Corwin Brown Backs; Brian F Flores, Assista Graham, Defe Defensive Lini Conditioning; Special Teams; cia, Linebacke Coach/Offensiv Woicik, Strengi	ing Stafi, Defense Ferentz, Into Coach nsive As: e; Harold Bill O'Bri; Chad O'rs; Dante ve Line; Sthand Co: QB Tom	f: Josh sive Bac Offensiv n Offens sistant d Nash en, Qua Shea, R e Sca Shane V ondition	Boyer, I cks; Ivan ve Assista se/Specia Coach; I , Assista arterback eceivers; arnecchia Valdron, ing.	Defensive Fears, ant Coa of Teams Pepper nt Streets; Scott Matt Inght Er	re Backs; Running ch; Brian s; Patrick Johnson, ngth and o'Brien, Patri- ant Head nds; Mike
SCORE BY PER Patriots Opponents SCORING Green-Ellis 1 Graham Gronkowski 1 Gostkowski Welker Hernandez Woodhead Branch Iate Moss Arrington Crumpler Guyton Brady	10 3 13 13 13 13 10 0 0 11 10 0 0 11 10 0 0 11 10 0 0 11 10 0 11 10 10	3 152 9 91 Pa Rt 0 0 0 0 0 0 0 0 0 0 0 0 0 0 0 0 0 0 0	138 122 77 106 PAT 0/0 35/37 12 0/0 26/26 10 1/1 0/0 0/0 0/0 0/0 0/0 0/0 0/0 0/0	3 518 0 733 FG 5 7P 0/0 0 78 2/12 0 71 0/0 0 60 0/13 0 56 0/0 0 36 0/0 0 36 0/0 0 36 0/0 0 30 0/0 0 12 0/0 0 12 0/0 0 12 0/0 0 12 0/0 0 6	Patriots 58 Opponents 58 PUNT RETURNS Edelman Welker Tate Faulk Patriots Opponents KICK RETURNS Tate Crumpler	2505 2422 NO 21 5 1 0 27 25 NO 41 5	43.2 : 41.8 3 FC 6 7 0 1 14 14 14 YDS 1057 18	38.4 5 4 YDS 321 36 4 0 361 179 AVG 25.8 3.6	19 6 23 6 AVG 1 15.3 9 7.2 2 4.0 0 13.4 9 7.2 1 LG 103t 7	1 1 LG TD 14t 1 122 0 4 0 0 0 14t 1 8 0	2010: Coachi Corwin Brown Backs; Brian F Flores, Assista Graham, Defe Defensive Lin Conditioning; Special Teams; cia, Linebacke Coach/Offensiv Woicik, Streng	ing Stafi, Defense Ferentz, Into Coach nsive As: e; Harold Bill O'Bri; Chad O'rs; Dante ve Line; Sthand Co: QB Tom	f: Josh sive Bac Offensiv n Offens sistant d Nash en, Qua Shea, R e Sca Shane V ondition	Boyer, I cks; Ivan ve Assista se/Specia Coach; I , Assista arterback eceivers; arnecchia Valdron, ing.	Defensive Fears, ant Coa of Teams Pepper nt Streets; Scott Matt Inght Er	re Backs; Running ch; Brian s; Patrick Johnson, ngth and o'Brien, Patri- ant Head nds; Mike
SCORE BY PER Patriots Opponents SCORIMG I Green-Ellis 1 Graham Gronkowski 1 Gostkowski Welker Hernandez Woodhead Branch Tale Moss Arrington Crumpler Guyton Brady Chung Brady	7D Ru F F F F F F F F F F F F F F F F F F	3 152 9 91 0 0 0 0 0 0 0 0 0 7 0 6 0 1 0 5 0 3 2 3 0 0 2 2 0 0 0 0 1	138 122 77 106 PAT 0/0 35/37 12 0/0 26/26 10 1/1 0/0 0/0 0/0 0/0 0/0 0/0 0/0 0/0 0	3 518 313 313 313 314 315 315 315 315 315 315 315 315 315 315	Patriots 58 Opponents 58 PUNT RETURNS Edelman Welker Tate Faulk Opponents KICK RETURNS Tate Crumpler Morris Connolly	2505 2422 NO 21 5 1 0 27 25 NO 41 5 3	43.2 : 41.8 3 FC 6 7 0 1 14 14 14 YDS 1057 18 66 90	38.4 5 4 4 7705 4 0 361 1779 AVG 25.8 3.6 13.2 30.0	19 6 23 6 AVG 15.3 9 7.2 2 4.0 0 13.4 9 7.2 1 LG 103t 7 23 71	1 1 LG TD 14t 1 12 0 4 0 0 0 14t 1 8 0 TD 2 0 0	2010: Coachi Corwin Brown Backs; Brian F Flores, Assista Graham, Defe Defensive Lin Conditioning; Special Teams; cia, Linebacke Coach/Offensiv Woicik, Streng!	ing Stafi, Defens Ferentz, Into Coach Insive As: e; Haroli Bill O'Bri ; Chad O' rs; Dante ve Line; S th and Co : QB Ton s (3), LB	f: Josh sive Bac Offensiv n Offens sistant d Nash, en, Qua Shea, R e Sca Shane V ondition n Brady Jerod N	Boyer, I cks; Ivan ve Assista se/Specia Coach; I , Assista arterback eceivers; arnecchia Valdron, ing.	Defensiv Fears, ant Coa Il Teams Pepper nt Strei s; Scott Matt , Assist Tight Er	re Backs; Running ch; Brian s; Patrick Johnson, ngth and c O'Brien, Patri- ant Head dds; Mike
SCORE BY PER Patriots Opponents SCORING Green-Ellis 1 Graham Gronkowski 1 Welker Hernandez Woodhead Branch Tate Moss Arrington Crumpler Guyton Brady Chung Edelman	7D Ru F F F F F F F F F F F F F F F F F F	3 152 9 91 8 Rt 0 0 0 0 0 0 0 0 0 0 0 0 0 0 0 0 0 0	138 122 77 106 PAT 0/0 35/37 12 0/0 26/26 10 1/1 0/0 0/0 0/0 0/0 0/0 0/0 0/0 0/0 0	3 518 319 518 518 319 518 518 518 518 518 518 518 518 518 518	Patriots 58 Opponents 58 PUNT RETURNS Edelman Welker Tate Faulk Patriots Opponents KICK RETURNS Tate Crumpler Morris Connolly Green-Ellis	2505 2422 NO 21 5 1 0 27 25 NO 41 5 3 1	43.2 : 41.8 3 FC 6 7 0 1 14 14 14 YDS 1057 18 66 90 0	38.4 5 4 YDS 321 36 4 0 361 179 AVG 25.8 3.6 13.2 30.0 0.0	19 6 23 6 AVG 15.3 9 7.2 2 4.0 0 13.4 9 7.2 1 LG 103t 7 23 71 0	1 1 LG TD 14t 1 12 0 4 0 0 0 14t 1 18 0 TD 2 0 0 0	2010: Coachi Corwin Brown Backs; Brian F Flores, Assista Graham, Defe Defensive Lim Conditioning; Special Teams; cia, Linebacke Coach/Offensiv Woicik, Streng Pro Bowl (6) Logan Mankim: weather (2), C	ing Stafi, Defens Ferentz, Introduction Coach Insive As: e; Haroli Bill O'Bri ; Chad O' rs; Dante ve Line; S th and Co : QB Tom s (3), LB B Devin	f: Josh sive Bac Offensiv n Offens sistant d Nash, en, Qua Shea, R e Sca Shane V ondition n Brady Jerod N	Boyer, I cks; Ivan ve Assista se/Specia Coach; I , Assista arterback eceivers; arnecchia Valdron, ing.	Defensiv Fears, ant Coa Il Teams Pepper nt Strei s; Scott Matt , Assist Tight Er	re Backs; Running ch; Brian s; Patrick Johnson, ngth and c O'Brien, Patri- ant Head dds; Mike
SCORE BY PER Patriots Opponents SCORING Foreen-Ellis Foraham Gronkowski Gostkowski Welker Hernandez Woodhead Branch Talte Moss Arrington Crumpler Guyton Brach Chung Sanders	7D Ru F 13 13 13 10 0 0 11 10 0 11 10 11 11 11 11 11 11	3 152 9 91 7 8 8 152 8 1	138 122 77 106 PAT 0/0 35/37 12 0/0 26/26 10 1/1 0/0 0/0 0/0 0/0 0/0 0/0 0/0 0/0 0	3 518 313	Patriots 58 Opponents 58 PUNT RETURNS Edelman Welker Tate Faulk Patriots Opponents KICK RETURNS Tate Crumpler Morris Connolly Green-Ellis Fletcher	2505 2422 NO 21 5 1 0 27 25 NO 41 5 3 3 1 1	43.2 : 41.8 3 FC 6 7 0 1 14 14 YDS 1057 18 666 90 0 0 0	38.4 5 4 YDS 321 36 4 0 361 179 AVG 25.8 3.6 13.2 30.0 0.0 0.0	19 6 23 6 15.3 9 7.2 2 4.0 0 13.4 9 7.2 1 1 16 103t 7 23 71 0 0	1 1 LG TD 14t 1 122 0 4 0 0 0 0 14t 1 18 0 TD 2 0 0 0 0 0	2010: Coachi Corwin Brown Backs; Brian F Flores, Assista Graham, Defe Defensive Lin Conditioning; Special Teams; cia, Linebacke Coach/Offensiv Woicik, Streng!	ing Stafi, Defens Ferentz, Introduction Coach Insive As: e; Haroli Bill O'Bri ; Chad O' rs; Dante ve Line; S th and Co : QB Tom s (3), LB B Devin	f: Josh sive Bac Offensiv n Offens sistant d Nash, en, Qua Shea, R e Sca Shane V ondition n Brady Jerod N	Boyer, I cks; Ivan ve Assista se/Specia Coach; I , Assista arterback eceivers; arnecchia Valdron, ing.	Defensiv Fears, ant Coa Il Teams Pepper nt Strei s; Scott Matt , Assist Tight Er	re Backs; Running ch; Brian s; Patrick Johnson, ngth and c O'Brien, Patri- ant Head dds; Mike
SCORE BY PER Patriots Opponents SCORING Foren-Ellis Foraham Foronkowski Foraham Foronkowski Foraham Foronkowski Foraham Foronkowski Welker Hermandez Woodhead Branch Rate Moss Graham Franch Moss Grumpler Guyton Brady Chung Edelman Sanders Fabriots	7D Ru F 13 13 13 10 0 11 10 0 11 10 10 11 10 11 11 11 11	3 152 9 91 7 8 Rt 0 0 0 0 0 0 0 0 0 0 0 0 0 0 0 0 0 0	77 106 PAT 0/0 35/37 12 0/0 26/26 10 1/1 0/0 0/0 0/0 0/0 0/0 0/0 0/0 0/0 0	3 548 0 3413 1 1 1 1 1 1 1 1 1 1 1 1 1 1 1 1 1	Patriots 58 Opponents 58 PUNT RETURNS Edelman Welker Tate Faulk Patriots Opponents KICK RETURNS Tate Crumpler Morris Connolly Green-Ellis	2505 2422 NO 21 5 1 0 27 25 NO 41 5 3 1	43.2 : 41.8 3 FC 6 7 0 1 14 14 14 YDS 1057 18 66 90 0	38.4 5 4 YDS 321 36 4 0 361 179 AVG 25.8 3.6 13.2 30.0 0.0 0.0	19 6 23 6 AVG 15.3 9 7.2 2 4.0 0 13.4 9 7.2 1 LG 103t 7 23 71 0	1 1 LG TD 14t 1 12 0 4 0 0 0 14t 1 18 0 TD 2 0 0 0	2010: Coachi Corwin Brown Backs; Brian F Flores, Assista Graham, Defe Defensive Lim Conditioning; Special Teams; cia, Linebacke Coach/Offensiv Woicik, Streng Pro Bowl (6) Logan Mankim: weather (2), C	ing Stafi, Defens Ferentz, Introduction Coach Insive As: e; Haroli Bill O'Bri ; Chad O' rs; Dante ve Line; S th and Co : QB Tom s (3), LB B Devin	f: Josh sive Bac Offensiv n Offens sistant d Nash, en, Qua Shea, R e Sca Shane V ondition n Brady Jerod N	Boyer, I cks; Ivan ve Assista se/Specia Coach; I , Assista arterback eceivers; arnecchia Valdron, ing.	Defensiv Fears, ant Coa Il Teams Pepper nt Strei s; Scott Matt , Assist Tight Er	re Backs; Running ch; Brian s; Patrick Johnson, ngth and c O'Brien, Patri- ant Head dds; Mike
SCORE BY PER Patriots Opponents SCORING Green-Ellis Graham Gronkowski Gostkowski Welker Hernandez Woodhead Branch Talte Moss Arrington Crumpler Guyton Brady Chung Edelman Sanders Patriots 6 Opponents 6 Opponents 6 Sanders 6 6 Opponents 6 6 Opponents 6 6 Opponents 6 6 Opponents 6 Opponents 6 Opponents 6 6 Opponents 6	7D Ru F 13 13 13 10 0 11 10 0 0 11 0 0 0 0 17 7 0 0 0 0 7 0 0 0 0 7 0 0 0 0 7 0 0 0 0	3 152 9 91	77 106 PAT 0/0 35/37 12 0/0 26/26 10 0/0 0/0 0/0 0/0 0/0 0/0 0/0 0/0 0/0 0	3 518 313 313 313 313 313 313 313 313 313 3	Patriots 58 Opponents 58 PUNT RETURNS Edelman Welker Tate Faulk Patriots Opponents KICK RETURNS Tate Crumpler Morris Connolly Green-Ellis Fletcher Patriots	2505 2422 NO 21 5 1 0 27 25 NO 41 5 3 3 1 1	43.2 : 41.8 3 FC 6 7 0 1 14 14 YDS 1057 18 666 90 0 0 0	38.4 5 4 YDS 321 36 4 0 361 179 AVG 25.8 3.6 13.2 30.0 0.0 0.0	19 6 23 6 15.3 9 7.2 2 4.0 0 13.4 9 7.2 1 1 16 103t 7 23 71 0 0	1 1 LG TD 14t 1 122 0 4 0 0 0 0 14t 1 18 0 TD 2 0 0 0 0 0	2010: Coachi Corwin Brown Backs; Brian F Flores, Assista Graham, Defe Defensive Lim Conditioning; Special Teams; cia, Linebacke Coach/Offensiv Woicik, Streng Pro Bowl (6) Logan Mankim: weather (2), C	ing Stafi, Defens Ferentz, Introduction Coach Insive As: e; Haroli Bill O'Bri ; Chad O' rs; Dante ve Line; S th and Co : QB Tom s (3), LB B Devin	f: Josh sive Bac Offensiv n Offens sistant d Nash, en, Qua Shea, R e Sca Shane V ondition n Brady Jerod N	Boyer, I cks; Ivan ve Assista se/Specia Coach; I , Assista arterback eceivers; arnecchia Valdron, ing.	Defensiv Fears, ant Coa Il Teams Pepper nt Strei s; Scott Matt , Assist Tight Er	re Backs; Running ch; Brian s; Patrick Johnson, ngth and c O'Brien, Patri- ant Head dds; Mike
SCORE BY PER Patriots Dpponents SCORING Foreen-Ellis 1 Foraham Foronkowski 1 Foraham Foraham Foronkowski 1 Foraham Foronkowski 1 Foraham Foronkowski 1 Foraham Foronkowski 1 Foraham Foronkowski 1 Foraham Foronkowski 1 Foraham	7D Ru F 13 13 13 10 0 11 10 0 0 11 0 0 0 0 17 7 0 0 0 0 7 0 0 0 0 7 0 0 0 0 7 0 0 0 0	3 152 9 91	77 106 PAT 0/0 35/37 12 0/0 26/26 10 0/0 0/0 0/0 0/0 0/0 0/0 0/0 0/0 0/0 0	3 518 313 313 313 313 313 313 313 313 313 3	Patriots 58 Opponents 58 PUNT RETURNS Edelman Welker Tate Faulk Patriots Opponents KICK RETURNS Tate Crumpler Morris Connolly Green-Ellis Fletcher	2505 2422 NO 21 5 1 0 27 25 NO 41 5 5 3 1 1 5 5 1 1 0 27 25	43.2 : 41.8 3 FC 6 7 0 1 14 14 14 YDS 1057 18 666 90 0 1231	38.4 5 4 4 705 321 36 4 0 361 179 AVG 25.8 3.6 13.2 30.0 0.0 0.0 22.0	19 6 23 6 15.3 9 7.2 2 4.0 0 13.4 9 7.2 1 1 6 103t 7 7 1 0 0 103t	1 1 LG TD 14t 1 12 0 4 0 0 0 0 44t 1 18 0 TD 2 0 0 0 0 0 0 2	2010: Coachi Corwin Brown Backs; Brian F Flores, Assista Graham, Defe Defensive Lim Conditioning; Special Teams; cia, Linebacke Coach/Offensiv Woicik, Streng Pro Bowl (6) Logan Mankim: weather (2), C	ing Stafi, Defens Ferentz, Introduction Coach Insive As: e; Haroli Bill O'Bri ; Chad O' rs; Dante ve Line; S th and Co : QB Tom s (3), LB B Devin	f: Josh sive Bac Offensiv n Offens sistant d Nash, en, Qua Shea, R e Sca Shane V ondition n Brady Jerod N	Boyer, I cks; Ivan ve Assista se/Specia Coach; I , Assista arterback eceivers; arnecchia Valdron, ing.	Defensiv Fears, ant Coa Il Teams Pepper nt Strei s; Scott Matt , Assist Tight Er	re Backs; Running ch; Brian s; Patrick Johnson, ngth and o'Brien, Patri- ant Head nds; Mike
SCORE BY PER Patriots Dipponents SCORING Freen-Ellis 1 Graham Fronkowski 1 Gostkows	7D Ru F 13 13 13 10 0 11 10 0 0 11 0 0 0 0 17 7 0 0 0 0 7 0 0 0 0 7 0 0 0 0 7 0 0 0 0	3 152 9 91 Rt 0 0 0 0 0 0 0 0 0 0 0 0 0 0 0 0 0 0	138 122 77 106 PAT 0/0 0/0 35/37 12 0/0 26/26 10 1/1 0/0 0/0 0/0 0/0 0/0 0/0 0/0 0/0 0	3 518 313 313 313 313 313 313 313 313 313 3	Patriots 58 Opponents 58 PUNT RETURNS Edelman Welker Tate Faulk Patriots Opponents KICK RETURNS Tate Crumpler Morris Connolly Green-Ellis Fletcher Patriots Opponents	2505 2422 NO 21 5 1 0 27 25 NO 41 5 5 3 1 1 5 5 81	43.2 : 41.8 3 FC 6 7 0 1 14 14 14 YDS 1057 18 666 90 0 1231 1826	38.4 5 84.2 4 YDS 321 36 4 0 361 179 AVG 25.8 3.6 13.2 30.0 0.0 0.0 22.0 22.5	19 6 6 23 6 4 4 4 4 0 0 0 0 0 103t 95t	1 1 16 TD 14t 1 12 0 4 0 0 0 4t 1 18 0 TD 2 0 0 0 0 0 0 0 0 0 1 0 0 0 0 0 1 0 0 0 0 0 0 0 0 0 0 0 0 0	2010: Coachi Corvin Brown Backs; Brian I Flores, Assista Grean, Designe Defensive Lim Conditioning; Special Teams, cia, Limeback Coach/Offensh Woick, Streng Pro Bowl (6) Logan Manlán weather (2), C NT Vince Wilfor	ing Staff , Defens Ferentz, I th Coach nsive As: e; Harole Bill O'Bri rs; Dante re Line; S th and Co : QB Ton s (3), LB B Devin I rk (3).	f: Josh ive Bac Offensiv Offen	Boyer, I cks; Ivan ve Assista coach; I , Assista arterback ecceivers; arnecchia Valdron, ing. (6), LT I Mayo (1), ty (1), WF	Defensiv Fears, ant Coa Il Teams Pepper nt Strei s; Scott Matt , Assist Tight Er	re Backs; Running ch; Brian s; Patrick Johnson, ngth and O'Brien, Patri- ant Head dds; Mike ght (3), G don Meri- elker (3),
SCORE BY PER Patriots Dipponents SCORING Freen-Ellis 1 Graham Fronkowski 1 Gostkows	7D Ru F 13 13 13 10 0 11 10 0 0 11 0 0 0 0 17 7 0 0 0 0 7 0 0 0 0 7 0 0 0 0 7 0 0 0 0	3 152 9 91 70 0	138 122 77 106 PAT	3 518 2 3 3 3 3 3 3 3 3 3 3 3 3 3 3 3 3 3 3	Patriots 58 Opponents 58 PUNT RETURNS Edelman Welker Tate Faulk Patriots Opponents KICK RETURNS Tate Crumpler Morris Connolly Green-Ellis Fletcher Patriots Opponents CMP% YI	2505 2422 NO 21 5 1 0 27 25 NO 41 5 5 3 1 1 5 81	43.2 : 41.8 3 FC 6 7 0 1 14 14 14 YDS 1057 18 666 90 0 1231 1826	38.4 5 4 4 4 9 5 321 36 4 4 0 0 1 179 AVG 25.8 3.6 1 3.2 30.0 0.0 0.0 0.2 22.5	19 6 4 AVG 15.3 9 7.2 2 4.0 0 13.4 9 7.2 1 LG 103t 7 10 0 0 103t 95t 7D%	1 1 LG TD 14t 1 12 0 0 0 0 14t 1 8 0 TD 2 0 0 0 0 0 2 1 1 1 1 1 1 1 1 1 1 1 1 1	2010: Coachi Corwin Brown Backs; Brian I Flores, Assista Graham, Defe Defensive Lin Conditioning; Special Teams; cia, Linebacke Coach/Offensis Wolcik, Streng Pro Bowl (6) Logan Mankin weather (2), C NT Vince Wildot	ing Staff , Defens Ferentz, th Coach nsive As e; Haroli Bill O'Bri ; Chad O' ; Chad O' ; Chad O' ; Chad O' ; Chad O' ; Chad O' ; Chad O' ; Chad O' ; Chad O' ; All Bill O'Bri th and Co ; OB Ton s (3), LB B Devin I L6	f: Josh Offensio Offe	Boyer, It Cks; Ivan Vere Assistates Specie Coach; I Assistate Assi	Defensiv Fears, ant Coa Il Teams Pepper nt Strei s; Scott Matt , Assist Tight Er	re Backs; Running ch; Brian s; Patrick Johnson, ngth and c O'Brien, Patri- ant Head nds; Mike light (3), G don Meri- elker (3),
SCORE BY PER Patriots Opponents SCORING 1 Green-Ellis Green-Ellis Grothowski 1 Gostkowski Gostkowski Hermandez Woodhead Branch Iate Moss Arrington Crumpler Suyton Brady Chung Brady Doponents 3 Z-Pt. Conversi	7D Ru F 13 13 13 10 0 11 10 0 0 11 0 0 0 0 17 7 0 0 0 0 7 0 0 0 0 7 0 0 0 0 7 0 0 0 0	3 152 9 91 Rt 0 0 0 0 0 0 0 0 0 0 0 0 0 0 0 0 0 0	138 122 77 106 PAT 0/0 0/0 35/37 12 0/0 26/26 10 1/1 0/0 0/0 0/0 0/0 0/0 0/0 0/0 0/0 0	3 518 313 313 313 313 313 313 313 313 313 3	Patriots 58 Opponents 58 PUNT RETURNS Edelman Welker Tate Faulk Patriots Opponents KICK RETURNS Tate Crumpler Morris Connolly Green-Ellis Fletcher Patriots Opponents	2505 2422 NO 21 5 1 0 27 25 NO 41 5 5 3 1 1 5 5 81	43.2 : 41.8 3 FC 6 7 0 1 14 14 14 YDS 1057 18 666 90 0 1231 1826	38.4 5 84.2 4 YDS 321 36 4 0 361 179 AVG 25.8 3.6 13.2 30.0 0.0 0.0 22.0 22.5	19 6 6 23 6 4 4 4 4 0 0 0 0 0 103t 95t	1 1 16 TD 14t 1 12 0 4 0 0 0 4t 1 18 0 TD 2 0 0 0 0 0 0 0 0 0 1 0 0 0 0 0 1 0 0 0 0 0 0 0 0 0 0 0 0 0	2010: Coachi Corvin Brown Backs; Brian I Flores, Assista Grean, Designe Defensive Lim Conditioning; Special Teams, cia, Limeback Coach/Offensh Woick, Streng Pro Bowl (6) Logan Manlán weather (2), C NT Vince Wilfor	ing Staff , Defens Ferentz, I th Coach nsive As: e; Harole Bill O'Bri rs; Dante re Line; S th and Co : QB Ton s (3), LB B Devin I rk (3).	f: Josh Offensio Offe	Boyer, I cks; Ivan ve Assista coach; I , Assista arterback ecceivers; arnecchia Valdron, ing. (6), LT I Mayo (1), ty (1), WF	Defensiv Fears, ant Coa Il Teams Pepper nt Strei s; Scott Matt , Assist Tight Er	re Backs; Running ch; Brian s; Patrick Johnson, ngth and O'Brien, Patri- ant Head dds; Mike ght (3), G don Meri- elker (3),
SCORE BY PER Patriots Opponents SCORING 1 Green-Ellis Green-Ellis Gronkowski 6 Gostkowski Welker Branch Tate Moos Arrington Crumpler Guyton Brady Chung Edelman Sandr Opponents Patriots Opponents PASSING Brady PASSING Brady	7D Ru F 13 13 13 10 0 11 10 0 0 11 0 0 0 0 17 7 0 0 0 0 7 0 0 0 0 7 0 0 0 0 7 0 0 0 0	3 152 9 91 Rt 0	138 122 77 106 PAT	3 518 2 3 13 1 1 1 1 1 1 1 1 1 1 1 1 1 1 1 1	Patriots 58 Opponents 58 PUNT RETURNS Edelman Welker Tate Faulk Patriots Opponents KICK RETURNS Tate Crumpler Morris Connolly Green-Ellis Fletcher Patriots Opponents CMP% 17 65.9	2505 2422 NO 21 5 1 0 27 25 NO 41 5 5 3 1 1 5 5 81	43.2 : 41.8 3 FC 6 7 0 1 14 14 14 YDS 1057 18 66 90 0 1231 1826	38.4 5 4 4 7705 321 36 4 0 0 1779 AVG 25.8 3.6. 0.0 0.0 0.0 0.22.0 22.5	19 6 AVG 15.3 9 7.2 2 4.0 0 13.4 9 7.2 1 LG 103t 7 10 0 0 103t 95t 7.3	11 1 1 1 1 1 1 1 1 1 1 1 1 1 1 1 1 1 1	2010: Coachi Corwin Brown Backs; Brian I Flores, Assista Flores, Assista Goddinning; Special Teams, cia, Linebacke Coach/Offensiv Workick, Streng Pro Bowl (6) Logan Mankim weather (2), C NT Vince Wilfor	ing Staff I, Defens Ferentz, Itn Coach Insive As e; Harolol I Chad 0' rs; Dante re Line; 5; Bante Re L	f: Josh Offensio Offe	Boyer, I. Boyer,	Defensiv Fears, ant Coa Il Teams Pepper nt Strei s; Scott Matt , Assist Tight Er	re Backs; Running ch; Brian s; Patrick, Johnson, Johnson, Johnson, Johnson, Harti-dadatd; Mike did did did; Mike RATING 111.0
SCORE BY PER Patriots Opponents SCORING Forent-Ellis 1 Grahamwski 1 Gostkowski 1 Gostkowski 1 Gostkowski 1 Gostkowski 1 Gostkowski 1 Branch Hermandez Woodhead Branch Bran	7D Ru F 13 13 13 10 0 11 10 0 0 11 0 0 0 0 17 7 0 0 0 0 7 0 0 0 0 7 0 0 0 0 7 0 0 0 0	3 152 9 91 0 0 0 0 0 0 0 0 0 0 0 0 0 0 0 0 0	138 122 77 106 PAT 0/0 0/0 35/37 12 0/0 0/0 0/0 0/0 0/0 0/0 0/0 0/0 0/0 0/	3 518 2 313 313 314 314 314 315 314 315 315 315 315 315 315 315 315 315 315	Patriots 58 Opponents 58 PUNT RETURNS Edelman Welker Tate Faulk Patriots Opponents KICK RETURNS Tate Crumpler Morris Connolly Green-Ellis Fletcher Patriots Opponents CMP% 46.7	2505 2422 NO 21 5 1 0 27 25 NO 41 5 5 3 1 1 5 6 81	43.2 : 41.8 3 FC 6 7 0 1 14 14 14 YDS 1057 18 666 90 0 0 1231 1826	38.4 5 4 4 4 4 YVDS 1 321 36 4 0 361 179 AVG 25.8 3.6 13.2 30.0 0.0 0.0 0.2 2.5 D 66 1 1	19 6 4 4 4 4 6 1 15.3 9 1 4.0 0 1 13.4 9 1 7.2 1 1 1 6 1 1 1 1 1 1 1 1 1 1 1 1 1 1 1	11 1 1 1 1 1 1 1 1 1 1 1 1 1 1 1 1 1 1	2010: Coachi Corwin Brown Backs; Brian If Flores, Assista Flores, Assista Flores, Assista Conditioning; Special Teams; cia, Linebacke Coachi/Offensix Woick, Streng Pro Bowl (6) Logan Mankim weather (2), C NT Vince Wilfor	ing Staff I, Defenss Ferentz, Itn Coach Insive Asserting	f: Josh Offensiv Offe	Boyer, I. Boyer,	Defensiv Fears, ant Coa Il Teams Pepper nt Strei s; Scott Matt , Assist Tight Er	re Backs; Running ch; Brian s; Patrick Johnson, Patri-iant Head dds; Mike Head dds; Mike RATING 111.0 (69.3
SCORE BY PER Patriots Opponents SCORING Foreen-Ellis Foraham Gronkowski Gostkowski Welker Hernandez Woodhead Branch Talte Moss Arrington Crumpler Guyton Brach Chung Sanders	7D Ru F 13 13 13 10 0 11 10 0 0 11 0 0 0 0 17 7 0 0 0 0 7 0 0 0 0 7 0 0 0 0 7 0 0 0 0	3 152 9 91 Rt 0	138 122 77 106 PAT	3 518 2 3 13 1 1 1 1 1 1 1 1 1 1 1 1 1 1 1 1	Patriots 58 Opponents 58 PUNT RETURNS Edelman Welker Tate Faulk Patriots Opponents KICK RETURNS Tate Crumpler Morris Connolly Green-Ellis Fletcher Patriots Opponents CMP% 17 65.9	2505 2422 NO 21 5 1 0 27 25 NO 41 5 5 3 1 1 5 5 81	43.2 : 41.8 3 FC 6 7 0 1 14 14 14 YDS 1057 18 66 90 0 1231 1826	38.4 5 4 4 4 4 YVDS 1 321 36 4 0 361 179 AVG 25.8 3.6 13.2 30.0 0.0 0.0 0.2 2.5 D 66 1 1	19 6 AVG 15.3 9 7.2 2 4.0 0 13.4 9 7.2 1 LG 103t 7 10 0 0 103t 95t 7.3	11 1 1 1 1 1 1 1 1 1 1 1 1 1 1 1 1 1 1	2010: Coachi Corwin Brown Backs; Brian I Flores, Assista Flores, Assista Goddinning; Special Teams, cia, Linebacke Coach/Offensiv Workick, Streng Pro Bowl (6) Logan Mankim weather (2), C NT Vince Wilfor	ing Staff I, Defens Ferentz, Itn Coach Insive As e; Harolol I Chad 0' rs; Dante re Line; 5; Bante Re L	f: Josh Offensiv Offe	Boyer, I. Boyer,	Defensiv Fears, ant Coa Il Teams Pepper nt Strei s; Scott Matt , Assist Tight Er	re Backs; Running ch; Brian s; Patrick, Johnson, Johnson, Johnson, Johnson, Harti-dadatd; Mike did did did; Mike RATING 111.0
SCORE BY PER Patriots Opponents SCORING Foren-Ellis 1 Graham Foronkowski 1 Gorstkowsk	7D Ru F 13 13 13 10 0 11 10 0 0 11 0 0 0 0 17 7 0 0 0 0 7 0 0 0 0 7 0 0 0 0 7 0 0 0 0	3 152 9 91 0 0 0 0 0 0 0 0 0 0 0 0 0 0 0 0 0	138 122 77 106 PAT 0/0 0/0 35/37 12 0/0 0/0 0/0 0/0 0/0 0/0 0/0 0/0 0/0 0/	3 518 2 313 313 314 314 314 315 314 315 315 315 315 315 315 315 315 315 315	Patriots 58 Opponents 58 PUNT RETURNS Edelman Welker Tate Faulk Patriots Opponents KICK RETURNS Tate Crumpler Morris Connolly Green-Ellis Fletcher Patriots Opponents CMP% 46.7	2505 2422 NO 21 5 1 0 27 25 NO 41 5 5 3 1 1 5 6 81	43.2 : 41.8 3 FC 6 7 0 1 14 14 14 YDS 1057 18 666 90 0 0 1231 1826	38.4 5 4 4 4 4 YVDS 1 321 36 4 0 361 179 AVG 25.8 3.6 13.2 30.0 0.0 0.0 0.2 2.0 5 16 6 1 1 177	19 6 4 4 4 4 6 1 15.3 9 1 4.0 0 1 13.4 9 1 7.2 1 1 1 6 1 1 1 1 1 1 1 1 1 1 1 1 1 1 1	11 1 1 1 1 1 1 1 1 1 1 1 1 1 1 1 1 1 1	2010: Coachi Corwin Brown Backs; Brian If Flores, Assista Flores, Assista Flores, Assista Conditioning; Special Teams; cia, Linebacke Coachi/Offensix Woick, Streng Pro Bowl (6) Logan Mankim weather (2), C NT Vince Wilfor	ing Staff I, Defenss Ferentz, Itn Coach Insive Asserting	f: Josh Offensiv Offe	Boyer, I. Boyer,	Defensiv Fears, ant Coa Il Teams Pepper nt Strei s; Scott Matt , Assist Tight Er	re Backs; Running ch; Brian s; Patrick Johnson, Patri-iant Head dds; Mike Head dds; Mike RATING 111.0 (69.3

HEAD COACH: BILL BELICHICK • AFC EAST DIVISION CHAMPIONS • HOME STADIUM: GILLETTE STADIUM

	HEA	D CO	4CH	: BILL BEL	ICHICK ·
Date	W/L	Score		Opp.	Att.
9/12	W	38-24	at	Miami	66,860
9/18	W	35-21		San Diego	68,756
9/25	L	31-34	at	Buffalo	68,174
10/02	W	31-19	at	0akland	62,572
10/09	W	30-21		N.Y. Jets	68,756
10/16	W	20-16		Dallas	68,756
10/23		47.05	-4	BYE WEEK	C4 424
10/30 11/06	L	17-25 20-24	at	Pittsburgh N.Y. Giants	64,424
11/13	W	37-16	at	N.Y. Jets	68,756 79,088
11/21	W	34-3	αι	Kansas City	68,756
11/27	W	38-20	at	Philadelphia	69,144
12/04	w	31-24	ut	Indianapolis	68,756
12/11	w	34-27	at	Washington	77,825
12/18	W	41-23	at	Denver	76,556
12/24	W	27-24		Miami	68,756
1/01	W	49-21		Buffalo	68,756
AFC PL	AYOFF	S			
1/14	W	45-10		Denver	68,756
1/22	W	23-20		Baltimore	68,756
			India	napolis, Ind.)	CO CEO
2/05	L	17-21		N.Y. Giants	68,658
TEAM S	TATIS	TICS		PATS	OPP
		DOWNS		399	370
Rush				107	101
Pass				262	245
Pena				30	24
		Made/At	t	89/194	87/202
	Down			45.9	43.1
	Down: Down	Made/Att	l	7/11 63.6	8/19 42.1
POSSES				28:47	31:13
TOTAL				6848	6577
	Per G			428.0	411.1
	l Plavs			1082	1064
	Per Pl			6.3	6.2
		USHING		1764	1874
	Per G			110.3	117.1
Tota	l Rush	es		438	405
		ASSING		5084	4703
	Per G			317.8	293.9
		rds Lost		32/173	40/274
	s Yard			5257	4977
		Completio	ons	612/402	619/386
	pletio			65.7	62.4
PUNTS/	Interc	epted		12 57/46.5	23 67/45.6
NET PU				57/40.5	67/39.1
PENAL1				87/815	115/907
		LL LOST		13/5	21/11
TOUCH				61	40
Rush				18	13
Pass				39	26
Retu				4	1

 SCORE BY PERIODS
 1
 2
 3
 4
 OT TOTAL

 Patriots
 82
 148
 141
 142
 0
 513

 Opponents
 87
 83
 50
 122
 0
 342

SCORING	TD	Ru	Pa	Rt	PAT	FG	s	ΤP
Gostkowski	0	0	0	0	59/59	28/33	0	143
Gronkowski	18	1	17	0	0/0	0/0	0	108
Green-Ellis	11	11	0	0	0/0	0/0	0	66
Welker	9	0	9	0	0/0	0/0	0	54
Hernandez	7	0	7	0	0/0	0/0	0	42
Branch	5	0	5	0	0/0	0/0	0	30
Brady	3	3	0	0	0/0	0/0	0	18
Woodhead	1	1	0	0	0/0	0/0	0	10
Edelman	1	0	0	1	0/0	0/0	0	6
Moore	1	0	0	0	0/0	0/0	0	6
Ninkovich	1	0	0	1	0/0	0/0	0	6
Ochocinco	1	0	1	0	0/0	0/0	0	6
Ridley	1	1	0	0	0/0	0/0	0	6
Vereen	1	1	0	0	0/0	0/0	0	6
Wilfork	1	0	0	1	0/0	0/0	0	6
Patriots	61	18	39	4	59/59	28/33	0	513
Opponents	40	13	26	1	38/38	20/23	0	342
2-Pt. Convenents: 0-2.	ersio	ns:	Patri	ots	2-2 (W	oodhead),	Орро-

ILC EWOLD	141310	IN CII	AIVIFI	UND	* 111
RUSHING	NO	YDS	AVG	LG	TD
Green-Ellis	181	667	3.7	18	11
Ridley	87	441	5.1	33t	1
Woodhead	77	351	4.6	12	1
Brady	43	109	2.5	13	3
Faulk	17	57	3.4	9	0
Vereen	15	57	3.8	19	1
Hernandez	5	45	9.0	19	0
Welker	4	30	7.5	19	0
Edelman	4	8	2.0	6	0
Gronkowski	1	2	2.0	2t	1
Hoyer	4	-3	-0.8	0	0
Patriots	438	1764	4.0	33t	18
Opponents	405	1874	4.6	41	13
RECEIVING	NO	YDS	AVG	LG	TD
Welker	122	1569	12.9	99t	9

2 38

2 30 15.0 18 1

2 26 13.0 21t

2

23 296 12.9 38 2

McCourty

Ninkovich

Moore

Mayo

Guyton

Brown

Adams

Chung

Patriots

19.0 38

2.0 2 0

2.0 2

0.0

0 0

17 17.0 17 0

0 0.0 0 0

0

0

0

0

n

0

 Opponents
 12
 186
 15.5
 42
 1

 PUNTING
 NO
 YDS
 AVG
 NET
 TB
 IN20
 LG
 BLK

 Mesko
 57
 2648
 46.5
 41.5
 3
 24
 65
 0

 Patriots
 57
 2648
 46.5
 41.5
 3
 24
 65
 0

 Doponents
 67
 3055
 45.6
 39.1
 2
 26
 64
 0

PUNT RETURNS NO FC VDς AVG LG TD Edelman 28 7 296 10.6 72t 1 Welker 82 10.3 25 0 8 6 Faulk 2 0 11 5.5 7 0 38 13 389 10.2 72t 1 26 0 Opponents 26 18 220 8.5 KICK RETURNS YDS AVG LG TD 21 9 37 n Woodhead 20 437 Edelman 12 284 237 37 n Ridley 21.7 32 0 Slater 17.0 22 n 4 68 n

Gronkowski 1 11 11 0 11 McCourty 24.0 24 24 10.0 10 Ninkovich 1 10 **Patriots** 46 986 21.4 37 **Opponents** 1294 88

SACKS: Anderson 10.0, Carter 10.0, Ninkovich 6.5, Wilfork 3.5, Love 3.0, Deaderick 2.0, Chung 1.0, Ellis 1.0, Mayo 1.0, Warren 1.0, Pryor 0.5, Wright 0.5; Patriots 40.0, Opponents 32.0.

FIELD GOALS 1-19 20-29 30-39 40-49 50+ Gostkowski 1/1 12/13 5/6 9/11 1/2 **Patriots** 1/1 12/13 5/6 9/11 1/2 **Opponents** 0/0 14/15 2/2 4/6 0/0

 Gostkowski:
 (48N,206)
 (226,476)
 (236)
 (446)

 (446,246,286)
 (316,266)
 (466,42N)
 (27N,326,456)

 (506,366,276)
 (216,196)
 (39N,456)
 (396)
 (236,246)

 (216,346)
 (51N,456,426)
 (476,206)
 (476,206)
 (476,206)
 (476,206)

OPPONENTS: (206) () (426,286) (286,266) () (486,226,266) (336,216,236,44N) (226) (24N) (266) (436,226) (316) (246,256) (266) (476) (45N).

STARTERS:

OFFENSE: WR Wes Welker (15); LT Matt Light (15), Logan Mankins (1); LE Logan Mankins (14), Donald Thomas (1), Myan Wendell (1); C Dan Connolly (11), Mick MoDonald (2), Ryan Wendell (2), Dan Koppen (1); RG Brian Waters (16); RT N. Solder (11), Sebastian Vollmer (5); TE Rob Gronkow-ki (16); TE Aaron Hermandez (12), Nate Solder (2), Thomas Welch (1); OB Tom Brady (16); WR Deion Branch (15), Chad Ochocino (1); RB BenLarvus Green-Ellis (6), Danny Woodhead (4), Kevin Faulk (3), Stevan Ridley (2), 3rd TE Dan Gronkowski (1); 3rd WR Chad Ochocino (2).

DEFENSE: LE Shaun Ellis (10), Brandon Deaderick (3), Mark Anderson (1), Rob Ninkovich (1), Vince Wilfork (3); RD TUDT Vince Wilfork (3); RD Tince Wilfork (3); RD Tince Wilfork (3); RD Tince Wilfork (3); RD Tince Wilfork (3); RD Tince Wilfork (3); RD Tince Wilfork (3); RD Tince Wilfork (3), End Mayo (11), Gary Guyton (4), Dane Fletcher (1); RDLB Brandon Spikes (6), Dan Fletcher (4), Gary Guyton (2), Jerod Mayo (1), Rob Ninkovich (1), Jeff Tarpinian (1); LCB Devin McCourty (14), Antwaun Molden (2); S James Ihedigbo (12) Patrick Chung (3), Josh Barrett (4), Sterling Moore (3), Matthew Slater (3), Sergio Brown (2); 5th DB Leigh Bodden (1), Sergio Brown (1), Nate Jones (1).

2011 Coaching Staff: Josh Boyer, Defensive Backs; Moses Cabrera, Assistant Strength and Conditioning; Ivan Fears, Running Backs; Brian Ferentz, Tight Ends; Brian Flores, Defensive Assistant; George Godsey, Offensive Assistant; Patrick Graham, Linebackers; Pepper Johnson, Defensive Line; Harold Wash, Head Strength and Conditioning; Bill O'Brien, Offensive Coordinator/Duarterbacks; Scott O'Brien, Special Teams; Chad O'Shea, Receivers; Matt Patricia, Safeties; Dante Scarnecchia, Assistant Head Coach/Offensive Line.

Pro Bowl (8): OB Tom Brady (7), DE Andre Carter (1) TE Rob Gronkowski (1), G Logan Mankins (4), ST Matthew Slater (1), G Brian Waters (6), WR Wes Welker (4), NT Vince Wilfork (4).

PASSING	ATT	СМР	YARDS	CMP%	YDS/ATT	TD	TD%	INT	INT%	LG	SK/YDS	RATING
Brady	611	401	5235	65.6	8.57	39	6.4	12	2.0	99t	32/173	105.6
Hoyer	1	1	22	100.0	22.0	0	0.0	0	0.0	22	0/0	118.8
Patriots	612 619	402 386	5257 4977	65.7 62.4	8.59 8.04	39 26	6.4 4.2	12 23	2.0 3.7	99t 58	32/173 40/274	105.7 86.1
Opponents	019	300	49//	02.4	0.04	20	4.2	23	3.1	20	40/2/4	00.1

В

2012 FINAL STATISTICS (12-4) HEAD COACH: BILL BELICHICK • AFC EAST DIVISION CHAMPIONS • HOME STADIUM: GILLETTE STADIUM

	H: RILL RE	LICHICK •	• =		IN CI	Airii	IUIIJ	· IIOI	ME STADIUM: GILLETTE STADIUM
Date W/L Score	Opp.	Att.	RUSHING	NO	YDS	AVG	LG	TD	SACKS: Ninkovich 8.0, Jones 6.0, Hightower 4.0, Fran-
9/09 W 34-13 a		69,143	Ridley	290	1263	4.4	41	12	cis 3.0, Mayo 3.0, Scott 3.0, Wilfork 3.0, Cunningham
9/16 L 18-20 9/23 L 30-31 a	Arizona t Baltimore	68,756 71,269	Woodhead	76	301	4.0	19	4	2.5, Love 1.5, Deaderick 1.0, Martin 1.0, Spikes 1.0;
9/23 L 30-31 a 9/30 W 52-28 a		70,684	Bolden	56	274	4.9	27	2	Patriots 37.0, Opponents 27.0.
10/07 W 31-21	Denver	68,756	Vereen	62	251	4.0	16	3	
10/14 L 23-24 a		68,137	Edelman	4	45	11.3	47	0	FIELD GOALS 1-19 20-29 30-39 40-49 50+
10/21 W 29-26	N.Y. Jets OT	68,756	Brady	23	32	1.4	7	4	Gostkowski 0/0 8/8 10/12 9/13 2/2
10/28 W 45-7 a		84,004	Welker	2	20	10.0	11	0	Patriots 0/0 8/8 10/12 9/13 2/2
11/04	BYE WEEK		Hernandez	1	5	5.0	5	0	Opponents 0/0 6/6 5/6 9/10 1/2
11/11 W 37-31	Buffalo	68,756	Hilliard TM	1	2	2.0	2	0	
11/18 W 59-24 11/22 W 49-19 a	Indianapolis t N.Y. Jets	68,756 79,088	Mallett	8	-9	-1.1	2	0	Gostkowski: (256,316) (466,346,516,536,42N)
12/02 W 23-16 a		72,114	Patriots	523	2184	4.2	47	25	(37G,49G,20G) (49N,42N,30G) (23G) (25G,35G,35G) (43G,
12/10 W 42-14	Houston	68,756	Opponents	415	1630	3.9	31	10	48G) (26G) (43G,48G,27G) (36N,31G) (39N) (49N,43G,
12/16 L 34-41	San Francisc								326,206) () (326,416) (256,496,386)().
12/23 W 23-16 a			RECEIVING	NO	YDS	AVG	LG	TD	
12/30 W 28-0	Miami	68,756	Welker	118	1354	11.5	59	6	OPPONENTS: (286,246) (386,476) (276) () ()
*London AFC PLAYOFFS			Lloyd	74	911	12.3	53	4	(34G) (54G,21G,43G,43G) () (41G) (47G,58N) (32G)
1/13 W 41-28	Houston	68,756	Gronkowski	55	790	14.4	41	11	(44G,33G,42G) () (39N,20G,28G) (41G,43N,35G,42G)
1/20 L 13-28	Baltimore	68,756	Hernandez	51	483	9.5	31	5	(41N).
		,	Woodhead	40	446	11.2	25	3	
TEAM STATISTICS	PATS	OPP	Edelman	21	235	11.2	56t	3	STARTERS:
TOTAL FIRST DOWNS	444	340	Branch	16	145	9.1	25	0	OFFENSE: WR Wes Welker (12), Julian Edelman (1); LT
Rushing	151	100	Vereen	8	149	18.6	83t	1	Nate Solder (16), LG Logan Mankins (10), Donald Thomas
Passing	256 37	207	Ridley	6	51	8.5	20	0	(6); C Ryan Wendell (16); RG Dan Connolly (14), Donald
Penalty 3rd Down: Made/Att	110/226	33 82/205	Hoomanawanui	5	109	21.8	41	0	Thomas (1), Nick McDonald (1); RT Sebastian Vollmer
3rd Down Pct.	48.7	40.0	Fells	4	85	21.3	35	0	(15), Marcus Cannon (1); TE Rob Gronkowski (11); Aaron
4th Down: Made/Att	8/12	9/23	Bolden	2	11	5.5	11	0	Hernandez (10); Michael Hoomanwanui (6), Daniel Fells
4th Down Pct.	66.7	39.1	Stallworth	1	63	63.0	63t	1	(4); QB Tom Brady (16); WR Brandon Lloyd (15), Deion
POSSESSION AVG.	30:41	29:19	Winslow	. 1	12	12.0	12	0	Branch (1); RB Stevan Ridley (12), Danny Woodhead
TOTAL NET YARDS	6846	5972	Patriots	402	4844	12.0	83t	34	(2), Shane Vereen (1), Aaron Hernandez (1), Michael
Avg. Per Game Total Plays	427.9 1191	373.3 1046	Opponents	269	4555	12.3	68t	27	Hoomanwanui (1); 3rd WR Deion Branch (3), Julian
Avg. Per Play	1191 5.7	5.7							Edelman (2).
NET YARDS RUSHING	2184	1630	INTERCEPTIONS	NO	YDS	AVG	LG	TD	
Avg. Per Game	136.5	271.4	McCourty	5	53	10.6	34	0	DEFENSE: LE Rob Ninkovich (12), Jermaine Cunningham
Total Rushes	523	415	Wilson	4	87	21.8	45	0	(2), Trevor Scott (2); DT Vince Wilfork (16); DT Kyle Love
NET YARDS PASSING	4662	4342	Dennard	3	95	31.7	87t	1	(11), Brandon Deaderick (5); RE C. Jones (13), Rob Ninkov-
Avg. Per Game	291.4	271.4	Gregory	3	50	16.7	36	0	ich (2), Jermaine Cunningham (1); LB Jerod Mayo (16); LB
Sacked/Yards Lost Gross Yards	27/182	37/213	Talib TM	1	59	59.0	59t	1	
									Dont'a Hightower (12), Rob Ninkovich (2), Tracy White (1);
	4844	4555	Chung	2	27	13.5	27	0	LCB Devin McCourty (8), Aqib Talib (5), Alfonzo Dennard
Attempts/Completions	641/402	594/369	Cole	2 1	27 0	13.5 0.0	27 0	0	LCB Devin McCourty (8), Aqib Talib (5), Alfonzo Dennard (3); RCB Kyle Arrington (12), Alfonzo Dennard (4); S Steve
		594/369 62.1 20	Cole Mayo	2 1 1	27 0 0	13.5 0.0 0.0	27 0 0	0 0 0	LCB Devin McCourty (8), Aqib Talib (5), Alfonzo Dennard (3); RCB Kyle Arrington (12), Alfonzo Dennard (4); S Steve Gregory (12), Devin McCourty (8), Patrick Chung (8), Tav-
Attempts/Completions Completion Pct. Had Intercepted	641/402 62.7	594/369 62.1	Cole Mayo Patriots	2 1 1 20	27 0 0 371	13.5 0.0 0.0 18.6	27 0 0 87t	0 0 0 2	LCB Devin McCourty (8), Aqib Talib (5), Alfonzo Dennard (3); RCB Kyle Arrington (12), Alfonzo Dennard (4); S Steve
Attempts/Completions Completion Pct. Had Intercepted PUNTS/AVERAGE NET PUNTING AVG.	641/402 62.7 9 61/42.4 61/37.9	594/369 62.1 20 67/50.3 67/41.6	Cole Mayo	2 1 1	27 0 0	13.5 0.0 0.0	27 0 0	0 0 0	LCB Devin McCourty (8), Agib Talib (5), Alfonzo Dennard (3); RCB Kyle Arrington (12), Alfonzo Dennard (4); S Steve Gregory (12), Devin McCourty (8), Patrick Chung (8), Tav- on Wilson (4); 5th DB Marquice Cole (1).
Attempts/Completions Completion Pct. Had Intercepted PUNTS/AVERAGE NET PUNTING AVG. PENALTIES/YARDS	641/402 62.7 9 61/42.4 61/37.9 97/840	594/369 62.1 20 67/50.3 67/41.6 101/932	Cole Mayo Patriots Opponents	2 1 1 20 9	27 0 0 371 112	13.5 0.0 0.0 18.6 12.4	27 0 0 87t 63	0 0 0 2 0	LCB Devin McCourty (8), Aqib Talib (5), Alfonzo Dennard (3); RCB Kyle Arrington (12), Alfonzo Dennard (4); S Steve Gregory (12), Devin McCourty (8), Patrick Chung (8), Tav- on Wilson (4); 5th DB Marquice Cole (1). 2012: Coaching Staff: Josh Boyer, Cornerbacks; Mo-
Attempts/Completions Completion Pct. Had Intercepted PUNTS/AVERAGE NET PUNTING AVG. PENALTIES/YARDS FUMBLES/BALL LOST	641/402 62.7 9 61/42.4 61/37.9 97/840 14/7	594/369 62.1 20 67/50.3 67/41.6 101/932 42/21	Cole Mayo Patriots Opponents PUNTING NO	2 1 20 9	27 0 0 371 112	13.5 0.0 0.0 18.6 12.4	27 0 0 87t 63	0 0 0 2 0	LCB Devin McCourty (8), Aqib Talib (5), Alfonzo Dennard (3); RCB Kyle Arrington (12), Alfonzo Dennard (4); S Steve Gregory (12), Devin McCourty (8), Patrick Chung (8), Tav- on Wilson (4); 5th DB Marquice Cole (1). 2012: Coaching Staff: Josh Boyer, Cornerbacks; Mo- ses Cabrera, Assistant Strength and Conditioning; Ivan
Attempts/Completions Completion Pct. Had Intercepted PUNTS/AVERAGE NET PUNTING AVG. PENALTIES/YARDS FUMBLES/BALL LOST TOUCHDOWNS	641/402 62.7 9 61/42.4 61/37.9 97/840 14/7 67	594/369 62.1 20 67/50.3 67/41.6 101/932 42/21 38	Cole Mayo Patriots Opponents PUNTING NO Mesko 60	2 1 1 20 9 YDS 2585	27 0 0 371 112 AVG N 43.1 3	13.5 0.0 0.0 18.6 12.4 ET TB 7.9 6	27 0 0 87t 63	0 0 2 0 .G BLK	LCB Devin McCourty (8), Agib Talib (5), Alfonzo Dennard (3); RCB Kyle Arrington (12), Alfonzo Dennard (4); S Steve Gregory (12), Devin McCourty (8), Patrick Chung (8), Tavon Wilson (4); 5th DB Marquice Cole (1). 2012: Coaching Staff: Josh Boyer, Cornerbacks; Moses Cabrera, Assistant Strength and Conditioning; Ivan Fears, Running Backs; ; Brian Flores, Safeties; George
Attempts/Completions Completion Pct. Had Intercepted PUNTS/AVERAGE NET PUNTING AVG. PENALTIES/YARDS FUMBLES/BALL LOST TOUCHOOWNS Rushing	641/402 62.7 9 61/42.4 61/37.9 97/840 14/7 67 25	594/369 62.1 20 67/50.3 67/41.6 101/932 42/21 38 10	Cole Mayo Patriots Opponents PUNTING NO Mesko 60 Patriots 61	2 1 1 20 9 YDS 2585 2585	27 0 0 371 112 AVG N 43.1 3	13.5 0.0 0.0 18.6 12.4 ET TB 7.9 6	27 0 0 87t 63 IN20 L 28 6 28 6	0 0 2 0 	LCB Devin McCourty (8), Aqib Talib (5), Alfonzo Dennard (3); RCB Kyle Arrington (12), Alfonzo Dennard (4); S Steve Gregory (12), Devin McCourty (8), Patrick Chung (8), Tav- on Wilson (4); 5th DB Marquice Cole (1). 2012: Coaching Staff: Josh Boyer, Cornerbacks; Mo- ses Cabrera, Assistant Strength and Conditioning; Ivan Fears, Running Backs; , Brian Flores, Safeties; George Godsey, Tight Ends; Patrick Graham, Defensive Line;
Attempts/Completions Completion Pct. Had Intercepted PUNTS/AVERAGE NET PUNTING AVG. PENALTIES/YARDS FUMBLES/BALL LOST TOUCHDOWNS	641/402 62.7 9 61/42.4 61/37.9 97/840 14/7 67	594/369 62.1 20 67/50.3 67/41.6 101/932 42/21 38	Cole Mayo Patriots Opponents PUNTING NO Mesko 60	2 1 1 20 9 YDS 2585 2585	27 0 0 371 112 AVG N 43.1 3	13.5 0.0 0.0 18.6 12.4 ET TB 7.9 6	27 0 0 87t 63	0 0 2 0 	LCB Devin McCourty (8), Aqib Talib (5), Alfonzo Dennard (3); RCB Kyle Arrington (12), Alfonzo Dennard (4); S Steve Gregony (12), Devin McCourty (8), Patrick Chung (8), Tav- on Wilson (4); 5th DB Marquice Cole (1). 2012: Coaching Staff: Josh Boyer, Cornerbacks; Mo- ses Cabrera, Assistant Strength and Conditioning; Ivan Fears, Running Backs; Brian Flores, Safeties; George Godsey, Tight Ends; Patrick Graham, Defensive Line; Pepper Johnson, Linebackers; Joe Judge, Special Teams
Attempts/Completions Completion Pct. Had Intercepted PUNTS/AVERAGE NET PUNTING AVG. PENALTIES/YARDS FUMBLES/BALL LOST TOUCHOWNS Rushing Passing Returns	641/402 62.7 9 61/42.4 61/37.9 97/840 14/7 67 25 34 8	594/369 62.1 20 67/50.3 67/41.6 101/932 42/21 38 10 27 1	Cole Mayo Patriots Opponents PUNTING NO Mesko 60 Patriots 61 Opponents 67	2 1 20 9 YDS 2585 2585 2585 4	27 0 371 112 AVG N 43.1 3 12.4 3 50.3 41	13.5 0.0 0.0 18.6 12.4 ET TB 7.9 6 7.9 6	27 0 0 87t 63 IN20 L 28 6 28 6 23 6	0 0 2 0 6 BLK 2 1 2 1 6 0	LCB Devin McCourty (8), Aqib Talib (5), Alfonzo Dennard (3); RCB Kyle Arrington (12), Alfonzo Dennard (4); S Steve Gregory (12), Devin McCourty (8), Patrick Chung (8), Tavon Wilson (4); 5th DB Marquice Cole (1). 2012: Coaching Staff: Josh Boyer, Cornerbacks; Moses Cabrera, Assistant Strength and Conditioning; Ivan Fears, Running Backs; ; Brian Flores, Safeties; George Godsey, Tight Ends; Patrick Graham, Defensive Line; Pepper Johnson, Linebackers; Joe Judge, Special Teams Assistant; Josh McDaniels, Offensive Coordinator/Ouar-
Attempts/Completions Completion Completion Had Intercepted PUNTS/AVERAGE NET PUNTING AVG. PENALTIES/YARDS FUMBLES/BALL LOST TOUCHDOWNS Rushing Passing Returns SCORE BY PERIODS 1	641/402 62.7 9 61/42.4 61/37.9 97/840 14/7 67 25 34 8	594/369 62.1 20 67/50.3 67/41.6 101/932 42/21 38 10 27 1	Cole Mayo Patriots Opponents PUNTING NO Mesko 60 Patriots 61 Opponents 67 PUNT RETURNS	2 1 20 9 YDS 2585 2585 2585 4 3372 5	27 0 0 371 112 AVG N 43.1 3 12.4 37 50.3 41	13.5 0.0 0.0 18.6 12.4 ET TB 7.9 6 7.9 6 1.6 4	27 0 0 87t 63 IN20 L 28 6 28 6	0 0 2 0 6 BLK 22 1 22 1 6 0	LCB Devin McCourty (8), Aqib Talib (5), Alfonzo Dennard (3); RCB Kyle Arrington (12), Alfonzo Dennard (3); Steve Gregory (12), Devin McCourty (8), Patrick Chung (8), Tavon Wilson (4); 5th DB Marquice Cole (1). 2012: Coaching Staff: Josh Boyer, Cornerbacks; Moses Cabrera, Assistant Strength and Conditioning; Ivan Fears, Running Backs; Brian Flores, Safeties; George Godsey, Tight Ends; Patrick Graham, Defensive Line; Pepper Johnson, Linebackers; Joe Judge, Special Teams Assistant; Josh McDaniels, Offensive Coordinator/Ouarterbacks; Harold Nash, Head Strength and Conditioning;
Attempts/Completions Completion Pct. Had Intercepted PUNTS/AVERAGE FUNTING AVIG. PENALTIES/YARDS FUNBLES/RADS TOUCHDOWNS Rushing Returns SCORE BY PERIODS 1 Patriots 113	641/402 62.7 92.4 61/42.9 97/840 14/7 67 25 34 8 2 3 4 177 103 161	594/369 62.1 20 67/50.3 67/41.6 101/932 42/21 38 10 27 1	Cole Mayo Patriots Opponents PUNTING NO Mesko 60 Patriots 61 Opponents 67 PUNT RETURNS Welker	2 1 20 9 YDS 2585 2585 2585 4 3372 5	27 0 0 371 112 AVG N 43.1 3 12.4 37 50.3 41	13.5 0.0 0.0 18.6 12.4 ET TB 7.9 6 7.9 6 1.6 4	27 0 0 87t 63 IN20 L 28 6 28 6 23 6	0 0 0 2 0 6 BLK 12 1 12 1 6 0	LCB Devin McCourty (8), Aqib Talib (5), Alfonzo Dennard (3); RCB Kyle Arrington (12), Alfonzo Dennard (4); S Steve Gregory (12), Devin McCourty (8), Patrick Chung (8), Tavon Wilson (4); 5th DB Marquice Cole (1). 2012: Coaching Staff: Josh Boyer, Cornerbacks; Moses Cabrera, Assistant Strength and Conditioning; Ivan Fears, Running Backs; Barick Graham, Defensive Line; Pepper Johnson, Linebackers, Joe Judge, Special Teams Assistant; Josh McDaniels, Offensive Coordinator/Quarterbacks; Harold Nash, Head Strength and Conditioning; Scott O'Brien, Special Teams Chad O'Shea, Wide Receiv-
Attempts/Completions Completion Completion Had Intercepted PUNTS/AVERAGE NET PUNTING AVG. PENALTIES/YARDS FUMBLES/BALL LOST TOUCHDOWNS Rushing Passing Returns SCORE BY PERIODS 1	641/402 62.7 9 61/42.4 61/37.9 97/840 14/7 67 25 34 8	594/369 62.1 20 67/50.3 67/41.6 101/932 42/21 38 10 27 1	Cole Mayo Patriots Opponents PUNTING NO Mesko 60 Patriots 61 Opponents 67 PUNT RETURNS Welker Edelman	2 1 1 20 9 YDS 2585 2585 2585 2585 2585 2585 2585 258	27 0 371 112 AVG N 43.1 3 12.4 37 50.3 41 FC 7	13.5 0.0 0.0 18.6 12.4 ET TB 7.9 6 7.9 6 1.6 4 YDS A 243 263	27 0 0 87t 63 IN20 L 28 6 28 6 23 6	0 0 0 2 0 6 BLK 12 1 12 1 6 0	LCB Devin McCourty (8), Aqib Talib (5), Alfonzo Dennard (3); RCB Kyle Arrington (12), Alfonzo Dennard (4); S Steve Gregory (12), Devin McCourty (8), Patrick Chung (8), Tavon Wilson (4); 5th DB Marquice Cole (1). 2012: Coaching Staff: Josh Boyer, Cornerbacks; Moses Cabrera, Assistant Strength and Conditioning; Ivan Fears, Running Backs; ; Brian Flores, Safeties; George Godsey, Tight Ends; Patrick Graham, Delensive Line; Pepper Johnson, Linebackers; Joe Judge, Special Teams Assistant; Josh McDaniels, Offensive Coordinator/Quarterbacks; Harold Nash, Head Strength and Conditioning; Scott O'Brien, Special Teams; Chad O'Shea, Wide Receivers; Matt Patricia, Defensive Coordinator; Dante
Attempts/Completions Completion Pct. Had Intercepted PUNTS/AVERAGE FUNTIS/AVERAGE FUNTIS/AVERAGE FUNBLES/WARDS FUNBLES/WARDS FUNBLES/WARDS Rushing Passing Passing Returns SCORE BY PERIODS 1 Patriots 113 Opponents 67	641/402 62.7 9 61/42.4 61/37.9 97/840 14/7 67 25 34 8 2 3 4 177 103 161 81 75 108	594/369 62.1 20 67/50.3 67/41.6 101/932 42/21 38 10 27 1 OT TOTAL 3 557 0 331	Cole Mayo Patriots Opponents PUNTING NO Mesko 60 Patriots 61 Opponents 67 PUNT RETURNS Welker Edelman Patriots	2 1 1 20 9 YDS 2585 2585 2585 4 3372 5 NO 25 17 42	27 0 371 112 AVG N 43.1 3 12.4 37 50.3 41 FC 7 1	13.5 0.0 0.0 18.6 12.4 ET TB 7.9 6 7.9 6 1.6 4 YDS A 243 263 1 506 1	27 0 0 87t 63 IN20 L 28 6 28 6 23 6	0 0 0 2 0 G BLK 12 1 6 0 LG TD 31 0 68t 1	LCB Devin McCourty (8), Aqib Talib (5), Alfonzo Dennard (3); RCB Kyle Arrington (12), Alfonzo Dennard (4); Safeve Gregory (12), Devin McCourty (8), Patrick Chung (8), Tavon Wilson (4); 5th DB Marquice Cole (1). 2012: Coaching Staff: Josh Boyer, Cornerbacks; Moses Cabrera, Assistant Strength and Conditioning; Ivan Fears, Running Backs; Brian Flores, Safeties; George Godsey, Tight Ends; Patrick Graham, Defensive Line; Pepper Johnson, Linebackers; Joe Judge, Special Teams Assistant; Josh McDaniels, Offensive Coordinator/Quarterbacks; Harold Nash, Head Strength and Conditioning; Scott O'Brien, Special Teams; Chad O'Shea, Wide Receivers; Matt Patricia, Defensive Coordinator; Dante Scarmecchia, Assistant Head Coach/Offensive Line; Steve
Attempts/Completions Completion Pct. Had Intercepted PUNTS/AVERAGE PUNTS/AVERAGE PUNTS/AVERAGE PENALTIES/YARDS PENALTIES/YARDS PASSING Returns SCORE BY PERIODS 1 Patriots Opponents 67 SCORING 1D Ru Page 10 Pct. Pct. Pct. Pct. Pct. Pct. Pct. Pct.	641/402 62.7 9 61/42.4 61/37.9 97/840 14/7 67 25 34 8 2 3 4 177 103 161 81 75 108	594/369 62.1 20 67/50.3 67/41.6 101/932 42/21 38 10 27 1 1 07 TOTAL 3 557 0 331	Cole Mayo Patriots Opponents PUNTING NO Mesko 60 Patriots 61 Opponents 67 PUNT RETURNS Welker Edelman	2 1 1 20 9 YDS 2585 2585 2585 2585 2585 2585 2585 258	27 0 371 112 AVG N 43.1 3 12.4 37 50.3 41 FC 7 1	13.5 0.0 0.0 18.6 12.4 ET TB 7.9 6 7.9 6 1.6 4 YDS A 243 263 1 506 1	27 0 0 87t 63 IN20 L 28 6 28 6 23 6	0 0 0 2 0 6 BLK 12 1 12 1 6 0	LCB Devin McCourty (8), Aqib Talib (5), Alfonzo Dennard (3); RCB Kyle Arrington (12), Alfonzo Dennard (4); S Steve Gregory (12), Devin McCourty (8), Patrick Chung (8), Tavon Wilson (4); 5th DB Marquice Cole (1). 2012: Coaching Staff: Josh Boyer, Cornerbacks; Moses Cabrera, Assistant Strength and Conditioning; Ivan Fears, Running Backs; ; Brian Flores, Safeties; George Godsey, Tight Ends; Patrick Graham, Delensive Line; Pepper Johnson, Linebackers; Joe Judge, Special Teams Assistant; Josh McDaniels, Offensive Coordinator/Quarterbacks; Harold Nash, Head Strength and Conditioning; Scott O'Brien, Special Teams; Chad O'Shea, Wide Receivers; Matt Patricia, Defensive Coordinator; Dante
Attempts/Completions Completion Pct. Had Intercepted PUNTS/AVERAGE FUNTIS/AVERAGE FUNTIS/AVERAGE FUNBLES/WARDS FUNBLES/WARDS FUNBLES/WARDS Rushing Passing Passing Returns SCORE BY PERIODS 1 Patriots 113 Opponents 67	641/402 62.7 9 61/42.4 61/37.9 97/840 14/7 67 25 34 8 2 3 4 177 103 161 81 75 108	594/369 62.1 20 67/50.3 67/41.6 101/932 42/21 38 10 27 1 OT TOTAL 3 557 0 331	Cole Mayo Patriots Opponents PUNTING NO Mesko 60 Patriots 61 Opponents 67 PUNT RETURNS Welker Edelman Patriots Opponents	2 1 1 20 9 2585 2585 2585 23372 8 NO 25 17 42 23	27 0 0 371 112 AVG N 43.1 3 12.4 37 50.3 41 FC 7 1 8 19	13.5 0.0 0.0 18.6 12.4 ET TB 7.9 6 7.9 6 1.6 4 YDS A 243 263 1 506 1	27 0 0 87t 63 IN20 L 28 6 28 6 23 6 1VG 9.7 15.5 2.0 6 6.7 2	0 0 0 2 0 6 BLK 62 1 22 1 66 0 31 0 68t 1 68t 1	LCB Devin McCourty (8), Aqib Talib (5), Alfonzo Dennard (3); RCB Kyle Arrington (12), Alfonzo Dennard (4); S Steve Gregory (12), Devin McCourty (8), Patrick Chung (8), Tavon Wilson (4); 5th DB Marquice Cole (1). 2012: Coaching Staff: Josh Boyer, Cornerbacks; Moses Cabrera, Assistant Strength and Conditioning; Ivan Fears, Running Backs; Brian Flores, Safeties; George Godsey, Tight Ends; Patrick Graham, Defensive Line; Pepper Johnson, Linebackers; Joe Judge, Special Teams Assistant; Josh McDaniels, Offensive Coordinator/Duarterbacks; Harold Nash, Head Strength and Conditioning; Scott O' Brien, Special Teams; Chad O'Shea, Wide Receivers; Matt Patricia, Defensive Coordinator; Dante Scarmecchia, Assistant Head Coach/Offensive Line; Steve Belichick, Coaching Assistant.
Attempts/Completion Schemeter Publishavers Attention 1	641/402 62.7 9 61/42.4 61/37.9 97/840 14/7 67 25 34 8 2 3 4 177 103 161 81 75 108 Rt PAI F 0 666/66 2	594/369 62.1 20 67/50.3 67/41.6 101/932 42/21 38 10 27 1 OT TOTAL 3 557 0 331 GG S TP 9/35 0 153	Cole Mayo Patriots Opponents PUNTING NO Mesko 60 Patriots 61 Opponents 67 PUNT RETURNS Welker Edelman Patriots Opponents KICK RETURNS	2 1 1 20 9 9 YDS 2585 4 2585 4 17 42 23 NO	27 0 371 112 AVG N 43.1 3 12.4 37 50.3 41 FC 7 1 8 19	13.5 0.0 0.0 18.6 12.4 ET TB 7.9 6 7.9 6 1.6 4 YDS A 243 263 1 506 1 154	27 0 0 87t 63 IN20 L 28 6 28 6 23 6 1VG 9.7 15.5 2.0 6.7 2	0 0 0 2 0 6 BLK 62 1 22 1 66 0 31 0 68t 1 58t 1 25 0	LCB Devin McCourty (8), Aqib Talib (5), Alfonzo Dennard (4); SCB Kyle Arrington (12), Alfonzo Dennard (4); SCB Gregory (12), Devin McCourty (8), Patrick Chung (8), Tavon Wilson (4); 5th DB Marquice Cole (1). 2012: Coaching Staff: Josh Boyer, Cornerbacks; Moses Cabrera, Assistant Strength and Conditioning; Ivan Fears, Running Backs; Brian Flores, Safeties; George Godsey, Tight Ends; Patrick Graham, Defensive Line; Pepper Johnson, Linebackers; Joe Judge, Special Teams Assistant; Josh McDaniels, Offensive Coordinator/Quarterbacks; Harold Nash, Head Strength and Conditioning; Scott O'Brien, Special Teams; Chad O'Shea, Wide Receivers; Matt Patricia, Defensive Coordinator; Dante Scarmecchia, Assistant Head Coach/Offensive Line; Steve Belichick, Coaching Assistant. Pro Bowl (7): OB Tom Brady (8), TE Rob Gronkowski (2),
Attempts/Completions Completion Pct. Had Intercepted PUNTS/AVERAGE MET PUNTING AVIG. PENALTIES/YARDS TOUCHDOWNS Rushing Passing Returns 113 Opponents 170 Par Partiots 170 Par Partiots 170 Par Partiots 170 Par Partiots 170 Par Par Partiots 170 Par Par Partiots 170 Par Par Par Partiots 170 Par Par Par Par Par Par Par Par Par Par	641/402 62.7 961/42.4 97/840 14/7 67 67 25 34 4 177 103 161 81 75 108 Rt PAT F 0 66/66 22 0 0 0/0	594/369 621 20 67/50.3 67/41.6 101/932 42/21 38 10 27 1 07 TOTAL 3 557 07 9/35 0 153 0/0 0 72 0/0 0 0 72	Cole Mayo Patriots Opponents PUNTING NO Mesko 60 Patriots 67 PUNT RETURNS Welker Edelman Patriots Opponents KICK RETURNS MCCourty	2 1 20 9 705 2585 2585 433372 5 17 42 23	27 0 371 112 AVG N 43.1 3 12.4 37 50.3 41 FC 7 1 8 19 YDS 654	13.5 0.0 0.0 18.6 12.4 FF TB 7.9 6 7.9 6 1.6 4 YDS A 243 263 1 506 1 154	27 0 0 87t 63 IN20 L 28 6 28 6 23 6 9.7 15.5 15.5 16.7 2.0 6.7 2.0 6.7 2.0 6.7	0 0 0 2 0 6 BLK 22 1 22 1 66 0 168 1 188 1 125 0	LCB Devin McCourty (8), Aqib Talib (5), Alfonzo Dennard (3); RCB Kyle Arrington (12), Alfonzo Dennard (4); S Steve Gregory (12), Devin McCourty (8), Patrick Chung (8), Tavon Wilson (4); 5th DB Marquice Cole (1). 2012: Coaching Staff: Josh Boyer, Cornerbacks; Moses Cabrera, Assistant Strength and Conditioning; Ivan Fears, Running Backs; Brian Flores, Safeties; George Godsey, Tight Ends: Patrick Graham, Defensive Line; Pepper Johnson, Linebackers; Joe Judge, Special Teams Assistant; Josh McDaniels, Offensive Coordinator/Quartebacks: Harold Nash, Head Strength and Conditioning; Scott O'Brien, Special Teams; Chad O'Shea, Wide Receivers; Matt Patricia, Defensive Coordinator; Dante Scarnecchia, Assistant Head Coach/Offensive Line; Steve Belichick, Coaching Assistant. Pro Bowl (7): OB Tom Brady (8), TE Rob Gronkowski (2), G Logan Mankins (5), LB Jerod Mayo (2), ST Matthew
Attempts/Completions Completion Pct. Had Intercepted PUNIS/AVERAGE. HAD Intercepted PUNIS/AVERAGE. HET PUNITING AVG. PENALTIES/YARDS FUNITIES/YARDS RUSHING Passing Returns SCORE BY PERIODS 1 Patriots 113 Opponents 17 SCORING 17 SCO	641/402 62.7 9 61/42.4 61/37.9 97/840 14/7 67,7 25 34 8 2 3 4 177 103 161 81 75 108 Rt PAT F 0 66/66 22 0 0 0/0 0 0 0/0 0 0/0 0 0/0	594/369 621 621 627 67/60.3 67/41.6 101/932 42/21 38 10 27 1 07 TOTAL 3 557 0 331 6 S TP 930/0 0 72 000 0 66 000 0 43	Cole Mayo Patriots Opponents PUNTING NO Mesko 60 Patriots 61 Opponents 67 PUNT RETURNS Welker Edelman Patriots Opponents KICK RETURNS McCourty Edelman	2 1 20 9 2585 2585 2585 4 25 17 42 23 80 27 3	27 0 0 371 112 AVG N 43.1 3 12.4 3 150.3 41 FC 7 1 8 19 YDS 654 38	13.5 0.0 0.0 18.6 12.4 EF TB 7.9 6 7.9 6 1.6 4 YVDS A 24.3 263 1 154 AVG 24.2 12.7	27 0 0 87t 63 IN20 L 28 6 23 6 9.7 15.5 5 10.4 32	0 0 0 0 2 0 0 0 0 0 0 0 0 0 0 0 0 0 0 0	LCB Devin McCourty (8), Aqib Talib (5), Alfonzo Dennard (4); SCB Kyle Arrington (12), Alfonzo Dennard (4); SCB Gregory (12), Devin McCourty (8), Patrick Chung (8), Tavon Wilson (4); 5th DB Marquice Cole (1). 2012: Coaching Staff: Josh Boyer, Cornerbacks; Moses Cabrera, Assistant Strength and Conditioning; Ivan Fears, Running Backs; Brian Flores, Safeties; George Godsey, Tight Ends; Patrick Graham, Defensive Line; Pepper Johnson, Linebackers; Joe Judge, Special Teams Assistant; Josh McDaniels, Offensive Coordinator/Quarterbacks; Harold Nash, Head Strength and Conditioning; Scott O'Brien, Special Teams; Chad O'Shea, Wide Receivers; Matt Patricia, Defensive Coordinator; Dante Scarmecchia, Assistant Head Coach/Offensive Line; Steve Belichick, Coaching Assistant. Pro Bowl (7): OB Tom Brady (8), TE Rob Gronkowski (2),
Attempts/Completions Completion Pct. Had Intercepted PUNTS/AVERAGE FUNTS	641/402 62.7 961/42.4 61/37.9 97/840 14/7 677 677 677 103 161 81 75 108 8t PAT F 0 66/66 2 0 0/00 0 0/00 0 0/00 0 0/00 0 0/00 0 0/00	594/369 621 20 67/50.3 67/41.6 101/932 42/21 21 07 TOTAL 3 557 0 331 66 S TP 9/355 0 153 0/0 0 72 0/0 0 0 66 0/0 0 42 0/0 0 0 30	Cole Mayo Patriots Opponents PUNTING NO Mesko 60 Patriots 61 Opponents 67 PUNT RETURNS Welker Edelman Patriots Opponents KICK RETURNS McCourty Edelman Welker	2 1 20 9 YDS 2585 2585 2585 4 25 17 42 23 NO 27 3 3	27 0 0 371 112 AVG N 43.1 3 12.4 3 150.3 41 FC 7 1 8 19 YDS 654 38 33	13.5 0.0 0.0 18.6 12.4 EFI TB FFI 79 6 1.6 4 YDS A 243 263 1154 AVG 24.2 12.7 11.0	27 0 0 87t 63 IN20 L 28 6 23 6 9.7 15.5 15.5 10.4t 32 17	0 0 0 2 0 6 BLK 22 1 22 1 66 0 16 TD 31 0 68t 1 58t 1 25 0	LCB Devin McCourty (8), Aqib Talib (5), Alfonzo Dennard (3); RCB Kyle Arrington (12), Alfonzo Dennard (4); S Steve Gregory (12), Devin McCourty (8), Patrick Chung (8), Tavon Wilson (4); 5th DB Marquice Cole (1). 2012: Coaching Staff: Josh Boyer, Cornerbacks; Moses Cabrera, Assistant Strength and Conditioning; Ivan Fears, Running Backs; Brian Flores, Safeties; George Godsey, Tight Ends: Patrick Graham, Defensive Line; Pepper Johnson, Linebackers; Joe Judge, Special Teams Assistant; Josh McDaniels, Offensive Coordinator/Quartebacks: Harold Nash, Head Strength and Conditioning; Scott O'Brien, Special Teams; Chad O'Shea, Wide Receivers; Matt Patricia, Defensive Coordinator; Dante Scarnecchia, Assistant Head Coach/Offensive Line; Steve Belichick, Coaching Assistant. Pro Bowl (7): OB Tom Brady (8), TE Rob Gronkowski (2), G Logan Mankins (5), LB Jerod Mayo (2), ST Matthew
Attempts/Completions Completion PCL. Hand Intercepted PUNIS/AVERAGE HAND INTERCEPTION AND AND AND AND AND AND AND AND AND AN	641/402 627 9 61/42.4 61/37.9 97/840 1447 767 255 34 8 2 3 4 177 103 161 81 75 108 Rt PAT F 0 66/66 22 0 00/0 0 00/0 0 00/0 0 00/0 2 00/0 2 00/0	594/369 62:1 20 67/50.3 67/41.6 101/932 42/21 1 38 10 27 1 00 T TOTAL 3 3 557 0 331 6 S TP 9/935 0 153 00 0 0 72 00 0 0 66 00 0 0 36 00 0 0 36 00 0 0 30	Cole Mayo Patriots Opponents PUNTING NO Mesko 60 Patriots 67 PUNT RETURNS Welker Edelman Patriots Opponents KICK RETURNS McCourty Edelman Welker Slater	2 1 20 9 9 YDS 2585 2585 433372 8 NO 25 17 42 23 NO 27 3 3 2	27 0 0 371 112 AVG N 43.1 3 12.4 37 50.3 41 FC 7 1 8 19 YDS 654 38 33 39	13.5 0.0 0.0 18.6 12.4 ET TB 7.9 6 7.9 6 7.9 6 4 7.9 6 4 7.9 6 4 7.9 6 4 7.9 6 4 7.9 6 4 7.9 7.9 6 7.9 7.9 7.9 7.9 7.9 7.9 7.9 7.9 7.9 7.9	27 0 0 87t 63 IN20 L 28 6 23 6 9.7 55.5 10.4t 32 17 20	0 0 0 0 0 2 0 0 0 0 0 0 0 0 0 0 0 0 0 0	LCB Devin McCourty (8), Aqib Talib (5), Alfonzo Dennard (3); RCB Kyle Arrington (12), Alfonzo Dennard (4); S Steve Gregory (12), Devin McCourty (8), Patrick Chung (8), Tavon Wilson (4); 5th DB Marquice Cole (1). 2012: Coaching Staff: Josh Boyer, Cornerbacks; Moses Cabrera, Assistant Strength and Conditioning; Ivan Fears, Running Backs; Brian Flores, Safeties; George Godsey, Tight Ends: Patrick Graham, Defensive Line; Pepper Johnson, Linebackers; Joe Judge, Special Teams Assistant; Josh McDaniels, Offensive Coordinator/Quartebacks: Harold Nash, Head Strength and Conditioning; Scott O'Brien, Special Teams; Chad O'Shea, Wide Receivers; Matt Patricia, Defensive Coordinator; Dante Scarnecchia, Assistant Head Coach/Offensive Line; Steve Belichick, Coaching Assistant. Pro Bowl (7): OB Tom Brady (8), TE Rob Gronkowski (2), G Logan Mankins (5), LB Jerod Mayo (2), ST Matthew
Attempts/Completions Completion Completion Completion Had Intercepted PUNTS/AVERAGE HAD INTERPORTING AVG. PENALTIES/YARDS FUNBLES/BALL LOST TOUCHDOWNS Rushing Passing Returns SCORE BY PERIODS 1 Patriots 113 Opponents 67 SCORING 70 0 0 Ridley 12 12 0 Gostkowski 10 0 0 0 Ridley 12 12 0 Gostkowski 11 0 11 Woodhead 7 4 3 Welker 6 0 6 Edelman 5 0 3 Hernandez 5 0 3 Hernandez 5 0 3 Hernandez 5 0 3 Hernandez 5 0 0 4	641/402 62.7 961/42.4 61/37.9 97/840 14/77 677 25 34 8 1777 103 161 81 75 108 0 0/0 0 0/0 0 0/0 0 0/0 0 0/0 2 0/0 2 0/0 1 0/0	594/369 62:1 20 67/50.3 67/41.6 101/932 42/21 38 10 277 1 1 07 TOTAL 3 557 0 3337 66 \$ TP 9/355 0 153 0/0 0 72 0/0 0 66 0/0 0 42 0/0 0 36 0/0 0 30 0/0 0 30 0/0 0 30	Cole Mayo Patriots Opponents PUNTING NO Mesko 60 Patriots 61 Opponents 67 PUNT RETURNS Welker Edelman Patriots Opponents KICK RETURNS McCourty Edelman Welker Slater Woodhead	2 1 20 9 YDS 2585 2585 2585 4 25 17 42 23 NO 27 3 3 3 2 2	27 0 0 371 112 AVG N 43.1 3 12.4 37 50.3 41 FC 7 1 8 19 YDS 654 38 33 39 43	13.5 0.0 0.0 18.6 12.4 ET TB ET TB ET TB 24.9 24.2 12.7 1506 154 AVG 24.2 12.7 11.0 19.5 21.5	27 0 0 87t 63 IN20 L 28 6 23 6 9.7 55.5 104t 32 17 20 23	0 0 0 2 0 0 0 6 BLK 12 1 1 6 0 0 0 1 1 0 0 0 0 0 0 0 0 0 0 0 0	LCB Devin McCourty (8), Aqib Talib (5), Alfonzo Dennard (3); RCB Kyle Arrington (12), Alfonzo Dennard (4); S Steve Gregory (12), Devin McCourty (8), Patrick Chung (8), Tavon Wilson (4); 5th DB Marquice Cole (1). 2012: Coaching Staff: Josh Boyer, Cornerbacks; Moses Cabrera, Assistant Strength and Conditioning; Ivan Fears, Running Backs; Brian Flores, Safeties; George Godsey, Tight Ends: Patrick Graham, Defensive Line; Pepper Johnson, Linebackers; Joe Judge, Special Teams Assistant; Josh McDaniels, Offensive Coordinator/Quartebacks: Harold Nash, Head Strength and Conditioning; Scott O'Brien, Special Teams; Chad O'Shea, Wide Receivers; Matt Patricia, Defensive Coordinator; Dante Scarnecchia, Assistant Head Coach/Offensive Line; Steve Belichick, Coaching Assistant. Pro Bowl (7): OB Tom Brady (8), TE Rob Gronkowski (2), G Logan Mankins (5), LB Jerod Mayo (2), ST Matthew
Attempts/Completion Schoppletion Pct. Completion Pct. Had Intercepted PUNIS/AVERAGE HAD Intercepted PUNIS/AVERAGE HET PUNITING AVG. PENALTIES/YARDS FUNITIES/YARDS Rushing Passing Returns SCORE BY PENODS 1 SCORE BY PENODS 1 SCORING TO Ru Pa Gostkowski 0 0 0 Gostkowski 0 0 0 Formal Patriots Opponents SCORING TO Ru Pa Gostkowski 113 Opponents G7 SCORING TO Ru Pa Gostkowski 12 12 0 Goronkowski 17 4 3 Welker 6 0 6 Edelman 5 0 3 Welker 5 0 3 Hermandez 5 0 3 Lloyd 5 0 3 Lloyd 5 4 4 4	641/402 627 61/42.4 61/37.9 97/840 14/7 67 25 34 8 2 2 3 4 177 103 161 81 75 108 Rt PAT F 0 66/66 2 0 000 0	594/369 62.1 20 67/50.3 67/41.6 101/932 42/21 1 07 TOTAL 3 8 10 07 TOTAL 3 3 557 0 331 6 5 TP 90/0 0 152 0/0 0 0 152 0/0 0 0 0 0 0 0 0 0 0 0 0 0 0 0 0 0 0 0	Cole Mayo Patriots Opponents PUNTING NO Mesko 60 Patriots 67 PUNT RETURNS Welker Edelman Patriots Opponents KICK RETURNS McCourty Edelman Welker Slater Woodhead Gronkowski	2 1 20 9 9 YDS 2585 2585 43372 5 17 42 23 NO 27 3 3 3 2 2 2 1	27 0 0 371 112 AVG N 43.1 3 12.4 33 12.4 33 12.5 65.3 41 FC 7 1 8 19 YDS 654 38 33 39 43 0	13.5 0.0 0.0 18.6 12.4 ET TB 7.9 6 7.9 6 10.6 4 10.6 4 10.6 4 10.6 4 10.6 4 10.6 4 10.6 4 10.6 4 10.6 4 10.6 4 10.6 4 10.6 4 10.6 4 10.6 4 10.6 1 10.6	27 0 0 87t 63 IN20 L 28 6 23 6 23 6 104t 32 17 20 23 0	0 0 0 2 0 0 2 0 0 0 0 0 0 0 0 0 0 0 0 0	LCB Devin McCourty (8), Aqib Talib (5), Alfonzo Dennard (3); RCB Kyle Arrington (12), Alfonzo Dennard (4); S Steve Gregory (12), Devin McCourty (8), Patrick Chung (8), Tavon Wilson (4); 5th DB Marquice Cole (1). 2012: Coaching Staff: Josh Boyer, Cornerbacks; Moses Cabrera, Assistant Strength and Conditioning; Ivan Fears, Running Backs; Brian Flores, Safeties; George Godsey, Tight Ends: Patrick Graham, Defensive Line; Pepper Johnson, Linebackers; Joe Judge, Special Teams Assistant; Josh McDaniels, Offensive Coordinator/Quartebacks: Harold Nash, Head Strength and Conditioning; Scott O'Brien, Special Teams; Chad O'Shea, Wide Receivers; Matt Patricia, Defensive Coordinator; Dante Scarnecchia, Assistant Head Coach/Offensive Line; Steve Belichick, Coaching Assistant. Pro Bowl (7): OB Tom Brady (8), TE Rob Gronkowski (2), G Logan Mankins (5), LB Jerod Mayo (2), ST Matthew
Attempts/Completions Completion Completion Completion Had Intercepted PUNTS/AVERAGE HAD INTERPUNTING AVG. PENALTIES/YARDS FUNBLES/BALL LOST TOUCHDOWNS Rushing Passing Returns SCORE BY PERIODS 1 Patriots 67 SCORIMS 1D Ru Pa Gostkowski 0 0 0 0 Ridley 12 12 0 Gronkowski 11 0 11 Woodhead 7 4 3 Kelker 6 0 6 Edelman 5 0 3 Hernandez 5 0 3 Lioyd 5 0 4 Brady 4 4 0 Vereen 4 3 1	641/402 62.7 9 61/42.4 61/37.9 97/840 14/77 677 25 34 8 8 1 75 108 81 75 108 Rt PAT F 0 66/66 22 0 0/00 0 0/0 0 0/0 0 0/0 2 0/0 2 0/0 2 0/0 2 0/0 2 0/0 0 0/	594/369 62:1 20 67/50.3 67/41.6 101/932 42/21 38 10 27 1 OT TOTAL 3 557 0 331 66 S TP 9/35 0 153 0/0 0 72 0/0 0 36 0/0 0 30 0/0 0 30 0/0 0 30 0/0 0 30 0/0 0 30 0/0 0 24 0/0 0 24	Cole Mayo Patriots Opponents PUNTING NO Mesko 60 Patriots 67 PUNT RETURNS Welker Edelman Patriots Opponents KICK RETURNS MCCourty Edelman Welker Slater Woodhead Gronkowski Patriots	2 1 20 9 9 YDS 2585 2585 4 3372 5 17 42 23 NO 27 3 3 2 2 1 1 3 2 1 1 3 2 1 1 3 2 1 1 3 2 1 3 2 1 3 2 1 3 2 1 3 2 1 3 2 1 3 2 2 1 3 2 2 2 1 3 2 2 2 2	27 0 371 112 AVG N N 431 3 3 12.4 3 3 10.3 41 1 8 19 YDS 654 38 33 39 43 0 807	13.5 0.0 0.0 18.6 12.4 ET TB 7.9 6 1.6 4 1.6 4 1.6 4 1.7 15 1.6 4 1.6 4 1.7 15 1	27 0 0 87t 63 IN20 L 28 6 23 6 9.7 15.5 1 104t 32 17 20 23 0	0 0 0 0 2 0 0 0 0 0 0 0 0 0 0 0 0 0 0 0	LCB Devin McCourty (8), Aqib Talib (5), Alfonzo Dennard (3); RCB Kyle Arrington (12), Alfonzo Dennard (4); S Steve Gregory (12), Devin McCourty (8), Patrick Chung (8), Tavon Wilson (4); 5th DB Marquice Cole (1). 2012: Coaching Staff: Josh Boyer, Cornerbacks; Moses Cabrera, Assistant Strength and Conditioning; Ivan Fears, Running Backs; Brian Flores, Safeties; George Godsey, Tight Ends: Patrick Graham, Defensive Line; Pepper Johnson, Linebackers; Joe Judge, Special Teams Assistant; Josh McDaniels, Offensive Coordinator/Quartebacks: Harold Nash, Head Strength and Conditioning; Scott O'Brien, Special Teams; Chad O'Shea, Wide Receivers; Matt Patricia, Defensive Coordinator; Dante Scarnecchia, Assistant Head Coach/Offensive Line; Steve Belichick, Coaching Assistant. Pro Bowl (7): OB Tom Brady (8), TE Rob Gronkowski (2), G Logan Mankins (5), LB Jerod Mayo (2), ST Matthew
Attempts/Completions Completion Pct. Hand Intercepted PUNITS/AVERASE HAND INTERCEPTION AND STREET PUNITING AVIG. PENALTIES/YARDS FUNITES/YARDS RUSHING Passing Returns **SCORE BY PENIODS 1 **TOUCHOOWNS** Rushing Passing Returns **SCORE BY PENIODS 1 **TOUCHOOWNS** **RUSHING AND FOR UP Particuts **GORE BY PENIODS 1 **TOUCHOOWNS** **RUSHING AND FOR UP Particuts **GORE BY PENIODS 1 **TOUCHOOWNS** **TOUCHOOWNS	641/402 627 61/42.4 6137.9 97/840 14/7 14/7 67 25 34 8 2 2 3 4 177 103 161 81 75 108 8t PAT F 0 66/66 2: 0 000 0 0	594/369 62.1.1 20 67/50.3 67/41.6 101/932 42/27 1 07 TOTAL 07 TOTAL 07 TOTAL 07 TOTAL 07 TOTAL 07 TOTAL 07 TOTAL 07 TOTAL 07 TOTAL 07 TOTAL 07 TOTAL 07 TOTAL 08 TP 09 00 331 07 0 172 07 0 0 642 07 0 0 360 07 0 360 07 0 360 07 0 370 07 0 320 0	Cole Mayo Patriots Opponents PUNTING NO Mesko 60 Patriots 67 PUNT RETURNS Welker Edelman Patriots Opponents KICK RETURNS McCourty Edelman Welker Slater Woodhead Gronkowski	2 1 20 9 9 YDS 2585 2585 43372 5 17 42 23 NO 27 3 3 3 2 2 2 1	27 0 0 371 112 AVG N 43.1 3 12.4 33 12.4 33 12.5 65.3 41 FC 7 1 8 19 YDS 654 38 33 39 43 0	13.5 0.0 0.0 18.6 12.4 ET TB 7.9 6 7.9 6 10.6 4 10.6 4 10.6 4 10.6 4 10.6 4 10.6 4 10.6 4 10.6 4 10.6 4 10.6 4 10.6 4 10.6 4 10.6 4 10.6 4 10.6 1 10.6	27 0 0 87t 63 IN20 L 28 6 23 6 23 6 104t 32 17 20 23 0	0 0 0 2 0 0 2 0 0 0 0 0 0 0 0 0 0 0 0 0	LCB Devin McCourty (8), Aqib Talib (5), Alfonzo Dennard (3); RCB Kyle Arrington (12), Alfonzo Dennard (4); S Steve Gregory (12), Devin McCourty (8), Patrick Chung (8), Tavon Wilson (4); 5th DB Marquice Cole (1). 2012: Coaching Staff: Josh Boyer, Cornerbacks; Moses Cabrera, Assistant Strength and Conditioning; Ivan Fears, Running Backs; Brian Flores, Safeties; George Godsey, Tight Ends: Patrick Graham, Defensive Line; Pepper Johnson, Linebackers; Joe Judge, Special Teams Assistant; Josh McDaniels, Offensive Coordinator/Quartebacks: Harold Nash, Head Strength and Conditioning; Scott O'Brien, Special Teams; Chad O'Shea, Wide Receivers; Matt Patricia, Defensive Coordinator; Dante Scarnecchia, Assistant Head Coach/Offensive Line; Steve Belichick, Coaching Assistant. Pro Bowl (7): OB Tom Brady (8), TE Rob Gronkowski (2), G Logan Mankins (5), LB Jerod Mayo (2), ST Matthew
Attempts/Completions Completion Pct. Hand Intercepted PUNITS/AVERASE HAND INTERCEPTION AND STREET PUNITING AVIG. PENALTIES/YARDS FUNITES/YARDS RUSHING Passing Returns **SCORE BY PENIODS 1 **TOUCHOOWNS** Rushing Passing Returns **SCORE BY PENIODS 1 **TOUCHOOWNS** **RUSHING AND FOR UP Particuts **GORE BY PENIODS 1 **TOUCHOOWNS** **RUSHING AND FOR UP Particuts **GORE BY PENIODS 1 **TOUCHOOWNS** **TOUCHOOWNS	641/402 627 61/42.4 6137.9 97/840 14/7 14/7 67 25 34 8 2 2 3 4 177 103 161 81 75 108 8t PAT F 0 66/66 2: 0 000 0 0	594/369 62:1 20 67/50.3 67/41.6 101/932 42/21 38 10 27 1 OT TOTAL 3 557 0 331 66 S TP 9/35 0 153 0/0 0 72 0/0 0 36 0/0 0 30 0/0 0 30 0/0 0 30 0/0 0 30 0/0 0 30 0/0 0 24 0/0 0 24	Cole Mayo Patriots Opponents PUNTING NO Mesko 60 Patriots 67 PUNT RETURNS Welker Edelman Patriots Opponents KICK RETURNS MCCourty Edelman Welker Slater Woodhead Gronkowski Patriots	2 1 20 9 9 YDS 2585 2585 4 3372 5 17 42 23 NO 27 3 3 2 2 1 1 3 2 1 1 3 2 1 1 3 2 1 1 3 2 1 3 2 1 3 2 1 3 2 1 3 2 1 3 2 1 3 2 2 1 3 2 2 2 1 3 2 2 2 2	27 0 371 112 AVG N N 431 3 3 12.4 3 3 10.3 41 1 8 19 YDS 654 38 33 39 43 0 807	13.5 0.0 0.0 18.6 12.4 ET TB 7.9 6 1.6 4 1.6 4 1.6 4 1.7 15 1.6 4 1.6 4 1.7 15 1	27 0 0 87t 63 IN20 L 28 6 23 6 9.7 15.5 1 104t 32 17 20 23 0	0 0 0 0 2 0 0 0 0 0 0 0 0 0 0 0 0 0 0 0	LCB Devin McCourty (8), Aqib Talib (5), Alfonzo Dennard (3); RCB Kyle Arrington (12), Alfonzo Dennard (4); S Steve Gregory (12), Devin McCourty (8), Patrick Chung (8), Tavon Wilson (4); 5th DB Marquice Cole (1). 2012: Coaching Staff: Josh Boyer, Cornerbacks; Moses Cabrera, Assistant Strength and Conditioning; Ivan Fears, Running Backs; Brian Flores, Safeties; George Godsey, Tight Ends: Patrick Graham, Defensive Line; Pepper Johnson, Linebackers; Joe Judge, Special Teams Assistant; Josh McDaniels, Offensive Coordinator/Quartebacks: Harold Nash, Head Strength and Conditioning; Scott O'Brien, Special Teams; Chad O'Shea, Wide Receivers; Matt Patricia, Defensive Coordinator; Dante Scarnecchia, Assistant Head Coach/Offensive Line; Steve Belichick, Coaching Assistant. Pro Bowl (7): OB Tom Brady (8), TE Rob Gronkowski (2), G Logan Mankins (5), LB Jerod Mayo (2), ST Matthew
Attempts/Completion Scompletion Ptc. Had Intercepted PUNTS/AVERAGE FUNTIS/AVERAGE FUNTIS/AVERAGE FUNTIS/AVERAGE FUNTIS/AVERAGE FUNTIS/AVERAGE FUNTIS/AVERAGE FUNTIS/AVERAGE RETPINIBLES/FAUL LOST TOUCHDOWNS Rushing Passing Returns SCORE BY PERIODS 1 113 Opponents 113 O	641/402 627 97 61/42.4 61/37.9 97/840 14/7 67, 25 34 8 2 3 4 177 103 161 81 75 108 Rt PAT F 0 66/66 2 2 00 0 00 0 00 0 00 0 00 0 00 0 00	594/369 621.1 20 67/50.3 67/41.6 1011/932 42/21 1 07 1707AL 3	Cole Mayo Patriots Opponents PUNTING NO Mesko 60 Patriots 67 PUNT RETURNS Welker Edelman Patriots Opponents KICK RETURNS MCCourty Edelman Welker Slater Woodhead Gronkowski Patriots	2 1 20 9 9 YDS 2585 2585 4 3372 5 17 42 23 NO 27 3 3 2 2 1 1 3 2 1 1 3 2 1 1 3 2 1 1 3 2 1 3 2 1 3 2 1 3 2 1 3 2 1 3 2 1 3 2 2 1 3 2 2 2 1 3 2 2 2 2	27 0 371 112 AVG N N 431 3 3 12.4 37 10.3 41 1 8 19 YDS 654 38 33 39 43 0 807	13.5 0.0 0.0 18.6 12.4 ET TB 7.9 6 1.6 4 1.6 4 1.6 4 1.7 15 1.6 4 1.6 4 1.7 15 1	27 0 0 87t 63 IN20 L 28 6 23 6 9.7 15.5 1 104t 32 17 20 23 0	0 0 0 0 2 0 0 0 0 0 0 0 0 0 0 0 0 0 0 0	LCB Devin McCourty (8), Aqib Talib (5), Alfonzo Dennard (3); RCB Kyle Arrington (12), Alfonzo Dennard (4); S Steve Gregory (12), Devin McCourty (8), Patrick Chung (8), Tavon Wilson (4); 5th DB Marquice Cole (1). 2012: Coaching Staff: Josh Boyer, Cornerbacks; Moses Cabrera, Assistant Strength and Conditioning; Ivan Fears, Running Backs; Brian Flores, Safeties; George Godsey, Tight Ends: Patrick Graham, Defensive Line; Pepper Johnson, Linebackers; Joe Judge, Special Teams Assistant; Josh McDaniels, Offensive Coordinator/Quartebacks: Harold Nash, Head Strength and Conditioning; Scott O'Brien, Special Teams; Chad O'Shea, Wide Receivers; Matt Patricia, Defensive Coordinator; Dante Scarnecchia, Assistant Head Coach/Offensive Line; Steve Belichick, Coaching Assistant. Pro Bowl (7): OB Tom Brady (8), TE Rob Gronkowski (2), G Logan Mankins (5), LB Jerod Mayo (2), ST Matthew
Attempts/Completions Completion Completion Completion Had Intercepted PUNTS/AVERAGE FUNTS/AVERAGE FUNTS FUNTS AUG FEATURE FUNTS FUNT	641/402 62.7 9 61/42.4 61/37.9 97/840 14/77 67 25 34 41 777 1003 161 81 75 108 81 75 108 81 75 108 81 75 108 90 000 0 000 0 000 2 000 2 000 2 000 2 000 2 000 2 000 2 000 2 000 2 000 1 000 0 000 0 000 0 000 0 000 0 000 0 000 1 00	594/369 62:1 20 67/50.3 67/41.6 101/932 42/21 38 10 27 1 OT TOTAL 3 557 0 331 66 S TP 9/35 0 153 0/0 0 72 0/0 0 0 16 0/0 0 0 30 0/0 0 0 6 0/0 0 6 0/0 0 6 0/0 0 6 0/0 0 6	Cole Mayo Patriots Opponents PUNTING NO Mesko 60 Patriots 67 PUNT RETURNS Welker Edelman Patriots Opponents KICK RETURNS MCCourty Edelman Welker Slater Woodhead Gronkowski Patriots	2 1 20 9 9 YDS 2585 2585 4 3372 5 17 42 23 NO 27 3 3 2 2 1 1 3 2 1 1 3 2 1 1 3 2 1 1 3 2 1 3 2 1 3 2 1 3 2 1 3 2 1 3 2 1 3 2 2 1 3 2 2 2 1 3 2 2 2 2	27 0 371 112 AVG N N 431 3 3 12.4 37 10.3 41 1 8 19 YDS 654 38 33 39 43 0 807	13.5 0.0 0.0 18.6 12.4 ET TB 7.9 6 1.6 4 1.6 4 1.6 4 1.7 15 1.6 4 1.6 4 1.7 15 1	27 0 0 87t 63 IN20 L 28 6 23 6 9.7 15.5 1 104t 32 17 20 23 0	0 0 0 0 2 0 0 0 0 0 0 0 0 0 0 0 0 0 0 0	LCB Devin McCourty (8), Aqib Talib (5), Alfonzo Dennard (3); RCB Kyle Arrington (12), Alfonzo Dennard (4); S Steve Gregory (12), Devin McCourty (8), Patrick Chung (8), Tavon Wilson (4); 5th DB Marquice Cole (1). 2012: Coaching Staff: Josh Boyer, Cornerbacks; Moses Cabrera, Assistant Strength and Conditioning; Ivan Fears, Running Backs; Brian Flores, Safeties; George Godsey, Tight Ends: Patrick Graham, Defensive Line; Pepper Johnson, Linebackers; Joe Judge, Special Teams Assistant; Josh McDaniels, Offensive Coordinator/Quartebacks: Harold Nash, Head Strength and Conditioning; Scott O'Brien, Special Teams; Chad O'Shea, Wide Receivers; Matt Patricia, Defensive Coordinator; Dante Scarnecchia, Assistant Head Coach/Offensive Line; Steve Belichick, Coaching Assistant. Pro Bowl (7): OB Tom Brady (8), TE Rob Gronkowski (2), G Logan Mankins (5), LB Jerod Mayo (2), ST Matthew
Attempts/Completion PCC. Completion PCC. Had Intercepted PUNTS/AVERASE HAD Intercepted PUNTS/AVERASE HET PUNTING AVG. PENALTIES // NRDS Rushing Passing Returns SCORE BY PENIODS 1 SCORE BY PENIODS 1 SCORE MY PATIONS GOSTROWSKI 0 0 0 0 FOR CONTROL 113 Opponents 67 SCORING 7D Ru Pace 113 Opponents 70 70 4 3 Welker 7 4 3 Welker 8 0 0 0 0 For Control 1 0 0 0 Welcourt 9 1 0 0 Dennard 1 0 0 Dennard 1 0 0 Dennard 1 0 0 Hightower 1 0 0 0 Hightower 1 0 0 0 Hightower 1 0 0 0 Hightower 1 0 0 0 MCCourty 1 0 0 0 MCCourty 1 0 0 0 MCCourty 1 0 0 0 MCCourty 1 0 0 0 MCCourty 1 0 0 0 MCCourty 1 0 0 0 MCCourty 1 0 0 0 MCCourty 1 0 0 0 MCCourty 1 0 0 0 MCCourty 1 0 0 0 MCCourty 1 0 0 0 MCCourty 1 0 0 0 MCCourty 1 0 0 0 MCCourty 1 0 0 0 MCCOURTY 1 0 0 0 MCCOURTY 1 0 0 0	641/402 627 61/42.4 61/37.9 97/840 14/7 67 25 34 8 2 2 3 4 177 103 161 81 75 108 Rt PAT F 0 66/66 2 0 0/0 0 0 0/0 0 0 0 0	594/369 621.1 20 67/50.3 67/50.3 67/41.6 1011/932 42/2/1 1 07 TOTAL 07 TOTAL 00 1 53 00 0 152 00 0 0 152 00 0 0 36 00 0 0 36 00 0 0 30 00 0 0 30 00 0 0 30 00 0 0 24 00 0 0 24 00 0 0 66 00 0 0 66 00 0 0 66 00 0 0 66 00 0 0 66	Cole Mayo Patriots Opponents PUNTING NO Mesko 60 Patriots 67 PUNT RETURNS Welker Edelman Patriots Opponents KICK RETURNS MCCourty Edelman Welker Slater Woodhead Gronkowski Patriots	2 1 20 9 9 YDS 2585 2585 4 3372 5 17 42 23 NO 27 3 3 2 2 1 1 3 2 1 1 3 2 1 1 3 2 1 1 3 2 1 3 2 1 3 2 1 3 2 1 3 2 1 3 2 1 3 2 2 1 3 2 2 2 1 3 2 2 2 2	27 0 371 112 AVG N N 431 3 3 12.4 37 10.3 41 1 8 19 YDS 654 38 33 39 43 0 807	13.5 0.0 0.0 18.6 12.4 ET TB 7.9 6 1.6 4 1.6 4 1.6 4 1.7 15 1.6 4 1.6 4 1.7 15 1	27 0 0 87t 63 IN20 L 28 6 23 6 9.7 15.5 1 104t 32 17 20 23 0	0 0 0 0 2 0 0 0 0 0 0 0 0 0 0 0 0 0 0 0	LCB Devin McCourty (8), Aqib Talib (5), Alfonzo Dennard (3); RCB Kyle Arrington (12), Alfonzo Dennard (4); S Steve Gregory (12), Devin McCourty (8), Patrick Chung (8), Tavon Wilson (4); 5th DB Marquice Cole (1). 2012: Coaching Staff: Josh Boyer, Cornerbacks; Moses Cabrera, Assistant Strength and Conditioning; Ivan Fears, Running Backs; Brian Flores, Safeties; George Godsey, Tight Ends: Patrick Graham, Defensive Line; Pepper Johnson, Linebackers; Joe Judge, Special Teams Assistant; Josh McDaniels, Offensive Coordinator/Quartebacks: Harold Nash, Head Strength and Conditioning; Scott O'Brien, Special Teams; Chad O'Shea, Wide Receivers; Matt Patricia, Defensive Coordinator; Dante Scarnecchia, Assistant Head Coach/Offensive Line; Steve Belichick, Coaching Assistant. Pro Bowl (7): OB Tom Brady (8), TE Rob Gronkowski (2), G Logan Mankins (5), LB Jerod Mayo (2), ST Matthew
Attempts/Completions Completion Completion Path Mark Completion Plum Stallward From Stallward Fr	641/402 62.7 9 61/42.4 61/37.9 97/840 14/7 25 34 8 2 3 4 177 103 161 81 75 108 Rt PAT F 0 66/66 2! 0 0/0 0 0/0 0 0/0 0 0/0 0 0/0 0 0/0 0 0/0 0 0/0 0 0/0 0 0/0 1 0/0 0 0/0 1 0	594/369 62:1 20 67/50.3 67/41.6 101932 42/21 1 07 TOTAL 3	Cole Mayo Patriots Opponents PUNTING NO Mesko 60 Patriots 67 PUNT RETURNS Welker Edelman Patriots Opponents KICK RETURNS MCCourty Edelman Welker Slater Woodhead Gronkowski Patriots	2 1 20 9 9 YDS 2585 2585 4 3372 5 17 42 23 NO 27 3 3 2 2 1 1 3 2 1 1 3 2 1 1 3 2 1 1 3 2 1 3 2 1 3 2 1 3 2 1 3 2 1 3 2 1 3 2 2 1 3 2 2 2 1 3 2 2 2 2	27 0 371 112 AVG N N 431 3 3 12.4 37 10.3 41 1 8 19 YDS 654 38 33 39 43 0 807	13.5 0.0 0.0 18.6 12.4 ET TB 7.9 6 1.6 4 1.6 4 1.6 4 1.7 15 1.6 4 1.6 4 1.7 15 1	27 0 0 87t 63 IN20 L 28 6 23 6 9.7 15.5 1 104t 32 17 20 23 0	0 0 0 0 2 0 0 0 0 0 0 0 0 0 0 0 0 0 0 0	LCB Devin McCourty (8), Aqib Talib (5), Alfonzo Dennard (3); RCB Kyle Arrington (12), Alfonzo Dennard (4); S Steve Gregory (12), Devin McCourty (8), Patrick Chung (8), Tavon Wilson (4); 5th DB Marquice Cole (1). 2012: Coaching Staff: Josh Boyer, Cornerbacks; Moses Cabrera, Assistant Strength and Conditioning; Ivan Fears, Running Backs; Brian Flores, Safeties; George Godsey, Tight Ends: Patrick Graham, Defensive Line; Pepper Johnson, Linebackers; Joe Judge, Special Teams Assistant; Josh McDaniels, Offensive Coordinator/Quartebacks: Harold Nash, Head Strength and Conditioning; Scott O'Brien, Special Teams; Chad O'Shea, Wide Receivers; Matt Patricia, Defensive Coordinator; Dante Scarnecchia, Assistant Head Coach/Offensive Line; Steve Belichick, Coaching Assistant. Pro Bowl (7): OB Tom Brady (8), TE Rob Gronkowski (2), G Logan Mankins (5), LB Jerod Mayo (2), ST Matthew
Attempts Completion	641/402 627 61142.4 61373-9 97/840 14/7 67 25 34 8 8 22 3 4 1777 103 161 81 75 108 8t PAT F 0 66/66 2: 0 0/0	594/369 62:1.1 20 67/50.3 67/41.6 101/932 42/21 38 38 3 557 0 331 6 \$ \$ \$ \$ \$ \$ \$ \$ \$ \$ \$ \$ \$ \$ \$ \$ \$ \$ \$	Cole Mayo Patriots Opponents PUNTING NO Mesko 60 Patriots 67 PUNT RETURNS Welker Edelman Patriots Opponents KICK RETURNS MCCourty Edelman Welker Slater Woodhead Gronkowski Patriots	2 1 20 9 9 YDS 2585 2585 4 3372 5 17 42 23 NO 27 3 3 2 2 1 1 3 2 1 1 3 2 1 1 3 2 1 1 3 2 1 3 2 1 3 2 1 3 2 1 3 2 1 3 2 1 3 2 2 1 3 2 2 2 1 3 2 2 2 2	27 0 371 112 AVG N N 431 3 3 12.4 37 10.3 41 1 8 19 YDS 654 38 33 39 43 0 807	13.5 0.0 0.0 18.6 12.4 ET TB 7.9 6 1.6 4 1.6 4 1.6 4 1.7 15 1.6 4 1.6 4 1.7 15 1	27 0 0 87t 63 IN20 L 28 6 23 6 9.7 15.5 1 104t 32 17 20 23 0	0 0 0 0 2 0 0 0 0 0 0 0 0 0 0 0 0 0 0 0	LCB Devin McCourty (8), Aqib Talib (5), Alfonzo Dennard (3); RCB Kyle Arrington (12), Alfonzo Dennard (4); S Steve Gregory (12), Devin McCourty (8), Patrick Chung (8), Tavon Wilson (4); 5th DB Marquice Cole (1). 2012: Coaching Staff: Josh Boyer, Cornerbacks; Moses Cabrera, Assistant Strength and Conditioning; Ivan Fears, Running Backs; Brian Flores, Safeties; George Godsey, Tight Ends: Patrick Graham, Defensive Line; Pepper Johnson, Linebackers; Joe Judge, Special Teams Assistant; Josh McDaniels, Offensive Coordinator/Quartebacks: Harold Nash, Head Strength and Conditioning; Scott O'Brien, Special Teams; Chad O'Shea, Wide Receivers; Matt Patricia, Defensive Coordinator; Dante Scarnecchia, Assistant Head Coach/Offensive Line; Steve Belichick, Coaching Assistant. Pro Bowl (7): OB Tom Brady (8), TE Rob Gronkowski (2), G Logan Mankins (5), LB Jerod Mayo (2), ST Matthew
Attempts/Completions Completio	641/402 627 67 67 67 67 67 67 76 77 67 77 67 75 53 8 8 2 3 4 177 103 161 81 75 108 Rt PAT F 0 66/66 22 00 0 0 0 0 0 0 0 0 0 0 0 0 0 0 0 0	594/369 621.1 20 67/50.3 67/41.6 1011/932 42/21 1 20 07 1707AL 3	Cole Mayo Patriots Opponents PUNTING NO Mesko 60 Patriots 67 PUNT RETURNS Welker Edelman Patriots Opponents KICK RETURNS MCCourty Edelman Welker Slater Woodhead Gronkowski Patriots	2 1 20 9 9 YDS 2585 2585 4 3372 5 17 42 23 NO 27 3 3 2 2 1 1 3 2 1 1 3 2 1 1 3 2 1 1 3 2 1 3 2 1 3 2 1 3 2 1 3 2 1 3 2 1 3 2 2 1 3 2 2 2 1 3 2 2 2 2	27 0 371 112 AVG N N 431 3 3 12.4 37 10.3 41 1 8 19 YDS 654 38 33 39 43 0 807	13.5 0.0 0.0 18.6 12.4 ET TB 7.9 6 1.6 4 1.6 4 1.6 4 1.7 15 1.6 4 1.6 4 1.7 15 1	27 0 0 87t 63 IN20 L 28 6 23 6 9.7 15.5 1 104t 32 17 20 23 0	0 0 0 0 2 0 0 0 0 0 0 0 0 0 0 0 0 0 0 0	LCB Devin McCourty (8), Aqib Talib (5), Alfonzo Dennard (3); RCB Kyle Arrington (12), Alfonzo Dennard (4); S Steve Gregory (12), Devin McCourty (8), Patrick Chung (8), Tavon Wilson (4); 5th DB Marquice Cole (1). 2012: Coaching Staff: Josh Boyer, Cornerbacks; Moses Cabrera, Assistant Strength and Conditioning; Ivan Fears, Running Backs; Brian Flores, Safeties; George Godsey, Tight Ends: Patrick Graham, Defensive Line; Pepper Johnson, Linebackers; Joe Judge, Special Teams Assistant; Josh McDaniels, Offensive Coordinator/Quartebacks: Harold Nash, Head Strength and Conditioning; Scott O'Brien, Special Teams; Chad O'Shea, Wide Receivers; Matt Patricia, Defensive Coordinator; Dante Scarnecchia, Assistant Head Coach/Offensive Line; Steve Belichick, Coaching Assistant. Pro Bowl (7): OB Tom Brady (8), TE Rob Gronkowski (2), G Logan Mankins (5), LB Jerod Mayo (2), ST Matthew
Attempts/Completion	641/402 62.7 62.7 61/42.4 61/37.9 97/840 14/7 25 34 8 8 2 3 4 177 103 161 81 75 108 Rt PAT F 0 66/66 22 0 00 0 000 0 000 0 000 0 000 0 000 0 000 1 000 0 000 1 000 1 000 1 000 1 000 1 000 1 000 8 66/66 22 1 000 1 000 1 000 1 000 1 000 1 000 1 1 000 8 66/66 23 1 1 000 0 1 1 000 0 1 1 000 0 1 1 000 0 1 1 000 0 1 1 000 0 1 1 000 0 1 1 000 0 1 1 000 0 0 000 0 0 000 0 0 000 0 0 000 0 0 000 0 0 000 0 0 00	594/369 62:1 20 67/50.3 67/41.6 101/932 42/21 38 10 7 1 07 TOTAL 3 35:1 66 5 7P 9/35 0 153 00 00 0 33 00 00 0 30 00 0 0 30 00 0 0 30 00 0 0 30 00 0 0 30 00 0 0 30 00 0 0 30 00 0 0 30 00 0 0 30 00 0 0 30 00 0 0 30 00 0 0 30 00 0 0 30 00 0 0 30 00 0 0 30 00 0 0 30 00 0 0 30 00 0 0 30 00 0 0 6 00 0 0 557 1/24 0 557 1/24 0 331	Cole Mayo Patriots Opponents PUNTING NO Mesko 60 Patriots 61 Opponents 67 PUNT RETURNS Welker Edelman Patriots Opponents KICK RETURNS MCCourty Edelman Welker Slater Woodhead Gronkowski Patriots Opponents	2 1 1 20 9 YDS 2585 2585 4 25 17 42 23 NO 27 3 3 3 2 2 1 1 3 8 6 0	27 0 0 371 112 AVG N 431 3 3 42.4 33 150.3 41 8 19 YDS 654 38 33 39 43 0 807 1229	13.5 0.0 0.0 18.6 12.4 ET TB 7.9 6 6 1.6 4 YDS A 263 263 154 154 AVG 24.2.7 11.0 19.5 21.5 0.0 21.2 20.5	27 0 0 87t 63 IN20 L 28 6 23 6 9.7 15.5 16.7 20 104t 62	0 0 0 0 2 0 0 6 BLK 1 1 66 0 0 1 1 0 0 0 0 0 0 1 0 0 0 0 0	LCB Devin McCourty (8), Aqib Talib (5), Alfonzo Dennard (3); RCB Kyle Arrington (12), Alfonzo Dennard (4); S Steve Gregory (12), Devin McCourty (8), Patrick Chung (8), Tavon Wilson (4); 5th DB Marquice Cole (1). 2012: Coaching Staff: Josh Boyer, Cornerbacks; Moses Cabrera, Assistant Strength and Conditioning; Ivan Fears, Running Backs; ; Brian Flores, Safeties; George Godsey, Tight Ends; Patrick Graham, Defensive Line; Pepper Johnson, Linebackers; Joe Judge, Special Teams Assistant; Josh McDaniels, Offensive Coordinator/Uuarterbacks; Harold Nash, Head Strength and Conditioning; Scott O'Brien, Special Teams (Chad O'Shea, Wide Receivers; Matt Patricia, Defensive Coordinator; Dante Scarnecchia, Assistant Head Coach/Offensive Line; Steve Belichick, Coaching Assistant. Pro Bowl (7): 0B Tom Brady (8), TE Rob Gronkowski (2), 6 Logan Mankins (5), LB Jerod Mayo (2), 5T Matthew Slater (2), WR Wes Welker (5), NT Vince Wilfork (5).
Attempts/Completion Science Attempts Att	641/402 627 61/42.4 6137.9 97/840 14/7 14/7 67 23 4 177 103 161 81 75 108 Rt PAT F 0 66/66 2: 0 0/0 0 0/0 0 0/0 0 0/0 0 0/0 0 0/0 1 0/0 2 0/0 0 0/0 1 0/0	594/369 621.1 20 67/50.3 67/41.6 101/932 42/27 1 07 TOTAL 07 TOTAL 07 150.0 07 33 557 0 331 6 \$ \$ TP \$ 9355 0 153.0 07 0 772 070 0 0 62 070 0 0 30 070 0 60 070 0	Cole Mayo Patriots Opponents PUNTING NO Mesko 60 Patriots 67 PUNT RETURNS Welker Edelman Patriots Opponents KICK RETURNS McCourty Edelman Welker Slater Woodhead Gronkowski Patriots Opponents	2 1 1 20 9 YDS 2585 2585 2585 4 25 17 42 23 NO 27 3 3 3 2 2 1 1 3 8 6 0	27 0 0 371 112 AVG N 43:1 3 50.3 41 19 YDS 654 38 33 39 43 007 1229	13.5 0.0 0.0 18.6 12.4 ET 18 7.9 6 6.6 4 YYDS A 243 263 154 1154 AVG 24.2 12.7 10.0 19.5 21.5 0.0 21.2 20.5	27 0 0 87t 63 IN20 L 28 6 23 6 9.7 9.7 9.7 9.7 10.4 32 10.4 32 23 0 10.4 4.6 23 6.2 23 6.7 20 10.7 20 20 20 20 20 20 20 20 20 20 20 20 20	0 0 0 0 2 0 0 6 BLK 12 1 1 6 0 0 1 1 0 0 0 0 0 1 1 0 0 0 0 0 1 1 0 0 0 0 0 0 1 1 0 0 0 0 0 0 0 1 1 0	LCB Devin McCourty (8), Aqib Talib (5), Alfonzo Dennard (3); RCB Kyle Arrington (12), Alfonzo Dennard (4); S Steve Gregory (12), Devin McCourty (8), Patrick Chung (8), Tavon Wilson (4); 5th DB Marquice Cole (1). 2012: Coaching Staff: Josh Boyer, Cornerbacks; Moses Cabrera, Assistant Strength and Conditioning; Ivan Fears, Running Backs; Brian Flores, Safeties; George Godsey, Tight Ends; Patrick Graham, Defensive Line; Pepper Johnson, Linebackers; Joe Judge, Special Teams Assistant; Josh McDaniels, Offensive Coordinator/Quarterbacks; Harold Nash, Head Strength and Conditioning; Scott O'Brien, Special Teams; Chad O'Shea, Wide Receivers; Matt Patricia, Defensive Coordinator; Dante Scarnecchia, Assistant Head Coach/Offensive Line; Steve Belichick, Coaching Assistant. Pro Bowl (7): OB Tom Brady (8), TE Rob Gronkowski (2), G Logan Mankins (5), LB Jerod Mayo (2), ST Matthew Slater (2), WR Wes Welker (5), NT Vince Wilfork (5).
Attempts/Completions Completion	641/402 62.7 62.7 62.7 63.7 61/42.4 61/37.9 97/840 14/7 67 67 67 68 8 2 3 4 177 103 161 81 75 108 Rt PAT F 0 656/66 2 0 0/0 0	594/369 621.1 20 67/50.3 67/50.3 67/41.6 1011/932 42/21 1 07 TOTAL 33 557 0 331 66 S TP 9/35 0 153 000 0 30 000	Cole Mayo Patriots Opponents PUNTING NO Mesko 60 Patriots 67 PUNT RETURNS Welker Edelman Patriots Opponents KICK RETURNS MCCourty Edelman Welker Slater Woodhead Gronkowski Patriots Opponents CMP% 63.0	2 1 1 20 9 9 YDS 2585 2585 42 23 NO 25 17 42 23 80 27 3 3 2 2 2 1 1 3 2 2 1 1 2 1 2 1 2 1 2 1	27 0 0 0 371 112 AVG N 43.1 3 50.3 41 FC 7 1 8 19 YDS 654 38 33 9 43 39 43 807 1229	13.5 0.0 0.0 18.6 12.4 FT 18 7.9 6 6 7.9 6 6 7.9 6 6 15.4 4 7.9 6 6 7.9 6 6 7.9 6 6 7.9 6 6 7.9 6 7.0	27 0 0 87t 63 IN20 L 28 6 28 6 23 6 9.7 15.5 10 10 10 10 4t 62	0 0 0 0 2 0 0 6 BLK 22 1 1 2 2 1 6 0 0 1 1 2 1 1 1 1 1 1 1 1 1 1 1 1 1 1 1	LCB Devin McCourty (8), Aqib Talib (5), Alfonzo Dennard (3); RCB Kyle Arrington (12), Alfonzo Dennard (3); Steve Gregory (12), Devin McCourty (8), Patrick Chung (8), Tavon Wilson (4); 5th DB Marquice Cole (1). 2012: Coaching Staff: Josh Boyer, Cornerbacks; Moses Cabrera, Assistant Strength and Conditioning; Ivan Fears, Running Backs; Brian Flores, Safeties; George Godsey, Tight Ends; Patrick Graham, Defensive Line; Pepper Johnson, Linebackers; Joe Judge, Special Teams Assistant; Josh McDaniels, Offensive Coordinator/Duarterbacks; Harold Nash, Head Strength and Conditioning; Scott O'Brien, Special Teams; Chad O'Shea, Wide Receivers; Matt Patricia, Defensive Coordinator/Duarterbacks; Cardinard Strength and Conditioning; Scott O'Brien, Special Teams; Chad O'Shea, Wide Receivers; Matt Patricia, Defensive Coordinator/Dante Scarnecchia, Assistant Head Coach/Offensive Line; Steve Belichick, Coaching Assistant. Pro Bowl (7): OB Tom Brady (8), TE Rob Gronkowski (2), G Logan Mankins (5), LB Jerod Mayo (2), ST Matthew Slater (2), WR Wes Welker (5), NT Vince Wilfork (5).
Attempts/Completions Completion C	641/402 627 61/42.4 61/37.9 97/840 14/77 67 67 67 34 8 2	594/369 62.1 20 67/50.3 67/41.6 101/932 42/27 1 07 TOTAL 07 TOTAL 07 TOTAL 07 TOTAL 08 TEST 0 331 6 S PP 9355 0 153 0/0 0 72 0/0 0 0 46 0/0 0 0 36 0/0 0 30 0/0	Cole Mayo Patriots Opponents PUNTING NO Mesko 60 Patriots 61 Opponents 67 PUNT RETURNS Welker Edelman Patriots Opponents KICK RETURNS McCourty Edelman Welker Slater Woodhead Gronkowski Patriots Opponents CMP% 63.0 25.0	2 1 1 20 9 9 705 2585 2585 42 23 80 27 3 3 2 2 2 2 3 8 60	27 0 0 371 112 4V6 N 43:1 3 7:1 122.4 3 7:1 122.4 3 7:1 12.4 3 7:1	13.5 0.0 0.0 18.6 12.4 FT 18 7.9 6 6 7.9 6 6 7.9 6 6 15.4 4 7.9 6 6 7.9 6 6 7.9 6 6 7.9 6 6 7.9 6 7.0	27 0 0 87t 63 IN20 L 28 6 23 6 IN20 L 28 6 23 6 IN20 L 28 6 6.7 2 L 6 104t 32 17 20 23 0 104t 62 5.3 0.0	0 0 0 0 2 0 0 6 BLK 12 2 1 6 0 0 0 1 1 0 0 0 0 0 0 1 0 0 0 0 0 1 0	LCB Devin McCourty (8), Aqib Talib (5), Alfonzo Dennard (3); RCB Kyle Arrington (12), Alfonzo Dennard (4); S Steve Gregory (12), Devin McCourty (8), Patrick Chung (8), Tavon Wilson (4); 5th DB Marquice Cole (1). 2012: Coaching Staff: Josh Boyer, Cornerbacks; Moses Cabrera, Assistant Strength and Conditioning; Ivan Fears, Running Backs; Brian Flores, Safeties; George Godsey, Tight Ends; Patrick Graham, Defensive Line; Pepper Johnson, Linebackers; Joe Judge, Special Teams Assistant; Josh McDaniels, Offensive Coordinator/Quarterbacks; Harold Nash, Head Strength and Conditioning; Scott O'Brien, Special Teams; Chad O'Shea, Wide Receivers; Matt Patricia, Defensive Coordinator; Dante Scarnecchia, Assistant Head Coach/Offensive Line; Steve Belichick, Coaching Assistant. Pro Bowl (7): OB Tom Brady (8), TE Rob Gronkowski (2), G Logan Mankins (5), LB Jerod Mayo (2), ST Matthew Slater (2), WR Wes Welker (5), NT Vince Wilfork (5).
Attempts/Completions Completion	641/402 62.7 62.7 62.7 63.7 61/42.4 61/37.9 97/840 14/7 67 67 67 68 8 2 3 4 177 103 161 81 75 108 Rt PAT F 0 656/66 2 0 0/0 0	594/369 621.1 20 67/50.3 67/50.3 67/41.6 1011/932 42/21 1 07 TOTAL 33 557 0 331 66 S TP 9/35 0 153 000 0 30 000	Cole Mayo Patriots Opponents PUNTING NO Mesko 60 Patriots 67 PUNT RETURNS Welker Edelman Patriots Opponents KICK RETURNS MCCourty Edelman Welker Slater Woodhead Gronkowski Patriots Opponents CMP% 63.0	2 1 1 20 9 9 YDS 2585 2585 42 23 NO 25 17 42 23 80 27 3 3 2 2 2 1 1 3 2 2 1 1 2 1 2 1 2 1 2 1	27 0 0 0 371 112 AVG N 43.1 3 50.3 41 FC 7 1 8 19 YDS 654 38 33 9 43 39 43 807 1229	13.5 0.0 0.0 18.6 12.4 FT 18 7.9 6 6 7.9 6 6 7.9 6 6 15.4 4 7.9 6 6 7.9 6 6 7.9 6 6 7.9 6 6 7.9 6 7.0	27 0 0 87t 63 IN20 L 28 6 28 6 23 6 9.7 15.5 10 10 10 10 4t 62	0 0 0 0 2 0 0 6 BLK 22 1 1 2 2 1 6 0 0 1 1 2 1 1 1 1 1 1 1 1 1 1 1 1 1 1 1	LCB Devin McCourty (8), Aqib Talib (5), Alfonzo Dennard (3); RCB Kyle Arrington (12), Alfonzo Dennard (3); Steve Gregory (12), Devin McCourty (8), Patrick Chung (8), Tavon Wilson (4); 5th DB Marquice Cole (1). 2012: Coaching Staff: Josh Boyer, Cornerbacks; Moses Cabrera, Assistant Strength and Conditioning; Ivan Fears, Running Backs; Brian Flores, Safeties; George Godsey, Tight Ends; Patrick Graham, Defensive Line; Pepper Johnson, Linebackers; Joe Judge, Special Teams Assistant; Josh McDaniels, Offensive Coordinator/Duarterbacks; Harold Nash, Head Strength and Conditioning; Scott O'Brien, Special Teams; Chad O'Shea, Wide Receivers; Matt Patricia, Defensive Coordinator/Duarterbacks; Cardinard Strength and Conditioning; Scott O'Brien, Special Teams; Chad O'Shea, Wide Receivers; Matt Patricia, Defensive Coordinator/Dante Scarnecchia, Assistant Head Coach/Offensive Line; Steve Belichick, Coaching Assistant. Pro Bowl (7): OB Tom Brady (8), TE Rob Gronkowski (2), G Logan Mankins (5), LB Jerod Mayo (2), ST Matthew Slater (2), WR Wes Welker (5), NT Vince Wilfork (5).

K • AFC EAST DIVISION CHAMPIONS • HOME STADIUM: GILLETTE STADIUM

	HEA	D CO	1CH	: BILL BEL	ICHICK •
Date	W/L			Opp.	Att.
9/08	W	23-21	at	Buffalo	69,519
9/12	W	13-10		New York Jets	
9/22	W	23-3		Tampa Bay	68,756
9/29	W	30-23	at	Atlanta	70,744
10/06	L	6-13	at	Cincinnati	64,259
10/13	W	30-27		New Orleans	68,756
10/20	L	27-30	at	New York Jets	
10/27	W	27-17 55-31		Miami	68,756
11/03	W			Pittsburgh BYE WEEK	68,756
11/18	L	20-24	at	Carolina	74,225
11/24	W	34-31		Denver OT	68,756
12/01	W	34-31	at	Houston	71,769
12/08	W	27-26		Cleveland	68,756
12/15	L	20-24	at	Miami	71,863
12/22 12/29	W	41-7 34-20	at	Baltimore Buffalo	71,433 68,756
AFC PL				Buttalo	08,/50
1/11	W	43-22		Indianapolis	68.756
1/19	Ë	16-26	at	Denver	77,110
TEAM S	TATIS	TICS		PATS	OPP
TOTAL I	FIRST	DOWNS		378	338
Rush				110	110
Pass				225	208
Pena					
				43	20
3rd	Down:	Made/At	t	83/221	98/232
3rd 3rd	Down: Down	Pct.		83/221 37.6	98/232 42.2
3rd 3rd 4th	Down: Down Down:	Pct. Made/Att		83/221 37.6 7/15	98/232 42.2 4/21
3rd 3rd 4th 4th	Down: Down Down: Down:	Pct. Made/Att Pct.		83/221 37.6 7/15 46.7	98/232 42.2 4/21 19.0
3rd 3rd 4th 1 4th 1	Down: Down Down: Down SSION	Pct. Made/Att Pct. AVG.		83/221 37.6 7/15 46.7 29:38	98/232 42.2 4/21 19.0 30:22
3rd 3rd 4th 4th POSSES TOTAL I	Down: Down: Down: Down SSION NET YA	Pct. Made/Att Pct. AVG. ARDS		83/221 37.6 7/15 46.7	98/232 42.2 4/21 19.0
3rd 3rd 4th l 4th l POSSE TOTAL I Avg.	Down: Down Down: Down SSION	Pct. Made/Att Pct. AVG. ARDS ame		83/221 37.6 7/15 46.7 29:38 6152	98/232 42.2 4/21 19.0 30:22 5969
3rd 3rd 4th l 4th l POSSES TOTAL I Avg. Tota Avq.	Down: Down: Down: Down: SSION NET YA Per Gi I Plays Per Pl	Pct. Made/Att Pct. AVG. ARDS ame		83/221 37.6 7/15 46.7 29:38 6152 384.5	98/232 42.2 4/21 19.0 30:22 5969 373.1
3rd 3rd 4th l 4th l POSSES TOTAL I Avg. Tota Avg. NET YA	Down: Down: Down: Down: Down: SSION NET YA Per GI Plays Per PI RDS R	Pct. Made/Att Pct. AVG. ARDS ame alay		83/221 37.6 7/15 46.7 29:38 6152 384.5 1138 5.4 2065	98/232 42.2 4/21 19.0 30:22 5969 373.1 1118 5.3 2145
3rd 3rd 4th 1 4th 1 POSSES TOTAL I Avg. Tota Avg. NET YA	Down: Down: Down: Down: Down: SSION NET Y! Per G: Per PI RDS R	Pct. Made/Att Pct. AVG. ARDS ame lay USHING ame		83/221 37.6 7/15 46.7 29.38 6152 384.5 1138 5.4 2065 129.1	98/232 42.2 4/21 19.0 30:22 5969 373.1 1118 5.3 2145 134.1
3rd 3rd 4th 4th 4th POSSES TOTAL I Avg. Tota Avg. NET YA Avg. Tota	Down: Down: Down: Down: SSION NET YA Per G I Plays Per Pl RDS R Per G I Rush	Pct. Made/Att Pct. AVG. ARDS ame alay USHING ame es		83/221 37.6 7/15 46.7 29:38 6152 384.5 1138 5.4 2065 129.1 470	98/232 42.2 4/21 19.0 30:22 5969 373.1 1118 5.3 2145 134.1 481
3rd 3rd 4th 4th 4th POSSES TOTAL I Avg. Tota Avg. NET YA Avg. Tota NET YA	Down: Down: Down: Down: SSION NET YA Per G I Plays Per Pl RDS R Per G I Rush	Pct. Made/Att Pct. AVG. ARDS ame lay IUSHING ame es ASSING		83/221 37.6 7/15 46.7 29:38 6152 384.5 1138 5.4 2065 129.1 470 4087	98/232 42.2 4/21 19.0 30:22 5969 373.1 1118 5.3 2145 134.1 481 3824
3rd 3rd 4th 4th POSSES TOTAL I Avg. Tota Avg. NET YA Avg. Avg	Down: Down: Down: Down: SSION NET YA Per GI I Plays Per GI RDS R Per GI RUSH Per GI	Pct. Made/Att Pct. AVG. ARDS ame Blay EUSHING ame es ASSING ame		83/221 37.6 7/15 46.7 29:38 6152 384.5 1138 5.4 2065 129.1 470 4087 255.4	98/232 42.2 4/21 19.0 30:22 5969 373.1 1118 5.3 2145 134.1 481 3824 239.0
3rd 3rd 4th 4th 4th POSSES TOTAL I Avg. Tota Avg. NET YA Avg. Tota NET YA Avg. Sack	Down: Down: Down: Down: Down: Down: Down: Per G: Per G: Per G: RUSh: Per G: Red/Yai	Pct. Made/Att Pct. AVG. ARDS ame Blay BUSHING ame es PASSING ame rds Lost		83/221 37.6 7/15 46.7 29:38 6152 384.5 1138 5.4 2065 129.1 470 4087 255.4 40/256	98/232 42.2 4/21 19.0 30:22 5969 373.1 1118 5.3 2145 134.1 481 3824 239.0 48/313
3rd 3rd 4th 1 4th 1 POSSES TOTAL I Avg. Tota Avg. Tota Avg. Tota Serva Serva Avg. Tota Office Serva Serva Serva Serva Serva Serva	Down: Down: Down: Down: Down: SSION NET YA Per G: I Plays Per Pl RDS R Per G: I Rush Per G: (ed/Yais Yard	Pct. Made/Att Pct. AVG. ARDS ame is lay rUSHING ame es ASSING ame rds Lost ls	į	83/221 37.6 7/15 46.7 29:38 6152 384.5 1138 5.4 2065 129.1 470 4087 255.4 40/256 4343	98/232 42.2 4/21 19.0 30:22 5969 373.1 1118 5.3 2145 134.1 481 3824 239.0 48/313 4137
3rd 3rd 4th 4th 4th POSSES TOTAL Avg. Tota Avg. NET YA Avg. Tota NET YA Avg. Sack Gross Atte	Down: Down Down: Down Down: Down Per G I Plays Per Pl RDS R Per G I Rush RDS P Per G Ked/Yak S Yard Mpts/O	Pct. Made/Att Pct. AVG. AVG. ARDS ame alay EUSHING ame es ASSING ame rds Lost s Completio	į	83/221 37.6 7/15 46.7 29:38 6152 384.5 1138 5.4 2065 129.1 470 4087 255.4 40/256 4343 628/380	98/232 42.2 421 19.0 30:22 5969 373.1 1118 5.3 2145 134.1 481 3824 239.0 48/313 4137 589/336
3rd 3rd 4th 4th POSSE; TOTAL I Avg. Tota Avg. Tota Avg. Tota Avg. Sacd Gross Atte Com	Down: Down: Down: Down: Down: SSION NET YA Per G: I Plays Per Pl RDS R Per G: I Rush Per G: (ed/Yais Yard	Pct. Made/Att Pct. AVG. ARDS ame ame es ASSING ame completion Pct.	į	83/221 37.6 7/15 46.7 29:38 6152 384.5 1138 5.4 2065 129.1 470 4087 255.4 40/256 4343	98/232 42.2 4/21 19.0 30:22 5969 373.1 1118 5.3 2145 134.1 481 3824 239.0 48/313 4137
3rd 3rd 4th 4th POSSE; TOTAL I Avg. Tota Avg. Tota Avg. Tota Avg. Sacd Gross Atte Com	Down: Down Down Down Down Down Down Down Per G. I Plays Per G. I Rush RDS P Per G. Rush RDS P Per G. Rush I	Pct. Made/Att Pct. AVG. ARDS ame is lay USHING ame es ASSING ame rds Lost is Completion Pct. epted	į	83/221 37.6 7/15 46.7 29:38 6152 384.5 1138 5.4 2065 129.1 470 4087 255.4 40/256 4343 628/380 60.5	98/232 42.2 4/21 19.0 30:22 5969 373.1 1118 5.3 2145 134.1 481 3824 239.0 48/313 4137 589/336 57.0
3rd 3rd 4th 4th 4th 14th POSSES TOTAL I AVG. Tota AVG. Tota NET YA AVG. Sack Gross Atte Com Had PUNTSS, NET PU	Down: Down Down Down Down Down Down Down Down	Pct. Made/Att Pct. AVG. AVG. AVG. AVG. AVG. AVG. AVG. AVG	į	83/221 37.6 7/15 46.7 29:38 6152 384.5 1138 5.4 2065 129.1 470 4087 4087 4087 4087 4087 4087 4087	98/232 42.2 4/21 19.0 30:22 5969 373.1 1118 5.3 2145 134.1 481 3824 239.0 48/313 4137 589/336 57.0
3rd 3rd 4th 4th	Down: Down Down Down Down Down Down Down Down	Pct. Made/Att Pct. AVG. AVG. ARDS ame is lay IUSHING ame es ASSING ame rds Scompletion Pct. epted AGE AGE AGE AGE ARDS	į	83/221 37.6 7/15 46.7 29:38 6152 384.5 1138 5.4 2065 129.1 470 4087 2433 628/380 60.5 17/145.8 77/39.8	98/232 42.2 4/21 19.0 30:22 5969 373.1 1118 5.3 2145 134.1 481 3824 239.0 48/313 4137 589/336 57.0 17 80/44.5 80/39.2 110/951
3rd 3rd 4th I 4th	Down: Down Down Down Down Down Down Down Down	Pct. Made/Att Pct. AVG. AVG. AVG. ARDS ame alay USHING ame es "ASSSING ame rds Lost is Completion n Pct. epted AGE G AVG. ARDS ALL LOST	į	83/221 37.6 7/15 46.7 29:38 6152 384.5 134.5 2065 129.1 47/0 4087 4025.4 40/256 43/43 628/280 60.5 11 77/45.8 69/625 24/9	98/232 42.2 4/21 19.0 30:22 5969 373.1 1118 5.3 2145 134.1 481 3824 48/313 4137 589/336 57.0 17 80/44.5 80/39.2 110/951 21/12
3rd 3rd 4th i 4th	Down: Down Down Down Down Down Down Down Down	Pct. Made/Att Pct. AVG. AVG. AVG. ARDS ame alay USHING ame es "ASSSING ame rds Lost is Completion n Pct. epted AGE G AVG. ARDS ALL LOST	į	83/21 37.6 7/15 46.7 29:38 6152 384.5 1138 5.4 2065 129.1 470 4087 255.4 40/256 4343 60.5 17/39.8 77/39.8 60/625 24/9	98/232 42.2 42.2 19.0 30:22 5969 373.1 1118 5.3 2145 134.1 481 3824 239.0 48/313 4137 589/336 57.0 17 80/44.5 80/39.2 110/951 21/12 39
3rd 3rd 4rh 4th 4th 4th POSSES TOTAL I Avg. Tota Avg. Tota Avg. Sack Gros Atte Com Had PUNTS NET PU PENALT FUMBL TOUCH Rust	Down: Down Down Down Down Down Down Down Down	Pct. Made/Att Pct. AVG. AVG. AVG. ARDS ame alay USHING ame es "ASSSING ame rds Lost is Completion n Pct. epted AGE G AVG. ARDS ALL LOST	į	83/221 37.6 7/15 46.7 29:38 6152 384.5 138.5 5.4 2065 1291 470 4087 40/25 40/2	98/232 42.2 4/21 19.0 30:22 5969 373.1 1118 5.3 2145 134.1 481 3824 239.0 48/313 4137 589/336 57.0 17 80/44.5 80/39.2 110/951 21/12 39 11
3rd 3rd 4th i 4th	Down: Down Down Down Down Down Down Down Down	Pct. Made/Att Pct. AVG. AVG. AVG. ARDS ame alay USHING ame es "ASSSING ame rds Lost is Completion n Pct. epted AGE G AVG. ARDS ALL LOST	į	83/21 37.6 7/15 46.7 29:38 6152 384.5 1138 5.4 2065 129.1 470 4087 255.4 40/256 4343 60.5 17/39.8 77/39.8 60/625 24/9	98/232 42.2 42.2 19.0 30:22 5969 373.1 1118 5.3 2145 134.1 481 3824 239.0 48/313 4137 589/336 57.0 17 80/44.5 80/39.2 110/951 21/12 39

SCORE BY PERIO	DDS 1	2	3	4	ОТ	TOTAL
Patriots	74	104	85	178	3	444
Opponents	70	74	95	96	3	338

SCORING	TD	Ru	Pa	Rt	PAT	FG	s	ΤP
Gostkowski	0	0	0	0	44/44	38/41	0	158
Blount	7	7	0	0	0/0	0/0	0	42
Ridley	7	7	0	0	0/0	0/0	0	42
Edelman	6	0	6	0	0/0	0/0	0	40
Dobson	4	0	4	0	0/0	0/0	0	24
Gronkowski	4	0	4	0	0/0	0/0	0	24
Thompkins	4	0	4	0	0/0	0/0	0	24
Vereen	4	1	3	0	0/0	0/0	0	24
Bolden	3	3	0	0	0/0	0/0	0	18
Amendola	2	0	2	0	0/0	0/0	0	12
Develin	1	1	0	0	0/0	0/0	0	6
Hoomanawanui	1	0	1	0	0/0	0/0	0	6
Cha. Jones	1	0	0	1	0/0	0/0	0	6
Mulligan	1	0	1	0	0/0	0/0	0	6
Ryan	1	0	0	1	0/0	0/0	0	6
Wilson	1	0	0	1	0/0	0/0	0	6
Patriots	47	19	25	3	44/44	38/41	0	444
Opponents		11			38/38			338
2-Pt. Conve	rsio	ns:	Edel	man	2, Pat	riots 2-	3,	Oppo-
nents: 0-1.								

ILC EWOLDII	risic	IN CII	AIVIE	IUNS	* 110
RUSHING	NO	YDS	AVG	LG	TD
Ridley	178	773	4.3	29	7
Blount	153	772	5.0	47t	7
Bolden	55	271	4.9	46	3
Vereen	44	208	4.7	21	1
Brady	32	18	0.6	11	0
Edelman	2	11	5.5	7	0
Develin	4	10	2.5	5	1
Amendola	1	1	1.0	1	0
Washington TM	1	1	1.0	1	0
Patriots	470	2065	4.4	47t	19
Opponents	481	2145	4.5	34	11
RECEIVING	NO	YDS	AVG	LG	TD
Edelman	105	1056	10.1	44	6
Amendola	54	633	11.7	57	2
Vereen	47	427	9.1	50	3
Gronkowski	39	592	15.2	50	4
Dobson	37	519	14.0	81t	4
Thompkins	32	466	14.6	49	4
Bolden	21	152	7.2	18	0
Hoomanawanui	12	136	11.3	19	1
Ridley	10	62	6.2	24	0
Boyce	9	121	13.4	30	0
Collie	6	63	10.5	19	0
Develin	4	62	15.5	31	0
Blount	2	38	19.0	32	0
Mulligan	2	16	8.0	15	1
Patriots	380	4343	11.4	81t	25
Opponents .	336	4137	12.3	80t	25
INTERCEPTIONS	NO	YDS	AVG	LG	TD
Ryan	5	82	16.4	79t	1
Talib	4	12	3.0	14	0
Harmon	2	44	22.0	42	0
Wilson	1	74	74.0	74t	1
Arrington	1	5	5.0	5	0
Spikes	1	3	3.0	3	0

PUNTING NO YDS AVG NET TB IN20 LG BLK Allen 76 3491 45.9 39.9 12 29 65 Brady 32 32.0 32.0 0 0 32 Patriots 77 3523 45.8 39.9 12 29 65 Opponents 80 3559 44.5 39.2 2 28 64 0

YDS

0 0.0 0

0 0.0 0 0

0 0.0

220 12.9

17

11 56 5.1 0

79t

AVG LG TD

Cole

Dennard

McCourty

Patriots

Opponents

PUNT RETURNS NO

Edelman Amendola Patriots Opponents	35 1 36 29	23 0 23 14	374 13 387 221	10.7 13.0 10.8 7.6	43 13 43 24	0 0 0
KICK RETURNS	NO	YDS	AVG	LG	TD	,
Blount	17	494	29.1	83	0	
Boyce	9	214	23.8	41	0	
McCourty	7	132	18.9	27	0	
Vereen	3	66	22.0	24	0	
Slater	2	10	5.0	10	0	
Washington TM	1	19	19.0	19	0	
Patriots	39	935	24.0	83	0	
Opponents	32	664	20.8	50	0	

SACKS: Cha. Jones 11.5. Ninkovich 8.0. Chr. Jones 6.0. Siliga 3.0, Kelly 2.5, Arrington 2.0, Buchanan 2.0, Carter 2.0, Fletcher 2.0, Vellano 2.0, Mayo 1.5, Ryan 1.5, Gregory 1.0, Hightower 1.0, Sopoaga 1.0, TM 1.0; Patriots 48.0, Opponents 40.0.

FIELD GOALS 1-19 20-29 30-39 40-49 50+ 1/1 8/8 13/13 11/13 5/6 Gostkowski Patriots 1/1 8/8 13/13 11/13 5/6 **Opponents** 0/0 4/4 10/13 5/6 3/4

Gostkowski: (48G, 33G, 35G) (21G, 30G, 43N) (536,466,336) (486,226,496) (426,196) (356,546,236) (396,446) (346,486) (206,326) (426,266) (316,316) (55N,53G,53G) (33G,50G) (22G,48N,23G) (45G,42G) (436,356,296,356).

OPPONENTS: () (37G) (38N,30G) (23G,45G,25G) (39G,50G) (28G,39G) (37G,37G,42G) (52G,46N,39B) (30G) (43G) (27G) (43G) (43G,37G,58N) (32G) (37N) (51G.37G).

STARTERS:

OFFENSE: WR Julian Edelman (11), Danny Amendola (5), LT Nate Solder (15), Logan Mankins (1), LG Logan Mankins (15), Josh Kline (1), C Ryan Wendell (16), RG D. Connolly (15), RT Sebastian Vollmer (8), Marcus Cannon (6), Will Svitek (2), TE Michael Hoomanawanui (10), Rob Gronkowski (6), Matthew Mulligan (4), QB Tom Brady (16), WR K. Thompkins (8), Aaron Dobson (5), Josh Boyce (2), Austin Collie (1), RB LeGarrette Blount (7), Stevan Ridley (6), Brandon Bolden (2), Shane Vereen (1), 3rd WR Aaron Dobson (4), Danny Amendola (1), Josh Boyce (1), 4th WR Josh Boyce (1), FB James Develin (6).

DEFENSE: LE Rob Ninkovich (15), Joe Vellano (1), DT Vince Wilfork (4), Joe Vellano (7), Sealver Siliga (4), Chris Jones (1), DT Chris Jones (9), Tommy Kelly (5), Isaac Sopoaga (2), RE Chandler Jones (16), LB Dont'a Hightower (14), Brandon Spikes (11), Jamie Collins (8), Jerod Mayo (6), Dane Fletcher (1), LCB Agib Talib (13), Kyle Arrington (2), Logan Ryan (1), RCB Alfonzo Dennard (9), Logan Ryan (4), Kyle Arrington (3), S Devin McCourty (15), Steve Gregory (10), Duron Harmon (3), Logan Ryan (1), Kyle Arrington (1), DB Kyle Arrington (1), Steve Gregory (1), 5th DB Kyle Arrington (5), Logan Ryan (1).

2013 Coaching Staff: Josh Boyer, Cornerbacks; Moses Cabrera, Assistant Strength and Conditioning; Ivan Fears, Running Backs; Brian Flores, Safeties; George Godsey, Tight Ends; Patrick Graham, Defensive Line; Pepper Johnson, Linebackers; Joe Judge, Special Teams Assistant; Josh McDaniels, Offensive Coordinator/ Quarterbacks; Harold Nash, Head Strength and Conditioning; Scott O'Brien, Special Teams; Chad O'Shea, Wide Receivers: Matt Patricia, Defensive Coordinator: Dante Scarnecchia, Assistant Head Coach/Offensive Line: Steve Belichick, Coaching Assistant; Jerry Schuplinksi, Coaching Assistant.

Pro Bowl (4): Tom Brady (9), Logan Mankins (6), ST Matthew Slater (3), Aqib Talib (1).

PASSING	ATT	СМР	YARDS	CMP%	YDS/ATT	TD	TD%	INT	INT%	LG	SK/YDS	RATING
Brady	628	380	4343	60.5	6.92	25	4.0	11	1.8	81t	40/256	87.3
Patriots	628	380	4343	60.5	6.92	25	4.0	11	1.8	81t	40/256	87.3
Opponents	589	336	4137	57.0	7.02	25	4.2	17	2.9	80t	48/313	81.0

HEAD COACH: BILL BELICHICK • AFC EAST DIVISION CHAMPIONS • HOME STADIUM: GILLETTE STADIUM

HEAD CUACH:	RILL REL	ICHICK '	ALC EAST DI	A12I	UNC	HAMI	'IUN	2 • HOM	NE STADIUM: GILLETTE STADIUM
Date W/L Score	Opp.	Att.	RUSHING	NO	YDS	AVG	i LG	TD	SACKS: Ninkovich 8.0, Hightower 6.0, Cha. Jones 6.0,
9/07 L 20-33 at	Miami	70,630	Gray	89	412	4.6	20	5	Ayers TM 4.0, Collins 4.0, Chr. Jones 3.0, Siliga 2.5
9/14 W 30-7 at	Minnesota	52,350	Vereen	96	391	4.1	19	2	Arrington 1.0, Easley 1.0, Mayo 1.0, Skinner 1.0, Velland
9/21 W 16-9	0akland	68,756	Ridley	94	340	3.6	43	2	1.0, Walker TM 1.0, Moore 0.5; Patriots 40.0, Opponents
9/29 L 14-41 at	Kansas City	76,613	Blount TM	60	281	4.7	34	3	26.0.
10/05 W 43-17	Cincinnati	68,756	Edelman	10	94	9.4	25	0	20.0.
10/12 W 37-22 at	Buffalo	70,185		28					FIFT D COALS
10/16 W 27-25	New York Jets		Bolden		89	3.2	17	1	FIELD GOALS 1-19 20-29 30-39 40-49 50+
10/26 W 51-23	Chicago	68,756	Brady	36	57	1.6	17	0	Gostkowski 1/1 11/11 10/11 12/13 1/1
11/02 W 43-21	Denver	68,756	J. White	9	38	4.2	11	0	Patriots 1/1 11/11 10/11 12/13 1/1
11/09 11/16 W 42-20 at	BYE WEEK	CC 7E4	LaFell	2	13	6.5	9	0	Opponents 0/0 12/12 8/8 7/11 2/6
	Indianapolis	66,751	Garoppolo	10	9	0.9	9	0	
11/23 W 34-9 11/30 L 21-26 at	Detroit Green Bay	68,756 78,431	Develin	3	5	1.7	5	0	Gostkowski: (47G,45G) (48G,47G,27G) (21G, 20G, 36G)
12/07 W 23-14 at	San Diego	68,815	Wright	1	-2	-2.0	-2	0	() (48G,19G,23G,47G,35G) (36N,42G,53G,40G) (39G,36G)
12/14 W 41-13	Miami	68,756	Patriots	438	1727	3.9	43	13	(23G,27G,39G) (49G,29G,45G) () (35G,43G) (47N)
12/21 W 17-16 at	New York Jets		Opponents	419	1669	4.0	48	6	(226,226,386) (356,366) (246) (246,446,356).
12/28 L 9-17	Buffalo	68,756	opponents	713	1003	4.0	70	0	(220,220,300) (330,300) (240) (240,440,330).
AFC PLAYOFFS	Dullaio	00,730	DECEIVING	NO.	VDC	AUC	ıc	TD	ORDONENTS: (200 240 220 270) (400) (400 270 470)
1/10 W 35-31	Baltimore	68,756	RECEIVING	NO	YDS		LG	TD	OPPONENTS: (386,246,226,276) (48B) (496,376,476)
1/18 W 45-7	Indianapolis	68.756	Edelman	92	972	10.6	69t	4	(22G,31G) (52N,23G) () (22G,47G,46G,27G,58B) () (41N)
SUPER BOWL XLIX (at Glend		00.750	Gronkowski	82	1124	13.7	46t	12	(31G,53G) (48G,20G,53N,49G) (32G,35G,33G,40N,28G)
2/01 W 28-24	Seattle	70,288	LaFell	74	953	12.9	56t	7	() (41B,24G,53G) (26G,23G,37G,52B) (48G).
201 11 2021	Seattle	70,200	Vereen	52	447	8.6	49t	3	
TEAM STATISTICS	PATS	OPP	Amendola	27	200	7.4	21	1	STARTERS:
TOTAL FIRST DOWNS	361	329	Wright	26	259	10.0	30	6	OFFENSE: WR Brandon LaFell (13), Aaron Dobson (1),
Rushing	96	88	Blount TM	4	18	4.5	11	0	Kenbrell Thompkins (1), Brian Tyms (1); LT Nate Solder 16:
Passing	228	196	Thompkins TM	6	53	8.8	16	0	LG Dan Connolly (10), Marcus Cannon (3), Josh Kline (2),
Penalty	37	45	Develin	6	43	7.2	13	0	
3rd Down: Made/Att	98/221	84/209							Jordan Devey (1); C Bryan Stork (11), Dan Connolly (3).
3rd Down Pct.	44.3	40.2	Tyms	5	82	16.4	43t	1	Ryan Wendell (2); RG Ryan Wendell (10), Jordan Devey
4th Down: Made/Att	7/13	8/23	J. White	5	23	4.6	11	0	(3), Josh Kline (2), Cameron Fleming (1); RT Sebastian
4th Down Pct.	53.8	34.8	Ridley	4	20	5.0	7	0	Vollmer (15), Marcus Cannon (1); TE Rob Gronkowski (10).
POSSESSION AVG.	29:37	30:23	Hoomanawanui	3	44	14.7	23	0	Michael Hoomanawanui (6); WR Julian Edelman (13),
TOTAL NET YARDS	5848	5506	Dobson	3	38	12.7	16	0	Danny Amendola (2), Tim Wright (1); QB Tom Brady (16):
Avg. Per Game	365.5	344.1	Bolden	2	8	4.0	4	0	RB Shane Vereen (6), Stevan Ridley (5), Jonas Gray (3).
Total Plays	1073	1033	Gray	1	7		7	0	LeGarrette Blount (1), Brandon Bolden (1); 2nd TE Michael
Avg. Per Play	5.5	5.3	Patriots	392	4291		69t	34	
NET YARDS RUSHING	1727	1669							Hoomananwanui (6), Cameron Fleming (1), Tim Wright
Avg. Per Game	107.9	104.3	Opponents	342	4119	12.0	50	24	(1); FB James Develin (3); 2nd RB Brandon Bolden (1); 3rd
Total Rushes	438	419							WR Danny Amendola (2), Brian Tyms (1), Tim Wright (1).
NET YARDS PASSING	4121	3837	INTERCEPTIONS	NO	YDS		LG	TD	
Avg. Per Game	257.6	239.8	McCourty	2	70	35.0	60	0	DEFENSE: LE Rob Ninkovich (16); DT Vince Wilfork (16):
Sacked/Yards Lost	26/170	40/282	Collins	2	0	0.0	0	0	DT Chris Jones (7), Sealver Siliga (3), Alan Branch (1),
Gross Yards	4291	4119	Revis	2	0	0.0	0	0	Joe Vellano (1); 3rd DT Alan Branch (1), Chris Jones (1),
Attempts/Completions	609/392	574/342	Ryan	2	0	0.0	0	0	Sealver Siliga (1), Casey Walker (1); RE Chandler Jones
Completion Pct.	64.4	59.6	Harmon	1	60	60.0	60	0	(8); Chris Jones (4), Dominique Easley (2), Zach Moore
Had Intercepted	9	16	Browner	1	32	32.0	30	0	
PUNTS/AVERAGE	67/45.7	65/43.8							(1), Sealver Siliga (1); LB Jamie Collins (15); LB Dont'a
NET PUNTING AVG.	67/39.9	65/46.6	Ninkovich	1	11	11.0	11	0	Hightower (12); LB Jerod Mayo (6); LB Jonathan Casillas
PENALTIES/YARDS	120/1080	92/752	Chung	1	10	10.0	10	0	(3); LB Deontae Skinner (1); DB Kyle Arrington (3), Logan
FUMBLES/BALL LOST	13/4	19/9	Wilfork	1	1	1.0	1	0	Ryan (2), Brandon Browner (1), Malcolm Butler (1), Alfon-
TOUCHDOWNS	52	32	Ayers TM	- 1	0	0.0	0	0	zo Dennard (1); LCB Darrelle Revis (15), Brandon Browner
Rushing	13	6	Dennard	1	0	0.0	0	0	(1); RCB Brandon Browner (7), Logan Ryan (4), Alfonzo
Passing	34	24	Easley	1	0	0.0	0	0	Dennard (3), Kyle Arrington (1), Darrelle Revis (1); S Devin
Returns	5	2	Patriots	16	184	11.5	60	2	McCourty (16), Patrick Chung (15).
SCORE BY PERIODS 1 2	2 3 4	OT TOTAL	Opponents	9	89	9.9	39t	1	
Patriots 78 18		0 468						•	2014: Coaching Staff: Josh Boyer, Cornerbacks; Moses
Opponents 66 10		0 313	PUNTING NO	YDS	ΔVG	NFT T	R IN20	LG BLK	Cabrera, Assistant Strength and Conditioning; Brian
opponents of 10	00 02			3060				67 1	
SCORING TD Ru Pa R	t PAT FO	S TP							Daboll, Tight Ends; Brendan Daly, Defensive Assistant:
Gostkowski 0 0 0 0		37 0 156			45.7			67 1	Dave DeGuglielmo, Offensive Line, Ivan Fears, Running
Gronkowski 12 0 12 0		/0 0 72	Opponents 65	2847	43.8	30.6	2 18	61 1	Backs; Brian Flores, Safeties; Patrick Graham, Lineback
LaFell 7 0 7 0		0 0 42							ers; Joe Judge, Special Teams Assistant; Josh McDaniels
Wright 6 0 6 0		0 0 36	PUNT RETURNS	NO	FC		AVG	LG TD	Offensive Coordinator/Quarterbacks; Harold Nash, Head
Edelman 5 0 4 1		0 0 30	Edelman	25	6	299	12.0	84t 1	Strength and Conditioning; Scott O'Brien, Special Teams;
Gray 5 5 0 0		/0 0 30	Amendola	16	5	132	8.3	39 0	Chad O'Shea, Wide Receivers; Matt Patricia, Defensive
Vereen 5 2 3 0		/0 0 30	Patriots	41	11		10.5	84t 1	Coordinator; Steve Belichick, Coaching Assistant; Jerry
Blount TM 3 3 0 0	0/0 0	/0 0 18	Opponents	29	15	267	9.2	47 0	Schuplinski, Coaching Assistant.
Arrington 2 0 0 2		/0 0 12	opponents					•	schaphilani, oddening robistalit.
Ridley 2 2 0 0	0/0 0	/0 0 22	KICK RETURNS	NO	YDS	AVG	: LG	TD	Dro Bourd (7): Tom Drost: (40) Julius Ed. 1
Amendola 1 0 1 0		/0 0 6							Pro Bowl (7): Tom Brady (10), Julian Edelman (1),
Bolden 1 1 0 0		/0 0 6	Amendola	20	482	24.		0	Stephen Gostkowski (3), Rob Gronkowski (3), Devin
Cha. Jones 1 0 0 1	0/0 0	/0 0 6	Chung	7	140	20.0		0	McCourty (2), Darrelle Revis (6), ST Matthew Slater (4).
Ninkovich 1 0 0 1			Slater	2	44	22.0		0	
	0/0 (/0 0 6							
Tyms 1 0 1 0	0/0 C	/0 0 6	LaFell	1	0	0.0	0 0	0	
Tyms 1 0 1 0 Patriots 52 13 34 5	0/0 0 0/0 0 51/51 35 /	/0 0 6 37 0 468		1	0 27			0	
Tyms 1 0 1 0 Patriots 52 13 34 5 Opponents 32 6 24 2	0/0 0 0/0 0 51/51 35 / 28/28 29 /	0 0 6 37 0 468 37 0 313	McCourty	1	27	27.0	0 27	0	
Tyms 1 0 1 0 Patriots 52 13 34 5	0/0 0 0/0 0 51/51 35 / 28/28 29 /	0 0 6 37 0 468 37 0 313	McCourty Patriots	1 31	27 693	27.0 22. 4	0 27 4 81	0	
Tyms 1 0 1 0 Patriots 52 13 34 5 Opponents 32 6 24 2	0/0 0 0/0 0 51/51 35 / 28/28 29 /	0 0 6 37 0 468 37 0 313	McCourty	1	27	27.0	0 27 4 81	0	
Tyms 1 0 1 0 Patriots 52 13 34 5 Opponents 32 6 24 2 2-Pt. Conversions: Patriots:	0/0 (0/0 (51/51 35/ 28/28 29/ 0-1, Opponents	//0 0 6 37 0 468 37 0 313 : 3-4.	McCourty Patriots Opponents	1 31 45	27 693 955	27.0 22.4 21.2	0 27 4 81 2 62	0 0 0	INT'S IG SK/VDS DATIMA
Tyms 1 0 1 0 Patriots 52 13 34 5 Opponents 32 6 24 2 2-Pt. Conversions: Patriots: PASSING AT	0/0 (0/0 (51/51 35/ 28/28 29/ 0-1, Opponents	//0 0 6 37 0 468 37 0 313 : 3-4.	McCourty Patriots Opponents CMP% YD	1 31 45 S/ATT	27 693 955	27.0 22.4 21.2	0 27 4 81 2 62	0 0 0	INT% LG SK/YDS RATING 15 60t 21/134 97/
Tyms 1 0 1 0 Patriots 52 13 34 5 Opponents 32 6 24 2 2-Pt. Conversions: Patriots: PASSING AT Brady 58:	0/0 (0/0 (51/51 35/ 28/28 29/ 0-1, Opponents	//0 0 6 37 0 468 37 0 313 : 3-4.	McCourty Patriots Opponents CMP% 64.1	1 31 45 2 S/ATT 7.06	955 955	27.0 22.4 21.2	0 27 4 81 2 62 70% 5.7	0 0 0	1.5 69t 21/134 97.4
Tyms	0/0 0/0 0/0 0/0 0/0 0/0 0/0 0/0 0/0 0/0	//0 0 6 37 0 468 37 0 313 : 3-4. YARDS 4109 182	McCourty Patriots Opponents CMP% YD 64.1 70.4	1 31 45 0 <i>S/ATT</i> 7.06 6.74	955 955	27.0 22.4 21.2 7D 33	0 27 4 81 2 62 70% 5.7 3.7	0 0 0 1NT 9 0	1.5 69t 21/134 97.4 0.0 37 5/36 101.2
Tyms	0/0 0 0/0 0 5 51/51 35/ 28/28 29/ 0-1, Opponents 7 CMP 2 373 7 19 9 392	//0 0 6 37 0 468 37 0 313 : 3-4. YARDS 4109 182 4291	McCourty Patriots Opponents CMP% YD 64.1 70.4 64.4	1 31 45 2 S/ATT 7.06	27 693 955	27.0 22.4 21.2	0 27 4 81 2 62 70% 5.7	0 0 0	1.5 69t 21/134 97.4 0.0 37 5/36 101.2 1.5 69t 26/170 97.5
Tyms	0/0 0 0/0 0 5 51/51 35/ 28/28 29/ 0-1, Opponents 7 CMP 2 373 7 19 9 392	//0 0 6 37 0 468 37 0 313 : 3-4. YARDS 4109 182	McCourty Patriots Opponents CMP% YD 64.1 70.4	1 31 45 7.06 6.74 7.05	27 693 955	27.0 22.4 21.2 7D 33 1	0 27 4 81 2 62 7D% 5.7 3.7 5.6	0 0 0 1MT 9 0 9	1.5 69t 21/134 97.4 0.0 37 5/36 101.2 1.5 69t 26/170 97.5

PIONS • HOME STADIUM: GILLETTE STADIUM

	HEA	D CO	ACH:	BILL BE	LICHICK	 AFC EAST 	DIVISIO)N CH	IAMI
Date	W/L	Score		Opp.	Att.	RUSHING	NO	YDS	AVG
9/10	W	28-21		Pittsburgh	66,829	Blount	165	703	4.3
9/20	W	40-32	at	Buffalo	70,858	Lewis	49	234	4.8
9/27	W	51-17		Jacksonville	66,829	Bolden	63	207	3.3
10/04	w	20.0	-4	BYE WEEK	02.054	White	22	56	2.5
10/11	W	30-6 34-27	at	Dallas	93,054	Brady	34	53	1.6
10/18 10/25	W	30-23	at	Indianapolis New York Jet	66,726 s 66.829	losefa	15	51	3.4
10/23	W	36-7		Miami	66,829	S. Jackson	21	50	2.4
11/08	w	27-10		Washington	66.829	Edelman	3	23	7.7
11/15	w	27-26	at	New York Gia		Amendola	2	11	5.5
11/23	W	20-13		Buffalo	66,829	LaFell	2	9	4.5
11/29	L	24-30	at	Denver OT	76,970	D. Johnson	1	6	6.0
12/06	L	28-35		Philadelphia	66,829	K. Martin	1	6	6.0
12/13	W	27-6	at	Houston	71,908	Garoppolo	- 5	-5	-1.0
12/20	W	33-16		Tennessee	66,829	Patriots	383	1404	3.7
12/27	L	20-26	at	New York Jet		Opponents 1 4 1	397	1580	4.0
1/03 AFC PL	L	10-20	at	Miami	62,918				
1/16	W	27-20		Kansas City	66.829	RECEIVING	NO	YDS	AVG
1/24	W L	18-20	at	Denver	77,112	Gronkowski	72	1176	16.3
1/27	-	10-20	at	Delivei	77,112	Amendola	65	648	10.0
TEAM S	TATIS	TICS		PATS	OPP	Edleman	61 40	692 410	11.3
TOTAL I	FIRST	DOWNS		347	303	White LaFell	40 37	515	10.3 13.9
Rush	ning			87	77	Lewis	36	388	10.8
Pass				229	204	K. Martin	24	269	11.2
Pena				31	22	Chandler	23	259	11.3
		Made/At	t	88/215	84/225	Bolden	19	180	9.5
	Down	PCT. Made/Att		40.9 9/15	37.3 8/18	Dobson	13	141	10.8
	Down I			60.0	44.4	Blount	6	43	7.2
POSSES				30:08	29:52	M. Williams	3	26	8.7
TOTAL				5991	5431	Brady	1	36	36.0
Avg.	Per G	ame		374.4	339.4	S. Jackson	1	20	20.0
	l Plays			1050	1042	Harper	1	6	6.0
	Per Pl			5.7	5.2	Cadet	1	2	2.0
		USHING		1404	1580	Cleveland	1	1	1.0
	Per G			87.8	98.8	Patriots	404	4812	11.9
	l Rush	es Assing		383 4587	397 3851	Opponents 1 4 1	361	4209	11.7
	Per G			286.7	240.7				
		rds Lost		38/225	49/358	INTERCEPTI	ONS NO	YDS	AVG
	s Yard			4812	4209	Ryan	4	39	9.8
Atte	mpts/0	Completio	ns	629/404	596/361	Harmon	3	50	16.7
Com	pletio	n Pct.		64.2	60.6	Butler	2	9	4.5
	Interc			7	12	Collins	1	51	51.0
PUNTS				74/45.4	86/47.0	McCourty	1	27	27.0
NET PU				74/39.9	86/39.9	Cha. Jones	.1	0	0.0
PENALI				96/859 14/7	112/1013	Patriots	12	176	14.7
LONCH		LL LOST		14// 52	28/9 36	Opponents	7	181	25.9
Rush				14	8	PUNTING	NO YDS	AVG N	rr T0
Pass				36	24	Allen	73 3358		
Retu				2	4	Patriots	74 3358		
						1 0111013	14 2220 '	70.0 3	,,, ,

SCORE BY PERIODS 1 OT TOTAL 89 146 100 130 0 465 **Opponents** 73 104 12

SCORING	TD	Ru	Pa	Rt	PAT	FG	s	ΤP
Gostkowski	0	0	0	0	52/52	33/36	0	151
Gronkowski	11	0	11	0	0/0	0/0	0	66
Blount	7	6	1	0	0/0	0/0	0	42
Edelman	7	0	7	0	0/0	0/0	0	42
White	6	2	4	0	0/0	0/0	0	36
Chandler	4	0	4	0	0/0	0/0	0	24
Lewis	4	2	2	0	0/0	0/0	0	24
Amendola	3	0	3	0	0/0	0/0	0	18
Brady	3	3	0	0	0/0	0/0	0	18
Bolden	2	0	2	0	0/0	0/0	0	12
K. Martin	2	0	2	0	0/0	0/0	0	12
Collins	1	0	0	1	0/0	0/0	0	6
Hicks	1	0	0	1	0/0	0/0	0	6
S. Jackson	1	1	0	0	0/0	0/0	0	6
Patriots	52	15	36	2	52/52	33/36	1	465
Opponents	36	8	24	4	28/31	23/29	0	315
2-Pt. Conver	sion	s: P	atrio	ts 0	-0, Oppo	nents: 1-	3.	

0 27.01 2				0		۱
RUSHING	NO	YDS	AVG	LG	TD	
Blount	165	703	4.3	38t	6	
Lewis	49	234	4.8	13	2	
Bolden	63	207	3.3	14	0	
White	22	56	2.5	8	2	
Brady	34	53	1.6	13	3	
losefa	15	51	3.4	15	0	
S. Jackson	21	50	2.4	7	1	
Edelman	3	23	7.7	12	0	
Amendola	2	11	5.5	8	0	
LaFell	2	9	4.5	9	0	
D. Johnson	1	6	6.0	6	0	
K. Martin	1	6	6.0	6	0	
Garoppolo	5	-5	-1.0	-1	0	
Patriots	383	1404	3.7	38t	14	
Opponents	397	1580	4.0	48t	8	
RECEIVING	NO	YDS	AVG	LG	TD	
Gronkowski	72	1176	16.3	76t	11	
Amendola	65	648	10.0	41	3	
Edleman	61	692	11.3	59t	7	
White	40	410	10.3	68	4	
LaFell	37	515	13.9	54	0	
Lewis	36	388	10.8	40	2	

Harper	1	6	6.0	6	0
Cadet	1	2	2.0	2	0
Cleveland	1	1	1.0	1	0
Patriots	404	4812	11.9	76t	36
Opponents	361	4209	11.7	87t	24
INTERCEPTIONS	NO	YDS	AVG	LG	TD
Ryan	4	39	9.8	25	0
Harmon	3	50	16.7	30	0
Butler	2	9	4.5	9	0
Collins	1	51	51.0	51	0
McCourty	1	27	27.0	27	0
Cha. Jones	1	0	0.0	0	0
Patriots	12	176	14.7	51	0
Opponents	7	181	25.9	99t	2

PUNTING	NO	YDS	AVG	NET	TB	IN20	LG	BLK
Allen	73	3358	46.0	39.9	3	31	67	1
Patriots	74	3358	46.0	39.9	3	31	67	1
Opponents	86	4043	47.0	39.9	7	20	70	0

PUNT RETURNS	NO	FC	YDS	AVG	LG	TD	
Amendola	23	12	276	12.0	82	0	
Edelman	10	1	81	8.1	19	0	
K. Martin	8	3	92	11.5	21	0	
Harper	3	2	17	5.7	10	0	
D. Johnson	2	0	3	1.5	3	0	
Chung	1	0	4	4.0	4	0	
Patriots	47	18	473	10.1	82	0	
Opponents	39	14	347	8.9	83t	1	
KICK RETURNS	NO	YDS	AVG	LG	TD	_	
K. Martin	10	257	25.7	75	0		
Amendola	8	172	21.5	29	0		

KICK RETURNS	NO	YDS	AVG	LG	ID	
K. Martin	10	257	25.7	75	0	
Amendola	8	172	21.5	29	0	
M. Williams	3	18	6.0	10	0	
McCourty	2	0	0.0	0	0	
Chung	1	17	17.0	17	0	
Gronkowski	1	5	5.0	5	0	
Patriots	25	469	18.8	75	0	
Opponents .	29	526	18.1	50	0	

SACKS: Cha. Jones 12.5. Sheard 8.0. Ninkovich 6.5. Collins 5.5, Hightower 3.5, M. Brown 3.0, Hicks 3.0, Easley 2.0, Branch 1.0, Freeny 1.0, Grissom 1.0, Mayo 1.0, McCourty 1.0; Patriots 49.0, Opponents 38.0.

FIELD GOALS 1-19 20-29 30-39 40-49 50+ Gostkowski 0/0 6/6 11/11 12/14 4/5 0/0 11/11 12/14 4/5 **Patriots** 6/6 **Opponents** 1/1 6/6 7/7 5/10 4/5

Gostkowski: () (46G,21G,50G,25G) (46G,20G,46G) (49G.57G.34G) (40G.35G) (38G.46G.24G) (52G.36G) (21G,21G) (31G,54G) (35G,54N,35G) (47G) () (43G,49G) (43G,48N,38G,42G,32G) (35G,44G) (34G,46N).

OPPONENTS: (44N,46N,44G,24G) () (40G) (51G,23G) () (20G,30G,55G) (63N) (23G) (37G,38G,53G,29G) (52G,48N,33G) (47N,21G) () (37G,45G) (49G) (30G,49G) (38G,46N,19G).

STARTERS:

39

30

63t

24 0

14

15

36

OFFENSE: WR Julian Edelman (9), Keshawn Martin (6) Aaron Dobson (1); LT Sebastian Vollmer (8), Nate Solder (4), Marcus Cannon (2), Cameron Fleming 2); LG Shag Mason (10), Josh Kline (6); C David Andrews (11), Bryan Stork (5); RG Tre' Jackson (9), Josh Kline (7); RT Marcus Cannon (6), Sebastian Vollmer (5) Cameron Fleming (4), Bryan Stork (1); TE Rob Gronkowski (15), Michael Williams (1); WR Danny Amendola (7), Brandon LaFell (6), Keshawn Martin (2); QB Tom Brady (16), RB LeGrarrette Blount (6), Dion Lewis (6), Brandon Bolden (2), Steven Jackson (1), James White (1), 2nd TE Michael Williams (7), Scott Chandler (4), Asante Cleveland (1), Cameron Fleming (1); 3rd WR Aaron Dobson (2), Brandon LaFell (1); 3rd TE Michael

DEFENSE: LE Rob Ninkovich (16); DT Alan Branch (15), Dominique Easley (1); DT Malcom Brown (12), Sealver Siliga (4); RE Chandler Jones 15, Jabaal Sheard 1; LB Jamie Collins (12), Dont'a Hightower (12), Jerod Mayo (8), Jonathan Freeny (7), Jonathan Bostic (1); DB Duron Harmon (3), Leonard Johnson (3), Justin Coleman (2), Jordan Richards (1); LCB Malcolm Butler (16); RCB Logan Ryan (14), Tarell Brown (2); S Devin McCourty (14), Patrick Ching (14), Duron Harmon (2), Jordan Richards (1).

2015 Coaching Staff: Josh Boyer, Cornerbacks; Moses Cabrera, Assistant Strength and Conditioning; Brian Daboll, Tight Ends; Brendan Daly, Defensive Line; Dave DeGuglielmo, Offensive Line, Ivan Fears, Running Backs; Brian Flores, Safeties; Patrick Graham, Linebackers; Joe Judge, Special Teams; Josh McDaniels, Offensive Coordinator/Quarterbacks; Harold Nash, Head Strength and Conditioning; Chad O'Shea, Wide Receivers; Matt Patricia, Defensive Coordinator; Ray Ventrone, Asst. Special Teams.

Pro Bowl (7): Tom Brady (11), Malcolm Butler (1), Jamie Collins (1), Stephen Gostkowski (4), Rob Gronkowski (4), Chandler Jones (1), ST Matthew Slater (5).

PASSING	ATT	СМР	YARDS	CMP%	YDS/ATT	TD	<i>TD</i> %	INT	INT%	LG	SK/YDS	RATING
Brady	624	402	4770	64.4	7.64	36	5.8	7	1.1	76t	38/225	102.2
Garoppolo	4	1	6	25.0	1.50	0	0.0	0	0.0	6	0/0	39.6
Amendola	1	1	36	100.0	36.00	0	0.0	0	0.0	36	0/0	118.8
Patriots	629	404	4812	64.2	7.65	36	5.7	7	1.1	76t	38/225	101.9
Opponents	596	361	4209	60.6	7.06	24	4.0	12	2.0	87t	49/359	87.0

HEAD COACH: BILL BELICHICK • AFC EAST DIVISION CHAMPIONS • HOME STADIUM: GILLETTE STADIUM

Date W/L Score	0	pp.	Att.	RUSHING	N	O YD	c 1	VG L	c	TD	CACVC: Elouv	rc 7.0	Choord	E O Long	g 4.0, Ninkovich
9/11 W 23-21		rizona	64,864	Blount	29					18					1 1.5, Butler 1.0,
9/18 W 31-24		iami	66,829	Lewis		64 28		.4 1		0					
9/22 W 27-0		ouston	66,829	White				.3 1		0					an 1.0, Valentine
10/02 L 0-16		uffalo	66,829				33 5			1	1.0, Van Noy 1.	u; Patrio	ots 34.0	, upponer	nts 24.U.
10/09 W 33-13		leveland	67.431	Brissett											
10/16 W 35-17	Ci	incinnati	66,829	Brady				.3 1		0	FIELD GOALS				40-49 50+
10/23 W 27-16	at Pi	ittsburgh	66,009	Edelman					9 7	0	Gostkowski	0/0	9/9	7/9	9/10 2/4
10/30 W 41-25		uffalo	70,442	Foster						0	Patriots	0/0	9/9	7/9	9/10 2/4
11/06		YE WEEK		Bennett			10 5		6	0	Opponents	0/0	6/6	7/9	6/10 2/4
11/13 L 24-31		eattle .	66,829	Hogan		3	9 3		6	0					
11/20 W 30-17		an Francisco		Garoppolo	1	10		.6 10		0	Gostkowski:	(476,53)	G32G) (3	34G,39N)	(24G,25G) (48N)
11/27 W 22-17 12/04 W 26-10		.Y. Jets os Angeles	78,160 66,829	Slater		1	5 5		5	0	(50N, 31G) (46	G,31G) () (51G,	32G) (30	G), (38G), (28G,
12/12 W 30-23		altimore	66,829	Bolden		1			4	0					(45G,40G,21G)
12/12 W 30-23 12/18 W 16-3		enver	76.893	Patriots	48				-	19	(29G, 22G) (400				
12/24 W 41-3		Y. Jets	66,829	Opponents 1 4 1	36	8 14	17 3.	9 45	5	6	(===,===, (===	-,,	,.		
01/01 W 35-14		iami	66,163								UDDUNENTS.	(47N) (27G) () (3VC V	3G,47N,44G) ()
AFC PLAYOFFS	u		00,100	RECEIVING		NO YD				TD					N) (27G,31G,41G,
01/14 W 34-16	Н	ouston	66.829	Edelman	9	8 110			7t	3					,386,376) (336)
01/22 W 36-17	Pi	ittsburgh	66,829	White	6	0 5	51 9	.2 6	1	5		10,340)	(446)	(340,300	,300,370) (330)
SUPER BOWL LI (at Hor				Bennett	5	55 7	01 12	.7 58	8	7	(34N,29G) ().				
2/05 W 34-28	At	tlanta OT	70,807	Hogan	3	88 68	30 17	.9 79	9t	4					
				Mitchell	3	32 4	01 12	.5 50	6t	4	STARTERS:				
TEAM STATISTICS		PATS	OPP	Gronkowski			10 21			3					n Mitchell (2); LT
TOTAL FIRST DOWNS		351	294	Amendola			13 10			4					; LG Joe Thuney
Rushing		109	81	Lewis			94 5			0					Mason (15), Ted
Passing		203	190	Blount			38 5			0					ameron Fleming
Penalty		39	23	Floyd			12 10		4t	1					ıkowski (6); 2nd
3rd Down: Made/Att		104/227	76/206	Develin			18 6			0					hell (2); QB Tom
3rd Down Pct.		45.8 8/12	36.9 7/18	Lengel			22 11			1					aroppolo (2); RB
4th Down: Made/Att 4th Down Pct.		66.7	38.9	Bolden				.5 13		0					James White (4);
POSSESSION AVG.		31:13	28:47			1	3 3			0					1 Fleming (3) FB
TOTAL NET YARDS		6180	5223	Garoppolo Foster		i	2 2		2	0					iola (4), Malcolm
Avg. Per Game		386.3	326.4	Patriots	36					2	Mitchell (2), M				
Total Plays		1056	998	Opponents	36					21	wittenen (2), wi	iciiaei i i	oyu (1),	ZIIU ND D	ion Lewis (i).
Avg. Per Play		5.9	5.2	opponents	30	0 403	3 11.	0 00	0 4	-1	DEECNCE, IF	Chris Las	(7) A	Ion Drone	h (0) Tray Flaur
NET YARDS RUSHING		1872	1417	INTERCEPTIO	NC I	VO YL	OS AV	G LO	_	TD					th (8), Trey Flow-
Avg. Per Game		117.0	88.6				28 7			0					own (5), Vincent
Total Rushes		482	368	Butler			14 22			0					T Malcom Brown
NET YARDS PASSING		4308	3806	Ryan			++ 22 31 15			0					rd (8), Trey Flow-
Avg. Per Game		269.3 24/148	237.9 34/227	Collins		1	31 ID 4 4		o 4	0					htower (13), Rob
Sacked/Yards Lost Gross Yards		4456	4033	Chung		1	0 0		0						cClellin (4), Elan-
	ac [550/368	596/368	Harmon						0					(yle Van Noy (2);
Attempts/Completion Completion Pct.	15	66.9	61.7	McCourty		1	0 0		0	0					stin Coleman (1),
Had Intercepted		00.5	13	Rowe		1	0 0		0	0	Cyrus Jones (1), Jonath	ıan Jon	es (1); LCI	B Malcolm Butler
PUNTS/AVERAGE	7	12/44.7	80/45.5	Van Noy		1	0 0			0	(16); RCB Loga	n Ryan (13), Eric	Rowe (3)	; S Patrick Chung
NET PUNTING AVG.		72/41.4	80/41.1	Patriots		3 10				0	(16), Devin Mc	Courty (1	6).		
PENALTIES/YARDS		93/819	113/930	Opponents		2 1	16 8.	0 14	4	0					
FUMBLES/BALL LOST		27/9	26/10								2014: Coachi	ng Staf	f: Steve	Belichick	k, Safeties; Josh
TOUCHDOWNS		51	27		NO YDS			TB IN2							ad Strength and
Rushing		19	6			17 44.7		5 23		0					; Brendan Daly,
Passing		32	21			17 44.7		5 23		0					ks; Brian Flores,
Returns		0	0	Opponents -	80 363	9 45.5	41.1	2 27	76	0					rength and Con-
SCORE BY PERIODS 1	1 2	3 4	OT TOTAL												Josh McDaniels,
	0 112		0 441	PUNT RETUR		IO FC			LG	TD					ad O'Shea, Wide
	2 77	61 80	0 250	Amendola		18 7	121	6.7	30	0					ordinator; Dante
орронена 3	2 //	01 00	0 230	Edelman		15 7	135	9.0	23	0					
SCORING TD Ru I	Pa Rt	PAT FG	S TP	C. Jones		11 3	46	4.2	13	0					plinski, Assistant
	0 0	46/49 27/3		Chung		1 1	7	7.0	7	0	Quarterbacks;	kay ven	trone, A	sst. Speci	iai ieams.
	0 0	0/0 0/		Patriots	4	5 18	309	6.9	30	0					
Bennett 7 0	7 0	0/0 0/	0 0 42	Opponents	2	7 19	134	5.0	18	0					a Hightower (1),
White 5 0	5 0	0/0 0/	0 0 30								Devin McCourt	y (3), ST	Matthe	w Slater (b).
Amendola 4 0	4 0	0/0 0/	0 0 24	KICK RETURI		NO YD		VG L		TD					
	4 0	0/0 0/		C. Jones		8 18				0					
Mitchell 4 0	4 0	0/0 0/	0 0 24	Amendola		5 12	9 2	5.8 7	13	0					
	3 0	0/0 0/		Develin		3 3	5 1	1.7 1	15	0					
	3 0	0/0 0/		Edelman		3 4	4 1	4.7 1		0					
	0 0	0/0 0/ 0/0 0/		Slater						0					
	1 0		0 0 6	Lewis						0					
Lennel 1 0	1 0	0/0 0								0					
	1 0			McCourty		2	9 4	1.5	9	U					
Brown 0 0	1 0 0	0/0 0/	0 1 2							0					
Brown 0 0 Hightower 0 0	1 0 0 0 0 0	0/0 0/ 0/0 0/	0 1 2 0 1 2	White		2 2	8 1	1.0 1	18	0					
Brown 0 0 Hightower 0 0 Patriots 51 19 3	1 0 0 0 0 0 2 0	0/0 0/	0 1 2 0 1 2 2 2 441	White Foster		2 2	8 1 0 3	1.0 1 0.0 3	18 10						
Brown 0 0 Hightower 0 0 Patriots 51 19 3	1 0 0 0 0 0 2 0 4	0/0 0/ 0/0 0/ 46/49 27/3 23/24 21/2	0 1 2 0 1 2 2 2 441 9 0 250	White Foster Patriots		2 2 1 3 9 54	8 14 0 31 2 1 8	1.0 1 0.0 3	18 10 13	0					
Brown 0 0 Hightower 0 0 Patriots 51 19 3 Opponents 27 6 2	1 0 0 0 0 0 2 0 4	0/0 0/ 0/0 0/ 46/49 27/3 23/24 21/2	0 1 2 0 1 2 2 2 441 9 0 250	White Foster Patriots Opponents	2	2 2 1 3 9 54	8 14 0 31 2 1 8	4.0 1 0.0 3 3.7 7 0.3 3	18 10 13 15	0 0 0					
Brown 0 0 Hightower 0 0 Patriots 51 19 3 Opponents 27 6 2 2-Pt. Conversions: Edel	1 0 0 0 0 0 2 0 2 1 0 2 man, Tea	0/0 0/ 0/0 0/ 46/49 27/3 23/24 21/2 am: 1-2, Oppo	70 1 2 70 1 2 72 2 441 9 0 250 9 0 250 9 0 250	White Foster Patriots Opponents CMP%	2 4 YDS/A	2 2 1 3 9 54 10 77	8 14 0 30 2 18 11 19	1.0 1 0.0 3 3.7 7 0.3 3	18 10 13 15	0 0 0 0	INT%	LG	5	SK/YDS	RATING
Brown 0 0 Hightower 0 0 Patriots 51 19 3 Opponents 27 6 2 2-Pt. Conversions: Edel PASSING Brady	1 0 0 0 0 0 2 0 4 21 0 3 man, Tea	0/0 0/ 0/0 0/ 46/49 27/3 23/24 21/2 am: 1-2, Oppo	70 1 2 70 1 2 72 2 441 9 0 250 pnents: 1-3.	White Foster Patriots Opponents CMP% 67.4	2 4 <i>YDS/A</i> 8.3	2 2 1 3 19 54 10 77	8 14 0 30 2 18 11 19	1.0 1 0.0 3 3.7 7 0.3 3	18 10 13 15 5	0 0 0 0 0	0.5	79t		15/87	112.2
Brown 0 0 Hightower 0 0 Patriots 51 19 3 Opponents 27 6 2 2-Pt. Conversions: Edel PASSING Brady Garoppolo	1 0 0 0 0 0 0 0 0 0 0 0 0 0 0 0 0 0 0 0	0/0 0, 0/0 0, 46/49 27/3 23/24 21/2 am: 1-2, 0ppo CMP 291 43	70 1 2 70 1 2 22 2 441 9 0 250 9 nents: 1-3. YARDS 3554 502	White Foster Patriots Opponents CMP% 67.4 68.3	2 4 <i>YDS/A</i> 8.3 7.9	2 2 1 3 19 54 10 77 77 23	8 14 0 30 2 18 11 19 7D 28 4	1.0 1 0.0 3 3.7 7 0.3 3 7D9 6.5	18 10 13 15 15 15	0 0 0 0 0 1NT 2 0	0.5 0.0	79t 37t	5	15/87 3/15	112.2 113.3
Brown 0 0 Hightower 0 0 Patriots 51 19 3 Opponents 27 6 2 2-Pt. Conversions: Edel PASSING Brady	1 0 0 0 0 0 2 0 4 21 0 3 man, Tea	0/0 0/ 0/0 0/ 46/49 27/3 23/24 21/2 am: 1-2, Oppo	70 1 2 70 1 2 72 2 441 9 0 250 pnents: 1-3.	White Foster Patriots Opponents CMP% 67.4	2 4 <i>YDS/A</i> 8.3	2 2 1 3 9 54 10 77 77 23 97 27	8 14 0 30 2 18 11 19	1.0 1 0.0 3 3.7 7 0.3 3	18 10 13 15 15 15 15	0 0 0 0 0	0.5	79t		15/87	112.2

8.10 6.77

Patriots

Opponents

109.5

84.4

24/148

34/227

HEAD COACH: BILL BELICHICK • AFC EAST DIVISION CHAMPIONS • HOME STADIUM: GILLETTE STADIUM

Date W/L Score	Opp.	Att.	RUSHING	NO	YDS	AVG	LG	TD	SACKS: T. Flowers 6.5, Van Noy 5.5, Wise 5.0, M. Flow-
09/07 L 27-42	Kansas City	65,878	D. Lewis	180	896	5.0	44	6	ers 3.5, Lee 3.5, Brown 2.5, A. Butler 2.0, Harrison 2.0,
09/17 W 36-20 at 09/24 W 36-33	New Orleans Houston	73,168 65.878	Gillislee	104	383	3.7	16	5	Hightower 2.0, Roberts 2.0, Harris 1.5, M. Butler 1.0, Guy
10/01 L 30-33	Carolina	65.878	Burkhead	64	264	4.1	31	5	1.0, J. Jones 1.0, Marsh 1.0, McCourty 1.0, (group) 1.0;
10/05 W 19-14 at	Tampa Bay	64,476	White	43	171	4.0	10	0	Patriots 42.0, Opponents 35.0.
10/15 W 24-17 at 10/22 W 23-7	N.Y. Jets Atlanta	77,562 65,878	Bolden	13	67	5.2	20	0	FIFT COLLS 440 20 20 20 20 40 40 FO
10/29 W 21-13	L.A. Chargers	65,878	Cooks Brady	9 25	40 28	4.4 1.1	13 7	0	FIELD GOALS 1-19 20-29 30-39 40-49 50+ Gostkowski 0/0 16/16 9/9 8/11 4/4
11/05	BYE WEEK	70.000	Hogan	3	17	5.7	13	0	Patriots 0/0 16/16 9/9 8/11 4/4
11/12 W 41-16 at 11/19 W 33-8 at	Denver Oakland*	76,820 77,357	Ebner	1	14	14.0	14	0	Opponents 0/0 3/3 11/14 7/10 1/4
11/26 W 35-17	Miami	65,878	Dorsett	1	7	7.0	7	0	
12/03 W 23-3 at	Buffalo	68,499	J. Hollister	1	5	5.0	5	0	Gostkowski: (256,326) (286,246,276) ()
12/11 L 20-27 at 12/17 W 27-24 at	Miami Pittsburgh	65,548 68,574	Hoyer	4	-3	-0.8	0	0	(41G,35G,58G) (27G,23G,45G,48G) (47N,28G)
12/17 W 27-24 dt 12/24 W 37-16	Buffalo	65.878	Patriots	448	1889	4.2	44	16	(296,216,38G) (256,36G,43N,43G,43N,26G) (256,28G)
12/31 W 26-6	N.Y. Jets	65,878	Opponents	390	1836	4.7	87t	6	(626,516,406,296) () (506,316,396) (466,336) (326,466) (216,406,346) (216).
*Mexico City AFC PLAYOFFS									(326,406) (216,406,346) (216).
01/13 W 35-14	Tennessee	65,878	RECEIVING	NO	YDS	AVG	LG	TD	OPPONENTS: () (46G,35G,49N) (39G,40G,31G,36G)
01/21 W 24-20	Jacksonville	65,878	Gronkowski	69	1084 1082	15.7	53t	8 7	(32G,48G) (56N,49N,31N) (28G) (37B,36N) (51B)
SUPER BOWL LII (at Minnea		67.612	Cooks Amendola	65 61	659	16.6 10.8	64t 27	2	(396,336,366) () (286) (496) (306,446) (516)
02/04 L 33-41	Philadelphia	67,612	White	56	429	77	27	3	(41G,23G,30G,50N) (48G,40N,35G).
TEAM STATISTICS	PATS	OPP	Hogan	34	439	12.9	47t	5	
TOTAL FIRST DOWNS	389	325	D. Lewis	32	214	6.7	20	3	STARTERS:
Rushing Passing	107 232	98 204	Burkhead	30	254	8.5	23	3	OFFENSE: WR Brandin Cooks (15), Chris Hogan (1); LT Nate Solder (15), Cam Fleming (1); LG Joe Thuney (16);
Penalty	50	23	Dorsett	12	194	16.2	39	0	C David Andrews (14), Ted Karras (2); RG Shaq Mason
3rd Down: Made/Att	82/202	82/208	D. Allen	10	86	8.6	22	1	(16); RT Marcus Cannon (7), Cam Fleming (5), LaAdrian
3rd Down Pct. 4th Down: Made/Att	40.6 8/13	39.4 10/23	Bennett	6	53	8.8	27	0	Waddle (4); TE Rob Gronkowski (14), Dwayne Allen (2);
4th Down Pct.	61.5	43.5	Develin	6	38	6.3	10	0	2nd WR Chris Hogan (6), Danny Amendola (6), Phillip
POSSESSION AVG.	30:37	29:23	Britt	2	23	11.5	16	0	Dorsett (2); QB Tom Brady (16); RB Dion Lewis (8) James
TOTAL NET YARDS	6307	5856	J. Hollister	4	42	10.5	19	0	White (4), Rex Burkhead (2), Mike Gillislee (2); 2nd TE
Avg. Per Game Total Plays	394.2 1070	366.0 1022	Gillislee	1	15	15.0	15	0	Dwayne Allen (6), Jacob Hollister (1), Nate Solder (1); 3rd
Avg. Per Play	5.9	5.7	Bolden	1	7	7.0	7	0	WR Danny Amendola (2); FB James Develin (7); 2nd RB
NET YARDS RUSHING	1889	1836	Patriots	389	4619	11.9	64t	32	Rex Burkhead (1).
Avg. Per Game Total Rushes	118.1 448	114.8 390	Opponents	367	4319	11.8	78t	24	DEFENSE: LE Lawrence Guy (10), Trey Flowers (3), Eric
NET YARDS PASSING	4418	4020	INTERCEPTIONS	NO	YDS	AVG	LG	TD	Lee (3); DT Alan Branch (5), Lawrence Guy (5), Adam
Avg. Per Game	276.1	251.3	Harmon	4	12	3.0	12	0	Butler (3), Deatrich Wise Jr. (2), Ricky Jean Francois (1);
Sacked/Yards Lost	35/201	42/299	Gilmore	2	59	29.5	39	0	DT Malcom Brown (12), Trey Flowers (2), Alan Branch (1),
	4619	4319	Ommor c		00		- 00	•	A. D. H. (4) DET. EL. (0) A.L. D. H. (2)
Gross Yards Attompts/Completions			M Rutler	2	-1	-0.5	1	0	Adam Butler (1); RE Trey Flowers (9), Adam Butler (2),
Attempts/Completions	587/389	590/367	M. Butler Chuna	2	-1 30	-0.5 30.0	1 30	0	Dont'a Hightower (1), Deatrich Wise Jr. (1); LB Elandon
Attempts/Completions Completion Pct. Had Intercepted	587/389 66.3 8	590/367 62.2 12	M. Butler Chung Lee		-1 30 8	-0.5 30.0 8.0	1 30 8		Dont'a Hightower (1), Deatrich Wise Jr. (1); LB Elandon Roberts(14), Kyle Van Noy (12), Dont'a Hightower (4), Da-
Attempts/Completions Completion Pct. Had Intercepted PUNTS/AVERAGE	587/389 66.3 8 58/43.4	590/367 62.2 12 67/44.9	Chung	1	30	30.0	30	0	Dont'a Hightower (1), Deatrich Wise Jr. (1); LB Elandon Roberts(14), Kyle Van Noy (12), Dont'a Hightower (4), Da- vid Harris (6), Marquis Flowers (2), Eric Lee (2), Cassius
Attempts/Completions Completion Pct. Had Intercepted PUNTS/AVERAGE NET PUNTING AVG.	587/389 66.3 8 58/43.4 58/40.5	590/367 62.2 12 67/44.9 67/39.8	Chung Lee	1 1	30	30.0 8.0	30 8	0	Dont'a Hightower (1), Deatrich Wise Jr. (1); LB Elandon Roberts(14), Kyle Van Noy (12), Dont'a Hightower (4), Da- vid Harris (6), Marquis Flowers (2), Eric Lee (2), Cassius Marsh (1), Trevor Reilly (1); DB Jonathan Jones (4), Duron
Attempts/Completions Completion Pct. Had Intercepted PUNTS/AVERAGE NET PUNTING AVG. PENALTIES/VARDS FUMBLES/BALL LOST	587/389 66.3 8 58/43.4 58/40.5 95/835 13/4	590/367 62.2 12 67/44.9 67/39.8 111/1035 19/6	Chung Lee J. Jones	1 1 1	30 8 6	30.0 8.0 6.0	30 8 6	0 0 0	Dont'a Hightower (1), Deatrich Wise Jr. (1); LB Elandon Roberts(14), Kyle Van Noy (12), Dont'a Hightower (4), Da- drairs (6), Marquis Flowers (2), Eric Lee (2), Cassius Marsh (1), Trevor Reilly (1); DB Jonathan Jones (4), Duron Harmon (2), Eric Rowe (2), Jordan Richards (1); LCB Mal-
Attempts/Completions Completion Pct. Had Intercepted PUNTS/AVERAGE NET PUNTING AVG. PENALITES/VARDS FUMBLES/BALL LOST TOUCHDOWNS	587/389 66.3 8 58/43.4 58/40.5 95/835 13/4 49	590/367 62.2 12 67/44.9 67/39.8 111/1035 19/6 33	Chung Lee J. Jones McCourty	1 1 1	30 8 6 0	30.0 8.0 6.0 0.0	30 8 6 0	0 0 0 0	Dont's Hightower (1), Deatrich Wise Jr. (1); LB Elandon Roberts(14), Kyle Van Noy (12), Dont'a Hightower (4), Da- vid Harris (6), Marquis Flowers (2), Eric Lee (2), Cassius Marsh (1), Trevor Reilly (1); DB Jonathan Jones (4), Duron Harmon (2), Eric Rowe (2), Jordan Richards (1); LCB Mal- colm Butler (15), Eric Rowe (1); RCB Stephon Gilmore (13),
Attempts/Completions Completion Pct. Had Intercepted PUNTS/AVERAGE NET PUNTING AVG. PENALTIES/YARDS FUMBLES/BALL LOST TOUCHDOWNS Rushing	587/389 66.3 8 58/43.4 58/40.5 95/835 13/4 49 16	590/367 62.2 12 67/44.9 67/39.8 111/1035 19/6 33 6	Chung Lee J. Jones McCourty Patriots Opponents	1 1 1 1 12 8	30 8 6 0 114 63	30.0 8.0 6.0 0.0 9.5 7.9	30 8 6 0 39 29	0 0 0 0 0 0	Dont'a Hightower (1), Deatrich Wise Jr. (1); LB Elandon Roberts(14), Kyle Van Noy (12), Dont'a Hightower (4), Da- drairs (6), Marquis Flowers (2), Eric Lee (2), Cassius Marsh (1), Trevor Reilly (1); DB Jonathan Jones (4), Duron Harmon (2), Eric Rowe (2), Jordan Richards (1); LCB Mal-
Attempts/Completions Completion Pct. Had Intercepted PUNTS/AVERAGE NET PUNTING AVG. PENALITES/VARDS FUMBLES/BALL LOST TOUCHDOWNS	587/389 66.3 8 58/43.4 58/40.5 95/835 13/4 49	590/367 62.2 12 67/44.9 67/39.8 111/1035 19/6 33	Chung Lee J. Jones McCourty Patriots Opponents PUNTING NO	1 1 1 12 8	30 8 6 0 114 63	30.0 8.0 6.0 0.0 9.5 7.9	30 8 6 0 39 29	0 0 0 0 0 1	Dont'a Hightower (1), Deatrich Wise Jr. (1): LB Elandon Roberts(14), Kyle Van Noy (12), Dont'a Hightower (4), David Harris (6), Marquis Flowers (2), Eric Lee (2), Cassius Marsh (1), Trevor Reilly (1): D8 Jonathan Jones (4), Duron Harmon (2), Eric Rowe (2), Jordan Richards (1): LCB Malcolm Butler (15), Eric Rowe (1); RCB Stephon Gilmore (13), Johnson Bademosi (3): S Devin McCourty (16), Patrick Chung (11), Jordan Richards (4), Duron Harmon (1).
Attempts/Completions Completion Pt. Had Intercepted PUNTS/AVERAGE NET PUNTING AVG. PENALTIES/YARDS FUNBLES/BALL LOST TOUCHDOWNS Rushing Passing Returns	587/389 66.3 8 58/43.4 58/40.5 95/835 13/4 49 16 32	590/367 62.2 12 67/44.9 67/39.8 111/1035 19/6 33 6 24 3	Chung Lee J. Jones McCourty Patriots Opponents PUNTING NO Allen 58	1 1 1 12 8 YDS 2515	30 8 6 0 114 63 AVG NE 43.4 40	30.0 8.0 6.0 0.0 9.5 7.9	30 8 6 0 39 29	0 0 0 0 0 1	Dont'a Hightower (1), Deatrich Wise Jr. (1); LB Elandon Roberts(14), Kyle Van Roy (12), Dont'a Hightower (4), Da- vid Harris (6), Marquis Flowers (2), Eric Lee (2), Cassius Marsh (1), Trevor Reilly (1); DB Jonathan Jones (4), Duron Harmon (2), Eric Rowe (2), Jordan Richards (1); LCB Mal- clom Butler (15), Eric Rowe (1); RCB Stephon Gilmore (13), Johnson Bademosi (3); S Devin McCourty (16), Patrick Chung (11), Jordan Richards (4), Duron Harmon (1).
Attempts/Completions Completion Pt. Had Intercepted PUNTS/AVERAGE RET PUNTING AVG. PENALTIES/YARDS FUMBLES/BALL LOST TOUCHODWS. Rushing Passing Returns SCORE BY PERIODS 1 2	587/389 66.3 8 58/43.4 58/40.5 95/835 13/4 49 16 32 1	590/367 62.2 12 67/44.9 67/39.8 111/1035 19/6 33 6 24 3	Chung Lee J. Jones McCourty Patriots Opponents PUNTING NO Allen 58 Patriots 58	1 1 1 12 8 YDS 2515 2515	30 8 6 0 114 63 <i>AVG NE</i> 43.4 40 43.4 40	30.0 8.0 6.0 0.0 9.5 7.9 ET TB	30 8 6 0 39 29 29 24 6 24 6	0 0 0 0 0 1 1 6 BLK	Dont'a Hightower (1), Deatrich Wise Jr. (1); LB Elandon Roberts(14), Kyle Van Noy (12), Dont'a Hightower (4), Da- vid Harris (6), Marquis Flowers (2), Eric Lee (2), Cassius Marsh (1), Trevor Reilly (1); DB Jonathan Jones (4), Duron Harmon (2), Eric Rowe (2), Jordan Richards (1); LCB Mal- colm Butler (15), Eric Rowe (1); RCB Stephon Gilmore (13), Johnson Bademosi (3); S Devin McCourty (16), Patrick Chung (11), Jordan Richards (4), Duron Harmon (1). 2015 Coaching Staff: Steve Belichick, Safeties; Josh Boyer, Cornerbacks; Moses Cabrera, Head Strength
Attempts/Completions Completion Pt. Had Intercepted PUNTS/AVERAGE NET PUNTING AVG. PENALTIES/YARDS FUNBLES/BALL LOST TOUCHDOWNS Rushing Passing Returns	587/389 66.3 8 58/43.4 58/40.5 95/835 13/4 49 16 32 1	590/367 62.2 12 67/44.9 67/39.8 111/1035 19/6 33 6 24 3	Chung Lee J. Jones McCourty Patriots Opponents PUNTING NO Allen 58	1 1 1 12 8 YDS 2515 2515	30 8 6 0 114 63 <i>AVG NE</i> 43.4 40 43.4 40	30.0 8.0 6.0 0.0 9.5 7.9 ET TB	30 8 6 0 39 29 29 24 6 24 6	0 0 0 0 0 1	Dont'a Hightower (1), Deatrich Wise Jr. (1); LB Elandon Roberts(14), Kyle Van Noy (12), Dont'a Hightower (4), David Harris (6), Marquis Flowers (2), Eric Lee (2), Cassius Marsh (1), Trevor Reilly (1); DB Jonathan Jones (4), Duron Harmon (2), Eric Rowe (2), Jordan Richards (1); LCB Malcolm Butler (15), Eric Rowe (1); RCB Stephon Gilmore (13), Johnson Bademosi (3); S Devin McCounty (16), Patrick Chung (11), Jordan Richards (4), Duron Harmon (1). 2015 Coaching Staff: Steve Belichick, Safeties; Josh Boyer, Cornerbacks; Moses Cabrera, Head Strength and Conditioning; Nick Caley, Tight Ends; Brendan Daly,
Attempts/Completions Completion Pt. Had Intercepted PUNTS/AVERAGE NET PUNTING AVG. PENALTES/YARDS FUNBLES/BABLI LOST TOUCHDOWNS Rushing Returns Returns 1 2 2 17 Opponents 62 9:	587/389 66.3 8 58/43.4 58/40.5 95/835 13/4 49 16 32 1 1	590/367 62.2 12 67/44.9 67/39.8 111/1035 19/6 33 6 24 3 07 TOTAL 0 458 0 296	Chung Lee J. Jones McCourty Patriots Opponents PUNTING NO Allen 58 Patriots 58	1 1 1 12 8 YDS 2515 2515	30 8 6 0 114 63 <i>AVG NE</i> 43.4 40 43.4 40	30.0 8.0 6.0 0.0 9.5 7.9 ET TB	30 8 6 0 39 29 29 24 6 24 6	0 0 0 0 0 1 1 6 BLK	Dont'a Hightower (1), Deatrich Wise Jr. (1); LB Elandon Roberts(14), Kyle Van Noy (12), Dont'a Hightower (4), David Harris (6), Marquis Flowers (2), Eric Lee (2), Cassius Marsh (1), Trevor Reilly (1); DB Jonathan Jones (4), Duron Harmon (2), Eric Rowe (2), Jordan Richards (1); LCB Malaclm Butler (15), Eric Rowel, IR-G B Stephon Gilmore (13), Johnson Bademosi (3); S Devin McCourty (16), Patrick Chung (11), Jordan Richards (4), Duron Harmon (1). 2015 Coaching Staff: Steve Belichick, Safeties; Josh Boyer, Cornerbacks; Moses Cabrera, Head Strength and Conditioning; Nick Caley, Tight Ends; Brendan Daly, Defensive Line; Ivan Fears, Running Backs; Brian Flores,
Attempts/Completions Completion Pt. Had Intercepted PUNTS/AVERAGE NET PUNTING AVG. PENALTIES/VARDS FUNBLES/BALL LOST TOUCHDOWNS Rushing Passing Returns SCORE BY PERIODS 1 2 Patriots 2 2 17: Opponents 52 9: SCORING TD Ru Pa R	587/389 66.3 8 58/43.4 58/40.5 95/835 13/4 49 16 32 1 1 3 4 9 96 91 3 51 85	590/367 62.2 12 67/44.9 67/39.8 111/1035 19/6 33 6 24 3 07 TOTAL 0 458 0 296	Chung Lee J. Jones McCourty Patriots Opponents PUNTING NO Allen 58 Patriots 58 Opponents 67	1 1 1 12 8 YDS 2515 2515 3008	30 8 6 0 114 63 AVG NE 43.4 40 43.4 40 44.9 39	30.0 8.0 6.0 0.0 9.5 7.9 ET TB 0.5 3 0.5 3	30 8 6 0 39 29 29 24 6 24 6 23 6	0 0 0 0 1 1 66 BLK 60 0 60 0	Dont'a Hightower (1), Deatrich Wise Jr. (1): LB Elandon Roberts(14), Kyle Van Noy (12), Dont'a Hightower (4), David Harris (6), Marquis Flowers (2), Eric Lee (2), Cassius Marsh (1), Trevor Reiliy (1): D8 Jonathan Jones (4), Duron Harmon (2), Eric Rowe (2), Jordan Richards (1): LCB Malcolm Butler (15), Eric Rowe (1): RCB Stephon Gilmore (13), Johnson Bademosi (3): S Devin McCounty (16), Patrick Chung (11), Jordan Richards (4), Duron Harmon (1). 2015 Coaching Staff: Steve Belichick, Safeties; Josh Boyer, Cornerbacks; Moses Cabrera, Head Strength and Conditioning; Nick Caley, Tight Ends; Brendan Daly,
Attempts/Completions Completion Pt. Had Intercepted PUNTS/AVERAGE NET PUNTING AVG. PENALTIES/YARDS FUNBLES/BALL LOST TOUCHDOWNS Rushing Passing Returns SCORE BY PERIODS 1 27 Patriots 92 27 Opponents 92 27 Opponents 62 99 SCORING TD Ru Pa R Gostkowski 0 0 0 0 Lewis 10 6 3 0	587/389 66.3 8 58/43.4 58/40.5 95/835 13/4 49 16 32 1 3 4 9 96 91 3 51 85 187 187 197 197 197 197 197 197 197 19	590/367 62.2 12 67/44.9 67/39.8 111/103.8 111/103.8 124 3 0 458 0 296 5 17 5 17 6 0 0 0 0 0 0 0 0 0 0 0 0 0 0 0 0 0 0 0	Chung Lee J. Jones McCourty Patriots Opponents	1 1 1 1 12 8 7DS 2515 2515 2515 3008	30 8 6 0 114 63 AVG NE 43.4 40 43.4 40 44.9 39	30.0 8.0 6.0 0.0 9.5 7.9 ET TB 0.5 3 0.5 3	30 8 6 0 39 29 24 24 6 24 6 23 6	0 0 0 0 1 1 2.6 BLK 50 0 100 0 18 1	Dont'a Hightower (1), Deatrich Wise Jr. (1); LB Elandon Roberts(14), Kyle Van Noy (12), Dont'a Hightower (4), David Harris (6), Marquis Flowers (2), Eric Lee (2), Cassius Marsh (1), Trevor Reilly (1); DB Jonathan Jones (4), Duron Harrmon (2), Eric Rowe (2), Jordan Richards (1); LCB Malacolm Butler (15), Eric Rowe (1); RCB Stephon Gilmore (13), Johnsson Bademosi (3); S Devin McCourty (16), Patrick Chung (11), Jordan Richards (4), Duron Harrmon (1). 2015 Coaching Staff: Steve Belichick, Safeties; Josh Boyer, Cornerbacks; Moses Cabrera, Head Strength and Conditioning; Kirk Caley, Tight Ends; Brendan Daly, Defensive Line; Van Fears, Running Backs; Brian Flores, Linebackers; James Hardy, Assistant Strength and Con-
Attempts/Completions Completion Pt. Had intercepted PUNTS/AVERAGE HET PUNTING AVG. PENALTIES/YARDS FUMBLES/BALL LOST TOUCHDOWNS Rushing Passing Returns SCORE BY PERIODS 1 2 Patriots 92 17 Opponents 62 9: SCORING TD Ru Pa R Gostkowski 0 0 0 0 D. Lewis 10 6 3 3 Gronkowski 8 0 8 8 Gronkowski 8 0 8 8	587/389 66.3 8 58/43.4 58/40.5 95/835 13/4 49 16 3 2 1 3 4 9 96 91 3 51 85 t PAT F6 45/47 37/ 0/0 0 0/0 0	590/367 62.2 12 67/44.9 67/39.8 1111/1035 19/6 33 6 24 0 458 0 296 5 7 7 7 7 7 7 7 7 7 7 7 7 7 7 7 7 7 7	Chung Lee J. Jones McCourty Patriots Opponents PUNTING Allen 58 Opponents 67 PUNT RETURNS Amendola	1 1 1 1 12 8 2515 2515 2515 3008	30 8 6 0 114 63 AVG NE 43.4 40 43.4 40 44.9 39 FC 18 0 3	30.0 8.0 6.0 0.0 9.5 7.9 0.5 3 0.5 3 0.8 4 7DS 231 32 0	30 8 6 0 39 29 IN20 L 24 6 24 6 23 6	0 0 0 0 0 1 1 66 BLK 60 0 60 0 68 1	Dont'a Hightower (1), Deatrich Wise Jr. (1): LB Elandon Roberts(14), Kyle Van Noy (12), Dont'a Hightower (4), David Harris (6), Marquis Flowers (2), Eric Lee (2), Cassius Marsh (1), Trevor Reilly (1): D8 Jonathan Jones (4), Duron Harmon (2), Eric Rowe (2), Jordan Richards (1); LGB Malcolm Butler (15), Eric Rowe (1); RCB Stephon Gilmore (13), Johnson Bademosi (3); S Devin McCourty (16), Patrick Chung (11), Jordan Richards (4), Duron Harmon (1). 2015 Coaching Staff: Steve Belichick, Safeties; Josh Boyer, Cornerbacks; Moses Cabrera, Head Strength and Conditioning; Nick Caley, Tight Ends; Brendan Daly, Defensive Line; Ivan Fears, Running Backs; Brian Flores, Linebackers; James Hardy, Assistant Strength and Conditioning; Joe Judge, Special Teams; Josh McDaniels, Offensive Coordinator/Quarterbacks; Chad O'Shea, Wide Receivers; Matt Patricia, Defensive Coordinator; Dante
Attempts/Completions Completion Pt. Had Intercepted PUNTS/AVERAGE NET PUNTING AVG. PENALIES/YARDS RUSHING AVG. PENALIES/YARDS Rushing Passing Returns SCORE BY PERIODS 1 2Patriots 92 2T7 Opponents 92 2T7 Opponents 92 2T7 Opponents 92 3CORING 10 Ru Pa R Gostkowski 0 0 0 (0. Lewis 10 6 3 3 Gronkowski 8 0 8 (0. Burkhead 8 5 3 (0. Burkhead 8 5 3 8	587/389 66.3 8 58/43.4 95/835 13/4 49 16 32 1 3 4 9 96 91 3 51 85 4 PAT F66 45/47 0/0 0 0 0 0 0 0 0 0 0 0 0 0 0 0 0 0 0	590/367 62.2 67/44.9 67/39.8 111/1035 1996 33 6 24 4 3 OT TOTAL 0 458 0 296 O 0 60 0 0 60 0 0 5 48	Chung Lee J. Jones McCourty Patriots Opponents PUNTING NO Allen 58 Patriots 50 Opponents 67 PUNT RETURNS Amendola Reedy	1 1 1 1 12 8 YDS 2515 2515 3008 NO 27 4 1 32	30 8 6 0 114 63 AVG NE 43.4 40 43.4 40 44.9 39 FC 18 0 3 21	30.0 8.0 6.0 0.0 9.5 7.9 ET TB 0.5 3 0.5 3 1.8 4 YDS 231 32 0 263	30 8 6 0 39 29 24 6 24 6 23 6 8.6 8.0 0.0 8.2	0 0 0 0 1 1 2.6 BLK 60 0 60 0 68 1 L6 TD 40 0 13 0 0 0	Dont'a Hightower (1), Deatrich Wise Jr. (1): LB Elandon Roberts(14), Kyle Van Noy (12), Dont'a Hightower (4), David Harris (6), Marquis Flowers (2), Eric Lee (2), Cassius Marsh (1), Trevor Reiliy (1): D8 Jonathan Jones (4), Duron Harmon (2), Eric Rowe (2), Jordan Richards (1): LCB Malcolm Butler (15), Eric Rowe (1): RCB Stephon Gilmore (13), Johnson Bademosi (3): S Devin McCountry (16), Patrick Chung (11), Jordan Richards (4), Duron Harmon (1). 2015 Coaching Staff: Steve Belichick, Safeties; Josh Boyer, Cornerbacks; Moses Cabrera, Head Strength and Conditioning; Nick Caley, Tight Ends; Brendan Daly, Defensive Line; Ivan Fears, Running Backs; Brian Flores, Linebackers; James Hardy, Assistant Strength and Conditioning; Joe Judge, Special Teams; Josh McDaniels, Offensive Coordinator/Quarterbacks; Chad O'Shea, Wide Receivers; Matt Patricia, Defensive Coordinator; Dante Scarnecchia, Offensive Line; Jerry Schuplinski, Assistant
Attempts/Completions Completion Pt. Had Intercepted PUNTS/AVERAGE RET PUNTING AVG. PENALTIES/YARDS FUMBLES/BALL LOST TOUCHDOWNS Rushing Passing Returns SCORE BY PERIODS 1 2 Patriots 92 17 Opponents 62 91 SCORING ID Ru Pa R Gostkowski 0 0 0 0 D. Lewis 10 0 3 0 Cronkowski 8 0 8 0	587/389 66.3 8 58/43.4 58/40.5 95/835 13/4 49 96 91 3 4 996 91 3 51 85 t PAT F6 45/47 37/6 0 0/0 0 0 0/0 0 0 0/0 0	590/367 62.2 12 67/44.9 67/39.8 1111/1035 19/6 33 6 24 0 458 0 296 5 7 7 7 7 7 7 7 7 7 7 7 7 7 7 7 7 7 7	Chung Lee Chung Lee Chung	1 1 1 1 12 8 YDS 2515 2515 3008 NO 27 4 1	30 8 6 0 114 63 AVG NE 43.4 40 43.4 40 44.9 39 FC 18 0 3	30.0 8.0 6.0 0.0 9.5 7.9 0.5 3 0.5 3 0.8 4 7DS 231 32 0	30 8 6 0 39 29 24 6 24 6 23 6 8.6 8.0 0.0	0 0 0 0 0 1 26 BLK 60 0 60 0 13 0 0 0	Dont'a Hightower (1), Deatrich Wise Jr. (1): LB Elandon Roberts(14), Kyle Van Noy (12), Dont'a Hightower (4), David Harris (6), Marquis Flowers (2), Eric Lee (2), Cassius Marsh (1), Trevor Reilly (1): D8 Jonathan Jones (4), Duron Harmon (2), Eric Rowe (2), Jordan Richards (1); LGB Malcolm Butler (15), Eric Rowe (1); RCB Stephon Gilmore (13), Johnson Bademosi (3); S Devin McCourty (16), Patrick Chung (11), Jordan Richards (4), Duron Harmon (1). 2015 Coaching Staff: Steve Belichick, Safeties; Josh Boyer, Cornerbacks; Moses Cabrera, Head Strength and Conditioning; Nick Caley, Tight Ends; Brendan Daly, Defensive Line; Ivan Fears, Running Backs; Brian Flores, Linebackers; James Hardy, Assistant Strength and Conditioning; Joe Judge, Special Teams; Josh McDaniels, Offensive Coordinator/Quarterbacks; Chad O'Shea, Wide Receivers; Matt Patricia, Defensive Coordinator; Dante
Attempts/Completions Completion Pt. Had Intercepted PUNTS/AVERAGE NET PUNTING AVG. PENALTIES/VARDS FUNBLES/BALL LOST TOUCHDOWNS Rushing Passing Returns SCORE BY PERIODS 1 2 Patriots 92 17 Opponents 92 27 Opponents 92 3 SCORING TD Ru Pa R Gostkowski 0	587/389 66.3 8 58/43.4 8 58/43.5 95/835 1334 49 16 32 1 1 3 3 4 9 96 91 3 51 85 6 45/4 37/6 10 0 0 0 0 0 0 0 0 0 0 0 0 0 0 0 0 0 0	590/367 62.2 12 67/44.9 67/39.8 111/1035 19/6 33 6 6 24 3 07 TOTAL 0 458 0 296 5 S PP 40 0 156 0/0 0 50 0/0 0 50 0/0 0 484 0/0 0 30 0/0 0 330	Chung Lee J. Jones McCourty Patriots Opponents PUNTING Allen 58 Opponents 67 PUNT RETURNS Amendola Reedy Chung Patriots Opponents	1 1 1 1 1 1 1 1 1 1 1 1 1 1 1 1 1 1 1	30 8 6 0 114 63 AVG NE 43.4 40 43.4 40 44.9 39 FC 18 0 3 21 14	30.0 8.0 6.0 0.0 9.5 7.9 87 TB 0.5 3 8.8 4 7DS 231 32 0 263 105	30 8 6 0 39 29 IN20 L 24 6 23 6 8.6 8.0 0.0 8.2 4.6	0 0 0 0 0 1 1 66 BLK 50 0 60 0 68 1 40 0 13 0 40 0 40 0	Dont'a Hightower (1), Deatrich Wise Jr. (1): LB Elandon Roberts(14), Kyle Van Noy (12), Dont'a Hightower (4), David Harris (6), Marquis Flowers (2), Eric Lee (2), Cassius Marsh (1), Trevor Reiliy (1): D8 Jonathan Jones (4), Duron Harmon (2), Eric Rowe (2), Jordan Richards (1); LGB Malcolm Butler (15), Eric Rowe (1); RCB Stephon Gilmore (13), Johnson Bademosi (3); S Devin McCourty (16), Patrick Chung (11), Jordan Richards (4), Duron Harmon (1). 2015 Coaching Staff: Steve Belichick, Safeties; Josh Boyer, Cornerbacks; Moses Cabrera, Head Strength and Conditioning; Nick Caley, Tight Ends; Brendan Daly, Defensive Line; Ivan Fears, Running Backs; Brian Flores, Linebackers; James Hardy, Assistant Strength and Conditioning; Joe Judge, Special Teams; Josh McDaniels, Offensive Coordinator/Quarterbacks; Chad O'Shea, Wide Receivers; Matt Patricia, Defensive Coordinator; Dante Scarnecchia, Offensive Line; Jerry Schuplinski, Assistant Quarterbacks; Ray Ventrone, Assistant Special Teams.
Attempts/Completions Completion Pt. Had Intercepted PUNTS/AVERAGE NET PUNTING AVG. PENALTES/YARDS TOUCHDOWNS Rushing Passing Rushing Passing Rushing Passing Rushing R	587/389 66.3 8 58/43.4 595/835 13/4 49 16 32 1 1 3 4 9 5 16 45/47 37/ 0/0 0 0 0 0/0 0 0 0 0/0 0 0 0 0/0 0 0 0 0/0 0 0 0 0/0 0 0 0/0 0	590/367 62.2 12 67/44.9 67/39.8 111/1035 19/6 33 6 24 3 OT TOTAL 0 458 0 296 is 5 TP 40 0 1566 //0 0 60 //0 0 50 //0 0 48 //0 0 48 //0 0 30 //0 0 30 //0 0 30 //0 0 30 //0 0 30 //0 0 30 //0 0 30 //0 0 30 //0 0 30 //0 0 30 //0 0 30 //0 0 30 //0 0 30 //0 0 30 //0 0 30 //0 0 30 //0 0 30	Chung Lee J. Jones McCourty Patriots Opponents PUNTINING Allen 58 Patriots 58 Opponents 67 PUNT RETURNS Amendola Reedy Chung Patriots Opponents KICK RETURNS	1 1 1 1 1 1 1 1 1 1 1 1 1 1 1 1 1 1 1	30 8 8 6 0 114 63 AVG NE 43.4 40 44.9 39 FC 18 0 3 21 14 YDS	30.0 8.0 6.0 0.0 9.5 7.9 87 TB 0.5 3 1.5 3 2.8 4 97DS 231 32 0 263 105	30 8 6 0 39 29 24 6 24 6 8.6 8.0 0.0 8.2 4.6	0 0 0 0 0 1 1	Dont'a Hightower (1), Deatrich Wise Jr. (1): LB Elandon Roberts(14), Kyle Van Noy (12), Dont'a Hightower (4), David Harris (6), Marquis Flowers (2), Eric Lee (2), Cassius Marsh (1), Trevor Reiliy (1): D8 Jonathan Jones (4), Duron Harmon (2), Eric Rowe (2), Jordan Richards (1): LCB Malcolm Butler (15), Eric Rowe (1); RCB Stephon Gilmore (13), Johnson Bademosi (3): S Devin McCounty (16), Patrick Chung (11), Jordan Richards (4), Duron Harmon (1). 2015 Coaching Staff: Steve Belichick, Safeties; Josh Boyer, Cornerbacks; Moses Cabrera, Head Strength and Conditioning; Nick Caley, Tight Ends; Brendan Daly, Defensive Line; Ivan Fears, Running Backs; Brian Flores, Linebackers; James Hardy, Assistant Strength and Conditioning; Joe Judge, Special Teams; Josh McDaniels, Offensive Coordinator/Quarterbacks; Chad O'Shea, Wide Receivers; Matt Patricia, Defensive Coordinator; Dante Scarmecchia, Offensive Line; Jerry Schuplinski, Assistant Quarterbacks; Ray Ventrone, Assistant Special Teams. Pro Bowl (6): Tom Brady (13), James Develin (1), Rob
Attempts/Completions Completion Pt. Had Intercepted PUNTS/AVERAGE NET PUNTING AVG. PENALTIES/VARDS FUNBLES/BALL LOST TOUCHDOWNS Rushing Passing Returns SCORE BY PERIODS 1 2 Patriots 92 27 Opponents 92 27 Opponents 92 27 SCORING 7D Ru Pa Gostkowski 0 0 0 0 Lewis 10 6 3 3 Gronkowski 8 5 36 Gronkowski 8 5 36 Gooks 7 0 7 0 Gillislisee 5 0 5 0 Goldse 7 0 7 7 Gillislisee 5 0 5 0 Goldse 7 0 7 7 Gillislisee 5 0 5 0 Goldse 7 0 7 7 Hogan 5 0 5 0 5 Goldse 7 0 7 7 Hogan 5 0 5 0 5 Hog	587/389 66.3 8 58/43.4 5 95/835 13/4 49 16 32 1 1 3 4 49 96 91 45/7 37/6 0/0 0 0 0 0 0 0 0 0 0 0 0 0 0 0 0 0 0	590/367 62.2 12 67/44.9 67/39.8 111/1035 19/6 33 6 6 24 3 07 TOTAL 0 458 0 296 5 S PP 40 0 156 0/0 0 50 0/0 0 444 0/0 0 30 0/0 0 444 0/0 0 30 0/0 0 18	Chung Lee J. Jones McCourty Patriots Opponents PUNTING S8 Opponents 67 PUNT RETURNS Amendola Reedy Chung Patriots Opponents KICK RETURNS D. Lewis	1 1 1 1 1 1 1 1 1 1 1 1 1 1 1 1 1 1 1	30 8 6 0 114 63 344 40.9 39 FC 18 0 3 21 14	30.0 8.0 6.0 0.0 9.5 7.9 ET TB 0.5 3.5 3.8 4 YDS 231 32 0 263 105	30 8 6 0 39 29 24 6 24 6 8.6 8.0 0.0 8.2 4.6	0 0 0 0 0 1 1	Dont'a Hightower (1), Deatrich Wise Jr. (1): LB Elandon Roberts(14), Kyle Van Noy (12), Dont'a Hightower (4), David Harris (6), Marquis Flowers (2), Eric Lee (2), Cassius Marsh (1), Trevor Reilly (1): DB Jonathan Jones (4), Duron Harmon (2), Eric Rowe (2), Jordan Richards (1): LDB Malcolm Butler (15), Eric Rowe (1); RCB Stephon Gilmore (13), Johnson Bademosi (3): S Devin McCourty (16), Patrick Chung (11), Jordan Richards (4), Duron Harmon (1). 2015 Coaching Staff: Steve Belichick, Safeties; Josh Boyer, Cornerbacks; Moses Cabrera, Head Strength and Conditioning; Nick Caley, Tight Ends; Brendan Daly, Defensive Line; Ivan Fears, Running Backs; Brian Flores, Linebackers; James Hardy, Assistant Strength and Conditioning; Joe Judge, Special Teams; Josh McDaniels, Offensive Coordinator/Quarterbacks; Chad O'Shea, Wide Receivers; Matt Patricia, Defensive Coordinator; Dante Scarnecchia, Offensive Line; Jerry Schuplinski, Assistant Quarterbacks; Ray Ventrone, Assistant Special Teams. Pro Bowl (6): Tom Brady (13), James Develin (1), Rob Gronkowski (5), Devin McCourty (4), ST Matthew Slater
Attempts/Completions Completion Pt. Had Intercepted PUNTS/AVERAGE NET PUNTING AVG. PENALTIES/VARDS RUSHING Resturns SCORE BY PERIODS 1 2 Patriots 92 17 Opponents 92 17 Opponents 92 17 Opponents 92 17 Opponents 92 17 Opponents 92 17 Opponents 92 17 Opponents 92 17 Opponents 92 17 Opponents 92 17 Opponents 93 1 2 October 94 18 18 18 18 18 18 18 18 18 18 18 18 18	587/389 66.3 8 58/43.4 8 58/43.5 95/835 13/4 49 16 32 1 1 3 49 96 91 3 51 85	590/367 62.2 12 67/44.9 67/39.8 111/1035 1996 624 33 07 107AL 0 458 0 296 10 0 650 1/0 0 650 1/0 0 458 1/0 0 444 1/0 0 444 1/0 0 444 1/0 0 30 1/0 0 30 1/0 0 12 1/0 0 62 1/0 0 62 1/0 0 63 1/0 0 64 1/0 0	Chung Lee J. Jones McCourty Patriots Opponents PUNTING Allen 58 Patriots 58 Opponents 67 PUNT RETURNS Amendola Reach Patriots Opponents KICK RETURNS M. Lewis McCourty	1 1 1 1 1 1 1 1 1 1 1 1 1 1 1 1 1 1 1	30 8 6 0 114 63 AVG NE 43.4 40 43.4 40 43.4 40 18 0 3 21 14 YDS 570 15	30.0 8.0 6.0 0.0 9.5 7.9 ET TB 0.5 32 32 0 263 105 AVG 24.8 7.5	30 8 6 0 39 29 29 24 6 23 6 8.6 8.0 0.0 8.2 4.6 103t 12	0 0 0 0 0 1 1	Dont'a Hightower (1), Deatrich Wise Jr. (1): LB Elandon Roberts(14), Kyle Van Noy (12), Dont'a Hightower (4), David Harris (6), Marquis Flowers (2), Eric Lee (2), Cassius Marsh (1), Trevor Reiliy (1): D8 Jonathan Jones (4), Duron Harmon (2), Eric Rowe (2), Jordan Richards (1): LCB Malcolm Butler (15), Eric Rowe (1); RCB Stephon Gilmore (13), Johnson Bademosi (3): S Devin McCourty (16), Patrick Chung (11), Jordan Richards (4), Duron Harmon (1). 2015 Coaching Staff: Steve Belichick, Safeties; Josh Boyer, Cornerbacks; Moses Cabrera, Head Strength and Conditioning; Nick Caley, Tight Ends; Brendan Daly, Defensive Line; Ivan Fears, Running Backs; Brian Flores, Linebackers; James Hardy, Assistant Strength and Conditioning; Joe Judge, Special Teams; Josh McDaniels, Offensive Coordinator/Quarterbacks; Chad O'Shea, Wide Receivers; Matt Patricia, Defensive Coordinator; Dante Scarmecchia, Offensive Line; Jerry Schuplinski, Assistant Quarterbacks; Ray Ventrone, Assistant Special Teams. Pro Bowl (6): Tom Brady (13), James Develin (1), Rob
Attempts/Completions Completion Pt. Had Intercepted PUNTS/AVERAGE NET PUNTING AVG. PENALTIES/VARDS FUMBLES/BALL LOST TOUCHDOWNS Rushing Passing Returns SCORE BY PERIODS 1 2 Patriots 52 29 17: Opponents 52 2 17: Opponents 62 9 18: Copponents 62 9 18: Gostkowski 0 0 0 0 D. Lewis 10 6 3 0 Gronkowski 8 0 8 6 Gostkowski 10 6 3 0 Gronkowski 8 0 8 6 Gostkowski 9 0 0 0 Godilisiee 5 5 0 0 Hogan 5 0 5 0 White 3 0 3 0 Amendola 2 0 2 0 D. Allen 1 0 1 0 D. Allen 1 0 1 0 D. Allen 1 0 0 0 D.	587/389 66.3 8 8 58/43.4 8 9 16 17 18 18 18 18 18 18 18 18 18 18 18 18 18	590/367 62.2 12 67/44.9 67/34.9 67/34.9 111/1035 1996 33 6 6 24 3 07 TOTAL 0 458 0 296 7 5 S PP 40 0 156 0/0 0 50 0/0 0 50 0/0 0 50 0/0 0 50 0/0 0 50 0/0 0 156 0/0 0	Chung Lee J. Jones McCourty Patriots Opponents PUNTING Allen 58 Patriots 58 Opponents 67 PUNT RETURNS Amendola Reedy Chung Patriots Opponents KICK RETURNS D. Lewis McCourty Amendola	1 1 1 1 1 1 1 1 1 1 1 1 1 1 1 1 1 1 1	30 8 6 0 114 63 AVG NE 43.4 40 44.9 39 FC 18 0 3 21 14 YDS 570 15 16	30.0 8.0 6.0 0.0 9.5 7.9 ET TB 0.5 3 3.5 3 3.8 4 YDS 231 32 0 263 105 AVG 24.8 7.5 16.0	30 8 6 0 39 29 29 24 6 23 6 8.6 8.0 0.0 8.2 4.6 103t 12 16	0 0 0 0 0 1 1	Dont'a Hightower (1), Deatrich Wise Jr. (1): LB Elandon Roberts(14), Kyle Van Noy (12), Dont'a Hightower (4), David Harris (6), Marquis Flowers (2), Eric Lee (2), Cassius Marsh (1), Trevor Reilly (1): DB Jonathan Jones (4), Duron Harmon (2), Eric Rowe (2), Jordan Richards (1): LDB Malcolm Butler (15), Eric Rowe (1); RCB Stephon Gilmore (13), Johnson Bademosi (3): S Devin McCourty (16), Patrick Chung (11), Jordan Richards (4), Duron Harmon (1). 2015 Coaching Staff: Steve Belichick, Safeties; Josh Boyer, Cornerbacks; Moses Cabrera, Head Strength and Conditioning; Nick Caley, Tight Ends; Brendan Daly, Defensive Line; Ivan Fears, Running Backs; Brian Flores, Linebackers; James Hardy, Assistant Strength and Conditioning; Joe Judge, Special Teams; Josh McDaniels, Offensive Coordinator/Quarterbacks; Chad O'Shea, Wide Receivers; Matt Patricia, Defensive Coordinator; Dante Scarnecchia, Offensive Line; Jerry Schuplinski, Assistant Quarterbacks; Ray Ventrone, Assistant Special Teams. Pro Bowl (6): Tom Brady (13), James Develin (1), Rob Gronkowski (5), Devin McCourty (4), ST Matthew Slater
Attempts/Completions Completion Pt. Had Intercepted PUNTS/AVERAGE RET PUNTIS/AVERAGE RET PUNTIG AVG. PENALTIES/YARDS FUNDETS/ARDS FUNDETS/ARDS Rushing Returns SCORE BY PERIODS 1 2 Patriots 92 17 Opponents 62 9: COOR BY PERIODS 1 2 SCORING TD Ru Pa R GOStKOWSKI 0 0 0 0 D. Lewis 10 6 3 0 GOSTONOWSKI 8 0 8 0 BURCHAGE 8 5 3 0 COOKS 7 0 7 0 GIIIISIE 5 5 0 0 GOGIIISIE 5 5 0 0 Hogan 5 0 5 0 Hogan 5 0 5 0 Hogan 5 0 5 0 Hogan 5 0 5 0 Hogan 5 0 5 0 Hogan 5 0 0 0 Lewis 0 0 0 0 R Amendola 2 0 2 0 Lallen 1 0 1 0 Lallen 1 0 1 0 Lallen 1 0 0 0 Lewis 0 0 0 0 Lewis 0 0 0 0 R Amendola 2 0 0 0 R Amendola 2 0 0 0 R Amendola 4 0 0 0 0 R Amendola 5 0 0 0 0 R Amendola 5 0 0 0 0 R Amendola 6 0 0 0 0 R Amendola 7 0 0 0 0 R Amendola 7 0 0 0 0 R Amendola 9 0 0 0 0 R Amendola 9 0 0 0 0 R Amendola 9 0 0 0 0 R Amendola 9 0 0 0 0 R Amendola 9 0 0 0 0 R Amendola 9 0 0 0 0 R Amendola 9 0 0 0 0 R Amendola 9 0 0 0 0 R Amendola 9 0 0 0 0 R Amendola 9 0 0 0 0 R Amendola 9 0 0 0 0 R Amendola 9 0 0 0 0 R Amendola 9 0 0 0 0 R Amendola 9 0 0 0 0 R Amendola 9 0 0 0 0 0 R Amendola 9 0 0 0 0 0 R Amendola 9 0 0 0 0 0 R Amendola 9 0 0 0 0 0 0 R Amendola 9 0 0 0 0 0 0 0	587(389) 66.3 8 8 584(34.5 584(34.5 595/835 13/4 49 13 21 3 4 9 96 91 3 51 85 1 45/47 37/ 0/0 0	590/367 62.2 12 67/34.9 67/39.8 111/1035 19/6 33 6 6 24 3 00 458 00 296 (5 5 IP 40 0 156 (70 0 66 (70 0 0 60 (70 0 0 44 (70 0 0 45 (70 0 0 45 (70 0 0 45 (70 0 0 45 (70 0 0 16 (Chung Lee J. Jones McCourty Patriots Opponents PUNTING Allen 58 Opponents 67 PUNT RETURNS Amendola Reedy Chung Patriots Opponents KICK RETURNS D. Lewis McCourty Amendola Burkhead	1 1 1 1 1 1 1 1 1 1 1 1 1 1 1 1 1 1 1	30 8 6 0 114 63 43.4 443.4 44.9 39 FC 18 0 3 21 14 YDS 570 15 16 17	30.0 8.0 6.0 0.0 9.5 7.9 ET TB 0.5 3 3.5 3 3.8 4 YDS 231 32 0 263 105 AVG 24.8 7.5 16.0 17.0	300 8 6 0 39 29 29 24 6 23 6 8.6 8.0 0.0 8.2 4.6 LG 103t 12 16 17	0 0 0 0 0 1 1 1 6 BLK 10 0 0 0 1 3 0 0 0 1 1 1 0 0 0 1 1 1 0 0 0 0	Dont'a Hightower (1), Deatrich Wise Jr. (1): LB Elandon Roberts(14), Kyle Van Noy (12), Dont'a Hightower (4), David Harris (6), Marquis Flowers (2), Eric Lee (2), Cassius Marsh (1), Trevor Reilly (1): DB Jonathan Jones (4), Duron Harmon (2), Eric Rowe (2), Jordan Richards (1): LDB Malcolm Butler (15), Eric Rowe (1); RCB Stephon Gilmore (13), Johnson Bademosi (3): S Devin McCourty (16), Patrick Chung (11), Jordan Richards (4), Duron Harmon (1). 2015 Coaching Staff: Steve Belichick, Safeties; Josh Boyer, Cornerbacks; Moses Cabrera, Head Strength and Conditioning; Nick Caley, Tight Ends; Brendan Daly, Defensive Line; Ivan Fears, Running Backs; Brian Flores, Linebackers; James Hardy, Assistant Strength and Conditioning; Joe Judge, Special Teams; Josh McDaniels, Offensive Coordinator/Quarterbacks; Chad O'Shea, Wide Receivers; Matt Patricia, Defensive Coordinator; Dante Scarnecchia, Offensive Line; Jerry Schuplinski, Assistant Quarterbacks; Ray Ventrone, Assistant Special Teams. Pro Bowl (6): Tom Brady (13), James Develin (1), Rob Gronkowski (5), Devin McCourty (4), ST Matthew Slater
Attempts/Completions Completion Pt. Had Intercepted PUNTS/AVERAGE NET PUNTING AVG. PENALTIES/VARDS FUNBLES/SBALL LOST TOUCHDOWNS Rushing Passing Returns SCORE BY PERIODS 1 2 Patriots 92 27 Opponents 62 99 SCORING TD Ru Pa R Gostkowski 0	587/389 66.3 8 58/43.4 58/43.4 595/835 133/4 49 16 32 1 1 3 41 3 96 91 3 51 85 F PAT F6 45/77 60/0 00 00/0 0	590/367 62.2 12 67/44.9 67/39.8 111/1035 1996 33 66 24 3 07 TOTAL 0 9458 0 296 5 S P 40 0 1560 7/0 0 660 7/0 0 50 7/0 0 444 7/0 0 30 7/0 0 444 7/0 0 30 7/0 0 18 7/0 0 18 7/0 0 12 7/0	Chung Lee J. Jones McCourty Patriots Opponents PUNTING Allen 58 Patriots 58 Opponents 67 PUNT RETURNS Amendola Reendy Patriots Opponents KICK RETURNS D. Lewis McCourty Amendola Chung	1 1 1 1 1 1 1 1 1 1 1 1 1 1 1 1 1 1 1	30 8 6 6 0 114 63 424 40 43.4 40 44.9 39 FC 18 0 3 21 114 YDS 570 15 166 17 4 9	30.0 8.0 6.0 0.0 9.5 7.9 ET IB 0.5 3 1.5 3 2.8 4 YDS 231 32 0 263 105 AVG 24.8 7.5 16.0 4.0	30 8 6 0 39 29 29 24 6 23 6 8.6 8.0 0.0 8.2 4.6 103t 12 16 17 4	0 0 0 0 1 1	Dont'a Hightower (1), Deatrich Wise Jr. (1): LB Elandon Roberts(14), Kyle Van Noy (12), Dont'a Hightower (4), David Harris (6), Marquis Flowers (2), Eric Lee (2), Cassius Marsh (1), Trevor Reilly (1): DB Jonathan Jones (4), Duron Harmon (2), Eric Rowe (2), Jordan Richards (1): LDB Malcolm Butler (15), Eric Rowe (1); RCB Stephon Gilmore (13), Johnson Bademosi (3): S Devin McCourty (16), Patrick Chung (11), Jordan Richards (4), Duron Harmon (1). 2015 Coaching Staff: Steve Belichick, Safeties; Josh Boyer, Cornerbacks; Moses Cabrera, Head Strength and Conditioning; Nick Caley, Tight Ends; Brendan Daly, Defensive Line; Ivan Fears, Running Backs; Brian Flores, Linebackers; James Hardy, Assistant Strength and Conditioning; Joe Judge, Special Teams; Josh McDaniels, Offensive Coordinator/Quarterbacks; Chad O'Shea, Wide Receivers; Matt Patricia, Defensive Coordinator; Dante Scarnecchia, Offensive Line; Jerry Schuplinski, Assistant Quarterbacks; Ray Ventrone, Assistant Special Teams. Pro Bowl (6): Tom Brady (13), James Develin (1), Rob Gronkowski (5), Devin McCourty (4), ST Matthew Slater
Attempts/Completions Completion Pt. Had Intercepted PUNTS/AVERAGE RET PUNTIS/AVERAGE RET PUNTIG AVG. PENALTIES/YARDS FUNDETS/ARDS FUNDETS/ARDS Rushing Returns SCORE BY PERIODS 1 2 Patriots 92 17 Opponents 62 9: COOR BY PERIODS 1 2 SCORING TD Ru Pa R GOStKOWSKI 0 0 0 0 D. Lewis 10 6 3 0 GOSTONOWSKI 8 0 8 0 BURCHAGE 8 5 3 0 COOKS 7 0 7 0 GIIIISIE 5 5 0 0 GOGIIISIE 5 5 0 0 Hogan 5 0 5 0 Hogan 5 0 5 0 Hogan 5 0 5 0 Hogan 5 0 5 0 Hogan 5 0 5 0 Hogan 5 0 0 0 Lewis 0 0 0 0 R Amendola 2 0 2 0 Lallen 1 0 1 0 Lallen 1 0 1 0 Lallen 1 0 0 0 Lewis 0 0 0 0 Lewis 0 0 0 0 R Amendola 2 0 0 0 R Amendola 2 0 0 0 R Amendola 4 0 0 0 0 R Amendola 5 0 0 0 0 R Amendola 5 0 0 0 0 R Amendola 6 0 0 0 0 R Amendola 7 0 0 0 0 R Amendola 7 0 0 0 0 R Amendola 9 0 0 0 0 R Amendola 9 0 0 0 0 R Amendola 9 0 0 0 0 R Amendola 9 0 0 0 0 R Amendola 9 0 0 0 0 R Amendola 9 0 0 0 0 R Amendola 9 0 0 0 0 R Amendola 9 0 0 0 0 R Amendola 9 0 0 0 0 R Amendola 9 0 0 0 0 R Amendola 9 0 0 0 0 R Amendola 9 0 0 0 0 R Amendola 9 0 0 0 0 R Amendola 9 0 0 0 0 R Amendola 9 0 0 0 0 0 R Amendola 9 0 0 0 0 0 R Amendola 9 0 0 0 0 0 R Amendola 9 0 0 0 0 0 0 R Amendola 9 0 0 0 0 0 0 0	587/389 66.3 8 58/43.4 58/43.4 595/835 133/4 49 16 32 1 1 3 41 3 96 91 3 51 85 F PAT F6 45/77 60/0 00 00/0 0	590/367 62.2 12 67/44.9 67/39.8 111/1035 1996 33 66 24 3 07 TOTAL 0 9458 0 296 5 S P 40 0 1560 7/0 0 660 7/0 0 50 7/0 0 444 7/0 0 30 7/0 0 444 7/0 0 30 7/0 0 18 7/0 0 18 7/0 0 12 7/0	Chung Lee J. Jones McCourty Patriots Opponents PUNTING Allen 58 Patriots 58 Opponents 67 PUNT RETURNS Amendola Reedy Chung Patriots Opponents KICK RETURNS D. Lewis McCourty Amendola Burkhead Chung Patriots	1 1 1 1 1 1 1 1 1 1 1 1 1 1 1 1 1 1 1	30 8 6 6 0 114 63 AVG NVE 143.4 404 33.4 404 44.9 39 FC 18 0 3 21 14 YDS 570 15 16 17 4 622	30.0 8.0 6.0 0.0 9.5 7.9 ET TB 0.5 3 3.5 3 3.8 4 YVDS 231 32 0 263 105 16.0 17.0 4.0 22.2	300 8 6 0 39 29 29 29 6 24 6 8.6 8.0 0.0 8.2 4.6 103t 12 16 17 4 103t 17 4 103t 17 10 10 10 10 10 10 10 10 10 10 10 10 10	0 0 0 0 0 1 1 1 1 6 BLK 10 0 0 0 1 1 1 1 0 0 0 0 1 1	Dont'a Hightower (1), Deatrich Wise Jr. (1); LB Elandon Roberts(14), Kyle Van Noy (12), Dont'a Hightower (4), David Harris (6), Marquis Flowers (2), Eric Lee (2), Cassius Marsh (1), Trevor Reilly (1); DB Jonathan Jones (4), Duron Harmon (2), Eric Rowe (2), Jordan Richards (1); LCB Malcolm Butler (15), Eric Rowe (1); RCB Stephon Gilmore (13), Johnson Bademosi (3); S Devin McCourty (16), Patrick Chung (11), Jordan Richards (4), Duron Harmon (1). 2015 Coaching Staff: Steve Belichick, Safeties; Josh Boyer, Cornerbacks; Moses Cabrera, Head Strength and Conditioning; Nick Caley, Tight Ends; Brendan Daly, Defensive Line; Ivan Fears, Running Backs; Brian Flores, Linebackers; James Hardy, Assistant Strength and Conditioning; Joe Judge, Special Teams; Josh McDaniels, Offensive Coordinator/Quarterbacks; Chad O'Shea, Wide Receivers; Matt Patricia, Defensive Coordinator; Dante Scarnecchia, Offensive Line; Jerry Schuplinski, Assistant Quarterbacks; Ray Ventrone, Assistant Special Teams. Pro Bowl (6): Tom Brady (13), James Develin (1), Rob Gronkowski (5), Devin McCourty (4), ST Matthew Slater
Attempts/Completions Completion Pt. Had intercepted PUNTS/AVERAGE NET PUNTIS/AVERAGE NET PUNTIS/AVERAGE NET PUNTIS/AVERAGE NET PUNTIS AVERAGE RUSTIOUCHDOWNS Rushing Passing Rushing Passing Rushing Passing Rushing Passing Rushing Rushing Passing Rushing Rushing Passing Rushing R	587/389 66.3 8 58/43.4 58/43.4 595/835 133/4 49 16 32 1 1 3 41 3 96 91 3 51 85 F PAT F6 45/77 60/0 00 00/0 0	590/367 62.2 12 67/44.9 67/39.8 111/1035 1996 33 66 24 3 07 TOTAL 0 9458 0 296 5 S P 40 0 1560 7/0 0 660 7/0 0 50 7/0 0 444 7/0 0 30 7/0 0 444 7/0 0 30 7/0 0 18 7/0 0 18 7/0 0 12 7/0	Chung Lee J. Jones McCourty Patriots Opponents PUNTING Allen 58 Patriots 58 Opponents 67 PUNT RETURNS Amendola Reendy Patriots Opponents KICK RETURNS D. Lewis McCourty Amendola Chung	1 1 1 1 1 1 1 1 1 1 1 1 1 1 1 1 1 1 1	30 8 6 6 0 114 63 424 40 43.4 40 44.9 39 FC 18 0 3 21 114 YDS 570 15 166 17 4 9	30.0 8.0 6.0 0.0 9.5 7.9 ET IB 0.5 3 1.5 3 2.8 4 YDS 231 32 0 263 105 AVG 24.8 7.5 16.0 4.0	30 8 6 0 39 29 29 24 6 23 6 8.6 8.0 0.0 8.2 4.6 103t 12 16 17 4	0 0 0 0 1 1	Dont'a Hightower (1), Deatrich Wise Jr. (1): LB Elandon Roberts(14), Kyle Van Noy (12), Dont'a Hightower (4), David Harris (6), Marquis Flowers (2), Eric Lee (2), Cassius Marsh (1), Trevor Reilly (1): DB Jonathan Jones (4), Duron Harmon (2), Eric Rowe (2), Jordan Richards (1): LDB Malcolm Butler (15), Eric Rowe (1); RCB Stephon Gilmore (13), Johnson Bademosi (3): S Devin McCourty (16), Patrick Chung (11), Jordan Richards (4), Duron Harmon (1). 2015 Coaching Staff: Steve Belichick, Safeties; Josh Boyer, Cornerbacks; Moses Cabrera, Head Strength and Conditioning; Nick Caley, Tight Ends; Brendan Daly, Defensive Line; Ivan Fears, Running Backs; Brian Flores, Linebackers; James Hardy, Assistant Strength and Conditioning; Joe Judge, Special Teams; Josh McDaniels, Offensive Coordinator/Quarterbacks; Chad O'Shea, Wide Receivers; Matt Patricia, Defensive Coordinator; Dante Scarnecchia, Offensive Line; Jerry Schuplinski, Assistant Quarterbacks; Ray Ventrone, Assistant Special Teams. Pro Bowl (6): Tom Brady (13), James Develin (1), Rob Gronkowski (5), Devin McCourty (4), ST Matthew Slater
Attempts/Completions Completion Pt. Had Intercepted PUNTS/AVERAGE RET PUNTING AVG. PENALTIES/YARDS FUNDED Restring Restrins SCORE BY PERIODS 1 2 Patriots 92 17 Opponents 62 99 SCORING TD Ru Pa R Gostkowski 0 0 0 0 10	587(389 66.3 8 8 58/43.4 5 8 58/40.5 95/835 13/4 49 16 32 2 1 1 1 1 1 1 1 1 1 1 1 1 1 1 1 1 1	590/367 62.2 12 67/44.9 67/39.8 111/1035 1996 33 6 624 3 07 107kL 0 458 0 296 (// 0 0 56 (// 0 0 56 (// 0 0 50 (// 0 0 30	Chung Lee J. Jones McCourty Patriots Opponents PUNTING MO Allen S8 Patriots 58 Opponents 67 PUNT RETURNS Amendola Reedy Chung Patriots Opponents KICK RETURNS D. Lewis McCourty Amendola Burkhead Chung Patriots Opponents	1 1 1 1 1 1 1 1 1 1 1 1 1 1 1 1 1 1 1	30 8 6 0 114 63 423.4 40 44.9 39 FC 18 0 3 21 14 YDS 570 15 16 17 42.2 1095	30.0 8.0 6.0 0.0 9.5 7.9 ET TB 0.5 3 3.5 3 3.8 4 YVDS 231 32 0 263 105 16.0 17.0 4.0 22.2	30 8 6 0 39 29 IN20 L 24 6 23 6 8.6 8.0 0.0 8.2 4.6 103t 12 16 17 4 103t 34	0 0 0 0 1 1 1 6 6 BLK 0 0 0 0 13 0 0 0 0 16 0 0 16 0 0 16 0 0 0 1 0 0 0 0	Dont'a Hightower (1), Deatrich Wise Jr. (1): LB Elandon Roberts(14), Kyle Van Noy (12), Dont'a Hightower (4), David Harris (6), Marquis Flowers (2), Eric Lee (2), Cassius Marsh (1), Trevor Reilly (1): D8 Jonathan Jones (4), Duron Harmon (2), Eric Rowe (2), Jordan Richards (1): LD8 Malcolm Butler (15), Eric Rowe (1): RCB Stephon Gilmore (13), Johnson Bademosi (3): S Devin McCountly (16), Patrick Chung (11), Jordan Richards (4), Duron Harmon (1). 2015 Coaching Staff: Steve Belichick, Safeties; Josh Boyer, Cornerbacks; Moses Cabrera, Head Strength and Conditioning; Nick Caley, Tight Ends; Brendan Daly, Defensive Line; Ivan Fears, Running Backs; Brian Flores, Linebackers; James Hardy, Assistant Strength and Conditioning; Joe Judge, Special Teams; Josh McDaniels, Offensive Coordinator/Quarterbacks; Chad O'Shea, Wide Receivers; Matt Patricia, Defensive Coordinator; Dante Scamecchia, Offensive Line; Jerry Schuplinski, Assistant Quarterbacks; Ray Ventrone, Assistant Special Teams. Pro Bowl (6): Tom Brady (13), James Develin (1), Rob Gronkowski (5), Devin McCourty (4), ST Matthew Slater (7), Nate Solder (1).
Attempts/Completions Completion Pt. Had Intercepted PUNTS/AVERAGE NET PUNTING AVG. PENALIES/YARDS RUSHING AVG. PENALIES/YARDS RUSHING PASSING Returns SCORE BY PERIODS 1 27 Opponents 92 27 Opponents 92 27 Opponents 92 27 Opponents 92 27 Opponents 92 27 Opponents 93 6 2 9 SCORING 7 7 Ru Pa R Gostskowski 0 0 0 0 0 Opponents 9 5 5 0 0 Opponents 9 5 5 5 0 0 Opponents 9 7 0 7 0 Opponents 9 7 0 7 0 Opponents 9 7 0 7 0 Opponents 9 7 0 0 0 Opponents 9 0 0 0 0 Opponents 9 0 0 0 0 Opponents 9 0 0 0 0 Opponents 9 0 0 0 0 Opponents 9 1 2 2 Opponents 9 1 2 2 Opponents 1-2 Opponents	587/389 66.3 8 58/43.4 58/43.4 59/835 13/4 49 16 32 1 1 3 4 9 96 91 3 51 85 t PAI F6 45/47 37/ 0/0 0 0 0/0 0	590/367 62.2 12 67/44.9 67/39.8 111/1035 19/6 33 6 6 24 3 07 TOTAL 0 458 0 296 6 5 5 TP 40 0 156 0/0 0 50 0/0 0 448 0/0 0 0 444 0/0 0 0 30 0/0 0 18 0/0 0 12 0/0 0 0 12 0/0 0 0 0 0 0 0 0 0 0 0 0 0 0 0 0 0 0 0	Chung Lee J. Jones McCourty Patriots Opponents PUNTING Allen 58 Patriots 58 Opponents 67 PUNT RETURNS Amendola Redy Chung Patriots Opponents KICK RETURNS D. Lewis McCourty Amendola Buthead Chung Patriots Opponents CMP% YEL CMP% YEL CMP% YEL CMP% YEL CMP% MCCOURTY CMP CMP YEL CMP RETURNS D. Lewis MCCOURTY Amendola Buthead Chung Patriots Opponents	1 1 1 1 1 1 1 1 1 1 1 1 1 1 1 1 1 1 1	30 8 8 6 0 0 114 63 21 14 43.4 40 39 FC 18 0 3 21 14 YDS 570 15 16 622 1095	30.0 8.0 6.0 0.0 9.5 7.9 ET TB 0.5 3 3.5 3 3.8 4 YVDS 231 32 0 263 105 16.0 17.0 4.0 22.2	30 8 6 0 0 39 29 24 6 23 6 8.6 8.0 0.0 8.2 4.6 103t 12 16 17 4 103t 34	0 0 0 0 1 1	Dont'a Hightower (1), Deatrich Wise Jr. (1): LB Elandon Roberts(14), Kyle Van Noy (12), Dont'a Hightower (4), David Harris (6), Marquis Flowers (2), Eric Lee (2), Cassius Marsh (1), Trevor Reiliy (1): D8 Jonathan Jones (4), Duron Harmon (2), Eric Rowe (2), Jordan Richards (1); LGB Malcolm Butler (15), Eric Rowe (1); RCB Stephon Gilmore (13), Johnson Bademosi (3); S Devin McCourty (16), Patrick Chung (11), Jordan Richards (4), Duron Harmon (1). 2015 Coaching Staff: Steve Belichick, Safeties; Josh Boyer, Cornerbacks; Moses Cabrera, Head Strength and Conditioning; Nick Caley, Tight Ends; Brendan Daly, Defensive Line; Ivan Fears, Running Backs; Brian Flordy, Assistant Strength and Conditioning; Joe Judge, Special Teams; Josh McDaniels, Climebackers; Matt Patricia, Defensive Coordinator; Dante Scamecchia, Offensive Line; Jerry Schuplinski, Assistant Quarterbacks; Ray Ventrone, Assistant Special Teams. Pro Bowl (6): Tom Brady (13), James Develin (1), Rob Gronkowski (5), Devin McCourty (4), ST Matthew Slater (7), Nate Solder (1).
Attempts/Completions Completion Pt. Add Intercepted PUNTS/AVERAGE NET PUNTIS/AVERAGE NET PUNTIS/AVERAGE NET PUNTIS/AVERAGE NET PUNTIS/AVERAGE NET PUNTIS/AVERAGE Rushing Passing Rushing Passing Passing Rushing Rushi	587(38) 66.83 66.83 8 8 8 8 8 95(40.45) 95(835) 1334 49 16 96 91 3 51 85 85 87 100 000 000 000 000 000 000 000 000 00	590/367 62.2 12 67/349.8 111/1036 1996 624 33 07 TOTAL 0 458 0 296 65 1P6 00 0 60 00 0 50 00 0 448 00 0 60 00 0 50 00 0 448 00 0 60 00 0 50 00 0 448 00 0 12 0	Chung Lee J. Jones McCourty Patriots Opponents PUNTING Allen 58 Patriots 58 Opponents 67 PUNT RETURNS Amendola Reedy Chung Patriots Opponents KICK RETURNS D. Lewis McCourty Amendola Burkhead Chung Patriots Opponents CMP% 472 66.3	1 1 1 1 1 1 1 1 1 1 1 1 1 1 1 1 1 1 1	30 8 8 6 0 0 114 63 2 14 40 9 39 FC 18 0 3 2 1 14	30.0 8.0 6.0 0.0 9.5 7.9 ET TB 0.5 3 3.5 3 3.8 4 YVDS 231 32 0 263 105 16.0 17.0 4.0 22.2	30 8 6 6 0 9 29 29 24 6 23 6 8.6 8.0 0.0 8.2 4.6 103t 12 16 17 4 103t 34 7D% 5.5	0 0 0 0 0 1 1 1 1 1 1 1 1 1 1 1 1 1 1 1	Dont'a Hightower (1), Deatrich Wise Jr. (1): LB Elandon Roberts(14), Kyle Van Noy (12), Dont'a Hightower (4), David Harris (6), Marquis Flowers (2), Eric Lee (2), Cassius Marsh (1), Trevor Reilly (1): D8 Jonathan Jones (4), Duron Harmon (2), Eric Rowe (2), Jordan Richards (1): LCB Malcolm Butler (15), Eric Rowe (1); RCB Stephon Gilmore (13), Johnson Bademosi (3): S Devin McCourty (16), Patrick Chung (11), Jordan Richards (4), Duron Harmon (1). 2015 Coaching Staff: Steve Belichick, Safeties; Josh Boyer, Cornerbacks; Moses Cabrera, Head Strength and Conditioning; Nick Caley, Tight Ends; Brendan Daly, Defensive Line; Ivan Fears, Running Backs; Brian Flores, Linebackers; James Hardy, Assistant Strength and Conditioning; Joe Judge, Special Teams; Josh McDaniels, Offensive Coordinator/Quarterbacks; Chad O'Shea, Wide Receivers; Mart Patricia, Defensive Coordinator; Dante Scarnecchia, Offensive Line; Jerry Schuplinski, Assistant Quarterbacks; Ray Ventrone, Assistant Special Teams. Pro Bowl (6): Tom Brady (13), James Develin (1), Rob Gronkowski (5), Devin McCourty (4), ST Matthew Slater (7), Nate Solder (1).
Attempts/Completions Completion Pt. Had Intercepted PUNTS/AVERAGE NET PUNTING AVG. PENALIES/YARDS RUSHING AVG. PENALIES/YARDS RUSHING PASSING Returns SCORE BY PERIODS 1 27 Opponents 92 27 Opponents 92 27 Opponents 92 27 Opponents 92 27 Opponents 92 27 Opponents 93 6 2 9 SCORING 7 7 Ru Pa R Gostskowski 0 0 0 0 0 Opponents 9 5 5 0 0 Opponents 9 5 5 5 0 0 Opponents 9 7 0 7 0 Opponents 9 7 0 7 0 Opponents 9 7 0 7 0 Opponents 9 7 0 0 0 Opponents 9 0 0 0 0 Opponents 9 0 0 0 0 Opponents 9 0 0 0 0 Opponents 9 0 0 0 0 Opponents 9 1 2 2 Opponents 9 1 2 2 Opponents 1-2 Opponents	587(38) 587(38) 66.83 8 58/43.45 95/835 13/4 49 16 13 21 13/4 996 91 3 51 85 16 45/47 37/4 000 000 000 000 000 000 000 000 000 0	590/367 62.2 12 67/44.9 67/39.8 111/1035 1996 33 6 624 3 07 10714 0 458 0 296 (0 0 60 (0 0 50 (0 0 60 (0 0 0 50 (0 0 0 40) (0 0 30 (0	Chung Lee J. Jones McCourty Patriots Opponents PUNTING Allen 58 Patriots 58 Opponents 67 PUNT RETURNS Amendola Redy Chung Patriots Opponents KICK RETURNS D. Lewis McCourty Amendola Buthead Chung Patriots Opponents CMP% YEL CMP% YEL CMP% YEL CMP% YEL CMP% MCCOURTY CMP CMP YEL CMP RETURNS D. Lewis MCCOURTY Amendola Buthead Chung Patriots Opponents	1 1 1 1 1 1 1 1 1 1 1 1 1 1 1 1 1 1 1	30 8 8 6 0 0 114 63 21 14 43.4 40 39 FC 18 0 3 21 14 YDS 570 15 16 622 1095	30.0 8.0 6.0 0.0 9.5 7.9 ET TB 0.5 3 3.5 3 3.8 4 YVDS 231 32 0 263 105 16.0 17.0 4.0 22.2	30 8 6 0 39 29 INN20 L 24 6 23 6 8.6 8.0 0.0 8.2 4.6 103t 12 16 17 4 103t 34 17D% 5.5 0.0	0 0 0 0 0 1 1 1 6 7D 1 1 0 0 0 0 1 1 0 0 0 0 0 0 0 0 0 0 0	Dont'a Hightower (1), Deatrich Wise Jr. (1): LB Elandon Roberts(14), Kyle Van Noy (12), Dont'a Hightower (4), David Harris (6), Marquis Flowers (2), Eric Lee (2), Cassius Marsh (1), Trevor Reiliy (1): D8 Jonathan Jones (4), Duron Harmon (2), Eric Rowe (2), Jordan Richards (1): LCB Malcolm Butler (15), Eric Rowe (1): RCB Stephon Gilmore (13), Johnson Bademosi (3): S Devin McCountry (16), Patrick Chung (11), Jordan Richards (4), Duron Harmon (1). 2015 Coaching Staff: Steve Belichick, Safeties; Josh Boyer, Cornerbacks; Moses Cabrera, Head Strength and Conditioning; Nick Caley, Tight Ends; Brendan Daly, Defensive Line; Ivan Fears, Running Backs; Brian Flores, Linebackers; James Hardy, Assistant Strength and Conditioning; Joe Judge, Special Teams; Josh McDaniels, Offensive Coordinator/Quarterbacks; Chad O'Shea, Wide Receivers; Matt Patricia, Defensive Coordinator; Dante Scarmecchia, Offensive Line; Jerry Schuplinski, Assistant Quarterbacks; Ray Ventrone, Assistant Special Teams. Pro Bowl (6): Tom Brady (13), James Develin (1), Rob Gronkowski (5), Devin McCourty (4), ST Matthew Slater (7), Nate Solder (1).
Attempts/Completions Completion Pt. Had Intercepted PUNTS/AVERAGE NET PUNTING AVG. PENALTIES/VARDS RUSHING Resturns SCORE BY PERIODS 1 Patriots 92 Patriots 92 Patriots 92 Patriots 92 SCORING TD Ru Pa R Gostkowski 0 0 0 0 Lewis 10 6 3 3 Gronkowski 8 0 8 0 Burkhead 8 5 3 0 Cooks 7 0 7 0 Gillislee 5 5 0 5 6 Hogan 5 0 5 6 Hogan 5 0 5 0 Lewis 10 6 3 3 Cooks 7 0 7 0 College 0 0 0 Lewis 10 6 3 3 Cooks 7 0 7 0 College 0 0 0 Lewis 10 6 3 3 Cooks 7 0 7 0	587(389 66.3 8 8 58/43.4 5 8 8 58/43.4 5 95/835 13/4 49 16 32 1 1 8 5 8 5 8 5 8 5 8 5 8 5 8 5 8 5 8 5	590/367 62.2 12 67/44.9 67/39.8 111/1035 1996 33 6 6 24 3 07 TOTAL 0 458 0 296 10 0 650 1/0 0 650 1/0 0 0 450 1/0 0 0 450 1/0 0 0 450 1/0 0 0 450 1/0 0 0 450 1/0 0 0 450 1/0 0 0 450 1/0 0 0 450 1/0 0 0 450 1/0 0 0 450 1/0 0 0 450 1/0 0 0 450 1/0 0 0 450 1/0 0 0 12 1/0 0 0 30 1/0 0 0 45 1/0 0 0 45 1/0 0 0	Chung Lee J. Jones McCourty Patriots Opponents PUNTING MO Allen S8 Patriots S8 Opponents 67 PUNT RETURNS Amendola Reendy Patriots Opponents KICK RETURNS D. Lewis McCourty Amendola Chung Patriots Opponents CMP% S7 66.3 66.7 66.3	1 1 1 1 1 1 1 1 1 1 1 1 1 1 1 1 1 1 1	30 8 6 0 0 114 43.4 44.9 39 FC 18 0 3 21 14 YDS 570 15 16 622 1095	30.0 8.0 6.0 0.0 9.5 7.9 ET TB 0.5 3 3.5 3 3.8 4 YVDS 231 32 0 263 105 16.0 17.0 4.0 22.2	30 8 6 0 39 29 IIN20 L 24 6 23 6 8.0 0.0 8.2 4.6 103t 12 16 17 4 103t 34 17D% 5.5 0.0 5.5 5.0 5.5 5.0 6.0 6.0 6.0 6.0 6.0 6.0 6.0 6	0 0 0 0 0 1 1 1 1 1 1 1 1 1 1 1 1 1 1 1	Dont'a Hightower (1), Deatrich Wise Jr. (1): LB Elandon Roberts(14), Kyle Van Noy (12), Dont'a Hightower (4), David Harris (6), Marquis Flowers (2), Eric Lee (2), Cassius Marsh (1), Trevor Reiliy (1): Bo Jonathan Jones (4), Duron Harmon (2), Eric Rowe (2), Jordan Richards (1), LG Malcolm Butler (15), Eric Rowe (1); RCB Stephon Gilmore (13), Johnson Bademosi (3); S Devin McCourty (16), Patrick Chung (11), Jordan Richards (4), Duron Harmon (1). 2015 Coaching Staff: Steve Belichick, Safeties; Josh Boyer, Cornerbacks; Moses Cabrera, Head Strength and Conditioning; Nick Caley, Tight Ends; Brendan Daly, Defensive Line; Ivan Fears, Running Back; Brian Flores, Linebackers; James Hardy, Assistant Strength and Conditioning; Joe Judge, Special Teams; Josh McDaniels, Offensive Coordinator/Quarterbacks; Chad O'Shea, Wide Receivers; Matt Patricia, Defensive Coordinator; Dante Scarnecchia, Offensive Line; Jerry Schuplinski, Assistant Quarterbacks; Ray Ventrone, Assistant Special Teams. Pro Bowl (6): Tom Brady (13), James Develin (1), Rob Gronkowski (5), Devin McCourty (4), ST Matthew Slater (7), Nate Solder (1). INT% LG SK/YDS RATING 1.4 64t 35/201 102.8 1.4 64t 35/201 102.8
Attempts/Completions Completion Pt. Had intercepted PUNTS/AVERAGE MET PUNTIS/AVERAGE MET PUNTIS/AVERAGE MET PUNTIS/AVERAGE MET PUNTIS/AVERAGE FUNDELS/SARDS FUNDELS/SARDS FUNDELS/SARDS FUNDELS/SARDS Returns SCORE BY PERIODS 1 2 2 70 Opponents 62 9: 17 Opponents 62 9: 17 Opponents 10 6 3 6 Cooks 10 6 5 Cooks 10 6 5 Cooks 10 6 Cooks 10 6 Cooks 10 6 Co	587(389 66.3 8 8 58/43.4 5 8 8 58/43.4 5 95/835 13/4 49 16 32 1 1 8 5 8 5 8 5 8 5 8 5 8 5 8 5 8 5 8 5	590/367 62.2 12 67/44.9 67/39.8 111/1035 1996 33 6 624 3 07 10714 0 458 0 296 (0 0 60 (0 0 50 (0 0 60 (0 0 0 50 (0 0 0 40) (0 0 30 (0	Chung Lee J. Jones McCourty Patriots Opponents PUNTING Allen 58 Patriots 58 Opponents 67 PUNT RETURNS Amendola Reedy Chung Patriots Opponents KICK RETURNS D. Lewis McCourty Amendola Burkhead Chung Patriots Opponents CMP% VZ 66.3 66.7	1 1 1 1 1 1 1 1 1 1 1 1 1 1 1 1 1 1 1	30 8 6 0 114 43.4 40.4 43.4 44.9 39 FC 18 0 3 21 14 YD5 570 15 16 61 17 7 4 622 1095	30.0 8.0 6.0 0.0 9.5 7.9 ET TB 0.5 3 3.5 3 3.8 4 YVDS 231 32 0 263 105 16.0 17.0 4.0 22.2	30 8 6 0 39 29 INN20 L 24 6 23 6 8.6 8.0 0.0 8.2 4.6 103t 12 16 17 4 103t 34 17D% 5.5 0.0	0 0 0 0 0 1 1 1 6 7D 1 1 0 0 0 0 1 1 0 0 0 0 0 0 0 0 0 0 0	Dont'a Hightower (1), Deatrich Wise Jr. (1); LB Elandon Roberts(14), Kyle Van Noy (12), Dont'a Hightower (4), David Harris (6), Marquis Flowers (2), Eric Lee (2), Cassius Marsh (1), Trevor Reiliy (1); DB Jonathan Jones (4), Duron Harmon (2), Eric Rowe (2), Jordan Richards (1); LCB Malcolm Butler (15), Eric Rowe (1); RCB Stephon Gilmore (13), Johnson Bademosi (3); S Devin McCourty (16), Patrick Chung (11), Jordan Richards (4), Duron Harmon (1). 2015 Coaching Staff: Steve Belichick, Safeties; Josh Boyer, Cornerbacks; Moses Cabrera, Head Strength and Conditioning; Nick Caley, Tight Ends; Brendan Daly, Defensive Line; Ivan Fears, Running Backs; Brian Flores, Linebackers; James Hardy, Assistant Strength and Conditioning; Joe Judge, Special Teams; Josh McDaniels, Offensive Coordinator/Quarterbacks; Chad O'Shea, Wide Receivers; Matt Patricia, Defensive Coordinator; Dante Scarmecchia, Offensive Line; Jerry Schuplinski, Assistant Quarterbacks; Ray Ventrone, Assistant Special Teams. Pro Bowl (6): Tom Brady (13), James Develin (1), Rob Gronkowski (5), Devin McCourty (4), ST Matthew Slater (7), Nate Solder (1).

HEAD COACH: BILL BELICHICK • AFC EAST DIVISION CHAMPIONS • HOME STADIUM: GILLETTE STADIUM

Date 09/09 09/16 09/23 09/30 10/04 10/14 10/21 10/29 11/04 11/11 11/18 11/25 12/02	W/L W L W W W W W W U	\$core 27-20 20-31 10-26 38-7 38-24 43-40 38-31 25-6 31-17 10-34 27-13 24-10	at at at at at	Opp. Houston Jacksonville Detroit Miami Indianapolis Kansas City Chicago Buffalo Green Bay Tennessee BYE WEEK Minnesota	Att. 65,878 68,527 61,769 65,878 65,878 62,389 70,109 65,878 69,363 77,982 65,878		
12/09 12/16 12/23 12/30 AFC PL			at at	Miami Pittsburgh Buffalo N.Y. Jets	66,087 65,280 65,878 65,878		
01/13 01/20 SUPER 02/03	W W BOWL W	41-28 37-31 LIII (at / 13-3	at \tlant	L.A. Chargers Kansas City OT a, Ga.) L.A. Rams	65,878 77,0 <i>34</i> 70, 081		
3rd 4th I 4th I Posses Total N Avg. Tota Avg.	irst Do ning sing alty Down: Down: Down I sion A et Yan Per Ga I Plays Per Pl	Made/Ati Pct. Made/Ati Pct. vg. ds ame		PATS 365 131 206 28 82/201 40.8 7/14 50.0 31:05 6295 393.4 1073 5.9	93 208 21 76/197 38.6 6/16 37.5 28:55 5746 359.1 1002 5.7		
Tota Net Ya Avg. Sack Gros Atte Com	Per Ga I Rushing Per Ga Red/Yards Yard Interconting I Interconting I Interconting I Interconting I Interconting I	ame es ssing ame rds Lost s completio n Pct. epted ge Avg. rds	ns	2037 127.3 478 4528 266.1 21/147 4405 574/378 65.9 11 64/45.1 64/39.5 93/744 11/7 51 18 29	1803 112.7 3943 246.4 30/238 4181 605/370 61.2 18 71/40.8 20/10 36 7 29		
SCORE Patriot Oppone	rns BY PE s	8	8 1	2 3 4 57 74 117	0 07 TOTAL 0 436 0 325		

SCORING	TD	Ru	Pa	Rt	PAT	FG	s	ΤP
Gostkowski	0	0	0	0	49/50	27/32	0	130
White	12	5	7	0	0/0	0/0	0	72
Edelman	6	0	6	0	0/0	0/0	0	36
Michel	6	6	0	0	0/0	0/0	0	36
C. Patterson	5	1	3	1	0/0	0/0	0	30
Develin	4	4	0	0	0/0	0/0	0	24
Dorsett	3	0	3	0	0/0	0/0	0	18
Gordon	3	0	3	0	0/0	0/0	0	18
Gronkowski	3	0	3	0	0/0	0/0	0	18
Hogan	3	0	3	0	0/0	0/0	0	18
Brady	2	2	0	0	0/0	0/0	0	12
Van Noy	2	0	0	2	0/0	0/0	0	12
Burkhead	- 1	0	1	0	0/0	0/0	0	6
D. McCourty	1	0	0	1	0/0	0/0	0	6
Patriots	51	18		4	49/50	27/32	0	436
Opponents			29	0			0	325
2-Pt. Conve	rsior	ıs: T	M 0-	1, 0	pponer	ıts 0-1.		

RUSHING	NO	YDS	AVG	LG	TD
Michel	209	931	4.5	34t	6
White	94	425	4.5	27t	5
C. Patterson	42	228	5.4	27	1
Burkhead	57	186	3.3	12	0
Edelman	9	107	11.9	20	0
Barner	19	71	3.7	11	0
Brady	23	35	1.5	10	2
Dorsett	4	29	7.3	17	0
Hill	4	25	6.3	11	0
Develin	6	8	1.3	2t	4
Hoyer	11	-8	7	2	0
Patriots	478	2037	4.3	34t	18
Opponents	367	1803	4.9	54t	7
RECEIVING	NO	YDS	AVG	LG	TD
MIL:A-	07	754	0.0	40	-

RECEIVING	NO	YDS	AVG	LG	TD
White	87	751	8.6	42	7
Edelman	74	850	11.5	36	6
Gronkowski	47	682	14.5	42	3
Gordon	40	720	18.0	55t	3
Hogan	35	532	15.2	63t	3
Dorsett	32	290	9.1	20	3
C. Patterson	21	247	11.8	55t	3
Burkhead	14	131	9.4	25	1
Develin	12	61	5.1	11	0
Michel	7	50	7.1	13	0
J. Hollister	4	52	13.0	23	0
D. Allen	3	27	9.0	21	0
Brady	1	6	6.0	6	0
Hill	1	6	6.0	6	0
Patriots	378	4405	11.7	63t	29
Opponents	370	4181	11.3	75t	29
INTERCEPTIONS	NO	YDS	AVG	LG	TD
Harmon	4	0	0.0	0	0
1.1					

Opponents	11	67	6.1	19	0
Patriots	18	156	8.7	84t	1
Van Noy	1	0	0.0	0	0
J. McCourty	1	0	0.0	0	0
Bentley	1	0	0.0	0	0
Chung	1	2	2.0	2	0
Hightower	1	27	27.0	27	0
D. McCourty	1	84	84.0	84t	1
Gilmore	2	0	0.0	0	0
Jackson	3	9	3.0	9	0
J. Jones	3	34	11.3	28	0

PUNTING	NO	YDS	AVG	NET	ΤB	IN	LG I	BLK
R. Allen	64	2885	45.1	39.5	5	21	66	0
Patriots	64	2885	45.1	39.5	5	21	66	0
Opponents	71	2899	40.8	37.2	3	19	57	2

NO	FC	YDS	AVG	LG	TI
20	11	154	7.7	25	(
5	1	45	9.0	24	(
1	3	0	0.0	0	(
26	15	199	7.7	25	(
25	8	255	10.2	33	(
					_
	20 5 1 26	20 11 5 1 1 3 26 15	20 11 154 5 1 45 1 3 0 26 15 199	20 11 154 7.7 5 1 45 9.0 1 3 0 0.0 26 15 199 7.7	20 11 154 7.7 25 5 1 45 9.0 24 1 3 0 0.0 0 26 15 199 7.7 25

KICK RETURNS	NO	YDS	AVG	LG	TD
C. Patterson	23	663	28.8	95t	1
Michel	4	77	19.3	26	0
Develin	1	15	15.0	15	0
Patriots	28	755	27.9	95t	1
Opponents	42	1034	24.6	97	0

SACKS: T. Flowers 7.5, Wise 4.5, Van Noy 3.5, Butler 3.0, Clayborn 2.5, Simon 2.0, J. Jones 1.5, Gilmore 1.0, Guy 1.0, Hightower 1.0, Rivers 1.0, Roberts 1.0, Chung 0.5 **Patriots 30.0. Doponents 21.0**

FIELD GOALS	1-19	20-29	30-39	40-49	50+
Gostkowski	0/0	11/11	10/10	4/6	2/5
Patriots	0/0	11/11	10/10	4/6	2/5
Opponents	0/0	4/4	10/12	8/10	3/3

 GOSTKOWSKI:
 (396,356)
 (54N,296,466)
 (366)

 (206)
 (456)
 (486,246,396,506,286)
 (296)

 (256,406,386,50N,256)
 (286)
 (526,52N)
 (346,326)

 (206,48N)
 (42N,326,226)
 (336)
 (246)
 (386)

 OPPONENTS:
 (426,366)
 (286)
 (386,256,326,306)

 ()
 (38N,546)
 (426,436,246,306)
 (466)
 (476,516)

 (296)
 (336,316)
 (556,386)
 (48N,396)
 ()
 ()
 (32N,486)

 (43N,356,416)
 (406)

STARTERS:

Offense: WR Josh Gordon (11), Chris Hogan (3), Cordarrelle Patterson (1), Phillip Dorsett (1); LT Trent Brown (16); LG Joe Thuney (16); C David Andrews (16); RG Shaq Mason (14), Ted Karras (2); RT Marcus Cannon (13), LaAdrian Waddle (3); TE Rob Gronkowski (11), Dwayne Allen (5); 2nd WR Julian Edelman (12), Phillip Dorsett (1); OB Tom Brady (16); RB Sony Michel (8), Rex Burkhead (4), James White (3), Cordarrelle Patterson (1); 2nd TE Dwayne Allen (2); FB James Develin (9); 3rd WR Chris Hogan (4), Cordarrelle Patterson (3); 3rd TE Jacob Hollister (1).

Defense: LE Trey Flowers (15), Ja'Whaun Bentley (1); DT Lawrence Guy (15), Deatrich Wise Jr. (1); DT Malcom Brown (14), Danny Shelton (1), Deatrich Wise Jr. (1); RE Keionta Davis (3), Deatrich Wise Jr. (3), Adrian Clayborn (1), John Simon (1); LB Dont'a Hightower (13), Ja'Whaun Bentley (2), Elandon Roberts (1); LB Kyle Van Noy (8), Dont'a Hightower (1); LB Kyle Van Noy (8), Elandon Roberts (3); LB Elandon Roberts (1), John Simon (1); DB Jonathan Jones (5), Duron Harmon (4), J.C. Jackson (3); LCB Jason McCourty (12), J.C. Jackson (2), Eric Rowe (2); RCB Stephon Gilmore (16); S Patrick Chung (14), Duron Harmon (2); S Devin McCourty (16).

2018 Coaching Staff: Cameron Achord, Assistant Special Teams; Steve Belichick, Safeties; Josh Boyer, Cornerbacks; Moses Cabrera, Head Strength and Conditioning; Nick Caley, Tight Ends; Brendan Daly, Defensive Line; Wan Fears, Running Backs; Brian Flores, Linebackers; Joe Judge, Special Teams; Deron Mayo, Assistant Strength and Conditioning; Josh McDaniels, Offensive Coordinator/Quarterbacks; Chad O'Shea, Wide Receivers; Dante Scarmecchia, Offensive Line; Jerry Schuplins-ki, Assistant Quarterbacks

Pro Bowl (2): Tom Brady (14), Stephon Gilmore (2).

PASSING	ATT	CMP	YARDS	CMP%	YDS/ATT	TD	TD%	INT	INT%	LG	SK/YDS	RATING
Brady	570	375	4355	65.8	7.64	29	5.1	11	1.9	63t	21/147	97.7
Edelman	2	2	43	100.0	21.50	0	0.0	0	0.0	37	0/0	118.8
Hoyer	2	1	7	50.0	3.50	0	0.0	0	0.0	7	0/0	58.3
Patriots	574	378	4405	65.9	7.67	29	5.1	11	1.9	63t	21/147	97.8
Opponents	605	370	4181	61.2	6.91	29	4.8	18	3.0	75t	30/238	85.4

OFFENSIVE AND DEFENSIVE RANKINGS

		OFFENSE			DEFENSE	
YEAR	TOTAL	RUSH	PASS	TOTAL	RUSH	PASS
2018	393.4 (5)	127.3 (5)	266.1 (8)	359.1 (21)	112.7 (11)	246.4 (22)
2017	394.2 (1)	118.1 (10)	276.1 (2)	366.1 (29)	114.8 (20)	251.3 (30)
2016	386.3 (4)	117.0 (7)	269.3 (4)	326.4 (8)	88.6 (3t)	237.9 (12)
2015	374.4 (6)	87.8 (30)	286.7 (5)	339.4 (9)	98.8 (9)	240.7 (17)
2014	365.5 (11)	107.9 (18)	257.6 (9)	344.1(13)	104.3 (9)	239.8 (17)
2013	384.5 (7)	129.1 (9)	255.4 (10)	373.1 (26)	134.1 (30)	239.0 (18)
2012	427.9 (1)	136.5 (7)	291.4 (4)	373.3 (25)	101.9 (9)	271.4 (29)
2011	428.0 (2)	110.3 (20)	317.8 (2)	411.1 (31)	117.1 (17)	293.9 (31)
2010	363.8 (8)	123.3 (9)	240.4 (11)	366.5 (25)	108.0 (11)	258.5 (30)
2009	397.3 (3)	120.1 (12)	277.3 (3)	320.2 (11)	110.5 (13)	209.7 (12)
2008	365.4 (5)	142.2 (6)	223.1 (12)	309.0 (10)	107.6 (15)	201.4 (11)
2007	411.3 (1)	115.6 (13)	295.7 (1)	288.3 (4)	98.3 (10)	190.1 (6)
2006	335.6 (11)	123.1 (12)	212.5 (12)	294.4 (6)	94.2 (5)	200.2 (12)
2005	352.0 (7)	94.5 (24)	257.5 (2)	330.2 (26)	98.8 (8)	231.4 (31)
2004	357.6 (7)	133.4 (7)	224.3 (11)	310.58 (9)	98.3 (6)	212.5 (17)
2003	314.9 (17)	100.4 (27)	214.5 (9)	291.6 (7)	89.6 (4)	202.0 (15)
2002	317.8 (21)	94.3 (28)	223.6 (12)	336.1 (23)	137.4 (31)	198.7 (11)
2001	305.1 (19)	112.1 (13)	193.1 (22)	334.5 (24)	115.9 (19)	218.6 (24)
2000	285.7 (22)	86.9 (26)	198.8 (19)	334.6 (20)	114.4 (21)	220.1 (21)
1999	316.4 (18)	89.1 (23)	227.3 (10)	300.5 (8)	112.2 (20)	188.3 (7)
1998	321.3 (11)	92.5 (27)	228.8 (5)	323.9 (20)	96.7 (7)	227.2 (25)
1997	313.4 (15)	91.5 (26)	221.9 (7)	317.8 (19)	101.1 (5)	216.8 (23)
1996	335.6 (7)	91.8 (26)	243.8 (3)	331.6 (19)	93.9 (6)	237.7 (28)
1995	341.1 (12)	116.6 (10)	224.4 (15)	360.3 (28)	117.4 (22)	242.9 (25)
1994	361.0 (4)	83.3 (27)	277.8 (1)	325.4 (18)	110.0 (19)	215.4 (16)
1993	316.6 (12)	111.3 (13)	205.3 (12)	299.8 (13)	121.9 (22)	177.8 (4)
1992	224.0 (27)	96.6 (22)	127.1 (26)	315.5 (19)	121.9 (22)	193.6 (17)
1991	279.6 (22)	91.7 (18)	187.9 (16)	339.4 (26)	98.7 (9)	240.8 (27)
1990	260.2 (26)	87.4 (25)	172.8 (20)	356.1 (27)	167.3 (28)	188.8 (13)
1989	341.0 (8)	109.3 (19)	231.7 (6)	352.8 (23)	123.6 (17)	229.1 (23)
1988	268.3 (27)	132.5 (9)	135.8 (27)	292.6 (5)	131.2 (19)	161.4 (3)
1987	296.9 (23)	118.1 (20)	178.9 (24)	325.1 (11)	118.5 (14)	206.6 (15)
1986	332.9 (13)	85.8 (28)	247.1 (4)	323.8 (16)	137.7 (24)	186.1 (6)
1985	343.7 (9)	145.7 (6)	198.0 (14)	294.6 (7)	103.4 (6)	191.2 (9)
1984	328.9 (14)	127.0 (11)	201.9 (16)	318.7 (9)	117.8 (12)	200.8 (12)
1983	331.9 (13)	162.8 (5)	169.1 (25)	348.5 (20)	142.6 (21)	205.9 (17)
1982	292.6 (21)	149.7 (2)	142.9 (28)	312.0 (13)	143.2 (25)	168.8 (5)
1981	3351.4 (9)	127.5 (15)	223.9 (6)	364.2 (25)	184.4 (28)	179.8 (6)
1980	339.7 (10)	140.0 (7)	199.7 (12)	297.6 (8)	117.3 (11)	180.4 (7)
1979	341.9 (8)	140.8 (14)	201.1 (8)	270.2 (3)	110.6 (6)	159.6 (8)
1978	372.8 (1)	197.8 (1)	175.0 (9)	288.4 (9)	115.8 (4)	172.7 (21)
1977	307.9 (11)	164.5 (14)	143.4 (6)	259.99 (5)	114.6 (2)	145.2 (15)
1976	335.3 (8)	210.6 (2)	124.7 (20)	287.3 (11)	131.9 (8)	155.4 (16)
1975	305.9 (13)	131.8 (16)	174.1 (10)	318.9 (14)	158.6 (19)	160.3 (12)
1974	319.6 (6)	152.4 (6)	167.1 (8)	290.5 (13)	113.4 (4)	177.1 (22)
1973	274.5 (17)	115.1 (23)	159.4 (10)	299.1 (18)	203.6 (26)	95.6 (2)
1972	260.5 (21)	109.4 (22)	151.9 (15)	374.9 (26)	194.4 (26)	180.1 (4)
1971	254.0 (21)	119.2 (23)	134.8 (23)	290.9 (15)	137.0 (6)	153.9 (14)
1970	187.6 (26)	74.3 (26)	113.3 (26)	304.4 (23)	148.1 (26)	156.2 (10)
	.55 (2.0)	(20)	(20)	551.1 (25)	(20)	.55.2 (10)



ALL-TIME LEADING RUSHERS

(BASED ON RUSHING YARDAGE)							
	Name	Years	No.	Yds	Avg	Lg	TD
1.	Sam Cunningham	1973-79,81-82	1,385	5,453	3.9	75t	43
2.	Jim Nance	1965-71	1.323	5.323	4.0	65	45
3.	Tony Collins	1981-87	1,191	4,647	3.9	54	32
4.	Curtis Martin	1995-97	958	3,799	4.0	70t	32
5.	Kevin Faulk	1999-2011	864	3,607	4.2	45t	16
6.	Don Calhoun	1975-81	820	3,391	4.1	73	23
7.	John Stephens	1988-92	891	3,249	3.9	52	17
8.	Corey Dillon	2004-06	753	3,180	4.2	50	37
9.	Larry Garron	1960-68	759	2,981	3.9	85	14
10.	LeGarrette Blount	2013-16	677	2,917	4.3	47t	34
11.	Stevan Ridley	2011-14	649	2,817	4.3	43	22
12.	Antowain Smith	2001-03	721	2,781	3.9	44	21
13.	Craig James	1984-88	585	2,469	4.2	73	11
14.	Leonard Russell	1991-93	689	2,437	3.5	24	13
15.	Laurence Maroney	2006-09	582	2,430	4.2	59t	21
16.	Mosi Tatupu	1978-90	612	2,415	4.0	55	18
17.	Carl Garrett	1969-72	537	2,235	4.2	80t	15
18.	Steve Grogan	1975-90	445	2,176	4.9	41t	35
19.	BenJarvus Green-Ellis	2008-11	510	2,064	4.1	33t	29
20.	Andy Johnson	1974-81	491	2,017	4.1	69t	13
21.	Sony Michel	2018-19	456	1,843	4.0	34t	13
22.	Ron Burton	1960-65	429	1,536	3.6	77	9
23.	Sammy Morris	2007-10	334	1,486	4.5	55	12
24.	Dion Lewis	2015-17	293	1,413	4.8	44	8
25.	Horace Ivory	1977-81	329	1,336	4.1	52	14
26.	Mack Herron	1973-75	353	1,298	3.7	53	9
27.	Robert Perryman	1987-90	369	1,294	3.5	48	9
28.	Danny Woodhead	2010-12	250	1,199	4.8	36t	10
29.	Vagas Ferguson	1980-82	290	1,163	4.0	44	5
30.	James White	2014-19	274	1,119	4.1	32	8
31.	Robert Edwards	1998	291	1,115	3.8	53	9
32.	Jim Crawford	1960-64	302	1,078	3.6	39	5
33.	Tom Brady	2000-19	606	1,037	1.7	22	22
34.	Brandon Bolden	2012-17,19	231	980	4.2	46	9
35.	Josh Ashton	1972-74	247	950	3.8	35	3
36.	Vito "Babe" Parilli	1961-67	228	949	4.2	33t	14
37.	Shane Vereen	2011-14	217	907	4.2	21	7
38.	Terry Allen	1999	254	896	3.5	39	8
39.	Jim Plunkett	1971-75	159	817	5.1	37	9
40.	Rex Burkhead	2017-19	186	752	4.0	33t	8
41.	Mark van Eeghen	1982-83	177	744	4.2	17	2
42.	Robert Weathers	1982-86	159	733	4.6	77	4
43.	Marion Butts	1994	243	703	2.9	26	8
44.	Jon Vaughn	1991-92	144	597	4.3	36	3
45.	Billy Lott	1961-63	143	573	4.0	38	7
46.	Reggie Dupard	1986-89	186	571	3.1	49	6
47.	John Tarver	1972-74	155	554	3.6	28	7
48.	Drew Bledsoe	1993-2001	270	553	2.1	25	2
49.	J.R. Redmond	2000-02	164	527	3.2	20	1
50.	Patrick Pass	2000-06	128	526	4.1	31	3

100-YARD RUSHING GAMES

Career	Season
2. Martin, C14	1. Martin, C. 9 (1995) Dillon, C. 9 (2004) 2. Nance, J. 8 (1966)
Consocutivo Gamos	

Consecutive Games

1.	Martin, C	5 (11/26/95-12/23/95)
	Nance, J	5 (11/13/66-12/11/66)
	Dillon, C	5 (10/17/04 - 11/14/04)
2.	Calhoun, D	4 (11/14/76-12/5/76)

TOP 10s

BY RUSHING ATTEMPTS

	Name	Att.
1.	Cunningham, S	1,385
2.	Nance, J	1,323
3.	Collins, T	1,191
4.	Martin, C	958
5.	Stephens, J	891
6.	Faulk, K	864
7.	Calhoun, D	820
8.	Garron, L	759
9.	Dillon, C	753
10.	Smith, A	721

BY RUSHING TDS

٠,	NOSIMIO IDS	
	Name	TDs
1.	Nance, J	45
2.	Cunningham, S	43
3.	Dillon, C	37
4.	Grogan, S	35
5.	Blount, L	34
6.	Collins, T	32
	Martin, C	32
8.	Green-Ellis, B	29
9.	Calhoun, D	23
10.	Brady, T	22
	Ridley, S	22

BY RUSHING AVERAGE (Minimum 450 Carries)

4		
	Name	Avg.
1.	Blount, L	4.3
	Ridley, S	4.3
3.	Dillon, C.	4.2
	Garrett, C.	4.2
	James, C.	4.2
	Faulk, K	4.2
	Maroney, L	4.2
8.	Calhoun, D.	4.1
	Johnson, A	4.1
10.	Green-Ellis, B	4.0
	Nance, J	4.0
	Martin, C	4.0
	Michel, S	4.0
	Collins, T	4.0

ALL-TIME LEADING RECEIVERS (BASED ON NUMBER OF RECEPTIONS)

		NA NOMBER C					
	Name	Years	No.	Yds	Avg	Lg	TD
1.	Wes Welker, WR	2007-12	672	7,459	11.1	99t	37
2.	Julian Edelman, WR	2009-19	599	6,507	10.9	77t	36
3.	Troy Brown, WR	1993-07	557	6,366	11.4	82t	31
4.	Stanley Morgan, WR	1977-89	534	10,352	19.4	76t	67
5.	Rob Gronkowski, TE	2010-18	521	7,861	15.1	76t	79
6.	Ben Coates, TE	1991-99	490	5,471	11.2	84t	50
7.	Kevin Faulk, RB	1999-11	431	3,701	8.6	52t	15
8.	Irving Fryar, WR	1984-92	363	5,726	15.8	80t	38
9.	Terry Glenn, WR	1996-01	329	4,669	14.2	86t	22
10.	Deion Branch, WR	2002-05,10-12	328	4,297	13.1	79t	24
11.	James White, RB	2014-19	320	2,809	8.8	68	24
12.	Gino Cappelletti, WR	1960-70	292	4.589	15.7	63t	42
13.	Jim Colclough, WR	1960-68	283	5,001	17.7	78t	39
14.	Tony Collins, RB	1981-87	261	2,356	9.0	49	12
15.	Randy Moss, WR	2007-10	259	3,904	15.1	76t	50
16.	Danny Amendola, WR	2013-17	230	2,383	10.4	57	12
17.	Vincent Brisby, WR	1993-99	217	3,142	14.5	72	14
18.	,,		210			41	6
10.	Sam Cunningham, RB	1973-79,81-82		1,905	9.1		11
20	Marv Cook, TE	1989-93	210	1,843	8.8	49	
20.	Russ Francis, TE	1975-80,87-88	207	3,157	15.3	53	28
21.	Art Graham, WR	1963-68	199	3,107	15.6	80t	20
22.	Cedric Jones, WR	1982-90	191	2,703	14.2	65t	16
23.	Larry Garron, RB	1960-68	185	2,502	13.5	76t	26
24.	Benjamin Watson, TE		184	2,275	12.4	40	20
25.	Shawn Jefferson, WR	1996-99	178	3,081	17.3	76	14
	Randy Vataha, WR	1971-76	178	3,055	17.2	88t	23
27.	Aaron Hernandez, TE	2010-12	175	1,956	11.2	46	18
27.	Michael Timpson, WR	1989-94	172	2,472	14.4	60t	8
29.	David Patten, WR	2001-04	165	2,513	15.2	91t	16
30.	Andy Johnson, RB	1974-81	161	1,807	11.2	53	9
31.	David Givens, WR	2002-05	158	2,214	14.0	57	12
32.	Harold Jackson, WR	1978-81,87	156	3,162	20.3	59	18
33.	Jim Whalen, TE	1965-69	153	2,487	16.3	87t	17
34.	Jim Nance, RB	1965-71	129	844	6.5	45	1
35.	Reggie Rucker, WR	1971-74	126	1,884	15.0	69t	10
36.	Greg McMurtry, WR	1990-93	120	1,519	12.7	65t	4
٠٠.	Daniel Graham, TE	2002-06	120	1,393	11.6	48	17
38.	Derrick Ramsey, TE	1983-85	118	1,412	12.0	39	14
39.	Lin Dawson, TE	1981-90	117	1,233	10.5	42	8
55.	Curtis Martin, RB	1995-97	117	890	7.6	41	5
41.	Stephen Starring, WR	1983-87	112	1,865	16.7	76t	11
42.	Brandon LaFell, WR	2014-15	111	1,486	13.2	56t	7
42.	Ron Burton, RB	1960-65	111	1,205	10.9	73t	8
4.4							
44.	Tony Romeo, TE	1962-67	110	1,724	15.7	62	10
40	Darryl Stingley, WR	1973-77	110	1,883	17.1	68	14
46.	Carl Garrett, RB	1969-72	107	1,158	10.8	80t	3
	Shane Vereen, RB	2011-14	107	1,023	9.6	83t	7
48.	David Meggett, RB	1995-97	104	829	8.0	49t	1
	Sam Gash, FB	1992-97	104	826	7.9	30	6
50.	John Stephens, RB	1988-92	100	781	7.8	43	1

100-YARD RECEIVING GAMES

Career	
1. Morgan, S	38
2. Welker W	28
3. Gronkowski, R	28
4. Moss, R	18
5. Edelman, J	14
6. Brown, T	13
Glenn, T	13

Season

1.	Moss, R	9 (2007)
	Morgan, S.	9 (1986)
2.	Welker, W.	8 (2011)
3.	Welker, W.	6 (2009)

Consecutive Games

Welker, W	.4 (9/23/12-10/14/12)
Moss, R	4 (9/9/07-10/1/07)

TOP 10s

BY RECEIVING YDS

s.
52
61
9
7
6
26
71
01
9
39
0

BY RECEIVING TDS

וט	KLCLIVING IDS	
	Name	TDs
1.	Gronkowski, R	79
2.	Morgan, S	67
3.	Coates, B	50
	Moss, R	50
5.	Cappelletti, G	42
6.	Colclough, J	39
7.	Fryar, I	38
8.	Welker, W	37
9.	Edelman, J	36
10.	Brown, T	31

BY RECEIVING YDS AVG. (Minimum 150 Catches)

(Minimum 150 Catches)				
Name	Avg.			
1. Jackson, H	20.3			
2. Morgan, S	19.4			
3. Colclough,J	17.7			
4. Jefferson, S	17.3			
5. Vataha, R	17.2			
6. Whalen, J	16.3			
7. Fryar, I	15.8			
8. Cappelletti, G	15.7			
9. Graham, A	15.6			
10. Francis, R	15.3			

ALL-TIME LEADING PASSERS (BASED ON PASSING YARDAGE)

Name	Years	Att	Стр	Yds	Pct	TD	Int	Rtq
1. Tom Brady	2000-19 9		6.377	74.571	63.8	541	179	97.0
2. Drew Bledsoe		4.518	2.544	29.657	56.3	166	138	75.9
3. Steve Grogan		3.593	1.879	26,886	52.3	182	208	69.6
4. Vito "Babe" Parilli		2.413	1.140	16,747	47.2	132	138	64.8
5. Tony Eason		1.500	876	10,732	58.4	60	48	80.6
6. Jim Plunkett		1.503	729	9.932	48.5	62	87	59.7
7. Hugh Millen	1991-92	612	370	4.276	60.5	17	28	71.8
8. Matt Cassel	2005-08	555	349	3,946	62.9	23	13	88.2
9. Mike Taliaferro	1968-70	680	305	3,920	44.9	27	44	49.8
10. Ed "Butch" Songin		604	285	3,905	47.2	36	24	71.7
11. Matt Cavanaugh	1978-82	385	206	3,018	53.5	19	23	70.9
12. Marc Wilson	1989-90	415	214	2,631	51.6	9	16	62.6
13. Doug Flutie	1987-89, 05	305	148	1,871	48.5	11	14	61.0
14. Tommy Hodson	1990-92	315	171	1,809	54.3	7	11	64.1
Tom Yewcic	1961-66	206	87	1,374	42.2	12	12	60.2
Scott Zolak	1992-98	244	124	1,314	50.8	8	7	65.8
17. Tom Sherman	1968-69	226	90	1,199	39.8	12	16	45.6
18. Joe Kapp	1970	219	98	1,104	44.7	3	17	32.6
Tom Ramsey	1986-88	164	84	1,005	51.2	6	9	59.6
20. Scott Secules	1993	134	75	918	56.0	2	9	54.3
21. Jimmy Garoppolo	2014-17	94	63	690	67.0	5	0	106.3
22. Tom Owen	1976-81	114	58	655	50.9	3	9	44.3
23. Don Trull	1967	81	27	442	33.3	1	7	20.7
24. Jacoby Brissett	2016	55	34	400	61.8	0	0	83.9
25. Brian Dowling	1972-73	54	29	383	53.7	2	1	81.0
26. Brian Hoyer	2009-11,17-18		32	335	62.7	1	1	80.1
27. Ed Wilson 28. Tom Greene	1965 1960	46 63	20 27	257 251	43.5 42.9	1	3 6	41.7 20.1
29. Neil Graff	1974-75	36	19	241	52.8	2	3	57.8
30. Jeff Carlson	1992	49	18	232	36.7	1	3	33.7
31. Andy Johnson	1974-81	13	7	194	53.8	4	1	106.6
32. Bob Bleier	1987	39	14	181	35.9	1	i	49.2
33. Richard Christy	1960	11	6	94	54.5	2	2	83.1
34. John Huarte	1966-67	20	8	88	40.0	0	2	14.2
Rohan Davey	2002-04	19	8	88	42.1	Õ	ō	56.5
36. Mike Kerrigan	1983-84	15	7	85	46.7	Ō	1	36.8
37. Michael Bishop	1999-00	9	3	80	33.3	1	1	64.4
38. Dick Shiner '	1973-74	10	5	68	50.0	0	1	32.5
39. John Friesz	1999-00	21	11	66	52.4	0	1	39.0
40. David Patten	2001-04	3	1	60	33.3	1	1	81.9
41. Don Westbrook	1977-81	2 3 7	2	52	100.0	0	0	118.8
42. Bob Gladieux	1969-72	3	1	48	33.3	0	1	42.4
43. Harvey White	1960		3	44	42.9	0	0	64.0
44. Julian Edelman	2009-18	2	2	43	100.0	0	0	118.8
45. Larry Garron	1960-68	6	1	39	16.7	0	0	54.2
46. Danny Amendola	2013-17	1	1	36	100.0	0	0	118.0
47. Harold Jackson	1978-81, 87	4	2	35	50.0	0	0	80.2
David Meggett	1995-97	3	1	35	33.3	1	0	118.1
49. Jim Corcoran	1968	7	3	33	42.9	0	2	17.9
50. Kim Hammond	1969-70	6	2	31	33.3	0	0	51.4

TOP 10 BY PASSER RATING

(minimum 200 attempts)					
Name	Rating				
1. Brady T	97.0				
2. Cassel, M	88.2				
3. Eason, T	80.6				
4. Bledsoe, D	75.9				
5. Millen, H	71.8				
6. Songin, B	71.7				
7. Cavanaugh, M	70.9				
8. Grogan, S	69.6				
9. Zolak, S	65.8				
10. Parilli, V	64.8				

300-YARD PASSING GAMES

Name

Career

No.

1.	Brady, T	92			
	Bledsoe, D				
3.	Grogan, S	12			
	Season				
1.	Brady, T	11 (2011)			
2.					
	Brady, T	8 (2012)			
4.					
	Brady, T	7 (2009)			
Consecutive Games					
1. 2.	Brady, T. (10/18/09-11/2 Brady, T. (9/17/17-10/5/				

TOP 10s

_		_	_	
BY PASS	SINC	3 AT	TEMP	TS
Name	9			

Name	Att.
Brady, T	9,988
Bledsoe, D	4,518
Grogan, S	3,593
Parilli, V	2,413
Plunkett, J	1,503
Eason, T	1,500
Taliaferro, M	680
Millen, H	612
Songin, B	604
Cassel, M	555
	Brady, T

BY PASSING CMP

51	PASSING CMP	
	Name	Cmp.
1.	Brady, T	6,377
2.	Bledsoe, D	2,544
3.	Grogan, S	1,879
4.	Parilli, V	
5.	Eason, T	876
ŝ.	Plunkett, J	729
7.	Millen, H	370
В.	Cassel, M	349
9.	Taliaferro, M	305
10.	Songin, B	

BY PASSING TDS

	I MOUNTO I DO	
	Name	TDs
1.	Brady, T	541
2.	Grogan, S	182
3.	Bledsoe, D	166
	Parilli, V	
5.	Plunkett, J	62
6.	Eason, T	60
7.	Songin, B	36
	Taliaferro, M	
9.	Cassel, M	23
10.	Cavanaugh, M	19

BY INTERCEPTIONS

	Name	INTs
1.	Grogan, S	208
2.	Brady, T	179
3.	Bledsoe, D	138
	Parilli, V	138
5.	Plunkett, J	87
6.	Eason, T	48
7.	Taliaferro, M	44
8.	Millen, H	28
9.	Songin, B	24
	Cavanaugh, M	

BY COMPLETION % (Minimum 200 Attempts)

(Millilliulii 200 Allellipis)				
	Name	%		
1.	Brady, T	63.8		
2.	Cassel, M	62.9		
3.	Millen, H	60.5		
4.	Eason, T	58.4		
5.	Bledsoe, D	56.3		
6.	Hodson, T	54.3		
7.	Cavanaugh, M	53.5		
8.	Grogan, S	52.3		
9.	Wilson, M	51.6		
10	7olak S	50.8		

FGs

PATRIOTS ALL-TIME LEADERS

ALL-TIME LEADING SCORERS

(BASED ON TOTAL POINTS)

		(27.022		TD	TD	TD	TWO)		
	Name	Years	TD	Run	Rec	Rt	Pt	FG	PAT	ΤP
1.	Stephen Gostkowski		0	0	0	0	0	374	653	1,775
2.	Adam Vinatieri	1996-2005	0	0	0	0	1	263	367	1.158
3.	Gino Cappelletti	1960-70	42	0	42	0	4	176	342	1,130
	John Smith	1974-83	0	0	0	0	0	128	308	692
5.	Rob Gronkowski	2010-18	80	1	79	0	1	0	0	482
6.	Tony Franklin	1984-87	0	0	0	0	0	93	163	442
7.	Stanley Morgan	1977-89	68	0	67	1	0	0	0	408
8.	Ben Coates	1991-99	50	0	50	0	1	0	0	302
	Randy Moss	2007-10	50	0	50	0	1	0	0	302
10.	Sam Cunningham	1973-79, 81-82	49	43	6	0	0	0	0	294
	Jim Nance	1965-71	46	45	1	0	0	0	0	276
12.	Tony Collins	1981-87	44	32	12	0	0	0	0	264
13.	Julian Edelman	2009-19	40	0	36	4	4	0	0	254
	Irving Fryar	1984-92	42	1	38	3	0	0	0	252
	Larry Garron	1960-68	42	14	26	2	0	0	0	252
	Matt Bahr	1993-95	0	0	0	0	0	55	73	238
	Jim Colclough	1960-68	39	0	39	0	2	0	0	238
18.	Corey Dillon	2004-06	39	37	2	0	1	0	0	236
	Curtis Martin	1995-97	37	32	5	0	2	0	0	226
20.	Wes Welker	2007-12	37	0	37	0	1	0	0	225
21.	Steve Grogan	1975-90	36	35	0	1	0	0	0	216
	Troy Brown	1993-2007	35	0	31	4	2	0	0	214
	LeGarrette Blount	2013-16	35	34	1	0	0	0	0	210
24.	Jason Staurovsky	1988-91	0	0	0	0	0	50	57	207
25.	Kevin Faulk	1999-11	33	16	15	2	1	0	0	200
26	James White	2015-19	32	8	24	0	1	0	0	194
27.	BenJarvus Green-Ellis	2008-11	29	29	0	0	0	0	0	174
28.	Russ Francis	1975-80, 87-88	28	0	28	0	0	0	0	168
29.	Don Calhoun	1975-81	25	23	2	0	0	0	0	150
30.	Antowain Smith	2001-03	24	21	3	0	1	0	0	146
31.	Deion Branch	2002-05, 10-12	24	0	24	0	0	0	0	144
	Randy Vataha	1971-76	24	0	23	1	0	0	0	144
33.	Laurence Maroney	2006-09	22	21	1	0	1	0	0	134
34	.Tom Brady	2000-19	22	22	0	0	0	0	0	132
	Terry Glenn	1996-2001	22	0	22	0	0	0	0	132
	Andy Johnson	1974-81	22	13	9	0	0	0	0	132
	Stevan Ridley	2011-14	22	22	0	0	0	0	0	132
38.	Mosi Tatupu	1978-90	21	18	2	1	0	0	0	126
39.	Art Graham	1963-68	20	0	20	0	0	0	0	120
	Benjamin Watson	2004-09	20	0	20	0	0	0	0	120
41.	Ron Burton	1960-65	19	9	8	2	0	0	0	114
	John Stephens	1988-92	19	17	1	1	0	0	0	114
43.	Carl Garrett	1969-72	18	15	3	0	0	0	0	108
	Aaron Hernandez	2010-12	18	0	18	0	0	0	0	108
	Harold Jackson	1978-81,87	18	0	18	0	0	0	0	108
	Cedric Jones	1982-90	18	0	16	2	0	0	0	108
47.	Charlie Gogolak	1970-72	0	0	0	0	0	20	42	102
	Daniel Graham	2002-06	17	0	17	0	0	0	0	102
	Horace Ivory	1977-81	17	14	2	1	0	0	0	102
	David Patten	2001-04	17	1	16	0	0	0	0	102
	Jim Whalen	1965-69	17	0	17	0	0	0	0	102

IUP	IU	Į
BY TOUCHDOWNS	;	

	Name	IDS
1.	Gronkowski, R	80
2.	Morgan, S	68
3.	Coates, B	50
	Moss, R	50
5.	Cunningham, S	49
6.	Nance, J	46
7.	Collins, T	44
8.	Cappelletti, G	42
	Fryar, I	42
	Garron, L	42

BY FIELD GOAL ATT.

	Name	FGs
1.	Gostkowski, S	.428
2.	Cappelletti, G	333
3.	Vinatieri, A	321
4.	Smith, J	191
5.	Franklin, T	125
	Bahr, M	
7.	Staurovsky, J	69
8.	Gogolak, C	36
9.	Baumann, C	27
10.	Sisson, S	26

BY FIELD GOALS MADE

1.	Gostkowski, S	. 374
2.	Vinatieri, A	.263
3.	Cappelletti, G	176
4.	Smith, J	128
5.	Franklin, T	93
6.	Bahr, M	55
7.	Staurovsky, J	50
8.	Gogolak, C	20
9.	Baumann, C	18
10.	Davis, G	16

BY PATS ATTEMPTED

	Name	NO.
1.	Gostkowski, S	664
2.	Vinatieri, A	374
3.	Cappelletti, G	353
4.	Smith, J	323
5.	Franklin, T	166
6.	Bahr, M	73
7.	Staurovsky, J	59
8.	Gogolak, C	42
9.	Graham, S	37
10.	Baumann, C	34

BY PATS MADE Name

1.	Gostkowski, S	. 653
2.	Vinatieri, A	367
3.	Cappelletti, G	342
4.	Smith, J	308
5.	Franklin, T	163
6.	Bahr, M	73
7.	Staurovsky, J	57
8.	Gogolak, C	42
9.	Graham, S	35
10.	Baumann, C	31

No.

ALL-TIME LEADING ALL-PURPOSE YARDAGE LEADERS (BY TOTAL YARDS)

	(5	O 1.A.L	iAitD0,				
Name	Years	Rush	Rec.	Punt	ко	Def.	Total
 Kevin Faulk 	1999-2011	3,607	3,701	943	4,098	0	12,339
2. Stanley Morgan	1977-89	127	10,352	960	29	0	11,468
3. Troy Brown	1993-07	178	6,366	2,625	1,862	75	11,106
4. Julian Edelman	2009-19	391	6,507	1,986	626	0	9,532*
5. Wes Welker	2007-12	146	7,459	1,185	280	0	9,070
Irving Fryar	1984-92	188	5,726	2,055	495	0	8,464
7. Tony Collins	1981-87	4,647	2,356	15	1,335	0	8,353
8. Rob Gronkowski	2010-18	2	7,861	0	16	0	7,879
9. Larry Garron	1960-68	2,981	2,502	23	2,299	0	7,805
10. Sam Cunningham	1973-79, 81-82	5,453	1,905	0	0	0	7,358
11. Jim Nance	1965-71	5,323	844	16	40	0	6,223
12. Carl Garrett	1969-72	2,235	1,158	487	2,251	0	6,131
13. Ben Coates	1991-99	-4	5,471	0	26	0	5,493
14. Dave Meggett	1995-97	432	839	1,438	2,561	0	5,260
15. Deion Branch	2002-05, 10-12	11	4,297	84	863	0	5,255
16. Jim Colclough	1960-68	51	5,001	0	2	0	5,054
17. Mack Herron	1973-75	1,298	789	888	1,796	0	4,771
18. Gino Cappelletti	1960-70	6	4,589	3	100	68	4,766
19. Terry Glenn	1996-01	80	4,669	0	0	0	4,749
20. Curtis Martin	1995-97	3,799	890	0	0	0	4,689
21. Andy Johnson	1974-81	2,017	1,807	60	544	0	4,428
22. Ron Burton	1960-65	1,536	1,205	389	1,119	0	4,249
23. Don Calhoun	1975-81	3,391	614	0	238	0	4,243
24. Stephen Starring	1983-87	-3	1,865	108	2,259	0	4,229
25. John Stephens	1988-92	3,249	781	0	0	0	4,030
26. James White	2014-19	1,119	2,809	0	69	0	3,997
27. Danny Amendola	2013-17	12	2,383	773	799	0	3,967
28. Randy Moss	2007-10	0	3,904	0	0	0	3,904
29. Laurence Maroney	2006-09	2,430	409	0	1,062	0	3,901
30. Corey Dillon	2004-06	3,180	431	0	0	0	3,611

*Julian Edelman also registered 22 opponent fumble return yards against the New York Jets on 11/22/2012. Those yards are included in his all-purpose yardage total.

TOP 10s

BY RUSHING YARDS

	Name	Yds.
1.	Cunningham, S	.5,453
2.	Nance, J	.5,323
3.	Collins, T	. 4,647
4.	Martin, C	. 3,799
5.	Faulk, K	.3,607
6.	Calhoun, D	3,391
7.	Stephens, J	.3,249
8.	Dillon, C	3,180
9.	Garron, L	. 2,981
10.	Blount, L	2,917

BY RECEIVING YARDS

V.L
Yds.
10,352
7,861
7,459
6,507
6,366
5,726
5,471
5,001
4,669
4,589

E	BY PUNT RETURN YARDS						
		Name	Yds.				
1		Brown, T.	2,625				
2		Fryar, I	.2,055				
3	3.	Edelman, J	1,986				
4		Meggett, D	1,438				
5).	Welker, W	1,185				
6	i.	Haynes, M	1,159				
7		Morgan, S	960				
8	.	Faulk, K	943				
9	١.	Herron, M	888				
1	0.	Amendola, D	773				

RY KICKOFF RETURN YARDS

ο.	MICHOIT RETORN IA	NDS
	Name	Yds.
1.	Faulk, K	4,098
2.	Hobbs, E	2,913
3.	Meggett, D	2,561
4.	Johnson, B	2,557
5.	Garron, L	2,299
6.	Starring, S	2,259
7.	Garrett, C	2,251
8.	Martin, S	2,012
9.	Brown, T	1,862
10.	Herron M	1.796

RECURUS

PATRIOTS ALL-TIME LEADERS

ALL-TIME LEADING INTERCEPTORS

(BY INTERCEPTIONS)

	Name	Years	No.	Yds	Avg.	LG	TD
1.	Raymond Clayborn	1977-89	36	555	15.4	85	1
	Ty Law	1995-04	36	583	16.2	65t	6
3.	Ron Hall	1961-67	29	476	16.4	87	1
	Roland James	1980-90	29	383	13.2	46	0
	Fred Marion	1982-91	29	457	15.8	83	1
6.	Mike Haynes	1976-82	28	393	14.0	50	1
7.	Maurice Hurst	1989-95	27	263	9.7	36	1
8.	Devin McCourty	2010-19	26	431	17.0	84t	1
9.	Nick Buoniconti	1962-68	24	223	9.3	41	0
	Ronnie Lippett	1983-91	24	420	17.5	73	2
11.	Asante Samuel	2003-07	22	313	14.2	55t	3
12.	Don Webb	1961-71	21	366	17.4	59	2
13.	Lawyer Milloy	1996-02	19	123	6.5	30t	1
14.	Ron Bolton	1972-75	18	116	6.4	56	0
15.	Tim Fox	1976-81	17	215	12.6	29	0
	Duron Harmon	2013-19	17	193	12.1	60	0
	Steve Nelson	1974-87	17	226	13.3	37	0
18.	Tom Addison	1960-67	16	103	6.4	17	1
	Rick Sanford	1979-84	16	198	12.4	99t	1
20	. Prentice McCray	1974-80	15	352	23.5	63t	2
	Ross O'Hanley	1960-65	15	288	19.2	61	1
	Chuck Shonta	1960-67	15	261	17.4	52	0
23	. Willie Clay	1996-98	13	178	13.7	53t	1
	Logan Ryan	2013-16	13	167	12.8	79t	1
25	. Tedy Bruschi	1996-08	12	187	15.6	48t	4
	Dick Felt	1962-66	12	199	16.6	35	0
	Brandon Meriweather	2007-10	12	213	17.8	56	1
28	.Patrick Chung	2009-12, 14-19		171	15.5	51t	1
	Mike Vrabel	2001-08	11	73	6.6	24t	1
30	. Vincent Brown	1988-95	10	95	9.5	49t	1
	Larry Carwell	1969-72	10	186	18.6	53t	1
	Stephon Gilmore	2017-19	10	185	19.0	64t	2
	Bob Howard	1975-77	10	90	9.0	44t	1
	Leroy Mitchell	1967-68	10	50	5.0	20	0
	Otis Smith	1996, 2000-02	10	278	27.8	78t	2
	Eugene Wilson	2003-07	10	74	7.4	24	1
37.	Kyle Arrington	2009-14	9	133	14.8	36t	1
	Ellis Hobbs	2005-08	9	87	9.7	70	0
40	Ed Philpott	1967-71	9	91	10.1	23	0
40	Fred Bruney	1960-62	8	125	15.6	33t	1
	Malcolm Butler	2014-17	8	36	4.5	21	0
	Jamie Collins	2013-16, 19	8	167	20.8	69t	1
	Rodney Harrison	2003-08	8	16	2.0	12	0
	Tom Hennessey J.C. Jackson	1965-66 2018-19	8	113 48	14.1 6.0	33 19	0
		2018-19	8	48 172	21.5	42	2
45	James Sanders .Terrell Buckley	2005-10	8 7	172	18.0	42 52t	1
45	Jerome Henderson	1991-93, 96	7	52	7.4	34	0
	Sam Hunt	1974-79	7	189	27.0	68t	1
	Tyrone Poole	2003-05	7	102	14.6	44	0
	Johnny Rembert	1983-92	7	70	10.0	37	0
	Bob Suci	1963	7	277	39.6	98t	2
	Clyde Washington	1960-61	7	58	8.3	33	0
	Gryac washington	1300-01	,	50	0.5	55	U

TOP 10s

BY INT. RETURN YDS.

	Name	YDs
1.	Law, T	583
2	Clayborn, R	555
3.	Hall, R	476
4.	Marion, F	457
5	McCourty, D	431
	,,,	
	Lippett, R	
6		420
6. 7.	Lippett, R	420
6. 7. 8.	Lippett, R	420 393 383
6. 7. 8. 9.	Lippett, R Haynes, M James, R	420 393 383

BY TOUCHDOWNS

	Name	TDs
1.	Law, T	6
2.	Bruschi, T	4
3.	Samuel, A	3
4.	Charles, J	2
	Gilmore, S	2
	Lippett, R	2
	McCray, P	2
	McGinest, W	2
	Sanders, J	2
	Smith, O	2
	Suci, B	2
	Webb, D	2

ALL-TIME LEADING PUNTERS

(BY YARDAGE)

Name	Years	No.	Yards	Avg.	LG	BLK
 Rich Camarillo 	1981-87	468	19,922	42.6	76	4
Ryan Allen	2013-18	409	18,526	45.3	67	2
3. Tom Yewcic	1961-66	377	14,553	38.6	70	8
4. Tom Tupa	1996-98	215	9,602	44.7	73	1
Tom Janik	1969-71	243	9,516	39.2	58	1
Lee Johnson	1999-01	203	8,578	42.3	76	1
7. Mike Patrick	1975-78	222	8,481	38.2	64	3
8. Ken Walter	2001-03, 06	211	8,143	38.6	58	2
Zoltan Mesko	2010-12	175	7,738	44.2	65	1
10. Josh Miller	2004-06	175	7,629	43.6	69	1
11. Shawn McCarthy	1991-92	169	6,877	40.7	93	2
12. Chris Hanson	2007-09	149	6,185	41.5	70	2
13. Jeff Feagles	1988-89	154	5,874	38.1	74	1
14. Terry Swanson	1967-68	127	5,081	40.0	62	2
15. Pat O'Neill	1994-95	110	4,355	39.6	67	0
16. Brian Hansen	1990	90	3,752	41.7	69	2
17. Bruce Barnes	1973-74	100	3,738	37.4	53	0
18. Jake Bailey	2019	81	3,638	44.9	65	0
19. Mike Hubach	1980-81	82	3,118	38.0	69	0
20. Mike Saxon	1993	73	3,096	42.4	59	3

TOP 10s

BY PUNT AVG.

(Minimum 50 Punts)

	Name	Avg.
1.	Allen, R	45.3
2.	Bailey, J	. 44.9
3.	Tupa, T	44.9
4.	Mesko, Z	44.2
5.	Miller, J	43.6
6.	Camarillo, R	42.6
7.	Saxon, M	42.4
8.	Johnson, L	42.3
9.	Hansen, B	41.7
10.	Hanson, C	41.5

ALL-TIME LEADING PUNT RETUNERS (BASED ON RETURN YARDAGE)

	Name	Years	No.	FC	Yards	Avg.	LG	TD
1.	Troy Brown	1993-07	252	116	2,625	10.4	85t	3
2.	Irving Fryar	1984-92	206	71	2,055	10.0	85t	3
3.	Julian Edelman	2009-19	177	63	1,986	11.2	94t	4
4.	David Meggett	1995-97	142	34	1,438	10.1	60t	1
5.	Wes Welker	2007-12	114	49	1,185	10.4	69	0
6.	Mike Haynes	1976-82	111	8	1,159	10.4	89t	2
7.	Stanley Morgan	1977-89	92	32	960	10.4	80t	1
8.	Kevin Faulk	1999-2011	101	54	943	9.3	43	0
9.	Mack Herron	1973-75	74	14	888	12.0	66	0
10.	Danny Amendola	2013-17	85	42	773	9.1	82	0
11.	Ricky Smith	1982-84	54	20	537	9.9	55	0
12.	Carl Garrett	1969-72	43	2	487	11.3	62	0
13.	Roland James	1980-90	42	8	400	9.5	75t	1
14.	Ron Burton	1960-65	56	N/A	389	6.9	62	0
15.	Tim Dwight	2005	32	13	273	8.5	29	0
16.	Bob Suci	1963	25	N/A	233	9.3	22	0
17.	Ronnie Harris	1993-94	26	4	227	8.7	21	0
	Walter Stanley	1992	28	17	227	8.1	50	0
19.	Jerome Henderson	1991-96	27	10	201	7.4	39	0
20.	Billy Johnson	1966-68	23	9	195	8.5	52	0
21.	Ray Crittenden	1993-94	21	7	192	9.1	30	0
22.	Gunner Olszewski	2019	20	16	179	9.0	22	0
23.	Chris Canty	1997-98	16	7	170	10.6	36	0
24.	Sammy Martin	1988-91	20	2	165	8.3	28	0
25.	Tom Stephens	1960-64	19	N/A	151	7.9	26	0

BY PUNT RETURNS

	Name	No.
1.	Brown, T	252
2.	Fryar, I	206
3.	Edelman, J	177
4.	Meggett, D	142
5.	Welker, W	114
6.	Haynes, M	111
7.	Faulk, K	101
8.	Morgan, S	92
9.	Amendola, D	85
10.	Herron, M	74

BY RETURN AVERAGE (Minimum 20 Returns)

(Minimum 20 Returns)					
	Name	Avg.			
1.	Herron, M	12.0			
2.	Garrett, C	11.3			
3.	Edelman, J	11.2			
4.	Welker, W	10.4			
	Brown, T	10.4			
	Haynes, M	10.4			
	Morgan, S	10.4			
8.	Meggett, D	10.1			
9.	Fryar, I	10.0			
10	Smith P	9.9			

RECURIS

PATRIOTS ALL-TIME LEADERS

ALL-TIME LEADING KICKOFF RETURNERS

(BASED ON RETURN YARDAGE)

Name	Years	No.	Yds	Avg.	LG	TD
1. Kevin Faulk	1999-2011	181	4,098	22.6	95	2
2. Ellis Hobbs	2005-08	105	2,913	27.7	108t	3
3. David Meggett	1995-97	105	2,561	24.4	62	0
Bethel Johnson	2003-05	102	2,557	25.1	93t	2
Larry Garron	1960-68	89	2,299	25.8	95	2
6. Stephen Starring	1983-87	107	2,259	21.1	53	0
7. Carl Garrett	1969-72	92	2,251	24.5	63	0
8. Sammy Martin	1988-91	88	2,012	22.9	95t	1
9. Troy Brown	1993-07	87	1,862	21.4	54	0
10. Mack Herron	1973-75	71	1,796	25.3	92t	1
11. Raymond Clayborn	1977-89	57	1,538	27.0	101t	3
12. Ricky Smith	1982-84	67	1,505	22.5	98t	1
13. Derrick Cullors	1997-98	60	1,471	24.5	86t	1
14. Jay Cunningham	1965-67	64	1,372	21.4	45	0
15. Tony Collins	1981-87	65	1,335	20.5	46	0
16. Jon Vaughn	1991-92	54	1,281	23.7	100t	2
17. Horace Ivory	1977-81	45	1,191	26.5	98t	1
18. Brandon Tate	2009-10	45	1,163	25.8	103t	2
19. Ron Burton	1960-65	46	1,119	24.3	91t	1
20. Laurence Maroney	2006-09	41	1,062	25.9	77	0
21. J.D. Garrett	1964-67	48	1,054	22.0	42	0
22. Ray Crittenden	1993-94	47	938	20.0	44	0
23. Joe Bellino	1965-67	43	905	21.0	43	0
24. Allen Carter	1975-76	33	898	27.2	99t	1
25. Deion Branch	2002-05, 10-12	36	863	24.0	63	0
26.Devin McCourty	2010-19	42	861	20.5	104t	1
27. Marvin Allen	1988-91	43	844	19.6	34	0
28. Allan Clark	1979-80	40	837	20.9	38	0
29. Willie Porter	1968	36	812	22.6	61	0
30. Danny Amendola	2013-17	34	799	23.5	81	0
31. Patrick Pass	2000-06	36	745	20.7	36	0
32. Cordarrelle Patterson	2018	23	663	28.8	95t	1
33.Matthew Slater	2008-19	35	637	18.2	35	0
34. Julian Edelman	2009-19	30	626	18.2	37	0
35. Dick Christy	1960	24	617	25.7	46	0
36. Dion Lewis	2015-17	25	605	24.2	103t	1
37. Odell Lawson	1970-71	27	593	22.0	52	0
38. Andy Johnson	1974-81	28	544	19.4	41	0
39. Walter Stanley	1992	29	529	18.2	40	0
40.Brandon Bolden	2012-17, 19	23	515	22.4	28	0
41. Irving Fryar	1984-92	26	495	19.0	47	0
42. LeGarrette Blount	2013-16	17	494	29.1	83	0
43. Jess Phillips	1976-77	20	490	24.5	71	0
44. Danny Woodhead	2010-12	22	480	21.8	37	0
45. Jon Williams	1984	23	461	20.0	29	0
46. Billy Johnson	1966-68	24	453	18.9	36	0
47. Leroy Thompson	1994	18	376	20.9	30	0
48. Reggie Rucker	1971-74	15	375	25.0	43	0
49. Bob Suci	1963	17	360	21.2	35	0
49. Curtis Jackson	2000-01	15	353	23.5	47	U

TOP 10s

BY KICKOFF RETURNS

	Name	No.
1.	Faulk, K	181
2.	Starring, S	107
3.	Hobbs, E	. 105
	Meggett, D	. 105
5.	Johnson, B.	. 102
6.	Garrett, C	92
7.	Garron, L	89
8.	Martin, S	88
9.	Brown, T	87
10.	Herron, M	71

BY KICKOFF RETURN AVG.

(Minimum 20 Ret.)

	Name	Avg.
1.	Patterson, C	28.8
2.	Hobbs, E	27.7
3.	Carter, A	27.2
4.	Clayborn, R	27.0
5.	Ivory, H	26.5
6.	Maroney, L	25.9
7.	Garron, L	25.8
	Tate, B	25.8
9.	Christy, D	25.7
10.	Herron, M	25.3

PATRIOTS LONGEST PLAYS

RUSHING

	1100111110					
	Name	Yards	Орр.	Date		
1.	Larry Garron	85t	vs. BUF	10/22/61		
2.	Carl Garrett	80t	vs. MIA	11/09/69		
3.	Robert Weathers	77	vs. BAL (Colts)	09/04/83		
	Ron Burton	77	at DEN	10/23/60		
5.	Sam Cunningham	75t	at BUF	10/20/74		
6.	Craig James	73	vs. STL (Cards)			
	Don Calhoun	73	at STL (Cards)	9/10/78		

PASSING

i Ao.	J 4 C	•	
Name	Yards	Орр.	Date
T. Brady to W. Welker	99t	at MIA	09/12/11
T. Brady to D. Patten	91t	at IND	10/21/01
T. Eason to C. James	90t	at CHI	09/15/85
J. Plunkett to R. Vataha	88t	at BAL (Colts)	12/19/71
T. Sherman to J. Whalen	87t	at NYJ	10/27/68
D. Bledsoe to T. Glenn	86t	at PIT	12/06/98
D. Bledsoe to B. Coates	84t	vs. MIA	11/13/96
T. Brady to S. Vereen	83t	at NYJ	11/22/12
	Name T. Brady to W. Welker T. Brady to D. Patten T. Eason to C. James J. Plunkett to R. Vataha T. Sherman to J. Whalen D. Bledsoe to T. Glenn D. Bledsoe to B. Coates T. Brady to S. Vereen	T. Brady to W. Welker 99t T. Brady to D. Patten 91t T. Eason to C. James 90t J. Plunkett to R. Vataha 88t T. Sherman to J. Whalen 87t D. Bledsoe to T. Glenn 86t D. Bledsoe to B. Coates 84t	T. Brady to W. Welker 99t at MIA T. Brady to D. Patten 91t at IND T. Eason to C. James 90t at CHI J. Plunkett to R. Vataha 88t at BAL (Colts) T. Sherman to J. Whalen 87t at NYJ D. Bledsoe to T. Glenn 86t at PIT D. Bledsoe to B. Coates 84t vs. MIA

KICKOFF RETURNS

	MICHOLI METONIO					
	Name	Yards	Орр.	Date		
1.	Ellis Hobbs	108t	at NYJ	09/09/07		
2.	Devin McCourty	104t	vs. NYJ	10/21/12		
3.	Dion Lewis	103t	at DEN	11/12/17		
	Brandon Tate	103t	at MIA	10/04/10		
5.	Raymond Clayborn	101t	at BAL (Colts)	12/18/77		
6.	Raymond Clayborn	100t	at NYJ	10/02/77		
	Jon Vaughn	100t	at CIN	12/20/92		
8.	Allen Carter	99t	at BAL (Colts)	12/21/75		
	Jon Vaughn	99t	at PHX	09/29/91		
10.	Ricky Smith	98t	vs. NYJ	09/19/82		
	Horace Ivory	98t	at BAL (Colts)	10/19/80		

PUNT RETURNS

	I OITI KETOKIIS						
	Name	Yards	Орр.	Date			
1.	Julian Edelman	94t	vs. MIA	01/02/11			
2.	Mike Haynes	89t	vs. BUF	11/07/76			
3.	Troy Brown	85t	vs. CLE	12/09/01			
	Irving Fryar	85t	at BUF	09/22/85			
5.	Julian Edelman	84t	vs. DEN	11/02/14			
6.	Danny Amendola	82	at NYG	11/15/15			
7.	Stanley Morgan	80t	vs. BAL (Colts)	11/18/79			
8.	Irving Fryar	77t	vs. IND	11/10/85			
9.	Roland James	75t	vs. NYJ	11/15/09			
10.	. Julian Edelman	72t	vs. KC	11/21/11			

	INTERCEPTION RETURNS						
	Name	Yards	Орр.	Date			
1.	Jimmy Hitchcock	100t	vs. MIA	11/23/97			
2.	Rick Sanford	99t	at CHI	12/05/82			
3.	Bob Suci	98t	vs. HOU (Oilers)	11/01/63			
4.	Darius Butler	91t	at HOU	01/03/10			
5.	Victor Green	90t	at NYJ	09/15/02			
6.	Alfonzo Dennard	87t	vs. IND	11/18/12			
	Ron Hall	87	at DEN	09/18/66			
8.	Raymond Clayborn	85	at CLE	10/07/84			
9.	Devin McCourty	84t	at BUF	10/29/18			
10.	Fred Marion	83	at SEA	11/17/85			

	PUNTS						
	Name	Yards	Орр.	Date			
l.	Shawn McCarthy	93	at BUF	11/03/91			
2.	Luke Prestridge	89	vs. MIA	10/21/84			
3.	Bob Scarpito	87	at DEN	09/29/68			
4.	Luke Prestridge	82	vs. NYJ	10/28/84			
5.	Rich Camarillo	76	vs. NYJ	09/19/82			
	Lee Johnson	76	at CIN	09/09/01			
7.	Rich Camarillo	75	at CHI	09/15/85			
	Rich Camarillo	75	at OAK	11/01/81			

FIELD GOALS

FIE	FIELD GOALS					
Name	Yards	Орр.	Date			
 Stephen Gostkowski 	62	at OAK	11/19/17*			
Stephen Gostkowski	58	vs. CAR	10/01/17**			
Stephen Gostkowski	57	at DAL	10/11/15			
Adam Vinatieri	57	at CHI	11/10/02			
Adam Vinatieri	55	at STL	12/13/98			
Matt Bahr	55	at MIA	11/12/95			
Stephen Gostkowski	54	at NYG	11/15/15			
Stephen Gostkowski	54	vs. NO	10/13/13			
Adam Vinatieri	54	vs. CLE	12/09/01			
10. Stephen Gostkowski	53	at ARZ	09/11/16			
Stephen Gostkowski	53	at BUF	10/12/14			
Stephen Gostkowski	53	at HOU	12/01/13			
Stephen Gostkowski	53	vs. TB	09/22/13			
Stephen Gostkowski	53	vs. ARZ	09/16/12			
Stephen Gostkowski	53	at DEN	10/11/09			
Adam Vinatieri	53	vs. KC	12/04/00			
Jason Staurovsky	53	vs. SEA	10/07/90			
Gino Cappelletti	53	at NYJ	11/28/65			
19. Stephen Gostkowski	52	at TEN	11/11/18			
Stephen Gostkowski	52	vs. MIA	10/29/15			
Stephen Gostkowski	52	vs. CHI	11/26/06			
Adam Vinatieri	52	at IND	09/13/98			
Adam Vinatieri	52	vs. BUF	10/12/97			
Greg Davis	52	at ATL	10/15/89			
***	0.1					

^{*}Game played in Mexico City

^{**}Tied longest field goal in Gillette Stadium history

OPPONENTS LONGEST PLAYS

RUSHING

		NO31	11140	
	Name	Yards	Орр.	Date
1.	Melvin Gordon	87t	vs. LAC	10/29/17
	Jack Larschied	87t	at OAK	10/16/60
3.	Thurman Thomas	80t	at BUF	11/18/90
	O.J. Simpson	80t	vs. BUF	09/16/73
	Tony Dorsett	75t	vs. DAL	09/21/81
6.	Maurice Jones-Drew	74t	at JAX	12/24/06

PASSING

	Name	Yards	Орр.	Date
1.	George Shaw to Jerry Tarr	97t	vs. DEN	09/21/62
2.	Len Dawson to Frank Pitts	90t	at KC	11/17/68
3.	Ken O'Brien to Wesley Walker	88t	at NYJ	11/24/85
	E. Manning to O. Beckham Jr.	82t	at NYG	11/15/15
5.	S. DeBerg to S. Paige	86t	vs. KC	12/02/90
	C. Grosscup to D. Maynard	86t	at NY(Titans)	10/06/62

KICKOFF RETURNS

KICK	OFF K	EIOKIVS	
Name	Yards	Орр.	Date
 Charlie Warner 	102t	vs. BUF	11/07/65
Terrence McGee	98t	at BUF	10/03/04
Tremon Smith	97	vs. KC	10/14/18
4. Mercury Morris	96t	at MIA	12/06/70
5. C.J. Spiller	95t	vs. BUF	09/26/10
6. Mercury Morris	94t	vs. MIA	12/05/71
7. Ode Burrell	93t	at HOU (Oilers)	11/29/64
Elbert Dubenion	93t	at BUF `	11/03/62
Leon Washington	92t	vs. NYJ	11/13/08
Reggie Barrow	92t	at JAX	12/07/97

PUNT RETURNS

	Name	Yards	Орр.	Date
1.	Darren Sproles	83t	vs. PHI	12/06/15
2.	Adam Jones	81t	at TEN	12/31/06
3.	Chris Gamble	76	at CAR	09/18/05
	Andre Hastings	76	at NO	10/04/98
	Goldie Sellers	76t	at KC	11/17/68
	Eugene Mingo	76t	vs. DEN	09/09/60
7.	Mike Nelms	75t	at WAS	10/25/81
	Nesby Glasgow	75t	vs. BAL (Colts)	11/18/79

INTERCEPTION RETURNS

	Name	Yards	Орр.	Date
1.	Bryant Westbrook	101t	at DET	11/23/00
2.	Málcolm Jenkins	99t	vs. PHI	12/06/15
3.	Dick Anderson	94t	vs. MIA	11/24/68
4.	Ray Buchanan	90t	vs. IND	12/11/94
5.	Lawrence Timmons	89	vs. PIT	11/30/08
6.	Al Harris	84	at PHI	12/19/99
7.	Leroy Irvin	80	vs. LAR	11/16/80
8.	Levi Johnson	76	at DET	10/10/76

PUNTS

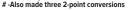
	Name	Yards	Орр.	Date
١.	Andy Lee	82	at SF	10/05/08
2.	Bob Parsons	81	at CHI	12/05/82
3.	Johnny Hekker	76	vs. LAR	12/04/16
	Joe Prokop	76	vs. NYJ	11/05/89
5.	James Fraser	75	at DEN	11/11/62
	Brian Moorman	75	vs. BUF	09/23/07

FIELD GOALS

	FIEL	D GOH	LJ	
	Name	Yards	Орр.	Date
1.	Michael Koenen	58	at ATL	10/09/05
2.	David Akers	57	at PHI	09/14/03
3.	Nick Folk	55	vs. NYJ	10/25/15
4.	Nick Folk	54	vs. NYJ	10/21/12
	Mike Nugent	54	vs. CIN	09/12/10
	Morten Anderson	54	at ATL	10/01/95
	Norm Johnson	54	at ATL	11/29/92
	Dean Biasucci	54	vs IND	11/11/90
9.	Adam Vinatieri	53	vs. IND	10/04/18
	Josh Brown	53	at NYG	11/15/15
	Caleb Sturgis	53	vs. MIA	12/14/14
	Adam Vinatieri	53	at IND	11/16/14
	Ryan Lindell	53	vs. BUF	09/10/06
	Olindo Mare	53	vs. MIA	10/17/99
	Jason Elam	53	at DEN	09/07/98
	Pat Leahy	53	vs. NYJ	10/20/85
	Uwe von Schamann	53	vs. MIA	10/21/79
17.	Dan Carpenter	52	vs. BUF	11/23/15
	Caleb Sturgis	52	vs. MIA	10/27/13
	Dan Carpenter	52	vs. MIA	11/08/09
	Adam Vinatieri	52	at IND	11/02/08
	Rian Lindell	52	at BUF	11/18/07
	John Kasay	52	at CAR	09/18/05
	Neil Rackers	52	at ARZ	09/19/04
	Pat Leahy	52	vs. NYJ	10/20/85
	Raul Allegre	52	vs. BAL (Colts)	
	Raul Allegre	52	at BAL (Colts)	
	Uwe von Schamann	52	vs. MIA	11/13/83
	Chris Bahr	52	at CIN	10/15/78

YEAR-BY-YEAR LEADING SCORERS

7R 1960 1961 1962 1963 1964 1965 1966 1969 1971 1972 1973 1974 1975 1977 1978 1979 1980 1981 1982 1983 1984	PLAYER Gino Cappelletti Gino Cappelletti Gino Cappelletti Gino Cappelletti Gino Cappelletti Gino Cappelletti Gino Cappelletti Gino Cappelletti Gino Cappelletti Gino Cappelletti Gino Cappelletti Gino Cappelletti Gino Cappelletti Jim Nance Charlie Gogolak Carl Garrett John Smith John Smi	7D 0 8 5 2 7 9 6 3 2 0 7 0 5 0 0 0 0 0 11 0 0 0 0 10 0 0 0 10 0 0 0 10 0 0 0 10 0 0 0 10 0 0 0 10 0 0 0 10 0 0 10 0 0 10 0 0 10 0 0 10 0 0 10	9AT 30# 48 38 35 36# 27 355 29 26 0 28 0 21 423 33 42 33 7 6 0 42 2	FG 8 17** 20 22** 25** 17 16 16 15 14 16 9 15 15 0 226 15 5 0 224	70tal 60 147** 128* 113** 155** 119** 195 83 68 42 64 30 63 990 660 115* 129* 21 60 108	YR PLAYER 1990 Jason Staurovsky 1991 Jason Staurovsky 1992 Charlie Baumann 1993 Scott Sisson 1994 Matt Bahr 1995 Matt Bahr 1996 Adam Vinatieri 1997 Adam Vinatieri 1999 Adam Vinatieri 1999 Adam Vinatieri 1999 Adam Vinatieri 1900 Adam Vinatieri 2001 Adam Vinatieri 2002 Adam Vinatieri 2002 Adam Vinatieri 2003 Adam Vinatieri 2004 Adam Vinatieri 2005 Adam Vinatieri 2006 Stephen Gostkowski 2007 Randy Moss 2008 Stephen Gostkowski 2009 Stephen Gostkowski 2010 Stephen Gostkowski 2010 Stephen Gostkowski 2011 Stephen Gostkowski 2012 Stephen Gostkowski 2013 Stephen Gostkowski 2013 Stephen Gostkowski 2014 Stephen Gostkowski 2015 Stephen Gostkowski 2015 Stephen Gostkowski 2016 Stephen Gostkowski 2017 Stephen Gostkowski 2018 Stephen Gostkowski 2018 Stephen Gostkowski 2019 Stephen Gostkowski 2019 Stephen Gostkowski	7D 0 0 0 0 0 0 0 0 0 0 0 0 0 0 0 0 0 0 0	PAT 19 10 22 15 36 27 39 40 32 29 25 41 36 37 48 40 43 0 47 0 59 66 44 51	76 16 13 11 14 27 25 12 27 25 12 20 0 36* 22 9 38* 35*	76tal 67 49 55 57 117 96 120 115 127 107 106 113 117 112 141* 100 103 138 148* 1258* 156* 151*
1981 1982	John Smith John Smith	0 0	37 6	15 5	82 21	2011 Stephen Gostkowski 2012 Stephen Gostkowski	0	59 66*	28 29	143 153*
						2014 Stephen Gostkowski 2015 Stephen Gostkowski	0	51 52	35* 33	156* 151*
1986 1987 1988	Tony Franklin Tony Franklin Robert Perryman	0 0 6	44 37 0	32* 15 0	140* 82 36	2016 Stephen Gostkowski 2017 Stephen Gostkowski 2018 Stephen Gostkowski	0 0 0	46 45 49	27 37 27	127 146 130
1989	Greg Davis	0	13	16	61	2019 Nick Folk *NFL Leader **AFL Lea	0 ader	12	14	54





John Smith is one of three Patriots along with Gino Cappelletti (1961, 63-66) and Stephen Gostkowski (2008, 2012-15) to lead the NFL in scoring at least twice (1979, 1980).



Sam Cunningham led the Patriots in rushing from 1975-79, totaling 3,836 yards over the five seasons.

YEAR-BY-YEAR LEADING RUSHERS

978 1960 1961 1962 1963 1964 1965 1966 1969 1970 1971 1972 1973 1974 1975 1976 1977 1978 1979 1980 1981 1983	PLAYER Alan Miller Billy Lott Ron Burton Larry Garron Larry Garron Jim Nance Josh Ashton Sam Cunningham	777 101 100 134 179 183 111 299* 269* 177 193 145 181 128 155 231 169 172 270 199 159 211 204 164 219	YDS 416 461 548 750 585 321 1458* 1216* 5760 522 784 546 516 824 666 824 666 824 873 632 1049	AVG 4.2 4.4.1 4.2 2.9 4.5 5.4 4.3 3.6 3.3 3.6 9.8 3.9 5.9 3.3 3.8 3.9 5.9 3.9 4.9 6.3 3.9 6.3 3.9 4.9 6.3 3.9 6.9 4.9 6.9 6.9 6.9 6.9 4.9 6.9 6.9 6.9 6.9 4.9 6.9 6.9 6.9 6.9 4.9 6.9 6.9 6.9 6.9 4.9 6.9 6.9 6.9 6.9 4.9 6.9 6.9 6.9 6.9 4.9 6.9 6.9 6.9 6.9 4.9 6.9 6.9 6.9 6.9 4.9 6.9 6.	20 431 333 338 599 47t 16 200 655t 533 30t 43 21 338 335 228 43 217 224 31t 52t 27 44 29 54 55 55	70 25 22 25 11** 74 67 13 47 63 48 52 71 10	1990 1991 1992 1993 1994 1995 1996 1997 1998 1999 2000 2001 2002 2003 2004 2005 2006 2007 2008 2009 2010 2011 2011 2012 2013	PLAYER John Stephens Leonard Russell Jon Vaughn Leonard Russell Marion Butts Curtis Martin Curtis Martin Curtis Martin Robert Edwards Terry Allen Kevin Faulk Antowain Smith Antowain Smith Corey Dillon Corey Dillon Corey Dillon Laurence Maroney Sammy Morris Laurence Maroney SenJarvus Green-Ellis BenJarvus Green-Ellis Stevan Ridley	212 266 113 300 243 368 3164 291 254 164 229 182 209 199 185 156 194 229 181 290 178	808 959 451 1088 703 1487 1152 1160 570 1157 982 642 1635 733 812 727 7008 667 1263 773	AVG 3.88 3.60 3.60 2.90 4.06 3.55 4.09 3.55 4.7 3.55 4.7 3.7 4.47 4.43	26 24 36 21 26 49 57 70t 53 39 18 44 20 59 45 45 45 45 45 45 45 45 45 45 45 45 45	7D 2 4 1 7 7 8 14 14 4 9 8 4 4 12 6 3 12 13 6 7 9 13 11 12 7
1979 1980 1981 1982 1983 1984	Sam Cunningham Vagas Ferguson Tony Collins Tony Collins Tony Collins Craig James	159 211 204 164 219 160	563 818 873 632 1049 790	3.5 3.9 4.3 3.9 4.8 4.9	27 44 29 54 50t 73	5 2 7 1 10 1	2009 2010 2011 2012 2013 2014	Laurence Maroney BenJarvus Green-Ellis BenJarvus Green-Ellis Stevan Ridley Stevan Ridley Jonas Gray	194 229 181 290 178 89	757 1008 667 1263 773 412	3.9 4.4 3.7 4.4 4.3 4.6	45t 33t 18 41 29 20	9 13 11 12
1985 1986 1987 1988 1989	Craig James Craig James Tony Collins John Stephens John Stephens	263 154 147 297 244	1227 427 474 1168 833	4.7 2.8 3.2 3.9 3.4	65t 16 19 52 35t	5 4 3 4 7	2015 2016 2017 2018 2019 *AFL Le	LeGarrette Blount LeGarrette Blount Dion Lewis Sony Michel Sony Michel	165 299 180 209 247	703 1161 896 931 912	4.3 3.9 5.0 4.5 3.7	38t 44 44 34t 26	18 6 6 7

YEAR-BY-YEAR LEADING PASSERS

YR 1960 1961 1962 1963 1965 1966 1967 1971 1973 1974 1975 1979 1980 1981 1982 1983 1984 1985 1986 1987 1988	PLAYER Butch Songin Butch Songin Babe Parilli Babe Parilli Babe Parilli Babe Parilli Babe Parilli Babe Parilli Babe Parilli Babe Parilli Babe Parilli Babe Parilli Babe Parilli Babe Parilli Jim Plunkett Jim Plunket	219 328 355 376 352 274 302 305 362 423 306 216 122	CMP 1877 98 140 153 228 173 181 161 190 160 98 158 169 145 160 181 175 177 66 66 168 259 93 92	PCT. 47.7 46.2 55.3 45.4 44.2 40.6 47.4 48.3 39.8 48.3 49.1 50.7 57.2 54.2 155.4 60.1 55.4 60.1 57.8	YDS 2476 1429 1988 2597 2721 2317 1199 2216 2590 1104 2158 2597 2106 2550 2457 1903 2162 2824 3286 3328 3183 1153	22 14 18 13 13** 18 20 19 12 19 3 19 11 18 17 15 28 18 7 7 7 15 23 11 19 10 8	78 78 78 78 78 78 78 78 78 78 77 77 77 7	187 15 9 8 24 27*** 26 20 21 16 18 17 16 25 17 22 18 20 22 16 4 12 8 17 10 9 10	200° 200° 200° 200° 200° 200° 200° 200°	Hugh Millen Hugh Millen Hugh Millen Hugh Millen Drew Bledsoe Tom Brady Tom Brady Tom Brady Tom Brady Tom Brady Tom Brady Tom Brady Tom Brady Tom Brady Tom Brady Tom Brady Tom Brady Tom Brady Tom Brady Tom Brady Tom Brady		CMP 139 246 124 214 400* 323 373* 314 263 305 312 264 373 3317 288 392 371 324 401 380 373 380 373 371 324 380 373 371 380 373 371	PCT. 52.5 60.11 49.9 550.8 859.9 62.1 66.3 66.3 96.2 66.4 66.4 66.4 66.4 66.3 66.3 66.4 66.4	YDS 1625 3073 1203 2494 44555* 3507 4086 3633 3706 3633 3764 3620 4810* 3692 4810* 3693 4806* 3693 4807 3693 3693 3693 3693 3693 3693 3693 369	7D 6 9 8 15 25 13 27 28 20 19 17 18 28* 23 28 24 50* 21 28 36* 33 36* 28 22 29	26 36 60t 39 39 54t 62t 47t 76 86t 59 91t 49t 82t 50 71 62t 69t 76t 81t 79t 83t 61t 66t 63t 64t 63t	11 18 10 15 27* 16 15 14 12 14 14 12 8 11 19 7 2 8 11
1986 1987	Tony Eason	448 161	276 93	61.6 57.8	3328 1183	19 10	49 40	10	2016 2017 2018 2019	Tom Brady Tom Brady Tom Brady Tom Brady	432 581	291 385	67.4 66.3	3554 4577*	28 32	79t 64t	2 8



Jim Plunkett's 88-yard touchdown pass during the 1971 season ranks as the fourth longest in Patriots history.



Ben Coates reigns as the only Patriots tight end to lead the team in receiving five times (1993-95, 97-98).

YEAR-BY-YEAR LEADING RECEIVERS

1960 1961 1962 1963 1964 1966 1967 1970 1971 1973 1974 1975 1977 1978 1983 1983 1983 1985 1986 1988 1988	Gino Cappelletti Jim Colclough Ron Burton Jim Colclough Gino Cappelletti Jim Colclough Gino Cappelletti Jim Colclough Art Graham Art Graham Jim Whalen (TE) Carl Garrett (RB) Ron Sellers Randy Vataha Reggie Rucker Reggie Rucker Reggie Rucker Mack Herron (RB) Randy Vataha Andy Johnson (RB) Sam Cunningham (RB) Russ Francis (TE) Harold Jackson Stanley Morgan Don Hasselbeck (TE) Stanley Morgan Derrick Ramsey (TE) Tony Collins (RB) Stanley Morgan Tony Collins (RB) Stanley Morgan Tony Collins (RB) Reggie Dupard (RB)	NO. 49 45 40 42 49 51 41 72 38 51 44 53 346 62 58 66 62 84 44 54	705 6666 7688 4611 693 8865 677 673 6066 718 2550 872 343 343 3543 1013 908 5843 792 1491 347 232 665	## AVG 13.6 17.1 11.5 16.5 16.5 17.7 16.9 13.2 14.8 15.3 17.1 15.5 14.0 12.5 14.0 12.5 17.6 12.0 17.6 20.9 12.0 17.6 20.9 12.0 17.6 20.9 12.0 17.8 7.9 6.8 7.9 6.8 11.4	26 61 53 78t 69 56t 41 42 79t 87t 34 48 88t 62 64 48 47 75t 53 35 59 71 550t 34 494t 29 15 46	7D 9 8 10 4 3 7 7 3 4 4 4 7 7 2 4 9 3 3 3 5 6 6 4 1 4 7 7 6 6 6 3 2 7 7 2 10 3 0 0	1990 Irving Fryar 1991 Marv Cook (TE) 1992 Irving Fryar 1993 Ben Coates (TE) 1994 Ben Coates (TE) 1995 Ben Coates (TE) 1995 Ben Coates (TE) 1996 Terry Glenn 1997 Ben Coates (TE) 1998 Ben Coates (TE) 1999 Terry Glenn 2000 Troy Brown 2001 Troy Brown 2001 Troy Brown 2002 Troy Brown 2002 Troy Brown 2003 Deion Branch 2004 David Givens 2005 Deion Branch 2006 Reche Caldwell 2007 Wes Welker 2008 Wes Welker 2009 Wes Welker 2010 Wes Welker 2011 Wes Welker 2011 Wes Welker 2011 Wes Welker 2012 Wes Welker 2013 Julian Edelman 2014 Julian Edelman 2015 Rob Gronkowski (TE) 2016 Julian Edelman 2017 Rob Gronkowski (TE) 2017 Julian Edelman 2017 Rob Gronkowski (TE) 2018 James White (RB)	82 554 82 553 96 84 90 66 67 69 83 101 57 57 56 61 112* 1118 1022* 118 109 92 92 98 87 100	YDS 856 808 791 659 1174 915 1132 737 737 668 1147 7944 1199 890 803 874 989 1354 1056 1354 1056 1084 751 1,117	75.9 9.9 12.4 12.4 12.2 10.0 16.6 11.2 10.0 15.6 12.8 10.5 10.5 10.1 10.1 10.1 10.1 10.1 10.1	26 540 541 541 541 541 35 37 37 33 33 33 33 33 33 33 33	7D 43487668644533335483479664113876
--	--	---	---	---	---	--	--	---	---	---	---	--

YEAR-BY-YEAR NET YARDS FROM SCRIMMAGE

961 1961 1963 1963 1964 1965 1966 1967 1976 1971 1975 1976 1977 1978 1979 1980 1981 1982 1984 1985	PLAYER Alan Miller Jim Colcough Billy Lott Ron Burton Larry Garron Larry Garron Larry Garron Larry Garron Larry Garron Larry Garron Larry Garron Larry Garron Larry Garron Jim Nance Jim Nance Jim Nance Jim Nance Carl Garrett Ca	707AL YDS 700 794 1009 794 1108 935 680 1561** 1412 718 958 670 1049 898 791 1123 1385 1065 1041 1027 1105 819 1309	RUSH 416 37 461 548 750 0 1458** 1216 0 691 522 784 488 -1 824 1015 768 329 36 329 1049 1049 10227	REC. 284 757 333 461 418 350 680 103 196 267 148 265 410 743 370 297 1002 991 232 187 255 360 1401	2001 2002 2003 2004 2005 2006 2007 2018 2019 2011 2012 2013 2014 2015 2016	John Stephens Leonard Russell Irving Fryar Leonard Russell Ben Coates Curtis Martin Curtis Martin Curtis Martin Curtis Martin Curtis Martin Curtis Martin Robert Edwards Terry Glenn Kevin Faulk Antowain Smith Antowain Smith Kevin Faulk Corey Dillon Deion Branch Corey Dillon Randy Moss Wes Welker Wes Welker Ben Jarvus Green-Ellis Wes Welker Wes Welker Julian Edelman Rob Gronkowski Rob Gronkowski Rob Gronkowski	1599 1374 1067 1124 1176 1199	RUSH 808 959 6 1088 0 1487 1152 1160 1115 0 570 1157 982 638 1635 0 26 36 30 20 11 0 0	REC. 196 81 81 1791 245 1174 261 333 296 331 1147 465 192 243 440 103 998 147 1493 1165 1348 85 1569 1354 1174 388
1984	Craíg James	949	790	159	2015	Rob Gronkowski	1176	0	1176
1985 1986	Craig James Stanley Morgan	1587 1491	1227 0	360 1491	2016 2017	LeGarrette Blount Brandin Cooks	1199 1122	1161 40	38 1082
1987	Tony Collins	821	474	347	2018	James White	1176	425	751
1988 1989	John Stephens John Stephens	1266 1040	1168 833	98 207	2019	Julian Edelman	1144	27	1117



Tony Collins is one of three Patriots, along with Sam Cunningham and Wes Welker, to lead the team in net yards from scrimmage four times.



Maurice Hurst's six seasons as the leading intreceptor are the most by any Patriot (1989-94).

YEAR-BY-YEAR I FADING INTERCEPTORS

YEAR-BY-YEAR LEADING INTERCEPTORS												
YR 1960 1961 1962 1963 1964 1965 1966 1967 1968 1969	PLAYER Gino Cappelletti Harry Jacobs Don Webb Ross O'Hanley Bob Suci Ron Hall Ron Hall Nick Buoniconti Ron Hall Nick Buoniconti Don Webb Leroy Mitchell Larry Carwell	NO. 4 4 5 5 7 11 3 3 6 4 4 7 4	705 68 26 153 83 277 148 35 31 159 7 91 41	AVG 17.0 6.5 30.6 16.6 39.6 13.5 11.7 10.3 26.5 28.5 28.5	26 24 14 59 28 98 50 29 26 87 7 41 20 38	10 0 0 2 0 2 0 0 0 0 0 0 0 0 0 0 0 0 0 0	YR PLAYER NO YDS AVG Fred Marion 4 17 4.3 1991 Maurice Hurst 3 21 7.0 1992 Jerome Henderson 3 43 14.3 Maurice Hurst 3 29 9.7 1993 Maurice Hurst 4 53 13.3 1994 Maurice Hurst 7 68 9.7 1995 Vincent Brown 4 1 0.3 1996 Willie Clay 4 50 12.5 1997 Willie Clay 6 109 18.2 1998 Iy Law 9* 133 14.8 1999 Lawyer Milloy 4 17 4.3	LG TD 16 0 0 21 0 0 34 0 27 0 24 0 24 0 1 35 0 153t 1 17 0 32 0 0				
1970 1971 1972 1973 1974 1976 1977 1978 1980 1981 1983 1984 1985 1987 1988 1988 1989	Lally Carwell John Charles Ed Philpott Daryl Johnson Larry Carwell Honor Jackson Ron Bolton Ron Bolton Ron Bolton Ron Bolton Ron Bolton Ron Bolton Ron Bolton Ron Bolton Ron Bolton Rike Haynes Mike Haynes Mike Haynes Rick Sanford Tim Fox Mike Haynes Rick Sanford Tim Fox Mike Haynes Rick Sanford Raymond Clayborn Fred Marion Ronnie Lippett Fred Marion Raymond Clayborn Fred Marion Ronnie Lippett Fred Marion Roland James Maurice Hurst Ronnie Lippett	4442546758565533473784444544	146 377 511 133 65 123 567 228 206 244 102 102 102 103 103 104 104 105 105 105 105 105 105 105 105 105 105	201.95.14.3.8.6.6.3.8.5.2.5.4.3.3.10.2.6.1.17.9.6.6.3.4.0.0.5.3.3.10.2.6.1.17.9.6.6.3.4.0.0.5.3.3.16.1.7.5.2.3.5.10.2.2.2.2.2.2.2.2.2.2.2.2.2.2.2.2.2.2.	25t 16 42 55t 55 55 60 15 28 2 50 27 29 21 20 6 85 3 22 22 16t 36 73	010010000001000000000000000000	2000 Ty Law 2 32 16.0	2 0 0 78th 2** 2*9 0 0 65th 1 444 0 0 1 8 0 0 0 0 0 0 0 0 0 0 0 0 0 0 0 0				

YEAR-BY-YEAR SACK LEADERS

YR	PLAYER	SACKS	YR	PLAYER	SACKS	YR	PLAYER	SACKS
1960	Jack Rudolph, LB	3.0	1981	Tony McGee, DE	5.5	2001	Bobby Hamilton, DL	7.0
1961	Rommie Loudd, LB	7.0	1982	Don Blackmon, LB	4.5	2002	Richard Seymour, DL	5.5
1962	Larry Eisenhauer, DE	5.5	1983	Andre Tippett, LB	8.5		Willie McGinest, LB	5.5
1963	Larry Eisenhauer, DE	9.0	1984	Andre Tippett, LB	18.5	2003	Mike Vrabel, LB	9.5
1964	Larry Eisenhauer, DE	7.5	1985	Andre Tippett, LB	16.5	2004	Willie McGinest, LB	9.5
1965	Larry Eisenhauer, DE	9.5	1986	Garin Veris, DE	11.0	2005	Rosevelt Colvin, LB	7.0
1966	Jim Lee Hunt, DT	9.0	1987	Andre Tippett, LB	12.5	2006	Rosevelt Colvin, LB	8.5
1967	Houston Antwine, DT	6.0	1988	Brent Williams, DE	8.0	2007	Mike Vrabel, LB	12.5
1968	Houston Antwine, DT	7.5	1989	Brent Williams, DE	8.0	2008	Richard Seymour, DL	8.0
1969	Houston Antwine, DT	5.0	1990	Brent Williams, DE	6.0	2009	Tully Banta-Cain LB	10.0
1970	Ron Berger, DE	9.0	1991	Andre Tippett, LB	8.5	2010	Mike Wright, DL	5.5
1971	Steve Kiner, LB	6.5	1992	Andre Tippett, LB	7.0	2011	Mark Anderson, DE	10.0
1972	Julius Adams, DE	4.0	1993	Chris Slade, LB	9.0		Andre Carter, DE	10.0
1973	Julius Adams, DE	8.0	1994	Chris Slade, LB	9.5	2012	Rob Ninkovich, DL	8.0
1974	Julius Adams, DE	8.0	1995	Willie McGinest, DE	11.0	2013	Chandler Jones, DE	11.5
1975	Tony McGee, DE	9.0	1996	Willie McGinest, DE	9.5	2014	Rob Ninkovich, DL	8.0
1976	Tony McGee, DE	9.5	1997	Chris Slade, LB	9.0	2015	Chandler Jones, DE	12.5
1977	Tony McGee, DE	12.0	1998	Henry Thomas, DT	6.5	2016	Trey Flowers, DL	7.0
1978	Tony McGee, DE	11.5	1999	Willie McGinest, DE	9.0	2017	Trey Flowers, DL	6.5
1979	Tony McGee, DE	10.5	2000	Willie McGinest, DE	6.0	2018	Trey Flowers, DL	7.5
1980	Julius Adams, DE	9.0		Greg Spires, DE	6.0	2019	Jamie Collins, LB	7.0



Tony McGee recorded six seasons as the Patriots sack leader, the most by a defensive end (1975-79, 81).



Tom Yewcic led the Patriots in punting for five years (1961-65) with an overall average of 39.3 yards.

YEAR-BY-YEAR LEADING PUNTERS

	TEAR BITEAR LEADING FORTERS													
YR	PLAYER	NO.	YDS	AVG	LG	YR	PLAYER	NO	YARDS	AVG	LG			
1960	Tom Greene	61	2235	36.9	66	1990	Brian Hansen	90	3752	41.7	69			
1961	Tom Yewcic	64	2406	37.6	64	1991	Shawn McCarthy	66	2650	40.2	93			
1962	Tom Yewcic	69	2654	38.5	56	1992	Shawn McCarthy	103	4212	41.0	61			
1963	Tom Yewcic	73	2880	38.9	65	1993	Mike Saxon	73	3096	42.4	59			
1964	Tom Yewcic	73	2787	38.2	63	1994	Pat O'Neill	69	2841	41.2	67			
1965	Tom Yewcic	76	3094	40.7	70	1995	Pat O'Neill	41	1514	36.9	57			
1966	Jim Fraser	55	2044	37.2	68		Bryan Wagner	37	1557	42.1	57			
1967	Terry Swanson	65	2632	40.5	62	1996	Tom Tupa	63	2739	43.5	62			
1968	Terry Swanson	62	2449	39.5	57	1997	Tom Tupa	78	3569	45.8	73			
1969	Tom Janik	70	2903	41.5	56	1998	Tom Tupa	74	3294	44.5	64			
1970	Tom Janik	86	3364	39.1	57	1999	Lee Johnson	90	3735	41.5	58			
1971	Tom Janik	87	3249	37.3	58	2000	Lee Johnson	89	3798	42.7	62			
1972	Pat Studstill	75	2859	38.1	57	2001	Ken Walter	49	1964	40.1	58			
1973	Bruce Barnes	55	2134	38.8	53	2002	Ken Walter	70	2723	38.9	55			
1974	Bruce Barnes	45	1604	35.6	50	2003	Ken Walter	76	2865	37.7	52			
1975	Mike Patrick	83	3223	38.8	62	2004	Josh Miller	56	2350	42.0	69			
1976	Mike Patrick	67	2688	40.1	52	2005	Josh Miller	76	3431	45.1	59			
1977	Mike Patrick	65	2354	36.2	64	2006	Josh Miller	43	1848	43.0	62			
1978	Jerrel Wilson	54	1921	35.6	57	2007	Chris Hanson	44	1821	41.4	64			
1979	Eddie Hare	83	3038	36.6	58	2008	Chris Hanson	49	2143	43.7	70			
1980	Mike Hubach	63	2392	38.0	69	2009	Chris Hanson	56	2221	39.7	56			
1981	Rich Camarillo	47	1959	41.7	75	2010	Zoltan Mesko	58	2505	43.2	65			
1982	Rich Camarillo	49	2140	43.7	76	2011	Zoltan Mesko	57	2648	46.5	65			
1983	Rich Camarillo	81	3615	44.6	70	2012	Zoltan Mesko	60	2585	43.1	62			
1984	Rich Camarillo	48	2020	42.1	61	2013	Ryan Allen	76	3491	45.9	65			
1985	Rich Camarillo	92	3953	43.0	75	2014	Ryan Allen	66	3060	46.4	67			
1986	Rich Camarillo	89	3746	42.1	64	2015	Ryan Allen	73	3358	46.0	67			
1987	Rich Camarillo	62	2489	40.1	73	2016	Ryan Allen	72	3217	44.7	57			
1988	Jeff Feagles	91	3482	38.3	74	2017	Ryan Allen	58	2515	43.4	60			
1989	Jeff Feagles	63	2392	38.0	64	2018	Ryan Allen	64	2885	45.1	66			
1990	Brian Hansen	90	3752	41.7	69	2019	Jake Bailey	81	3638	44.9	65			

YEAR-BY-YEAR LEADING KICKOFF RETURNERS

YR	PLAYER	NO	YDS	AVG.	LG	TD	YR	PLAYER	NO	YDS	AVG.	LG	TD
1960	Dick Christy	24	617	25.7	46	0	1990	Sammy Martin	25	515	20.6	38	0
1961	Larry Garron	16	438	27.4	89	1	1991	Jon Vaughn	34	717	21.1	99t	1
1962		24	686	28.6	95t	1	1992	Jon Vaughii	20	564	28.2	100t	1
	Larry Garron							Jon Vaughn					
1963	Larry Garron	28	693	24.8	58	0	1993	Ray Crittenden	23	478	20.8	44	0
1964	J.D. Garrett	32	749	23.4	42	0	1994	Ray Crittenden	24	460	19.2	36	0
1965	Jay Cunningham	17	374	22.0	45	0	1995	David Meggett	38	964	25.4	62	0
1966	Joe Bellino	18	410	22.8	43	0	1996	David Meggett	34	781	23.0	54	0
1967	Jay Cunningham	30	627	20.9	41	0	1997	David Meggett	33	816	24.7	61	0
1968	Willie Porter	36	812	22.6	61	0	1998	Derrick Cullors	45	1085	24.1	68	0
1969	Carl Garrett	28	792	28.3	63	0	1999	Kevin Faulk	39	943	24.2	95	0
1970	Odell Lawson	25	546	21.8	52	Õ	2000	Kevin Faulk	38	816	21.5	40	Õ
1971	Carl Garrett	24	538	22.4	37	Õ	2001	Kevin Faulk	33	662	20.1	42	Õ
1972	Carl Garrett	16	410	25.6	49	ŏ	2002	Deion Branch	36	863	24.0	63	ŏ
1973	Mack Herron	41	1092	26.6	92t	ĭ	2003	Bethel Johnson	30	847	28.2	92t	1
1974	Mack Herron	28	629	22.5	62	Ö	2004	Bethel Johnson	41	1016	24.8	93t	1
1975	Allen Carter	32	879	27.5	99t	1	2005	Bethel Johnson	31	694	22.4	54	ó
1976	Jess Phillips	14	397	28.4	71	Ó	2006	Laurence Maroney	28	783	28.0	77	ŏ
1977	Raymond Clayborr		869	31.0*	101t*	3*	2007	Ellis Hobbs	35	911	26.0	108t	1
1978			636	23.6	60	0	2007		45	1281	28.5	95t	1
1979	Raymond Clayborn	37	816	23.0	38	ő	2008	Ellis Hobbs	13	279	21.5	52	0
	Allan Clark					1*		Laurence Maroney					
1980	Horace Ivory	36	992	27.6*	98t		2010	Brandon Tate	41	1057	25.8	103t	2
1981	Tony Collins	39	773	19.8	30	0	2011	Danny Woodhead	20	437	21.9	37	0
1982	Ricky Smith	24	567	23.6	98t	1	2012	Devin McCourty	27	654	24.2	104t	- 1
1983	Rický Smith	42	916	21.8	53	0	2013	LeGarrette Blount	17	494	29.1	83	0
1984	Tony Collins	25	544	21.8	46	0	2014	Danny Amendola	20	482	24.1	81	0
1985	Stephen Starring	48	1012	21.1	53	0	2015	Kesháwn Martin	10	257	25.7	75	0
1986	Stephen Starring	36	802	22.3	52	0	2016	Cyrus Jones	8	180	22.5	43	0
1987	Stephen Starring	23	445	19.3	43	0	2017	Dion Lewis	23	570	24.8	103t*	1
1988	Sammy Martin	31	735	23.7	95t	1	2018	Cordarrelle Patterson		663	28.8	95t	1
1989	Sammy Martin	24	584	24.3	38	0	2018	Brandon Bolden	23	515	22.4	38	0



Stephen Starring is one of only six Patriots to record more than 1,000 yards on kickoff returns in a single season.



Carl Garrett averaged 15.5 yards per punt return in 1971, tied for the highest single-season average by any Patriot (Julian Edelman, 2012).

YEAR-BY-YEAR LEADING PUNT RETURNERS

TEAR BITEAR ELABINOTON RETORNERS													
1960 Di 1961 Re 1962 Re 1963 Be 1964 D. 1965 Re 1966 Vi 1966 Vi 1967 J. 1968 W 1970 C. 1970 C. 1971 C. 1973 M 1975 D. 1975 D. 1977 Si 1977 Si 1978 Si 1978 Si 1981 Si 1982 Ri 1983 Ri 1984 In 1988 In 1988 In	LAYER ick Christy on Burton on Burton on Burton ob Suci ave Cloutier on Burton ic Purvis oe Bellino illile Porter arl Garrett arl Garrett arl Garrett arl Garrett arl Garrett arl Garrett ike Herron arryl Stingley ike Haynes tanley Morgan ilke Haynes tanley Morgan oland James tanley Morgan	8 8 21 25 25 15 5 15 22 2 12 17 8 6 27 35 15 45 6 24 32 9 33 15 6 38 8 36 7 35 18 38 19	705 73 122 233 136 61 43 129 168 124 36 282 2517 113 6220 2200 233 311 139 398 347 3520 366 367 398 398 3164	#W6. 9.1 16.0 9.8 9.8 4.1 8.6 6.1 3.9 9.5 6.0 10.4 7.5 13.8 8.5 10.0 7.7 8.7 10.5 9.6 14.6*	26 29 22 22 40 12 18 18 18 24 45 62 27 56 27 56 46 48 89t 75t 46 48 80t 75t 19 55 55 89t 55 89t 53 46 48 80t 75t 30 40 40 40 40 40 40 40 40 40 40 40 40 40	70 0 0 0 0 0 0 0 0 0 0 0 0 0 0 0 0 0 0	YR 1989 1990 1991 1993 1994 1995 1996 1997 2000 2001 2002 2003 2004 2005 2006 2007 2008 2010 2011 2012 2013 2014 2015 2016 2018 2018	PLAYER Sammy Martin Irving Fryar Jerome Henderson Walter Stanley Troy Brown Troy Brown David Meggett David Meggett David Meggett Troy Brown Troy Brown Troy Brown Troy Brown Troy Brown Troy Brown Troy Brown Troy Brown Troy Brown Troy Brown Troy Brown Troy Brown Troy Brown Troy Brown Troy Brown Troy Brown Troy Brown Troy Brown Wevin Faulk Tim Dwight Kevin Faulk Wes Welker Wes Welker Wes Welker Wes Welker Wes Welker Julian Edelman Julian Edelman Julian Edelman Danny Amendola Julian Edelman Danny Amendola Julian Edelman Danny Amendola Julian Edelman Danny Amendola Julian Edelman Danny Amendola Julian Edelman Danny Amendola Julian Edelman Danny Amendola	19 28 254 45 24 45 29 29 29 20 32 27 21 8 27 21 8 27 29 29 20 20 20 20 20 20 20 20 20 20 20 20 20	705 164 133 201 227 224 202 383 5588 467 225 504 413 175 293 330 249 237 331 299 237 331 299 219 263 374 299 231 154 299 135 156 157 157 157 157 157 157 157 157 157 157	AVG. 8.6 4.8 7.4 8.1 9.0 8.4 8.5 11.3 10.4 13.2 10.7 12.9 14.2* 7.3 10.6 10.6 10.9 12.5 15.3 10.6 15.5 10.7 12.0 12.0 8.6 7.7 9.0	28 17 39 50 19 38 23 38 44 69 44 721 68t 68t 43 822 23 400 25 22	70 0 0 0 0 0 0 0 0 0 0 0 0 0 0 0 0 0 0

RECORDS

YEAR-BY-YEAR ALL PURPOSE YARDS LEADERS

			RUSH		EC	OFF	DIIN	T RET	KIC	K RET	RET	DEF	тот
YR	PLAYER	NO.	YDS	NO.	YDS	YDS	NO.	YDS	NO.	YDS	YDS	YDS	YDS
1960	Richard Christy	78	363	26	268	631	8	73	24	617	690	0	1321
1961	Larry Garron	69	389	24	341	730	0	0	16	438	438	0	1168
1962	Ron Burton	134	548	40	461	1009	21	122	13	238	360	0	1369
1963	Larry Garron	179	750	26	418	1168	1	23	28	693	716	0	1884
1964	Larry Garron	183	585	40	350	935	0	0	10	198	198	0	1133
1965	Gino Cappelletti	0	0	37	680	680	0	0	0	0	0	0	680
1966	Jim Nance	299	1458	8	103	1561	0	0	0	0	0	0	1561
1967	Jim Nance	269	1216	22	196	1412	0	0	0	0	0	0	1412
1968	Willie Porter	0	0	0	0	0	22	135	36	812	947	0	947
1969	Carl Garrett	137	691	29	267	958	12	159	28	792	951	0	1909
1970	Carl Garrett	88	272	26	216	488	17	168	24	511	679	0	1167
1971	Carl Garrett	181	784	22	265	1049	8	124	24	538	662	0	1711
1972	Carl Garrett	131	488	30	410	898	6	36	16	410	446	0	1344
1973	Mack Herron	61	200	18	265	465	27	282	41	1092	1374	0	1839
1974	Mack Herron	231	824	38	474	1298	35	517	28	629	1146	0	2444
1975	Andy Johnson	117	488	26	294	782	6	60	10	188	248	0	1030
1976	Sam Cunningham	172	824	27	299	1123	0	0	0	0	0	0	1123
1977	Sam Cunningham	270	1015	42	370	1385	0	0	0	0	0	0	1385
1978	Stanley Morgan	2	11	34	820	831	32	335	1	17	352	0	1183
1979	Stanley Morgan	7	39	44	1002	1041	29	289	1	12	12	0	1342
1980	Horace Ivory	42	111	12	95	206	0	0	36	992	992	0	1198
1981	Tony Collins	204	873	26	232	1105	3	15	39	773	788	0	1893
1982*	Tony Collins	164	632	19	187	819	0	0	0	0	0	0	819
1983	Ricky Smith	0	0	0	0	0	38	398	42	916	1314	0	1314
1984	Tony Collins	138	550	16	100	650	0	0	25	544	544	0	1194
1985	Craig James	263	1227	27	360	1587	0	0	0	0	0	0	1587
1986	Stanley Morgan	0	0	84	1491	1491	0	0	0	0	0	0	1491
1987	Tony Collins	147	474	44	347	821	0	0	0	0	0	0	821
1988	John Stephens	297	1168	14	98	1266	0	0	0	0	0	0	1266
1989	John Stephens	244	833	21	207	1040	0	0	0	0	0	0	1040
1990	John Stephens	212	808	28	196	1004	0	0	0	0	0	0	1004
1991	Leonard Russell	266	959	18	81	1040	0	0	0	0	0	0	1040
1992	Walter Stanley	3	63	0	0	63	28	227	29	529	756	0	819
1993	Leonard Russell	300	1088	26	245	1333	0	0	0	0	0	0	1333
1994	Ben Coates	0	0	96	1174	1174	0	0	0	0	0	0	1174
1995	Dave Meggett	60	250	52	334	584	45	383	38	964	1347	0	1931
1996	Dave Meggett	40	122	33	292	414	52	588	34	781	1369	0	1783
1997	Dave Meggett	20	60	19	203	263	45	467	33	816	1283	0	1546
1998	Robert Edwards	291	1115	35	331	1446	0	0	0	0	1022	0	1446
1999	Kevin Faulk	67 164	227	12	98	325	10	90	39	943	1033	0	1358
2000	Kevin Faulk	11	570 91	51	465 1199	1035 1290	6 29	58 413	38 1	816 13	874 426	0	1909 1716
2001 2002	Troy Brown Kevin Faulk	52	271	101 37	379	650	29 8	65	26	725	790	0	1440
2002	Kevin Faulk	178	638	48	440	1078	5	66	10	207	273	0	1351
2003	Corey Dillon	345	1635	15	103	1738	0	0	0	0	0	0	1738
2004	Deion Branch	0	0	78	998	998	0	0	0	0	0	0	998
2005	Laurence Maroney		745	22	194	939	0	0	28	783	783	0	1722
2007	Wes Welker	4	34	112	1175	1209	25	249	7	176	425	0	1634
2007	Wes Welker	3	26	111	1165	1191	24	237	1	26	263	0	1454
2009	Wes Welker	5	36	123	1348	1384	27	338	2	45	383	0	1767
2010	Brandon Tate	5	62	24	432	494	1	4	41	1057	1061	0	1555
2010	Wes Welker	4	30	122	1569	1599	8	82	0	0	82	0	1681
2012	Wes Welker	2	20	118	1354	1374	25	243	3	33	276	0	1650
2012	Julian Edelman	2	11	105	1056	1067	35	374	0	0	374	0	1441
2013	Julian Edelman	10	94	92	972	1067	25	299	0	0	299	0	1365
2015	Rob Gronkowski	0	0	72	1176	1176	0	0	1	5	5	0	1181
2015	Julian Edelman	12	57	98	1106	1163	15	135	3	44	179	0	1342
2017	Dion Lewis	180	896	32	214	1110	0	0	23	570	570	0	1680
2018	James White	94	225	87	751	1176	0	0	0	0	0	0	1176
2018	Julian Edelman	8	27	100	1117	1144	0	0	1	19	19	0	1163
*strike		-	_,	.50	,		Ü	•		13	15	Ü	.100
	,												

ALL-TIME TOP 10 SEASON LEADERS

			SCO	RING				
RANK	PLAYER	YEAR	TD	PAT	FG	2 PT	PTS	
1.	Stephen Gostkowski	2013	0	44	38	0	158	
2.	Stephen Gostkowski	2017	0	45	37	0	156	
4.	Stephen Gostkowski Gino Cappelletti	2014 1964	0 7	51 36	35 25	0 1	156 155	
5.	Stephen Gostkowski	2012	Ó	66	29	Ö	153	
6.	Stephen Gostkowski	2015	0	52	33	0	151	
7.	Stephen Gostkowski	2008	0	40	36	0	148	
8.	Gino Cappelletti	1961	8	48	17	0	147	
9. 10.	Stephen Gostkowski Adam Vinatieri	2011 2004	0	59 48	28 31	0	143 141	
10.	Additi villation		SON RUSH			O	171	
RANK	PLAYER	YEAR	ATT	YDS	AVG.	LG	TD	
1.	Corey Dillon	2004	345	1635	4.7	44	12	
2.	Curtis Martin	1995	368	1487	4.0	49	14	
3.	Jim Nance	1966 2012	299	1458	4.9	65	11	
4. 5.	Stevan Ridley Craig James	1985	290 263	1263 1227	4.4 4.7	41 65t	12 5	
6.	Jim Nance	1967	269	1216	4.5	53	7	
7.	John Stephens	1988	297	1168	3.9	52	4	
8.	LeGarrette Blount	2016	299	1161	3.9	44	18	
9. 10.	Curtis Martin Antowain Smith	1997 2001	274 287	1160 1157	4.2 4.0	70t 44	4 12	
10.	Antowalii Siliitii		SON PASSI			44	12	
RANK	PLAYER	YEAR	ATT	CMP	PCT.	YDS	TD	INT
1.	Tom Brady	2011	611	401	65.6	5235	39	12
2.	Tom Brady	2012	637	401	63.0	4827	34	8
3. 4.	Tom Brady	2007 2015	578 624	398 402	68.9 64.4	4806 4770	50 36	8 7
4. 5.	Tom Brady Tom Brady	2015	581	385	66.3	4577	32	8
6.	Drew Bledsoe	1994	691	400	57.9	4555	25	27
7.	Tom Brady	2009	565	371	65.7	4398	28	13
8.	Tom Brady	2018	570	375	65.8	4355 4343	29	11
9. 10.	Tom Brady Tom Brady	2013 2005	628 530	380 334	60.5 63.0	4343 4110	25 26	11 14
10.	Tom Brady		ON RECEIV			4110	20	17
RANK	PLAYER	YEAR	NO.	YDS	AVG.	LG	TD	
1.	Wes Welker	2011	122	1569	12.9	99t	9	
2.	Randy Moss	2007	98	1493	15.2	65t	23	
3. 4.	Stanley Morgan Wes Welker	1986 2012	84 118	1491 1354	17.8 11.5	44t 59	10 6	
5.	Wes Welker	2009	123	1348	11.0	58	4	
6.	Rob Gronkowski	2011	90	1327	14.7	52t	17	
7.	Randy Moss	2009	83	1264	15.2	71t	13	
8. 9.	Troy Brown Rob Gronkowski	2001 2015	101 72	1199 1176	11.9 16.3	60t 76t	5 11	
10.	Wes Welker	2007	112	1175	10.5	42	8	
		SEASC	N INTERCI					
	PLAYER	YEAR	NO.	YDS	AVG.	LG	TD	
1	Ron Hall	1964	11	148	13.5	50	0	
2. 3.	Asante Samuel Ty Law	2006 1998	10 9	120 133	12.0 14.8	33 59t	0 1	
4.	Mike Haynes	1976	8	90	11.3	28	Ö	
4.	Ronnie Lippett	1986	8	76	9.5	43	0	
6.	Kyle Arrington	2011	7	92	13.1	28	0	
	Devin McCourty Maurice Hurst	2010 1994	7 7	110 68	15.7 9.7	50 24	0 0	
	Fred Marion	1985	7	189	27.0	83	0	
	Rick Sanford	1983	7	24	3.4	16	0	
	Ron Bolton	1974	7	18	2.6	10	0	
	Leroy Mitchell Bob Suci	1968	7 7	41 277	5.9 39.6	20 98t	0 2	
	BOD Suci	1963 SACKS	,		LL-PURPOS			
RANK	PLAYER YEAR	NO.	SACK YDS	RANK	PLAYER	YEAR	YDS	
1.	Andre Tippett 1984	18.5	N/A	1.	Mack Herron	1974	2444	
2.	Andre Tippett 1985	16.5	N/A	2.	Dave Meggett	1995	1931	
3.	Chandler Jones 2015 Andre Tippett 1987	12.5 12.5	89.5 N/A	3.	Kevin Faulk Carl Garrett	2000 1969	1909 1909	
	Mike Vrabel 2007	12.5	70.5	5.	Tony Collins	1981	1893	
6.	Chandler Jones 2013	11.5	73.5	6.	Larry Garron	1963	1884	
	Tony McGee 1978	11.5	N/A	7.	Mack Herron	1973	1839	
۵	Tony McGee 1977 Willie McGinest 1995	12.0	N/A	8.	Dave Megett	1996	1783 1767	
9.	Willie McGinest 1995 Garin Veris 1986	11.0 11.0	96.0 N/A	9. 10.	Wes Welker Curtis Martin	2009 1995	1767 1748	
	1500	71.0			20.00.00	.555	., 10	

CAREER 100/300 YARD GAMES

CAREER 100-YARD RUSHING PERFORMANCES CAREER 100-YARD RECEIVING PERFORMANCES

CAREER 100	-YARD RUSHING	PERFORMA
Number	Player	W-L-T
17	Jim Nance	11-4-2
14	Curtis Martin	9-5-0
11	Corey Dillon	10-1-0
11	Sam Cunningham	8-3-0
8	Don Calhoun	7-1-0
8	Tony Collins	7-1-0
7	John Stephens	5-2-0
7	Craig James	4-3-0
7	Stevan Ridley	7-0-0
6	Antowain Smith	6-0-0
6	LeGarrette Blount	6-0-0
5	Laurence Maroney	5-0-0
5	Leonard Russell	3-2-0
4	BenJarvus Green-Ellis	s 4-0-0
4	Sony Michel	4-0-0
4	Sammy Morris	4-0-0
4	Andy Johnson	3-1-0
4	Robert Edwards	2-2-0
3	Larry Garron	3-0-0
3	Horace Ivory	3-0-0
2 2 2	Terry Allen	1-1-0
2	Ron Burton	1-1-0
	Carl Garrett	1-1-0
2	Dion Lewis	2-0-0
1	Josh Ashton	1-0-0
1	Brandon Bolden	1-0-0
1	Dick Christy	1-0-0
1	Vagas Ferguson	1-0-0
1	J.D. Garrett	1-0-0
1	Jonas Gray	1-0-0
1	Steve Grogan	1-0-0
1	Michael LeBlanc	1-0-0
1	Mosi Tatupu	1-0-0
1	Fred Taylor	1-0-0
1	Mark Van Eeghen	1-0-0
1	Jon Vaughn	1-0-0
1	Shane Vereen	1-0-0
1	Mack Herron	0-1-0
1	Scott Lockwood	0-1-0
1	Robert Weathers	0-1-0
162	Total 1	27-31-2*

^{*}The Patriots have twice had multiple 100-yard rushers in the same game.

CAREER 300-YARD PASSING GAMES

OFFICE IN COO IFFICE I FACOUNTO OFFICE		
Number	Player	W-L-T
92	Tom Brady	76-16-0
26	Drew Bledsoe	17-9-0
12	Steve Grogan	3-9-0
7	Babe Parilli	3-2-2
7	Tony Eason	2-5-0
3	Matt Cassel	2-1-0
3	Hugh Millen	2-1-0
1	Jim Plunkett	1-0-0
1	Matt Cavanaugh	0-1-0
1	Tom Ramsey	0-1-0
1	Butch Songin	0-1-0
1	Tom Yewcic	0-1-0
155	Total	106-47-2

Number	Player	W-L-T
38	Stanley Morgan	19-19-0
28	Rob Gronkowski	24-4-0
28	Wes Welker	22-6-0
18 14	Randy Moss Julian Edelman	17-1-0 10-4-0
13	Terry Glenn	11-2-0
13	Troy Brown	9-4-0
12	Irving Fryar	5-7-0
9	Ben Coates	5-4-0
9	Jim Colclough	5-3-1
8	Deion Branch	7-1-0
8	Harold Jackson	5-3-0
7	Gino Cappelletti	2-3-2
6	Danny Amendola	4-2-0
6	David Givens	5-1-0
6	Ron Sellers	2-4-0
5 5	Art Graham	2-2-1 4-1-0
5	Vincent Brisby David Patten	4-1-0 4-1-0
5	Hart Lee Dykes	1-4-0
4	Aaron Hernandez	3-1-0
4	Shawn Jefferson	2-2-0
4	Michael Timpson	2-2-0
4	Randy Vataha	2-2-0
4	Jim Whalen	1-3-0
4	Don Hasselbeck	0-4-0
3	Martellus Bennett	1-2-0
3	Brandon LaFell	2-1-0
3	Stephen Starring	3-0-0
3 2	Russ Francis	2-1-0 2-0-0
2	Reche Caldwell	1-1-0
2	Tony Collins Brandin Cooks	2-0-0
2	Kevin Faulk	2-0-0
2 2	Larry Garron	2-0-0
2	Josh Gordon	2-0-0
2	Daniel Graham	2-0-0
2	Chris Hogan	2-0-0
2	Cedric Jones	1-1-0
2	Brandon Lloyd	0-2-0
2	Tony Romeo	1-0-1
2 2	Reggie Rucker	1-1-0
2	Eric Sievers	1-1-0 1-1-0
2	Tony Simmons Darryl Stingley	2-0-0
1	Dick Christy	1-0-0
1	Aaron Dobson	1-0-0
1	Jabar Gaffney	1-0-0
1	Billy Lott	1-0-0
1	Greg McMurtry	1-0-0
1	Derrick Ramsey	1-0-0
1	Donté Stallworth	1-0-0
1	Brandon Tate	1-0-0
1	Kenbrell Thompkins	
1	Shane Vereen	1-0-0
1	Ben Watson Danny Woodhead	1-0-0 1-0-0
1	Bob Adams	0-1-0
1	Don Calhoun	0-1-0
1	Andy Johnson	0-1-0
1	Joe Johnson	0-1-0
1	Aaron Marsh	0-1-0
1	Will Moore	0-1-0
1	James White	0-1-0
328	Total	188-99-4

^{*}The Patriots have had multiple 100-yard receivers in the same game 37 times and are 27-9-1 in those games.

CONSECUTIVE RECORDS

INDIVIDUAL RECORDS

7

5

CONSECUTIVE SEASONS PLAYED

- 20 Tom Brady (2000-19)@
- Steve Grogan (1975-90)Troy Brown (1993-2007)
- 15 Iroy Brown (1993-2007)
- 14 Bruce Armstrong (1987-2000) Steve Nelson (1974-86)

CONSECUTIVE GAMES PLAYED

- 147 Raymond Clayborn (9/03/78-11/22/87)
- 112 Tom Brady (9/14/09-1/3/16)
- 111 Tom Brady (9/30/01-9/7/08)
- 110 Ray Hamilton (9/16/73-10/26/80)

CONSECUTIVE GAMES STARTED

- 147 Raymond Clayborn (9/03/78-11/22/87)
- 112 Tom Brady (9/14/09-1/3/16)
- 111 Tom Brady (9/30/01-9/7/08)
- 110 Ray Hamilton (9/16/73-10/26/80)

CONSECUTIVE GAMES SCORING TD

- 7 Curtis Martin (10/13/96-11/24/96)
- Rob Gronkowski (11/06/11-12/11/11)
 Stevan Ridley (10/28/12-12/10/12)
 Laurence Maroney (10/18/09-11/30/09)
 Robert Edwards (9/07/98-10/19/98)
- 5 Eleven Times. Most Recent: LeGarrette Blount (12/4/16-1/01/17)

CONSECUTIVE GAMES RUSHING TD

- 7 Curtis Martin (10/13/96-11/24/96)
- Stevan Ridley (10/28/12-12/10/12) Laurence Maroney (10/18/09-11/30/09) Robert Edwards (09/07/98-10/19/98)
- LeGarrette Blount (12/04/16-01/01/17)
 LeGarrette Blount (10/09-16-11/13/16)
 Stevan Ridley (10/13/13-11/18/13)
 BenJarvus Green-Ellis (9/26/10-10/31/10)
 Curtis Martin (10/23/95-11/19/95)
 Horace Ivory (10/22/78-11/19/78)

CONSECUTIVE GAMES RECEIVING TD

- 6 Rob Gronkowski (11/06/11-12/11/11)
- 5 Rob Gronkowski (12/14/14-9/20/15) Rob Gronkowski (10/21/12-12/30/12) Rob Gronkowski (12/26/10-9/25/11) Randy Moss (10/14/07-11/18/07) Daniel Graham (12/27/03-10/10/04) Michael Timpson (12/26/93-9/18/94) Jimmy Colcloudh (11/11/62-12/09/62)
- 4 Chris Hogan (9/17/17-10/5/17) Rob Gronkowski (1/13/13-12/1/13) Stanley Morgan (9/21/86-10/12/86) Stanley Morgan (9/07/80-9/29/80) Art Graham (12/17/66-9/17/67)

CONSECUTIVE GAMES PASSING TD

- 52 Tom Brady (9/12/10-9/29/13)
- 24 Tom Brady (10/27/13-12/21/14)
- 16 Tom Brady (12/17/06-12/9/07)
- 15 Tom Brady (9/10/15-12/27/15)
- 14 Babe Parilli (12/3/61-9/8/63)

CONSECUTIVE STARTS NO INTERCEPTIONS

- 11 Tom Brady (10/24/10-1/2/11)
 - Tom Brady (12/18/16-10/1/17)
- 6 Tony Eason (9/07/86-10/26/86)
 - Tom Brady (10/21/12-11/22/12) Tom Brady (12/10/06-9/9/07) Drew Bledsoe (10/23/95-11/19/95)

CONSECUTIVE ATTEMPTS NO INTERCEPTIONS

- 358 Tom Brady (10/17/10-9/12/11)*
- 264 Tom Brady (12/12/16-10/05/17)
- 201 Tom Brady (10/14/12-12/02/12)
- 196 Tom Brady (12/21/14-10/18/15)
- 190 Tom Brady (9/16/12-10/14/12) 183 Tom Brady (9/20/09-10/25/09)
- 179 Drew Bledsoe (10/23/95-11/26/95)

CONSECUTIVE ATT. NO INT TO START CAREER

162 Tom Brady (11/23/00-10/28/01)

CONSECUTIVE GAMES RECEPTIONS MADE

- 93 Wes Welker (9/9/07-12/30/12)
- 80 Rob Gronkowski (9/12/10-1/3/16)
- 63 Ben Coates (12/27/92-12/8/96)

CONSECUTIVE RECEPTIONS MADE FOR TD

- 8 Mike Vrabel (9/28/02 to 10/28/07)
- 3 Derrick Ramsey (11/18/84) Harold Jackson (9/09/79)

CONSECUTIVE GAMES WITH AN INT

- 4 Mike Haynes (11/07/76 to 11/28/76)
- 4 Devin McCourty (9/8/19 to 9/29/19)
- 3 Aqib Talib (9/12/13-9/29/13)

Devin McCourty (11/21/10-12/6/10)

Ty Law (11/26/95 to 12/10/95)

Myron Guyton (11/12/96 to 11/26/96)

Asante Samuel (9/23/07 to 10/7/07)

CONSECUTIVE FIELD GOALS MADE

- 31 Stephen Gostkowski (12/07/14-11/23/15)
- Adam Vinatieri (11/24/96-11/09/97)
 Adam Vinatieri (10/17/04-12/26/04)
- 21 Stephen Gostkowski (9/22/13-11/24/13)

CONSECUTIVE GAMES FG MADE

- 26 Stephen Gostkowski (9/12/11-11/18/12)
- 17 Matt Bahr (12/18/94-12/16/95)
 - Tony Franklin (11/24/85-11/23/86)

CONSECUTIVE PATS MADE

- 478 Stephen Gostkowski (12/31/06-10/16/16)*
- 117 Adam Vinatieri (10/27/96-10/31/99)
- 105 Gino Cappelletti (11/17/63-12/17/66)

*NFL Record @Current

CONSECUTIVE RECORDS (CONT.)

TEAM RECORDS

CONSECUTIVE VICTORIES (INCL. PLAYOFFS)

21	Oct. 5, 2003 to Oct. 24, 2004*
18	Sept. 9, 2007 to Jan. 20, 2008
13	Dec. 23, 2018 to Oct. 27, 2019
13	Jan. 10, 2015 to Nov. 23, 2015
12	Nov. 25, 2001 to Sept. 22, 2002

CONSECUTIVE PLAYOFF VICTORIES

10	Jan. 19, 2002 to Jan. 7, 2006*
5	Jan. 14, 2017 to Jan. 21, 2018
4	Jan. 10. 2015 to Jan. 16. 2016

CONSECUTIVE SHUTOUT VICTORIES

vs. Miami, Dec. 12, 1982 and at Seattle Dec. 19, 1982

CONSECUTIVE HOME VICTORIES

20	Dec. 21, 2008 to Oct. 16, 2011
18	Oct. 22, 2017 to Nov. 24, 2019
18	Dec. 29, 2002 to Sept. 8, 2005
16	Dec. 23, 2012 to Dec. 14, 2014
12	Nov. 26, 2006 to Sept. 7, 2008

CONSECUTIVE ROAD VICTORIES

14	Sept. 11, 2016 to Dec. 3, 2017
12	Dec. 24, 2006 to Oct. 5, 2008
7	Oct. 19, 2003 to Oct. 3, 2004
	Dec. 11, 2005 to Nov. 19, 2006
6	Dec. 7, 2014 to Nov. 15, 2015
	Oct. 19, 1986 to Dec. 22, 1986
	Sept. 10, 1978 to Nov. 26, 1978

CONSECUTIVE LOSSES

14	Sept. 23, 1990 to Dec. 30, 1990
10	Dec. 22, 1991 to Nov. 8, 1992
9	Oct. 25, 1981 to Dec. 20, 1981
	Oct. 8, 1972 to Dec. 3, 1972
	Sept. 27, 1970 to Nov. 22, 1970

CONSECUTIVE HOME LOSSES

10	Dec. 24, 1989 to Sept. 9, 1991	
6	Nov. 3, 1974 to Sept. 28, 1975	
	Oct. 15, 1972 to Sept. 23, 1973	
	Sept. 27, 1970 to Dec. 20, 1970	

CONSECUTIVE ROAD LOSSES

8 Sept. 13, 1981 to Dec. 20, 1981 Dec. 6, 1970 to Dec. 12, 1971 Oct. 6, 1968 to Oct. 26, 1969

CONSECUTIVE GAMES SCORING

150	Dec. 17, 2006 to Sep. 22, 2016
149	Dec. 5, 1993 to Dec. 29, 2002
125	Sept. 28, 1975 to Nov. 13, 1983

CONSEC. QUARTERS PATRIOTS SCORELESS

10 Nov. 22, 1992 (vs. N.Y. Jets, 2nd half) to Dec. 6, 1992 (vs. Indianapolis)

CONSEC. SHUTOUT QUARTERS RECORDED

8	Dec. 12, 1982 (vs. Miami) to Dec. 19, 1982 (at Seattle)
7	Sept. 8, 2019 (vs. PIT, 4th quarter)
	to Sept. 22, 2019 (vs. N.Y. Jets, 2nd half)
7	Oct. 10, 2019 (vs. NYG, 2nd half)
	to Oct 27 2019 (vs. CLF 1st quarter)

CONSEC. QUARTERS NOT ALLOWING A TD

10	Dec. 5, 1982 (at Chicago, 2nd half) through
	Dec. 19, 1982 (at Seattle)
	(Shutout victories vs. Miami 12/12/82
	and at Seattle 12/19/82)
10	Sept. 8, 2019 (vs. PIT) through
	Sept. 22, 2019 (vs. N.Y. Jets, first half)

CONSEC. SERIES GAME PATRIOTS VICTORIES

15	Buffalo Bills, Dec. 27, 2003 to Dec. 26, 2010
11	Buffalo Bills, Jan. 2, 1983 to Dec. 20, 1987
10	San Diego Chargers, Dec. 2, 1973 to Oct. 14, 2001

CONSEC. SERIES GAME PATRIOTS LOSSES

10	Denver Broncos, Nov. 4, 1984 to Sept. 7, 1998
9	N.Y. Jets, Dec. 17, 1966 to Nov. 22, 1970
	Miami Dolphins, Sept. 17, 1989 to Nov. 21, 1993

*NFL Record @Current

The following records relate to service with the Patriots and reflect only regular season activity; postseason playoff competition is excluded. Number of games per season: 1960-1977 (14); 1978-81 (16); 1982 (9); 1983-86 (16); 1987 (15), and 1988-18 (16).

SERVICE

MOST SERVICE

Seasons –	20	Tom Brady, 2000-2019@
	16	Steve Grogan, 1975-90
	15	Troy Brown, 1993-07
		Julius Adams, 1971-77, 79-85, 87
	14	Bruce Armstrong, 1987-2000
		Steve Nelson, 1974-87
	13	Kevin Faulk, 1999-2011
		Stephen Gostkowski, 2006-18@
		Tedy Bruschi, 1996-2008
		Raymond Clayborn, 1977-89
		John Hannah, 1973-85
		Stanley Morgan, 1977-89
		Mosi Tatupu, 1978-90

Games -

	Player, Pos.	Games	Years
1.	Tom Brady, QB	284 @	2000-19
2.	Bruce Armstrong, OT	212	1987-00
3.	Julius Adams, DE	206*	1971-77, 79-85, 87
4.	Stephen Gostkowski, K	204@	2006-19
5.	Mosi Tatupu, RB	194	1978-90
6.	Troy Brown, WR	192	1993-07
7.	Raymond Clayborn, CB	191	1977-89
8.	Tedy Bruschi, LB	189	1996-08
9.	John Hannah, OG	183	1973-85
10.	Stanley Morgan, WR	180	1977-89
11.	Steve Nelson, LB	174	1974-87
12.	Matthew Slater, WR	173@	2008-19
13.	Willie McGinest, LB	171	1994-05
14.	Kevin Faulk, RB	161	1999-11
15.	Tom Neville, OT	160	1965-77
	Adam Vinatieri, K	160c	1996-05
17.	Vince Wilfork, DL	158	2004-14
18.	Matt Light, T	155	2001-11
	Devin McCourty, DB	155@	2010-19
20.	Pete Brock, C	154	1976-87
21.	Gino Cappelletti, K/WR	153c	1960-70

Games (Cont.) -

	Player, Pos.	Games	Years
22.	Bill Lenkaitis, C	151	1971-81
	Andre Tippett, LB	151	1982-93^
24.	Steve Grogan, QB	149	1975-90
25.	Jim Lee Hunt, DT	146	1960-70
26.	Roland James, SS	145	1980-90
27.	Fred Marion, FS	144	1982-91
28.	Houston Antwine, DT	142	1961-71
	Ben Coates, TE	142	1991-99
30.	Patrick Chung, S	141@	2009-12, 14-19
	Ty Law, CB	141	1995-04
	Lonie Paxton, LS	141	2000-08
33.	Len St. Jean, OG	140c	1964-73
34.	Don Webb, DB	134	1961-71
35.	Ray Hamilton, NT	132	1973-81
36.	Logan Mankins, G	130	2005-13
	Jon Morris, C	130	1964-74
38.	Irving Fryar, WR	129	1984-92
39.	Larry Izzo, LB	127	2001-08
	Chris Slade, LB	127	1993-00
41.	Jim Colclough, WR	126	1960-68
	Johnny Rembert, LB	126	1983-92
43.	Ted Johnson, LB	125	1995-04
	Mike Vrabel, LB	125	2001-08
45.	Drew Bledsoe, QB	124	1993-01
	Steve King, LB	124	1973-81
	Charlie Long, OT	124	1961-69
48.	Vincent Brown, LB	123	1988-95
	Rob Ninkovich	123	2009-16
50.	Ronnie Lippett, CB	122	1983-91
	Lawrence McGrew, LB	122	1980-89

c - consecutive games played @ - active

SCORING

MOST POINTS

		-
Career -	1,775	Stephen Gostkowski, 2006-2019
	1,158	Adam Vinatieri, 1996-05
	1,130	Gino Cappelletti, 1960-70
	692	John Smith, 1974-82
	482	Rob Gronkowski, 2010-18
	442	Tony Franklin, 1984-87
	408	Stanley Morgan, 1977-89

Season –	158	Stephen Gostkowski, 2013 (44-xp, 38-fg)
	156	Stephen Gostkowski, 2017 (45-xp, 37-fg)
	156	Stephen Gostkowski, 2014 (51-xp, 35-fg)

155 Gino Cappelletti, 1964 (7-td, 36-xp, 1-2pt, 25-fg) Stephen Gostkowski, 2012 (66-xp, 29-fg) 151 Stephen Gostkowski, 2015 (52-xp, 33-fg)

Game -

28	Gino Cappelletti vs. HOU, Dec. 18, 1965
	(2-td, 4-xp, 4-fg)

24 Jonas Gray at IND, Nov. 16, 2014 (4-td) 24 Randy Moss at BUF, Nov. 18, 2007 (4-td)

24 Gino Cappelletti vs. BUF, Nov. 15, 1964 (3-td, 4-xp, 1-2pt)

Most Seasons Leading the League -

- Stephen Gostkowski, 2008, 2012-15
- 5 Gino Cappelletti, 1961, 63-66
- John Smith, 1979, 1980

TOUCHDOWNS

MOST TOUCHDOWNS

Career –	80 68 50	Rob Gronkowski, 2010-18 (1-r, 79-p) Stanley Morgan, 1977-89 (67-p, 1-rt) Ben Coates, 1991-99 (50-p) Randy Moss, 2007-10 (50-p)
	49	Sam Cunningham, 1973-79, 1981-82 (43-r, 6-p)
	46	Jim Nance, 1965-71 (45-r, 1-p)
	44	Tony Collins, 1981-87 (32-r, 12-p)

Season — 23 Randy Moss, 2007 (23	n – 23 Randy Moss, 2007	(23-p)
---	-------------------------	--------

18 LeGarrette Blount, 2016 (18-r) Rob Gronkowski, 2011 (17-p, 1-r)

17 Curtis Martin, 1996 (14-r, 3-p) Curtis Martin, 1995 (14-r, 1-p) 15

BenJarvus Green-Ellis, 2010 (13-r) Randy Moss, 2009 (13-p) Corey Dillon, 2006 (13-r) Corey Dillon, 2005 (12-r, 1-p) Corev Dillon, 2004 (12-r, 1-p) Steve Grogan, 1976 (12-r, 1-rt) Stanley Morgan, 1979 (12-p, 1-rt) Antowain Smith, 2001 (12-r, 1-p)

Game -

- Jonas Grav at IND, Nov. 16, 2014 (4-r) 4 Randy Moss at BUF, Nov. 18, 2007 (4-p)
- 3 Accomplished 32 times. Most Recent: Sony Michel vs. NYJ, Oct. 21, 2019 (3-r)

V ATTEMPTS

MOSI F	AI NI	CK AI IEMP 13
Career –	664	Stephen Gostkowski, 2006-19
	374	Adam Vinatieri, 1996-05
	353	Gino Cappelletti, 1960-70
	323	John Smith, 1974-83
	166	Tony Franklin, 1984-87
Season –	74	Stephen Gostkowski, 2007
	66	Stephen Gostkowski, 2012
	59	Stephen Gostkowski, 2011
	52	Stephen Gostkowski, 2015
	51	Stephen Gostkowski, 2014
		John Smith, 1980
Camo		

Game

Stephen Gostkowski vs. IND, Nov. 18, 2012 Stephen Gostkowski vs TEN, Oct. 18, 2009 Stephen Gostkowski at BUF, Nov. 18, 2007 John Smith vs. NYJ, Sept. 9, 1979 David Posey vs. NYJ, Oct. 29, 1978

Stephen Gostkowski vs. NYJ, Nov. 3, 2013 Stephen Gostkowski vs. NYJ, Nov. 22, 2012 Stephen Gostkowski at BUF, Sept. 30, 2012 Stephen Gostkowski at OAK, Dec. 14, 2008 Stephen Gostkowski vs. WAS., Oct. 28, 2007 Stephen Gostkowski at MIA, Oct. 21, 2007 John Smith vs. OAK, Oct. 3, 1976 Gino Cappelletti vs. BUF, Oct. 22, 1961

MOST PAT KICKS MADE

Career —	653 367 342 308 163	Stephen Gostkowski, 2006-19 Adam Vinatieri, 1996-05 Gino Cappelletti, 1960-70 John Smith, 1974-83 Tony Franklin, 1984-87
Season –	74 66 59 52 51	Stephen Gostkowski, 2007 Stephen Gostkowski, 2012 Stephen Gostkowski, 2011 Stephen Gostkowski, 2015 Stephen Gostkowski, 2014 John Smith, 1980

Game -

Stephen Gostkowski vs. IND, Nov. 18, 2012 Stephen Gostkowski vs. TEN, Oct. 18, 2009 Stephen Gostkowski at BUF, Nov. 18, 2007 John Smith vs. NYJ, Sept. 9, 1979

MISC. SCORING

SAFETY

Game – Accomplished 30 times, most recent: penalty enforced at N.Y. Jets 10/21/19

Season -Don Blackmon, at Tampa Bay, 10/27/85 and vs. Green Bay, 9/8/85

(NOTE: See fumble section for scoring on fumbles)

MOST TWO-POINT CONVERSIONS

Career -	4	Gino Cappelletti, 1960-70
	4	Julian Edelman, 2009-18

Game -Accomplished many times, most recent: Julian Edelman vs. Buffalo, Dec. 21, 2019

MISC. SCORING (CONT.)

MISSED FG RETURNED FOR TD

91 yds Ron Burton vs. Denver, Nov. 11, 1962

BLOCKED FG RETURNED FOR TD

71 yds

65 yds	Mike Haynes at N.Y. Jets, Oct. 5, 1980
62 yds	Kyle Arrington vs. Miami, Dec. 14, 2014
58 yds	Chandler Jones at Minnesota, Sept. 14, 2014
45 yds	Larry Carwell vs. Cincinnati, Sept. 17, 1972

Raymond Clayborn at Houston, Oct. 18, 1987

35 yds Kyle Arrington at Miami, Oct. 4, 2010

BLOCKED PUNT RETURNED FOR TD

31 yds	Rod McSwain at L.A. Rams, Nov. 16, 1986
29 yds	Kyle Van Noy at Chicago , Oct. 21, 2018
20 yds	Don Webb vs. San Diego, Dec. 17, 1961
17 yds	Mosi Tatupu at New Orleans, Nov. 30, 1986
11 yds	Matthew Slater at Buffalo, Sept. 29, 2019
8 yds	Rick Sanford vs. Baltimore, Nov. 18, 1979
6 yds	Chase Winovich vs. N.Y. Giants, Oct. 10, 2019
4 yds	Tedy Bruschi vs. Baltimore, Oct. 6, 1996
3 vds	Willie Scott vs. Indianapolis, Nov. 22, 1987

FIELD GOALS

MOST FIELD GOAL ATTEMPTS

Career -	428	Stephen Gostkowski, 2006-19
----------	-----	-----------------------------

333 Gino Cappelletti, 1960-70
 321 Adam Vinatieri, 1996-05

191 John Smith, 1974-83

125 Tony Franklin, 1984-87

Season – 41 Stephen Gostkowski, 2013 Tony Franklin, 1986

40 Stephn Gostkowski, 2017 Stephen Gostkowski, 2008

39 Adam Vinatieri, 1998 Gino Cappelletti, 1964

Game –

Jason Staurovsky, vs. IND, Dec. 3, 1989 Gino Cappelletti vs. CIN, Nov. 16, 1969 Gino Cappelletti vs. BUF, Sept. 24, 1967 Gino Cappelletti vs. SD, Sept. 20, 1964

6 Stephen Gostkowski vs. LAC, Oct. 29, 2017 Adam Vinatieri vs. JAX, Sept. 22, 1996 Gino Cappelletti vs. NYJ, Sept. 27, 1964 Gino Cappelletti at DEN, Oct. 4, 1964 Gino Cappelletti vs. HOU, Dec. 18, 1965

Most Seasons Leading League -

3 Stephen Gostkowski, 2008, 2013-14 Gino Cappelletti, 1961, 63-64

2 Adam Vinatieri, 2004 Tony Franklin, 1986

MOST FIELD GOALS MADE

Career - 374 Stephen Gostkowski, 2006-19

263 Adam Vinatieri, 1996-05

176 Gino Cappelleti, 1960-70128 John Smith, 1974-83

93 Tony Franklin, 1984-87

FIELD GOALS (CONT.)

MOST FIELD GOALS MADE (CONT.)

Season – 38 Stephen Gostkowski, 2013 37 Stephen Gostkowski, 2017 36 Stephen Gostkowski, 2008

Stephen Gostkowski, 2008Stephen Gostkowski, 2014Stephen Gostkowski, 2015

Game –

Gino Cappelletti vs. Denver, Oct. 4, 1964

5 Stephen Gostkowski vs. Kansas City, Oct. 14, 2018 Stephen Gostkowski vs. Cincinnati, Oct. 5, 2014 Adam Vinatieri vs. Buffalo, Nov. 14, 2004 Adam Vinatieri vs. Jacksonville, Sept. 22. 1996 Jason Staurovsky vs. Indianapolis, Dec. 3, 1989

Game (No Misses) -

Gino Cappelletti vs. Denver, Oct. 4, 1964
 Stephen Gostkowski vs. Kansas City, Oct. 14, 2018

Stephen Gostkowski vs. Cincinnati, Oct. 5, 2014 Adam Vinatieri vs. Buffalo, Nov. 14, 2004

Longest Made -

62 Stephen Gostkowski at Oakland, Nov. 19, 2017*

58 Stephen Gostkowski vs. Carolina, Oct. 1, 2017

57 Stephen Gostkowski at Dallas, Oct. 11, 2015 Adam Vinatieri at Chicago, Nov. 10, 2002 55 Adam Vinatieri at St. Louis, Dec. 13, 1998

Matt Bahr at Miami, Nov. 12, 1995 Stephen Gostkowski at N.Y. Giants Nov. 15, 2015

Stephen Gostkowski vs. New Orleans , Oct. 13, 2013 Adam Vinatieri vs. Cleveland, Dec. 12, 2001

Most 50-Yard Field Goals Made -

Career – 25 Stephen Gostkowski (2006-19)

8 Adam Vinatieri (1996-05)

3 Tony Franklin (1984-87)

Season –

5 Stephen Gostkowski, 2013

4 Stephen Gostkowski, 2017 Stephen Gostkowski, 2015

2 Accomplished 8 times. Most Recent: Stephen Gostkowski, 2018

Game -

Stephen Gostkowski at Oakland*, Nov. 19, 2017 (62,51) Stephen Gostkowski at Houston, Dec. 1, 2013 (53,53) Stephen Gostkowski vs. Arizona, Sept. 16, 2012 (51,53)

*Mexico City

RUSHING

MOST RUSHING ATTEMPTS

Career - 1,385 Sam Cunningham, 1973-79, 1981-82

1,323 Jim Nance, 1965-71

1,191 Tony Collins, 1981-87 958 Curtis Martin, 1995-97

891 John Stephens, 1988-92

Season - 368 Curtis Martin, 1995

345 Corey Dillon, 2004

316 Curtis Martin, 1996

300 Leonard Russell, 1993 299 LeGarrette Blount, 2016

Jim Nance, 1966

RUSHING (CONT.)

MOST RUSHING ATTEMPTS (CONT.)

Game _

- Curtis Martin vs. NYJ. Sept. 14, 1997 (199 vds) 40
- 38 Jim Nance vs. OAK, Oct. 30, 1966 (208 vds)
- Jonas Gray at IND, Nov. 16, 2014 (201 yds) Curtis Martin vs. BUF, Oct. 23, 1995 (127 yds)
- Curtis Martin vs. IND, Nov. 24, 1996 (141 yds) Curtis Martin at NYJ, Nov. 5 1995 (166 vds) Michael LeBlanc vs. BUF Oct. 11, 1987 (146 vds) John Stephens vs. CHI, Oct. 30, 1988 (124 yds)

Seasons Leadina League —

Jim Nance, 1966-67, 69

MOST RUSHING YARDS

Career – 5,453 Sam Cunningham, 1973-79, 1981-82

> 5,323 Jim Nance, 1965-71 4.647 Tony Collins, 1981-87 3.799 Curtis Martin, 1995-97

> 3,607 Kevin Faulk, 1999-11 3.391 Don Calhoun, 1975-81

1,635 Corey Dillon, 2004 Season -

1,487 Curtis Martin, 1995 1.458 Jim Nance, 1966

1,263 Stevan Ridley, 2012 1,227 Craig James, 1985 1.216 Jim Nance, 1967

Game –

212 Tony Collins vs. N.Y. Jets. Sept. 18, 1983 (23 att.) Jim Nance vs. Oakland, Oct. 30, 1966 (38 att.) 201 Jonas Grav at Indianapolis, Nov. 16, 2014 (37 att.) 199 Curtis Martin vs. N.Y. Jets. Sept. 14, 1997 (40 att.)

196 Robert Edwards at St. Louis, Dec. 13, 1998 (24 att.)

129 LeGarrette Blount vs. Buffalo, Dec. 29, 2013 (24 att.) 185 Jim Nance vs. Buffalo, Sept. 24, 1967 (34 att.)

Seasons Leading League -

2 Jim Nance, 1966-67

LONGEST RUN FROM SCRIMMAGE

85 Larry Garron vs. Buffalo, Oct. 22, 1961 (TD)

80 Carl Garrett vs. Miami, Nov. 9, 1969 (TD) Robert Weathers vs. Baltimore, Sept. 4, 1983

Ron Burton at Denver, Oct. 23, 1960

HIGHEST AVERAGE RUSHING GAIN

Career (450 Attempts) -

4.31 LeGarrette Blount, 2013-16 (677-2.917)

4.34 Stevan Ridley, 2011-14 (649-2,817)

4.22 Corey Dillon, 2004-06 (753-3,180) 4.22 Craig James, 1984-88 (585-2,469)

4.18 Laurence Maroney, 2006-09 (582-2,430)

4.17 Kevin Faulk, 1999-11 (864-3,607)

4.16 Carl Garrett, 1969-72 (537-2,235)

4.14 Don Calhoun, 1975-81 (820-3,391)

HIGHEST AVERAGE RUSHING GAIN (CONT.)

Season (100 Attempts) -

5.59 Don Calhoun, 1976 (129-721) 5.45 Mosi Tatupu, 1983 (106-578)

5.05 LeGarrette Blount, 2013 (153-772)

5.04 Carl Garrett, 1969 (137-691)

4.98 Dion Lewis, 2017 (180-896)

4.94 Craig James, 1984 (160-790)

4.91 Horace Ivory, 1978 (141-693)

Game (10 Attempts) -

11.60 Larry Garron vs. Buffalo, Oct. 22, 1961 (10-116)

Sam Cunningham at Buffalo, Oct. 20, 1974 (11-125)

11.14 Laurence Maronev vs. Miami, Dec. 23, 2007 (14-156)

MOST RUSHING TOUCHDOWNS

Career -45 Jim Nance, 1965-71

43 Sam Cunningham, 1973-79, 1981

37 Corev Dillon, 2004-06

35 Steve Grogan, 1975-90

34 LeGarrette Blount, 2013-2016

32 Curtis Martin, 1995-97 Tony Collins, 1981-87

29 BenJarvus Green-Ellis, 2008-11

18 LeGarrette Blount, 2016 Season -

14 Curtis Martin, 1996 Curtis Martin, 1995

BenJarvus Green-Ellis, 2010 13

Corev Dillon, 2006

Stevan Ridlev. 2012 Corey Dillon, 2005 Corev Dillon, 2004 Antowain Smith, 2001 Steve Grogan, 1976

Game -

Jonas Gray at Indianapolis, Nov. 16, 2014 3

Sony Michel at New York Jets. Oct. 21, 2019 Mike Gillislee vs. Kansas City, Sept. 7, 2017 LeGarrette Blount vs. Seattle, Nov. 13, 2016 LeGarrette Blount vs. Jacksonville, Sept. 27, 2015 Corey Dillon vs. Detroit Dec. 3, 2006. Curtis Martin, vs. Miami, Nov. 3, 1996 Mosi Tatupu at L.A. Rams, Dec. 11, 1983 Tony Collins vs. N.Y. Jets. Sept. 18, 1983 Sam Cunningham at Buffalo, Oct. 20, 1974

Seasons Leading League -

LeGarrette Blount, 2016 lim Nance 1966

MOST 100-YARD RUSHING GAMES

Jim Nance (1965-71)

14 Curtis Martin (1995-97)

Corey Dillon (2004-06)

Sam Cunningham (1973-79, 81-82)

MOST 1.000-YARD SEASONS

- 3 Curtis Martin (1995-97)
- Jim Nance (1965-71)

PASSING

MOSI P	ASSING	TARDS
Career –	74,571	Tom Brady, 2000-19
	29,657	Drew Bledsoe, 1993-01
	26,886	Steve Grogan, 1975-90
	16,747	Babe Parilli, 1961-67
	10,732	Tony Eason, 1983-89

Season –	5,235	Tom Brady, 2011
	4,827	Tom Brady, 2012
	4,806	Tom Brady, 2007
	4,770	Tom Brady, 2015
	4 577	Tom Brady 2017

4,577 Tom Brady, 2017 4,555 Drew Bledsoe, 1994

Game -

517 Tom Brady at Miami, Sept. 12, 2011
466 Tom Brady at Buffalo, Sept. 20, 2015
447 Tom Brady at New Orleans, Sept. 17, 2017

Tom Brady vs. San Francisco, Dec. 16, 2012Tom Brady vs. Pittsburgh, Nov. 3, 2013

Drew Bledsoe vs. Minnesota, Nov. 13, 1994Tom Brady vs. San Diego, Sept. 18, 2011

Seasons Leading League -

Tom Brady, 2005, 2007, 2017
 Drew Bledsoe, 1994
 Babe Parilli, 1964

HIGHEST COMPLETION PERCENTAGE

 Career –
 63.8
 Tom Brady, 2000-19

 58.4
 Tony Eason, 1983-89

 56.3
 Drew Bledsoe, 1993-01

 52.3
 Steve Grogan, 1975-90

Season (100 Attempts) -

.689 Tom Brady, 2007 (578-398) .674 Tom Brady, 2016 (432-291) .663 Tom Brady, 2017 (581-385)

.659 Tom Brady, 2010 (492-324) .658 Tom Brady, 2018 (570-375)

.657 Tom Brady, 2009 (565-371)

.656 Tom Brady, 2011 (611-401)

Game (20 Attempts) -

.885 Tom Brady vs. Jacksonville, Dec. 27, 2009 (26-23)
.857 Tom Brady vs. Chicago, Oct. 26, 2014 (35-30)
.853 Tom Brady vs. Tennessee, Oct. 18, 2009 (34-29)

.846 Tom Brady vs. Tennessee, Oct. 18, 2009 (34-29)

.840 Tom Brady at Miami, Nov. 21, 2007 (25-21) .829 Tom Brady vs. Cincinnati, Oct. 16, 2016 (35-29)

.815 Tom Brady at Atlanta, Oct. 9, 2005 (27-22)

Seasons Leading League -

1 Tom Brady, 2007 Babe Parilli, 1961

MOST COMPLETIONS

 Career –
 6,377
 Tom Brady, 2000-19

 2,544
 Drew Bledsoe, 1993-01

 1,879
 Steve Grogan, 1975-90

 1,140
 Babe Parilli, 1961-67

 876
 Tony Eason, 1983-89

MOST COMPLETIONS (CONT.)

 Season –
 402
 Tom Brady, 2015

 401
 Tom Brady, 2012

 Tom Brady, 2011
 Tom Brady, 2011

 400
 Drew Bledsoe, 1994

 398
 Tom Brady, 2007

 385
 Tom Brady, 2017

Game -

Drew Bledsoe vs. Minnesota, Nov. 13, 1994*
 Tom Brady vs. Buffalo, Sept. 14, 2009
 Tom Brady vs. Kansas City, Sept. 22, 2002
 Drew Beldsoe at Pittsburgh, Dec. 16, 1995
 Tom Brady at Buffalo, Sept. 20, 2015

Tom Brady vs. Detroit, Nov. 23, 2014

MOST PASS ATTEMPTS

 Career –
 9,988
 Tom Brady, 2000-19

 4,518
 Drew Bledsoe, 1993-01

 3,593
 Steve Grogan, 1975-90

 Season –
 691
 Drew Bledsoe, 1994

 637
 Tom Brady, 2012

 636
 Drew Bledsoe, 1995

 628
 Tom Brady, 2013

Game -

70 Drew Bledsoe vs. Minnesota, Nov. 13, 1994*
 65 Tom Brady vs. San Francisco, Dec. 16, 2012
 60 Drew Bledsoe at Pittsburgh, Dec. 16, 1995

9 Tom Brady at Buffalo Sept. 20, 2015 Steve Grogan vs. New Orleans, Nov. 12, 1989

LONGEST PASS COMPLETION

99t Tom Brady at MIA, Sept. 12, 2011 (to Wes Welker)**
91t Tom Brady at IND, Oct. 21, 2001 (to David Patten)
90t Tony Eason at CHI, Sept. 15, 1985 (to Craig James)
Jim Plunkett vs. BAL, Dec. 19, 1971 (to Randy Vataha)
87t Tom Sherman vs. NYJ, Oct. 27, 1968 (to Jim Whalen)
86t Drew Bledsoe at PIT, Dec. 6, 1998 (to Terry Glenn)
84t Drew Bledsoe vs. MIA, Nov. 3, 1996 (to Ben Coates)

FEWEST INTERCEPTIONS THROWN

Career (500 Attempts) -

13 Matt Cassel, 2005-08 24 Butch Songin, 1960-61 28 Hugh Millen, 1991-92 44 Mike Taliaferro, 1968-70 48 Tony Eason, 1983-89

FEWEST INTERCEPTIONS THROWN

Season (100 Attempts) -

Tom Brady, 2016 (432 att.)
 Steve Grogan, 1986 (102 att.)
 Tom Brady, 2010 (492 att.)

Scott Zolak, 1992 (100 att.) Tony Eason, 1989 (105 att.) Steve Grogan, 1982 (122 att.)

*NFL Record

**Tied NFL Record

PASSING (CONT.)

LOWEST INTERCEPTION PERCENTAGE

Season (100 Attempts) -

Tom Brady, 2016 (2-432) 0.5

Tom Brady, 2010 (4-492) በ ጸ

Tom Brady, 2015 (7-624) 13

Tom Brady, 2019 (8-613) Tom Brady, 2012 (8-637)

Tom Brady, 2017 (8-581)

Tom Brady, 2007 (8-578)

MOST INTERCEPTIONS THROWN

Career (500 Attempts) -

Steve Grogan, 1975-90 208

Tom Bradv. 2000-19 172

138 Rahe Parilli 1961-67

Drew Bledsoe, 1993-01 Jim Plunkett, 1971-75

Drew Bledsoe, 1994 Season -Babe Parilli, 1964

26 Babe Parilli, 1965

25 Jim Plunkett, 1972

24 Babe Parilli, 1967

Babe Parilli, 1963

Game (25 Attempts) -

5

Steve Grogan vs. San Francisco, Nov. 30, 1980 6 Babe Parilli vs. Denver, Sept. 3, 1967

Nine times Most Recent:

Drew Bledsoe at Miami Nov 21 1999

MOST TOUCHDOWN PASSES

541 Tom Brady, 2000-19 Career -

> 182 Steve Grogan, 1975-90

> Drew Bledsoe, 1993-01 166

132 Vito (Babe) Parilli, 1961-67

62 Jim Plunkett, 1971-75

Season -50 Tom Brady, 2007

39 Tom Brady, 2011

Tom Brady, 2015

Tom Brady, 2010

34 Tom Brady, 2012

33 Tom Brady, 2014 32

Tom Brady, 2017

31 Babe Parilli, 1964

MOST TOUCHDOWN PASSES (CONT.)

Game _

Tom Brady vs. Tennessee, Oct. 18, 2009 Tom Brady at Miami, Oct. 21, 2007

Tom Brady vs. Houston, Sept. 24, 2017 Tom Brady vs. Chicago, Oct. 26, 2014 Tom Brady at Buffalo, Nov. 18, 2007 Tom Brady at Dallas, Oct. 14, 2007 Steve Grogan vs. N.Y. Jets, Sept. 9, 1979 Babe Parilli at Buffalo, Nov. 15, 1964 Babe Parilli vs. Miami, Oct. 15, 1967

Quarter -

5 Tom Brady vs. Tennessee, Oct. 18, 2009 (2nd Qtr)* 3

Tom Brady at Miami, Dec. 9, 2018 (2nd Qtr) Tom Brady at New Orleans, Sept. 17, 2017 (1st Qtr) Tom Brady vs. Chicago, Oct. 26, 2014 (2nd Qtr) Tom Brady at N.Y. Jets, Nov. 22, 2012 (2nd Qtr) Tom Brady at Buffalo, Nov. 18, 2007 (2nd Qtr) Tom Brady at Miami, Oct. 21, 2007 (2nd Qtr)

Most Seasons Leading League -

Tom Brady, 2002, 2007, 2010, 2015

1 Steve Grogan, 1979 (tied Brian Sipe of CLE.-28) Babe Parilli, 1964

MOST 300-YARD PASSING GAMES

92 Tom Brady (2000-19)

26 Drew Bledsoe (1993-01)

12 Steve Grogan (1975-90)

MOST 3.000-YARD PASSING SEASONS

Tom Brady (2000-19) 17

Drew Bledsoe (1993-01)

MOST 4.000-YARD PASSING SEASONS

Tom Brady (2000-19) 11

Drew Bledsoe (1993-01)

*NFI Record **Tied NFI Record

RECEIVING

MOST RECEPTIONS

Career -672 Wes Welker, 2007-12 Julian Edelman, 2009-19 599 557 Troy Brown, 1993-07 534 Stanley Morgan, 1977-89 521 Rob Gronkowski, 2010-18 Wes Welker, 2009 Season -123 122 Wes Welker, 2011 118 Wes Welker, 2012 112 Wes Welker, 2007 111 Wes Welker, 2008 105 Julian Edelman, 2013

Game -

Troy Brown, vs. Kansas City (OT), Sept. 22, 2002 (176) Wes Welker vs. N.Y. Jets, Nov. 22, 2009 (192) Julian Edelman at Miami, Dec. 15, 2013 (139) Julian Edelman vs. N.Y. Jets, Sept. 12, 2013 (78) Wes Welker vs. Denver, Oct. 7, 2012 (104) Wes Welker vs. Jacksonville, Dec. 27, 2009 (138) Wes Welker vs. Philadelphia, Nov. 25, 2007 (149) Deion Branch, at San Diego, Sept. 29, 2002 (128) Terry Glenn at Cleveland, Oct. 3, 1999 (214)

Wes Welker at Buffalo, Sept. 25, 2011 (217 vds)

RECEIVING (CONT.)

MOST RECEPTIONS (CONT.)

Most Seasons Leading League -

Wes Welker (2007, 09, 11) 3

MOST RECEIVING YARDS

1.348 1.327

Career –	10,352	Stanley Morgan, 1977-89
	7,861	Rob Gronkowski 2010-18
	7,459	Wes Welker, 2007-12
	6,507	Julian Edelman, 2009-19
	6,366	Troy Brown, 1993-07
	5,726	Irving Fryar, 1984-92
Season –	1,569	Wes Welker, 2011
	1,493	Randy Moss, 2007
	1,491	Stanley Morgan, 1986
	1,354	Wes Welker, 2012

Game -

217	Wes Welker at Buffalo, Sept. 25, 2011 (16 rec)
214	Terry Glenn at Cleveland, Oct. 3, 1999 (13)

Wes Welker, 2009

Rob Gronkowski, 2011

193 Terry Glenn at Pittsburgh, Dec. 6, 1998 (9) 192 Wes Welker vs. N.Y. Jets. Nov. 22, 2009 (15)

Brandon Lloyd vs. San Francisco, Dec. 16, 2012 (10) 183 Randy Moss at N.Y. Jets, Sept. 9, 2007 (9)

Longest Reception -

99t Wes Welker at Miami, Sept. 12, 2011**

91t David Patten at Indianapolis, Oct. 21, 2001 90t Craig James at Chicago, Sept. 15, 1985 88t Randy Vataha vs. Baltimore, Dec. 19, 1971

87t Jim Whalen vs. N.Y. Jets, Oct. 27, 1968 86t Terry Glenn at Pittsburgh, Dec. 6, 1998

HIGHEST AVERAGE GAIN PER RECEPTION

Career (150 Minimum) -

20.3 Harold Jackson, 1978-81 (156-3,162)

19.4 Stanley Morgan, 1977-89 (534-10,352)

17.7 Jim Colclough, 1960-68 (283-5,001)

17.3 Shawn Jefferson, 1996-99 (178-3,087)

17.1 Randy Vataha, 1971-76 (178-3,055)

16.2 Jim Whalen, 1965-69 (153-2,487)

Season (35 Minimum) -

23.4 Stanley Morgan, 1981 (44-1,029)

22.8 Stanley Morgan, 1979 (44-1,002)

22.5 Harold Jackson, 1979 (45-1,013)

22.0 Stanley Morgan, 1980 (45-991)

21.7 Jim Colclough, 1962 (40-868)

Game (4 Minimum) -

36.4 Stanley Morgan vs. Miami, Nov. 8, 1981 (5-182)

35.5 Stanley Morgan vs. San Francisco, Nov. 30, 1980 (4-142) Jim Colclough vs. N.Y. Jets. Oct. 6, 1962 (4-142)

35.0 Aaron Marsh vs. N.Y. Jets. Sept. 22, 1968 (4-140)

34.0 Stanley Morgan at Balt., Nov. 26, 1978 (5-170)

MOST TOUCHDOWN RECEPTIONS

79 Rob Gronkowski, 2010-18 Career -Stanley Morgan, 1977-89 Ben Coates, 1991-99 Randy Moss, 2007-10 42 Gino Cappelletti, 1960-68 39 Jim Colclough, 1960-68 Season -23 Randy Moss, 2007* Rob Gronkowski, 2011 13 Randy Moss, 2009 12 Rob Gronkowski, 2014 Stanley Morgan, 1979 Rob Gronkowski, 2015

Game -

Randy Moss at Buffalo, Nov. 18, 2007 3

Accomplished 14 Times, Most Recent: Martellus Bennett at Cleveland, Oct. 9, 2016

Rob Gronkowski, 2012

Randy Moss, 2008

Quarter -

Randy Moss at Buffalo, Nov. 18, 2007 (2nd Q)** 3

2 Accomplished 15 times. Most Recent: Chris Hogan vs. Houston, Sept. 24, 2017 (2nd Q)

Most Seasons Leading League -

2 Randy Moss (2007, 09)

1 Rob Gronkowski (2011) Stanley Morgan (1979)

MOST 100-YARD RECEIVING GAMES

Stanley Morgan (1977-89)

28 Rob Gronkowski (2010-18)

28 Wes Welker (2007-12) 18 Randy Moss (2007-10)

MOST 1.000-YARD RECEIVING SEASONS

5 Wes Welker (2007-09, 2011-12)

Rob Gronkowski (2011, 2014-15, 2017) 4

Julian Edelman (2013, 16, 19) Randy Moss (2007-09)

Stanley Morgan (1979, 81, 86) Terry Glenn (1996, 99)

*NFL Record ** Tied NFI Record

INTERCEPTIONS

MOST INTERCEPTIONS

Career -36 Tv Law, 1995-04 Raymond Clayborn, 1977-89

Ron Hall, 1961-67 29

Roland James, 1980-90 Fred Marion, 1982-91

28 Mike Haynes, 1976-82

Season – 11 Ron Hall, 1964

> Asante Samuel, 2006 10 9

Tv Law, 1998

8 Ronnie Lippett, 1986 Mike Haynes, 1976

Game -

3

Eight Times, Most Recent:

Leigh Bodden vs. N.Y. Jets. Nov. 22, 2009

MOST INTERCEPTION RETURN YARDAGE

Career -583 Tv Law. 1995-04

> 555 Raymond Clayborn, 1977-89

476 Ron Hall, 1961-67 457 Fred Marion, 1982-91

431 Devin McCourty, 2010-19

Season -277 Bob Suci, 1963

> 189 Fred Marion, 1985

182 Prentice McCray, 1976

181 Otis Smith, 2001

159 Ron Hall, 1966

MOST PUNTS

468 Rich Camarillo, 1981-87 Career -

409 Ryan Allen, 2013-18

Tom Yewcic, 1961-66 377

243 Tom Janik, 1969-71

222 Mike Patrick, 1975-78

Tom Tupa, 1996-98 215

103 Shawn McCarthy, 1992 Season -

> 92 Rich Camarillo, 1985

91 Jeff Feagles, 1988 90 Lee Johnson, 1999

Brian Hansen, 1990

Lee Johnson, 2000

Rich Camarillo, 1986

Game -

Ryan Allen, vs. N.Y. Jets, Sept. 12, 2013 Shawn McCarthy, vs. New Orleans, Nov. 8, 1992 Rich Camarillo at Chicago, Sept. 15, 1985 Rich Camarillo at Dallas, Nov. 22, 1984 Jim Fraser vs. N.Y. Jets, Oct. 2, 1966

10 10 Times, Most Recent:

Ryan Allen at Denver, Nov. 29, 2015

MOST INT. RETURN YARDAGE (CONT.)

Game -

Prentice McCray at N.Y. Jets, Nov. 21, 1976 (2)

Fred Marion at Seattle, Nov. 17, 1985 (2)

Bob Suci vs. Houston, Nov. 1, 1963 (2)

100 Jimmy Hitchcock, vs. Miami, Nov. 23, 1997 (1)

99 Rick Sanford at Chicago, Dec. 5, 1982 (1)

Longest Return -

100 Jimmy Hitchcock, vs. Miami, Nov. 23, 1997 (TD)

99 Rick Sanford at Chicago, Dec. 5, 1982 (TD)

98 Bob Suci vs. Houston, Nov. 1, 1963 (TD) Darius Butler at Houston, Jan. 3, 2010 (TD)

Victor Green at N.Y. Jets, Sept. 15, 2002 (TD)

TOUCHDOWNS

6 Ty Law, 1995-04 Career -

> 4 Tedv Bruschi, 1996-08

3 Asante Samuel, 2003-07

2 Season -Tedy Bruschi LB, 2003

Tedy Bruschi, LB, 2002 Tv Law CB, 2001 Otis Smith CB, 2001

Ronnie Lippett DB, 1987 Prentice McCray S. 1976 Bob Suci DB, 1963

Don Webb DB, 1961

Game -

Prentice McCray at N.Y. Jets. Nov. 21, 1976

PUNTING

MOST PUNTING YARDS

Rich Camarillo, 1981-87 19.922 Career -

18.526 Rvan Allen, 2013-18 Tom Yewcic, 1961-66 14.553

9.602 Tom Tupa, 1996-98 9.516 Tom Janik, 1969-71

4,227 Shawn McCarthy, 1992 Season -

3.953 Rich Camarillo, 1985

3,798 Lee Johnson, 2000

3,752 Brian Hansen, 1990

3.746 Rich Camarillo, 1986

Game -

Ryan Allen, vs. N.Y. Jets, Sept. 12, 2013 (11) Rich Camarillo at Chicago, Sept. 15, 1985 (11)

479 Rich Camarillo at Dallas, Nov. 22, 1984 (11)

Rvan Allen at Denver, Nov 29, 2015 (10)

Bob Scarpitto vs. Oakland, Oct. 6, 1968 (10)

Jake Bailey at Buffalo, Sept. 29, 2019 (9)

Longest Punt -

93 Shawn McCarthy at Buffalo, Nov. 3, 1991

89 Luke Prestridge vs. Miami, Oct. 21, 1984

Bob Scarpitto at Denver, Sept. 29, 1968 27

82 Luke Prestridge vs. N.Y. Jets. Oct. 28, 1984

Lee Johnson, at Cincinnati, Sept. 9, 2001 Rich Camarillo vs. N.Y. Jets, Sept. 19, 1982

PUNTING (CONT.)

HIGHEST AVERAGE YARDS PER PUNT

Career (100 Punts Minimum) -

45.3 Rvan Allen, 2013-18 (409)

44.7 Tom Tupa, 1996-98 (215)

44.2 Zoltan Mesko, 2010-12 (175)

43.6 Josh Miller, 2004-06 (175)

42.6 Rich Camarillo, 1981-87 (468)

42.3 Lee Johnson, 1999-01 (203)

Season (Qualifiers) —

46.5 Zoltan Mesko, 2011

46.4 Rvan Allen, 2014

46.0 Ryan Allen, 2015

45.9 Ryan Allen, 2013

45.8 Tom Tupa, 1997

45.1 Josh Miller, 2005 Rvan Allen, 2018

HIGHEST AVERAGE YARDS PER PUNT (CONT.)

Game (4 Punts Minimum) -

55.6 Tom Tupa, at Indianapolis, Sept. 7, 1997 (5)

55.5 Ryan Allen at Jacksonville, Sept. 16, 2018 (4)

54.3 Pat O'Neill at Detroit, Sept. 25, 1994 (4)

52.6 Ryan Allen at N.Y. Jets, Dec. 21, 2014 (5)

52.5 Ryan Allen vs. New Orleans, Oct. 13, 2013 (4)

52.3 Zoltan Mesko vs. Miami, Dec. 24, 2011 (6)

51.9 Tom Tupa, at Denver, Oct. 6, 1997 (7)

51.8 Ryan Allen vs. Buffalo, Oct. 2, 2016 (6)

HIGHEST NET AVERAGE YARDS PER PUNT

Rookie Season (50 Punts Minimum) -

41.3 Jake Bailey, 2019 (81-6, 3343)

39.9 Ryan Allen, 2013 (76-3,491)

38.4 Zoltan Mesko, 2010 (58-2,505)

PUNT RETURNS

MOST PUNT RETURNS

Career -252 Troy Brown, 1993-07

Irving Fryar, 1984-92 206 177 Julian Edelman, 2009-19 142 David Meggett, 1995-97

Wes Welker, 2007-12 111 Mike Haynes, 1976-82

52 David Meggett, 1996 Season -

45 David Meggett, 1997 David Meggett, 1995 Mike Haynes, 1976

Troy Brown, 2000

Game -

Ronnie Harris at Pittsburgh, Dec. 5, 1993

Kevin Faulk at Green Bay, Nov. 19, 2006 David Meggett vs. N.Y. Jets, Dec. 10, 1995 Ray Crittenden vs. Green Bay, Oct. 2, 1994 Irving Fryar at Dallas, Nov. 22, 1984

12 Times, Most Recent:

Julian Edelman vs. N.Y. Jets, Sept. 12, 2013

Most Seasons Leading League -

Ron Burton, 1962 Fred Brunev, 1961

MOST PUNT RETURN YARDS

Career -2,625 Troy Brown, 1993-07

2,055 Irving Fryar, 1984-91 1.986 Julian Edelman, 2009-19

1,438 David Meggett, 1995-97 1,185 Wes Welker, 2007-12

1.159 Mike Havnes, 1976-81

Season -608 Mike Haynes, 1976

588 David Meggett, 1996

520 Irving Frvar, 1985 517 Mack Herron, 1974

504 Troy Brown, 2000

Game -

Mike Haynes vs. Buffalo, Nov. 7, 1976

133 Irving Fryar at Buffalo, Sept. 22, 1985 Stanley Morgan vs. Buffalo, Nov. 20, 1977

Billy Johnson vs. Houston, Nov. 5, 1967

Troy Brown vs. Cleveland, Dec. 9, 2001

LONGEST PUNT RETURN

94 Julian Edelman vs. Miami, Jan. 2, 2011 (TD)

Mike Haynes vs. Buffalo, Nov. 7, 1976 (TD)

Troy Brown, vs. Cleveland, Dec. 9, 2001 (TD) Irving Fryar at Buffalo, Sept. 22, 1985 (TD)

Julian Edelman vs. Denver, Nov. 2, 2014 (TD)

Danny Amendola at N.Y. Giants Nov. 15, 2015 Stanley Morgan vs. Baltimore, Nov. 18, 1979 (TD)

HIGHEST PUNT RETURN AVERAGE

Career (20 Returns Minimum) -

12.0 Mack Herron, 1973-75 (74-888)

11.3 Carl Garrett, 1969-72 (43-487)

Julian Edelman, 2009-19 (177-1,986) 10.4 Wes Welker, 2007-2012 (114-1185)

Troy Brown, 1993-07 (252-2625) Mike Haynes, 1976-82 (111-1159) Stanley Morgan, 1977-89 (92-960)

Season (15 Returns) -

15.5 Julian Edelman, 2012

15.3 Julian Edelman, 2010

14.8 Mack Herron, 1974

14.2 Troy Brown, 2001 14.1 Irving Fryar, 1985

13.5 Mike Haynes, 1976

Game (3 Returns) -

39.0 Mike Haynes vs. Buffalo, Nov. 7, 1976 (4)

35.7 Ricky Smith vs. Baltimore, Sept. 4, 1981 (3)

MOST PUNT RETURN TOUCHDOWNS

Career -4 Julian Edelman, 2009-19

3 Troy Brown, 1993-07

Irving Fryar, 1984-91 Mike Haynes, 1976-81

2

Season -2 Trov Brown, 2001 Irving Fryar, 1985

Mike Haynes, 1976

Game -

Accomplished 15 Times, Most Recent: Julian Edelman vs. Denver on Nov. 2, 2014 (84 yds)

KICKOFF RETURNS

MOST KICKOFF RETURNS

Career – 181 Kevin Faulk, 1999-2011

107 Stephen Starring, 1983-87105 Ellis Hobbs, 2005-08

David Meggett, 1995-97

102 Bethel Johnson, 2003-05

Season - 48 Stephen Starring, 1985

45 Derrick Cullors, 1998 Ellis Hobbs, 2008

42 Ricky Smith, 1983

41 Brandon Tate, 2010 Bethel Johnson, 2004 Mack Herron, 1973

Game -

8 Willie Porter vs. NY Jets, Sept. 22, 1968

7 Bethel Johnson vs. Indianapolis, Nov. 7, 2005 Deion Branch vs. Kansas City, Sept. 22, 2002 Deion Branch at Chicago, Nov. 10, 2002 Kevin Faulk vs. N.Y. Jets, Dec. 22, 2002 Walter Stanley at Atlanta, Nov. 29, 1992 Tony Collins vs. Dallas. Sept. 21, 1981

Most Seasons Leading League -

1 Jon Vaughn, 28.2 (20-564), 1992 Horace Ivory, 27.6 (36-992), 1980 Raymond Clayborn, 31.0 (28-869), 1977

MOST KICKOFF RETURN YARDS

Career — 4,098 Kevin Faulk, 1999-11

2,913 Ellis Hobbs, 2005-08 2,561 David Meggett, 1995-97 2,557 Bethel Johnson, 2003-05

2,299 Larry Garron, 1960-68

Season — 1,281 Ellis Hobbs, 2008

1,092 Mack Herron, 1973 1,085 Derrick Cullors, 1998 1,057 Brandon Tate, 2010

1.016 Bethel Johnson, 2004

Game -

237 Ellis Hobbs vs. Miami, Sept. 21, 2008

220 Kevin Faulk vs. N.Y. Jets, Dec. 22, 2002

206 Allen Carter at Baltimore, Dec. 21, 1975

201 Deion Branch vs. Kansas City, Sept. 22, 2002

LONGEST KICKOFF RETURN

108 Ellis Hobbs at N.Y. Jets, Sept. 9, 2007 (TD)

04 Devin McCourty vs. N.Y. Jets, Oct. 21, 2012 (TD)

103 Dion Lewis at Denver, Nov. 12, 2017 (TD) Brandon Tate at Miami, Oct. 4, 2010 (TD)

101 Raymond Clayborn at Baltimore, Dec. 18, 1977 (TD)

Jon Vaughn at Cincinnati, Dec. 20, 1992 (TD) Raymond Clayborn at N.Y. Jets, Oct. 2, 1977 (TD)

99 Allen Carter at Baltimore, Dec. 21, 1975 (TD) Jon Vaughn at Phoenix, Sept. 29, 1991 (TD)

HIGHEST KICKOFF RETURN AVERAGE

Career (Minimum 30 Returns) -

27.7 Ellis Hobbs, 2005-08 (105-2913)

27.2 Allen Carter, 1975-76 (33-898)

27.0 Raymond Clayborn, 1977-89 (57-1,538)

26.5 Horace Ivory, 1977-81 (45-1,191)

Season (12 Returns) -

Game (3 Returns) -

31.0 Raymond Clayborn, 1977

29.1 LeGarrette Blount, 2013

28.8 Cordarrelle Patterson, 2018

28.6 Larry Garron, 1962

28.5 Ellis Hobbs, 2008 28.4 Jess Phillips, 1976

•

52.0 Ellis Hobbs at N.Y. Jets, Sept. 9, 2007 (3)

51.0 Brandon Tate at Miami, Oct. 4, 2010 (3)

49.3 Ron Burton vs. Dallas Texans, Nov. 3, 1961 (3)

47.0 Horace Ivory at Baltimore, Oct. 19, 1980 (3)

MOST KICKOFF RETURN TOUCHDOWNS

Career – 3 Raymond Clayborn, 1977-89 Ellis Hobbs. 2005-08

> Kevin Faulk, 1999-2011 Brandon Tate, 2009-2010 Bethel Johnson, 2003-05 Jon Vaughn, 1991-92 Larry Garron, 1960-68

Season – 3 Raymond Clayborn, 1977

2 Brandon Tate, 2010 Kevin Faulk, 2002

Game –

27 times. Most Recent:

Cordarrelle Patterson at Chicago, Oct. 21, 2018

FUMBLES

MOST FUMBLES

Career — 121 Tom Brady, 2000-19

81 Steve Grogan, 1975-90

68 Drew Bledsoe, 1993-01

49 Sam Cunningham, 1973-79, 1981-82

42 Babe Parilli, 1961-67 Tony Collins, 1981-87

Season - 13 Tom Brady, 2003

12 Tom Brady, 2006 Tom Brady, 2001 Steve Grogan, 1979 Sam Cunningham, 1975 Mack Herron, 1974 Game –

4 Babe Parilli vs. Denver, Nov. 6, 1966 Scott Zolak at Atlanta, Oct. 1, 1995

3 Five Times. Most recent:

Tom Brady vs. Houston, Sept. 24, 2017

MOST OWN FUMBLE RECOVERIES

Career — 37 Tom Brady, 2000-19 Steve Grogan, 1975-90

27 Drew Bledsoe, 1993-01

19 Babe Parilli, 1961-67

FUMBLES (CONT.)

MOST OWN FUMBLE RECOVERIES (CONT.)

Season – 6 Drew Bledsoe, 1999 Steve Grogan, 1987 Babe Parilli, 1963 Ricky Smith. 1983

> 5 Tom Brady, 2013 Julian Edelman, 2013 Tom Brady, 2002 Drew Bledsoe, 1993 Babe Parilli, 1964

Game (3 Returns) -

Many times. Most Recent: Julian Edelman vs. Buffalo, Dec. 29, 2013

MOST FORCED FUMBLES (SINCE 1992)

 Career –
 17
 Tedy Bruschi, 1996-08

 16
 Willie McGinest, 1994-05

 Chris Slade, 1993-00
 14
 Mike Vrabel, 2001-08

Season – 5 Jamie Collins, 2015 Rob Ninkovich, 2012 Brandon Spikes, 2012 Mike Vrabel, 2007

Game -

- 3 Mike Vrabel vs. Washington, Oct. 28, 2007
- 2 Accomplished nine times. Most recent: Jabaal Sheard at Houston, Dec. 13, 2015

MOST OPPONENT FUMBLE RECOVERIES

Career – 19 Andre Tippett, 1982-88,90-93 16 Steve Nelson, 1974-87

Willie McGinest, 1994-2005
 Jim Hunt, 1960-70
 Rob Ninkovich, 2009-16

Raymond Hamilton, 1973-80

Season - 5 Bob Dee, 1961

4 Accomplished 12 Times. Most Recent: Rob Ninkovich, 2012 Vince Wilfork. 2012

MOST OPP. FUMBLE RECOVERIES (CONT.)

Game –

- 3 Steve Nelson vs. Philadelphia. Oct. 8, 1978*
 - Accomplished 21 times. Most recent: Steve Gregory at N.Y. Jets, Nov. 22, 2012

MOST FUMBLE RETURN YARDS

 Career –
 101
 Brent Williams, 1986-93

 84
 Rob Ninkovich, 2009-16

 75
 Andre Tippett, 1982-93

 69
 Shea McClellin, 2016

 Season –
 69
 Shea McClellin, 2016

 68
 Richard Seymour, 2004

 63
 Rob Ninkovich, 2010

 54
 Brent Williams, 1986

53

Game -

Shea McClellin at Miami, Jan. 1, 2017 (1-opp; TD)
 Richard Seymour at Buffalo, Oct. 3, 2004 (1-opp)
 Rob Ninkovich at San Diego, Oct. 24, 2010 (1-opp)
 Chuck Shonta vs. N.Y. Titans, Sept. 17, 1960 (1-opp)
 Jim Hunt vs. Houston, Dec. 15, 1968 (1-opp)

Chad Eaton, 1999

LONGEST FUMBLE RETURN

- 69 Shea McClellin at Miami, Jan 1. 2017
- Richard Seymour at Buffalo, Oct. 3, 2004 (TD)Rob Ninkovich at San Diego, Oct. 24, 2010
- 52 Chuck Shonta vs. N.Y. Titans, Sept. 17, 1960 (TD)
- 51 Jim Hunt vs. Houston, Dec. 15, 1968

MOST FUMBLE RETURN TOUCHDOWNS

Own Fumbles Recovered for TD -

 Nine times. Most recent: Brandon Lloyd vs. Houston, Dec. 10, 2012

Opponent Fumbles Recovered for TD -

 Accomplished many times. Most recent: Dont'a Hightower vs. CLE, Oct. 27, 2019 (returned 28 yards for TD)

MOST STRIP SACKS

Season – 5 Mike Vrabel, 2007 (4 recovered by NE) 4 Rob Ninkovich, 2012 (3 recovered by NE) Mike Vrabel, 2003 (1 recovered by NE)

SACKS*

MOST SACKS

 Career –
 100.0
 Andre Tippett, 1982-88,90-93

 79.5
 Julius Adams, 1971-77, 79-85, 87

 78.0
 Willie McGinest, 1994-05

 70.0
 Tony McGee, 1974-81

 54.0
 Ray Hamilton, 1973-81

Season - 18.5 Andre Tippett, 1984

16.5 Andre Tippett, 1985

12.5 Chandler Jones, 2015 Mike Vrabel, 2007 Andre Tippett, 1987

12.0 Tony McGee, 1977

11.5 Chandler Jones, 2013 Tony McGee, 1978

1.0 Willie McGinest, 1995 Garin Veris, 1986

Rookie Season -

10.5 Garin Veris, 1985 9.0 Chris Slade, 1993

Game -

4.0 Andre Carter at N.Y. Jets, Nov. 13, 2011 Julius Adams at Atlanta, Dec. 4, 1977 Tony McGee at Baltimore, Nov. 16, 1978 Mike Hawkins vs. N.Y. Jets, Sept. 9, 1979

3.5 Andre Tippett at Buffalo, Oct. 26, 1986 Chris Slade vs. San Diego, Nov. 20, 1994

 33 Times. Most Recent: Chandler Jones at Buffalo, Sept. 20, 2015

*Sacks have been an official NFL statistic since 1982. Sack totals shown here reflect all-time Patriots totals.

SACKS*

PATRIOTS CAREER SACK LEADERS

	Player	Sacks	Years		Player	Sacks	Years
1.	Andre Tippett	100.0	1982-93	19.	Jarvis Green	28.0	2002-09
2.	Julius Adams	79.5	1971-77, 79-85, 87	20.	Bob Dee	27.5	1960-67
3.	Willie McGinest	78.0	1994-05	21.	Rosevelt Colvin	26.5	2003-08
4.	Tony McGee	70.0	1974-81	22.	Dont'a Hightower	25.5	2012-19
5.	Ray Hamilton	54.0	1973-81	23.	Tully Banta-Cain	23.0	2003-06, 09-10
6.	Chris Slade	51.0	1993-00		Rod Shoate	23.0	1975-81
7.	Mike Vrabel	48.0	2001-08	25.	Mel Lunsford	21.5	1973-80
8.	Larry Eisenhauer	47.5	1961-69	26.	Trey Flowers	21.0	2015-18
9.	Rob Ninkovich	46.0	2009-16		Henry Thomas	21.0	1997-00
10.	Brent Williams	43.5	1986-93		Ty Warren	21.0	2003-10
11.	Houston Antwine	39.0	1961-71		Steve Nelson	20.0	1974-87
	Richard Seymour	39.0	2001-08	30.	Nick Buoniconti	18.0	1962-68
13.	Chandler Jones	36.0	2012-15	31.	Jamie Collins	17.5	2013-16, 19
	Garin Veris	36.0	1985-91	32.	Ken Sims	17.0	1982-89
15.	Richard Bishop	32.5	1976-81	33.	Vincent Brown	16.5	1988-95
16.	Tedy Bruschi	30.5	1996-08		Kyle Van Noy	16.5	2016-19
17.	Jim Lee Hunt	30.0	1960-70	35.	Vince Wilfork	16.0	2004-14
18.	Don Blackmon	29.5	1981-87		Johnny Rembert	16.0	1983-92
				37.	Toby Williams	15.0	1983-88
					Tom Addison	15.0	1960-67
					Mike Jones	15.0	1994-97
					Mike Wright	15.0	2005-11

PATRIOTS TEAM RECORDS

Note: Number of games per season: 1960-1977 (14); 1978-81 (16); 1982 (9); 1983-86 (16); 1987 (15), and 1988-18 (16).

VICTORIES

MOST VICTORIES

Season –

16 2007*

14 2010, 2004, 2003, 2016

13 2017, 2011

12 2019, 2015, 2014, 2013, 2012, 2006

11 2018, 2008, 2001, 1996, 1986, 1985, 1978, 1976

FEWEST VICTORIES

 Season –
 1
 1990

 2
 1992, 1981, 1970

 3
 1975, 1972, 1967

*-NFL Record

GREATEST REGULAR SEASON COMEBACKS

Rk	Date	Opponent	Largest Deficit	Largest Deficit Score	Final Score
1.	11/24/13	Denver	24 Points	24-0	34-31 (OT)
2.	09/16/84	Seattle	23 Points	23-0	38-23
3.	12/21/96	@ N.Y. Giants	22 Points	22-0	23-22
4.	01/01/12	Buffalo	21 Points	21-0	49-21
	11/10/02	@ Chicago	21 Points	27-6	33-30
	09/19/99	Indianapolis	21 Points	21-0, 28-7	31-28
	11/10/96	@ N.Y. Jets	21 Points	21-0	31-27
8.	11/13/94	Minnesota	20 Points	20-0	26-20

MOST POINTS SCORED

Season –	589	2007
	557	2012
	518	2010
	513	2011
	468	2014

Season (Average) -

n (Average) –				
36.8	2007			
34.8	2012			
32.4	2010			
32.1	2011			
295	1961			

Game -

33	vs. Iliulaliapolis, Nov. 10, 2012
	vs. Tennessee, Oct. 18, 2009
56	at Buffalo, Nov. 18, 2007
	vs. N.Y. Jets, Sept. 9, 1979
55	vs. Pittsburgh, Nov. 3, 2013
	vs. N.Y. Jets, Oct. 29, 1978
52	at Buffalo, Sept. 30, 2012
	vs. Washington, Oct. 28, 2007
	vs. Buffalo, Oct. 22, 1961
51	vs. Jacksonville, Sept. 27, 2015
	vs. Chicago, Oct. 26, 2014

vs Indiananolis Nov 18 2012

Half -

1st:	45 vs. Tennessee, Oct. 18, 2009 42 at Miami, Oct. 21, 2007
	41 vs. N.Y. Jets, Oct. 29, 1978
2nd:	45 at Buffalo, Sept. 30, 2012
	37 vs. Baltimore, Nov. 23, 1980

First Half -

45	vs. Iennesee, Oct. 18, 2009
42	at Miami, Oct. 21, 2007
41	vs N.Y. lets Oct 29 1978

Second Half/OT –

45	at Buffalo, Sept. 30, 2012
37	vs. Baltimore, Nov. 23, 1980

1st: 21 at Oakland, Dec. 14, 2008

Quarter -

	21 vs. N.Y. Jets, Oct. 29, 1978
	21 at Miami, Dec. 15, 1974
2nd:	35 at N.Y. Jets, Nov. 22, 2012
	35 vs. Tennessee, Oct. 18, 2009
3rd:	24 vs. Miami, Dec. 14, 2014
	22 vs. Dallas Texans, Nov. 18, 1960
4th:	31 at Buffalo, Sept. 30, 2012

Game. Both Teams Combined -

86	NE 55, vs. PIT 31, Nov. 3, 2013
	at BOS 43, OAK 43 (tie), Oct. 16, 1964
84	NE 46, at BAL 38, Oct. 6, 1996

28 vs. Pittsburgh, Nov. 3, 2013

04	NE 40, dl DAL 30, UCL. 0, 1990
83	NE 43, vs. KC 40, Oct. 14, 2018
	NF 59 IND 24 Nov 18 2012

SCORING

FEWEST POINTS SCORED

Season -	143	1982 (9 games
	149	1970
	181	1990
	192	1972
	205	1992

Game -

0	21 Times: Most Recent:
	vs. Buffalo 16, Patriots 0, Oct. 2, 2016

Game, Both Teams Combined -

3	at NE 3, MIA 0, Dec. 12, 1982
6	NYJ 6, at NE 0, Nov. 28, 1993
	IND 6 at NE 0 Doc 6 1002

7 HOU 7, at NE 0, Sept. 21, 1975

GREATEST MARGIN OF VICTORY

Game -

59	at NE 59, TEN 0, Oct. 18, 2009
53	at NE 56, NYJ 3, Sept. 9, 1979
46	NE 56, at BUF 10, Nov. 18, 2007

45 at NE 52, WAS 7, Oct. 28, 2007

GREATEST MARGIN OF DEFEAT

Game -

52	at MIA 52, NE 0, Nov. 12, 1972
42	at GB (Mil.) 45, NE 3, Oct. 9, 1988
38	at NYJ 45, NE 7, Sept. 26, 1993
	at CIN 45, NE 7, Dec. 20, 1970
	at MIA 41, NE 3, Oct. 17, 1971

MOST TOUCHDOWNS

Season –	75	2007
	67	2012
	65	2010
	61	2011
	52	2015, 2014, 1980, 1961

Game –

8	vs. Indianapolis. Nov. 18, 2012
	vs. Tennessee, Oct. 18, 2009
	at Buffalo, Nov. 18, 2007
	vs. N.Y. Jets, Sept 9, 1979
	vs. N.Y. Jets, Oct. 29, 1978
7	Eight times. Most recent:

MOST NON-OFFENSIVE TOUCHDOWNS

Season –

2010	(4 Int, 2 KO,	1PR, 1bloc	ked FG, 1 Fum
1961	2 Int, 2 KO,	2 blocked	punts, 3 Fum

vs. Pittsburgh, Nov. 3, 2013

MOST TWO-POINT CONVERSIONS

Season –	4	1996, 1960
	3	2002, 1995, 1964

Game –

2 at Baltimore, Oct. 6, 1996

FEWEST TOUCHDOWNS

Season -	17	1982 (9 games)
	18	1970
	19	1990
	22	1991

MOST PATS

Season –	74	2007
	66	2012
	62	2010

FEWEST PATS

Season –	15	1982 (9 games)
	17	1970
	19	1990, 1991
	22	1992

MOST FGs ATTEMPTED

NOSI F	93 A	IIEMPIED
Season –	41	2013, 1986
	40	2008, 1989, 2017
	39	1998, 1964
	38	1963

Game -

7	vs. IND Dec. 3,1989
	at CIN, Nov. 16, 1969
	at BUF, Sept. 24, 1967
	at SD, Sept. 20, 1964
6	vs. LAC, Oct. 29, 2017
	vs. JAX, Sept, 22, 1996
	vs. HOU, Dec. 18, 1965
	vs. DEN, Oct. 4, 1964
	vs. NYJ, Sept. 27, 1964

FEWEST FGs ATTEMPTED

Season –	13	1982 (9 games)
	16	1972
	17	1975, 1992
	21	1971 1977

MOST FGs MADE

IUSI F	98 IVI	ADE	
eason –	38	2013	
	37	2017	
	36	2008	
	35	2014	
	33	2015	
	32	1986	

Game -

6	at Denver, Oct. 4, 1964
5	5 Times. Most Recent:
	vs. Kansas City, Oct. 14, 2018

FEWEST FGs MADE

Season –	8	1982 (9 gm), 1972 1970, 1960
	9	1983, 1975
	11	1992

LONGEST DRIVES

Most Plays –

19	vs. Buttalo, Nov. 9, 2008
	19-92, 9:08, TD
	at N.Y. Jets, Sept. 15, 2002
	19-70, 6:40, FG
18	at Indianapolis Oct 22 2000

18 at Indianapolis, Oct. 22, 2000 18-89, 8:43, TD Buffalo, Dec. 13, 1981, 18-64, 8:05, FG

FIRST DOWNS

MOST TOTAL FIRST DOWNS

Season –	444	2012*
	399	2011
	393	2007
	389	2017
	378	2013
	373	2009

Game -

35	vs. Jacksonville, Sept 27, 2015
	vs. Denver, Oct. 7, 2012
34	vs. Washington, Oct. 28, 2007
13	at Indianapolis Nov 16, 2014

3 vs. Pittsburgh, Nov. 3, 2013 at Buffalo, Sept. 30, 2012 at Baltimore, Sept. 23, 2012

FEWEST TOTAL FIRST DOWNS

Season –	146 166 181 184 190	1982 (9 games) 1969 1968 1970 1971
Game – 5	vs. N.Y	'. Jets. Sept. 19. 1982

5	vs. N.Y. Jets, Sept. 19, 1982
	at N.Y. Jets, Nov. 22, 1970
6	vs. N.O., Nov. 8, 1992
	at K.C., Oct. 11, 1970
	vs. K.C., Nov. 21, 1969

MOST RUSHING FIRST DOWNS

Season –	181	1978*	
	151	2012	
	150	1976	
	145	2008	
	139	1980	

Game -

21	vs. Denver, Nov. 28, 1976
19	at Buffalo, Sept. 30, 2012
18	vs. Denver, Oct. 7, 2012
	vs. N.Y. Jets, Oct. 18, 1976
17	at Indianapolis, Nov. 16, 2014
	vs. Buffalo, Dec. 10, 1978
	at Buffalo, Nov. 5, 1978

FEWEST R	USHII	NG FIRST DOWNS
Season –	55	1965
	63	1970
	64	1969
	65	1990
	66	1964
Game _		

0	at Pittsburgh, Oct. 31, 2004 at New Orleans, Nov. 30, 1986
	at Buffalo, Oct. 26, 1980 at N.Y. Jets. Nov. 22, 1970
	dt N.T. Jets, NOV. 22, 1970

22 times. Most recent: vs. Houston Sept. 24, 2017

MOST PASSING FIRST DOWNS 262 2011

	256	2012
	243	1994, 2007
	232	2017
	229	2015
	228	2014
	225	2013
ie –		
25	va Chi	50 00 Oct 26 2014

Gam

Season –

25	vs. Cilicago, Oct. 26, 2014
23	vs. San Diego, Sept. 18, 2011
22	vs. Detroit, Nov. 23, 2014
	vs. Denver, Nov. 2, 2014
	vs. San Francisco, Dec. 16, 2012
	vs. Buffalo, Sept. 14, 2009
	at Cincinnati, Sept 18, 1994
	vs Minnesota Nov 13 1994

FEWEST PASSING FIRST DOWNS

son –	63	1982 (nine game
	87	1969
	94	1971, 1968
	95	1976
	98	1970

FEWEST PASSING FIRST DOWNS

(CONT.)

Game at Miami, Dec. 8, 1968 at Tampa Bay, Dec. 12, 1976

vs. New Orleans, Dec. 4, 1983 vs. Miami, Dec. 12, 1982

MOST PENALTY FIRST DOWNS

	-	i i intoi Dollino
Season –	50	2017
	43	2013
	39	2016
	37	2014, 2012, 2009
	35	1986
	3/1	10.20

Game

_	
8	at Baltimore, Sept. 23, 2012
7	at Houston, Sept. 19, 1965
6	3 times. Most Recent:
	vs. N.Y. Jets, Dec. 31, 2017
5	21 times. Most Recent:
	vs. Miami, Nov. 26, 2017

FEWEST PENALTY FIRST DOWNS

Season –	9	1982 (nine games)
	11	1971, 1991
	14	1977, 1992
	15	1969, 1976, 1985

Game -

Many times. Most recent: at Tennessee, Nov. 11, 2018

MOST OFFENSIVE PLAYS

Season -	94 at Pittsburgh, Dec. 17, 1989		
	92 vs. San Francisco, Dec. 16, 2012		
	at Houston, Nov. 23, 2003		
	89 vs. Denver, Oct. 7, 2012		
	at Buffalo, Sept. 8, 2013		

*NFL Record

TOTAL NET YARDS

MOST TOTAL NET YARDS

MOSI I	UIAL	NEI	IA
Season –	6,848	2011	
	6,846	2012	
	6,580	2007	
	6,357	2009	
	6,307	2017	
	6,295	2018	

Game -

622 at Miami, Sept. 12, 2011 619 vs. Tennessee, Oct. 18, 2009 610 vs. Pittsburgh, Nov. 3, 2013 597 vs. N.Y. Jets, Sept. 9, 1979 580 at Buffalo, Sept. 30, 2012 555 at New Orleans, Sept. 17, 2017

FEWEST TOTAL NET YARDS

2,626	1970
2,633	1982 (9 games)
3,127	1968
3,419	1969
3,556	1971
	2,633 3,127 3,419

Game

<u> </u>	
57	vs. N.Y. Jets, Sept. 19, 1982
80	at N.Y. Jets, Nov. 22, 1970
82	vs. Kansas City, Sept. 21, 1969
83	vs. Oakland, Oct. 22, 1967
80	at N.Y. Jets, Nov. 22, 1970

MOST RU	JSHII	NG ATTEMP
Season –	671	1978
	604	1979
	603	1977
	591	1976
	588	1980, 1988

Game -

62	vs. Denver, Nov. 28, 1976 (332 yds)
60	at Seattle, Dec. 19, 1982 (249)
58	vs. Indianapolis, Dec. 26, 1993 (257)
	Four times. Most recent:
55	vs. Seattle, Dec. 4, 1988 (171)
54	Four Times, Most Recent:

vs. Denver, Oct. 7, 2012

FEWEST RUSHING ATTEMPTS

Season –	324	1982 (9 games)
	334	1970
	365	1960
	367	1969
	373	1965
	381	1964

Game -

Season -

6 at Pittsburgh, Oct. 31, 2004 (5 yds) 9 vs. N.Y. Jets, Oct. 25, 2015 (16) vs. Pittsburgh, Dec. 9, 2007 (22) vs. Denver, Nov. 17, 1996 (17)

1995

MOST RUSHING YARDS

Season –	3,165 1978*
	2,948 1976
	2,605 1983
	2,331 1985
	2,303 1977

Game

_	
332	vs. Denver, Nov. 28, 1976
330	vs. N.Y. Jets, Oct. 18, 1976
328	vs. N.Y. Jets, Sept. 18, 1983
296	vs. Oakland, Oct. 3, 1976
281	vs. Oakland, Oct. 30, 1966
	vs. Cincinnati, Dec. 22, 1985

FEWEST RUSHING YARDS

Season –	1,040	1970	
	1,117	1965	
	1,332	1994	
	1,347	1982 (9 games)	
	1,361	1964	

Game -2

5

vs. Houston, Nov. 25, 1960 (14) 16 vs. N.Y. Jets Oct. 25, 2015 (9) vs. Denver, Nov. 17, 1996 (9) vs. N.Y. Jets, Oct. 12, 1986 (10) vs. Washington, Sept. 23, 1984 (11) at L.A. Chargers, Oct. 28, 1960 (24)

at N.O., Nov. 30, 1986 (18 att)

at Pittsburgh, Oct. 31, 2004 (6)

MOST RUSHING TOUCHDOWNS

			-
Season –	30	1978	
	25	2012	
	24	1976	
	23	1981	
	21	2008, 1974	

Game -

Nine Times Most Recent: vs. Jacksonville, Sept. 27, 2015

FEWEST RUSHING TOUCHDOWNS

Season –	3	1982 (9 games)
	4	1990
	6	1997, 1992
	7	1971
	8	1968 1965

*NFL Record

PASSING

MOST PASS ATTEMPTS 699 1994 686

	641	2012
	629	2015
	628	2013, 1996
Game –		
70	vc MII	N. Nov. 13. 1994*
70	VS. IVIII	N, INOV. 15, 1994
65	vs. SF,	Dec. 16, 2012
60	at PIT,	Dec. 16, 1995
59	at BUF	Sept. 20, 2015
	vs. DE	N, Oct. 8, 1995
	vs. NO	, Nov. 12, 1989
58	at SEA	, Oct. 14, 2012

FEWEST PASS ATTEMPTS

187	1982 (9 games)
305	1977
309	1976
330	1971
338	1969
	305 309 330

Game -

5	vs. Miami, Dec. 12, 1982 (2 cmp
8	at Buffalo, Dec. 28, 2008 (6

9 vs. Miami, Nov. 9, 1969 (2) 10 Three times. Most recent:

vs. Seattle, Dec. 4, 1988 (5) Four Times. Most Recent: vs. Indianapolis, Dec. 26, 1993 (9)

1

Game -

45 vs. MIN, Nov. 13, 1994* vs. BUF, Sept. 14, 2009 vs. KC, Sept. 22, 2002 at PIT, Dec. 16, 1995 at BUF Sept. 20, 2015 vs. DET, Nov. 23, 2014 vs. TEN. Oct. 18, 2009

36 5 Times. Most Recent: vs. SF, Dec. 16, 2012

FEWEST	COM	IPLETIONS
Season -	93	1982 (9 games)
	146	1976
	159	1971
	160	1977, 1968
	162	1969
Game -		

vs. Miami, Dec. 12, 1982 (5 att.) vs. Miami, Nov. 9, 1969 (9)

vs. New Orleans, Dec. 4, 1983 (10) at Cleveland, Nov. 21, 1982 (11) Four times, Most recent:

vs. Buffalo, Oct. 11, 1987 (13) Seven times. Most Recent: vs. Seattle, Dec. 4, 1988 (10)

MOST NET PASSING YARDS

Season –	5,084	2011
	4,731	2007
	4,662	2012
	4,587	2015
	4,444	1994
	4,436	2009

Game -

516 at MIA on Sept. 12, 2011 451 at BUF, Sept. 20, 2015 436 at NO. Sept. 17, 2017 426 vs. TEN, Oct. 18, 2009 vs. MIN, Nov. 13, 1994 425 vs. SF. Dec. 16, 2012 418 at MIA, Sept. 4, 1994

FEWEST NET PASSING YARDS

Season –	1,286	1982 (9 games)
	1,586	1970
	1,746	1976
	1,765	1968
	1,887	1971

Game -

vs. N.Y. Jets, Sept. 19, 1982 vs. Miami, Dec. 12, 1982 13 15 at Atlanta, Nov. 29, 1992

vs. New Orleans, Dec. 4, 1983 at Miami, Dec. 8, 1968

*NFL Record

OLICHDOWN PASSES MOST HAD INTERCEPTED

MOST TO	DUCH	DOWN PASS
Season –	50	2007
	39	2011
	37	2010
	36	2015
	34	2014, 2012
	32	2016, 2017

Game -

vs. Tennessee, Oct. 18, 2009 at Miami, Oct. 21, 2007 vs. N.Y. Jets, Sept. 9, 1979 Eight times. Most recent: vs. Houston, Sept. 24, 2017

FEWEST	rouc	HDOWN PASSE	ł
Season –	7	1970	
	10	1972	
	11	1991	
	12	1988, 1982	
	13	1992, 1973	

1992

1968

1988

Six times, Most recent:

vs. NYJ, Sept. 12, 2013

11 Times. Most Recent:

at DEN, Nov. 29, 2015

2000, 1999

1990, 1986, 1985, 1984

PASSING (CONT.)

MOSI H	AD II	NIERCEPIED
Season -	34	1981
	33	1968
	32	1967
	29	1965, 1963
	28	1988, 1975, 1972, 1970

Game -

at Denver, Sept. 3, 1967 vs. Buffalo, Dec. 9, 1967 at Kansas City, Oct. 11, 1970 at San Francisco, Nov. 30, 1980

FEWEST HAD INTERCEPTED

Season –	2	2016*
	5	2010
	7	2015
	8	2017
	9	2014, 2012, 2007,
		1982 (9 gms)
	11	2018, 2013, 2008

PUNTING

MOST PUNTING YARDS

	4 227 4002
Season –	4,227 1992
	3,953 1985
	3,904 1984
	3,831 1968
	3,798 2000

Game -

514	vs. NYJ, Sept. 12, 2013
	at CHI, Sept. 15, 1985
479	at DAL, Nov. 22, 1984
450	at DEN, Nov. 29, 2015
436	at OAK, Oct. 6, 1968
429	at OAK, Nov. 1, 1981

1,821 2007 2,137 1978 2,140 1982 (9 games) 2,200 2008 2,221 2009

FEWEST PUNTING YARDS

FEWEST PUNTS Season - 45 2007

MOST PUNTS 103

100

92

91

90

Season -

Game -

11

10

49	9 19	82 (9 games)
50) 20	800
56	5 20	004
57	7 20	011, 2009
58	3 20	010, 2017
61	20	012, 1978, 1973

Game -

Five times. Most recent: vs. KC, Oct. 14, 2018 29 times. Most Recent: 1 vs. Buffalo, Dec. 24, 2017

Season -

Game -Five times. Most recent: vs. KC, Oct. 14, 2018

2.297 1973

PUNT RETURNS

MOST PUNT RETURNS

60	1980
52	1996
51	1993
50	2003
48	1999, 1984, 1976
	52 51 50

Game -

at Pittsburgh, Dec. 5, 1993 at Green Bay, Nov. 19, 2006 vs. N.Y. Jets, Dec. 10, 1995 vs. Green Bay, Oct. 2, 1994 at Dallas, Nov. 22, 1984 vs. Miami, Oct. 12, 1980 vs. Houston, Nov. 5, 1967

FEWEST	PU	NT RETURNS
Season -	16	1982 (9 games)
	17	1972
	23	1969
	24	1966
	25	1987

I YARDS

MOST PU	INTR	ETURN	YAR
Season –	628	1976	
	588	1996	
	562	2000	
	533	1974	
	530	1985	

MOST S	ACKS	SALLOWED
Season –	66	1984 (454 yards)
	65	1992 (458 yards)
	63	1991 (436 yards)
	58	1990 (443 yards)
	56	1999 (349 yards)
Game -		

at Dallas, Nov. 22, 1984 (57 yds)

FEWEST SACKS ALLOWED

Season –	14	1977 (155 yds)
	15	1982 (9 games-134 yds)
	18	2009 (104 yds)
	19	1976 (164 yds)
	21	2007 (128 yds),
		1974 (174 yds)

*NFL Record **Tied NFL Record

LIGHEST PUNTING AVERAGE

піспезі	PUNI	NG A
Season –	46.5	2011
	45.8	2013
	45.7	2014
	45.4	2015
	45.2	1997
	451	2018

Game (4 Punts Min.) -

55.6 at IND, Sept. 7, 1997 (5) 55.5 at JAX, Sept. 16, 2018 (4) 54.3 at DET, Sept. 25, 1994 (4) 52.6 at NYJ, Dec. 21, 2014 (5) 52.5 vs. NO. Oct. 13, 2013 (4)

LOWEST PUNTING AVERAGE

Season –	34.6	1977
	35.0	1978
	35.8	1960
	36.2	1979, 1974
	36.5	1966

MOST PUNT RETURN YARDS

		vs. Buffalo, Nov. 7, 1976 at Buffalo, Nov. 20, 1977
EWI	EST I	PUNT RETURN YARD

DS

Season –	37	1972
	134	1990
	138	1962
	139	1982
	143	1966

(CONT.)

ECORDS

PATRIOTS TEAM RECORDS

PUNT RETURNS (CONT.)

HIGHEST PUNT RETURN AVERAGE

Season – 13.4 2010 13.3 2001, 1974 13.1 1976 13.0 1961 12.6 1985 12.5 2000

LOWEST PUNT RETURN AVERAGE

Season – 2.2 1972 4.6 1990 5.3 1968, 1962 5.6 1965 5.8 2004.1971

MOST PUNT RETURN TOUCHDOWNS

1990

1967

1968

2005

vs. Buffalo, Dec. 9, 1967

at Dallas, Oct. 24, 1971

vs. N.Y. Jets, Sept. 22, 1968

vs. Oakland, Oct. 16, 1964

2002, 1995

Season - 2 2001, 1985, 1976

MOST KICKOFF RETURNS

77

75

73

71

70

Season -

Game -

MOST PUNT RETURN TOUCHDOWNS (CONT.)

Game -

vs. Denver, Nov. 2, 2014
vs. Indianapolis, Nov. 18, 2012
vs. Kansas City, Nov. 21, 2011
vs. Miami, Jan. 2, 2011
at Carolina, Jan. 6, 2002
vs. Cleveland, Dec. 9, 2001
vs. Tampa Bay, Sept. 3, 2000
at N.Y. Giants, Dec. 21, 1996
vs. Atlanta, Nov. 2, 1986
vs. Indianapolis, Nov. 10, 1985
at Buffalo, Sept. 22, 1985
vs. N.Y. Jets, Nov. 2, 1980
vs. Baltimore, Nov. 18, 1979
vs. Benver, Nov. 28, 1976

vs. Buffalo, Nov. 7, 1976

KICKOFF RETURNS

MOST KICKOFF RETURN YARDS

Season - 1,771 2002 1,691 1995 1,562 2008 1,553 2006 1,520 1975

Game -

248 vs. Miami, Sept. 21, 2008 245 at Dallas, Oct. 24, 1971 230 at Baltimore, Dec. 21, 1975 229 at Indianapolis, Nov. 30, 2003 236 at Houston, Doc. 18, 1960

FEWEST KICKOFF RETURNS Segren 25 2045 FEWEST KICKOFF RETURN YARDS

 Season –
 25
 2015

 26
 2019
 28

 2018, 2017
 1982 (9 games)

 29
 2016

 31
 2014

Game –

 23 Times. Most Recent: vs. N.Y. Jets, Dec. 30, 2018

226 at Houston, Dec. 18, 1960

 Season –
 469
 2015

 542
 2016

 575
 2019

 622
 2017

 646
 1982 (9 games)

PENALTIES

FEWEST PENALTIES (CONT.)

Game -

Game -

Many times. Most Recent: vs. N.Y. Jets, Dec. 30, 2018

vs. Kansas Citv. Oct. 14, 2018

at Cincinnati, Oct. 6, 2013

at New Orleans, Nov. 30, 2009

vs. St. Louis, Oct. 26, 2008 at Kansas City, Nov. 17, 1968

28 times. Most recent:

at Denver, Nov. 12, 2017

at Houston, Dec. 1, 2013

HIGHEST KICKOFF RETURN AVG.

Season – 27.0 2018 26.9 1977 26.8 2006 25.2 2008, 2007, 1997 24.2 1999

LOWEST KICKOFF RETURN AVG.

Season – 17.4 1993 17.8 1994 18.1 1990 18.3 1981

MOST KICKOFF RETURN TOUCHDOWNS

Season – 3 1977 2 2010, 2007, 2002, 1961

Game -

1 27 times, Most recent: at Chicago, Oct. 21, 2018

MOST PENALTIES

 Season –
 120
 2014

 114
 1985

 112
 1977

 111
 2003, 1992

 110
 2005

 108
 2002, 1998

Game -

at Minnesota, Sept. 14, 2014
 vs. Indianapolis, Sept. 19, 1999
 Six times, most recent:
 at Pittsburgh, Dec. 16, 2018

FEWEST PENALTIES

 Season
 50
 1973

 51
 1964

 52
 1982 (9 games), 1962

 57
 2008

 58
 1965

MOST PENALTY YARDS

Season - 1,080 2014 1,051 1992 998 2003 940 2006 931 1977

Game –

at Indianapolis, Sept. 19, 1999

FEWEST PENALTY YARDS

 Season –
 412
 1982 (9 games)

 447
 1964

 456
 1962

 468
 1993

 501
 2008

Game -

vs. Kansas City, Oct. 14, 2018 at Houston, Dec. 1, 2013 at Cincinnati, Oct. 6, 2013 at New Orleans, Nov. 30, 2009 vs. St. Louis, Oct. 26, 2008 at Kansas City, Nov. 17, 1968 vs. N.Y. Jets, Nov. 19, 1967 at Miami. Dec. 15, 2013

at Pittsburgh, Dec. 17, 2017
14 Times. Most Recent: at Denver. Nov. 12, 2017

MOST FUMBLES

51 1973 Season -47 1983 43 1992, 1975 37 1985, 1967 36 1987, 1962, 1960

Game -

vs. Baltimore, Oct. 7, 1973 6 11 times. Most Recent: vs. Denver, Nov. 24, 2013

FEWEST FUMBLES

2010 q Season -11 2012 13 2014. 2011. 2017. 2019 14 2015, 2012, 2007 15 1969

MOST FUMBLES RECOVERED

Season -43 1983 42 1987 39 1973 37 1991, 1975 Game -8 at Pittsburgh, Sept. 26, 1976

FUMBLES

FEWEST FUMBLES RECOVERED

Season -8 1982 (9 games) 9 2016 12 2000 2008, 2005, 1999, 1988 15 16 2015, 2007

MOST RETURNED FOR TD

Season -Δ 2012 3 2007, 2004, 1985, 1961

Game -

at N.Y. Jets. Nov. 22, 2012 at San Diego, Dec. 1, 1996 vs. Baltimore, Nov. 23, 1980

MOST OWN RECOVERED

Season -27 1983 26 1973

Game -

at Buffalo, Dec. 17, 2000 at Washington, Oct. 25, 1981 vs. Baltimore, Oct. 7, 1973

FEWEST OWN RECOVERED

4 2018 2010 Season -5 1970, 1969 6 2019 2015, 2012, 2008 7

MOST OPPONENT RECOVERED

Season -27 1976 24 1985 23 1979

Game -

at L.A. Rams, Dec. 11, 1983 at Pittsburgh, Sept. 26, 1976 at New Orleans, Nov. 30, 1986 vs. Denver, Nov. 6, 1966

FEWEST OPPONENT RECOVERED

7 2015, 1998 Season -2008, 2005, 1984 8 9 2014, 1993, 1965 10 2009, 1980, 1977, 1962, 2016

DEFENSE - NET YARDS ALLOWED

MOST NET YARDS ALLOWED

at L.A. Rams, Dec. 11, 1983

Season – 6 577 2011 5.972 2012 5.969 2013 5.864 2010 5,856 2017 5.827 1981

7

Game -

584 vs. Cincinnati, Dec. 7, 1986 552 vs. Miami, Oct. 21, 1984 540 vs. Houston, Oct. 13, 1961 537 vs. Kansas City, Sept. 7, 2017 528 at N.Y. Jets. Dec. 17, 1966 525 at Miami, Sept. 4, 1994

FEWEST NET YARDS ALLOWED

2,808 1982 (9 games) Season -3.638 1977 3.834 1963 4.022 1976 4,067 1974

Game -

vs. Seattle, Dec. 4, 1988 86 vs. Baltimore, Oct. 23, 1977 vs. Miami, Oct. 12, 1980 105 vs. N.Y. Jets, Sept. 20, 2019 112 vs. Houston, Dec. 18, 1965

SCORING ALLOWED

MOST POINTS ALLOWED

Season -446 1972, 1990 406 1968 391 1989 389 1967 377 1995

Game -

52 at Miami, Nov. 12, 1972 at Philadelphia, Nov. 4, 1990 at N.Y. Jets, Oct. 27, 1968 vs. Oakland, Oct. 22, 1967 vs. N.Y. Jets, Sept. 22, 1968 at N.Y. Jets, Sept. 26, 1993

FEWEST POINTS ALLOWED

Season (Points) -

157 1982 (9 games) 217 1977 2019 225 236 1976 237 2006 238 2003

Season (Average) -

14.1 2019 14.8 2006 14.9 2003 15.5 1977 15.6 2016

Game -

n

28 times, Most recent: at N.Y. Jets, Oct. 21, 2019 (33-0)

RUSHING ALLOWED

MOST RUSHES AGAINST

Season –	644	1981
	565	1990
	560	1973
	555	1975

Game -

58 vs. N.Y. Jets, Oct. 14, 1973 54 vs. Cleveland, Oct. 4, 1987 vs. St. Louis, Dec. 2, 1984 vs. Washington, Sept. 23, 1984 vs. N.Y. Jets, Oct. 15, 1972

FEWEST RUSHES AGAINST

Season –	310	1963
	315	1982 (9 games)
	350	1961
	356	1964

Game -

9 at N.Y. Jets, Sept. 15, 2002 10 at N.Y. Jets, Dec. 26, 2005 at Oakland, Sept. 22, 1963 at Oakland, Dec. 9, 1961 11

vs. Kansas City, Oct. 11, 1998 vs. Jacksonville, Sept. 22, 1996

MOST RUSHING YARDS ALLOWED

2,676 1990

2.950 1981 Season -2,850 1973 2,717 1972

Game -

360 vs. Buffalo, Sept. 16, 1973 349 vs. Buffalo, Dec. 14, 1975

FEWEST RUSHING YARDS ALLOWED

LIFESTA		IANDSALLON	-
Season –	1,041	1961	
	1,108	1963	
	1,135	1966	
	1,143	1964	
Game —			
2	at S.D.	Dec. 17, 1961	

14 at Buffalo, Dec. 11, 2005 14 vs. Kansas City, Oct. 11, 1998 15 vs. Miami, Oct. 29, 2015

at Indianapolis, Nov. 16, 2014 vs. Houston, Nov. 1, 1963

MOST RUSHING TOUCHDOWNS ALLOWED

Season -	29	1990	
	27	1972	
	22	1979, 1968	
	21	1960	

Game -

Season –

6 at N.Y. Jets, Oct. 27, 1968 5 at N.Y. Jets, Sept. 23, 1993 at G.B. (Mil.), Oct. 9, 1988

FEWEST RUSHING TOUCH

41	DOM	VNS ALLOWED
-	5	1991
	6	2014, 2009,
		1999, 2016, 2017
	7	2019, 2018, 2007
		2001, 1966
	8	2015, 2008,
		1998, 1977

PASSING ALLOWED

MOST ATTEMPTS AGAINST

Season –	619	2011, 1997
	618	2003
	611	2010
	605	2018
	596	2016, 2015, 1996

Game -

63 vs. Minnesota, Oct. 20, 1991 61 vs. Minnesota, Dec. 16, 1979 60 vs. Miami, Nov. 23, 1997 vs. N.Y. Giants, Oct. 12, 2003

FEWEST ATTEMPTS AGAINST

240	1973
267	1982 (9 games)
326	1972
334	1970
	267 326

Game -

7 at Buffalo, Dec. 9, 1973 vs. N.Y. Jets, Oct. 14, 1973 q vs. N.Y. Jets, Oct. 15, 1972

NED

MOST CO	MPLE1	'IONS A	LLOV
Season –	388	2010	
	386	2011	
	370	2018	
	369	2012	

368

Game -

38

37

vs. Indy, Nov. 21, 2010 vs. Miami, Nov. 23, 1997 vs. Baltimore, Dec. 12, 2016

2016, 1997

at Pittsburgh, Oct. 30, 2011 36 at Indianapolis, Oct. 20, 1996 at Denver, Oct. 11, 2009

vs. N.Y. Giants, Oct. 12, 2003 vs. Minnesota, Oct. 20, 1991 vs. Minnesota, Dec. 16, 1979

FEWEST COMPLETIONS ALLOWED

Season –	134	1973
	142	1982 (9 games)
	170	1971
	175	1972

Game -

vs. N.Y. Jets, Oct. 14, 1973 vs. Tennessee, Oct. 18, 2009 at Buffalo, Dec. 9, 1973

MOST PASSING YARDS ALLOWED

Season –	4,703	2011
	4,342	2012
	4,136	2010
	4,020	2017
	3,943	2018
	3 886	1005

MOST NET PASSING YARDS ALLOWED

Game -

456 at Miami, Sept. 4, 1994 448 vs. Houston, Oct. 13, 1961 429 vs. Denver, Nov. 2, 2014

FEWEST NET PASSING YARDS ALLOWED

Season -1.338 1973 1,519 1982 (9 games) 2.033 1977 2.154 1971

Game -

-7 vs. Tennessee, Oct. 18, 2009 0 vs. N.Y. Jets, Oct. 14, 1973 vs. N.Y. Jets, Oct. 10, 1971

MOST TD PASSES ALLOWED

Season -	29	2018, 1995
	28	1980, 1967
	27	2012, 2008, 1989, 1961

Game -5

at New Orleans, Nov. 30, 2009 at Miami, Sept. 4, 1994 vs. Oakland, Oct. 22, 1967 vs. Kansas City, Sept. 25, 1966

FFWEST TD PASSES ALLOWED

Season –	9	1982 (9 games)
	10	2006
	11	2003, 1973
	12	2019
	13	1988, 1979
	14	1997, 1985

MOST SACKS RECORDED (Sacks by Patriots defense)

Season –	66	1963 (626 yards)
	58	1977 (471 yards)
	57	1979 (512 yards)
	55	1984 (452 yards)
	51	1985 (334 yards)

Game -

11 at Oakland Sept. 22, 1963 (100 yds) 9 Five times, most recent: at Atlanta, Nov. 4, 2001 (47 yds)

FEWEST SACKS RECORDED

Season -	15	1972 (101 yards)
	20	1982 (9 games-172 yds)
		1981 (175 yards)
		1992 (114 yards)
	22	1969 (159 yards)
		1966 (209 vards)

MOST TOTAL ALLOWED

MOSI I	UIAL	ALLOV	
Season –	370	2011	
	348	2010	
	340	2012	
	338	2013	
	329	2014	
	328	1981	

Game -

35	vs. Buffalo, Nov. 11, 2012
33	vs. Miami, Nov. 23, 1997
	vs. Miami, Oct. 21, 1984

30 at Pittsburgh, Sept. 25, 1983 vs. N.Y. Jets, Sept. 19, 1982 vs. Minnesota, Dec. 16, 1979

FEWEST TOTAL ALLOWED

Season –	185	1982 (9 games)
	215	1977, 1973
	219	1967
	220	1962

Game -

2	vs. Seattle, Dec. 4, 1988
5	at Green Bay, Nov. 19, 2006
•	vs. Indianapolis, Nov. 11, 1990
	at Chicago, Oct. 14, 1979
	at N. Y. Jets, Nov. 22, 1970

FIRST DOWNS ALLOWED

MOST RUSHING

Season –	160	1981
	151	1990
	143	1972
	142	1973, 1969
_		

Game -

20	vs. N.Y. Jets, Sept. 19, 1982
	vs. Buffalo, Dec. 14, 1975
19	vs. N.Y. Jets. Oct. 15, 1972

FEWEST	RUS	HING
Season -	59	1963
	61	1967
	63	1964
	67	2006
Game —		
0	Six Times. Most Recent: vs. N.Y. Jets, Sept. 17, 2006	

MOST PASSING

Season –	245	2011
	226	2010
	208	2018, 2013, 1998
	207	2012
	204	2015, 2017
	199	1991

MOST PASSING (CONT.)

Game -

- 23 at Pittsburgh, Oct. 30, 2011 22 at Jacksonville, Sept. 16, 2018 at Pittsburgh, Nov. 14, 2010 vs. Indianapolis, Nov. 21, 2010 Six Times. Most Recent:
- vs. Indianapolis, Dec. 4, 2011 Six Times. Most Recent: vs. Indianapolis, Oct. 4, 2018

FEWEST PASSING

Season –	4	2018, 2010
	5	1970, 1969
	7	2015, 2012, 2008

MOST OPPONENT RECOVERED

eason –	67	1973
	88	1982 (9 games)
	105	1970
	111	1971, 1977

Game -

1	vs. Tennessee, Oct. 18, 2009
	vs. N.Y. Jets, Oct. 14, 1973
2	Nine Times. Most recent:
	vs. Seattle, Dec. 4, 1988

INTERCEPTIONS BY PATRIOTS

MOST INTERCEPTIONS

Season –	31	1964
	29	2003, 1963

25 2019, 2010, 1962, 1960 1998, 1980, 1974

Game -

at N.Y. Jets. Nov. 21, 1976 6 vs. N.Y. Jets, Sept. 27, 1964 vs. Houston, Nov. 1, 1963

FEWEST INTERCEPTIONS 0 1070

Jeuson –	0	1970
	10	2005, 2000, 1972
	12	2017, 2015, 1991, 1982
	13	2016, 1993, 1975, 1973

MOST INT RETURN YARDS

	*****		_
Season –	645	1963	
	505	1976	
	427	1985, 1964	4
	422	2001	
Game -			

204 vs. Houston, Nov. 1, 1963 166 vs. Indianapolis, Nov. 18, 2012 160 vs. Miami, Nov. 23, 1997 145 at N.Y. Jets, Nov. 21, 1976

FEWEST INT RETURN YARDS

Season –	85	2005
	93	1991
	104	2008
	105	1973

MOST INT RETURN TOUCHDOWNS

Season –	5	2003, 2001
	4	1997, 2010
	3	2019, 2009, 2007, 2002, 1998,
		1992, 1976, 1963, 1962

Game -

Nine times. Most Recent: vs. Indianapolis, Nov. 18, 2012

FEWEST PASSING

Season -4 2018, 2010 5 1970, 1969 7 2015, 2012, 2008

FEWEST INT RETURN TOUCHDOWNS

Season -

21 Times. Most Recent: 2017

ECORDS

PATRIOTS TEAM RECORDS

TAKEAWAYS BY PATRIOTS

MOST TAKEAWAYS

Season - 50 1976 (23 int, 27 fumbles)

- 48 1964 (31 int, 17 fumbles)
- 47 1985 (23 int, 24 fumbles)
- 45 1960 (25 int, 20 fumbles)
- 43 1979 (20 int, 23 fumbles) 1978 (22 int, 21 fumbles)
- 42 1987 (21 int, 21 fumbles) 1963 (29 int, 13 fumbles) 1961 (22 int, 20 fumbles)

Game -

- 10 at N.Y. Jets, Nov. 21, 1976
 - (7 int, 3 fumbles)
- 8 vs. Houston, Nov. 1, 1963 (6 int, 2 fumbles)
- 8 vs. Buffalo, Nov. 7, 1976(4 int, 4 fumbles)
- 7 at Buffalo on Dec. 26, 2010(3 int, 4 fumbles)
- 7 at LA Rams, Dec. 11, 1983 (1 int, 6 fumbles)
- 7 vs. Denver, Nov. 6, 1966 (2 int. 5 fumbles)
- vs. N.Y. Jets, Sept. 27, 1964 (6 int, 1 fumbles)

HIGHEST TURNOVER DIFFERENTIAL

Season -

- +28 2010
 - (38 forced turnovers, 10 turnovers)
- +25 2012
 - (41 forced turnovers, 16 turnovers)
- +21 2019 (36 forced turnovers, 15 turnovers)
 - 2011
 - (34 forced turnovers, 17 turnovers) 2003
 - (41 forced turnovers, 24 turnovers)

(41 forced turnovers, 24 turnovers)

MISCELLANEOUS SCORING

DEFENSIVE TOUCHDOWNS

Season –

- 6 200
 - (3 int returns, 3 fumble returns)
 - (5 int returns, 1 fumble return)
- 2019
 - (3 int returns, 2 fumble returns)
 - (2 int returns, 3 fumble returns)
 - (4 int returns, 1 fumble return)
 - 2001
 - (5 int returns)
 - 1992
 - (3 int returns, 2 fumble returns)
 - 1961
 - (2 int returns, 3 fumble returns)

NON-OFFENSIVE TOUCHDOWNS

Season - 9

9 2010

(4 int returns, 2 KO returns, 1 punt return, 1 blocked FG return, 1 fumble return)

(2 int returns, 2 KO returns, 2 blocked punt returns, 3 fumble returns)

PATRIOTS NFL RECORDS

CONSECUTIVE RECORDS

CONSECUTIVE VICTORIES (INCLUDING PLAYOFFS)

21 Oct. 5, 2003 to Oct. 24, 2004

CONSECUTIVE OVERTIME VICTORIES

8 Dec. 17, 2000 to Nov. 23, 2003

CONSECUTIVE PLAYOFF VICTORIES

10 Jan. 19, 2002 to Jan. 7, 2006

CONSECUTIVE PATS CONVERTED

478 Stephen Gostkowski, Dec. 31, 2006 to Oct. 16, 2016

VICTORIES/SCORING

MOST VICTORIES

Season – 16 2007

MOST CONSECUTIVE VICTORIES

Single Season -16 2007

MOST CONSECUTIVE VICTORIES TO

16 2007

START A SEASON

MOST CONSEC. VICTORIES TO END A SEASON

16 2007

MOST 14-WIN SEASONS

5 (2003, 2004, 2007, 2010, 2016)

MOST POINTS IN A SHUTOUT VICTORY

59 vs. Tennessee, Oct. 18, 2009**

MOST CONSECUTIVE QUARTERS WITH POINTS SCORED

38 Sept. 10-Nov. 23, 2015

**Tied NFL Record since AFL-NFL merger

PASSING

MOST PASS ATTEMPTS

Game -

70 Drew Bledsoe vs. Minnesota, Nov. 13, 1994

MOST ATTEMPTS, NO INTERCEPTIONS

70 Drew Bledsoe vs. Minnesota, Nov. 13, 1994

MOST PASS COMPLETIONS

Game -

45 Drew Bledsoe vs. Minnesota, Nov. 13, 1994

LONGEST PASS COMPLETION

99t Tom Brady at Miami, Sept. 12, 2011 (to Wes Welker)**

MOST TOUCHDOWN PASSES

Quarter -

5 Tom Brady vs. Tennessee, Oct. 18, 2009 (2nd Qtr)

FEWEST PASSES INTERCEPTED

Season -

2 2016

**Tied NFL Record

MOST RUSHING FIRST DOWNS

Season -121

1978

RUSHING

RECEIVING

MOST RUSHING YARDS

Season -1978 3.165

LONGEST RECEPTION

Wes Welker at Miami, Sept. 12, 2011**

MOST TOUCHDOWN RECEPTIONS

Season -23

Randy Moss, 2007

MOST TOUCHDOWN RECEPTIONS BY A TIGHT END Season -

Rob Gronkowski, 2011

MOST TOUCHDOWN RECEPTIONS

Quarter -3

Randy Moss, 2007

MOST TOUCHDOWNS BY A TIGHT END

Season -

Rob Gronkowski, 2011

MOST GAMES WITH TWO OR MORE TOUCHDOWN RECEPTIONS

Season -

8 Randy Moss, 2007

**Tied NFI Record

RECEIVING

MOST OPPONENT FUMBLE RECOVERIES

Game -

Steve Nelson vs. Philadelphia, Oct. 8, 1978

FEWEST TURNOVERS

Season -

2010**

MOST FIRST DOWNS

Season -

444 2012

MOST FIRST DOWNS BY PENALTY Season -

2017 50

MOST OFFENSIVE PLAYS FROM SCRIMMAGE (TOP 3)


Season -

1,199 (1994) 1,191 (2012)

1.187 (1995) **Tied NFL Record

TOGETHER WE CAN TACKLE ANYTHING.

Because cheering for our favorite team has the power to connect us all.





What would you like the power to do?®

Official Bank of the New England Patriots



The Patriots have played in 58 playoff games during their 60-year history, compiling an overall playoff record of 37-21. The Patriots won an NFL-record 10 consecutive playoff games from the 2001 season to the 2005 season. Since Robert Kraft purchased the Patriots in 1994, the team is 33-15 in the playoffs, and its 33 playoff victories are the most in the NFL over that span. **ALL-TIME PLAYOFF RESULTS (37-21)**

Date	Round		Opponent	W/L	Score	PATRIOTS PLAY	OFF SEAS	ONS (27)
12/28/63 01/05/64	AFL Championship	at at	Buffalo	W L	26-8 10-51	Year How	Qualified	Record
12/18/76	AFL Championship AFC Divisional	at	San Diego Oakland	Ĺ	21-24		nampions	1-1
12/31/78	AFC Divisional	αι	Houston	ì	14-31	1976 Wild C		0-1
01/08/83	First Round Playoff	at	Miami	Ĭ.	13-28		nampions	0-1
12/28/85	AFC Wild Card	at	N.Y. Jets	W	26-14		m Format	0-1
01/05/86	AFC Divisional	at	L.A. Raiders	W	27-20	1985 Wild C		3-1
01/12/86	AFC Championship	at	Miami	W	31-14	1986 Div. Cl	nampions	0-1
01/26/86	Super Bowl XX	*	Chicago	Ļ	10-46	1994 Wild C		0-1
01/04/87	AFC Divisional	at	Denver	Ļ	17-22		nampions	2-1
01/01/95	AFC Wild Card	at	Cleveland	L W	13-20		nampions	1-1
01/05/97 01/12/97	AFC Divisional AFC Championship		Pittsburgh Jacksonville	W	28-3 20-6	1998 Wild C	ard	0-1
01/26/97	Super Bowl XXXI	*	Green Bay	Ľ	21-35	2001 Div. Cl	nampions	3-0
12/28/97	AFC Wild Card		Miami	w	17-3	2003 Div. Cl	nampions	3-0
01/03/98	AFC Divisional	at	Pittsburgh	Ë	6-7		nampions	3-0
01/03/99	AFC Wild Card	at	Jacksonville	L	10-25		nampions	1-1
01/19/02	AFC Divisional		Oakland	W	16-13 ot		nampions	2-1
01/27/02	AFC Championship	at	Pittsburgh	W	24-17		nampions	2-1
02/03/02	Super Bowl XXXVI	Ψ.	St. Louis	W	20-17		nampions	0-1
01/10/04 01/18/04	AFC Championship		Tennessee Indianapolis	W	17-14 24-14		nampions	0-1
02/01/04	AFC Championship Super Bowl XXXVIII	*	Carolina	W	32-29		nampions	2-1
01/16/05	AFC Divisional		Indianapolis	W	20-3		nampions	1-1
01/23/05	AFC Championship	at	Pittsburgh	W	41-27		nampions	1-1
02/06/05	Super Bowl XXXIX	*	Philadelphia	W	24-21		nampions	3-0
01/07/06	AFC Wild Card		Jacksonville	W	28-3		nampions	1-1
01/14/06	AFC Divisional	at	Denver	L,	13-27		nampions	3-0 2-1
01/07/07	AFC Wild Card		N.Y. Jets	W	37-16		nampions	2-1 3-0
01/14/07 01/21/07	AFC Championship	at at	San Diego	W	24-21 34-38		nampions nampions	0-1
01/12/08	AFC Championship AFC Divisional	αι	Indianapolis Jacksonville	W	31-20	2019 DIV. CI	iaiiipioiis	0-1
01/20/08	AFC Championship	*	San Diego	W	21-12	NFL PLAY	OFF RECOR	PDS
02/03/08 01/10/10	Super Bowl XLII AFC Wild Card	*	N.Y. Giants Baltimore	L	14-17 14-33	(Minimum 15 P	ostseason G	
01/16/11	AFC Divisional		N.Y. Jets	Ĺ	21-28	Team	W L	Pct.
01/14/12	AFC Divisional		Denver	W	45-10	New England Patriots		
01/22/12	AFC Championship		Baltimore	W	23-20	Baltimore Ravens	15 9	.625
02/05/12	Super Bowl XLVI	*	N.Y. Giants	L.	17-21	Green Bay Packers	34 22	
01/13/13	AFC Divisional		Houston	W	41-28	San Francisco 49ers	30 20	
01/20/13 01/11/14	AFC Championship AFC Divisional		Baltimore Indianapolis	L W	13-28 43-22	Pittsburgh Steelers	36 25	
01/11/14	AFC Championship	at	Denver	L	16-26	Oakland/LA Raiders	25 19	.568
01/10/15	AFC Divisional	ut	Baltimore	w	35-31	Dallas Cowboys	35 28	
01/18/15	AFC Championship		Indianapolis	W	45-7	Denver Broncos	23 19 23 19	.548 .548
02/01/15	Super Bowl XLIX	*	Seattle	W	28-24	Washington Redskins	23 19	.548
01/16/16	AFC Divisional		Kansas City	W	27-20	MOST PLAYOFF	MINIC IN A	DECADE
01/24/16	AFC Championship	at	Denver	L	18-20			
01/14/17 01/22/17	AFC Divisional AFC Championship		Houston Pittsburgh	W	34-16 36-17	Team	Decade	Wins
02/05/17	Super Bowl LI	*	Atlanta	W	34-28 ot	New England Patriots		16
01/13/18	AFC Divisional		Tennessee	W	35-14	New England Patriots		14
01/21/18	AFC Championship		Jacksonville	W	24-20	Dallas Cowboys	1970s	14
02/04/18	Super Bowl LII	*	Philadelphia	Ë	33-41	Pittsburgh Steelers	1970s	14
01/13/19	AFC Divisional		L.A. Chargers		41-28	San Francisco 49ers	1980s	13
01/20/19	AFC Championship	at	Kansas City	W	37-31 ot	Dallas Cowboys	1990s 1980s	12 11
02/03/19 01/04/20	Super Bowl LIII AFC Wild Card		L.A. Rams	W	13-3 13-20	Washington Redskins Buffalo Bills	1980s 1990s	10
	Super Bowls		Tennessee	L	13-20	Pittsburgh Steelers	2000s	10
Mediai Site	. Juper Bowis					i ittaburgii atecieis	20003	10

The Patriots are 23-4 at home in the playoffs in their history. Twenty-seven of the franchise's 28 home playoff games have been played since Robert Kraft bought the team in 1994. NFL'S LONGEST HOME PLAYOFF WINNING STREAKS



Super Bowl XXXVI



Super Bowl XXXIX



Super Bowl XLIX



Super Bowl LI



Super Bowl XXXVIII



Super Bowl LIII



INDIVIDUAL PLAYOFF RECORDS

SERVICE

GAMES PLAYED

Career -

- Tom Brady (2001, 03-07, 09-19)
- 28 Stephen Gostkowski (2006-07, 09, 11-18)
- 24 Matthew Slater (2009-19)
- 22 Tedy Bruschi (1996-98, 2001, 03-07) Patrick Chung (2009-12,14-18) Devin McCourty (2010-18)
- 21 Vince Wilfork (2004-07, 09-12, 14)
- Troy Brown (1994, 96-98, 2001, 03-06) Matt Light (2001, 03-07, 09-11)

PLAYOFF SCORING

POINTS SCORED

Career -

- 205 Stephen Gostkowski (39 FGs, 88 PAT kicks)
- 117 Adam Vinatieri (26 FGs, 39 PAT kicks)
- 72 Rob Gronkowski (12 rec. TD)
- 50 James White (5 rush TD, 3 rec. TD, 1 two-point)
- 48 LeGarrette Blount (8 rush TD)

Game -

- LeGarrette Blount vs. IND, Jan. 11, 2014 (4 rush TD)
- 20 James White vs. ATL, Feb. 5, 2017 (2 rush TD, 1 rec. TD, 12-pt)
- 18 Dion Lewis vs. HOU, Jan. 14, 2017 (1 rush TD, 1 rec. TD, 1 ret. TD) LeGarrette Blount vs. IND, Jan. 18, 2015 (3 rush TD) Rob Gronkowski vs. DEN, Jan. 14, 2012 (3 rec. TD) Curtis Martin vs. PIT, Jan. 5, 1997 (3 rush TD) Sony Michel vs. LAC, Jan. 13, 2019 (3 rush TD) Shane Vereen vs. HOU, Jan. 13, 2013 (2 rec. TD, 1 rush TD)

TOUCHDOWNS

Career -

- 12 Rob Gronkowski (15 games) (12 rec. TD)
- 8 LeGarrette Blount (8 games) (8 rush TD)
- 8 James White (12 games) (5 rush TD, 3 rec. TD)
- 7 David Givens (8 games) (7 rec. TD)
- Julian Edelman (19 games) (5 rec., 1 Rush TD) Danny Amendola (13 games) (6 rec. TD) Tom Brady (41 games) (6 rush TD) Sony Michel (3 games) (6 rush TD)

PLAYOFF SCORING (CONT.)

TOUCHDOWNS (CONT.)

Game -

LeGarrette Blount vs. IND. Jan. 11, 2014 (4 rush TD) 3 Sony Michel vs. LAC, Jan. 13, 2019 (3 rush TD) James White vs. ATL, Feb. 5, 2017 (2 rush TD, 1 rec. TD) Dion Lewis vs. HOU, Jan. 14, 2017 (1 rush TD, 1 rec. TD, 1 ret. TD) LeGarrette Blount vs. IND, Jan. 18, 2015 (3 rush TD) Shane Vereen vs. HOU, Jan 13, 2013 (2 rec. TD, 1 rush TD) Rob Gronkowski vs. DEN, Jan. 14, 2012 (3 rec. TD) Curtis Martin vs. PIT, Jan. 5, 1997 (3 rush TD)

PLAYOFF FIELD GOALS

FIELD GOALS MADE

Career -

- 39 Stephen Gostkowski (28 games)
 - 26 Adam Vinatieri (17 games)
 - 9 Tony Franklin (5 games)
 - 5 Gino Cappelletti (2 games)

Game -

- Adam Vinatieri vs. IND, Jan. 18, 2004 (31, 25, 27,21,34)
- Tony Franklin at NYJ, Dec. 28, 1985 (33, 41, 20, 26) 4
- Gino Cappelletti at BUF, Dec. 28, 1963 (28,12, 33, 36) 3 Stephen Gostkowski vs. PIT, Jan. 22, 2017 (31,47,26) Stephen Gostkowski vs. BAL, Jan. 22, 2012 (29, 35, 24) Stephen Gostkowski at SD, Jan. 14, 2007 (50, 34, 31) Stephen Gostkowski vs. NYJ, Jan. 7, 2007 (20, 40, 28) Adam Vinatieri vs. OAK, Jan. 19, 2002 (23, 45, 23)

FIELD GOALS ATTEMPTED

Career -

- Stephen Gostkowski (28 games) 44
- 34 Adam Vinatieri (17 games)
- 11 Tony Franklin (5 games)
- 6 Gino Cappelletti (2 games)

Game -

- Adam Vinatieri, vs. IND, Jan. 18, 2004 (31, 25, 27, 21, 34)
 - Tony Franklin at NYJ, Dec. 28, 1985
 - (33, 41, 20, 41wl, 26)
 - Gino Cappelletti, at BUF, Dec. 28, 1963
 - (28, 12, 33, 36, 45s)

LONGEST FIELD GOALS

- 50 Stephen Gostkowski at SD, Jan. 14, 2007
 - Adam Vinatieri at PIT, Jan. 23, 2005 Adam Vinatieri vs. STL, Feb. 3, 2002

PLAYOFF RUSHING

RUSHING ATTEMPTS

Carpor -

- 120 Corey Dillon (8 games)
- 117 Antowain Smith (6 games)
- 111 LeGarrette Blount (8 games)
- 100
- Tom Brady (41 games) Laurence Maroney (7 games) 93

Game -

- 30 LeGarrette Blount vs. Indianapolis, Jan. 18, 2015
- 29 Sony Michel at Kansas City, Jan. 20, 2019
- 26 Antowain Smith vs. Carolina, Feb. 1, 2004
- Laurence Maroney vs. San Diego, Jan. 20, 2008 25
- - Sony Michel vs. LAC, Jan. 13, 2019 LeGarrette Blount vs. Indianapolis, Jan. 11, 2014 Corey Dillon at Pittsburgh, Jan. 23, 2005

RUSHING YARDS

Career -

- 508 Corey Dillon (8 games)
- 470 LeGarrette Blount (8 games) Antowain Smith (6 games) 456
- 425 Kevin Faulk (19 games)
- 369 Laurence Maroney (7 games)

Game -

- 166 LeGarrette Blount vs. Indianapolis, Jan. 11, 2014 Curtis Martin, vs. Pittsburgh, Jan. 5, 1997
- LeGarrette Blount vs. Indianapolis, Jan. 18, 2015 148
- 144 Corey Dillon vs. Indianapolis, Jan. 16, 2005
- 129 Sony Michel vs. LAC, Jan. 13, 2019

RUSHING YARDS

Most 100-yard Games -

LeGarrette Blount Craig James Lawrence Maroney Sonv Michel



INDIVIDUAL PLAYOFF RECORDS

PLAYOFF RUSHING (CONT.)

LONGEST RUSHES

- Curtis Martin vs. Pittsburgh, Jan. 5, 1997 73t LeGarrette Blount vs. Indianapolis, Jan. 11, 2014
- 45 Robert Weathers at Miami, Jan. 12, 1986

RUSHING TOUCHDOWNS

Career -

- LeGarrette Blount (8 games)
- Tom Brady (40 games) 6
- Sony Michel (3 games) 5 Curtis Martin (3 games)
- James White (12 games) Corey Dillon (8 games)

RUSHING TOUCHDOWNS (CONT.)

Game -

LeGarrette Blount vs. Indianapolis, Jan. 11, 2014 3 Sony Michel vs. L.A. Chargers, Jan. 13, 2019 LeGarrette Blount vs. Indianapolis, Jan. 18, 2015 Curtis Martin vs. Pittsburgh, Jan. 5, 1997

LONGEST RUSHING TOUCHDOWNS

- Curtis Martin vs. Pittsburgh, Jan. 5, 1997
- LeGarrette Blount vs. Indianapolis, Jan. 11, 2014

PLAYOFF PASSING

PASSING YARDS

Career -

- 11,388 Tom Brady (41 games)* 1,335 Drew Bledsoe (7 games) Steve Grogan (4 games) 571
 - Tony Eason (5 games) 561
 - Vito "Babe" Parilli (2 games)

Game -

- 505 Tom Brady vs. Philadelphia, Feb. 4, 2018*
- 466 Tom Brady vs. Atlanta, Feb. 5, 2017 384
- Tom Brady vs. Pittsburgh, Jan. 22, 2017 367
- Tom Brady vs. Baltimore, Jan. 10, 2015 363 Tom Brady vs. Denver, Jan. 14, 2012

Most 300-yard Games -

- Tom Brady
 - Vito "Babe" Parilli

PASSING ATTEMPTS

Career -

- 1.626 Tom Brady (41 games)* Drew Bledsoe (7 games) 252
- 95 Steve Grogan (4 games)
 - 72
 - Tony Eason (5 games) Vito "Babe" Parilli (2 games) 64

Game -

- 62 Tom Brady vs. Atlanta, Feb. 5, 2017* Tom Brady at Denver, Jan. 24, 2016
- 56
- 54 Tom Brady vs. Baltimore, Jan. 20, 2013
- 53 Tom Brady vs. Tennessee, Jan. 13, 2018
- 52 Tom Brady vs. Oakland, Jan. 19, 2002

PASSING COMPLETIONS

Career -

- 1.025 Tom Brady (41 games)*
- 129 Drew Bledsoe (7 games) 48
- Steve Grogan (4 games) 42 Tony Eason (5 games)

Game -

- 43 Tom Brady vs. Atlanta, Feb. 5, 2017*
- 37 Tom Brady vs. Seattle, Feb. 1, 2015
- 35 Tom Brady vs. Tennessee, Jan. 13, 2018
- 34 Tom Brady vs. L.A. Chargers, Jan. 13, 2019
 - Tom Brady vs. Baltimore, Jan. 10, 2015

COMPLETION PERCENTAGE

Career -

- 63.0 Tom Brady (41 games) (1,626-1,025)
- 58.3 Tony Eason (5 games) (72-42)
- Tom Owen (1 game) (22-12) 54.5
- 51.2 Drew Bledsoe (7 games) (252-129)
 - 50.5 Steve Grogan (4 games) (95-48)

COMPLETION PERCENTAGE (CONT.)

Game -

- Tom Brady vs. Jacksonville, Jan 12, 2008 (28-26)*
- Tony Eason at Miami, Jan. 12, 1986 (12-10) 83.0
- Tom Brady vs. L.A. Chargers, Jan. 13, 2019 (44-34) 77.3
- 76.5 Tom Brady vs. Denver, Jan. 14, 2012 (34-26)
- 76.2 Tom Brady vs. Pittsburgh, Jan. 22, 2017 (42-32)

PASSING TOUCHDOWNS

Career -

- Tom Brady (41 games)*
- Tony Eason (5 games) 7
- Drew Bledsoe (7 games) 6
- 3 Steve Grogan (4 games)
- Vito "Babe" Parilli (2 games)

Game -

- 6 Tom Brady vs. Denver, Jan. 14, 2012**
- Tom Brady vs. Seattle, Feb. 1, 2015 4

INTERCEPTIONS

Career -

- 35 Tom Brady (41 games)
 - 12 Drew Bledsoe (7 games)
 - 7 Steve Grogan (4 games)
 - Vito "Babe" Parilli (2 games)

Game -

- Drew Bledsoe vs. Green Bay, Jan. 26, 1997 4
- Drew Bledsoe at Cleveland, Jan. 1, 1995
- Tom Brady vs. Baltimore, Jan. 10, 2010 Tom Brady vs. San Diego, Jan. 20, 2008
 - Tom Brady at San Diego, Jan. 14, 2007

PASSER RATING

Career (Minimum 25 attempts) -

- 115.6 Tony Eason (5 games)
 - Tom Brady (41 games)
- 67.8 Vito "Babe" Parilli (2 games)
- 54.9 Drew Bledsoe (7 games) 50.4 Scott Zolak (2 games)

Game (Minimum 25 attempts) -

- 141.4 Tom Brady vs. Jacksonville, Jan. 12, 2008
- 137.6 Tom Brady vs. Denver, Jan. 14, 2012
- 132.0 Tony Eason at N.Y. Jets, Dec. 28, 1985
- 130.9 Tony Eason at Miami, Jan. 12, 1986 130.5 Tom Brady at Pittsburgh, Jan. 23, 2005
- ** Tied NFL Record

*NFL Record

PLAYOFF HISTORY

INDIVIDUAL PLAYOFF RECORDS

PLAYOFF RECEIVING

RECEPTIONS

Career –

- 118 Julian Edelman (19 games)
 - 81 Rob Gronkowski (16 games)
 - Wes Welker (9 games)Troy Brown (20 games)
 - 57 Danny Amendola (13 games)

Game -

- 15 James White vs. L.A. Chargers, Jan. 13, 2019*
- 14 James White vs. Atlanta, Feb. 5, 2017
- 11 Danny Amendola vs. Tennessee, Jan. 13, 2018 Shane Vereen vs. Seattle, Feb. 1, 2015 Wes Welker vs. N.Y. Giants. Feb. 3, 2008

Deion Branch vs. Philadelphia, Feb. 6, 2005

Double-Digit Reception Games -

- 3 Julian Edelman
- 2 Deion Branch James White

RECEIVING YARDS

Career -

- 1,442 Julian Edelman (19 games)
 - 1,163 Rob Gronkowski (16 games)
 - 852 Deion Branch (14 games)
 - 709 Danny Amendola (13 games)
 - 694 Troy Brown (20 games)

Game -

- 180 Chris Hogan vs. Pittsburgh, Jan. 22, 2017 (9 rec)
- 153 Deion Branch at Denver, Jan. 14, 2006 (8)
- 152 Danny Amendola vs. Philadelphia, Feb. 4, 2018 (8)
- 151 Julian Edelman vs. LAC, Jan. 13, 2019 (9)
- 145 Rob Gronkowski vs. Denver, Jan 14, 2012 (10)

RECEIVING YARDS (CONT.)

100-yard Receiving Games -

- 5 Julian Edelman
- 4 Deion Branch Rob Gronkowski
 - Wes Welker

TOUCHDOWN RECEPTIONS

Career -

3

- 12 Rob Gronkowski (16 games)
- 7 David Givens (8 games)
- 6 Danny Amendola (13 games)
- 5 Julian Edelman (19 games)
- Deion Branch (14 games) Chris Hogan (9 games) Wes Welker (9 games)

Game -

- 3 Rob Gronkowski vs. Denver, Jan. 14, 2012
- 2 Rob Gronkowski vs. Philadelphia, Feb. 4, 2018 Danny Amendola vs. Jacksonville, Jan. 21, 2018 Chris Hogan vs. Pittsburgh, Jan. 22, 2017 Rob Gronkowski vs. Kansas City, Jan. 16, 2016 Danny Amendola vs. Baltimore, Jan. 10, 2015 Julian Edelman vs. Baltimore, Jan. 10, 2010 Shane Vereen vs. Houston, Jan. 13, 2013 Benjamin Watson vs. Jacksonville, Jan. 12, 2008 Larry Garron at Buffalo. Dec. 28, 1963

LONGEST RECEPTIONS

73 Deion Branch from Tom Brady, at Denver, 1/14/06

Stanley Morgan at Denver, Jan. 4, 1987

- 63t Benjamin Watson from Tom Brady, vs. Jac., 1/7/06
- 61t Deion Branch from Tom Brady, vs. Denver, 1/14/12
- 60t Deion Branch from Tom Brady, at Pittsburgh, 1/23/05
- 59t Larry Garron from Babe Parilli, at Buffalo, 12/28/63

PLAYOFF SCRIMMAGE YARDS

SCRIMMAGE YARDS (RUSHING & RECEIVING) SCRIMMAGE YARDS (CONT.)

Career -

- 1,523 Julian Edelman (19 games) (81 rush, 1,442 rec.)
- 1,163 Rob Gronkowski (16 games) (0 rush, 1,163 rec.)
- 893 Deion Branch (14 games) (41 rush, 852 rec.)
- 837 Kevin Faulk (19 games) (425 rush, 412 rec.)
- 725 Danny Amendola (13 games) (16 rush, 709 rec.)
- Game -
 - 180 Chris Hogan vs. PIT, Jan. 22, 2017 (0 rush, 180 rec.)
 - 175 Curtis Martin vs. PIT, Jan. 5, 1997 (166 rush, 9 rec.)
 - 166 LeGarrete Blount vs. IND, Jan. 11, 2014 (166 rush)
 - 164 Larry Garron at BUF, Dec. 28, 1963 (44 rush, 120 rec.)
 - 162 Laurence Maroney vs. JAX, Jan. 12, 2008 (122 rush, 40 rec.)

PLAYOFF SACKS

SACKS

Career -

- 16.0 Willie McGinest (18 games)*
- 7.0 Mike Vrabel (17 games)
- 6.0 Rob Ninkovich (15 games)
- 5.5 Trey Flowers (9 games)
- 5.0 Jarvis Green (15 games)

Game -

- 4.5 Willie McGinest vs. Jacksonville, Jan. 7, 2006*
- 3.0 Garin Veris vs. N.Y. Jets. Dec. 28, 1985
- 3.0 Willie McGinest vs. Tennessee, Jan. 10, 2004
- 2.5 Trey Flowers vs. Atlanta, Feb. 5, 2017
- 2.5 Jarvis Green vs, Indianapolis, Jan. 18, 2004

* NFL Record

INDIVIDUAL PLAYOFF RECORDS

PLAYOFF INTERCEPTIONS

INTERCEPTIONS

Career -

- 7 Rodney Harrison (9 games)
- 5 Asante Samuel (14 games)
- Duron Harmon (17 games)
 Ty Law (12 games)
- 3 Fred Marion (6 games)

Game -

- 3 Tv Law vs. Indianapolis, Jan. 18, 2004
- 2 Alfonzo Dennard vs. Indianapolis, Jan. 11, 2014 Rodney Harrison vs. Philadelphia, Feb. 6, 2005 Eugene Wilson at Pittsburgh, Jan. 23, 2005 Ronnie Lippett at L.A. Raiders, Jan. 5, 1986 Bob Dee at Buffalo, Dec. 28, 1963 Ross O'Hanley at Buffalo, Dec. 28, 1963

INTERCEPTION RETURN YARDAGE

Career -

- 158 Asante Samuel (14 games)
- 118 Rodney Harrison (8 games)
- 73 Ty Law (12 games)
- 69 Fred Marion (6 games)
- 45 Jamie Collins (8 games)

INTERCEPTION RETURN YARDAGE (CONT.)

Game -

- 87 Rodney Harrison at Pittsburgh, Jan. 23, 2005 (1 int.)
- 73 Asante Samuel vs. Jacksonville, Jan. 7, 2006 (1)
- 47 Ty Law vs. St. Louis, Feb. 3, 2002 (1)
- 40 Todd Collins vs. Miami, Dec. 28, 1997 (1)
- 39 Asante Samuel at Indianapolis, Jan. 21, 2007 (1)

LONGEST INTERCEPTION RETURN

- 87 Rodney Harrison, at Pittsburgh, Jan. 23, 2005 (TD)
- 73 Asante Samuel, vs. Jacksonville, Jan. 7, 2006 (TD)
- 47 Ty Law, vs. St. Louis, Feb. 3, 2002 (TD)
 40 Todd Collins vs. Miami. Dec. 28, 1997 (TD)
- 39 Asante Samuel at Indianapolis, Jan. 21, 2007 (TD)

INTERCEPTION RETURNS FOR TOUCHDOWNS

- 3 Asante Samuel (14 games)
- Rodney Harrison (9 games)
 Ty Law (12 games)
 Todd Collins (5 games)

PLAYOFF PUNTS

PUNTS

Career –

- 58 Ryan Allen (16 games)
- 43 Tom Tupa (6 games)
- 35 Rich Camarillo (6 games)
- 34 Ken Walter (6 games)
- 23 Josh Miller (5 games)

Game -

- 9 Rich Camarillo at Denver, Jan. 4, 1987 (50.2 avg.)
- Ken Walter vs. St. Louis, Feb. 3, 2002 (43.1)
 Ken Walter vs. Oakland, Jan. 19, 2002 (35.0)
 Tom Tupa, at Jacksonville, Jan. 3, 1999 (47.3)
 Tom Tupa, vs. Green Bay, Jan. 26, 1997 (45.1)

PUNT AVERAGE

Career (Minimum 10 Punts) –

- 45.7 Todd Sauerbrun (14 punts)
- 44.5 Rich Camarillo (35 punts)
- 44.2 Zoltan Mesko (21 punts)
- 43.0 Josh Miller (23 punts)
- 42.9 Ryan Allen (58 punts)

Game -

52.8

- Zoltan Mesko vs. Houston, Jan. 13, 2013 (5 punts)
- 51.4 Todd Sauerbrun at Indianapolis, Jan. 14, 2007 (5 punts)
- 50.2 Rich Camarillo at Denver, Jan. 4, 1987 (9 punts)
- 49.0 Ryan Allen vs. Seattle, Feb. 1, 2015 (4 punts)
- 47.3 Tom Tupa vs. Jacksonville, Jan. 3, 1999 (8 punts)

LONGEST PUNTS

- 68 Tom Yewcic at San Diego, Jan. 5, 1964
- 64 Ryan Allen vs. Seattle, Feb. 1, 2015
 - Zoltan Mesko vs. Houston, Jan. 13, 2013 Rich Camarillo vs. Chicago, Jan. 26, 1986
- 61 Jake Bailey vs. Tennessee, Jan. 4, 2020
- Zoltan Mesko vs. Houston, Jan. 13, 2013

PLAYOFF PUNT RETURNS

PUNT RETURNS

Career -

- 39 Julian Edelman (19 games)
- 33 Troy Brown (20 games)
- 18 David Meggett (5 games)
- 9 Danny Amendola (13 games)
- 8 Wes Welker (9 games) Irving Fryar (4 games)

PUNT RETURNS (CONT.)

Game –

- 7 David Meggett vs. Pittsburgh, Jan. 5, 1997
 - Julian Edelman vs. L.A. Chargers, Jan. 13, 2019
 Trov Brown vs. Oakland, Jan. 19, 2002
 - Julian Edelman vs. Indianapolis, Jan. 11, 2014
 - Julian Edelman vs. Houston, Jan. 14, 2017 Wes Welker vs. Baltimore, Jan. 20, 2013 Tim Dwight vs. Jacksonville, Jan. 7, 2006 Troy Brown vs. Carolina, Feb. 1, 2004 Troy Brown at Jacksonville, Jan. 3, 1999 David Meggett vs. Green Bay, Jan. 26, 1997 Irving Fryar at N.Y. Jets. Dec. 28, 1985



INDIVIDUAL PLAYOFF RECORDS

PLAYOFF PUNT RETURNS (CONT.)

PUNT RETURN YARDS

Career -

- 443 Julian Edelman (19 games)
- 315 Troy Brown (20 games)
- 165 David Meggett (5 games)
- 106 Danny Amendola (13 games)
- 85 Wes Welker (9 games)

Game -

- 80 Troy Brown at Pittsburgh, Jan. 27, 2002
- 72 David Meggett vs. Pittsburgh, Jan. 5, 1997
- 71 Julian Edelman vs. Indianapolis, Jan. 18, 2015
- 56 Wes Welker vs. Baltimore, Jan. 20, 2013
- 49 Troy Brown vs. Oakland, Jan. 19, 2002

LONGEST PUNT RETURN

- 55t Troy Brown at Pittsburgh, Jan. 27, 2002
- 45 Julian Edelman vs. Indianapolis, Jan. 18, 2015
- Julian Edelman vs. N.Y. Jets, Jan. 16, 2011
 Danny Amendola at Denver, Jan. 24, 2016
 - B Danny Amendola at Denver, Jan. 24, 2016 Wes Welker vs. Baltimore, Jan. 20, 2013 Julian Edelman vs. Baltimore, Jan. 10, 2010 Troy Brown vs. Carolina, Feb. 1, 2004

Art Graham at Buffalo., Dec. 28, 1963

PLAYOFF KICKOFF RETURNS

KICKOFF RETURNS

Career -

- 17 Ellis Hobbs (8 games)
- 15 Patrick Pass (10 games)
- Stephen Starring (5 games)
- 12 Laurence Maroney (7 games)11 Bethel Johnson (6 games)
- Dion Lewis (6 games)

Game -

- 7 Stephen Starring vs. Chicago, Jan. 26, 1986
- 6 Ellis Hobbs at Indianapolis, Jan. 21, 2007
 - Derrick Cullors at Jacksonville, Jan. 3, 1999 Danny Amendola vs. Baltimore, Jan. 10, 2015
- 5 Danny Amendola vs. Baltimore, Jan. 10, 201 Brandon Tate vs. N.Y. Jets, Jan. 16, 2011 Patrick Pass vs. Oakland, Jan. 19, 2002

David Meggett vs. Green Bay, Jan. 26, 1997

KICKOFF RETURN YARDS (CONT.)

Game –

- 220 Ellis Hobbs at Indianapolis, Jan. 21, 2007
- 153 Stephen Starring, vs. Chicago, Jan. 26, 1986
- 125 Danny Amendola vs. Baltimore, Jan. 10, 2015
- 124 Dion Lewis vs. Houston, Jan. 14, 2017
- 117 David Meggett vs. Green Bay, Jan. 26, 1997

LONGEST KICKOFF RETURN

- 98t Dion Lewis vs. Houston, Jan. 14, 2017
- 80 Ellis Hobbs at Indianapolis, Jan. 21, 2007
- 47 Raymond Clayborn vs. Houston, Dec. 31, 1978
- 43 Laurence Maroney vs. N.Y. Giants, Feb. 3, 2008
- 42 Darius Butler vs. Baltimore, Jan. 10, 2010

KICKOFF RETURN YARDS

Career -

- 471 Ellis Hobbs (8 games)
- 336 Patrick Pass (10 games)
- 315 Stephen Starring (5 games)
- 268 Dion Lewis (6 games)
- 257 Laurence Maroney (7 games)



TEAM PLAYOFF RECORDS

MOST POINTS SCORED

- 45 vs. Ind., Jan. 18, 2015 (W 45-7)
- 45 vs. Denver, Jan. 14, 2012 (W 45-10)
- 43 vs. Ind., Jan. 11, 2014 (W 43-22)

FEWEST POINTS ALLOWED

vs. L.A. Chargers, Jan. 13, 2019 (W 41-28) vs. Houston, Jan. 13, 2013 (W 41-28) at Pittsburgh, Jan. 23, 2005 (W 41-27

- vs. L.A. Rams, Feb. 3, 2019 (W 13-3)
 - vs. Jacksonville, Jan. 7, 2006 (W 28-3)
 - vs. Indianapolis, Jan. 16, 2005 (W 20-3) vs. Miami. Dec. 28, 1997 (W 17-3)
 - vs. Pittsburgh, Jan. 5, 1997 (W 28-3)
- vs. Jacksonville, Jan.12, 1997 (W 20-6)

FIST DOWNS

Total -

- 37 vs. Atlanta, Feb. 5, 2017
 - 36 at Kansas City, Jan. 20, 2019
- 31 vs. Tennessee. Jan. 13, 2018
- 31 vs. Denver. Jan. 14, 2012
- 30 vs. L.A. Chargers, Jan. 13, 2019

Rushing -

- 15 at Kansas City, Jan. 20, 2019
 - at Miami, Jan. 12, 1986
- 14 vs. Indianapolis, Jan. 18, 2015
- 13 vs. Indianapolis, Jan. 11, 2014 vs. San Diego, Jan. 20, 2008 vs. N.Y. Jets. Jan. 7, 2007

Passing -

- 26 vs. Atlanta, Feb. 5, 2017
- 23 vs. Philadelphia, Feb. 4, 2018
- 22 vs. Baltimore, Jan. 10, 2015
- 21 vs. Seattle, Feb. 1, 2015
- at Kansas City, Jan. 20, 2019 vs. Tennessee, Jan. 13, 2018

Penalty -

- at Oakland, Dec. 18, 1976
- vs. L.A. Rams, Feb. 3, 2019 vs. Atlanta, Feb. 5, 2017 at Denver, Jan. 24, 2016

Third Down Efficincy -

- vs. N.Y. Jets, Jan. 7, 2007 (11/16)
- .684 at Kansas City, Jan. 20, 2019 (13/19)
- .667 vs. Indianapolis, Jan. 18, 2015 (12/18)
- .647 vs. Tennessee, Jan. 13, 2018 (11/18)
- 647 vs. Pittsburgh, Jan. 22, 2017 (11/17)

TOTAL NET YARDS

Game –

- vs. Philadelphia, Feb.4, 2018 (113 R, 500 P, 72 plays) 613
- 546 vs. Atlanta, Feb. 5, 2017 (104 R, 442 P, 93 plays)
- 524 at Kansas City, Jan. 20, 2019 (176 R, 348 P, 94 plays)
- 509 vs. Denver, Jan. 14, 2012 (146 R, 363 P, 64 plays) 498 vs. L.A. Chargers, Jan. 13, 2019 (155 R, 343 P, 78 plays)

94 at Kansas City, Jan. 20, 2019 (48R, 46P)

NUMBER OF PLAYS

- 93 vs. Atlanta, Feb. 5, 2017 (25R, 68P)
- vs. Oak., Jan. 19, 2002 (30R, 54P)
- 83 vs. Carolina, Feb. 1, 2004 (35R, 48P)
- vs. Baltimore, Jan. 20, 2013 (28R, 54P)

NUMBER OF TWO-POINT PLAYS MADE

- vs. Atlanta, Feb. 5, 2017 (1R, 1P)
- Four times. Most Recent:
- vs. Indianapolis, Jan. 11, 2014 (1R)

RUSHING

Attempts -

- 59 at Miami, Jan. 12, 1986
- at Oakland, Dec. 18, 1976
 - at L.A. Raiders, Jan. 5, 1986
- 48 at Kansas City, Jan. 20, 2019
- 46 vs. Indianapolis, Jan. 11, 2014
- vs. Indianapolis, Jan. 18, 2015

Rushing Yards -

- 255 at Miami, Jan. 12, 1986
 - vs. Indianapolis, Jan. 11, 2014
 - 210 vs. Indianapolis, Jan. 16, 2005
 - 194 vs. Pittsburgh, Jan. 5, 1997
 - 177 vs. Indianapolis, Jan. 18, 2015

Rushina Touchdowns -

- 6 vs. Indianapolis, Jan. 11, 2014
- at Kansas City, Jan. 20, 2019
 - vs. L.A. Chargers, Jan. 13, 2019
 - vs. Pittsburgh, Jan. 5, 1997
 - vs. Indianapolis, Jan. 18, 2015

PASSING

Attempts -

- 63 vs. Atlanta, Feb. 5, 2017
- 56 at Denver, Jan. 24, 2016
- 54 vs. Baltimore, Jan. 20, 2013
- 53 vs. Tennessee, Jan. 13, 2018
- vs. Oakland, Jan. 19, 2002

Completions -

- 43 vs. Atlanta, Feb. 5, 2017*
- 37 vs. Seattle, Feb. 1, 2015
- 35 vs. Tennessee, Jan. 13, 2018
- 34 vs. L.A. Chargers, Jan. 13, 2019
- 34 vs. Baltimore, Jan. 10, 2015

Net Yards Passina -

- 500 vs. Philadelphia, Feb. 4, 2018*
- 442 vs. Atlanta, Feb. 5, 2017
- 408 vs. Baltimore, Jan. 10, 2015
- 374 vs. Pittsburgh Jan. 22, 2017
- 363 vs. Denver, Jan. 14, 2012

*NFL Record

TEAM PLAYOFF RECORDS

PASSING TOUCHDOWNS

- vs. Denver, Jan. 14, 2012
- vs. Seattle, Feb. 1, 2015 vs. Baltimore, Jan. 10, 2015
- 3 vs. Philadelphia, Feb. 4, 2018
 - vs. Tennessee, Jan. 13, 2018 vs. Pittsburgh, Jan. 22, 2017
 - vs. Indianapolis, Jan. 18, 2015
 - vs. Houston, Jan. 13, 2013 vs. Jacksonville, Jan. 12, 2008
 - vs. Jacksonville, Jan. 7, 2006
 - vs. Carolina, Feb. 1, 2004
 - at Miami, Jan. 12, 1986

Interceptions (Most) -

- vs. Green Bay, Jan. 26, 1997 4
- 3 Five Times. Most Recent: vs. Baltimore, Jan. 10, 2010

Interceptions (Fewest) -

Many times. Most Recent: vs. L.A. Chargers, Jan. 13, 2019

PUNTING

Most Punts For -

- at Denver, Jan. 4, 1987 (50.2 avg.)
- Ω Four times. Most Recent:
 - vs. St. Louis Feb. 3, 2002 (43.1)

Fewest Punts For -

- vs. Philadelphia, Feb. 4, 2018 0
- vs. Jacksonville, Jan. 12, 2008
- at Kansas City, Jan. 20, 2019
- vs. Pittsburgh, Jan. 22, 2017 vs. Baltimore, Jan. 22, 2012
 - vs. N.Y. Jets, Jan. 7, 2007
 - vs. Indianapolis, Jan. 18, 2004

DEFENSE

Fewest Yards Allowed -

- 162 vs. Miami, Dec. 28, 1997 209 vs. Indianapolis, Jan. 18, 2015
- 213 vs. Pittsburgh, Jan. 5, 1997
- 230 vs. Oakland, Jan. 19, 2002

Most Yards Allowed -

- 610 at San Diego, Jan. 5, 1963 538 vs. Philadelphia, Feb. 4, 2018 507 at Denver, Jan. 19, 2014
- 455
- at Indianapolis, Jan. 21, 2007 vs. Miami, Jan 8, 1983 442

Sacks -

- vs. Tennessee, Jan. 13, 2018 (52 yds)
- 6 vs. Jacksonville, Jan. 7, 2006 (42 yds)
- vs. Atlanta, Feb. 5, 2017 (44 yds) vs. Denver, Jan. 14, 2012 (28 yds) vs. Green Bay, Jan. 26, 1997 (38)
 - at N.Y. Jets. Dec. 28, 1985 (51)

DEFENSE (CONT.)

Interceptions -

- vs. Indianapolis, Jan. 11, 2014 vs. Indianapolis, Jan. 18, 2004 at Buffalo, Dec. 28, 1964
- vs. Houston, Jan. 14, 2017 vs. Philadelphia, Feb. 6, 2005 at Pittsburgh, Jan. 23, 2005 at Pittsburgh, Jan. 27, 2002 at L.A. Raiders, Jan. 5, 1986

Turnovers Forced -

- at Miami, Jan. 12, 1986 (2 INT, 4 FR) at L.A. Raiders, Jan. 5, 1986 (3 INT, 3 FR) at Buffalo, Dec. 28, 1963 (4 INT, 2 FR)
- vs. Ind., Jan. 18, 2004 (4 INT, 1 FR)
 - vs. Ind., Jan. 11, 2014 (4 INT) at S.D., Jan. 14, 2007 (1 INT, 3 FR) vs. Phila., Feb. 6, 2005 (3 INT, 1 FR) at Pitt., Jan. 23, 2005 (3 INT, 1 FR) at Pitt., Jan. 27, 2002 (3 INT, 1 FR) vs. Jac., Jan. 12, 1997 (2 INT, 2 FR) at N.Y. Jets. Dec. 28, 1985 (2 INT, 2 FR)

PENALTIES

Most -

- at Pittsburgh Jan. 27, 2002 (87 yds)
- 10 at Oakland, Dec. 18, 1976 (83) 9
 - vs. L.A. Chargers, Jan. 13, 2019 (75)
 - at Indianapolis, Jan. 21, 2007 (63) at Denver, Jan. 14, 2006 (82)
 - vs. Carolina, Feb. 1, 2004 (60)
 - vs. Houston, Dec. 31, 1978 (92)

Fewest -

vs. Philadelphia, Feb. 4, 2018 (5 yds) vs. Jacksonville, Jan. 21, 2018 (10) vs. Baltimore, Jan. 22, 2012 (5) at Pittsburgh, Jan. 23, 2005 (5) vs. Oakland Jan. 19, 2002 (15) at N.Y. Jets, Dec. 28, 1985 (10) at San Diego, Jan. 5, 1964 (18)

Most Yards Lost -

- 92 vs. Hou., Dec. 31, 1978 (8 pen.)
- 87 at Pittsburgh Jan. 27, 2002 (12)
- 83 at Oakland, Dec. 18, 1976 (10)
- 82 at Denver, Jan. 14, 2006 (8)

Fewest Yards Lost -

- vs. Philadelphia, Feb. 4, 2018 (1) vs. Baltimore, Jan. 22, 2012 (1) at Pittsburgh, Jan. 23, 2005 (1)
- vs. Jacksonville, Jan. 12, 1997 (2) vs. Jacksonville, Jan. 21, 2018 (1)
 - vs. Pittsburgh, Jan. 22, 2017 (2) at N.Y. Jets, Dec. 28, 1985 (1) vs. Tennessee, Jan. 10, 2004 (2)

GREATEST PLAYOFF COMEBACKS

Rank Date 1. 02/05/17	Opponent vs. Atlanta	Largest Deficit 25 points	Largest Deficit Score	Final Score 34-28 of
2. 01/10/15	vs. Baltimore	14 Points	14-0, 28-14	35-31
3. 01/21/18 01/14/07	vs. Jacksonville @ San Diego	11 Points 11 Points	14-3 14-3	24-20 24-21

1963 AFL CHAMPIONSHIP GAME

1963 AFL CHAMPIONSHIP GAME • SAN DIEGO 51, BOSTON 10 • BALBOA STADIUM January 5, 1964 • Weather: 71 degrees; wind NW 11 mph • Attendance • 30,127													
			-	1	,	2	3	4		T	F		TEAM STATISTICS BOS SD
Boston	Patric	nts		7		3	0	0			10)	TOTAL FIRST DOWNS 14 21
San Die				21		10	7	13			51		By Rushing 6 11
Juli Dic	go oi	largers				10	,	10			-		By Passing 8 9
										sco) RF		By Penalty 0 1
TEAM	Q	PLAY							V	isitor	Hor	ne	TOTAL NET YARDS 262 610
SD	1		e 2 vd	run (G.	Blair	kick)			-	0	7		Total Offensive Plays 59 60
SD	1			yd rui						0	14		NET YARDS RUSHING 75 318
BOS	1						etti kick)			7	14		Total Rushing Plays 16 32
SD	1			d run (7	21		Avg. per Rush 4.7 9.9
SD	2	G. Bla	ir 11 yd	l field c	oal		,			7	24	1	NET YARDS PASSING 186 292
BOS	2	G. Car	pellet	ti 15 yo	I field	l goal				10	24	1	Gross Yards Passing 228 305
SD	2	D. Noi	ton 14	yd pas	s fro	m T. F	Rote (G. Blair kick)			10	31		AttCompI 37-17-2 26-17-0
SD	3	L. Alw	orth 48	B yd pa	iss fro	om T.	Rote (G. Blair kick)			10	38	3	Completion Pct. 45.9 65.4
SD								10	44	ŀ	PUNTS/AVERAGE 7/47 2/43.5		
SD	4	J. Had	ll 1 yd r	run (G.	Blair	kick)	. ,			10	51		PENALTIES/YARDS 1/18 6/30
													FUMBLES/BALLS LOST 1/0 1/1
			FII	NAL I	ND	IVID	UAL STATISTI	CS					FIELD GOALS 15 11
RUSHIN	G	NO		AVG	LG		RUSHING	NO		AVG		TD	
H. Crum		7	18	2.6	6	0	K. Lincoln	13	206	15.8		1	BOSTON PATRIOTS STARTING LINEUP
L. Garro	n	3	15	5.0	7t	1	P. Lowe	12	94		58t	1	WR G. Cappelletti DE B. Dee
B. Lott		3	15	5.0	6	0	T. Rote	4	15	3.8	10	1	T D. Oakes DT H. Antwine
T. Yewci	С	1	14		14	0	G. McDougall	1	2	2.0	2	0	G C. Long DT J. Richardson
V. Parilli		1	10	10.0	10	0	J. Hadl	1	1	1.0	1t	1	C W. Cudzik DE L. Eisenhauer
R. Burto		1	3	3.0	3	0	B. Jackson	1	0	0.0	0	0	G B. Neighbors LB T. Addison
Patriots	:	16	75	4.7	14	1	Chargers:	32	318	9.9	67t	4	T M. Graham LB N. Buoniconti
													TE T. Romeo LB J. Rudolph
RECEIVI		NO		AVG	LG	TD	RECEIVING	NO	YDS	AVG	LG	TD	WR J. Colclough CB D. Felt
R. Burto		4	12	3.0	8	0	K. Lincoln	7	123	17.6	32	1	QB V. Parilli CB B. Suci
J. Colclo		3	26	8.7	10	0	L. Alworth	4	77	19.3		1	RB R. Burton S R. Hall
G. Cappo		2		36.0	49	0	J. MacKinnon	2	53		33	0	FB L. Garron S R. O'Hanley
A. Graha		2	68		45	0	D. Norton	2	44		30	1	. 5 2. outlon 5 11. o Halley
H. Crum	p	2	28	14.0	28	0	D. Kocourek	1	5	5.0	5	0	SAN DIEGO CHARGERS STARTING LINEUP
B. Lott		2	16	8.0	11	0	G. McDougall	1	3	3.0	3	0	WR D. Norton DE E. Faison
L. Garroi		2	6	3.0	5	0	Chargers:	17	305	17.9	48	3	
Patriots	:	17	228	13.4	49	0							T E. Wright DT H. Schmidt

INTERCEPTIONS NO YDS AVG LG TD

0

B. Mitinger 1 5 5.0 5

SAN DIEGO CHARGERS STARTING LINEUP

SAN DIEGO CHARGERS STARTING LINEO										
ı	WR	D. Norton	DE	E. Faison						
l	T	E. Wright	DT	H. Schmidt						
l	G	S. DeLuca	DT	G. Gross						
ı	С	D. Rogers	DE	B. Patrich						
ı	G	P. Shea	LB	E. Karas						
ı	T	R. Mix	LB	C. Allen						
ı	TE	D. Kocourck	LB	P. Maguire						
ı	WR	L. Alworth	CB	B. Whitehead						
l	QB	T. Rote	CB	D. Harris						
l	RB	K. Lincoln	S	G. Blair						
ı	FB	P. Lowe	S	G. Glick						

GAME NOTES

- · This was the first of 10 championship games involving the Patriots. (also Super Bowls XX, XXXI, XXXVI, XXXVIII, XXXIX, XLII, XLVI, XLIX and LI).
- · The 610 yards yielded by the Patriots defense still ranks as the highest total ever given up by the Patriots.
- · The Patriots committed only one penalty versus the Chargers. It is the lowest single game total in team playoff history (tied with Dec. 28, 1985 at N.Y. Jets).

L. Garron
Patriots:

None

INTERCEPTIONS NO YDS AVG LG TD

						P. Mag		1 2	10 15	10.0 7.5	10 10	0
						Citary		-		7.5	10	٠
PUNTING	NO	YDS	AV	G	LG	PUNTI	NG	NO	YDS	AV	'G	LG
T. Yewcic	7	328	46.	.9	68	R. Mag	uire	2	87	43	.5	44
PUNT RET.	NO	YDS	AVG	LG	TD	PUNT	RET.	NO	YDS	AVG	LG	TD
None						None						
KICKOFF RET.	NO	YDS	AVG	LG	TD	КІСКОР	F RET.	NO	YDS	AVG	LG	TD
L. Garron	2	32	16.0	17	0	L. Alwo	rth	2	47	23.5	28	0
H. Crump	2	31	15.5	22	0	P. Lowe	Э	1	23	23.0	23	0
R. Burton	2	27	13.5	18	0	Charge	ers:	3	70	23.3	62	0
B. Suci	1	18	18.0	18	0							
T. Romeo	1	9	9.0	9	0							
B. Yates	1	5	5.0	5	0							
Patriots:	9	122	13.6	22	0							
PASSING	Α	С	YD:		PCT.	TD	1	LG	S/YD	RA	TING	
B. Parilli	29	14	189		48.3	0	1	49	0/0		55.	
T. Yewcic	8	3	39		37.5	0	1	23	0/0		14.1	
Patriots:	37	17	228	3	45.9	0	2	45	0/0		43.5	i
PASSING	Α	С	YD:	s	РСТ.	TD	1	LG	S/YD	RA	TING	;
T. Rote	15	10	17:	3	66.6	2	0	48	0/0		145.3	3
J. Hadl	10	6	113		60.0	1	0	33	0/0		132.	
K. Lincoln	1	1	20		100.0	0	0	20	0/0		118.8	
Chargers:	25	16	30!	5	64.0	3	0	48	0/0	1	45.8	1

PLAYOFF HISTORY

SUPER BOWL XX

SUPER BOWL XX • CHICAGO 46, NEW ENGLAND 10 • LOUISIANA SUPERDOME

January 26, 1986 • Weather: Indoors • Attendance - 73,818

Chicago	Door	•		1 13		2 10	3 21		4 2	0	T	F	
Chicago New Eng				3		0	0		7			10	
											sco		
<i>TEAM</i> NE	Q 1	PLAY	LI:- 2	٠ا د: ــ	14					Vi	sitor 0	Hon 3	1e
CHI	1			6 yd fie yd field							3	3	
CHI	1			yd field							6	3	
CHI	1					utler ki	ck)				13	3	
CHI	2					Butler					20	3	
CHI	2	K. Butl	er 24	yd field	l goa	I					23	3	
CHI	3					Butler					30	3	
CHI	3						turn (K. Bı	ıtler kick	()		37	3	
CHI	3					er kick					44	3	
NE CHI	4						ın (T. Franl Waechter				44 46	10 10	
СПІ	4	Salety		-		-					40	10	
RUSHING	•	NO	YDS	NAL I AVG	NDI LG	TD	IAL STA RUSHIN		NO	YDS	AVC	LG	TD
T. Collins		3	4	1.3	3	0	W. Payto		22	61	2.8	7	0
R. Weath		1	3	3.0	3	0	M. Suhe		11	52	4.7	11	1
S. Grogar		1	3	3.0	3	0	T. Sande		4	15	3.8	10	0
C. James		5	1	0.2	3	0	D. Gentr		3	15	5.0	8	0
G. Hawth	orne	1	-4	-4.0	-4	0	J. McMa	hon	5	14	2.8	7	2
Patriots:		11	7	0.6	3	0	C. Thom	as	2	8	4.0	7	0
							W. Perry		1	1	1.0	1t	1
							S. Fuller		1	1	1.0	1	0
							Bears:		49	167	3.4	11	4
RECEIVII		NO	YDS	AVG	LG	TD	RECEIVI		NO	YDS	AVG	LG	TD
S. Morga		7	70	10.0	19	0	W. Gault		4	129	32.3	60	0
S. Starrin	g	2	39	19.5	24	0	D. Gentr	,	2	41	20.5	27	0
I. Fryar		2	24 19	12.0	16 11	1	K. Marge		2	36 22	18.0	29 14	0
T. Collins D. Ramse		2	16	9.5 8.0	11	0	E. Moore M. Suher		1	24	11.0 24.0	24	0
C. James	,	1	6	6.0	6	0	C. Thom	,	1	4	4.0	4	0
R. Weath		1	3	3.0	3	0	Bears:	us	12	256	21.3	60	0
Patriots:	0.0	17	177	10.4	24	1	200.0.		-			••	·
INTERCEP	TIONS	NO	YDS	AVG	LG	TD	INTERCEI	PTIONS	NO	YDS	AVG	LG	TD
None							R. Phillip		1	28	28.0		1
							J. Morris		1	47	47.0	47	0
							Bears:		2	75	37.5	47	1
PUNTING	G N	O YDS	AVG	TB I	N20	LG	PUNTIN	G NO	YDS	AVG	ТВ	IN20	LG
R. Camar	illo	6 263	43.8	1	1	62	M. Bufor	d 4	173	43.3	1	1	52
PUNT RE	7. A	IO FC	YDS			TD	PUNT R		FC	YDS		LG	TD
I. Fryar		2 0	22	11.0	12	0	K. Orteg	0 2	1	20	10.0	12	0
KICKOFF I	RET.	NO	YDS	AVG	LG	TD	KICKOFF	RET.	NO	YDS	AVG	LG	TD
S. Starrin	g	7	153	21.9	36	0	W. Gault		4	49	12.3	18	0
PASSING		Α	С	YD:	s	РСТ.	TD	1	LG	S/YD	RA	TING	
S. Grogan	1	30	17	17		56.7	1	2	24	4/33		57.2	
T. Eason		6	0)	0.0	0	0	0	3/28		39.6	
Patriots:		36	17	17	1	47.2	1	2	24	7/61		48.0	
PASSING		Α	С	YD:		PCT.	TD	1	LG	S/YD		TING	
J. McMah	on	20	12	25		60.0	0	0	60	1/3		104.2	
W. Fuller		4	0)	0.0	0	0	0	1/11		39.6	
W. Perry Bears:		0 24	0 12	250) 5	0.0 50.0	0 0	0 0	0 60	1/1 3/15		88.2	
				-31	-	- 5.5	•	-		٠, ١٥			

TEAM STATISTICS	CHI	NE
TOTAL FIRST DOWNS	23	12
By Rushing	13	1
By Passing	9	10
By Penalty	1	1
Third Down: Md/Att.	7/14	1/10
Third Down: Eff.	50%	10%
TOTAL NET YARDS	408	123
Total Offensive Plays	76	54
Average Per Play	5.4	2.3
NET YARDS RUSHING	167	7
Total Rushing Plays	49	11
Avg. per Rush	3.4	0.6
NET YARDS PASSING	241	116
Sacked/Yards Lost	3/15	7/61
Gross Yards Passing	256	177
AttCompI	24-12-0	36-17-2
Completion Pct.	50.0	47.2
PUNTS/AVERAGE	4/43.4	6/43.8
PENALTIES/YARDS	7/40	5/35
FUMBLES/BALLS LOST	3/2	4/4
FIELD GOALS	28,24,24	36
		_

NE PATRIOTS STARTING LINEUP

	NE PAIRIUIS	STARTING LINEUP
WR	S. Morgan	DE G. Veris
T	B. Holloway	NT L. Williams
G	J. Hannah	DE J. Adams
С	P. Brock	LB A. Tippett
G	R. Wooten	LB S. Nelson
T	S. Moore	LB L. McGrew
TE	L. Dawson	LB D. Blackmon
WR	S. Starring	CB R. Lippett
QB	T. Eason	CB R. Clayborn
RB	T. Collins	S R. James
FB	C. James	S F. Marion

CHICAGO REARS STARTING LINEU

CI	HICAGO BEARS S	IAH	TING LINEUP
WR	W. Gault	DE	D. Hampton
T	J. Covert	DL	S. McMichael
G	M. Bortz	DL	W. Perry
С	J. Hilgenberg	DE	R. Dent
G	T. Thayer	LB	O. Wilson
T	K. VanHorne	LB	M. Singletary
TE	E. Moorehead	LB	W. Marshall
WR	D. McKinnon	CB	M. Richardson
QB	J. McMahon	CB	L. Frazier
RB	W. Payton	S	D. Duerson
FB	M. Suhey	S	G. Fencik

- This game marked the Patriots' first trip to the Super Bowl and the team's first title game appearance in 22 years.
- New England scored the quickest points in Super Bowl history when K Tony Franklin booted a 36-yard field goal 1:19 into the contest.

SUPER BOWL XXI

SUPER BOWL XXXI • GREEN BAY 35, NEW ENGLAND 21 • LOUISIANA SUPERDOME

January 26,	1997 •	Weather:	Indoors •	Attendance	e - 72,301
2	3	4	OT	F	TEAM ST

NO YDS AVG LG TD

New En	gland	Patriots	14	0	7	0		21	TOTAL FIRST DO
Green E	Sav Pa	ackers	10	17	8	0		35	By Rushing
TEAM GB GB NE NE GB GB GB NE NE	Q 1 1 1 2 2 2 3	PLAY A. Rison 5 C. Jacke 5 K. Byars 1 B. Coates A. Freema C. Jacke 5 B. Favre 2	54 yd pass 37 yd field yd pass fr 4 yd pass an 81 yd pa 31 yd field 2 yd run (C	from B. Favr goal om D. Bleds from D. Blec ass from B. F	re (C. Jacke k oe (A. Vinatie dsoe (A. Vinat avre (C. Jack	rick) ri kick) tieri kick)	SCC Visitor 0 0 7 14 14 14 14 21	35 DRE Home 7 10 10 10 17 20 27 27	By Pessing By Penalty Third Down: M Third Down: Et TOTAL NET YARE Total Offensive Avg., per Play NET YARDS RUS! Total Rushing I Avg., per Rush NET YARDS PASS
GB	3		. ,		. ,	. Favre pass)	21	35	Sacked/Yards I Gross Yards Pa
			FINAL I	NDIVIDU	AL STATIS	STICS			AttCompInt Completion Pc

1

C Martin	11	42	20	18t	1	D. Lovens	14	61	4.4	12	0
C. Martin			3.8			D. Levens					-
D. Bledsoe	1	1	1.0	1	0	E. Bennett	17	40	2.4	10	0
D. Meggett	1	0	0	0	0	B. Favre	4	12	3.0	12	1
Patriots:	13	43	3.3	18t	1	W. Henderson	1	2	2.0	2	0
						Packers:	36	115	3.2	12	1
RECEIVING	NO	YDS	AVG	LG	TD	RECEIVING	NO	YDS	AVG	LG	TD
B. Coates	6	67	11.2	19	1	A. Freeman	3	105	35.0	81t	1
T. Glenn	4	62	15.5	44	0	D. Levens	3	23	7.7	14	0
K. Byars	4	42	10.5	32	1	A. Rison	2	77	38.5	54t	1
S. Jefferson	3	34	11.3	14	0	W. Henderson	2	14	7.0	8	0
C. Martin	3	28	9.3	20	0	M. Chmura	2	13	6.5	8	0
D. Meggett	3	8	2.7	5	0	K. Jackson	1	10	10.0	10	0
V. Brisby	2	12	6.0	7	0	E. Bennett	1	4	4.0	4	0
Patriots:	25	253	10.1	44	2	Packers:	14	246	17.6	81t	2
INTERCEPTIONS	NO	YDS	AVG	LG	TD	INTERCEPTIONS	NO	YDS	AVG	LG	TD
None						B. Williams	1	16	16.0	16	0
						M. Prior	1	8	8.0	8	0
						D. Evans	1	0	0	0	0
						C. Newsome	1	0	0	0	0
						Packers:	4	24	6.0	16	0
PUNTING NO	YDS	AVG	TB .	IN20	LG	PUNTING NO	YDS	AVG	TB.	IN20	LG

NO YDS AVG LG TD RUSHING

T Tuna	8	361	451	0	3	53	C. Hentrich	7	299	427	0	1	58
i. iupa	0	301	73.1	0	J	33	C. Hellulch	,	233	72.7	U		50
PUNT RET.	NO	FC	YDS	AV	G LG	TD	PUNT RET.	NO	FC	YDS	AVG	LG	TD
D. Meggett	4	2	30	7.	5 20	0	D. Howard	6	1	90	15.0	34	0
[DOWNED]	1						[OUT OF BO	DUND:	S] 1				

KICKOFF RET.	NO	YDS	AVG	LG	TD	KICKOFF RET.	NO	YDS	AVG	LG	TD
D. Meggett	5	117	23.4	26	0	D. Howard	4	154	38.5	99t	1
H. Graham	1	18	18.0	18	0						
Patriots:	6	135	22.5	26	0						

PASSING	Α	С	YDS	PCT.	TD	I	LG	S/YD	RATING	
D. Bledsoe	48	25	253	52.1	2	4	44	5/39	46.6	
Patriots:	48	25	253	52.1	2	4	44	5/39	46.6	
PASSING	Α	с	YDS	РСТ.	TD	1	LG	S/YD	RATING	
B. Favre	27	14	246	51.9	2	0	81t	5/38	107.9	
Packers:	27	14	246	51.9	2	0	81t	5/38	107.9	

TEAM STATISTICS TOTAL FIRST DOWNS	NE 23	GB 12
By Rushing	3	8
By Passing	12	6
By Penalty	1	2
Third Down: Md/Att.	4/14	3/15
Third Down: Eff.	29%	20%
TOTAL NET YARDS	257	323
Total Offensive Plays	66	68
Avg. per Play	3.9	4.8
NET YARDS RUSHING	43	115
Total Rushing Plays	13	36
Avg. per Rush	3.3	3.2
NET YARDS PASSING	214	208
Sacked/Yards Lost	5/39	5/38
Gross Yards Passing	253	246
AttCompInt	48-25-4	27-14-0
Completion Pct.	52.1	51.9
PUNTS/AVERAGE	8/45.1	7/42.7
PENALTIES/YARDS	2/22	3/41
FUMBLES/BALLS LOST	0/0	0/0
FIELD GOALS	None	<u>37, 31,</u> 47

NE PATRIOTS STARTING LINEUP

	NE PAIRIOIS SI	ARTING LINEOF
WR	S. Jefferson	DE F. Collons
T	B. Armstrong	DL M. Wheeler
G	W. Roberts	DL P. Sagapolutele
С	D. Wohlabaugh	DE W. McGinest
G	T. Rucci	LB C. Slade
T	M. Lane	LB T. Johnson
TE	B. Coates	LB T. Collins
WR	T. Glenn	CB T. Law
QB	D. Bledsoe	CB O. Smith
RB	C. Martin	S L. Milloy
FB	K. Byars	S W. Clay

GREEN BAY PACKERS STARTING LINEUP

WR	A. Freeman	LE R. White
T	B. Wilkerson	DT S. Dotson
G	A. Taylor	NT Gi. Brown
С	F. Winters	DE S. Jones
G	A. Timmerman	LB W. Simmons
T	E. Dotson	LB R. Cox
TE	M. Chmura	LB B. Williams
WR	A. Rison	CB C. Newsome
QB	B. Favre	CB D. Evans
RB	E. Bennett	S L. Butler
RB	W. Henderson	S E. Robinson

GAME NOTES

- The Patriots were within six points (27-21) in the third quarter, but Green Bay's four interceptions and a kickoff return for a touchdown helped the Packers to victory.
- · The two teams combined for a Super Bowl record 24 points in the first quarter. (New England - 14; Green Bay - 10)
- · Green Bay's Desmond Howard became the first special teams player to be awarded the Super Bowl MVP trophy.



RUSHING

PLAYOFF HISTORY

SUPER BOWL XXXVI

SUPER BOWL XXXVI • NEW ENGLAND 20, ST. LOUIS 17 • LOUISIANA SUPERDOME February 3, 2002 • Weather: Indoors • Attendance - 72,922

			1	2	3	4	OT	F
Chicago Bears			13	10	21	2		46
New England Patriots			3	0	0	7		10
							sco	ORE
TEAM	Q	PLAY					Visitor	Home
STL	1	J. Wilkins	50 yd fiel	3	0			
NE	2	T. Law 47	yd interce	ption return	(A. Vinatieri I	kick)	3	7
NE	2	D. Patten	8 yd pass	from T. Brad	y (A. Vinatier	i kick)	3	14
NE	3	A. Vinatie	ri 37 yd fie	eld goal			3	17
STL	4	K. Warner	K. Warner 2 yd run (J. Wilkins kick)					
STL	4	R. Proehl	17	17				
NE	4	A.Vinatieri	48 yd fie	ld goal		•	17	20

FINAL INDIVIDUAL STATISTICS

RUSHING	NO	YDS	AVG	LG	TD	RUSHING	NO	YDS	AVG	LG	TD
M. Faulk	17	76	4.5	15	0	A. Smith	18	92	5.1	17	0
K. Warner	3	6	2.0	5	1	D. Patten	1	22	22.0	22	0
A. Hakim	1	5	5.0	5	0	K. Faulk	2	15	7.5	8	0
J. Hodgins	1	3	3.0	3	0	M. Edwards	2	5	2.5	3	0
Rams:	22	90	4.1	15	1	T. Brady	1	3	3.0	3	0
						J. Redmond	1	-4	-4.0	-4	0
RECEIVING	NO	YDS	AVG	LG	TD	Patriots:	25	133	5.3	22	0
A. Hakim	5	90	18.0	29	0						
I. Bruce	5	56	11.2	22	0	RECEIVING	NO	YDS	AVG	LG	TD
T. Holt	5	49	9.8	18	0	T. Brown	6	89	14.8	23	0
M. Faulk	4	54	13.5	22	0	J. Redmond	3	24	8.0	11	0
R. Proehl	3	71	23.7	30	1	J. Wiggins	2	14	7.0	8	0
J. Robinson	2	18	9.0	12	0	M. Edwards	2	7	3.5	5	0
E. Conwell	2	8	4.0	9	0	D. Patten	1	8	8.0	8t	1
Y. Murphy	1	11	11.0	11	0	A. Smith	1	4	4.0	4	0
J. Hodgins	1	8	8.0	8	0	K. Faulk	1	-1	-1.0	-1	0
Rams:	28	365	13.0	30	1	Patriots:	16	145	9.1	23	1
INTERCEPTIONS	NO	YDS	AVG	LG	TD	INTERCEPTIONS	NO	YDS	AVG	LG	TD

None							T. La
							0. S
PUNTING	NO	YDS	AVG	TB .	IN20	LG	Patr
J. Baker	4	159	39.8	1	3	49	
							PUN
PUNT RET.	NO	FC	YDSA	4VG	LG	TD	K. W
D. Bly	3	2	6	2.0	7	0	
OUT OF BOU	NDS] 1						PUN
TOUCHBAC	K] 1						T. Br
•	1						[OUT
VICKOLL DE	-	NO.	VDC	41/0	10	TD	ITOI

KICKOFF RET.	NO	YDS	AVG	LG	TD
Y. Murphy	3	81	27.0	38	0
M. Faulk	1	1	1.0	1	0
Rams:	4	82	20.5	38	0

PASSING	Α	с	YDS	РСТ.	
K. Warner	44	28	365	63.6	
Rams:	44	28	365	63.6	
DVESING	4	c	VDS	PCT	

T. Brady	27	16	145	59.3
K. Faulk	0	0	0	0.0
Patriots:	27	16	145	59.3

TERCEPTION:	S	NO	YDS	AVG	LG	ΤD	
Law		1	47	47.0	47t	1	
Smith		1	30	30.0	0	0	
atriots:		2	77	38.5	47 t	1	
UNTING N	Ю	YDS	AVG	; <i>ТВ</i>	IN20	LG	

PUNTING K. Walter						
DIINT DET	NO	EC	VDC	AVG	16	חד

PUNT RET. NO	FC	YDS	AVG	LG	ΤD
T. Brown 1	1	4	4.0	4	0
OUT OF BOUNDS]1					
TOUCHBACK] 1					

CICKOFF RET.	NO	YDS	AVG	LG	TD
P. Pass	3	85	28.3	35	0
Γ. Brown	1	15	15.0	15	0
Patriots:	4	100	25.0	35	0

TD	1	LG	S/YD	RATING
1	2	30	3/28	78.3
1	2	30	3/28	78.3
TD	I	LG	S/YD	RATING
1	0	23	1/7	86.2

	-		., .	00.2
0	0	0	1/4	
1	0	23	2/11	86.2

TEAM STATISTICS	STL	NE
TOTAL FIRST DOWNS	26	15
By Rushing	7	6
By Passing	16	8
By Penalty	3	1
Third Down: Md/Att.	5/13	2/11
Third Down: Eff.	38%	18%
TOTAL NET YARDS	427	267
Total Offensive Plays	69	54
Avg. per Play	6.2	4.9
NET YARDS RUSHING	90	133
Total Rushing Plays	22	25
Avg. per Rush	4.1	5.3
NET YARDS PASSING	337	134
Sacked/Yards Lost	3/28	2/11
Gross Yards Passing	365	145
AttCompInt	44-28-2	27-16-0
Completion Pct.	63.6	59.3
PUNTS/AVERAGE	4/39.8	8/43.1
PENALTIES/YARDS	6/39	5/31
FUMBLES/BALLS LOST	2/1	0/0
FIELD GOALS	50 , 52	<u>37, 48</u>

NE PATRIOTS STARTING LINEUR

	NE PATRIOTS ST	AKIIN	G LINEUP
WR	T. Brown	LE	B. Hamilton
LT	M. Light	DT	B. Mitchell
LG	M. Compton	DT	R. Seymour
С	D. Woody	RE	A. Pleasant
RG	J. Andruzzi	LLB	M. Vrabel
RT	G. Robinson-Randall	MLB	T. Bruschi
TE	J. Wiggins	RLB	R. Phifer
WR	D. Patten	LCB	T. Law
QB	T. Brady	RCB	O. Smith
FB	M. Edwards	SS	L. Milloy
RB	A. Smith	FS	T. Jones

CT LOUIS DAMS STADTING LINES

S	T. LOUIS RAMS S	TART	ING LINEUP
WR	T. Holt	LE	C. Ahanotu
LT	O. Pace	DT	B. Young
LG	T. Nutten	DT	J. Zgonina
C	A. McCollum	RE	G. Wistrom
RG	A. Timmerman	LLB	D. Davis
RT	R. Jones	MLB	L. Fletcher
TE	E. Conwell	RLB	T. Polley
WR	I. Bruce	LCB	A. Williams
QB	K. Warner	RCB	D. McCleon
FB	J. Hodgins	SS	A. Archuleta
RB	M. Faulk	FS	K. Herring

- The Patriots won the first Super Bowl in their 42-year history with their 20-17 win over the Rams.
- Patriots kicker Adam Vinatieri kicked the first last second, game-winning field goal in Super Bowl history as his 48-yard kick sailed through the goalposts as time expired.
- The Patriots defense forced three St. Louis turnovers and converted them into two touchdowns and a field goal.

SUPER BOWL XXVIII

SUPER BOWL XXXVIII • NEW ENGLAND 32, CAROLINA 29 • RELIANT STADIUM

February 1, 2004 • V	Neather: Indoors	 Attendance 	- 71,525
----------------------	------------------	--------------------------------	----------

OT

4

3

Carolina	Pan	the	rs		0		10	0		19		-	29)	TOTA	AL FIRST DO
New Eng	gland	l Pa	triot	S	0		14	0		18			32	2		y Rushing
•																y Passing
												SCC	RE			y Penalty
TEAM	Q		LAY								Vi	sitor	Hor			hird Down: hird Down:
NE	2							dy (A. Vin				0	7			AL NET YAR
CAR	2							homme (J				7	7			otal Offensiv
NE	2							dy (A. Vin	atieri ki	ck)		7	14			vg. per Play
CAR NE	2			ay 50 y				iald				10 10	14 21			YARDS RU
CAR	4						atieri k s failed					16	2		To	otal Rushing
CAR	4							ı J. Delho	mme (n:	ass faile		22	21		A	vg. Per Rusi
NE	4							dy (K. Fau		355 raire		22	29			YARDS PAS
CAR	4							lhomme (.		kick)		29	29			acked/Yards
NE	4			atieri 4				•	,	,	:	29	32	2		iross Yards F
																ttCompIn
				FII	NAL I	INDI	VIDU	IAL STA	ATISTI	CS						Completion P
																ALTIES/YAR
RUSHING	3		NO		AVG			RUSHIN		NO	YDS			TD		IBLES/BALLS
S. Davis			13	49	3.8	21	0	A. Smith		26	83	3.2	9	1		D GOALS
D. Foster			3	43	14.3		1	K. Faulk		6	42	7	23	0		
Panthers	: :		16	92	5.8	33t	1	T. Brady		2	12	6	12	0		NE PATRIC
								T. Brown		1 35	-10 127	-10 3.6	-10 23	0 1	WR	D. Branch
								Patriots		35	127	3.0	23	1	LT	M. Light
RECEIVII	VG		NO	YDS	ΔVG	LG	TD	RECEIV	ING	NO	YDS	AVG	LG	TD	LG	R. Hochst
M. Muhar			4	140			1	D. Brand		10	143	14.3	52	1	С	D. Kopper
S. Smith	iiiia	4	4		20.0		1	T. Brown		8	76	9.5	13	0	RG	J. Andruz
R. Proehl			4	71	17.8	31	1	D. Giver		5	69	13.8	25	1	RT	T. Ashwor
J. Wiggin			2	21	10.5	15	0	D. Graha		4	46	11.5	33	0	TE	D. Grahan
D. Foster			1	9	9.0	9	0	K. Faulk		4	19	4.8	7	0	WR	T. Brown
K. Mangu	ım		1	2	2.0	2	0	M. Vrab	el	1	1	1	1	1	QB	T. Brady
Panthers	: :		16	323	20.2	85	3	Patriots	::	32	354	11.1	52	3	RB	A. Smith
															FB	L. Centers
INTERCEP		S	NO	YDS	AVG	LG	TD	INTERCE	PTIONS	NO	YDS	AVG	LG	TD		
R. Howar	d		1	12	12.0	12	0	None								ROLINA PAI
															WR	M. Muhan
PUNTING			YDS		TB			PUNTIN				TB .			LT	T. Steussi
T. Sauerb	run	7	310	44.3	0	1	51	K. Walte	r :	5 173	34.6	0	2	51	LG	J. James
PUNT RE		NO	FC	YDS	AVG		TD	PUNT R	ET NO	FC	YDS	AVC	LG	TD	C	J. Mitchel
S. Smith	1. 1	1	1	2			0	T. Brown			40	10.0	28	0	RG	K. Donnal
[DOWNED	21	1	- '		2.0	, ,	U	D. Brand			2	2.0	20	0	RT	J. Gross
[DOWNLL)]							Patriots			42	8.4	28	o	TE	J. Wiggins
								i dillots		-		0.4		٠	WR	S. Smith
KICKOFF I	RET.		NO	YDS	AVG	LG	TD	KICKOFF	RET.	NO	YDS	AVG	LG	TD	QB	J. Delhom
R. Smart			4	74	18.5	22	0	B. Johns		4	78	19.5	29	0	FB	B. Hoover
S. Smith			1	30		30	0	[OUT OF							RB	S. Davis
K. Mangu	ım		1	12	12.0	12	0	•								
Panthers			6	116	19.3	30	0									G
																O.
																ne Patriots
PASSING			Α	С	YE		PCT.	TD	1	LG	S/YD		ATING			cond time ir
J. Delhon			33	16	32		48.5	3	0	85	4/28		113.6			2-29 win ove
Panthers	s:		33	16	32	23	48.5	3	0	85	4/28		113.6	ö		dam Vinatie
DACCINIC				_	v		DOT	TD	,		CNO			_		ith four sec
PASSING T. Brady	,		A 48	c 32	YE		PCT. 66.7	TD	<i>I</i> 1	LG 52	S/YD 0/0		100. !			e last-secon
T. Brady Patriots:			48 48	32 32	35 35		66.7	3 3	1	52 52	0/0		100.: 1 00. !			eion Branch' nd most in S
i atriots.			40	32	35	,	00.7	3	'	32	0/0		.00.:	•		m Brady's
															1 10	Diduy 3

•		
TEAM STATISTICS	CAR	NE
TOTAL FIRST DOWNS	17	29
By Rushing	3	7
By Passing	12	19
By Penalty	2	3
Third Down: Md/Att.	4/12	8/17
Third Down: Eff.	33%	47%
TOTAL NET YARDS	387	481
Total Offensive Plays	53	83
Avg. per Play	7.3	5.8
NET YARDS RUSHING	92	127
Total Rushing Plays	16	35
Avg. Per Rush	5.8	3.6
NET YARDS PASSING	295	354
Sacked/Yards Lost	4/28	0/0
Gross Yards Passing	323	354
AttCompInt	33-16-0	48-32-1
Completion Pct.	48.5	66.7
PUNTS/AVERAGE	7/44.3	5/34.6
PENALTIES/YARDS	12/73	8/60
FUMBLES/BALLS LOST	1/1	1/0
FIELD GOALS	<u>50</u>	31, 36, <u>41</u>

NE PATRIOTS STARTING LINEUP

	HE I AIRIOIS STARTING LINEOI									
WR	D. Branch	LE	B. Hamilton							
LT	M. Light	NT	T. Washington							
LG	R. Hochstein	RE	R. Seymour							
С	D. Koppen	OLB	W. McGinest							
RG	J. Andruzzi	ILB	T. Bruschi							
RT	T. Ashworth	ILB	R. Phifer							
TE	D. Graham	OLB	M. Vrabel							
WR	T. Brown	LCB	T. Law							
QB	T. Brady	RCB	T. Poole							
RB	A. Smith	S	E. Wilson							
FB	L. Centers	S	R. Harrison							

CAROLINA PANTHERS STARTING LINEUP

WR	M. Muhammad	LDE	J. Peppers
LT	T. Steussie	LDT	B. Buckner
LG	J. James	RDT	K. Jenkins
С	J. Mitchell	RDE	M. Rucker
RG	K. Donnalley	SLB	G. Favors
RT	J. Gross	MLB	D. Morgan
TE	J. Wiggins	WLB	W. Witherspoor
WR	S. Smith	LCB	R. Manning
QB	J. Delhomme	RCB	R. Howard
FB	B. Hoover	SS	M. Minter
RB	S. Davis	FS	D. Grant

- The Patriots won the Super Bowl for the second time in three seasons with a thrilling 32-29 win over the Panthers.
- Adam Vinatieri nailed a 41-yard field goal with four seconds left to give the Patriots the last-second victory.
- Deion Branch's 10 receptions were the second most in Super Bowl history, and MVP Tom Brady's 32 completions set a Super Bowl record.

SUPER BOWL XXXIX

SUPER BOWL XXXIX • NEW ENGLAND 24, PHILADELPHIA 21 • ALLTEL STADIUM

February 6, 2005 • 59 degrees; Clear; Wind N 12 mph • Attendance - 78,125

New England Patriots Philadelphia Eagles				1 0 0		2 7 7	3 4 7 10 7		10	OT 		F 24 21	
TEAM Q PLAY PHI 2 L. Smith 6 yd pass from D. McNabb (D. Akers kick) NE 2 D. Givens 4 yd pass from T. Brady (A. Vinatieri kick) NE 3 M. Vrabel 2 yd pass from T. Brady (A. Vinatieri kick) PHI 3 B. Westbrook 10 yd pass from D. McNabb (D. Akers)							k) k)		SCO 2	DRE Home 7 7 7 14			
NE NE PHI	4 4 4	A. Vina	ntieri 2 vis 30	2 yd fio yd pass	eld go	n D. Mo	:Nabb (D.	Akers kid	•		21 24 24	14 14 21	
RUSHING C. Dillon K. Faulk P. Pass T. Brady Patriots:		18 8 1 1 28	75 38 0 -1 112	4.2 4.8 0.0 -1.0 4.0	25 12 0 -1 25	1 0 0 0 1	B. West D. Leve D. McNa Eagles:	brook ns abb	15 1 1 1 17	44 1 0 45	2.9 1.0 0.0 2.6	22 1 0 22	0 0 0 0
RECEIVIN D. Branch C. Dillon	G	NO 11 3	YDS 133 31	AVG 12.1 10.3	LG 27 16	TD 0 0	T. Ower	ıs	NO 9 7	YDS 122 60	AVG 13.6 8.6	LG 36 15	TD 0
D. Givens K. Faulk T. Brown		3 2 2	19 27 17	6.3 13.5 8.5	13 14 12	1 0 0	T. Pinks G. Lewi L. Smith	ton s	4 4 4	82 53 27	20.5 13.3 6.8	40 30t 9	0 1
D. Graham M. Vrabel Patriots:	1	1 1 23	7 2 236	7.0 2.0 10.3	7 2t 27	0 1 2	F. Mitch J. Parry Eagles:	ell	1 1 30	11 2 357	11.0 2.0 11.9	11 2 40	0 0 3
INTERCEPT R. Harriso T. Bruschi		NO 2 1	YDS 5 0	AVG 2.5 0.0	LG 6 0	ΤD 0 0	INTERCE None		NO	YDS	AVG	LG	TD
Patriots:		3	5	1.7	6	0	PUNTIN	IG NO	YDS	AVG	: TR	IN20	IG
PUNTING J. Miller	NC		AVG 45.1		N20 3	LG 50	D. John			42.8			52 TD
PUNT RE T		FC	YDS	AVG 4.0	LG 8	TD 0		brook 3	0 2	19 0	6.3 0.0	10	0
B. Johnso Patriots:		1 0 4 1	14 26	14.0 6.5	14 14	0 0	Eagles:	3	2	19	6.3	10	0
KICKOFF R B. Johnso P. Pass C. Fauria Patriots:		NO 2 1 1 4	YDS 44 17 2 63	AVG 22.0 17.0 2.0 15.8	26 17 2 26	7D 0 0 0 0	J. Reed R. Hood Eagles:	i	<i>NO</i> 4 1 5	32	AVG 20.5 32.0 22.8	26 32 32	7D 0 0 0
PASSING T. Brady Patriots:		A 33 33	23 23	YD: 230 23 0	6	<i>PCT.</i> 69.7 69.7	TD 2 2	0 0	LG 27 27	S/YD 2/17 2/17		<i>TING</i> 110.2 110.2	
PASSING D. McNabb Eagles:)	A 51 51	C 30 30	<i>YD</i> : 35: 35 :	7	<i>PCT.</i> 58.8 58.8	TD 3 3	<i>I</i> 3 3	<i>LG</i> 40 40	S/YD 4/33 4/33	RA	75.4 75.4	

TEAM STATISTICS TOTAL FIRST DOWNS	STL 21	NE 24
By Rushing	6	4
By Passing	14	18
By Penalty	1	2
Third Down: Md/Att.	4/12	9/16
Third Down: Eff.	33%	56%
TOTAL NET YARDS	331	369
Total Offensive Plays	63	72
Avg. per Play	5.3	5.
NET YARDS RUSHING	112	45
Total Rushing Plays	28	17
Avg. Per Rush	4.0	2.6
NET YARDS PASSING	219	324
Sacked/Yards Lost	2/17	4/33
Gross Yards Passing	236	357
AttCompInt	33-23-0	51-30-3
Completion Pct.	69.7	58.8
PUNTS/AVERAGE	7/45.1	5/42.8
PENALTIES/YARDS	7/47	3/35
FUMBLES/BALLS LOST	1/1	2/1
FIELD GOALS		None
FIELD GUALS	22	NOUE

NE PATRIOTS STARTING LINEUP

WR	D. Branch	DE	J. Green
LT	M. Light	NT	V. Wilfork
LG	J. Andruzzi	OLB	R. Colvin
С	D. Koppen	OLB	W. McGines
RG	S. Neal	ILB	T. Bruschi
RT	B. Gorin	ILB	R. Phifer
TE	D. Graham	OLB	M. Vrabel
WR	D. Givens	LCB	R. Gay
QB	T. Brady	RCB	A. Samuel
RB	C. Dillon	FS	E. Wilson
FB	P. Pass	SS	R. Harrison

DHILADI DHIA FACI ES STADTING LINEUD

PHI	LADLPHIA EAGL	ES STAF	TING LINEUP
WR	T. Owens	LDE	D. Burgess
LT	T. Thomas	LDT	C. Simon
LG	A. Hicks	RDT	D. Walker
С	H. Fraley	RDE	J. Kearse
RG	J. Mayberry	SLB	D. Jones
RT	J. Runyan	MLB	J. Trotter
TE	L. Smith	WLB	K. Adams
WR	T. Pinkston	LCB	L. Sheppard
QB	D. McNabb	RCB	S. Brown
FB	J. Parry	SS	M. Lewis
RB	B. Westbrook	FS	B. Dawkins

- The Patriots joined the Dallas Cowboys as the only NFL teams to win three Super Bowls in a four-year span.
- · Deion Branch was named Super Bowl MVP after tying the then Super Bowl record with
- The Patriots defense forced four Eagles turnovers, including Rodney Harrison's game-clinching interception in the final

SUPER BOWL XLII

SUPER BOWL XLII • NEW YORK GIANTS 17, NEW ENGLAND 14 • U. OF PHOENIX STADIUM February 3, 2008 • Weather: Indoors • Attendance - 71,101

					ı en	uai	y 3, 2000 ·	wea	uiei.	iiiuo	013 • 1	HILE	luaii
				1		2	3		4	0	Т	F	:
New Yo	rk Gia	nts		3		0	0		14			17	7
New En			ts	0		7	0		7			14	ı
INCW LII	giuiiu	i dillo	LJ	0		,	O		′				•
											sco)PF	
TEAM	Q	PLAY								Vi	sitor	Hor	ne
NYG	1	L.Tvne	s 32 v	d. Field	Goa	ı					3	0	
NE	2						wski kick)				3	7	
NYG	4						ning (L.Tynes I	kick)			10	7	
NE	4						v (S.Gostkows		()		10	14	ļ
NYG	4						lanning (L.Tyne				17	14	ļ
							UAL STATI	STIC					
RUSHIN		NO		AVG	LG		RUSHING		NO		AVG	LG	TD
A. Brads		9	45	5	13	0	L. Maroney		14	36	2.6	9	1
B. Jacob		14	42	3	7	0	K. Faulk		1	7	7	7	0
E. Manni	ing	3	4	1.3	5	0	H. Evans		1	2	2	2	0
Giants:		26	91	3.5	13	0	Patriots:		16	45	2.8	9	1
							RECEIVING		NO	VDC	AVG	LG	TD
							W. Welker	,	11	103	9.4	19	0
RECEIVI	NC	NO	VDC	AVG	LG	TD	K. Faulk		7	52	7.4	14	0
A. Toom		6	84	14	38	0	R. Moss		5	62	12.4	18	1
S. Smith		5	50	10	17	0	D. Stallwort	h	3	34	11.3	18	0
D. Tyree		3	43	14.3	32	1	L. Maroney		2	12	6	8	0
P. Burres		2	27	13.5	14	1	K. Brady		1	3	3	3	0
K. Boss	55	1	45	45	45	0	Patriots:		29	266	9.2	19	1
M. Hedg	ocock	1	3	3	3	0	atilots.		23	200	3.2	13	•
A. Brads		1	3	3	3	0	INTERCEPTION	ONS	NO	YDS	AVG	LG	TD
Giants:	IIdvv	19	255	13.4	45	2	E. Hobbs	0,10	1	23	23	23	0
Olullis.						-	L. 110003			23	25	25	·
INTERCE	PTIONS	NO	YDS	AVG	LG	TD	PUNTING	NO	YDS	AVG	TB .	IN20	LG
None							C. Hanson	4	175	43.8	3 1	0	49
PUNTIN	G N	O YDS	AVG	TB I	N20	LG	PUNT RET.	NO	FC	YDS	AVG	LG	TD
J. Feagle		4 156				55	W. Welker	1	1	15	15	15	0
							K. Faulk	0	1	0	0	0	0
PUNT R	ET. N	IO FC	YDS	AVG	LG	TD	OUT OF BOUN	NDS]1	0	0	0	0	0
R. McQu	arters	3 0	25	8.3	16	0	Patriots:	1	15	15	2	15	
[TOUCH	BACK]	1 0	0	0	0	0							
-	•						KICKOFF RE	Т.	NO	YDS	AVG	LG	TD
KICKOFF	RET.	NO	YDS	AVG	LG	TD	L. Maroney		4	94	23.5	43	0
D. Hixon		2	39	19.5	25	0							
[OUT OF	BOUN	DS] 1	0	0	0	K.							

TEAM STATISTICS	NYG	NE
TOTAL FIRST DOWNS	17	22
By Rushing	4	3
, ,		-
By Passing	13	17
By Penalty	0	2
Third Down: Md/Att.	8/16	7/14
Third Down: Eff.	50%	50%
TOTAL NET YARDS	338	274
Total Offensive Plays	63	69
Avg. per Play	5.4	4.0
NET YARDS RUSHING	91	45
Total Rushing Plays	26	16
Avg. Per Rush	3.5	2.8
NET YARDS PASSING	247	229
Sacked/Yards Lost	3/8	5/37
Gross Yards Passing	255	266
AttCompInt	34-19-1	48-29-0
Completion Pct.	55.9	60.4
PUNTS/AVERAGE	4/39.0	4/43.8
PENALTIES/YARDS	4/36	5/35
FUMBLES/BALLS LOST	2/0	1/1
FIELD GOALS	32	None

	NE PATRIOTS	SIARI	ING LINEUP
WR	W. Welker	LE	T. Warren
LT	M. Light	NT	V. Wilfork
LG	L. Mankins	RE	R. Seymour
С	D. Koppen	OLB	M. Vrabel
RG	S. Neal	MLB	T. Bruschi
RT	N. Kaczur	OLB	A. Thomas
TE	B. Watson	LCB	A. Samuel
WR	R. Moss	RCB	E. Hobbs
QB	T. Brady	SS	R. Harrison
RB	L. Maroney	FS	J. Sanders
2TF	K Brady	DR	R Mariwaatha

II TORRE GIARTIS	JIAN	IIIVO EIIVEOI
P. Burress	LDE	M. Strahan
D. Diehl	LDT	B. Cofield
R. Seubert	RDT	F. Robbins
S. O'Hara	RDE	O. Umenyiora
C. Snee	SLB	R. Torbor
M. McKenzie	MLB	A. Pierce
K. Boss	WLB	K. Mitchell
A. Toomer	LCB	A. Ross
E. Manning	RCB	C. Webster
B. Jacobs	SS	Ja. Butler
M. Matthews	FS	G. Wilson
	P. Burress D. Diehl R. Seubert S. O'Hara C. Snee M. McKenzie K. Boss A. Toomer E. Manning B. Jacobs	D. Diehl LDT R. Seubert RDT S. O'Hara RDE C. Snee SLB M. McKenzie MLB K. Boss WLB A. Toomb CCB E. Manning RCB B. Jacobs SS

- The Patriots entered the game with an unprecedented 18-0 record after completing a perfect regular season.
- New England held a 14-10 lead following Randy Moss's touchdown catch with 2:42 left in the game, but the Giants scored a game-winning touchdown with 35 seconds left.
- Wes Welker tied the then Super Bowl record with 11 receptions.



PASSING E. Manning Giants:	A 34 34	<i>C</i> 19 19	<i>YDS</i> 255 255	<i>PCT.</i> 55.9 55.9	<i>TD</i> 2 2	<i>I</i> 1 1	<i>LG</i> 45 45	S/YD 3/8 3/8	RATING 87.3 87.3	
PASSING T. Brady Patriots:	4 8 48	<i>C</i> 29 29	<i>YDS</i> 266 266	<i>PCT.</i> 60.4 60.4	<i>TD</i> 1	<i>I</i> 0	<i>LG</i> 19 19	S/YD 5/37 5/37	RATING 82.5 82.5	

SUPER BOWL XLVI

SUPER BOWL XLVI • NEW YORK GIANTS 21, NEW ENGLAND 17 • LUCAS OIL STADIUM ce - 68.658

			i	Febr	uary !	5, 2012	• Weatl	ner: I	ndooi	s • At	tend	lanc		
			1		2	3		4	0	Т	F	:		
New York Giants	5		9		0	6		6			21	l		
New England Pa			0		10	7		0		_	17			
rrow England ra		•		•										
											SCORE			
	LAY								Vi	sitor	Hon	ne		
						end zone				2	0			
						ning (L. Tyr	nes kick)			9	0			
					ld Goa					9	3			
						. Brady (S.				9	10 17			
			d. Fiel			T. Brady (S	s. Gostko	WSKI I		9 12	17			
			d. Fiel							15	17			
					un faile	ed)				21	17			
						IAL STA								
	NO		AVG		TD	RUSHIN		NO		AVG	LG	TD		
A. Bradshaw	17 9	72 37	4.2 4.1	24 11	1 0	B. Green		10 2	44 21	4.4 10.5	17 11	0		
B. Jacobs D. Ware	1	6	6.0	6	0	W. Welke D. Wood		7	18	2.6	6	0		
E. Manning	1	ە 1-	-1.0	ە 1-	0	Patriots		19	83	4.4	17	0		
	28	114	4.1	24	1	i atriots	•	13	03	7.7	"	٠		
	NO 10		AVG	LG	TD ^	RECEIVI		NO	YDS		LG	ΤD		
H. Nicks M. Manningham	10 5	109 73	10.9 14.6	19 38	0	A. Herna W. Welke		8 7	67 60	8.4 8.6	12t 19	1		
B. Pascoe	4	33	8.3	12	0	D. Wood		4	42	10.5	19	1		
V. Cruz	4	25	6.3	8	1	D. Wood		3	45	15.0	19	0		
A. Bradshaw	2	19	9.5	11	0	R. Gronk		2	26	13.0	20	0		
H. Hynoski	2	19	9.5	13	0	B. Green		2	15	7.5	8	0		
J. Ballard	2	10	5.0	9	0	C. Ocho		1	21	21.0	21	0		
D. Ware	1	8	8.0	8	0	Patriots		27	276	10.2	21	2		
Giants:	30	296	9.9	38	1									
INTERCEPTIONS	NO	YDS	AVG	LG	TD	INTERCE	PTIONS	NO	YDS	AVG	LG	TD		
C. Blackburn	1	0	0	0	0	None				,,,,				
PUNTING NO	YDS	ALC	TB I	เมวก	10	PUNTIN	G NO	YDS	41/0	тві	MOO	10		
S. Weatherford 4	163	40.8			51	Z. Mesko						48		
PUNT RET. NO W. Blackmoon 1	FC 2	YDS .	AVG 5.0		TD	W. Welke		FC	YDS 0	AVG 0	LG	TD		
w. DIdCKIIIOOII 1	2	10	0.0	IU	U	DOWNE		0	0	0	0	0		
						[OUT OF B		0	0	0	0	0		
						TOUCH		0	0	0	0	0		
						Patriots		1	0	0	0	0		
WOYOFF BET		VDC	41/0			WOWOEE			VDC	41/0				
	NO 3	YDS 71	AVG 23.7	LG 34	TD 0	J. Edelm		NO	YDS 73	AVG 24.3	LG 31	TD 0		
J. Jernigan W. Blackmon	ა 1	4	4.0	4	0	TOUCH		2	13	24.3	31	U		
[TOUCHBACK]	1	0	4.0	0	0	ПООСПІ	BACK	2						
Giants:	4	75	18.8	34	Ö									
Gidillo.	-	13	.0.0	54	Ü									
PASSING	Α	С	YD:		PCT.	TD	1	LG	S/YD	RA	TING	;		
	40	30	29		75.0	1	0	38	3/14		103.8			
Giants:	40	30	290	6	75.0	1	0	38	3/14	1	03.8	1		
PASSING	Α	С	YD:	s	РСТ.	TD	1	LG	S/YD	RA	TING	;		
T. Brady	41	27	27		65.9	2	1	21	2/10		91.1			
Patriots:	41	27	270	6	65.9	2	1	21	2/10		91.1			

•		
TEAM STATISTICS	NYG	NE
TOTAL FIRST DOWNS	26	21
By Rushing	7	6
By Passing	18	15
By Penalty	1	0
Third Down: Md/Att.	5/11	6/12
Third Down: Eff.	45%	50%
TOTAL NET YARDS	396	349
Total Offensive Plays	71	62
Avg. per Play	5.6	5.6
NET YARDS RUSHING	114	83
Total Rushing Plays	28	19
Avg. Per Rush	4.1	4.4
NET YARDS PASSING	282	266
Sacked/Yards Lost	3/14	2/10
Gross Yards Passing	296	276
AttCompInt	40-30-0	41-27-1
Completion Pct.	75.0	65.9
PUNTS/AVERAGE	4/40.8	3/41.0
PENALTIES/YARDS	4/24	5/28
FUMBLES/BALLS LOST	2/0	0/0
FIELD GOALS	38, 33	29

NE PATRIOTS STARTING LINEUP

	ME PAIRIOIS S	AKIIING	LINEUF
WR	W. Welker	DT	V. Wilfork
LT	M. Light	NT	K. Love
LG	L. Mankins	DL	B. Deaderick
С	D. Connolly	OLB	T. White
RG	B. Waters	ILB	J.Mayo
RT	S. Vollmer	ILB	B. Spikes
TE	R. Gronkowski	OLB	R. Ninkovich
WR	D. Branch	LCB	D. McCourty
QB	T. Brady	RCB	K. Arrington
RB	B. Green-Ellis	S	J. Ihedigbo
2TE	N Solder	S	P. Chuna

PHILADLPHIA EAGLES STARTING LINEUP

WR	V. Cruz	LE	J. Tuck
LT	D. Diehl	LDT	L. Joseph
LG	K. Boothe	RDT	C. Canty
C	D. Baas	RE	J. Pierre-Paul
RG	C. Snee	MLB	C. Blackburn
RT	M. McKenzie	WLB	M. Boley
TE	J. Ballard	LCB	C. Webster
WR	H. Nicks	RCB	A. Ross
QB	E. Manning	SS	K. Phillips
FB	H. Hynoski	FS	A. Rolle
RB	A. Bradshaw	S	D. Grant

- · QB Tom Brady and T Matt Light tied an NFL record by starting in their fifth Super Bowl. They join Cornelius Bennett, John Elway and Charles Haley.
- · Brady passed for 276 yards against the Giants in the Super Bowl to become the alltime leading passer in Super Bowl history with 1,277 passing yards.
- · Brady threw two touchdown passes against the Giants to increase his Super Bowl total to nine. Brady is tied for second with Terry Bradshaw, behind Joe Montana's 11 Super Bowl touchdown passes.
- · Brady completed 16 straight pass completions to set a Super Bowl record. The previous record was by Joe Montana, who had 13 straight pass completions in Super Bowl 24.

SUPER BOWL XLIX

SUPER BOWL XLIX • NEW ENGLAND 28. SEATTLE 24 • UNIVERSITY OF PHOENIX STADIUM February 1, 2015 • Weather: 65 degrees; Clear skies • Attendance - 70,288

ОΤ

				_	3	-	01	
New Er	ngland	l Patriots	0	14	0	14		28
Seattle	Seah	awks	0	14	10	0		24
							sco	ORE
TEAM	Q	PLAY					Visitor	Home
NE	2	B. LaFell 1	1 yd. pass	from T. Brac	ly (S. Gostko	wski kick)	7	0
SEA	2	M. Lynch 3	3 yd. run ((S. Hauschka	kick)		7	7
NE	2	D Granka		d noor from	T Drady /C	Coethouski	kield 14	7

			sco	DRE
TEAM	Q	PLAY	Visitor	Home
NE	2	B. LaFell 11 yd. pass from T. Brady (S. Gostkowski kick)	7	0
SEA	2	M. Lynch 3 yd. run (S. Hauschka kick)	7	7
NE	2	R. Gronkowski 22 yd. pass from T. Brady (S. Gostkowski kick	() 14	7
SEA	2	C. Matthews 11 yd. pass from R. Wilson (S. Hauschka kick)	14	14
SEA	3	S. Hauschka 27 yd. Field Goal	14	17
SEA	3	D. Baldwin 3 yd. pass from R. Wilson (S. Hauschka kick)	14	24
NE	4	D. Amendola 4 yd. pass from T. Brady (S. Gostkowski kick)	21	24
NE	4	J. Edelman 3 yd. pass from T. Brady (S. Gostkowski kick)	28	24

FINAL INDIVIDUAL STATISTICS

RUSHING	NO	YDS	AVG	LG	TD	RUSHING	NO	YDS	AVG	LG	TD
L. Blount	14	40	2.9	9	0	M. Lynch	24	102	4.3	15	1
S. Vereen	4	13	3.3	7	0	R. Wilson	3	39	13.0	17	0
J. Edelman	1	7	7.0	7	0	R. Turbin	2	21	10.5	19	0
T. Brady	2	-3	-1.5	-1	0	Seahawks:	29	162	5.6	19	1
Patriots:	21	57	2.7	9	0						-
		•		•	•						
RECEIVING	NO	YDS	AVG	LG	TD	RECEIVING	NO	YDS	AVG	LG	TD
S. Vereen	11	64	5.8	16	0	C. Matthews	4	109	27.3	45	1
J. Edelman	9	109	12.1	23	1	R. Lockette	3	59	19.7	25	0
R. Gronkowski	6	68	11.3	22t	1	J. Kearse	3	45	15.0	33	0
D. Amendola	5	48	9.6	17	1	M. Lynch	1	31	31.0	31	0
B. LaFell	4	29	7.3	11t	1	D. Baldwin	1	3	3.0	3t	1
J. Develin	1	6	6.0	6	0	Seahawks:	12	247	20.6	45	2
M. Hoomanawa	nui 1	4	4.0	4	0						
Patriots:	37	328	8.9	23	4						
INTERCEPTIONS	NO	YDS	AVG	LG	TD	INTERCEPTIONS	NO	YDS	AVG	LG	TD
M. Butler	1	3	3.0	3	0	J. Lane	1	14	14.0	14	0
						B. Wagner	1	0	0.0	0	0
PUNTING NO	YDS	AVG	TR	IN20	IG	PUNTING NO	YDS	AVG	TR	IN20	IG
R. Allen				1		J. Ryan 6	269			1	61
N. Allen	. 150	-13.0	' '		54	3. Nyun 0	203	77.0	, 0		01

PUNT RET. NO FC YDS AVG LG TD PUNT RET. NO FC YDS AVG LG TD

	FUNT KEI. IV	U rc	103	AVG	LU	ID	FUNT KEI. NO	70	103	AVG	LU	ıυ
	J. Edelman	3 2	27	9.0	15	0	B. Walters 2	0	6	3.0	6	0
	[OUT OF BOUNDS]	1 0	0	0.0	0	0	[DOWNED] 1	0	0	0.0	0	0
							[TOUCHBACK] 1	0	0	0.0	0	0
⊭≥	KICKOFF RET. D. Amendola J. Develin [TOUCHBACK]	NO	YDS	AVG	LG	TD	KICKOFF RET.	NO	YDS	AVG	LG	TD
	D. Amendola	2	44	22.0	23	0	[TOUCHBACK]	5	0	0.0	0	0
	J. Develin	1	5	5.0	5	0						
_==	[TOUCHBACK]	2	0	0.0	0	0						
	Patriots:	3	49	16.3	23	0						

PASSING T. Brady Patriots:	A 50 50	<i>c</i> 37 37	<i>YDS</i> 328 328	<i>PCT.</i> 74.0 74.0	<i>TD</i> 4 4	1 2 2	LG 23 23	<i>S/YD</i> 1/8 1/8	RATING 101.1 101.1	
PASSING	Α	С	YDS	РСТ.	TD	I	LG	S/YD	RATING	
R. Wilson	21	12	247	57.1	2	1	45	3/13	110.6	
Seahawks:	21	12	247	57.1	2	1	45	3/13	110.6	

TEAM STATISTICS	NE	SEA
TOTAL FIRST DOWNS	25	20
By Rushing	1	8
By Passing	21	10
By Penalty	3	2
Third Down: Md/Att.	8/14	3/10
Third Down: Eff.	57%	30%
TOTAL NET YARDS	377	396
Total Offensive Plays	72	53
Avg. per Play	5.2	7.5
NET YARDS RUSHING	57	162
Total Rushing Plays	21	29
Avg. Per Rush	2.7	5.6
NET YARDS PASSING	320	234
Sacked/Yards Lost	1/8	3/13
Gross Yards Passing	328	247
AttCompInt	50-37-2	21-12-1
Completion Pct.	74.0	57.1
PUNTS/AVERAGE	4/49.0	6/44.8
PENALTIES/YARDS	5/36	7/70
FUMBLES/BALLS LOST	0/0	0/0
FIELD GOALS	None	<u>27</u>

NE	PATRI	OTS:	STAR	TING	LINEU	ı

	NE FAIRIUIS SIA	KIIII	LINEOF
WR	B. LaFell	LE	R. Ninkovich
LT	N. Solder	DT	V. Wilfork
LG	D. Connolly	DT	S. Siliga
С	B. Stork	RE	Cha. Jones
RG	R. Wendell	LB	J. Collins
RT	S. Vollmer	LB	D. Hightower
TE	R. Gronkowski	DB	K. Arrington
WR	J. Edelman	LCB	D. Revis
QB	T. Brady	RCB	B. Browner
TE	M. Hoomanawanui	S	P. Chung
RB	S. Vereen	S	D. McCourty

SEATTLE SEAHAWKS STARTING LINEUP

WR	D. Baldwin	LDE	M. Bennett
LT	R. Okung	LDT	T. McDaniel
LG	J. Carpenter	RDT	K. Williams
С	M. Unger	RDE	C. Avril
RG	J. Sweezy	OLB	B. Irvin
RT	J. Britt	MLB	B. Wagner
TE	L. Willson	OLB	K. Wright
WR	J. Kearse	LCB	R. Sherman
QB	R. Wilson	RCB	B. Maxwell
WR	R. Lockette	SS	K. Chancello
RB	M. Lvnch	FS	E. Thomas

- · Head coach Bill Belichick tied NFL records by matching Don Shula with his sixth Super Bowl appearance and tying Chuck Noll with his fourth Super Bowl win.
- · Tom Brady joined Terry Bradshaw and Joe Montana as the only quarterbacks with four Super Bowl victories, while matching Joe Montana's NFL-record three Super Bowl MVP Awards.
- · Brady extended his Super Bowl records for passing yards (1,605) and completions (164), while passing Joe Montana for most touchdown passes (13) in Super Bowl history.
- · Brady set Super Bowl records with 20 firsthalf completions and 37 total completions.
- · Shane Vereen's 11 receptions were a Super Bowl record for a running back, and Ryan Allen set a Super Bowl record with a 64-yard punt.



SUPER BOWL LI

SUPER BOWL LI • NEW ENGLAND 34, ATLANTA 28 OT • NRG STADIUM

February 5, 2017 • Weather: 76 degrees; Partly Cloudy • Attendance - 70,807

			1		2	3		4	0	T	F		
New England	l Patriots	5	0		3	6		19		6	34		
Atlanta Falco	ns		0		21	7		0		0	28	1	
										sco	DE		
TEAM Q	PLAY								Vi	sitor	Hon	ne	
ATL 2	D.Freen	nan 5	yd. ru	ın (M.	Bryant	kick)				0	7		
ATL 2	A.Hoop	er 19	yd. pa	ss fro	m M.R	yan (M.Brya	nt kick)		0	14		
ATL 2	R.Alford	1 82 y	d. inte	rcept	ion ret	urn (M.Brya	nt kick)			0	21		
NE 2	S.Gostk									21			
ATL 3	T.Colen)		3	28						
NE 3	J.White					9	28						
NE 4 NE 4	S.Gostk					12 20	28						
NE 4 NE 4	D.Amer J.White				20 28	28 28							
NE 5	J.White				26 34	28							
						IAL STAT							
RUSHING			AVG		TD	RUSHING		NO		AVG	LG	TD	
L. Blount	11 6	31 29	2.8 4.8	9 10	0	D. Freema		11 7	75 29	6.8 4.1	37 9	1	
J. White D. Lewis	6	29	4.8	13	0	T. Colema Falcons:	111	18	104	5.8	3 7	1	
T. Brady	1	15	15.0	15	0	raicons.		10	104	5.6	3/	'	
J. Edelman	1	2	2.0	2	0								
Patriots:	25	104	4.2	15	2								
RECEIVING	NO	YDS	AVG		TD	DE0511/11			VDC	AVG	LG	TD	
J. White	NO 14	110	7.9	LG 28	<i>טו</i> 1	J. Jones	VG	NO	87	21.8	27	0	
D. Amendola	8	78	9.8	20	1	T. Gabriel		3	76	25.3	35	0	
M. Mitchell	6	70	11.7	18	0	A. Hoope		3	32	10.7	19	1	
J. Edelman	5	87	17.4	27	0	D. Freema		2	46	23.0	39	0	
M. Bennett	5	62	12.4	25	0	M. Sanu		2	25	12.5	13	0	
C. Hogan	4	57	14.3	18	0	P. DiMarc	0	2	12	6.0	10	0	
D. Lewis	1	2	2.0	2	0	T. Colema	an	1	6	6.0	6	1	
Patriots:	43	466	10.8	28	2	Falcons:		17	284	16.7	39	2	
INTERCEPTIONS	S NO	YDS	AVG	LG	TD	INTERCEP	TIONS	NO	YDS	AVG	LG	TD	
None						R. Alford		1	82	82.0	82	1	
PUNTING N	O YDS	AVG	TB	IN20	LG	PUNTING	, NO	YDS	AVG	TB I	IN20	LG	
R. Allen	4 166	41.5	0	3	51	M. Boshe	r 6	282	47.0	0	4	56	
PUNT RET. N	O FC	YDS	AVG	LG	TD	PUNT RE	T. NO	FC	YDS	AVG	LG	TD	
J. Edelman	3 2	40	13.3	26	0	E. Weems	1	2	0	0.0	0	0	
P. Chung	1 0	-1	-1.0	-1	0	[DOWNED)] 1	0	0	0.0	0	0	
Patriots:	4 2	39	9.8	26	0								
KICKOFF RET.	NO	YDS	AVG	LG	TD	KICKOFF F	RET.	NO	YDS	AVG	LG	TD	
D. Lewis	1	20	20.0	20	0	E. Weems	6	2	25	12.5	14	0	
[TOUCHBACK]	5	0	0.0	0	0	J. Hardy		2	17	8.5	10	0	
						P.DiMarco)	1	0	0.0	0	0	
						Falcons:		5	42	8.4	14	0	
PASSING	Α	с	YD.	s	РСТ.	TD	,	LG	S/YD	RA	TING	;	
T. Brady	62	43	46	6	69.4	2	1	28	5/24		95.2		
J. Edelman	1 63	0 43	46	0	0.0		0	0	0/0 39.6				
Patriots:	68.3	2	1	28	5/24		93.8						
PASSING	Α	с	YD	s	РСТ.	TD I LG			S/YD	RA	TING	;	
M. Ryan	23	17	28		73.9		0	39	5/44		144.1		
Facions:	23	17	28	4	73.9	2	0	39	5/44		144.1		

TEAM STATISTICS	NE	ATL
TOTAL FIRST DOWNS	37	17
By Rushing	7	3
By Passing	26	13
By Penalty	4	1
Third Down: Md/Att.	7/14	1/8
Third Down: Eff.	50%	13%
TOTAL NET YARDS	546	344
Total Offensive Plays	93	46
Avg. per Play	5.9	7.5
NET YARDS RUSHING	104	104
Total Rushing Plays	25	18
Avg. Per Rush	4.2	5.8
NET YARDS PASSING	442	240
Sacked/Yards Lost	5/24	5/44
Gross Yards Passing	466	284
AttCompInt	63-43-1	23-17-0
Completion Pct.	68.3	73.9
PUNTS/AVERAGE	4/41.5	6/47.0
PENALTIES/YARDS	4/23	9/65
FUMBLES/BALLS LOST	1/1	1/1
FIELD GOALS	<u>41, 33</u>	None

٧R	C. Hogan	DB	D. Harmon
T	N. Solder	DT	A. Branch
.G	J. Thuney	DT	M. Brown
2	D. Andrews	RE	T. Flowers

NE PATRIOTS STARTING LINEUP

Ľ L С RG S. Mason LB S. McClellin RT M. Cannon LB D. Hightower TE M. Bennett LB R. Ninkovich WR J. Edelman RCB L. Ryan QB T. Brady LCB WR M. Mitchell S LCB M. Butler P. Chung RB D. Lewis D. McCourty

ΑI	LANTA FALCONS	STAR	TING LINEUP
WR	J. Jones	DE	D. Freeney
LT	J. Matthews	DT	R. Hageman
LG	A. Levitre	DB	B. Poole
C	A. Mack	DE	G. Jarrett
RG	C. Chester	LB	V. Beasley
RT	R. Schraeder	LB	D. Jones
TE	L. Toilolo	LB	D. Campbell
WR	M. Sanu	CB	R. Alford
QB	M. Ryan	CB	J. Collins
RB	D. Freeman	S	R. Allen
FB	P. DiMarco	S	K. Neal

- · The Patriots completed the biggest comeback in team history when they overcame a 25-point deficit to beat Atlanta, 34-28, in overtime in Super Bowl LI. The Patriots trailed 28-3 with 8:36 to play in the third quarter before scoring 31 points on five of their final six offensive drives to claim the win.
- · Bill Belichick won his fifth Super Bowl in 2016 to give him the most Super Bowl wins by any head coach in NFL history.
- · Brady set three Super Bowl records against Atlanta in Super Bowl LI: Most passes in a game (62), Most completions (43) and most passing yards (466).
- · With the win in Super Bowl LI and another MVP Award, Brady now has the most Super Bowl wins as a quarterback and most Super Bowl MVP awards.

SUPER BOWL LII

SUPER BOWL LII • PHILADELPHIA 41, NEW ENGLAND 33 • U.S. BANK STADIUM

February 4, 2018 • Weather: Indoors • Attendance - 67,612

OΤ

Philade	elphia	Eagles	9	13	7	12		41	TOTAL FIRST DOWNS	25	29
Νων Ει	naland	Patriots	3	9	14	7		33	By Rushing	6	4
INCVV LI	igiana	Tuttiots	3	3	17	,		55	By Passing	19	23
									By Penalty	0	2
								ORE	Third Down: Md/Att.	10/16	5/10
TEAM	Q	PLAY					Visitor	Home	Third Down: Eff.	63%	50%
PHI	1	J. Elliot 25					3	0	TOTAL NET YARDS	538	613
NE	1	S. Gostkov	vski 26 yc	I. Field Goal			3	3	Total Offensive Plays	71	72
PHI	1	A. Jeffery	34 yd. pas	s from N.Fo	les (kick faile	ed, wr)	9	3	Avg. per Play	7.6	8.5
PHI	2	L. Blount 2	21 yd. run	(pass failed)			15	3	NET YARDS RUSHING	164	113
NE	2	S. Gostkov	vski 45 yc	I. Field Goal			15	6	Total Rushing Plays	27	22
NE	2	J. White 2	6 yd. run (kick failed, v	vI)		15	12	Avg. Per Rush	6.1	5.1
PHI	2	N. Foles 1	yd. pass f	rom T. Burto	n (J. Elliot ki	ck)	22	12	NET YARDS PASSING	374	500
NE	3	R. Gronko	wski 5 vd.	pass from T	Brady (S. Go	ostkowski kick)	22	19	Sacked/Yards Lost	0/0	1/5
PHI	3			ass from N.F			29	19	Gross Yards Passing	374	505
NE	3			s from T.Bra			29	26	AttCompInt	44-29-1	49-28-0
PHI	4	J. Elliot 42			ay (o .oosa	ovisia racity	32	26	Completion Pct.	65.9	57.1
NE	4		,		Brady (S. Go	ostkowski kick)		33	PUNTS/AVERAGE	1/41.0	0/0.0
PHI	4		,	om N.Foles (, ,	JSINOWSKI KICK)	38	33	PENALTIES/YARDS	6/35	1/5
		,			pass raileu)		30 41		FUMBLES/BALLS LOST	0/0	1/1
PHI	4	J. Elliot 46	ya. Field	6091			41	33	FIELD GOALS	25, 42, 46	26, 26, 45

FINAL INDIVIDUAL STATISTICS

RUSHING	NO	YDS	AVG	LG	TD	RUSHING	NO	YDS	AVG	LG	TD	
L. Blount	14	90	6.4	36	1	J. White	7	45	6.4	26t	1	
J. Ajayi	9	57	6.3	26	0	D. Lewis	9	39	4.3	8	0	
N. Agholor	1	9	9.0	9	0	R. Burkhead	3	18	6.0	9	0	
C. Clement	3	8	2.7	6	0	T. Brady	1	6	6.0	6	0	
Eagles:	27	164	6.1	36	1	C. Hogan	1	4	4.0	4	0	
						B. Cooks	1	1	1.0	1	0	
						Patriots:	22	113	5.1	26	1	
RECEIVING	NO	YDS	AVG	LG	TD	RECEIVING	NO	YDS	AVG	LG	TD	
N. Agholor	9	84	9.3	24	0	R. Gronkowski	9	116	12.9	25	2	
Z. Ertz	7	67	9.6	19	1	D. Amendola	8	152	19.0	50	0	
T. Smith	5	49	9.8	17	0	C. Hogan	6	128	21.3	43	1	
C. Clement	4	100	25.0	55	1	J. White	2	21	10.5	15	0	
A. Jeffery	3	73	24.3	34t	1	R. Burkhead	1	46	46.0	46	0	
N. Foles	1	1	1.0	1t	1	B. Cooks	1	23	23.0	23	0	
Eagles:	29	374	12.9	55	4	P. Dorsett	1	19	19.0	19	0	
						Patriots:	28	505	18.0	50	3	
INTERCEPTIONS	NO	YDS	AVG	LG	TD	INTERCEPTIONS	NO	YDS	AVG	LG	TD	
None						D. Harmon	1	8	8.0	8	0	
PUNTING NO	YDS	AVG	TB	IN20	LG	PUNTING NO	YDS	AVG	; TB	IN20	LG	

PUNTING	NO	YDS	AVG	ТВ	IN20	LG	PUNTING	NO	YDS	AVG	TB IN2	0 LG
D. Jones	1	41	41.0	0	0	41	None					

PUNT RET. NO None	FC	YDS	AVG	LG	TD	PUNT RET. NO D. Amendola 0	FC	YDS 0	AVG 0.0	LG 0	TD 0
KICKOFF RET.	NO	YDS	AVG	LG	TD	KICKOFF RET.	NO	YDS	AVG	LG	TD
K. Barner	3	73	24.3	27	0	D. Lewis	3	45	15.0	25	0
C. Clement	1	25	25.0	25	0	R. Burkhead	0	-1	0.0	-1	0
[TOUCHBACK]	3	0	0.0	0	0	[TOUCHBACK]	6	0	0.0	0	0
Eagles:	4	98	24.5	27	0	Patriots:	3	44	14.7	25	0

PASSING	Α	С	YDS	PCT.	TD	1	LG	S/YD	RATING	
N. Foles	43	28	373	65.1	3	1	55	0/0	106.1	
T. Burton	1	1	1	100.0	1	0	1t	0/0	118.8	
Eagles:	44	29	374	65.9	4	1	55	0/0	113.3	
PASSING	Α	С	YDS	PCT.	TD	1	LG	S/YD	RATING	
PASSING T. Brady	A 48	c 28	YDS 505	РСТ. 58.3	TD 3	0	LG 50	S/YD 1/5	RATING 115.4	
	A 48 1	28 0				<i>I</i> 0 0		-,		
T. Brady	48 1 49		505	58.3	3	-	50	1/5	115.4	

NE PATRIOTS STARTING LINEUP

PHI

NE

TEAM STATISTICS

WR	B. Cooks	LE	T. Flowers
LT	N. Solder	DT	L. Guy
LG	J. Thuney	DT	M. Brown
С	D. Andrews	LB	J. Harrison
RG	S. Mason	LB	K. Van Noy
RT	C. Fleming	LB	E. Roberts
TE	R. Gronkowski	RCB	S. Gilmore
WR	C. Hogan	LCB	E. Rowe
QB	T. Brady	S	P. Chung
RB	D. Lewis	S	D. McCourty
FB	J. Develin	S	D. Harmon

PHILADELPHIA EAGLES STARTING LINEUP

	ADELI IIIA LAGE	LJ J 17	KING LINEO
WR	A. Jeffery	DE	V. Curry
LT	H. Vaitai	DT	T. Jernigan
LG	S. Wisniewski	DT	F. Cox
C	J. Kelce	DE	B. Graham
RG	B. Brooks	OLB	M. Kendricks
RT	L. Johnson	OLB	N. Bradham
TE	Z. Ertz	CB	J. Mills
WR	N. Agholor	CB	R. Darby
WR	T. Smith	S	C. Graham
RB	L. Blount	S	R, McLeod
QB	N. Foles	S	M. Jenkins

- The Patriots set a Super Bowl record with 613 total yards, with 500 net yards passing and 113 yards on the ground.
- The Patriots became the first team to have three receivers with 100-plus yards in the Super Bowl with Danny Amendola (152), Chris Hogan (128) and Rob Gronkowski (116).
- Tom Brady broke his own Super Bowl record for passing yards with 505 yards following his 466-yard performance the year before in Super Bowl LI vs. Atlanta. His 505 passing yards are also the most ever in a postseason game and is the first 500-yard passing game in NFL postseason history.
- Rob Gronkowski's 116 receiving yards are the most ever by a tight end in a Super Bowl and his nine catches gave him 68 career postseason receptions, surpassing Dallas Clark (64) for the most receptions by a tight end in NFL postseason history.



SUPER BOWL LIII

SUPER BOWL LIII • NEW ENGLAND 13, LOS ANGELES 3 • MERCEDES-BENZ STADIUM

February 3,	2019 •	Weather:	Indoors •	Attendance -	- 70,801
-------------	--------	----------	-----------	--------------	----------

					Febi	ruary	3, 2019 • Weat	her: I	ndoo	rs • A	tten	dance	e - 70,801
				1		2	3	4	0	Т	F	:	TEAM STATISTICS NE LAR
New Engla	nd F	Patriot	c	0		3	0	10		_	13	2	TOTAL FIRST DOWNS 22 14
Los Angele			.3	0		0	3	0		_	3		By Rushing 6 2
Los Aligele	5 K	dIIIS		U		U	3	U			3)	By Passing 12 11
													By Penalty 4 1
TEAM Q		PLAY								SCC	KE Hor		Third Down: Md/Att. 3/12 3/13
			41	.: 42		14.0-	.1		VI				Third Down: Eff. 25% 23%
NE 2 LAR 3		S. Gos G. Zue					31			3	0		TOTAL NET YARDS 407 260
NE 4				,			1.2 1.21.3			3 10	3		Total Offensive Plays 68 60
NE 4		S. Gos					vski kick)			13	3		Avg. per Play 6.0 4.3
INE 4		3. 605	LKOWS	KI 41 Y	ı. rie	iu God	I			13	3		NET YARDS RUSHING 154 62 Total Rushing Plays 32 18
			EII	MAL	MD	WD	UAL STATISTIC	~					Total Rushing Plays 32 18 Avg. Per Rush 4.8 3.4
			rıı	VAL I	ND	שוט	UAL SIAIISIN	LS					NET YARDS PASSING 253 198
RUSHING		NO	YDS	AVG	LG	TD	RUSHING	NO	YDS	AVG	LG	TD	Sacked/Yards Lost 1/9 4/31
S. Michel		18	94	5.2	26	1	T. Gurley	10	35	3.5	16	0	Gross Yards Passing 262 229
R. Burkhead		7	43	6.1	26	0	C. Anderson	7	22	3.1	5	0	AttCompInt 35-21-1 38-19-1
J. Edelman		1	8	8.0	8	0	R. Woods	1	5	5.0	5	0	Completion Pct. 60.0 50.0
C. Patterson		2	7	3.5	6	0	Rams:	18	62	3.4	16	0	PUNTS/AVERAGE 5/43.0 9/46.3
J. White		2	4	2.0	3	0			-	•		•	PENALTIES/YARDS 3/20 9/65
T. Brady		2	-2	-1.0	-1	0							FUMBLES/BALLS LOST 1/0 1/0
Patriots:		32	154	4.8	26	1							FIELD GOALS 46, <u>42</u> , <u>41</u> <u>53</u> , 48
RECEIVING		NO	YDS	AVG	LG	TD	RECEIVING	NO	YDS	AVG	LG	TD	WR J. Edelman LE T. Flowers
J. Edelman		10	141	14.1	27	0	B. Cooks	8	120	15.0	24	0	WR J. Edelman LE T. Flowers LT T. Brown DT L. Guy
R. Gronkows	ski	6	87	14.5	29	0	R. Woods	5	70	14.0	18	0	LG J. Thuney DT M. Brown
R. Burkhead		2	15	7.5	8	0	J. Reynolds	3	28	9.3	11	0	C D. Andrews RE D. Wise
C. Patterson		2	14	7.0	9	0	C. Anderson	2	12	6.0	9	0	RG S. Mason LB K. Van Noy
J. White		1	5	5.0	5	0	T. Gurley	1	-1	-1.0	-1	0	RT M. Cannon LB D. Hightower
Patriots:		21	262	12.5	29	0	Rams:	19	229	12.1	24	0	TE R. Gronkowski RCB S. Gilmore
													WR C. Hogan LCB J. McCourty
INTERCEPTIO	NS	NO	YDS	AVG	LG	TD	INTERCEPTIONS	NO	YDS	AVG		TD	QB T. Brady S P. Chung
S. Gilmore		1	0	0.0	0	0	C. Littleton	1	0	0.0	0	0	RB S. Michel S D. McCourty
													FB J. Develin DB J. Jones
PUNTING		YDS							AVG				L.A. RAMS STARTING LINEUP
R. Allen	5	215	43.0	0 (3	53	J. Hekker 9	417	46.3	3 0	5	65	
													WR J. Reynolds DE M. Brockers LT A. Whitworth NT N. Suh
PUNT RET.				SAVG		TD	PUNT RET. NO	FC	YDS			TD	LG R. Saffold DT A. Donald
J. Edelman		2 1	2	1.0	7	0	J. Natson 2	0	12	6.0	13	0	C J. Sullivan WILL D. Fowler
							[DOWNED] 2	0	0	0.0	0	0	RG A. Blythe OLB S. Ebukam
							[OUT OF BOUNDS] 1	0	0	0.0	0	0	RT R. Havenstein ILB C. Littleton
KICKOFF RET		NO	YDS	AVG	LG		WOVEE DE-		VDC	41/6			TE T. Higbee ILB M. Barron
C. Patterson		1	38	38.0	38	0	KICKOFF RET.	NO		AVG	LG		WR R. Woods SS J. Johnson
[TOUCHBAC	KJ	1	0	0.0	0	0	J. Natson	1	27	27.0	27	0	WR B. Cooks FS L. Joyner
							[TOUCHBACK]	3	0	0.0	0	0	RB T. Gurley CB A, Talib
													QB J. Goff CB M. Peters
													GAME NOTES

S/YD

1/9

LG

29 1/9

LG S/YD

24 4/31

1

RATING

RATING

71.4

71.4

57.9

57.9

- · The Patriots victory in Super Bowl LIII is their sixth Super Bowl win, tying the Pittsburgh Steelers for the most Super Bowl victories.
 - With the victory in Super Bowl LII, Bill Belichick joined George Halas and Curly Lambeau as the only coaches with six championships.
- Tom Brady has now won six Super Bowls, breaking a tie with Hall of Fame DL Charles Haley (5) as the only NFL player to play on six Super Bowl winning teams. Haley won two with San Francisco and three with Dallas.
- · Julian Edelman was named Super Bowl MVP after finishing with 10 receptions for 141 yards. He became the seventh wide receiver to win Super Bowl MVP honors and the second Patriots wide receiver to win the award. Deion Branch was named MVP for his performance in Super Bowl XXXIX.

С YDS

21 262

С YDS

38 19

38 19 262

229

229

PCT. TD

60.0

PCT. TD

50.0 0 1 24 4/31

50.0

PASSING

T. Brady

Patriots:

PASSING

J. Goff

Rams:

ALWAYS BE CELEBRATING





OFFICIAL SOFT DRINK OF THE NEW ENGLAND PATRIOTS





98.5 THE SPORTS HUB PATRIOTS RADIO NETOWRK





THE SPORTS HUB

BOSTON'S HOME FOR SPORTS



Six seasons, three Super Bowl championships: it's been a great ride for Bob Socci as the radio voice of the Patriots.

Socci returns for his seventh season in the booth as play-by-play broadcaster on 98.5 The Sports Hub and its 40-station network. He's won rave reviews for his enthusiasm and accuracy since taking the helm for the 2013 campaign. Before joining the Patriots, Bob served as the voice of the Naval Academy Midshipmen for 16 seasons, and called Triple A baseball, most recently for the Pawtucket Red Sox. for a decade.

Socci is joined in the booth by former Patriots quarterback Scott Zolak, who's entering his eighth season as action analyst. Prior to moving upstairs he spent a season with the legendary broadcast team of Gil Santos and Gino Cappelletti as a sideline reporter. Prior to that, he served six seasons as a co-host of "Patriots Preview" and "Patriots Postgame" on the Radio Network. He's currently heard daily as co-host of the "Zolak and Bertrand" Show on the Sports Hub, where his experience as a pro athlete and his boundless energy keep Boston listeners engaged and entertained all year long.

The gameday experience on the Network starts three hours before kickoff with "Patriots Preview," with hosts Marc Bertrand and Christopher Gasper. The co-host of the Sports Hub's midday show, Bertrand is entering his fifth season as quarterback of the Network's pre and postgame programming. He previously helmed the "Patriots Pregame

Social" on Patriots.com for two seasons. A UMass grad, he won Associated Press awards for both his play-by-play and talk shows covering the Minutemen. Marc is also a frequent contributor to NBC Sports Boston. Gasper is back for his 12th season on "Patriots Preview," his fourth as a full-fledged co-host. The Lynn Mass., native is a *Boston Globe* columnist, and he also co-hosts the Saturday morning "Gasper & Murray" show on the Sports Hub.

Joining Bertrand on "Patriots Postgame" is Jim Murray of the Sports Hub's "Felger & Massarotti" show. Jim also hosted the "Patriots Pregame Social" on Patriots.com for two seasons. He and Bertrand will take over right after the final whistle, breaking down the game, airing postgame press conferences and giving the fans a chance to react.

The football season never ends on the Patriots flagship station, 98.5 The Sports Hub. From morning-after breakdowns with "Toucher and Rich," X's and O's with "Zolak and Bertrand," no-holds-barred opinions from "Felger and Massarotti," to the voice of the fans at night on the "Adam Jones Show," the Patriots are always front and center. One of the first sports franchises to broadcast their games on FM, the Patriots begin their 25th season of airing every block, tackle and kick in crystal-clear stereo. The Pats are entering their 11th season on The Sports Hub, where you'll also find the broadcasts of the New England Revolution, Boston Bruins and Boston Celtics.



98.5 THE SPORTS HUB PATRIOTS RADIO NETOWRK

FLAGSHIP STATION	New Hampshire
WBZ-FM Boston	WFNQ106.3 FM
Massachusetts	WPKQ North Conway 103.7 FM
WBZ-FM Boston	WSAK
WAQY Springfield	WSHK Portsmouth/Dover 105.3 FM
WBEC Pittsfield	WNNH
WPKZ	WLNH98.3 FM
WNAW1230 AM	WEMJ Laconia
WBSM1420 AM	WINQ Keene
WPVQ95.3 FM	WXXKLebanon
WSAR Fall River	WAAR100.5 FW
WWFX100.1 FM	Vermont
WXTK Hyannis 95.1 FM	WCPV Burlington
WMRC Milford 103.1 FM/1490 AM	WDVT
WBOQ Gloucester 104.9 FM	WIKE1490 AM
Maine	WINQ1490 AM
WBLM102.9 FM	WRFK Barre/Montpelier 107.1 FM
WEBB	WSTJ1340 AM
WEZQ Bangor	•
WOZIPresque Isle101.9 FM	Rhode Island
Connecticut	WPRO Providence 630 AM
WTIC1080 AM	WEAN Providence 99.7 FM
WINY1350 AM	New York
WGCH1490 AM	WHTK Rochester
WINEBrookfield	

2019 PRESEASON TV NETWORK

Patriots preseason games will be broadcast live and in HD on WBZ Channel 4 in Boston and a network of affiliates throughout New England. Kraft Sports Productions will produce the broadcasts.

The Patriots preseason television broadcast was revamped for the 2018 season. 98.5 The Sports Hub's Patriots play-by-play voice Bob Socci joined former Patriots quarterback and color commentator Scott Zolak in the broadcast booth.

The telecast will be aided by former Patriots linebacker Rob Ninkovich and WBZ-TV's Steve Burton, teaming up to provide sideline analysis.

FIESE	asui	i Di Uducasi a	cileuule
Date		Opponent	Time
Thu., Aug. 8	at	Detroit	7:30 p.m.
Sat., Aug. 17	at	Tennessee	7:00 p.m.
Thu., Aug. 22		Carolina	7:30 p.m.
Thu., Aug. 29		N.Y. Giants	7:30 p.m.
Pres	easo	n Television I	Network
WBZ TV		Bosto	on, MA (Flagship)
WVII			Bangor, ME
WCAX			. Burlington, VT
WCTX/WTNH .			Hartford, CT
WMUR			Manchester, NH
WMTW			Portland, ME
WPRI			. Providence, RI
WWLP			.Springfield, MA
KFVE			Honolulu, HI
			. Anchorage, AK
			Fairbanks, AK
			Juneau, AK

PATRIOTS POOL REPORTERS



Patriots beat writers Mike Reiss of ESPN.com and Phil Perry of NBC Sports Boston will serve as the pool reporters in 2019. In the event that there is the need to get comments from a game official after the game, the pool reporters will be allowed access to ask questions.





PATRIOTS FOOTBALL NETWORK

NOT JUST GAMEDAY... EVERY DAY... THE PATRIOTS ARE ON!

Interest in the Patriots is at an all-time high and there has never been more exclusive Patriots content to satisfy the devoted fan. Patriots Nation can tune in and connect to Patriots content via print, television, radio and online entities. With everything from Emmy Award-winning television shows to streaming video and podcasts, staying up to date and in the know is easy with the following exclusive Patriots content:

PATRIOTS ON TV

PATRIOTS ALL ACCESS

Fridays from 7-8 p.m. on WBZ-TV and Sunday from 9 -10 a.m. on TV 38 - Boston, MA; WWLP in Springfield, MA; WCAX in Burlington, VT; WVII in Bangor, ME; WMTW in Portland, ME; WCTX in Hartford, CT and WPRI in Providence, RI.

Check your local listings for airtime.

The Emmy Award-winning "Patriots All-Access" airs weekly throughout the season on WBZ-TV Channel 4 in Boston and regional affiliates in Hartford, Providence and Springfield, MA, Burlington, VT Portland and Bangor ME.



"Patriots All-Access" features exclusive behind-the-scenes access and in-depth weekly features on Patriots players and personnel. Hosted by WBZ's Steve Burton, the show features weekly sit-downs with Bill Belichick including the popular "Belestrator" segment where the coach breaks down upcoming opponents with Scott Zolak. The program airs Fridays from 7 p.m.-8 p.m. on WBZ-TV and Sunday from 9 a.m.-10 a.m. on myTV38 in Boston. Check local listings for airtime.

PATRIOTS THIS WEEK

Fridays from 10:30-11 p.m. on NBC Sports Boston

Insider information. Passionate debate. Timely analysis. That's what "Patriots This Week" delivers. The show is hosted by Bob Socci and features former Patriots Scott Zolak and Matt Chatham for this fast-paced, half-hour of football talk. From breaking down the previous contest to game planning the next opponent, there's no better way to get ready for football than "Patriots This Week" — every Friday at 10:30 p.m. on NBC Sports Boston.



BOSTON'S HOME FOR SPORTS

PATRIOTS 5th QUARTER

Immediately following each game on WBZ-TV/myTV38

WBZ-TV and myTV38 team up to broadcast "Patriots 5th Quarter" immediately following each Patriots game. Steve Burton, Scott Zolak and Christian Fauria provide instant reaction and analysis in studio and at the stadium. "Patriots 5th Quarter" also features exclusive live coverage of Patriots postgame press conferences with Bill Belichick and Tom Brady.

Patriots Unfiltered TV NBC Sports Boston

The crew from Patriots Unfiltered teams up with NBC Sports Boston once again for "Patriots Unfiltered TV." Tune in each Thursday as the boys recap the previous week's Patriots game while looking ahead to the upcoming opponent. "Patriots Unfiltered TV" is the perfect way to prepare for each game. Check local listings for airtime.

PATRIOTS ON RADIO



PATRIOTS PREGAME AND POSTGAME

Before and after each game on The Sports Hub Patriots Radio Network For a complete list of The Sports Hub's 40 affiliates, see page 489.

98.5 The Sports Hub is the Patriots flagship station, broadcasting every Patriots game across its FM radio network and featuring broadcasting duo Bob Socci and Scott Zolak. Three hours prior to kickoff, during halftime and after the game, Marc Bertrand and Chris

Gasper will be serving up all the pregame news and notes, while Jim Murray joins Bertrand for the postgame show, which includes live sound from the postgame press conferences.

PATRIOTS MONDAY presented by Ace Ticket

Mondays during the season on WEEI Sports Radio 93.7 FM (Boston); 103.7 FM (Providence); 1440 AM (Worcester); 105.5 FM (Springfield); 96.3 FM (Cape Cod); 95.9 FM (Portland/Lewiston, ME); 93.5 FM (Keene, NH) and Patriots.com.

WEEI Sports Radio broadcasts Patriots Monday each week, offering fans unique insight and analysis from Bill Belichick and Tom Brady in addition to other Patriots players. WEEI will broadcast Patriots Monday live from Gillette Stadium each Monday, kicking off with The Greg Hill Morning Show at 6 a.m., followed by Dale Arnold and Rich Keefe at 10 a.m. and Glenn Ordway, Lou Merloni, Christian Fauria from 2 to 6 p.m.



PATRIOTS FRIDAY

Fridays during the season on WEEI Sports Radio 93.7 FM (Boston); 103.7 FM (Providence); 1440 AM (Worcester); 105.5 FM (Springfield); 96.3 FM (Cape Cod); 95.9 FM (Portland/Lewiston, ME); 93.5 FM (Keene, NH) and Patriots.com.

WEEI broadcasts Patriots Friday each week, offering fans a look ahead at the weekend's game, match ups and rivalries. Various Patriots players will be featured on air. WEEI will broadcast Patriots Fridays each week throughout the season.



PATRIOTS.COM AND THE OFFICIAL PATRIOTS APP

The team's official website and app for iOS and Android are the most comprehensive sources of Patriots content on the planet. News, video, photos and audio are updated 365 days a year by the Kraft Sports & Entertainment Content team.

NEWS

Patriots.com features daily updates and exclusive content offering everything from breaking news to player features and the popular "Unfiltered Q&A" postings.

VIDEO

The Patriots offer video ready for any device with a screen. Live video includes every Bill Belichick and Tom Brady press conference, the Dunkin Pregame Show and the Postgame Show along with other events such as

PAIRIUTS .COM

special episodes of Patriots All Access and the Patriots Hall of Fame induction ceremony. On demand video ranges from daily news updates, special features, player interviews, game highlights and Patriots Cheerleaders. Video offerings also include exclusive content such as postgame locker room celebrations and "Belichick Breakdown" where Coach gives his unique insight into opponents and plays.

AUDIO

Live, original radio shows and on demand podcasts produced from the studios at Gillette Stadium are available on Patriots.com, the Patriots app, Tuneln Radio, iTunes, Spotify and other podcast platforms. The line-up includes "Patriots Unfiltered," the team's flagship show featuring the writers from Patriots.com and "Patriots Playbook" with John Rooke. New for 2019! — "Patriots Off Topic" is a weekly podcast hosted by Patriots.com Lifestyle editor Angelique Fiske and Patriots social media editor Mackenzie Knoop, covering all things Patriots off the field, in the community and on social media.

Additional audio content includes, every press conference and conference call, player interviews, Training Campcast, Patriots Prospect Reports and special live NFL Draft shows. Patriots audio: anytime, anywhere. Check Patriots.com for in-season and offseason schedules.

PHOTOS

The Patriots in-house photographers produce the largest selection of Patriots game action and behind-the-scenes photos in the world. Hundreds of player and cheerleader galleries will keep you clicking!

PATRIOTS SOCIAL MEDIA

The Patriots social media channels bring the fans closer to the team with unmatched behind-the-scenes access. From press releases and roster transactions to action photos and exclusive videos, the Patriots social media accounts are a must follow for all Patriots fans. The Patriots are active on multiple platforms, providing on-field statistics and milestones, off-the-field lifestyle content as well as information, news and updates. Follow the team's official accounts: Facebook (NewEnglandPatriots), Twitter (@patriots), Instagram (@patriots), Snapchat ('patriots'), YouTube (patriots), Google+ (+patriots) and Pinterest (patriots)



2019 PATRIOTS CHEERLEADERS

The New England Patriots Cheerleaders and Pat Patriot Mascot look forward to another banner year in 2019. This year's squad looks to build on the success of previous seasons, including having been previously recognized as the No. 1 cheerleading squad in the NFL and Pat Patriot acknowledged as one of the top 10 most recognizable mascots by Forbes magazine.

The Patriots Cheerleaders have been featured in Muscle and Fitness Hers and Sports Illustrated. They have opened for, performed with or during the live shows of Toby Keith, Aeorosmith, Florida Georgia Line, Jason Aldean, Dierks Bently, Hootie and the Blowfish and Blues Traveler. You can also find the Patriots Cheerleaders in the news, having been featured on Good Morning America. The Today Show, Access Hollywood, Entertainment Tonight, E! and Inside Edition.

The team has consistently been praised for its ability to harness and develop relationships with fans and aspiring cheerleaders through their interactive website and very popular social media platforms. Supporting the efforts of charitable organizations throughout New England, the cheerleaders are able to use their celebrity status to make a difference in the community. In addition to their philanthropic efforts, the squad makes about 1,000 individual public appearances annually for businesses and corporations, spreading cheer to fans at a variety of events throughout New England and across the country. Those bookings include trade shows, grand openings, parades, autograph sessions and Monday Night Football promotions, to name a few.

The New England Patriots Cheerleaders proudly maintain a well-established Junior Cheer-leader program, where youths ages 7-17 attend a clinic with the squad, perform on the Gillette Stadium field, and make community appearances with the Patriots Cheerleaders throughout the season in conjunction with the squad's community relations efforts. While the Patriots Cheerleaders have become accustomed to entertaining thousands of Patriots fans from the sidelines, members of the squad have traveled overseas on goodwill missions to entertain thousands of patriots on the front lines. The Patriots Cheerleaders have performed in over two dozen combat areas and have visited more than 25 countries. In addition to their goodwill military missions and appearances throughout the United States, the squad has entertained and appeared at many high-profile events, including performances in Super Bowls, Pro Bowls, an American Bowl in Mexico City, Patriots games in London in 2009 and 2012, and Mexico City again

In an effort to increase awareness and interest in the NFL and the New England Patriots, the Patriots Cheerleaders have made seven trips to China. The cheerleaders traveled to Hong Kong, Guangzhou, Beijing and Shanghai as part of the NFL Home Field event, participating in interactive events, teaching a youth clinic and bringing the glamour and excitement of American football games to China.

A spring audition drew approximately 400 applicants to compete for the opportunity to join the 2019 New England Patriots Cheerleading squad. This year's co-ed squad consists of 34 accomplished women and men including 20 returning veterans and 14 rookies. The squad is populated with a wide range of students and professionals, including two physical therapists, an electrical engineer, a musician and a dental hygienist. Following their appointment to the squad, the cheerleaders traveled to Saint Lucia to shoot their annual calendar. This year's squad will continue to serve not only as day-of-game entertainers, but also as Patriots ambassadors throughout New England and around the world. Patriots Cheerleaders and the Pat Patriot Mascot appearances make functions more memorable for everyone. For more information on booking the Patriots Cheerleaders or Pat Patriot Mascot, e-mail cheerleaders@patriots.com.





Director of Cheerleading Tracy Sormanti

Cheerleading Coordinator Jennifer Sullivan

Cheerleading Assistant Julia Scaparotti

> Pat Patriot Mascot Adam Visbaras Scott Smith

Line Captains Alex Brandy Andrea Cadigan Alyssa Crane Courtney Krauss Julia Rossi

Veterans

Caitrin Bellavance Ashlee Bourgue Alicia Capone Melinda Carraher Jenna Cloutier Lauren Daniska Morgan Dzicek Michaela Main Victoria McAleer Nicolette Peloquin Kendall Pope Jamie Ramirez Adrena Santorsola Leanne Santorsola Isabella Tropeano

Rookies

Laura Aramini Driss Dallahi Daescia DeMoranville Kayla Jensen Alexis Melvin Kaitlyn Morris Savaná Petruzello Serena Petruzello Dana Richardson Steven Sonntag Victoria Stavropoulos Bailey Williams Alysha Yarbrough **Emily Yeo**



2019 STAFF DIRECTORY

Ownership/Board of Directors

Robert K. Kraft, Chairman and CEO Jonathan A. Kraft, President Daniel Kraft Josh Kraft

Coaching Bill Belichick, Head Coach Cam Achord, Assistant Special Teams Steve Belichick, Secondary, Safeties Bret Bielema, Defensive Line Moses Cabrera, Head Strength and Conditioning Nick Caley, Tight Ends
DeMarcus Covington, Outside Linebackers Ivan Fears, Running Backs Joe Judge, Special Teams Coordinator/Wide Receivers Joe Kim, Director of Skill Development Mick Lombardi, Assistant Quarterbacks Deron Mayo, Assistant Strength and Conditioning Jerod Mayo, Inside Linebackers

Josh McDaniels, Offensive Coordinator/Quarterbacks Mike Pellegrino, Cornerbacks Mike Pellegrino, Cornerbacks Cole Popovich, Assistant Running Backs Dante Scarnecchia, Offensive Line Brian Belichick, Coaching Assistant Carmen Bricillo, Coaching Assistant Bob Fraser, Coaching Assistant

Player Personnel

Nick Caserio, Director of Player Personnel Mike Aronian, Software Engineer Alex Brooks, Scouting Assistant Steve Cargile, Pro Scout D.J. Debick, Area Scout Matt Groh, National Scout Tim Heffelfinger, Area Scout Jordon Hein, Scouting Assistant Jonathan Howard, Area Scout Tucker Ingraham, Area Scout Matt Lindsay, Data Analyst Ronnie McGill, Pro Scout Nancy Meier, Director of Scouting Administration Richard Miller, Research Director Marshall Oium, Pro Scout Monti Ossenfort, Director of College Scouting Taylor Redd, Scouting Assistant
Brian Smith, College Scouting Coordinator Camren Williams, Area Scout Brandon Yeargan, National Scout Dave Ziegler, Director of Pro Scouting

Football Operations

Berj Najarian, Director of Football/Head Coach Administration Ernie Adams, Football Research Director Richie Armand, Assistant, Player Operations & Engagement Bobby Brown, Coordinator, Football Operations & Team Travel Dan Famosi, IT Specialist Ted Harper, Team Sports Dietitian

Chris Mattes, Coordinator, Player Operations & Engagement

Equipment

Brenden Murphy, Equipment Manager Cory Goldstein, Equipment Assistant Michael Redman, Equipment Assistant Scott Weeden, Equipment Assistant

Athletic Trainers

Jim Whalen, Head Athletic Trainer Michael Akinbola, Assistant Athletic Trainer/Physical Therapist Johannn Bilsborough, Director of Performance & Rehabilitation Chris Dolan, Physical Therapist Daryl Nelson, Assistant Athletic Trainer

Medical

Mark Price, M.D., Medical Director Peter Asnis, M.D., Team Physician Bertram Zarins, M.D., Team Physician Emeritus Bertram Zarins, m.D., learn Prysician Emeritus Paul Cusick, M.D., Physician, Mass General Britt Nicholson, M.D., Physician, Mass General Li Tso, M.D., Physician, Mass General Michael A. Miller, D.C., CCSP, Team Chiropractor Scott Martin, Team Physician

Jimmy Dee, Video Director Teddy Cioper, Video Assistant Fernando Neto, Assistant Video Director Jared Rita, Video Assistant

Administration

Jane Lydon, Executive Assistant to the Chairman and CEO Tracy Fiore, Executive Assistant to the President Anya Gorny, Executive Assistant to the President Robyn Glaser, Vice President, The Kraft Group and Club Counsel, the New England Patriots/ Chief NFL Compliance Officer Kim Healey, Executive Assistant Al Labelle, Chief of Staff to the Chairman and CEO

Margaret Murphy-Keefe, Executive Assistant to the President

Broadcast Production

Matt Smith, Senior Executive Producer

Corporate and Community Affairs

Josh Kraft, President of the New England Patriots Foundation Andre Tippett, Executive Director of Community Affairs Donna Spigarolo, Director of Community Relations

Gillette Stadium Operations

Jim Nolan, Chief Operating Officer Jason Stone, Vice President of Stadium & Site Operations

Finance

Jim Wilson, Vice President of Finance

Food and Beverage

David Wheeler, Vice President of Food and Beverage

Human Resources

Robin Boudreau, Vice President of Human Resources

Information Technology

Michael Israel, Chief Information Technology Officer

Legal

Jim Cobery, General Counsel, The Kraft Group

Media Relations

Stacey James, Vice President of Media & Community Relations Aaron Salkin, Director of Media Relations Michael Jurovaty, Assistant Director of Media Relations Anne Noland, Communications Strategist Mark Robbins, Media Relations Coordinator

Cecily Faenza, Digital Content Manager Lauren Spencer, Social Media Coordinator

Patriots Cheerleaders

Tracy Sormanti, Cheerleader Director

Patriots Football Weekly and Patriots.com

Fred Kirsch, Publisher and Vice President of Content

Retail Operations

James Scollins, Senior Director of Retail Operations

Sales and Marketing

Jennifer Ferron, Chief Marketing Officer Murray Kohl, Vice President of Corporate Sponsorship Sales David Pearlstein, Vice President of Corporate Relationships Ali Towle, Senior Director of Brand and Fan Experience

TeamOps

Bill Christiansen, Vice President of Security

The Patriots Hall of Fame presented by Raytheon

Bryan Morry, Executive Director

Ticket Operations

Sarah Bravo, Director of Box Office Bryan Flaherty, Director of Patriots Ticketing



THE PATRIOTS AND THE COMMUNIT

A WINNING TEAM

Twenty-five years ago, when the Kraft family purchased the New England Patriots, one of their first orders of business was to establish the New England Patriots Foundation and to give back to the communities they call home. Since its inception, the Patriots Foundation, a 501(c)(3) non-profit entity, has supported thousands of charitable and philanthropic agencies throughout New England.

The foundation's primary goal is to support programs that aid the youth and families of New England while underscoring the Kraft family's deep commitment to philanthropic activities in the community. The foundation has assisted programs that foster cultural diversity, education, special interest in youth programs that encourage special ceremony at Gillette Stadium. education, creativity and development of character



Patriots Chairman and CEO Robert Kraft recognized family and health. The foundation has also taken a Vietnam War veterans and Gold Star families during a

Throughout the year, current and former Patriots players, members of the Patriots Women's Association, Patriots cheerleaders and Pat Patriot can be found volunteering all across New England. Through their Celebrate Volunteerism initiative, the foundation is committed to celebrating community volunteers, promoting the importance of volunteering and encouraging Patriots fans to give back to their communities. To learn more about the foundation's programs, please visit www.patriots.com/community.

THE NEW ENGLAND PATRIOTS FOUNDATION



CONTACT INFORMATION

To learn more about foundation-related events and programs, please visit www.patriots.com/community. If you have any questions, please contact us at 508-543-8200 or charitableevents@patriots.com.



NEW ENGLAND PATRIOTS FOUNDATION FUNDRAISING EFFORTS

Patriots Premiere and Ron Burton Community Service Award

The New England Patriots Premiere event is held on the field at Gillette Stadium to ring in the new season and raise funds for the Patriots Foundation. Patriots players and coaches come together to mingle with fans on the big night, which includes dinner, live and silent auctions and the presentation of the Ron Burton

Community Service Award. The Burton Award honors the Patriots player who most embodies the qualities of Burton, the first player drafted by the team who was known for his commitment to the community and helping others. Previous winners include Joe Andruzzi (2003), Troy Brown (2004), Matt Light (2005), Jarvis Green (2006), Ty Warren (2007), Larry Izzo (2008), Kevin Faulk (2009), Vince Wilfork (2010), Jerod Mayo (2011), Zoltan Mesko (2012), Matthew Slater (2013), Devin McCourty (2014), Nate Solder (2015), Rob Gronkowski (2016), Jordan Richards (2017) and Joe Cardona (2018).



Robert Kraft and the Burton family present the Patriots 2018 Ron Burton Community Service Award to Joe Cardona.

Patriots Fantasy Camp

Each year, the Kraft family and the Patriots Foundation provide fans with exclusive access to their favorite team during a unique charitable event. Participants experience a day in the life of a Patriot as they go toe-to-toe with the entire roster on the field of Gillette Stadium. They also receive instructions from the Patriots coaching staff, exclusive behind the scenes tours of the locker room, weight room and more. All proceeds from this charitable event benefit the foundation.



Tom Brady breaks down a huddle during the 2019 Patriots Fantasy Camp.

Patriots License Plates

The Patriots are pleased to offer specialty license plates in Massachusetts and Rhode Island to benefit the Patriots Foundation. Fans in New Hampshire have the opportunity to purchase a Patriots decal sticker for their license plates. Proceeds raised from the license plate program are funneled directly back to the states in which the plates are issued. Fans can order their Patriots license plates and decal stickers by visiting www.patriots.com/community.





Super Bowl Ring Raffle

The Kraft family and the New England Patriots Foundation are giving one lucky fan an opportunity to win an authentic, personalized Super Bowl LIII championship ring. Once the winner is selected, the ring will be personalized with their last name. Raffle tickets are \$10 each and all proceeds will support the New England Patriots Foundation. Visit www.patriots.com/ringraffle to learn more.





Patriots Boston Marathon Team

For the past 12 years, the Patriots have fielded a team to run the historic Boston Marathon to raise funds for the Patriots Foundation. Since its inception, the marathon team has raised more than \$2.5 million for the Myra Kraft Community MVP Awards and the Celebrate Volunteerism initiative. Visit www.patriots.com/community to learn more.

Gillette Stadium Marathon

On Sept. 13, the Kraft family and New England Patriots Foundation will host the second annual Gillette Stadium Marathon. Runners have an opportunity to run either a full or half marathon on the warning track surrounding the Gillette Stadium turf. All proceeds raised from this event will support the New England Patriots Foundation and their efforts to combat homelessness. Visit www.patriots.com/community to learn more.





Patriots Platelet Pedalers

EXTRA Points



The Patriots Platelet Pedalers ride in the Pan Massachusetts Challenge, a weekend-long charity bicycle ride to benefit Dana-Farber Cancer Institute. Started in 1980, the Pan-Mass Challenge is the largest charity bicycling event in the country, raising more than \$650 million for cancer research and treatment. For the past 11 years, the Patriots Platelet Pedalers have pedaled together to fund raise for Dana-Farber, with the money earmarked for Dr. Ken Anderson, the Kraft Family Professor of Medicine at Harvard Medical School and Dana-Farber Cancer Institute, to support his multiple myeloma research and development of novel therapies. Since 2008, the Patriots Platelet Pedalers have raised more than \$9.5 million.

FOUNDATION EVENTS AND PROGRAMS



Each November, the Kraft family is joined by more than a dozen current and former Patriots players to deliver holiday baskets filled with Thanksgiving meals to families in need.

New England Patriots Foundation Children's Holiday Party

The annual Children's Holiday Party is one of the Kraft family's and the foundation's long-standing charitable traditions. Each year, more than 250 children in need from the Salvation Army and community centers throughout the region enjoy a night of food, fun and holiday memories at Gillette Stadium. Patriots players, cheerleaders and Pat Patriot join the children to play holiday-themed games, sign autographs and provide the children with holiday gifts. The annual highlight of the event is a game called "Build-A-Tree," a game in which the children, working in teams, race to decorate Patriots players in bows, ornaments, tinsel and more. Since this event was established, more than 5,000 children have enjoyed this holiday celebration.

Thanksgiving-in-a-Basket

More than 25 years ago, one of the first community events hosted by the New England Patriots Foundation was their Thanksgiving basket giveaway. Each year, on the Tuesday before Thanksgiving, the Kraft family is joined by current and former Patriots players at Morgan Memorial Goodwill Industries in Boston to ensure that families enjoy a complete Thanksgiving meal. All of the recipients are families who participate in Goodwill's job training programs and are overcoming barriers to self-sufficiency. Over the past 25 years, the Kraft family and the New England Patriots Foundation have presented more than 5,000 complete Thanksgiving meals to families in need.



Patriots players, cheerleaders and Pat Patriot participate in a variety of holiday-themed games during the annual Children's Holiday Party.



Patriots players Dont'a Hightower and Devin McCourty bring smiles to children at the annual Gifts from the Gridiron event at Bass Pro Shops at Patriot Place.

Gifts from the Gridiron

The foundation partners with Devin McCourty, Bass Pro Shops at Patriot Place and the New England Patriots Alumni Club to host an annual holiday shopping spree for children from local homeless shelters. During this holiday event, youth are provided \$400 gift cards to purchase winter jackets, hats, gloves, toys and gifts for loved ones. Each child pairs up with a current or former Patriots player, cheerleader or member of the Patriots Women's Association who help the children to select and wrap their gifts. The evening also includes dinner, photos with Santa, crafts, music, games and more.





Salute to Service

The Kraft family and the Patriots have always had a deep appreciation for the military. Through the Salute to Service campaign, the Patriots organization is dedicated to recognizing and thanking those who have served and those who continue to serve our country. At each home game, five active duty military members lead the Patriots out onto the field and receive a standing salute from their VIP seating in the Row of Honor. Current and former Patriots players have also hosted football clinics at military bases, visited veterans hospitals, taken part in deployment ceremonies, helped build homes for wounded veterans and much more.



Robert Kraft and the New England Patriots Foundation invite more than 50 active duty military members to attend Patriots training camp as their special guests.



Patriots players, including defensive back Duron Harmon, visit schools across New England to read to children and to promote the importance of education.

Education and Literacy

The Kraft family and the New England Patriots Foundation are dedicated to promoting the importance of education to youth across the region. Throughout the year, current and former Patriots players visit community centers and schools all around New England to speak to students about the importance of reading. Every March, current and former players celebrate Dr. Seuss' birthday and Read Across America week by visiting schools and reading to students.

The foundation also hosts an annual summer reading blitz called Read Between the Lines. In partnership with JetBlue and the Patriots Hall of Fame presented by Raytheon, students are encouraged to read for at least 1,000 minutes during their summer break.



Youth Football

The Kraft family and the New England Patriots Foundation are committed to providing opportunities for youth to play the game of football. Each year, the foundation teams with the New England Patriots Alumni Club to host more than 25 Football for YOU clinics all across New England. These free, one-day clinics



David Andrews leads an offensive line skill station during a Football for You clinic at Joint Base Cape Cod.

are led by Patriots alumni who teach the fundamentals of football to youth ages 9 to 14. The foundation has also donated millions of dollars to help local youth programs purchase equipment and renovate their fields. The Patriots celebrate youth football during the preseason, honor outstanding coaches with their High School Coach of the Week program and Gillette Stadium hosts the Massachusetts high school football state championships. The foundation is also actively involved in flag football leagues across the region and plays host to the Special Olympics Football and Cheerleading Championships at Gillette Stadium. Through these programs, the Kraft family and the Patriots Foundation continue to advocate for the health and safety of the game while also providing opportunities for youth to participate.



Myra Kraft Community MVP Awards

The Myra Kraft Community MVP Awards honor individuals who exemplify leadership, dedication and a commitment to improving their communities through volunteerism. Through this program, nonprofit organizations across New England have the opportunity to recognize their hardworking volunteers for the invaluable time and support they provide to their communities. Since 1998, this program has celebrated

PATRIOTS FOUNDATION . CELEBRATE VOLUNTEERISM

more than 300 volunteers and provided more than \$3 million in grants to local charities. The 2018 Myra Kraft Community MVP Award winners ranged in age from 13 to 92 and represented every state in New England. The honorees supported a variety of causes including education. healthcare. homelessness prevention, mentoring, military, violence prevention and more.



Robert Kraft, Josh Kraft and Andre Tippett congratulated the Myra Kraft Community MVP winners during a special awards ceremony at Gillette Stadium.

Hospital Visits

Throughout the year, current and former Patriots players, coaches, cheerleaders and Pat Patriot make dozens of trips to New England area hospitals. During these visits, the special guests participate in games, crafts and other activities that bring smiles to patients and their families. As part of an annual tradition, the Patriots rookies make a group visit to Boston Children's Hospital and offer their support to children.



Patriots running back James White smiles for a photo with a young patient at Boston Children's Hospital.



Matthew Slater, Duron Harmon and Patriots cheerleaders lead a discussion about good character during a Character Playbook event in New Hampshire.

Character Playbook

For the past three years, the Patriots have worked with EverFi and the United Way to teach middle school students how to cultivate and maintain healthy relationships through a digital platform called Character Playbook. Patriots players and cheerleaders visit schools and participate in virtual discussions about character development, resolving conflict and making good decisions. This nationwide program has positively impacted more than 400,000 students nationwide.

Kraft Family Blood Donor Center

The Kraft family and the New England Patriots Foundation have a longstanding commitment to supporting healthcare initiatives across the region. Through their efforts, they created The Kraft Family Blood Donor Center at Dana-Farber Cancer Institute and Brigham and Women's Hospital to collect blood and platelet donations. Current and former Patriots players, cheerleaders and Pat Patriot often visit the center to thank donors and offer their support to patients. Throughout the year, The Kraft Family Blood Donor Center's Blood Mobile travels across the region to collect donations. It can often be spotted at Patriot Place and at Patriots Training Camp where donors have an opportunity to meet current and former players while helping to make a life-saving donation.



Current and former Patriots players, including Joe Andruzzi, often visit the Kraft Family Blood Donor Center to thank donors and offer their support to patients.



Celebrate Volunteerism is an initiative that aims to highlight volunteerism by teaming with nonprofits, educating people about the need for volunteering, increasing awareness for volunteer opportunities, honoring deserving volunteers and encouraging others to get involved in their local communities. Each week throughout the season, the Kraft family and New England Patriots Foundation recognize an individual that has gone above and beyond to give back to their community with the Patriots Difference Maker of the Week award. All of the honorees are then invited to the Patriots final regular season home game to take part in a special ceremony.



Robert Kraft and Andre Tippett celebrated the 2018 Patriots Difference Makers of the Week during a special halftime ceremony on Dec. 30, 2018.



Play 60

The Patriots encourage fans of all ages to be active for at least 60 minutes a day as part of the NFL's Play 60 initiative. The Patriots have teamed with the New England Dairy Council and their Fuel Up to Play 60 program which aims to tackle childhood obesity by implementing healthy habit programming in schools, after-school programs, community centers and by providing inhome resources to Patriots fans around the globe. Current and former Patriots players, cheerleaders and mascot, Pat Patriot, continue to support the initiative and can often be found delivering the Play 60 message to youth across New England.



Patriots players, including Derek Rivers, visit schools and community centers throughout the year to lead exercise and fitness stations and to promote the importance of living a healthy lifestyle.

Crucial Catch: Intercept Cancer

The Kraft family and the New England Patriots Foundation have a longstanding commitment to supporting healthcare initiatives across the globe. Over the years, the Kraft family and the Patriots Foundation have made donations in support of cancer research in underserved communities, spread awareness of early detection each year at an October home game, hosted a day of pampering for cancer survivors and visited hospitals to show their support for patients and their families. Throughout the year, the Kraft family and the Patriots Foundation embrace



Patriots players smiled for a photo with cancer survivors at the annual Patriots Day of Pampering.

the "Crucial Catch: Intercept Cancer" campaign to help educate fans about a wide variety of cancers. In the years to come, the foundation will continue to promote the importance of early detection and research and offer their support to families battling cancer.





Robert Kraft and members of the Patriots Women's Association prepared and served meals to women experiencing homelessness at The Women's Lunch Place in Boston.

Tom Brady sat down with some of his biggest fans during a Make-A-Wish visit to Gillette Stadium. These wishes are made possible by Make-A-Wish board member and President of the Kraft Group-International Dan Kraft.





Patriots players and cheerleaders donned a variety of Disney-themed costumes for a special Halloween party at Gillette Stadium for children battling cancer.

EXTRA POINTS Last August, the Kraft family and New England Patriots Foundation hosted a Bed-Zone Bash at Gillette Stadium. In partnership with Bob's Discount Furniture, the foundation provided 200 brand new, Patriots-themed beds to children that were in foster care or experiencing homelessness.



NOTES

NOTES





AN ACTIVE GAME PLAN HELPS YOU WIN ON THE FIELD AND OFF.

Staying ahead of changes on the field is how the New England Patriots win championships. Putnam's active approach to investing can help you reach your goals.

Talk to your advisor today.



