

2015 PATRIOTS SCHEDULE

REGULAR SEASON (12-4)

	•				
	Thurs., Sept. 10		Pittsburgh	28-21	w
	Sun., Sept. 20	at	Buffalo	40-32	W
	Sun., Sept. 27		Jacksonville	51-17	w
	Sun., Oct. 4		BYE WEEK		
	Sun., Oct. 11	at	Dallas	30-6	w
	Sun., Oct. 18	at	Indianapolis	34-27	W
	Sun., Oct. 25		N.Y. Jets	30-23	W
	Thurs., Oct. 29		Miami	36-7	W
	Sun., Nov. 8		Washington	27-10	w
	Sun., Nov. 15	at	N.Y. Giants	27-26	w
	Mon., Nov. 23		Buffalo	20-13	W
	Sun., Nov. 29	at	Denver	24-30 (OT)	L
	Sun., Dec. 6		Philadelphia	28-35	L
	Sun., Dec. 13	at	Houston	27-6	w
	Sun., Dec. 20		Tennessee	33-16	W
	Sun., Dec. 27	at	N.Y. Jets	20-26 (OT)	L
	Sun., Jan. 3	at	Miami	10-20	L
Α	FC PLAYOFFS (1-1)				
	Sat., Jan. 16		Kansas City	27-20	W
	Sun., Jan. 24	at	Denver	18-20	L

2015 AFC EAST STANDINGS

TEAM	W	L	Т	PCT.	PF	PA
*NEW ENGLAND	12	4	Ο	.750	465	315
New York Jets	10	6	Ο	.625	387	314
Buffalo Bills	8	8	0	.500	379	359
Miami Dolphins	6	10	Ο	.375	310	389
*Clinched Division						



SEASON SUMMARY

The New England Patriots finished the 2015 regular season with a 12-4 record and the No. 2 seed in the conference. The Patriots won their seventh straight AFC East title in 2015 (2009-2015) to match the Los Angeles Rams (1973-1979) for the most consecutive division championships in NFL history.

The Patriots won at least 12 games for the sixth straight season, second only to the seven by Indianapolis (2003-2009) and earned a first round bye for the 11th time since the current playoff format was instituted, the most in the NFL.

New England advanced to their fifth straight AFC Championship Game after defeating Kansas City, 27-20, in the AFC Divisional Playoffs, joining the Oakland Raiders (1973-1977) as the only NFL teams to reach five straight conference championship games.

Bill Belichick coached in his 10th conference championship game to match Tom Landry for the most in NFL history since the 1970 merger. Tom Brady reached his 10th AFC Championship Game to match Gene Upshaw and George Blanda for the most appearances in the conference title game. Excluding the 2008 season due to injury and the 2000 season when Brady played in just one game, Brady has now led the Patriots to 10 conference championship games in 14 seasons as the starter.

2015 TALE OF '	THE TAPE
2015 Regular Season	New England
Record	12-4
Divisional Standings	1st
Total Yards Gained	5,991
Total Offense (Rank)	374.4 (6)
Rush Offense	87.8 (30)
Pass Offense	286.7 (5)
Points Per Game	29.0 (3)
Total Yards Allowed	5,431
Total Defense	339.4 (9)
Rush Defense	98.8 (9)
Pass Defense	240.7 (17)
Points Allowed/Game	19.7 (10)
Possession Avg.	30:08
Sacks Allowed/Yards Lost	38/225
Sacks Made/Yards	49/358
Passing TD/Int (off.)	36/7
Passing TD/Int (def.)	24/12
Total Touchdowns	52
Penalties Against/Yards	96/859
Punts/Avg.	74/45.4
Field Goals Made/Att.	33/36
Takeaway/Giveaway Ratio	+7 (5t)

MEDIA CONTACTS

PATRIOTS MEDIA RELATIONS OFFICE: 508-384-4203

Stacey James, Vice President of Media Relations, staceyi@patriots.com, 508-326-6868 Aaron Salkin, Director of Media Relations, aarons@patriots.com, 508-326-6870 Michael Jurovaty, Asst. Director of Media Relations, mjurovaty@patriots.com, 508-326-6187 Cecily Faenza, Social Media Manager, cecilyf@patriots.com, 774-254-7917 Jeremie Smith, Corporate Communications Coor., jeremies@patriots.com, 508-549-0492

GILLETTE STADIUM • ONE PATRIOT PLACE • FOXBOROUGH, MA 02035 TEL: 508-384-9105 • FAX: 508-543-9053 PATRIOTS.COM • HTTP://MEDIA.PATRIOTS.COM



2015 FINAL REGULAR SEASON OFFENSIVE STATISTICS



V					1.0		0.0.10	10
WON 12, LOST 4	0.9633555533	88888988	* RUSHING	No	. Yds	Avg	Long	т
09/10 W 28-21	Pittsburgh	66,829	Blount	165	703	4.3	38t	
09/20 W 40-32	at Buffalo	70,858	Lewis	49	234	4.8	13	-
09/27 W 51-17	Jacksonville	66,829	Bolden	63		3.3	14	9
10/11 W 30- 6	at Dallas	93,054	White	22	56	2.5	8	
10/18 W 34-27	at Indianapolis	66,726	Brady	34	53	1.6	13	
10/25 W 30-23	New York Jets Miami	66,829	Iosefa C. Jackson	15 21	51 50	3.4 2.4	15 7	
10/29 W 36- 7 11/08 W 27-10	Washington	66,829 66,829	S. Jackson Edelman	21		2.4	12	
11/15 W 27-26	at New York Gia		Amendola	2		5.5	8	6
11/13 W 27-20 11/23 W 20-13	Buffalo	66,829	LaFell	2		4.5	9	
11/29 L 24-30 O'		76,970	D. Johnson TM	1		6.0	6	
12/06 L 28-35	Philadelphia	66,829	K. Martin LG	1		6.0	6	
12/13 W 27- 6	at Houston	71,908	K. Martin TM	1		6.0	6	
12/20 W 33-16	Tennessee	66,829	Garoppolo	5	-5	-1.0	-1	
	T at New York Jet:		TEAM		1404	3.7	38t	1
01/03 L 10-20	at Miami	62,918	OPPONENTS		1580	4.0	48t	
	N.E.	Opp.	* RECEIVING	No			Long	
FOTAL FIRST DOWN		303	Gronkowski	72	1176	16.3	76t	
Rushing	87	77	Amendola	65	648	10.0	41	-
Passing	229	204	Edelman	61	692	11.3	59t	
Penalty	31	22	White	40	410	10.3	68	
3rd Down: Made		84/225	LaFell	37	515	13.9	54	,
3rd Down Pct.	40.9	37.3	Lewis	36	388	10.8	40	1
4th Down: Made		8/18	K. Martin LG	24	269	11.2	39	
4th Down Pct.	60.0	44.4	K. Martin TM	24	269	11.2	39	1
POSSESSION AVG.	30:08	29:52	Chandler	23	259	11.3	30	
TOTAL NET YARDS	5991	5431	Bolden	19	180	9.5	63t	
Avg. Per Game	374.4	339.4	Dobson	13		10.8	24	1
Total Plays	1050	1042	Blount	6		7.2	14	1
Avg. Per Play		5.2	M. Williams	3		8.7	15	1
NET YARDS RUSHI		1580	Brady	1		36.0	36	
Avg. Per Game	87.8	98.8	S. Jackson	1		20.0	20	
Total Rushes	383	397	Harper	1	6	6.0	6	1
NET YARDS PASSI		3851	Cadet TM	1	2	2.0	2	1
Avg. Per Game	286.7	240.7	Cleveland TM	1	1	1.0	1	1
Sacked/Yards		49/358	TEAM		4812	11.9	76t	
Gross Yards	4812	4209	OPPONENTS		4209	11.7	87t	
Att./Completi		596/361	* INTERCEPTIONS	No.			Long	
Completion Pc		60.6	Ryan	4	39	9.8	25	(
Had Intercept		12	Harmon	3	50	16.7	30	1
PUNTS/AVERAGE	74/45.4	86/47.0	Butler	2	9	4.5	9	1
NET PUNTING AVG		86/39.9	Collins	1	51	51.0	51	(
PENALTIES/YARDS	96/859	112/1013	McCourty	1	27	27.0	27	1
FUMBLES/BALL LO		28/9	Cha. Jones	1	0	0.0	0	(
TOUCHDOWNS	52	36	TEAM	12	176	14.7	51	
Rushing	14	8	OPPONENTS	7	181	25.9	99t	_
Passing	36	24	* PUNTING				In Lo	_
Returns	2	4	Allen	73 3358 4			31 67	
* SCORE BY PERI		Q4 OT PTS	TEAM	74 3358 4			31 67	
TEAM	89 146 100		OPPONENTS	86 4043 4				-
OPPONENTS		104 12 315	* PUNT RETURNS	Ret F			Long	T.
	TD-Ru-Pa-Rt K-PAT	FG S PTS	Amendola	23 1				
Gostkowski		33/36 0 151	Edelman		1 81			
	11 0 11 0	0 66	K. Martin LG		3 92			(
Blount	7 6 1 0	0 42	K. Martin TM		3 92			1
Edelman	7 0 7 0	0 42	Harper		2 17			
White	6 2 4 0	0 36	D. Johnson TM		0 3			1
Chandler	4 0 4 0	0 24	Chung		0 4			(
Lewis	4 2 2 0	0 24	TEAM	47 1				
Amendola	3 0 3 0	0 18	OPPONENTS	39 1				-
Brady	3 3 0 0	0 18	* KICKOFF RETURNS		Yds	Avg L		T
Bolden	2 0 2 0	0 12	K. Martin LG	10	257	25.7	75	
	2 0 2 0	0 12	K. Martin TM	10	257	25.7	75	
	2 0 2 0	0 12 0 6	Amendola	8	172	21.5	29	1
K. Martin TM	1 0 0 1	6	M. Williams	3 2	18	6.0	10	1
K. Martin TM Collins	1 0 0 1		MaCountry				0	
K. Martin TM Collins Hicks LG	1 0 0 1	0 6	McCourty		0	0.0	17	
K. Martin TM Collins Hicks LG Hicks TM	1 0 0 1 1 0 0 1	0 6 0 6	Chung	1	17	17.0	17	
K. Martin TM Collins Hicks LG Hicks TM S. Jackson	1 0 0 1 1 0 0 1 1 1 0 0	0 6 0 6 0 6	Chung Gronkowski	1 1	17 5	17.0 5.0	5	
K. Martin TM Collins Hicks LG Hicks TM S. Jackson TEAM	1 0 0 1 1 0 0 1 1 1 0 0 52 14 36 2 52/52	0 6 0 6 33/36 1 465	Chung Gronkowski TEAM	1 1 25	17 5 469	17.0 5.0 18.8	5 75	(
K. Martin TM Collins Hicks LG Hicks TM S. Jackson TEAM DPPONENTS	$\begin{array}{cccccccccccccccccccccccccccccccccccc$	0 6 0 6 0 6	Chung Gronkowski	1 1	17 5	17.0 5.0	5	
K. Martin TM Collins Hicks LG Hicks TM S. Jackson TEAM OPPONENTS 2-Pt Conv: TM 0	1 0 0 1 1 0 0 1 1 1 0 0 52 14 36 2 52/52 36 8 24 4 28/31 -0, OPP 1-3	0 6 0 6 33/36 1 465 23/29 0 315	Chung Gronkowski TEAM OPPONENTS	1 1 25 29	17 5 469 526	17.0 5.0 18.8 18.1	5 75 50	
K. Martin TM Collins Hicks LG Hicks TM S. Jackson TEAM DPPONENTS 2-Pt Conv: TM 0 * PASSING	1 0 0 1 1 0 0 1 1 1 0 0 52 14 36 2 52/52 36 8 24 4 28/31 -0, OPP 1-3 Att Cm	0 6 0 6 33/36 1 465 23/29 0 315 p Yds Cmp%	Chung Gronkowski TEAM OPPONENTS Yds/Att TD TD% I	1 1 25 29 Int Int% Lon	17 5 469 526 g Sacl	17.0 5.0 18.8 18.1	5 75 50 Ratin	(((
K. Martin TM Collins Hicks LG Hicks TM S. Jackson TEAM OPPONENTS 2-Pt Conv: TM 0 * PASSING Brady	1 0 0 1 1 0 0 1 1 1 0 0 52 14 36 2 52/52 36 8 24 4 28/31 -0, OFP 1-3 Att Cm 624 4	0 6 0 6 33/36 1 465 23/29 0 315 p Yds Cmp% 02 4770 64.4	Chung Gronkowski TEAM OPPONENTS Yds/Att TD TD% I 7.64 36 5.8	1 1 25 29 29 20 21 1.1 76	17 5 469 526 g Sacl t 38/	17.0 5.0 18.8 18.1 c/Lost / 225	5 75 50 Ratin 102.2	((((
K. Martin TM Collins Hicks LG Hicks TM S. Jackson TEAM DPPONENTS 2-Pt Conv: TM 0 * PASSING Brady Garoppolo	1 0 0 1 1 0 0 1 1 1 0 0 52 14 36 2 52/52 36 8 24 4 28/31 -0, OPP 1-3 Att Cm 624 4 4	0 6 0 6 33/36 1 465 23/29 0 315 p Yds Cmp% 02 4770 64.4 1 6 25.0	Chung Gronkowski TEAM OPPONENTS Yds/Att TD TD% I 7.64 36 5.8 1.50 0 0.0	1 1 25 29 Int Int% Lon 7 1.1 76 0 0.0 6	17 5 469 526 g Sacl t 38/ 0/	17.0 5.0 18.8 18.1 c/Lost (225 (0	5 75 50 Ratir 102.2 39.6	r a ((
K. Martin TM Collins Hicks LG Hicks TM S. Jackson TEAM OPPONENTS 2-Pt Conv: TM 0 * PASSING Brady Garoppolo Amendola	1 0 0 1 1 0 0 1 1 1 0 0 52 14 36 2 52/52 36 8 24 4 28/31 -0, OPP 1-3 Att Cm 624 4 4 1	0 6 0 6 33/36 1 465 23/29 0 315 p Yds Cmp% 02 4770 64.4 1 6 25.0 1 36 100.0	Chung Gronkowski TEAM OPPONENTS Yds/Att TD TD% I 7.64 36 5.8 1.50 0 0.0 36.00 0 0.0	1 1 25 29 Int Int% Lon 7 1.1 76 0 0.0 6 0 0.0 36	17 5 469 526 g Sacl t 38/ 0/ 0/	17.0 5.0 18.8 18.1 c/Lost (225 (0 (0	5 75 50 Ratir 102.2 39.6 118.8	10 1 1 1
S. Jackson TEAM OPPONENTS 2-Pt Conv: TM 0 * PASSING Brady Garoppolo Amendola TEAM	1 0 0 1 1 0 0 1 1 1 0 0 52 14 36 2 52/52 36 8 24 4 28/31 -0, OPP 1-3 Att Cmy 624 4 4 1 629 4	0 6 0 6 33/36 1 465 23/29 0 315 p Yds Cmp% 02 4770 64.4 1 6 25.0 1 36 100.0 04 4812 64.2	Chung Gronkowski TEAM OPPONENTS Yds/Att TD TD% I 7.64 36 5.8 1.50 0 0.0 36.00 0 0.0 7.65 36 5.7	1 1 25 29 Int Int% Lon 7 1.1 76 0 0.0 6 0 0.0 36 7 1.1 76	17 5 469 526 g Sacl t 38/ 0/ 0/ t 38/	17.0 5.0 18.8 18.1 (225 (0) (225) (0) (225)	5 75 50 Ratin 102.2 39.6 118.8 101.9	<mark>ra</mark> ((
K. Martin TM Collins Hicks LG Hicks TM S. Jackson TEAM OPPONENTS 2-Pt Conv: TM 0 * PASSING Brady Garoppolo Amendola	1 0 0 1 1 0 0 1 1 1 0 0 52 14 36 2 52/52 36 8 24 4 28/31 -0, OPP 1-3 Att Cmy 624 4 4 1 629 4	0 6 0 6 33/36 1 465 23/29 0 315 p Yds Cmp% 02 4770 64.4 1 6 25.0 1 36 100.0 04 4812 64.2	Chung Gronkowski TEAM OPPONENTS Yds/Att TD TD% I 7.64 36 5.8 1.50 0 0.0 36.00 0 0.0	1 1 25 29 Int Int% Lon 7 1.1 76 0 0.0 6 0 0.0 36 7 1.1 76	17 5 469 526 g Sacl t 38/ 0/ 0/ t 38/	17.0 5.0 18.8 18.1 c/Lost (225 (0 (0)	5 75 50 Ratir 102.2 39.6 118.8	

80010000000000000	02000000	105000	8298 8	20620	
* RUSHING	No	o. Yds	Avg	Long	TD
Blount	165	703	4.3	38t	6
Lewis	49		4.8	13	2
Bolden	63		3.3	14	0
White	22	56	2.5	8	2
Brady	34	53	1.6	13	3
Iosefa	15	51	3.4	15	0
S. Jackson	21	50	2.4	7 12	1 0
Edelman Amendola	3		7.7 5.5	8	0
LaFell	2		4.5	9	0
D. Johnson TM	1	6	6.0	6	0
K. Martin LG	1	6	6.0	6	Ő
K. Martin TM	1	6	6.0	6	Õ
Garoppolo	5	-5	-1.0	-1	0
TEAM	383	1404	3.7	38t	14
OPPONENTS	397	1580	4.0	48t	8
* RECEIVING	Nc	. Yds	Avg	Long	TD
Gronkowski	72	1176	16.3	76t	11
Amendola	65	648	10.0	41	3
Edelman	61	692	11.3	59t	7
White	40		10.3	68	4
LaFell	37		13.9	54	0
Lewis	36		10.8	40	2
K. Martin LG	24		11.2	39	2
K. Martin TM	24		11.2	39	2
Chandler	23		11.3	30	4
Bolden	19		9.5	63t	2
Dobson	13		10.8	24	0
Blount	6		7.2	14	1
M. Williams	3		8.7	15	0
Brady	1		36.0	36	0
S. Jackson	1		20.0	20	0
Harper	1	6 2	6.0 2.0	6 2	0
Cadet TM			1.0	2	0
Cleveland TM TEAM	1 404	1 4812	11.9	76t	0 36
OPPONENTS	361	4012	11.9		24
0110000000					
* INTERCEPTIONS				87t	
* INTERCEPTIONS	No.	Yds	Avg	Long	TD
Ryan	<mark>Nо.</mark> 4	Yds 39	Avg 9.8	Long 25	TD 0
Ryan Harmon	No. 4 3	Yds 39 50	Avg 9.8 16.7	Long 25 30	TD 0 0
Ryan Harmon Butler	No. 4 3 2	Yds 39 50 9	Avg 9.8 16.7 4.5	Long 25 30 9	TD 0 0
Ryan Harmon Butler Collins	No. 4 3	Yds 39 50	Avg 9.8 16.7 4.5 51.0	Long 25 30	TD 0 0
Ryan Harmon Butler	No. 4 3 2 1	Yds 39 50 9 51	Avg 9.8 16.7 4.5	Long 25 30 9 51	TD 0 0 0
Ryan Harmon Butler Collins McCourty	No. 4 3 2 1 1	Yds 39 50 9 51 27	Avg 9.8 16.7 4.5 51.0 27.0	Long 25 30 9 51 27	TD 0 0 0 0
Ryan Harmon Butler Collins McCourty Cha. Jones	No. 4 2 1 1 1	Yds 39 50 9 51 27 0	Avg 9.8 16.7 4.5 51.0 27.0 0.0	Long 25 30 9 51 27 0	TD 0 0 0 0 0 0
Ryan Harmon Butler Collins McCourty Cha. Jones TEAM	No. 4 3 1 1 1 12 7	Yds 39 50 9 51 27 0 176 181	Avg 9.8 16.7 4.5 51.0 27.0 0.0 14.7	Long 25 30 9 51 27 0 51	TD 0 0 0 0 0 0 2
Ryan Harmon Butler Collins McCourty Cha. Jones TEAM OPPONENTS	No. 4 3 2 1 1 1 1 2 7 No. Yds	Yds 39 50 9 51 27 0 176 181 Avg	Avg 9.8 16.7 4.5 51.0 27.0 0.0 14.7 25.9	Long 25 30 9 51 27 0 51 99t	TD 0 0 0 0 0 0 2 3 B
Ryan Harmon Butler Collins McCourty Cha. Jones TEAM OPPONENTS * PUNTING	No. 4 3 2 1 1 1 12 7 7 73 3358 4 74 3358 4	Yds 39 50 9 51 27 0 176 181 Avg 1 6.0 3 ⁹ 5.4 3	Avg 9.8 16.7 4.5 51.0 27.0 0.0 14.7 25.9 Net TB 9.9 3 9.9 3	Long 25 30 9 51 27 0 51 99t In Lq 31 67 31 67	TD 0 0 0 0 0 0 0 2 7 5 8 7 1 7 1
Ryan Harmon Butler Collins McCourty Cha. Jones TEAM OPPONENTS * PUNTING Allen	No. 4 3 2 1 1 1 12 7 7 73 3358 4 74 3358 4	Yds 39 50 9 51 27 0 176 181 Avg 1 6.0 3 ⁹ 5.4 3	Avg 9.8 16.7 4.5 51.0 27.0 0.0 14.7 25.9 Net TB 9.9 3	Long 25 30 9 51 27 0 51 99t In Lq 31 67 31 67	TD 0 0 0 0 0 0 0 2 7 5 8 7 1 7 1
Ryan Harmon Butler Collins McCourty Cha. Jones TEAM OPPONENTS * PUNTING Allen TEAM	No. 4 3 2 1 1 1 12 7 7 No. Yds 73 3358 4 74 3358 4 86 4043 4	Yds 39 50 9 51 27 0 176 181 Avg 1 6.0 3 ⁹ 5.4 3	Avg 9.8 16.7 4.5 51.0 27.0 0.0 14.7 25.9 Net TB 9.9.3 9.9.3 9.9.7	Long 25 30 9 51 27 0 51 99t In Lq 31 67 31 67	TD 0 0 0 0 0 0 0 0 0 0 2 5 8 7 1 7 1 7 1 0 0
Ryan Harmon Butler Collins McCourty Cha. Jones TEAM OPPONENTS * PUNTING Allen TEAM OPPONENTS	No. 4 3 2 1 1 1 2 7 7 80. Yds 7 7 3 3358 4 7 4 3358 4 86 4043 4 86 4043 4 8 6 4043 4 8 7 8 6 4043 4 8 7 8 7 8 7 7 7 7 7 7 7 7 7 7 7 7 7 7	Yds 39 50 9 51 27 0 176 181 Avg 1 6.0 3 5.4 3 7.0 3	Avg 9.8 16.7 4.5 51.0 27.0 0.0 14.7 25.9 Net TB 9.9 3 9.9 3 9.9 7 s Avg	Long 25 30 9 51 27 0 51 99t In Log 31 67 20 70 Long	TD 0 0 0 0 0 0 0 0 0 0 2 5 8 7 1 7 1 7 1 0 0
Ryan Harmon Butler Collins McCourty Cha. Jones TEAM OPPONENTS * PUNTING Allen TEAM OPPONENTS * PUNT RETURNS	No. 4 3 2 1 1 1 2 7 7 80. Yds 7 7 3 3358 4 7 4 3358 4 86 4043 4 86 4043 4 8 6 4043 4 8 7 8 6 4043 4 8 7 8 7 8 7 7 7 7 7 7 7 7 7 7 7 7 7 7	Yds 39 50 9 51 27 0 176 181 Avg 5.4 37.0 5.4 7.0	Avg 9.8 16.7 4.5 51.0 27.0 0.0 14.7 25.9 Net TB 9.9 3 9.9 3 9.9 7 s Avg 6 12.0	Long 25 30 9 51 27 0 51 99t In Lo 31 67 31 67 20 70 Long 0 82	TD 0 0 0 0 0 0 2 y B 7 1 7 1 7 1 0 0 TD
Ryan Harmon Butler Collins McCourty Cha. Jones TEAM OPPONENTS * PUNTING Allen TEAM OPPONENTS * PUNT RETURNS Amendola	No. 4 3 2 1 1 1 2 7 7 73 3358 4 74 3358 4 86 4043 4 86 4043 4 86 23 1	Yds 39 50 9 51 27 0 176 181 Avg 5.4 7.0 37.0 2 2	Avg 9.8 16.7 4.5 51.0 27.0 0.0 14.7 25.9 Net TB 9.9 3 9.9 3 9.9 7 s Avg 6 12.0 1	Long 25 30 9 51 27 0 51 99t In Log 20 70 Long 0 82 19	TD 0 0 0 0 0 0 0 0 0 0 2 5 B 7 1 7 1 7 1 0 0 TD 0
Ryan Harmon Butler Collins McCourty Cha. Jones TEAM OPPONENTS * PUNTING Allen TEAM OPPONENTS * PUNT RETURNS Amendola Edelman	No. 4 3 2 1 1 1 1 2 7 7 3358 4 74 3358 4 74 3358 4 86 4043 4 86 4043 4 86 4043 4 86 23 1 10 8 8 8	Yds 39 50 9 51 27 0 176 181 Avg 4.3 5.4 7.0 2 2 2 1 8	Avg 9.8 16.7 4.5 51.0 27.0 0.0 14.7 25.9 Net TB 39.9 39.9 3 3.9 3.9 4.5 5.1 1.1 2.1 2.1	Long 25 30 9 51 27 0 51 99t In Log 31 67 20 70 Long 0 82 19 5 21	TD 0 0 0 0 0 0 0 0 0 0 0 0 0 0 0 7 1 7 1 7
Ryan Harmon Butler Collins McCourty Cha. Jones TEAM OPPONENTS * PUNTING Allen TEAM OPPONENTS * PUNT RETURNS Amendola Edelman K. Martin LG	No. 4 3 2 1 1 1 1 2 7 7 3 3358 4 74 3358 4 86 4043 4 86 4043 4 86 4043 4 86 23 1 10 8	Yds 39 50 9 51 27 0 176 60 35.4 7.0 37.0 52 27 1 2 2 3 3	Avg 9.8 16.7 4.5 51.0 27.0 0.0 14.7 25.9 Net TB 9.9 3 9.9 3 9.9 3 9.9 3 9.9 3 9.9 3 12.1 12.1 12.1 13.2 11.5	Long 25 30 9 51 27 0 51 99t In Log 31 67 20 70 Long 0 82 19 5 21	TD 0 0 0 0 0 0 0 0 0 0 0 0 0 2 7 1 7 1 7 1 0 0 0 0 0 0 0 0 0 0 0 0 0 0
Ryan Harmon Butler Collins McCourty Cha. Jones TEAM OPPONENTS * PUNTING Allen TEAM OPPONENTS * PUNT RETURNS Amendola Edelman K. Martin LG K. Martin TM	No. 4 3 2 1 1 1 12 7 7 3358 4 74 3358 4 86 4043 4 86 4043 4 86 4043 4 86 23 1 10 8 8 3 2	Yds 39 50 9 51 27 6.0 7.0 3 2 3 2 1	Avg 9.8 16.7 4.5 51.0 27.0 0.0 14.7 25.9 Net TB 9.9 3 9.9 3 9.9 7 s Avg 6 12.0 1 1.5 2 11.5 7 5.7 3 1.5	Long 25 30 9 51 27 0 51 99t In Log 31 67 31 67 20 70 Long 0 82 19 5 21 5 21 7 10 5 3	TD 0 0 0 0 0 0 0 0 0 0 0 0 2 2 5 B 7 1 7 1 7 1 0 0 0 0 0 0 0 0 0 0 0 0 0 0
Ryan Harmon Butler Collins McCourty Cha. Jones TEAM OPPONENTS * PUNTING Allen TEAM OPPONENTS * PUNT RETURNS Amendola Edelman K. Martin LG K. Martin TM Harper	No. 4 3 2 1 1 1 2 7 7 3358 4 74 3358 4 86 4043 4 86 4043 4 86 4043 4 86 4043 4 86 3 23 1 10 8 8 8 3 2 1	Yds 39 50 9 51 27 181 Avg 6.0 15.4 7.0 3 3 3 2 1 0 2 0 3 2 0	Avg 9.8 16.7 4.5 51.0 27.0 0.0 14.7 25.9 Net TB 9.9 9.9 9.9 9.9 9.9 21.0 1 2 2 1 2 1 2 1 5 7 3 4	Long 25 30 9 51 27 0 51 99t In Lec 31 67 31 67 20 70 Long 0 82 19 5 21 5 21 5 21 7 10 5 3 0 4	TD 0 0 0 0 0 0 0 2 5 B 7 1 7 1 7 1 7 1 0 0 0 0 0 0 0 0 0 0 0 0
Ryan Harmon Butler Collins McCourty Cha. Jones TEAM OPPONENTS * PUNTING Allen TEAM OPPONENTS * PUNT RETURNS Amendola Edelman K. Martin LG K. Martin TM Harper D. Johnson TM Chung TEAM	No. 4 3 2 1 1 1 12 7 No. Yds 73 3358 4 74 3358 4 74 3358 4 86 4043 4 Ret F 23 1 10 8 8 3 2 1 10 8 3 2 1 1 10 7	Yds 39 50 9 51 27 0 176 181 Avg 55.4 39 52 9 51.4 27 0 127 181 Avg 16.0 55.4 39 2 1 39 2 1 8 39 2 39 2 39 2 30 30 30 30 30 30 30 30 31 32 33 34 35 36 37 38 39	Avg 9.8 16.7 4.5 51.0 27.0 0.0 14.7 25.9 Net TB 9.9 3 9.9 3 9.9 3 9.9 7 s Avg 6 12.0 1 8.1 2 11.5 7 5.7 3 1.5 4 4.0 3 10.1	Long 25 30 9 51 27 0 51 99t In Le 20 70 20 70 Long 0 82 19 5 21 5 21 5 21 5 21 0 82 19 5 21 20 8 2 19 5 2 10 10 10 10 10 10 10 10 10 10	TD 0 0 0 0 0 0 2 5 5 7 1 7 1 7 1 7 1 0 0 0 0 0 0 0 0 0 0 0 0
Ryan Harmon Butler Collins McCourty Cha. Jones TEAM OPPONENTS * PUNTING Allen TEAM OPPONENTS * PUNT RETURNS Amendola Edelman K. Martin LG K. Martin TM Harper D. Johnson TM Chung TEAM OPPONENTS	No. 4 3 2 1 1 1 1 2 7 No. Yds 7 3 3358 4 74 3358 4 74 3358 4 74 3358 4 86 4043 4 Ret F 23 1 10 8 8 3 2 1 10 8 8 3 2 1 1 3 9 1	Yds 39 50 9 51 27 0 176 181 Avg 6.03 5.43 7.03 9 5143 7.03 9 181 Avg 182 271 8392 21 392 21 32 3392 34 34	Avg 9.8 16.7 4.5 51.0 27.0 0.0 14.7 25.9 Net TB 9.9 3 9.9 3 9.9 7 s Avg 6 12.0 1 8.1 2 11.5 7 5.7 5 1.5 4 4.0 3 10.1 7 8.2	Long 25 30 9 51 27 0 51 99t In Le 31 67 31 67 31 67 20 70 Long 0 82 19 5 21 5 21 7 0 82 19 5 21 20 82 82 82 83 83 83 83 83 83 83 83 83 83	TD 0 0 0 0 0 0 0 0 2 2 B 7 1 7 1 7 1 7 1 0 0 0 0 0 0 0 0 0 0 0 0
Ryan Harmon Butler Collins McCourty Cha. Jones TEAM OPPONENTS * PUNTING Allen TEAM OPPONENTS * PUNT RETURNS Amendola Edelman K. Martin LG K. Martin TM Harper D. Johnson TM Chung TEAM	No. 4 3 2 1 1 1 1 2 7 7 3 3358 4 74 3358 4 74 3358 4 86 4043 4 86 4043 4 86 4043 4 86 4043 4 23 1 10 8 8 8 3 2 10 8 10 10 8 8 8 3 2 11 10 8 8 8 3 3 2 1 10 8 8 8 3 3 2 10 10 8 8 8 8 3 3 2 10 10 8 8 8 8 9 10 10 10 10 10 10 10 10 10 10 10 10 10	Yds 39 50 9 51 27 0 176 181 Avg 5.4 3 5.4 3 2 1 3 2 1 3 2 1 3 2 1 3 3 2 1 3 3 3 9 3 2 1 8 3 4 34''	Avg 9.8 16.7 4.5 51.0 27.0 0.0 14.7 25.9 Net TB 9.9 9.9 9.9 9.9 6 12 15.2 11.5 2 1.5 4 4 4 7 3 10.1 7 8.9 4 4 7 5 10.1 7 8.9	Long 25 30 9 51 27 0 51 99t In Log 31 67 31 67 31 67 20 70 Long 0 82 19 5 21 7 10 5 21 7 0 8 2 19 5 21 20 8 2 19 5 1 20 10 10 10 10 10 10 10 10 10 1	TD 0 0 0 0 0 0 0 2 2 B 7 1 7 1 7 1 7 1 7 0 0 0 0 0 0 0 0 0 0 0
Ryan Harmon Butler Collins McCourty Cha. Jones TEAM OPPONENTS * PUNTING Allen TEAM OPPONENTS * PUNT RETURNS Amendola Edelman K. Martin LG K. Martin TM Harper D. Johnson TM Chung TEAM OPPONENTS * KICKOFF RETURNS K. Martin LG	No. 4 3 2 1 1 1 1 2 7 No. Yds 73 3358 4 74 3358 4 74 3358 4 86 4043 4 Ret F 23 1 10 8 8 8 3 2 1 10 8 8 3 2 1 1 39 1 No.	Yds 39 50 9 51 27 0 176 181 Avg 6.0 35.4 7.0 9 51.4 7.0 2 7 1 6.0 2.5 4 34' Yds 257	Avg 9.8 16.7 4.5 51.0 27.0 0.0 14.7 25.9 Net TB 9.9 3 9.9 3 9.9 3 9.9 7 s Avg 12 11.5 2 14.7 3 1.5 4 3 3 3 4 7 8 2017	Long 25 30 9 51 27 0 51 99t In Lo 31 67 20 70 Long 5 21 5 21 5 21 5 21 5 21 5 21 5 21 5 21 5 21 5 3 6 4 2 0 5 3 5 4 5 1 5 1 9 9 t 1 1 2 5 1 9 9 t 1 1 2 2 0 7 5 1 1 0 2 2 0 7 5 2 1 5 1 5 1 5 1 5 1 5 1 5 1 5 1 5	TD 0 0 0 0 0 0 0 0 2 7 1 7 1 7 1 7 1 0 0 0 0 0 0 0 0 0 0 0 0
Ryan Harmon Butler Collins McCourty Cha. Jones TEAM OPPONENTS * PUNTING Allen TEAM OPPONENTS * PUNT RETURNS Amendola Edelman K. Martin LG K. Martin TM Harper D. Johnson TM Chung TEAM OPPONENTS * KICKOFF RETURNS K. Martin LG K. Martin LG K. Martin TM	No. 4 3 2 1 1 1 1 2 7 7 3358 4 74 3358 4 74 3358 4 74 3358 4 86 4043 4 86 4043 4 86 4043 4 88 3 10 8 8 8 3 2 1 10 10 39 1 39 1 39 10 10	Yds 39 50 9 51 27 6.03 55.43 7.03 ************************************	Avg 9.8 16.7 4.5 51.0 27.0 0.0 14.7 25.9 Net TB 9.9 9.9 9.9 9.9 9.9 21.15 7 3 1.5 4 3 10.17 7 8 Avg 4 3 10.17 7 25.7 25.7	Long 25 30 9 51 27 0 51 99t In Log 31 67 20 70 Long 0 82 10 5 21 7 10 5 21 7 10 8 2 9 8 2 10 5 21 7 5 75 75 75 75 75 75 75 75 75 7	TD 0 0 0 0 0 0 0 2 7 7 7 1 7 1 7 1 7 1 7 1 7 1 0 0 0 0 0 0
Ryan Harmon Butler Collins McCourty Cha. Jones TEAM OPPONENTS * PUNTING Allen TEAM OPPONENTS * PUNT RETURNS Amendola Edelman K. Martin LG K. Martin TM Harper D. Johnson TM Chung TEAM OPPONENTS * KICKOFF RETURNS K. Martin LG K. Martin LG K. Martin TM	No. 4 3 2 1 1 1 1 2 7 7 3358 4 74 3358 4 74 3358 4 74 3358 4 86 4043 4 Ret F 23 1 10 8 8 8 3 2 1 10 8 8 8 3 2 1 10 10 8 8 8 3 2 1 10 10 8 13 9 1 1 39 1 10 10 10 10 10 10 10	Yds 39 50 9 51 27 1 6.0 7.0 3 2 3 3 2 1 8 4 257 257 257 172	Avg 9.8 16.7 4.5 51.0 27.0 0.0 14.7 25.9 Net TB 9.9 9.9 9.9 9.9 9.9 21.15 7 3 21.5 4 3 1.5 4 7 8.9 7 7 8.1 2 11.5 4 7 8.9 7 8.9 7 8.9 4 5.7 25.7 21.5	Long 25 30 9 51 27 0 51 99t In Log 31 67 20 70 Long 0 82 19 5 21 7 10 5 21 7 10 5 21 7 10 5 21 7 0 8 2 9 8 2 10 7 5 20 70 10 10 10 10 10 10 10 10 10 1	TD 0 0 0 0 0 0 0 0 0 0 0 0 0
Ryan Harmon Butler Collins McCourty Cha. Jones TEAM OPPONENTS * PUNTING Allen TEAM OPPONENTS * PUNT RETURNS Amendola Edelman K. Martin LG K. Martin TM Harper D. Johnson TM Chung TEAM OPPONENTS * KICKOFF RETURNS K. Martin LG K. Martin LG K. Martin LG K. Martin TM Amendola M. Williams	No. 4 3 2 1 1 1 12 7 7 3358 4 74 3358 4 86 4043 4 86 4043 4 86 4043 4 23 1 10 8 8 8 3 2 1 10 8 8 3 2 1 10 8 8 8 3 2 1 10 10 8 8 8 3 3 2 1 10 8 8 8 3 3 2 1 10 10 8 8 8 3 3 2 1 10 10 8 8 8 3 3 10 10 10 10 10 10 10 10 10 10 10 10 10	Yds 39 50 9 51 27 0 176 181 Avg 55.4 39 57 9 514 22 70 39 22 1 8 257 172 18	Avg 9.8 16.7 4.5 51.0 27.0 0.0 14.7 25.9 Net TB 9.9 9.9 3.9.9 9.9 6 12.11.5 3 4.5 5.7 25.7 21.5 6.0	Long 25 30 9 51 27 0 51 99t In Le 31 67 31 67 31 67 31 67 32 70 Long 0 82 19 5 21 20 70 Long 0 82 19 5 21 20 70 0 82 19 5 21 20 70 0 82 19 5 21 20 70 10 82 10 82 10 82 10 10 82 10 10 82 10 10 10 10 10 10 10 10 10 10	TD 0 0 0 0 0 0 0 0 0 0 0 0 0 0 0 0 0 0 0 0 0 0 0 0 0 0 0 0 0 0 0 0 0 0 0 0 0 0 0 0 0 0 0 0 0 0 0 0 0 0
Ryan Harmon Butler Collins McCourty Cha. Jones TEAM OPPONENTS * PUNTING Allen TEAM OPPONENTS * PUNT RETURNS Amendola Edelman K. Martin LG K. Martin TM Harper D. Johnson TM Chung TEAM OPPONENTS * KICKOFF RETURNS K. Martin LG K. Martin TM Amendola M. Williams McCourty	No. 4 3 2 1 1 1 1 2 7 7 3358 4 4 74 3358 4 74 3358 4 74 3358 4 74 3358 4 74 3358 4 74 3358 4 74 3358 4 86 4043 4 74 3358 10 8 8 8 3 2 1 10 8 8 8 3 2 1 1 10 8 8 8 3 2 1 10 8 8 8 3 2 10 10 8 8 8 3 2 2 10 10 8 8 8 8 3 2 2 10 8 8 8 8 8 8 8 8 8 8 8 8 8 8 8 8 8 8	Yds 39 50 9 51 27 0 176 181 Avg 6.03 5.43 7.03 9 5.43 7.03 0 22 1 39 2 1 39 2 1 8 257 257 257 172 18 0	Avg 9.8 16.7 4.5 51.0 27.0 0.0 14.7 25.9 Net TB 9.9 3 9.9 3 9.9 3 9.9 7 s Avg 6 12.0 1 8.1 2 11.5 7 5.7 3 10.1 7 8.9 Avg 1 25.7 25.7 25.7 21.5 6.0 0.0	Long 25 30 9 51 27 0 51 99t In Le 31 67 31 67 31 67 20 70 Long 0 82 19 5 21 5 21 7 0 82 9 82 10 82 10 82 10 10 82 10 10 10 10 10 10 10 10 10 10	TD 0 0 0 0 0 0 0 0 0 0 0 0 0 0 0 0 0 0 0 0 0 0 0 0 0 0 0 0 0 0 0 0 0 0 0 0 0 0 0 0 0 0 0 0 0 0 0 0 0 0
Ryan Harmon Butler Collins McCourty Cha. Jones TEAM OPPONENTS * PUNTING Allen TEAM OPPONENTS * PUNT RETURNS Amendola Edelman K. Martin LG K. Martin TM Harper D. Johnson TM Chung TEAM OPPONENTS * KICKOFF RETURNS K. Martin LG K. Martin TM Amendola M. Williams McCourty Chung	No. 4 3 2 1 1 1 1 2 7 7 3 3358 4 73 3358 4 74 3358 4 86 4043 4 86 4043 4 86 4043 4 23 1 10 8 8 8 3 2 10 8 8 3 3 2 1 10 8 8 8 3 3 2 1 1 0 8 8 8 3 3 2 1 10 8 8 8 3 2 1 10 8 8 8 3 3 2 1 10 8 8 8 8 3 3 2 1 1 8 9 1 8 9 1 8 9 1 8 9 1 8 9 1 8 9 1 8 9 1 8 9 1 8 9 1 8 9 1 8 9 1 8 9 1 8 9 1 8 9 1 8 9 1 8 9 1 8 9 1 8 9 1 8 9 1 8 9 1 8 9 1 8 9 1 8 9 1 8 9 1 8 9 1 9 1	Yds 39 50 9 51 27 0 176 181 Avg 1 6.0 3 5.4 3 7.0 3 C Ydd 2 2 1 8 2 1 2 3 9 3 2 1 8 257 257 172 18 0 17	Avg 9.8 16.7 4.5 51.0 27.0 0.0 14.7 25.9 Net TB 9.9 3 9.9 3 9.9 3 9.9 7 8.12 11.5 2 14.7 25.7 25.7 25.7 25.7 25.7 21.5 6.0 0.0 17.0	Long 25 30 9 51 27 0 51 99t In Le 31 67 31 67 31 67 20 70 Long 0 82 19 5 21 7 10 3 21 7 10 8 21 7 10 8 21 7 10 8 21 7 10 19 8 21 7 10 8 21 7 5 7 5 7 5 2 9 100 0 17 100 100 100 100 100 100 100 1	TD 0 0 0 0 0 0 0 0 0 0 0 0 0
Ryan Harmon Butler Collins McCourty Cha. Jones TEAM OPPONENTS * PUNTING Allen TEAM OPPONENTS * PUNT RETURNS Amendola Edelman K. Martin LG K. Martin TM Harper D. Johnson TM Chung TEAM OPPONENTS * KICKOFF RETURNS K. Martin LG K. Martin LG K. Martin TM Amendola M. Williams McCourty Chung Gronkowski	No. 4 3 2 1 1 1 1 2 7 7 3 3358 4 74 3358 4 74 3358 4 86 4043 4 86 4043 4 86 4043 4 86 4043 4 86 4043 4 23 1 10 8 8 8 3 2 1 10 8 8 3 2 1 1 00 8 8 3 2 1 1 00 8 8 3 3 2 1 1 00 8 8 1 1 1 1 1 1 1 1 1 1 1 1 1 1	Yds 39 50 9 51 27 0 176 181 Avg 1 6.0 3 55.4 3 7.0 3 C Ydd 2.2 27 1 8: 3 9: 2 1 0 3 9: 3 9: 3 9: 3 9: 3 9: 3 9: 3 9: 3 9: 2 277 1 8: 3 9: 2 257 172 18 0 17 5	Avg 9.8 16.7 4.5 51.0 27.0 0.0 14.7 25.9 Net TB 9.9 3 9.9 3 9.9 3 9.9 7 5 Avg 6 12.0 11.5 2 11.5 7 5.7 3 10.1 25.7 25.7 25.7 25.7 25.7 25.7 25.7 25.7 25.7 25.7 25.7 25.7 25.7 25.7 25.7 25.7 25.7 25.0	Long 25 30 9 51 27 0 51 99t In Le 31 67 20 70 Long 0 82 19 5 21 5 21 5 21 5 21 5 21 5 21 5 21 5 21 5 21 5 3 6 7 20 70 Long 5 21 5 3 6 7 20 70 10 5 3 6 7 20 70 10 5 3 10 5 2 10 5 3 10 5 2 10 5 2 5 7 5 2 9 10 0 10 5 7 5 7 5 2 9 10 0 10 5 7 5 7 5 2 9 10 0 10 10 10 10 10 10 10 10	TD 0 0 0 0 0 0 0 0 2 7 1 7 1 7 1 7 1 7 1 7 1 7 0 0 0 0 0 0 0 0 0 0 0 0 0
Ryan Harmon Butler Collins McCourty Cha. Jones TEAM OPPONENTS * PUNTING Allen TEAM OPPONENTS * PUNT RETURNS Amendola Edelman K. Martin LG K. Martin TM Harper D. Johnson TM Chung TEAM OPPONENTS * KICKOFF RETURNS K. Martin LG K. Martin LG K. Martin TM Amendola M. Williams McCourty Chung Gronkowski TEAM	No. 4 3 2 1 1 1 1 2 7 7 3 3358 4 74 3358 4 74 3358 4 86 4043 4 86 4043 4 86 4043 4 86 4043 4 88 3 2 1 10 8 8 8 3 2 1 1 39 1 1 00 8 8 8 3 2 1 1 39 1 1 00 8 8 8 3 2 1 1 39 1 1 00 8 8 8 3 2 1 1 39 1 1 2 5	Yds 39 50 9 51 27 0 176 181 Avg 1 6.0 3 55.4 3 7.0 3 2 1 2.2 27 1 3.92 2 1 3 2 1 8 257 257 172 18 0 177 5 469	Avg 9.8 16.7 4.5 51.0 27.0 0.0 14.7 25.9 Net TB 9.9 3 9.9 3 9.9 3 9.9 3 9.9 3 9.9 7 s Avg 2 11.5 7 3 3 3 4 25.7 25.7 25.7 25.7 25.7 25.7 25.7 25.7 25.7 25.7 25.7 25.7 25.0 0.0 17.0 5.0 18.8	Long 25 30 9 51 27 0 51 99t In Le 31 67 31 67 20 70 Long 0 22 10 5 21 7 10 5 21 7 10 5 21 7 10 8 2 10 10 5 21 10 10 10 5 20 10 10 10 10 10 10 10 10 10 1	TD 0 0 0 0 0 0 0 0 0 0 0 0 0
Ryan Harmon Butler Collins McCourty Cha. Jones TEAM OPPONENTS * PUNTING Allen TEAM OPPONENTS * PUNT RETURNS Amendola Edelman K. Martin LG K. Martin TM Harper D. Johnson TM Chung TEAM OPPONENTS * KICKOFF RETURNS K. Martin LG K. Martin LG K. Martin TM Amendola M. Williams McCourty Chung Gronkowski	No. 4 3 2 1 1 1 1 2 7 7 3 3358 4 74 3358 4 74 3358 4 86 4043 4 86 4043 4 86 4043 4 86 4043 4 86 4043 4 23 1 10 8 8 8 3 2 1 10 8 8 3 2 1 1 00 8 8 3 2 1 1 00 8 8 3 3 2 1 1 00 8 8 1 1 1 1 1 1 1 1 1 1 1 1 1 1	Yds 39 50 9 51 27 0 176 181 Avg 1 6.0 3 55.4 3 7.0 3 C Ydd 2.2 27 1 8: 3 9: 2 1 0 3 9: 3 9: 3 9: 3 9: 3 9: 3 9: 3 9: 3 9: 2 277 1 8: 3 9: 2 257 172 18 0 17 5	Avg 9.8 16.7 4.5 51.0 27.0 0.0 14.7 25.9 Net TB 9.9 3 9.9 3 9.9 3 9.9 7 5 Avg 6 12.0 11.5 2 11.5 7 5.7 3 10.1 25.7 25.7 25.7 25.7 25.7 25.7 25.7 25.7 25.7 25.7 25.7 25.7 25.7 25.7 25.7 25.7 25.7 25.0	Long 25 30 9 51 27 0 51 99t In Le 31 67 20 70 Long 0 82 19 5 21 5 21 5 21 5 21 5 21 5 21 5 21 5 21 5 21 5 3 6 7 20 70 Long 5 21 5 3 6 7 20 70 10 5 3 6 7 20 70 10 5 3 10 5 2 10 5 3 10 5 2 10 5 2 5 7 5 2 9 10 0 10 5 7 5 7 5 2 9 10 0 10 5 7 5 7 5 2 9 10 0 10 10 10 10 10 10 10 10	TD 0 0 0 0 0 0 0 0 0 0 0 0 0
Ryan Harmon Butler Collins McCourty Cha. Jones TEAM OPPONENTS * PUNTING Allen TEAM OPPONENTS * PUNT RETURNS Amendola Edelman K. Martin LG K. Martin IG K. Martin TM Harper D. Johnson TM Chung TEAM OPPONENTS * KICKOFF RETURNS K. Martin LG K. Martin LG K. Martin LG K. Martin TM Amendola M. Williams McCourty Chung Gronkowski TEAM OPPONENTS	No. 4 3 2 1 1 1 12 7 7 3358 4 4 74 3358 4 74 3358 4 74 3358 4 86 4043 4 Ret F 23 1 10 8 8 8 3 2 1 10 8 8 8 3 2 1 1 10 8 8 8 3 2 1 1 0 10 10 10 10 10 10 10 10 10 10 10	Yds 39 50 9 51 27 0 176 181 Avg 55.4 39 57.7 9 51.4 39 52 70 39 22 1 8 257 172 18 0 17 5469 526	Avg 9.8 16.7 4.5 51.0 27.0 0.0 14.7 25.9 Net TB 9.9 9.9 9.9 4.0 2.11.5 4.0 3.0.9 7 8.9 4.0 3.0.9 5.7 2.11.5 6.0 0.0 17.0 5.7 21.5 6.0 0.0 17.0 5.7 21.5 6.0 0.0 18.8 18.1	Long 25 30 9 51 27 0 51 99t In Log 31 67 20 70 Long 0 82 10 5 21 7 10 5 21 7 10 5 21 7 10 5 21 7 10 8 2 10 10 10 10 10 10 10 10 10 10	TD 0 0 0 0 0 0 0 0 0 0 0 0 0
Ryan Harmon Butler Collins McCourty Cha. Jones TEAM OPPONENTS * PUNTING Allen TEAM OPPONENTS * PUNT RETURNS Amendola Edelman K. Martin LG K. Martin TM Harper D. Johnson TM Chung TEAM OPPONENTS * KICKOFF RETURNS K. Martin LG K. Martin LG K. Martin LG K. Martin LG K. Martin TM Amendola M. Williams McCourty Chung Gronkowski TEAM OPPONENTS	No. 4 3 2 1 1 1 1 2 7 7 3358 4 4 74 3358 4 74 1 39 1 10 10 10 8 8 3 2 1 1 1 2 5 2 5 2 9	Yds 39 50 9 51 27 0 176 181 Avg 5.4 3.92 2 2 2 2 3 2 1 8 257 257 257 257 257 257 257 257 257 257 257 257 257 257 257 257 257 257 526 0 17 526	Avg 9.8 16.7 4.5 51.0 27.0 0.0 14.7 25.9 Net TB 9.9 3 9.9 3 9.9 7 5 Avg 6 12.0 1 8.1 2 11.5 7 5.7 3 10.1 7 8.9 Avg 1 25.7 25.7 25.7 25.7 21.5 6.0 0.0 17.0 5.0 18.8 18.1	Long 25 30 9 51 27 0 51 99t In Le 31 67 31 67 31 67 20 70 20 70 Long 0 82 19 5 21 7 0 82 19 5 21 20 7 20 7 5 21 5 21 7 5 75 29 9 10 0 17 5 75 5 29 10 17 5 5 50 8 2 17 5 75 5 5 50 8 2 17 5 5 50 8 2 10 7 5 7 5 7 5 7 5 7 5 7 5 7 5 7 5	TD 0 0 0 0 0 0 0 0 0 0 0 0 0
Ryan Harmon Butler Collins McCourty Cha. Jones TEAM OPPONENTS * PUNTING Allen TEAM OPPONENTS * PUNT RETURNS Amendola Edelman K. Martin LG K. Martin IG K. Martin TM Harper D. Johnson TM Chung TEAM OPPONENTS * KICKOFF RETURNS K. Martin LG K. Martin LG K. Martin LG K. Martin TM Amendola M. Williams McCourty Chung Gronkowski TEAM OPPONENTS	No. 4 3 2 1 1 1 12 7 7 3358 4 4 74 3358 4 74 3358 4 74 3358 4 86 4043 4 Ret F 23 1 10 8 8 8 3 2 1 10 8 8 8 3 2 1 1 10 8 8 8 3 2 1 1 0 10 10 10 10 10 10 10 10 10 10 10	Yds 39 50 9 51 27 0 176 181 Avg 1 6.0 3 5.4 3 7.0 30 9 2 1 6.0 3 5.4 3 7.0 30 9 2 1 8 2 1 2 3 9 3 3 2 1 3 2 1 2 18 0 17 5 469 526 g Sac t 38	Avg 9.8 16.7 4.5 51.0 27.0 0.0 14.7 25.9 Net TB 9.9 3 9.9 3 9.9 3 9.9 7 s Avg 6 12.0 1 8.1 2 11.5 7 5.7 3 10.1 7 8.5 A 4.0 25.7 25.7 25.7 21.5 6.0 0.0 17.0 5.0 18.1 k/Lost	Long 25 30 9 51 27 0 51 99t In Log 31 67 20 70 Long 0 82 10 5 21 7 10 5 21 7 10 5 21 7 10 5 21 7 10 8 2 10 10 10 10 10 10 10 10 10 10	TD 0 0 0 0 0 0 0 0 0 0 0 0 0



2015 FINAL REGULAR SEASON DEFENSIVE STATISTICS

PLAYER	T/	ACKLES	5		SACKS		IN	TERCE	PTIO	NS		FUM	BLES			SP	. TEA	MS	
Name	ा	UT	Α	S	Yds	QH	Int	Yds	TD	PD	FF	FR	Yds	TD	Π	UT	A	FF	FR
Jamie Collins	90	68	22	5.5	32.5	6	1	51	0	6	5	1	14	1	0	0	0	0	0
Logan Ryan	82	62	20	0.0	0.0	0	4	39	0	14	0	0	0	0	0	0	0	0	0
Patrick Chung	82	50	32	0.0	0.0	0	0	0	0	9	1	0	0	0	3	3	0	0	0
Malcolm Butler	72	57	15	0.0	0.0	0	2	9	0	15	0	0	0	0	0	0	0	0	0
Devin McCourty	63	50	13	1.0	13.0	1	1	27	0	5	0	0	0	0	2	2	0	0	0
Dont'a Hightower	62	53	9	3.5	26.5	6	0	0	0	2	0	1	0	0	0	0	0	0	0
Rob Ninkovich	51	33	18	6.5	45.0	16	0	0	0	6	1	1	0	0	0	0	0	0	0
Jerod Mayo	49	38	11	1.0	0.0	3	0	0	0	1	0	0	0	0	0	0	0	0	0
Malcom Brown	48	31	17	3.0	17.0	5	0	0	0	0	0	2	0	0	0	0	0	0	0
Chandler Jones	44	31	13	12.5	89.5	17	1	Ó	Ó	2	4	0	Ó	Ó	0	Ó	Ó	Ó	Ó
Jonathan Freeny	43	27	16	1.0	13.0	1	0	0	0	1	1	1	7	0	2	1	1	0	1
Jabaal Sheard	37	28	9	8.0	83.0	11	0	0	0	2	4	0	0	0	0	0	0	0	0
Alan Branch	33	21	12	1.0	5.0	2	0	0	0	2	2	0	0	0	0	0	0	0	0
Sealver Siliga	28	13	15	0.0	0.0	0	Ó	Ó	Ó	0	0	Ó	Ó	Ó	Ó	Ó	Ó	Ó	Ó
Akiem Hicks	22	10	12	3.0	12.0	7	0	Ó	Ó	Ó	0	1	Ó	1	0	Ó	Ó	Ó	Ó
Justin Coleman	21	18	3	0.0	0.0	0	0	0	0	4	0	1	0	0	0	0	0	0	0
Duron Harmon	19	13	6	0.0	0.0	0	3	50	0	5	0	0	0	0	1	1	0	0	0
Jordan Richards	17	13	4	0.0	0.0	0	0	0	0	2	1	0	0	0	2	2	0	0	0
Dominique Easley	15	9	6	2.0	13.5	10	0	0	0	0	0	0	0	0	0	0	0	0	0
Tarell Brown	14	11	3	0.0	0.0	0	0	0	0	0	0	0	0	0	0	0	0	0	0
Bradley Fletcher	10	7	3	0.0	0.0	0	0	0	0	0	1	0	0	0	0	0	0	0	0
Tavon Wilson	10	8	2	0.0	0.0	1	0	0	0	1	0	0	0	0	1	1	0	0	0
Leonard Johnson	7	4	3	0.0	0.0	0	0	0	0	3	0	0	0	0	0	0	0	0	0
Geneo Grissom	5	3	2	1.0	8.0	1	0	0	0	0	0	0	0	0	1	0	1	0	0
Rashaan Melvin	3	1	2	0.0	0.0	0	0	0	0	0	0	0	0	0	2	2	0	0	0
Darius Fleming	2	0	2	0.0	0.0	0	0	0	0	0	0	0	0	0	3	2	1	0	0
Rufus Johnson	1	1	0	0.0	0.0	0	0	0	0	0	0	0	0	0	0	0	0	0	0
Brandon Bolden	1	1	0	0.0	0.0	0	0	0	0	0	0	0	0	0	2	1	1	1	0
Matthew Slater	1	1	0	0.0	0.0	0	0	0	0	0	0	0	0	0	17	16	1	0	0
Jonathan Bostic	1	0	1	0.0	0.0	1	0	0	0	0	0	0	0	0	2	2	0	0	0
Joe Cardona	0	0	0	0.0	0.0	0	0	0	0	0	0	0	0	0	3	3	0	0	0
Eric Martin	0	0	0	0.0	0.0	0	0	0	0	0	0	0	0	0	3	3	0	1	0
Brandon King	0	0	0	0.0	0.0	0	0	0	0	0	0	0	0	0	12	10	2	1	0
Ryan Allen	0	0	0	0.0	0.0	0	0	0	0	0	0	0	0	0	1	1	0	0	0
Michael Williams	0	Ó	Ó	0.0	0.0	Ó	0	Ó	0	Ó	0	0	Ó	Ó	1	1	0	0	Ó
Dekoda Watson	0	Ó	Ó	0.0	0.0	Ó	0	Ó	0	Ó	0	0	Ó	Ó	2	2	0	0	Ó
Nate Ebner	Ő	Ó	0	0.0	0.0	1	0	0	0	Ó	0	0	0	Ó	11	9	2	0	0
	933	662	271	49.0	358.0	89	12	176	0	80	20	8	21	2	71	62	9	3	1

FUMBLES	S - LOST	(14-7)		
			Own	
	No.	Lost	Rec	O.B.
Danny Amendola	1	1	0	0
LeGarrette Blount	1	0	1	0
Tom Brady	6	2	2	0
Julian Edelman	1	1	1	0
Jonathan Freeny	1	0	0	1
Rob Gronkowski	0	0	1	0
Chris Harper	1	1	0	0
Dion Lewis	2	1	0	0
Keshawn Martin	1	1	0	0
Brvan Stork	0	0	1	Ó
	14	7	6	1

MISC. 0	FFENSIVE	STATS	5	
	Tkl	Ast	FF	FR
Tom Brady	2	0	0	0
Julian Edelman	1	0	0	0
Cameron Fleming	1	0	0	0
Rob Gronkowski	1	0	0	0
Josh Kline	1	0	0	0
Brandon LaFell	1	0	0	0
Brvan Stork	1	0	0	0
55525555555	8	0		0

BLOCK	ED KICK	S	
	XP	FG	Ρ
Jamie Collins	1	0	0
Totals	1	0	0

TT-Total Tackles UT-Unassisted Tackles A-Assisted Tackles KEY

Int/Yds-Interceptions/Yards Returned PD-Passes Defensed FF-Forced Fumbles



2015 POSTSEASON OFFENSIVE STATISTICS

5 <u>0000000000000</u> 00000000000000000000000				20202020	02000000	
WON 1, LOST 1			* RUSHING	No.		vg Long T
	sas City		S. Jackson	10	24 2.	
01/24 L 18-20 at I	Denver	77,112		9	19 2.	
	N.E.	Opp.	White	6	16 2.	
TOTAL FIRST DOWNS	41	39	Bolden	5	12 2.	
Rushing	6	12	Edelman	1	11 11.	
Passing	30	23	TEAM	31	82 2.	
Penalty	5	4	OPPONENTS	62	234 3.	
3rd Down: Made/Att	8/27	18/37	* RECEIVING	No.		<mark>7g Long T</mark> i
3rd Down Pct.	29.6	48.6	Edelman	17	153 9.	
4th Down: Made/Att	2/4	1/2	Gronkowski	15	227 15.	
4th Down Pct.	50.0	50.0	White	7	84 12.	
POSSESSION AVG.	26:11	33:49	Amendola	7	57 8.	
TOTAL NET YARDS	676	622	Bolden	3	26 8.	
Avg. Per Game	338.0	311.0	LaFell	3	62.	
Total Plays	133	148	K. Martin LG	2	57 28.	
Avg. Per Play	5.1	4.2	K. Martin TM	2	57 28.	
NET YARDS RUSHING	82	234	S. Jackson	1	22.	
Avg. Per Game	41.0	117.0	TEAM	55	612 11.	
Total Rushes	31	62	OPPONENTS	46	422 9.	2 34 3
NET YARDS PASSING	594	388	* INTERCEPTIONS	No. Y	<mark>ľds Av</mark> o	J Long T
Avg. Per Game	297.0	194.0	TEAM	0	0	(
Sacked/Yards Lost	4/18	4/34	OPPONENTS	2	12 6.0) 8 (
Gross Yards	612	422	* PUNTING No	o.Yds Av	vg Net 1	B In Lg
Att./Completions	98/55	82/46	Allen 9	407 45.	.2 37.7	1 1 55 (
Completion Pct.	56.1	56.1	TEAM 9	407 45.	.2 37.7	1 1 55 0
Had Intercepted	2	0	OPPONENTS 12	530 44.	.2 38.3	0 6 54 0
PUNTS/AVERAGE	9/45.2	12/44.2	* PUNT RETURNS	Ret FC	Yds Av	rg Long T
NET PUNTING AVG.	9/37.7	12/38.3	Amendola	4 4	54 13	3.5 28 0
PENALTIES/YARDS	13/77	12/91	Edelman	1 0	16 16	5.0 16 (
PENALTIES/YARDS FUMBLES/BALL LOST	13/77 1/0	12/91 2/2	Edelman TEAM	1 0 5 4		5.0 16 (4.0 28 (
					70 14	
FUMBLES/BALL LOST TOUCHDOWNS	1/0	2/2	TEAM OPPONENTS	54 51	70 14	4.0 28 (9.6 19 (
FUMBLES/BALL LOST TOUCHDOWNS Rushing	1/0 5	2/2	TEAM OPPONENTS	5 4 5 1 No. 1	70 14 48 9	4.0 28 (9.6 19 (<mark>g Long T</mark>
FUMBLES/BALL LOST TOUCHDOWNS Rushing Passing	1/0 5 2	2/2 4 1 3	TEAM OPPONENTS * KICKOFF RETURNS K. Martin LG	54 51	70 14 48 9 (ds Avo 45 22.5	1.0 28 ().6 19 (<mark>g Long T</mark> 5 26 (
FUMBLES/BALL LOST TOUCHDOWNS Rushing Passing Returns	1/0 5 2 3 0	2/2 4 1 3 0	TEAM OPPONENTS * KICKOFF RETURNS K. Martin LG K. Martin TM	5 4 5 1 No. 5 2 2	70 14 48 9 (ds Avg 45 22.5 45 22.5	1.0 28 0 9.6 19 0 9 10 0 9 26 0 0 26 0 0 26 0
FUMBLES/BALL LOST TOUCHDOWNS Rushing Passing Returns * SCORE BY PERIODS	1/0 5 2 3 0 Q1 Q2 Q3	2/2 4 1 3 0 Q4 OT PTS	TEAM OPPONENTS * KICKOFF RETURNS K. Martin LG K. Martin TM TEAM	5 4 5 1 No. S 2 2 2	70 14 48 9 (ds Avg 45 22.5 45 22.5 45 22.5	1.0 28 (0.6 19 (0.6 26 (5 26 (5 26 (5 26
FUMBLES/BALL LOST TOUCHDOWNS Rushing Passing Returns * SCORE BY PERIODS TEAM	1/0 5 2 3 0 Q1 Q2 Q3 13 10 10	2/2 4 1 3 0 Q4 OT PTS 12 0 45	TEAM OPPONENTS * KICKOFF RETURNS K. Martin LG K. Martin TM TEAM OPPONENTS	5 4 5 1 No. S 2 2 2 4	70 14 48 22.5 45 22.5 45 22.5 45 22.5 93 23.3	1.0 28 () 9.6 19 () 9.6 19 () 9.6 19 () 9.6 26 () 5 26 () 5 26 () 5 26 () 3 34 ()
FUMBLES/BALL LOST TOUCHDOWNS Rushing Passing Returns * SCORE BY PERIODS TEAM OPPONENTS	1/0 5 2 3 0 Q1 Q2 Q3 13 10 10 10 13 7	2/2 4 1 3 0 Q4 OT PTS 12 0 45 10 0 40	TEAM OPPONENTS * KICKOFF RETURNS K. Martin LG K. Martin TM TEAM OPPONENTS * FIELD GOALS	5 4 5 1 No. 1 2 2 2 4 1-19 20-2	70 14 48 2 45 22.5 45 22.5 45 22.5 93 23.3 29 30-39	1.0 28 () 9.6 19 () g Long Th 5 26 () 5 26 () 5 26 () 3 34 () 40-49 50
FUMBLES/BALL LOST TOUCHDOWNS Rushing Passing Returns * SCORE BY PERIODS TEAM OPPONENTS * SCORING TD-Ru	1/0 5 2 3 0 Q1 Q2 Q3 13 10 10 10 13 7 -Pa-Rt K-PAT	2/2 4 1 3 0 Q4 OT PTS 12 0 45 10 0 40 FG S PTS	TEAM OPPONENTS * KICKOFF RETURNS K. Martin LG K. Martin TM TEAM OPPONENTS * FIELD GOALS Gostkowski	5 4 5 1 No. 1 2 2 2 4 1-19 20-2 0/ 0 0/	70 14 48 9 2ds Avg 45 22.5 45 22.5 93 23.3 29 30-39 0 2/	1.0 28 0 0.6 19 0 g Long Th 5 26 0 5 26 0 5 26 0 6 26 0 6 26 0 7 26 0 2/2 2 0/
FUMBLES/BALL LOST TOUCHDOWNS Rushing Passing Returns * SCORE BY PERIODS TEAM OPPONENTS * SCORING TD-Ru Gronkowski 3 0	1/0 5 2 3 0 Q1 Q2 Q3 13 10 10 10 13 7 - Pa-Rt K-PAT 3 0	2/2 4 1 3 0 Q4 OT PTS 12 0 45 10 0 40 FG S PTS 0 18	TEAM OPPONENTS * KICKOFF RETURNS K. Martin LG K. Martin TM TEAM OPPONENTS * FIELD GOALS Gostkowski TEAM	5 4 5 1 No. 3 2 2 2 4 1-19 20-2 0/ 0 0/ 0/ 0 0/	70 14 48 9 45 22.5 45 22.5 45 22.3 93 23.3 29 30-39 0 2/ 0 2/ 0 2/ 2 2	1.0 28 0 0.6 19 0 g Long Th 5 26 0 5 26 0 5 26 0 6 26 0 3 34 0 2/ 2 0/ 2/ 2 0/
FUMBLES/BALL LOST TOUCHDOWNS Rushing Passing Returns * SCORE BY PERIODS TEAM OPPONENTS * SCORING TD-Ru Gronkowski 3 0 Gostkowski 0 0	1/0 5 2 3 0 Q1 Q2 Q3 13 10 10 10 13 7 - Pa-Rt K-PAT 3 0 0 0 3/4	2/2 4 1 3 0 Q4 OT PTS 12 0 45 10 0 40 FG S PTS 6 4/ 4 0 15	TEAM OPPONENTS * KICKOFF RETURNS K. Martin LG K. Martin TM TEAM OPPONENTS * FIELD GOALS Gostkowski TEAM OPPONENTS	5 4 5 1 No. 3 2 2 2 4 1-19 20-2 0/ 0 0/ 0/ 0 0/ 0/ 0 0/	70 14 48 9 45 22.5 45 22.5 45 22.3 93 23.3 29 30-39 0 2/ 0 2/ 0 2/ 0 3/ 3 3	1.0 28 0 0.6 19 0 g Long Th 5 26 0 5 26 0 5 26 0 6 26 0 6 26 0 7 26 0 2/2 2 0/
FUMBLES/BALL LOST TOUCHDOWNS Rushing Passing Returns * SCORE BY PERIODS TEAM OPPONENTS * SCORING TD-Ru Gronkowski 3 0 Gostkowski 0 0 Brady 1 1	1/0 5 2 3 0 Q1 Q2 Q3 13 10 10 10 13 7 - Pa-Rt K-PAT 3 0 0 0 3/4 0 0	2/2 4 1 3 0 Q4 OT PTS 12 0 45 10 0 40 FG S PTS 6 4/ 4 0 15 0 6	TEAM OPPONENTS * KICKOFF RETURNS K. Martin LG K. Martin TM TEAM OPPONENTS * FIELD GOALS Gostkowski TEAM OPPONENTS Gostkowski: (40G,32G)	5 4 5 1 No. 3 2 2 4 1-19 20-2 0/ 0 0/ 0/ 0 0/ 0/ 0 0/ (46G, 38G)	70 14 48 9 45 22.5 45 22.5 45 22.3 93 23.3 29 30-39 0 2/ 0 2/ 0 2/ 0 3/ 3 3	1.0 28 0 0.6 19 0 g Long Th 5 26 0 5 26 0 5 26 0 6 26 0 3 34 0 2/ 2 0/ 2/ 2 0/
FUMBLES/BALL LOST TOUCHDOWNS Rushing Passing Returns * SCORE BY PERIODS TEAM OPPONENTS * SCORING TD-Ru Gronkowski 3 0 Gostkowski 0 0 Brady 1 1 S. Jackson 1 1	1/0 5 2 3 0 Q1 Q2 Q3 13 10 10 10 13 7 -Pa-Rt K-PAT 3 0 0 0 3/4 0 0 0 0	2/2 4 1 3 0 Q4 OT PTS 12 0 45 10 0 40 FG S PTS FG S PTS 4/ 4 0 15 0 6 0 6	TEAM OPPONENTS * KICKOFF RETURNS K. Martin LG K. Martin TM TEAM OPPONENTS * FIELD GOALS Gostkowski TEAM OPPONENTS Gostkowski: (40G,32G) TM: (40G,32G) (46G,38G	5 4 5 1 No. 3 2 2 2 4 1-19 20-2 0/ 0 0/ 0/ 0 0/ 0/ 0 0/ (46G, 38G)	70 14 48 9 45 22.5 45 22.5 45 22.3 93 23.3 29 30-39 0 2/ 0 2/ 0 2/ 0 3/ 3 3	1.0 28 0 0.6 19 0 g Long Th 5 26 0 5 26 0 5 26 0 6 26 0 3 34 0 2/ 2 0/ 2/ 2 0/
FUMBLES/BALL LOST TOUCHDOWNS Rushing Passing Returns * SCORE BY PERIODS TEAM OPPONENTS * SCORING TD-Ru Gronkowski 3 0 Gostkowski 0 0 Brady 1 1 S. Jackson 1 1 TEAM 5 2	1/0 5 2 3 0 Q1 Q2 Q3 13 10 10 10 13 7 -Pa-Rt K-PAT 3 0 0 0 3/4 0 0 3 0 3/4	2/2 4 1 3 0 Q4 OT PTS 12 0 45 10 0 40 FG S PTS 6 4/ 4 0 15 0 6 4/ 4 0 45	TEAM OPPONENTS * KICKOFF RETURNS K. Martin LG K. Martin TM TEAM OPPONENTS * FIELD GOALS Gostkowski TEAM OPPONENTS Gostkowski: (40G,32G)	5 4 5 1 No. 3 2 2 2 4 1-19 20-2 0/ 0 0/ 0/ 0 0/ 0/ 0 0/ (46G, 38G)	70 14 48 9 45 22.5 45 22.5 45 22.3 93 23.3 29 30-39 0 2/ 0 2/ 0 2/ 0 3/ 3 3	1.0 28 0 0.6 19 0 g Long Th 5 26 0 5 26 0 5 26 0 6 26 0 3 34 0 2/ 2 0/ 2/ 2 0/
FUMBLES/BALL LOST TOUCHDOWNS Rushing Passing Returns * SCORE BY PERIODS TEAM OPPONENTS * SCORING TD-Ru Gronkowski 3 0 Gostkowski 0 0 Brady 1 1 S. Jackson 1 1 TEAM 5 2 OPPONENTS 4 1	1/0 5 2 3 0 Q1 Q2 Q3 13 10 10 10 13 7 -Pa-Rt K-PAT 3 0 0 0 3/4 0 0 3 0 3/4 3 0 4/4	2/2 4 1 3 0 Q4 OT PTS 12 0 45 10 0 40 FG S PTS FG S PTS 4/ 4 0 15 0 6 0 6	TEAM OPPONENTS * KICKOFF RETURNS K. Martin LG K. Martin TM TEAM OPPONENTS * FIELD GOALS Gostkowski TEAM OPPONENTS Gostkowski: (40G,32G) TM: (40G,32G) (46G,38G	5 4 5 1 No. 3 2 2 2 4 1-19 20-2 0/ 0 0/ 0/ 0 0/ 0/ 0 0/ (46G, 38G)	70 14 48 9 45 22.5 45 22.5 45 22.3 93 23.3 29 30-39 0 2/ 0 2/ 0 2/ 0 3/ 3 3	1.0 28 0 0.6 19 0 g Long Th 5 26 0 5 26 0 5 26 0 6 26 0 3 34 0 2/ 2 0/ 2/ 2 0/
FUMBLES/BALL LOST TOUCHDOWNS Rushing Passing Returns * SCORE BY PERIODS TEAM OPPONENTS * SCORING TD-Ru Gronkowski 3 0 Gostkowski 0 0 Brady 1 1 S. Jackson 1 1 TEAM 5 2 OPPONENTS 4 1 2-Pt Conv: TM 0-1, OP	1/0 5 2 3 0 Q1 Q2 Q3 13 10 10 10 13 7 -Pa-Rt K-PAT 3 0 0 0 3/4 0 0 3 0 3/4 3 0 4/4 PP 0-0	2/2 4 1 3 0 Q4 OT PTS 12 0 45 10 0 40 FG S PTS 0 18 4/ 4 0 15 0 6 0 6 4/ 4 0 45 4/ 4 0 45 4/ 4 0 40	TEAM OPPONENTS * KICKOFF RETURNS K. Martin LG K. Martin TM TEAM OPPONENTS * FIELD GOALS Gostkowski TEAM OPPONENTS Gostkowski: (40G,32G) TM: (40G,32G) (46G,38G	5 4 5 1 No. 3 2 2 2 4 1-19 20-2 0/ 0 0/ 0/ 0 0/ 0/ 0 0/ (46G, 38G)	70 14 48 9 45 22.5 45 22.5 45 22.3 93 23.3 29 30-39 0 2/ 0 2/ 0 2/ 0 3/ 3 3	1.0 28 0 0.6 19 0 g Long Th 5 26 0 5 26 0 5 26 0 6 26 0 3 34 0 2/ 2 0/ 2/ 2 0/
FUMBLES/BALL LOST TOUCHDOWNS Rushing Passing Returns * SCORE BY PERIODS TEAM OPPONENTS * SCORING TD-Rus Gronkowski 3 0 Gostkowski 0 0 Brady 1 1 S. Jackson 1 1 TEAM 5 2 OPPONENTS 4 1 2-Pt Conv: TM 0-1, OF SACKS: Collins 2, Bra	1/0 5 2 3 0 Q1 Q2 Q3 13 10 10 10 13 7 -Pa-Rt K-PAT 3 0 0 0 3/4 0 0 3 0 3/4 3 0 4/4 PP 0-0	2/2 4 1 3 0 Q4 OT PTS 12 0 45 10 0 40 FG S PTS 0 18 4/ 4 0 15 0 6 0 6 4/ 4 0 45 4/ 4 0 45 4/ 4 0 40	TEAM OPPONENTS * KICKOFF RETURNS K. Martin LG K. Martin TM TEAM OPPONENTS * FIELD GOALS Gostkowski TEAM OPPONENTS Gostkowski: (40G,32G) TM: (40G,32G) (46G,38G	5 4 5 1 No. 3 2 2 2 4 1-19 20-2 0/ 0 0/ 0/ 0 0/ 0/ 0 0/ (46G, 38G)	70 14 48 9 45 22.5 45 22.5 45 22.3 93 23.3 29 30-39 0 2/ 0 2/ 0 2/ 0 3/ 3 3	1.0 28 0 0.6 19 0 g Long Th 5 26 0 5 26 0 5 26 0 6 26 0 3 34 0 2/ 2 0/ 2/ 2 0/
FUMBLES/BALL LOST TOUCHDOWNS Rushing Passing Returns * SCORE BY PERIODS TEAM OPPONENTS * SCORING TD-Rus Gronkowski 0 0 Brady 1 1 S. Jackson 1 1 S. Jackson 1 1 S. Jackson 1 1 2-Pt Conv: TM 0-1, OF SACKS: Collins 2, Bra TM 4, OPP 4	1/0 5 2 3 0 Q1 Q2 Q3 13 10 10 10 13 7 -Pa-Rt K-PAT 3 0 0 0 3/4 0 0 3 0 3/4 3 0 4/4 PP 0-0	2/2 4 1 3 0 Q4 OT PTS 12 0 45 10 0 40 FG S PTS 0 18 4/ 4 0 15 0 6 0 6 4/ 4 0 45 4/ 4 0 45 4/ 4 0 40	TEAM OPPONENTS * KICKOFF RETURNS K. Martin LG K. Martin TM TEAM OPPONENTS * FIELD GOALS Gostkowski TEAM OPPONENTS Gostkowski: (40G,32G) TM: (40G,32G) (46G,38G	5 4 5 1 No. 3 2 2 2 4 1-19 20-2 0/ 0 0/ 0/ 0 0/ 0/ 0 0/ (46G, 38G)	70 14 48 9 45 22.5 45 22.5 45 22.3 93 23.3 29 30-39 0 2/ 0 2/ 0 2/ 0 3/ 3 3	1.0 28 0 0.6 19 0 g Long Th 5 26 0 5 26 0 5 26 0 6 26 0 3 34 0 2/ 2 0/ 2/ 2 0/
FUMBLES/BALL LOST TOUCHDOWNS Rushing Passing Returns * SCORE BY PERIODS TEAM OPPONENTS * SCORING TD-Ru Gronkowski 0 0 Brady 1 1 S. Jackson 1 1 TEAM 5 2 OPPONENTS 4 1 2-Pt Conv: TM 0-1, OI SACKS: Collins 2, Bra TM 4, OPP 4 FUM/LOST: White 1/0	1/0 5 2 3 0 Q1 Q2 Q3 13 10 10 10 13 7 -Pa-Rt K-PAT 3 0 0 0 3/4 0 0 0 0 3 0 3/4 3 0 4/4 PP 0-0 anch 1, Cha.	2/2 4 1 3 0 Q4 OT PTS 12 0 45 10 0 40 FG S PTS 0 18 4/ 4 0 15 0 6 4/ 4 0 45 4/ 4 0 40 Jones 1,	TEAM OPPONENTS * KICKOFF RETURNS K. Martin LG K. Martin TM TEAM OPPONENTS * FIELD GOALS Gostkowski TEAM OPPONENTS Gostkowski: (40G,32G) TM: (40G,32G) (46G,38G OPP: (34G,32G) (52G,31)	5 4 5 1 No. N 2 2 2 4 1-19 20-2 0/ 0 0/ 0/ 0 0/ 0/ 0 0/ (46G, 38G) 3) .G)	70 14 48 9 45 22.5 45 22.5 93 23.3 29 30-39 0 2/ 2 0 2/ 2 0 3/ 3	1.0 28 0 0.6 19 0 g Long Th 5 26 0 5 26 0 5 26 0 6 26 0 6 26 0 7 20 2 2/ 20/0 0/0 0/ 0 1/3
FUMBLES/BALL LOST TOUCHDOWNS Rushing Passing Returns * SCORE BY PERIODS TEAM OPPONENTS * SCORING TD-Ru Gronkowski 3 0 Gostkowski 0 0 Brady 1 1 S. Jackson 1 1 TEAM 5 2 OPPONENTS 4 1 2-Pt Conv: TM 0-1, OI SACKS: Collins 2, Bra TM 4, OPP 4 FUM/LOST: White 1/0 * PASSING	1/0 5 2 3 0 Q1 Q2 Q3 13 10 10 10 13 7 -Pa-Rt K-PAT 3 0 0 0 3/4 0 0 0 0 3 0 3/4 3 0 4/4 PP 0-0 anch 1, Cha.	2/2 4 1 3 0 Q4 OT PTS 12 0 45 10 0 40 FG S PTS 0 18 4/ 4 0 15 0 6 4/ 4 0 45 4/ 4 0 40 Jones 1, P Yds Cmp	TEAM OPPONENTS * KICKOFF RETURNS K. Martin LG K. Martin TM TEAM OPPONENTS * FIELD GOALS Gostkowski TEAM OPPONENTS Gostkowski: (40G,32G) TM: (40G,32G) (46G,38G OPP: (34G,32G) (52G,31) Yds/Att TD TD% Int	5 4 5 1 No. N 2 2 2 4 1-19 20-2 0/ 0 0/ 0/ 0 0/ 0/ 0 0/ (46G, 38G) 5) G)	70 14 48 9 45 22.5 45 22.5 45 22.5 93 23.3 29 30-39 0 2/ 2 0 2/ 2 0 2/ 2 0 3/ 3	1.0 28 0 0.6 19 0 g Long Th 5 26 0 5 26 0 6 26 0 6 26 0 6 26 0 6 26 0 7 20/2 0/ 2/2 0/ 0/ 0/0 1/3
FUMBLES/BALL LOST TOUCHDOWNS Rushing Passing Returns * SCORE BY PERIODS TEAM OPPONENTS * SCORING TD-Ru Gronkowski 3 0 Gostkowski 0 0 Brady 1 1 S. Jackson 1 1 TEAM 5 2 OPPONENTS 4 1 2-Pt Conv: TM 0-1, OF SACKS: Collins 2, Bra TM 4, OPP 4 FUM/LOST: White 1/0 * PASSING Brady	1/0 5 2 3 0 Q1 Q2 Q3 13 10 10 10 13 7 -Pa-Rt K-PAT 3 0 0 0 3/4 0 0 0 0 3 0 3/4 9 PP 0-0 anch 1, Cha.	2/2 4 1 3 0 Q4 OT PTS 12 0 45 10 0 40 FG S PTS 0 18 4/ 4 0 15 0 6 4/ 4 0 45 4/ 4 0 40 Jones 1, P Yds Cmp% 55 612 56.2	TEAM OPPONENTS * KICKOFF RETURNS K. Martin LG K. Martin TM TEAM OPPONENTS * FIELD GOALS Gostkowski TEAM OPPONENTS Gostkowski: (40G,32G) TM: (40G,32G) (46G,38G OPP: (34G,32G) (52G,31 Yds/Att TD TD% Int 1 6.24 3 3.1 2	5 4 5 1 No. N 2 2 2 4 1-19 20-2 0/ 0 0/ 0/ 0 0/ 0/ 0 0/ (46G, 38G) 5) G) Int% Long 2.0 42	70 14 48 9 45 22.5 45 22.5 45 22.5 93 23.3 29 30-39 0 2/ 2 0 2/ 2 0 2/ 2 0 3/ 3 9 9 Sack/Lo 4/ 1	1.0 28 0 0.6 19 0 g Long Th 5 26 0 5 26 0 5 26 0 6 26 0 6 26 0 6 26 0 2 2 0/ 2/ 2 0/ 0/ 0 1/3
FUMBLES/BALL LOST TOUCHDOWNS Rushing Passing Returns * SCORE BY PERIODS TEAM OPPONENTS * SCORING TD-Ru Gronkowski 0 0 Brady 1 1 S. Jackson 1 1 TEAM 5 2 OPPONENTS 4 1 2-Pt Conv: TM 0-1, OI SACKS: Collins 2, Bra TM 4, OPP 4 FUM/LOST: White 1/0 * PASSING	1/0 5 2 3 0 Q1 Q2 Q3 13 10 10 10 13 7 -Pa-Rt K-PAT 3 0 0 0 3/4 0 0 3 0 3/4 9P 0-0 anch 1, Cha.	2/2 4 1 3 0 Q4 OT PTS 12 0 45 10 0 40 FG S PTS 0 18 4/ 4 0 15 0 6 4/ 4 0 45 4/ 4 0 40 Jones 1, P Yds Cmp	TEAM OPPONENTS * KICKOFF RETURNS K. Martin LG K. Martin TM TEAM OPPONENTS * FIELD GOALS Gostkowski TEAM OPPONENTS Gostkowski: (40G,32G) TM: (40G,32G) (46G,38G OPP: (34G,32G) (52G,31 Yds/Att TD TD% Int 1 6.24 3 3.1 2	5 4 5 1 No. N 2 2 2 4 1-19 20-2 0/ 0 0/ 0/ 0 0/ 0/ 0 0/ (46G, 38G) 5) G)	70 14 48 9 45 22.5 45 22.5 45 22.5 93 23.3 29 30-39 0 2/ 2 0 2/ 2 0 2/ 2 0 3/ 3 9 9 Sack/Loc 4/ 1 4/ 1	1.0 28 0 0.6 19 0 g Long Th 5 26 0 5 26 0 6 26 0 6 26 0 6 26 0 6 26 0 7 20/2 0/ 2/2 0/ 0/ 0/0 1/3



2015 POSTSEASON DEFENSIVE STATISTICS

PLAYER	T/	CKLES	5		SACKS		IN	TERCE	PTIO	NS		FUM	BLES			SP	. TEA	MS	
Name	T	UT	Α	S/	Yds	QH	Int/	Yds	TD	PD	FF	FR/	Yds	TD	Π	UT	A	FF	FR
Logan Ryan	14	13	1	0.0	0.0	0	0	0	0	1	0	0	0	0	0	0	0	0	0
Patrick Chung	14	8	6	0.0	0.0	0	0	0	0	0	0	0	0	0	0	0	0	0	0
Jamie Collins	14	8	6	2.0	25.0	3	0	0	0	0	0	0	0	0	0	0	0	0	0
Dont'a Hightower	12	7	5	0.0	0.0	1	0	0	0	2	0	1	0	0	0	0	0	0	0
Malcolm Butler	12	10	2	0.0	0.0	0	0	0	0	3	0	0	0	0	0	0	0	0	0
Jabaal Sheard	9	7	2	0.0	0.0	0	0	0	0	0	0	0	0	0	0	0	0	0	0
Rob Ninkovich	8	5	3	0.0	0.0	2	0	0	0	0	0	0	0	0	0	0	0	0	0
Devin McCourty	7	5	2	0.0	0.0	0	0	0	0	2	0	0	0	0	0	0	0	0	0
Justin Coleman	7	7	0	0.0	0.0	1	0	0	0	2	0	0	0	0	0	0	0	0	0
Alan Branch	6	3	3	1.0	6.0	1	0	0	0	0	0	0	0	0	0	0	0	0	0
Malcolm Brown	6	2	4	0.0	0.0	0	0	0	0	0	0	0	0	0	0	0	0	0	0
Chandler Jones	5	3	2	1.0	3.0	1	0	0	0	0	1	0	0	0	0	0	0	0	0
Jonathan Freeny	3	0	3	0.0	0.0	0	0	0	0	0	0	1	0	0	0	0	0	0	0
Akiem Hicks	3	1	2	0.0	0.0	0	0	0	0	0	0	0	0	0	0	0	0	0	0
Darius Fleming	1	0	1	0.0	0.0	0	0	0	0	0	0	0	0	0	1	1	0	0	0
Dakoda Watson	1	0	1	0.0	0.0	0	0	0	0	0	0	0	0	0	1	0	1	0	0
Sealver Siliga	1	1	0	0.0	0.0	0	0	0	0	0	0	0	0	0	0	0	0	0	0
Duron Harmon	0	0	0	0.0	0.0	0	0	0	0	1	0	0	0	0	0	0	0	0	0
Brandon Bolden	0	0	0	0.0	0.0	0	0	0	0	0	0	0	0	0	2	1	1	0	0
Michael Williams	0	0	0	0.0	0.0	0	0	0	0	0	0	0	0	0	2	2	0	0	0
Matthew Slater	0	0	0	0.0	0.0	0	0	0	0	0	0	0	0	0	1	1	0	0	0
Brandon King	0	0	0	0.0	0.0	0	0	0	0	0	0	0	0	0	3	2	1	0	0
Nate Ebner	0	0	0	0.0	0.0	0	0	0	0	0	0	0	0	0	1	0	1	0	0
	123	80	43	4.0	34.0	9	0	0	0	11	1	2	0	0	11	7	4	0	0

	Fumbles-Lost	(1-0)		
	No.	Lost	Rec	O.B.
James White	1	0	1	0
	1	0	1	0

TT-Total Tackles UT-Unassisted Tackles Totals

Int/Yds-Interceptions/Yards Returned PD-Passes Defensed

MISC. OFFENSIVE STATS										
	Tkl	Ast	FF	FR						
Julian Edelman	1	0	0	0						
James white	1	0	0	0						
	2	0	0	0						



NEW ENGLAND PATRIOTS 2015 STATS PACK PATRIOTS PARTICIPATION <u>çoçaçı</u>q

20202422626262	0.01	12.14	2.2		1.1820-2.																	
Player	Rei G	gular S	Seas du	INA IO	PIT	t BUF	JAX	t DAL	t IND	ſλΝ	MIA	WAS	t NYG	BUF	t DEN	IHd	t HOU	TEN	at NYJ	at MIA	кс	+ DEN
Allen, Ryan	16	0	0	0	sub	te sub	sub	te sub	sub	sub	sub	sub	sub	sub	s ub	sub	sub	sub	sub	sub	sub	SL
Amendola, Danny	14	7	0	2	WR	WR	WR	sub	sub	WR	WR	WR	sub	WR	X	sub	sub	sub	X	sub	WR	W
Andrews, David	14	11	2	0	С	С	С	С	С	С	С	С	С	С	dnp	dnp	sub	С	sub	sub	sub	SL
Barker, Chris	1	0	0	0								-	sub				PS					
Blount, LeGarrette	12	6	0	0		sub	sub	sub	sub	sub	RB	sub	RB	RB	RB	RB	RB					
Bolden, Brandon	15	2	0	1	sub	sub	sub	sub	sub	Х	sub	sub	sub	sub	sub	sub	sub	RB	RB	sub	RB	SL
Bostic, Jonathan	11	1	1	1				Х	sub	sub	sub	sub	sub	sub	sub	sub	LB	sub	sub	dnp	Х	>
Brady, Tom	16	16	0	0	QB	QB	QB	QB	QB	QB	QB	QB	QB	QB	QB	QB	QB	QB	QB	QB	QB	Q
Branch, Alan	16	15	0	0	sub	DT	DT	DT	DT	DT	DT	DT	DT	DT	DT	DT	DT	DT	DT	DT	DT	Ď
Brown, Malcom	16	12	0	0	DT	sub	sub	sub	sub	DT	DT	DT	DT	DT	DT	DT	DT	DT	DT	DT	DT	D
Brown, Tarell	3	2	1	0	RCB	RCB	dnp	sub											<u>I</u>			
Butler, Malcolm	16	16	0	0	LCB	LCB	LCB	LCB	LCB	LCB	LCB	LCB	LCB	LCB	LCB	LCB	LCB	LCB	LCB	LCB	LCB	LC
Cadet, Travaris	1	0	0	2	X	sub	X															
Cannon, Marcus	12	8	0	4	sub	sub	sub	sub	LT	Х	Х	Х	Х	LT	RT	RT	RT	RT	RT	RT	RT	R
Cardona, Joe	16	0	0	0	sub	sub	sub	sub	sub	sub	sub	sub	sub	sub	sub	sub	sub	sub	sub	sub	sub	SL
Chandler, Scott	15	4	0	1	TE	sub	sub	sub	sub	sub	sub	TE	TE	sub	TE	sub	sub	X	sub	sub	sub	SU
	15	14	0	1	S	S	S	S	S	S	S	S	S	S	S	S	sub	S	X	S	S	30
Chung, Patrick	4	-	0	0	5	3	3	5	PS		3	5	3	3					^	5	3	-
Cleveland, Asante		1		-	v	V	aub	aub			DB	DB	aub	V	sub	sub	TE	sub	aub	V	aub	
Coleman, Justin	10	2	0	6	X	X	sub	sub	sub	sub	DB	DB	sub	<u>X</u>	X	X	sub	sub	sub	X	sub	SL
Collins, Jamie	12	12	0	4	LB	LB	LB	LB	LB	LB	LB	Х	Х	X	Х	LB	LB	LB	LB	LB	LB	L
Dobson, Aaron	8	3	0	2	sub	WR	WR	Х	Х	sub	sub	sub	sub	WR								
Easley, Dominique	11	1	0	2	DT	Х	sub	sub	sub	sub	sub	sub	sub	sub	sub	Х	sub					
Ebner, Nate	15	0	0	1	sub	Х	sub	sub	sub	sub	sub	sub	sub	sub	sub	sub	sub	sub	sub	sub	sub	SL
Edelman, Julian	9	9	0	7	WR	WR	WR	WR	WR	WR	WR	WR	WR	Х	Х	Х	Х	Х	Х	Х	WR	W
Fleming, Cameron	12	7	0	0					sub	RT	RT	RT	LT	RT	sub	TE	sub	sub	sub	LT	dnp	รเ
leming, Darius	6	0	0	0					PS						sub	sub	sub	sub	sub	sub	sub	SL
Fletcher, Bradley	2	0	0	1	sub	sub	Х												· · · · ·			
Flowers, Trey	1	0	0	10	X	X	X	х	Х	sub	Х	Х	Х	Х	Х							
Freeny, Jonathan	13	7	0	3	sub	sub	sub	sub	LB	LB	sub	LB	LB	LB	LB	LB	sub	X	X	X	sub	รเ
11	5		-								-		-							-		-
Garoppolo, Jimmy	-	0	11	0	dnp	dnp	sub	sub	dnp	dnp	sub	sub	dnp	dnp	dnp	dnp	dnp	dnp	dnp	sub	dnp	dr
Gostkowski, Stephen	16	0	0	0	sub	sub	sub	sub	sub	sub	sub	sub	sub	sub	sub	sub	sub	sub	sub	sub	sub	SL
Grissom, Geneo	14	0	0	2	sub	sub	sub	sub	X	sub	sub	sub	sub	sub	sub	sub	X	sub	sub	sub	X	
Gronkowski, Rob	15	15	0	1	TE	TE	TE	TE	TE	TE	TE	TE	TE	TE	TE	Х	TE	TE	TE	TE	TE	Т
lankerson, Leonard	1	0	0	0														sub				_
larmon, Duron	16	5	0	0	DB	sub	sub	sub	DB	sub	sub	sub	sub	sub	sub	DB	sub	S	S	sub	DB	D
Harper, Chris	5	0	0	0	sub				PS	5				sub	sub		PS		sub	sub	Х	
licks, Akiem	13	0	0	0				sub	sub	sub	sub	sub	sub	sub	sub	sub	sub	sub	sub	sub	sub	SL
Hightower, Dont'a	12	12	0	4	LB	LB	LB	LB	Х	LB	LB	LB	LB	LB	LB	Х	Х	LB	LB	Х	LB	L
Hill, Troy	0	0	0	1															Х			
Hoomanawanui, M.	2	0	0	1	sub	sub	Х															
iosefa, Joey	2	0	0	0						PS	5							sub	sub			
lackson, Tre'	13	9	0	3	RG	sub	RG	sub	sub	RG	RG	Х	Х	Х	sub	RG	RG	RG	RG	RG	Х	
lackson, Steven	2	1	0	0		545		000	000						000				sub	RB	sub	SL
Iohnson, Damaris	1	0	0	1												sub	Х		000	1.0	00.0	1.00
Johnson, Leonard	4	3	0	0												500	DB	sub	DB	DB	dnp	dr
Johnson, Rufus	1	0	0	5	х	cub	Х	Х	Х	Х							00	Sub	00		unp	[ui
,	15	15	0	1	RE	sub RE	RE	RE	^ RE	RE	RE	RE	RE	DE	RE	RE	RE	RE	DE		DE	R
Iones, Chandler	13	13	U		RE	RE		RE	RE I	RE		RE		RE	RE	RE	RE	RE	RE	X		
King, Brandon		0				DC		aub						a h	auh	aub		aub	aub	aub	RE	
	13	0	0	0		PS		sub	sub	sub	sub	sub	sub	sub	sub	sub	sub	sub	sub	sub	sub	-
	13 1	0	0	0	- 6				sub	sub	sub	sub	sub				sub	Х		sub	sub X	>
Kline, Josh	13 1 14	0 13	0 0	0 1 2	LG	PS RG	LG	sub RG		sub LG	sub LG	sub RG	sub RG	RG	RG	LG	sub X	X sub	X	sub LG	sub X LG	
Kline, Josh	13 1 14 11	0 13 7	0 0 0	0 1 2 0		RG	LG	RG	sub RG	sub LG WR	sub LG sub	sub RG sub	sub				sub	Х		sub	sub X	
Kline, Josh LaFell, Brandon	13 1 14	0 13	0 0	0 1 2	LG RB				sub	sub LG	sub LG	sub RG	sub RG	RG	RG	LG	sub X	X sub	X	sub LG	sub X LG	
Kline, Josh LaFell, Brandon Lewis, Dion Martin, Eric	13 1 14 11 7 4	0 13 7 6 0	0 0 0 0	0 1 2 0 1 0		RG RB	LG RB	RG RB	sub RG RB PS	sub LG WR X	sub LG sub sub	sub RG sub RB	sub RG sub sub	RG sub sub	RG WR	LG WR	sub X WR sub	X sub WR	X WR	sub LG WR	sub X LG	
Kline, Josh LaFell, Brandon Lewis, Dion Martin, Eric	13 1 14 11 7 4 9	0 13 7 6 0 8	0 0 0	0 1 2 0 1 0 6	RB	RG RB X	LG	RG RB WR	sub RG RB PS WR	sub LG WR X	sub LG sub sub	sub RG sub RB X	sub RG sub sub	RG sub sub X	RG WR WR	LG	sub X WR sub WR	X sub WR WR	X WR WR	sub LG	sub X LG WR sub	> Li SL
Kline, Josh LaFell, Brandon Lewis, Dion Martin, Eric Martin, Keshawn	13 1 14 11 7 4	0 13 7 6 0	0 0 0 0	0 1 2 0 1 0	RB	RG RB	LG RB	RG RB	sub RG RB PS	sub LG WR X	sub LG sub sub	sub RG sub RB	sub RG sub sub	RG sub sub	RG WR	LG WR	sub X WR sub	X sub WR	X WR	sub LG WR	sub X LG WR	> Li SL
(line, Josh .aFell, Brandon .ewis, Dion Martin, Eric Martin, Keshawn Mason, Shaq	13 1 14 11 7 4 9	0 13 7 6 0 8	0 0 0 0 0	0 1 2 0 1 0 6	RB sub	RG RB X	LG RB sub	RG RB WR	sub RG RB PS WR	sub LG WR X	sub LG sub sub	sub RG sub RB X	sub RG sub sub	RG sub sub X	RG WR WR	LG WR WR	sub X WR sub WR	X sub WR WR	X WR WR	sub LG WR	sub X LG WR sub	> Li SL
Kline, Josh .aFell, Brandon .ewis, Dion Martin, Eric Martin, Keshawn Mason, Shaq Mayo, Jerod	13 1 14 11 7 4 9 14	0 13 7 6 0 8 10 8	0 0 0 0 0 0 0	0 1 2 0 1 0 6 2 0	RB sub sub sub	RG RB X LG	LG RB sub sub LB	RG RB WR LG LB	RG RB PS WR LG sub	sub LG WR X X Sub	sub sub sub X X sub	sub RG sub RB X LG sub	sub RG sub Sub X LG LB	RG sub sub X LG LB	RG WR WR LG	LG WR WR sub sub	SUD X WR SUD WR LG LB	X sub WR WR LG sub	X WR WR LG	sub LG WR WR sub	sub X LG WR sub RG sub) Li SL
Kline, Josh .aFell, Brandon .ewis, Dion Martin, Fric Martin, Keshawn Mason, Shaq Mayo, Jerod McCourty, Devin	13 1 14 11 7 4 9 14 16 14	0 13 7 6 0 8 10 8 10 8 14	0 0 0 0 0 0 0 0 0 0	0 1 2 0 1 0 6 2 0 2	RB sub sub	RG RB X LG LB	LG RB sub	RG RB WR LG	sub RG RB PS WR LG	sub LG WR X X X	SUD SUD SUD X X SUD S	sub RG sub RB X LG sub S	sub RG sub Sub X LG	RG sub sub X LG	RG WR WR LG LB	LG WR WR sub	sub X WR sub WR LG	X sub WR WR LG	X WR WR LG sub	sub LG WR WR sub LB	sub X LG WR sub RG) Li SL
Kline, Josh LaFell, Brandon Lewis, Dion Martin, Eric Martin, Keshawn Mason, Shaq Mayo, Jerod McCourty, Devin McDonald, Dewey	13 1 14 11 7 4 9 14 16 14 14 1	0 13 7 6 0 8 10 8 10 8 14 0	0 0 0 0 0 0 0 0 0 0 0	0 1 2 0 1 0 6 2 0 2 1	RB sub sub sub	RG RB X LG LB	LG RB sub sub LB	RG RB WR LG LB	sub RG PS WR LG Sub S	LG WR X X Sub S	SUD SUD SUD X X SUD S S X	sub RG sub RB X LG sub S sub	sub sub sub X LG LB S	RG sub sub X LG LB S	RG WR WR LG LB S	LG WR WR sub sub S	sub X WR sub WR LG LB	X sub WR LG sub X	X WR LG Sub X	sub LG WR WR sub LB	sub X LG WR sub RG sub) Li SL
Kline, Josh Arfell, Brandon Lewis, Dion Martin, Eric Martin, Keshawn Mason, Shaq Mayo, Jerod McCourty, Devin McCourty, Devin McDonald, Dewey Melvin, Rashaan	13 1 14 11 7 4 9 14 16 14 1 1 8	0 13 7 6 0 8 10 8 14 0 0	0 0 0 0 0 0 0 0 0 0 0 0	0 1 2 0 1 6 2 0 2 1 0 0	RB sub sub sub S	RG RB X LG LB S	LG RB sub sub LB S	RG RB WR LG LB S	sub RG RB PS WR LG sub S sub	sub LG WR X X Sub S sub	sub sub sub X X Sub S X sub	sub RG sub RB X LG sub S sub sub	sub sub sub X LG LB S sub	RG sub sub X LG LB S sub	RG WR WR LG LB S sub	LG WR WR sub sub sub sub	sub X WR Sub KR LG LB S	X sub WR LG sub X	X WR LG Sub X	sub LG WR WR sub LB S	sub X LG WR sub RG sub S) L SI R
Kline, Josh LaFell, Brandon Lewis, Dion Martin, Eric Martin, Keshawn Mason, Shaq Mayo, Jerod McCourty, Devin McConald, Dewey Melvin, Rashaan Vinkovich, Rob	13 1 14 11 7 4 9 14 16 14 14 1 8 16	0 13 7 6 0 8 10 8 14 0 0 16	0 0 0 0 0 0 0 0 0 0 0 0 0 0	0 1 0 1 0 6 2 0 2 1 0 0 2 1 0 0	RB sub sub sub S	RG RB X LG LB S	LG RB sub sub LB S	RG RB WR LG LB S	sub RG RB PS WR LG sub S sub LE	SUD LG WR X X SUD S SUD LE	sub sub sub X X Sub S S X sub LE	RG Sub RB X LG Sub Sub Sub Sub LE	sub sub sub X LG LB S sub LE	RG sub sub X LG LB S Sub LE	RG WR WR LG LB S Sub LE	LG WR WR sub sub S sub LE	sub X WR Sub KR LG LB S	X sub WR LG sub X P LE	X WR LG sub X S LE	sub LG WR Sub LB S	sub X LG WR sub RG sub S S LE) L SI R C
Kline, Josh .aFell, Brandon .ewis, Dion Martin, Eric Martin, Keshawn Mason, Shaq Mayo, Jerod McCourty, Devin McConald, Dewey Melvin, Rashaan Ninkovich, Rob Richards, Jordan	13 1 14 11 7 4 9 14 16 14 1 8 6 16 14	0 13 7 6 0 8 10 8 14 0 0 16 2	0 0 0 0 0 0 0 0 0 0 0 0 0 0 0 0	0 1 2 0 1 0 6 2 0 2 1 0 0 2 1 0 0 2	RB sub sub sub S S LE sub	RG RB X LG LB S LB LB S LE sub	LG RB sub sub LB S S	RG RB UR LG LB S LE sub	RG RB PS WR LG Sub S LE Sub	LG WR X X Sub S LE Sub	Sub Sub Sub X X Sub S X Sub LE Sub	RG SUD RB X LG SUD S SUD SUD SUD SUD	sub sub sub X LG LB S Sub LE sub	RG sub sub LG LB S sub LE sub	RG WR UR LG LB S S Sub LE X	LG WR Sub Sub Sub LE X	sub X WR Sub LG LB S LE sub	X Sub WR LG Sub X P LE DB	X WR LG sub X S LE S	sub LG WR Sub LB S LE sub	sub X LG WR Sub S Sub S LE Sub) L SI R C
Kline, Josh .aFell, Brandon .ewis, Dion Martin, Eric Martin, Keshawn Mayo, Jarod Mayo, Jarod McCourty, Devin McConald, Dewey Melvin, Rashaan Minkovich, Rob Richards, Jordan Ryan, Logan	$ \begin{array}{c} 13\\1\\14\\11\\7\\4\\9\\14\\16\\14\\1\\8\\16\\14\\16\\14\\16\end{array} $	0 13 7 6 0 8 10 8 14 0 0 16 2 14	0 0 0 0 0 0 0 0 0 0 0 0 0 0 0 0 0	0 1 2 0 1 0 6 2 0 2 1 0 0 2 1 0 0 2 0	RB sub sub Sub S S LE sub sub	RG RB X LG LB S S LE LE sub sub	LG RB Sub LB S S LB S LB S LE Sub RCB	RG RB LG LB S LE SUD RCB	RG RB PS WR LG SUB S SUB LE SUB RCB	Sub LG WR X X Sub S Sub LE Sub RCB	Sub LG Sub Sub X X Sub S X Sub S X Sub LE Sub RCB	RG sub RB X LG sub S sub S sub S sub S S S S S S S S S S S S S S S S S S S	sub RG sub Sub LG LB S Sub LE Sub RCB	RG sub sub LG LB S Sub LE Sub RCB	RG WR UR LG LB S Sub LE X RCB	LG WR Sub Sub Sub Sub LE X RCB	sub X WR Sub WR LG LB S S S LE Sub RCB	X Sub WR LG Sub X Sub X E DB RCB	X WR LG sub X S LE S RCB	sub LG WR Sub LB S S LB S LB S CB	sub X LG WR sub RG sub S S LE sub RCB) L SI R SI SI SI R
Kline, Josh aFell, Brandon .ewis, Dion Aartin, Eric 4artin, Keshawn 4ason, Shaq 4ayo, Jarod 4cCourdy, Devin 4cCourdy, Devin 4cCoonald, Dewey 4elvin, Rashaan kinkovich, Rob Richards, Jordan Xyan, Logan kiheard, Jabaal	13 14 11 7 4 9 14 16 14 16 14 15 16 14 16 13	0 13 7 6 0 8 10 8 14 0 0 16 2 14 1	0 0 0 0 0 0 0 0 0 0 0 0 0 0 0 0 0 0 0	0 1 2 0 1 0 6 2 0 2 1 0 0 2 1 0 0 2 0 3	RB sub sub sub S S LE sub sub sub	RG RB X LG LB S S LE Sub Sub Sub	LG RB Sub LB S S LE Sub RCB Sub	RG RB WR LG LB S S LE Sub Sub	RG RB PS WR LG SUB S S S LE S B CB S S	Sub LG WR X X Sub S S S S S LE Sub RCB X	Sub LG Sub Sub X X Sub S X Sub LE Sub RCB X	RG sub RB X LG sub S sub S S S UD S S S UD S S S UD S S S UD S S S UD S S S S	Sub RG Sub Sub X LG LB S S Sub LE Sub RCB Sub	RG sub Sub LG LB S Sub LE Sub RCB sub	RG WR WR LG LB S S UB LE X RCB Sub	LG WR Sub Sub Sub LE X RCB Sub	Sub X WR Sub WR LG LB S S S LE Sub RCB Sub	X Sub WR LG Sub X P LE DB RCB Sub	X WR UG Sub X ES LE S RCB Sub	sub LG WR Sub LB S S LB S S LB S RCB RE	sub X LG WR sub RG sub S LE sub RCB sub	Lu SI R SI SI SI SI SI
Kline, Josh aFell, Brandon .ewis, Dion Aartin, Eric Martin, Eric Martin, Keshawn Aason, Shaq Aason, Shaq Aason, Shaq Aayon, Jordd AcCourty, Devin AcCourty, Devin AcCourty, Devin AcCourty, Devin AcCourty, Devin AcCourt, Rob Newy Mikovich, Rob Nichards, Jordan Ryan, Logan heard, Jabaal Siliga, Sealver	$ \begin{array}{c} 13\\1\\14\\11\\7\\4\\9\\14\\16\\14\\1\\8\\16\\14\\16\\14\\16\\13\\13\end{array} $	0 13 7 6 0 8 10 8 14 0 0 16 2 14 1 4	0 0 0 0 0 0 0 0 0 0 0 0 0 0 0 0 0 0 0	0 1 2 0 1 0 6 2 0 2 1 0 0 2 1 0 0 2 3 3 3	RB sub sub sub S LE sub sub sub sub	RG RB X LG LB S U LE Sub Sub Sub DT	LG RB sub sub LB S S LE Sub RCB sub DT	RG RB UR LG LB S S LE Sub RCB Sub DT	RG RB PS WR LG sub S S LG sub CB S UB CB S UD	Sub LG WR X X Sub S Sub LE Sub RCB X Sub	Sub LG Sub Sub X X Sub S X Sub LE Sub X Sub	RG sub RB X LG sub S sub S ub RCB X S sub S S sub S S sub S S S S S S S S S S S S S S S S S S S	sub RG sub X LG LB S LB S UB RCB sub sub	RG sub X LG LB S S S UD RCB S UD X	RG WR WR LG LB S S UB LE X RCB Sub Sub	LG WR Sub Sub LE X RCB Sub Sub	X X WR Sub WR LG LB S S S LE Sub X	X sub WR LG sub X LE DB RCB sub sub	X WR LG Sub X S LE S RCB Sub Sub	sub LG WR sub LB S S LB S LB S LB S LE Sub RCB RE X	Sub X LG WR Sub RG Sub S LE Sub RCB Sub Sub) L SI R (SI SI SI SI SI SI
Iline, Josh aFell, Brandon ewis, Dion Aartin, Eric Tartin, Keshawn Aason, Shaq Aaso, Shaq Aayo, Jerod AcCourty, Devin AcCourty, Devin AcCourty, Devin AcCourty, Devin AcCourty, Devey Aelvin, Rashaan linkovich, Rob lichards, Jordan tyan, Logan heard, Jabaal illiga, Sealver	13 14 11 7 4 9 14 16 14 16 14 15 16 14 16 13	0 13 7 6 0 8 10 8 14 0 0 16 2 14 1	0 0 0 0 0 0 0 0 0 0 0 0 0 0 0 0 0 0 0	0 1 2 0 1 0 6 2 0 2 1 0 0 2 1 0 0 2 0 3	RB sub sub sub S S LE sub sub sub	RG RB X LG LB S S LE Sub Sub Sub	LG RB Sub LB S S LE Sub RCB Sub	RG RB WR LG LB S S LE Sub Sub	RG RB PS WR LG SUB S S S LE S B CB S S	Sub LG WR X X Sub S S S S S LE Sub RCB X	Sub LG Sub Sub X X Sub S X Sub LE Sub RCB X	RG sub RB X LG sub S sub S S S UD S S S UD S S S UD S S S UD S S S UD S S S S	Sub RG Sub Sub X LG LB S S Sub LE Sub RCB Sub	RG sub Sub LG LB S Sub LE Sub RCB sub	RG WR WR LG LB S S UB LE X RCB Sub	LG WR Sub Sub Sub LE X RCB Sub	Sub X WR Sub WR LG LB S S S LE Sub RCB Sub	X Sub WR LG Sub X P LE DB RCB Sub	X WR UG Sub X ES LE S RCB Sub	sub LG WR Sub LB S S LB S S LB S RCB RE	sub X LG WR sub RG sub S LE sub RCB sub) L SI R (SI SI SI SI SI SI
Kline, Josh aFell, Brandon aewis, Dion Aartin, Eric Aartin, Keshawn Aason, Shaq Aayo, Jerod AcCourty, Devin AcConald, Dewey Aelvin, Rashaan Vinkovich, Rob Xichards, Jordan Xyan, Logan Sheard, Jabaal Siliga, Sealver Silater, Matthew	$ \begin{array}{c} 13\\1\\14\\11\\7\\4\\9\\14\\16\\14\\1\\8\\16\\14\\16\\14\\16\\13\\13\end{array} $	0 13 7 6 0 8 10 8 14 0 0 16 2 14 1 4	0 0 0 0 0 0 0 0 0 0 0 0 0 0 0 0 0 0 0	0 1 2 0 1 0 6 2 0 2 1 0 0 2 1 0 0 2 3 3 3	RB sub sub sub S LE sub sub sub sub	RG RB X LG LB S U LE Sub Sub Sub DT	LG RB sub sub LB S S LE Sub RCB sub DT	RG RB UR LG LB S S LE Sub RCB Sub DT	RG RB PS WR LG sub S S LE sub CB sub DT	Sub LG WR X X Sub S Sub LE Sub RCB X Sub	Sub LG Sub Sub X X Sub S X Sub LE Sub X Sub	RG sub RB X LG sub S sub S ub RCB X sub S sub S sub S sub S S sub S S sub S S S S S S S S S S S S S S S S S S S	sub RG sub X LG LB S LB S UB RCB sub sub	RG sub X LG LB S S S S UD RCB S UD X	RG WR WR LG LB S S UB LE X RCB Sub Sub	LG WR Sub Sub LE X RCB Sub Sub	X X WR Sub WR LG LB S S S LE Sub X	X sub WR LG sub X LE DB RCB sub sub	X WR LG Sub X S LE S RCB Sub Sub	sub LG WR sub LB S S LB S LB S LB S LE Sub RCB RE X	Sub X LG WR Sub RG Sub S LE Sub RCB Sub Sub) L SI R (SI SI SI SI SI SI
Kline, Josh "AFell, Brandon "Artin, Eric Martin, Eric Matrin, Keshawn Mason, Shaq Mayo, Jerod AcCourty, Devin AcCourty, Devin AcCourty, Devin AcCourty, Devin AcCourty, Devin AcCourty, Rob Nichards, Jordan Siheard, Jabaal Siheard, Jabaal Silater, Matthew Solder, Nate	$ \begin{array}{r} 13 \\ 1 \\ 14 \\ 11 \\ 7 \\ 4 \\ 9 \\ 14 \\ 16 \\ 14 \\ 16 \\ 14 \\ 16 \\ 14 \\ 16 \\ 13 \\ 13 \\ 16 \\ 13 \\ 16 \\ 13 \\ 16 \\ 14 \\ 16 \\ 13 \\ 16 \\ 13 \\ 16 \\ 13 \\ 16 \\ 16 \\ 13 \\ 16 \\ 13 \\ 16 \\ 13 \\ 16 \\ 13 \\ 16 \\ 14 \\ 10 \\ 13 \\ 16 \\ 13 \\ 16 \\ 14 \\ 10 \\ 13 \\ 16 \\ 13 \\ 16 \\ 14 \\ 10 \\ 13 \\ 16 \\ 10 \\ 10 \\ 10 \\ 10 \\ 10 \\ 10 \\ 10 \\ 10 \\ 10 \\ 10 \\ 10 \\ 10 \\ 10 \\ 10 \\ 10 \\ 10 \\ 10 \\ 10 \\ 10 \\ 10 \\ 10 \\ 10 \\ 10 \\ 10 \\ 10 \\ 10 \\ 10 \\ 10 \\ 10 \\ 10 \\ 10 \\ 10 \\ 10 \\ 10 \\ 10 \\ 10 \\ 10 \\ 10 \\ 10 \\ 10 \\ 10 \\ 10 \\ 10 \\ 10 \\ 10 \\ 10 \\ 10 \\ 10 \\ 10 \\ 10 \\ 10 \\ 10 \\ 10 \\ 10 \\ 10 \\ 10 \\ 10 \\ 10 \\ 10 \\ 10 \\ 10 \\ 10 \\ 10 \\ 10 \\ 10 \\ 10 \\ 10 \\ 10 \\ 10 \\ 10 \\ 10 \\ 10 \\ 10 \\ 10 \\ 10 \\ 10 \\ 10 \\ 10 \\ 10 \\ 10 \\ 10 \\ 10 \\ 10 \\ 10 \\ 10 \\ 10 \\ 10 \\ 10 \\ 10 \\ 10 \\ 10 \\ 10 \\ 10 \\ 10 \\ 10 \\ 10 \\ 10 \\ 10 \\ 10 \\ 10 \\ 10 \\ 10 \\ 10 \\ 10 \\ 10 \\ 10 \\ 10 \\ 10 \\ 10 \\ 10 \\ 10 \\ 10 \\ 10 \\ 10 \\ 10 \\ 10 \\ 10 \\ 10 \\ 10 \\ 10 \\ 10 \\ 10 \\ 10 \\ 10 \\ 10 \\ 10 \\ 10 \\ 10 \\ 10 \\ 10 \\ $	0 13 7 6 0 8 10 8 14 0 0 16 2 14 1 4 0	0 0 0 0 0 0 0 0 0 0 0 0 0 0 0 0 0 0 0	0 1 2 0 1 0 6 2 0 2 1 0 0 2 1 0 0 2 3 3 3 0	RB sub sub sub S LE sub sub sub sub	RG RB X LG LB S S U S U S U D T S U D T S U D	LG RB Sub LB S S LE Sub RCB Sub DT Sub	RG RB UR LG LB S S LE Sub DT Sub	RG RB PS WR LG sub S S LE sub CB sub DT	Sub LG WR X X Sub S Sub LE Sub RCB X Sub	Sub LG Sub Sub X X Sub S X Sub LE Sub X Sub	RG sub RB X LG sub S sub S ub RCB X sub S sub S sub S sub S S sub S S sub S S S S S S S S S S S S S S S S S S S	sub RG sub X LG LB S LB S UB RCB sub sub	RG sub X LG LB S S S S UD RCB S UD X	RG WR WR LG LB S S UB LE X RCB Sub Sub	LG WR Sub Sub LE X RCB Sub Sub	X X WR Sub WR LG LB S S S LE Sub X	X sub WR LG Sub X LE DB RCB Sub Sub	X WR LG Sub X S LE S RCB Sub Sub	sub LG WR sub LB S S LB S LB S LB S LE Sub RCB RE X	Sub X LG WR Sub RG Sub S LE Sub RCB Sub Sub) L SI SI R (SI SI SI SI SI SI SI
Kline, Josh aFell, Brandon .ewis, Dion Aartin, Eric Aartin, Keshawn Aason, Shaq Aason, Shaq Aason, Shaq AcCourty, Devin AcCourty, Dev	$ \begin{array}{c} 13\\1\\14\\11\\7\\4\\9\\14\\16\\14\\16\\14\\16\\13\\13\\16\\4\\\end{array} $	0 13 7 6 0 8 10 8 14 0 16 2 14 1 4 0 4 0 0	0 0 0 0 0 0 0 0 0 0 0 0 0 0 0 0 0 0 0	0 1 2 0 1 0 6 2 0 2 1 0 0 2 1 0 0 2 0 3 3 3 0 0 0 0 0 0	RB sub sub sub S LE sub sub sub sub	RG RB X LG LB S S U S U S U D T S U D T S U D	LG RB Sub LB S S LE Sub RCB Sub DT Sub	RG RB UR LG LB S S LE Sub DT Sub	RG RB PS WR LG sub S S LE sub CB sub DT	Sub LG WR X X Sub S Sub LE Sub RCB X Sub	Sub LG Sub Sub X X Sub S X Sub LE Sub X Sub	RG Sub RB X LG Sub S Sub Sub RCB X Sub Sub	sub sub sub X LG LB S Sub LE sub RCB sub sub sub	RG sub X LG LB S S Sub LE Sub X Sub X Sub	RG WR WR LG LB S S UB LE X RCB Sub Sub	LG WR Sub Sub LE X RCB Sub Sub	X X WR Sub WR LG LB S S S LE Sub X	X sub WR LG sub X LE DB RCB sub sub	X WR LG Sub X S LE S RCB Sub Sub	sub LG WR sub LB S S LB S LB S LB S LE Sub RCB RE X	Sub X LG WR Sub RG Sub S LE Sub RCB Sub Sub) I SI SI R SI SI SI SI SI SI SI SI SI SI
Kline, Josh aFell, Brandon .ewis, Dion Aartin, Eric Hartin, Keshawn Aason, Shaq Aayo, Jarod AcCourdy, Devin AcCourdy, Devin AcCourdy, Devey Aelvin, Rashaan Winkovich, Rob Richards, Jordan Xyan, Logan heard, Jabaal Jiliga, Sealver Jiater, Matthew Solder, Nate Solder, Nate Solder, Nate	13 1 14 11 7 4 9 14 16 14 16 14 16 13 13 16 4 0 8	0 13 7 6 0 8 10 8 14 0 16 2 14 1 4 0 4 0 6	0 0 0 0 0 0 0 0 0 0 0 0 0 0 0 0 0 0 0	0 1 2 0 1 0 6 2 0 2 1 0 0 2 1 0 0 2 0 0 3 3 3 0 0 0 0 0 1	RB sub sub S S S S S S S S S S S S S S S S S S S	RG RB X LG LB S S LE Sub Sub DT Sub LT	LG Sub Sub LB S S LE Sub CD CT Sub LT	RG RB WR LG LB S S UD RCB Sub DT Sub LT	RG RB PS VR LG SUB S S LU SUB CCB SUB DT SUB	Sub LG WR X X Sub S Sub LE Sub RCB X Sub	Sub LG Sub Sub X X Sub S X Sub LE Sub X Sub	RG sub RB X LG sub S sub S ub RCB X sub S sub S sub S sub S S sub S S sub S S S S S S S S S S S S S S S S S S S	sub RG sub X LG LB S LB S UB RCB sub sub	RG sub X LG LB S S S S UD RCB S UD X	RG WR LG LB S S Sub LE X RCB Sub Sub Sub	LG WR Sub Sub S LE X RCB Sub Sub Sub	Sub X WR Sub LG LB S S S LE Sub RCB Sub X Sub	X Sub WR LG Sub X P LE DB RCB Sub Sub Sub	X WR LG sub X E S RCB sub sub sub	sub LG WR sub LB S S LB S S RCB RCB RCB RCB RE X Sub	Sub X LG WR Sub RG Sub S S S LE Sub RCB Sub Sub Sub) I SI SI R SI SI SI SI SI SI SI SI SI SI
Kline, Josh aFell, Brandon aewis, Dion Aartin, Eric Aartin, Keshawn Aason, Shaq Aayo, Jerod AcCourty, Devin AcCourty, Devin AcCourty, Devin AcCourty, Devin AcCourty, Devin AcCourty, Devin AcCourty, Devin AcCourty, Devin AcCourty, Devin AcCourty, Devin AcCourt, Sabaal Siliga, Sealver Jater, Matthew Sidder, Nate Sinyder, Kevin Thornton, Khyri	13 1 14 11 7 4 9 14 16 14 16 14 16 13 13 16 14 16 4 0 8 0	0 13 7 6 0 8 10 8 14 0 0 16 2 14 14 1 4 0 0 4 0 0 6 0 0	0 0 0 0 0 0 0 0 0 0 0 0 0 0 0 0 0 0 0	0 1 2 0 1 0 6 2 0 2 1 0 0 2 1 0 0 2 0 0 2 0 0 3 3 3 0 0 0 0 0 1 3 3 3 0 0 0 1 3 3 3 3	RB sub sub sub sub sub sub sub sub sub xub	RG RB X LG LB S UD SUD SUD DT SUD LT	LG RB Sub LB S S LE Sub LC Sub LT S	RG RB WR LG LB S S UD T Sub DT Sub LT X	RG RB PS S RG S RB S RG S RB S S S S S S S S S S S S S S S S S	Sub LG WR X X Sub S Sub Sub Sub Sub Sub	Sub Sub Sub X Sub S S S S S S S S S S S S S S S S S S	RG Sub RB X LG Sub Sub Sub Sub RCB X Sub Sub Sub	RG sub Sub X LG LB S S Sub Sub Sub Sub Sub Sub	RG sub X LG LB S Sub LE Sub RCB Sub X Sub Sub	RG WR LG LB S Sub LE X RCB Sub Sub Sub Sub	LG WR Sub Sub S Sub X RCB Sub Sub Sub Sub	Sub X WR Sub UG LG LB S S S S S S S S S S S S C C	X Sub WR UG Sub X P LE DB RCB Sub Sub Sub Sub	X WR LG Sub X S LE S RCB Sub Sub Sub Sub	sub LG WR sub LB S S LB RCB RCB RE X sub	sub X LG WR Sub S S S S S S S S S S S S S S S S S S	L SI R R SI SI SI SI SI SI SI SI SI SI
Kline, Josh aFell, Brandon aewis, Dion Aartin, Eric Aartin, Keshawn Aason, Shaq Aayo, Jerod AcCourty, Devin AcConald, Dewey Aelvin, Rashaan Vinkovich, Rob Xichards, Jordan Xyan, Logan Sheard, Jabaal Silida, Sealver Silater, Matthew Solder, Nate Sinyder, Kevin Xtork, Bryan Thomton, Khyri Yollmer, Sebastian	$\begin{array}{c} 13\\ 1\\ 1\\ 1\\ 1\\ 1\\ 1\\ 1\\ 1\\ 1\\ 1\\ 1\\ 1\\ 1\\$	0 13 7 6 0 8 10 8 14 0 16 2 14 1 4 0 6 0 13 3	0 0 0 0 0 0 0 0 0 0 0 0 0 0 0 0 0 0 0	0 1 2 0 1 0 6 2 0 2 1 0 0 0 2 1 0 0 0 0 0 0 0 1 0 0 0 1 0 0 0 1 0 0 0 1 0 0 0 0 0 0 0 0 0 0 0 0 0	RB sub sub S S S S S S S S S S S S S S S S S S S	RG RB X LG LB S S LE Sub Sub DT Sub LT	LG Sub Sub LB S S LE Sub CD CT Sub LT	RG RB WR LG LB S S LE Sub DT Sub LT	RG RB PS VR LG SUB S S LU SUB CCB SUB DT SUB	Sub LG WR X X Sub S Sub LE Sub RCB X Sub	Sub LG Sub Sub X X Sub S X Sub LE Sub X Sub	RG Sub RB X LG Sub S Sub Sub RCB X Sub Sub	sub sub x LG LB S S LB S S UD RCB S ub S ub S ub	RG sub X LG LB S S Sub LE Sub X Sub X Sub	RG WR LG LB S S UD SUD SUD SUD	LG WR Sub Sub S LE X RCB Sub Sub Sub	Sub X WR Sub LG LB S S S LE Sub RCB Sub X Sub	X Sub WR LG Sub X EE DB RCB Sub Sub Sub Sub	X WR LG Sub X E E S RCB Sub Sub Sub Sub	sub LG WR sub LB S S LE sub RCB RE X sub	Sub X LG WR Sub Sub Sub Sub Sub Sub Sub Sub Sub Sub) L SI R R SI SI SI SI SI SI SI SI SI SI
Kline, Josh aFell, Brandon .ewis, Dion Aartin, Eric Aartin, Keshawn Aason, Shaq Aayo, Jerod AcCourty, Devin AcCourty, Devin Argond Agenty Alagen Stater, Mathew Sider, Mathew Sider, Nate Sinyder, Kevin Ihornton, Khyri Naddle, LaAdrian	$\begin{array}{c} 13\\ 1\\ 1\\ 1\\ 1\\ 1\\ 1\\ 7\\ 4\\ 9\\ 14\\ 16\\ 14\\ 1\\ 1\\ 8\\ 16\\ 14\\ 16\\ 13\\ 13\\ 16\\ 4\\ 0\\ 8\\ 0\\ 14\\ 1\\ 1\end{array}$	0 13 7 6 0 8 10 8 14 0 16 2 14 1 1 4 0 6 0 14 0 16 16 16 10 16 10 16 10 10 10 10 10 10 10 10 10 10	0 0 0 0 0 0 0 0 0 0 0 0 0 0 0 0 0 0 0	0 1 2 0 1 0 6 2 0 2 1 0 0 2 1 0 0 0 2 0 0 0 0 0 0 0 0 1 0 0 0 1 0 0 0 1 0 0 0 1 0 0 0 0 0 0 0 0 0 0 0 0 0	RB sub sub sub sub sub sub sub sub sub xub	RG RB X LG LB S S S UD DT S UD LT LT RT	LG RB sub LB S S LE sub RCB Sub DT Sub LT Sub S T S RT	RG RB WR LG LB S S UD T Sub DT Sub LT X	RG RB PS S RG S RB S RG S RB S S S S S S S S S S S S S S S S S	Sub LG WR X X Sub S Sub Sub Sub Sub Sub	Sub Sub Sub X Sub S S S S S S S S S S S S S S S S S S	RG Sub RB X LG Sub Sub Sub Sub RCB X Sub Sub Sub	RG sub Sub X LG LB S S Sub Sub Sub Sub Sub Sub	RG sub X LG LB S Sub LE Sub RCB Sub X Sub Sub	RG WR LG LB S Sub LE X RCB Sub Sub Sub Sub	LG WR Sub Sub S Sub X RCB Sub Sub Sub Sub	Sub X WR Sub UG LG LB S S S S S S S S S S S S C C	X Sub WR UG Sub X P LE DB RCB Sub Sub Sub Sub	X WR LG Sub X S LE S RCB Sub Sub Sub Sub	sub LG WR sub LB S S LE sub RCB RE X sub	Sub X LG WR Sub Sub Sub Sub Sub Sub Sub Sub Sub LE Sub Sub Sub LE Sub Sub	L SI R R SI SI SI SI SI SI SI SI SI SI SI SI SI
Kline, Josh aFell, Brandon .ewis, Dion Aartin, Eric Martin, Eric Martin, Keshawn Aason, Shaq Aason, Shaq Aayo, Jarod AcCounty, Devin AcCounty, Devin AcCounty, Devey Aclvin, Rashaan Minkovich, Rob Richards, Jordan Sikeard, Jabaal Silater, Matthew Solder, Nate Silater, Matthew Mathew Solder, Nate Silater, Mathew Solder, Nate Solder, Nat	$\begin{array}{c} 13\\ 1\\ 1\\ 1\\ 1\\ 1\\ 1\\ 7\\ 7\\ 4\\ 9\\ 14\\ 16\\ 14\\ 16\\ 13\\ 13\\ 16\\ 14\\ 16\\ 13\\ 13\\ 16\\ 4\\ 0\\ 8\\ 0\\ 14\\ 1\\ 1\\ 3\\ \end{array}$	0 13 7 6 0 8 10 8 14 0 0 16 2 14 1 4 0 6 0 13 0 0 0 0 0 0 0 0 0 0 0 0 0	0 0 0 0 0 0 0 0 0 0 0 0 0 0 0 0 0 0 0	0 1 2 0 1 0 6 2 0 2 1 0 0 2 0 2 1 0 0 0 0 0 0 0 0 0 0 0 0 0	RB sub sub sub sub sub sub sub sub sub sub	RG RB X LG LB S UD SUD DT SUD DT LT P RT	LG Sub LB S LB S S LE Sub DT Sub LT Sub LT Sub S LT Sub	RG RB WR LG LB S S UD RCB S UD T S UD T S UD T LT	SUB RG PS SUB LG SUB SUB CB SUB DT SUB DT SUB X RT	Sub LG WR X X Sub S Sub LE Sub LE Sub Sub LE Sub LE LE LE LE LE LE LE LE LE LE	Sub Sub Sub Sub S S S S S S S S S S S S	RG Sub RB X LG Sub Sub Sub Sub RCB X Sub Sub Sub	RG sub Sub X LG LB S S Sub Sub Sub Sub Sub Sub	RG sub X LG LB S Sub LE Sub RCB Sub X Sub Sub	RG WR LG LB S Sub LE X RCB Sub Sub Sub Sub	LG WR Sub Sub S Sub X RCB Sub Sub Sub Sub	Sub X WR Sub UG LG LB S S S S S S S S S S S S C C	X Sub WR LG Sub X EE DB RCB Sub Sub Sub Sub	X WR LG Sub X E E S RCB Sub Sub Sub Sub	sub LG WR sub LB S S LE sub RCB RE X sub	Sub X LG WR Sub Sub Sub Sub Sub Sub Sub Sub Sub Sub	L SI R R SI SI SI SI SI SI SI SI SI SI SI SI SI
Kline, Josh aFell, Brandon aFell, Brandon ewis, Dion Aartin, Eric Martin, Eric Martin, Keshawn Aason, Shaq Aayo, Jorod AcCourty, Devin AcCourty, Devin AcCourty, Devin AcCourty, Devin AcCourty, Devin AcCourt, Devey Aelvin, Rashaan Minkovich, Rob Richards, Jordan Ryan, Logan heard, Jabaal Siliga, Sealver Jabeal Silater, Matthew Siolder, Nate Siork, Bryan Chornton, Khyri Alston, Dekoda Vendell, Ryan	$\begin{array}{c} 13\\ 1\\ 1\\ 1\\ 4\\ 9\\ 14\\ 1\\ 1\\ 8\\ 16\\ 14\\ 1\\ 1\\ 8\\ 16\\ 13\\ 13\\ 13\\ 16\\ 4\\ 0\\ 8\\ 0\\ 14\\ 1\\ 3\\ 2\\ 2\end{array}$	0 13 7 6 0 8 10 8 14 0 16 2 14 1 4 0 16 2 14 1 4 0 0 16 0 10 16 0 10 10 0 0 0 0 0 0 0 0 0 0 0 0 0	0 0 0 0 0 0 0 0 0 0 0 0 0 0 0 0 0 0 0	0 1 2 0 1 0 6 2 2 0 2 1 0 0 2 0 0 2 0 0 2 0 0 2 0 0 0 0 0 0 0 0 0 1 0 0 0 0 0 0 0 0 0 0 0 0 0	RB sub sub sub sub sub sub sub sub sub sub	RG RB X LG S S S U S U D T S U D T S U D T S U D T S U D T S U D T S U D T S S Z Z Z X X	LG RB Sub Sub LB S S LE Sub DT Sub LT S S RT RT Sub X	RG RB WR LG LB S S WR CB S UD DT S UD DT S UD LT X RT X X	SUB RG RB PS SUB SUB SUB SUB SUB SUB SUB SUB SUB SU	sub LG WR X Sub S Sub LE Sub RCB X Sub Sub	Sub Sub Sub Sub S S S S S S S S S S S S	RG sub RB X LG sub S sub S sub S ub LE S ub RCB X sub S ub LE S ub LE S ub LE S ub RCB T S ub RCB	sub sub X LG LB S S Sub LE Sub Sub Sub Sub Sub Sub Sub	RG sub X LG LB S UB SUD RCB SUD X SUD SUD	RG WR UR LG LB S S UB S UB S UB S UD S UD S UD S UD S	LG WR Sub Sub Sub LE X RCB Sub Sub Sub Sub LE LT	Sub WR Sub UB S S LE Sub RCB Sub X Sub C C	X Sub WR LG Sub X P LE DB RCB Sub Sub Sub Sub	X WR LG sub X S E E S RCB sub sub sub	sub LG WR sub LB S S LE Sub RCB RE X sub C C X dnp sub	Sub X LG WR Sub RG Sub S S S LE Sub Sub Sub Sub Sub Sub Sub Sub Sub	J L SI R SI SI
Kline, Josh aFell, Brandon aereil, Brandon Aartin, Eric Aartin, Keshawn Aason, Shaq Aayo, Jerod AcCourty, Devin AcConald, Dewey Aelvin, Rashaan Vinkovich, Rob Vichards, Jordan Ryan, Logan heard, Jabaal Sillga, Sealver Slater, Matthew Solder, Nate Sinyder, Kevin Stork, Bryan Thornton, Khyri Yollmer, Sebastian Vaddle, LaAdrian Watson, Dekoda Wendell, Ryan Vhite, James	13 1 14 17 4 9 14 14 14 14 14 14 14 14 14 14	0 13 7 6 0 8 10 8 10 14 10 16 2 14 1 4 0 16 2 14 1 4 0 0 16 0 16 0 10 16 0 10 16 0 10 16 10 10 10 10 10 10 10 10 10 10	0 0 0 0 0 0 0 0 0 0 0 0 0 0 0 0 0 0 0	0 1 2 0 1 1 0 6 2 0 2 1 0 0 2 1 0 0 0 0 0 0 0 0 0 0 0 0 0	RB sub sub sub sub sub sub sub sub sub xub xub xub	RG RB X LG LB S UD SUD DT SUD DT LT P RT	LG RB Sub Sub LB S S RCB Sub LT Sub S RT RT Sub X Sub	RG RB WR LG LB S S S S S UD T S UD DT S UD LT S UD LT X RT X S UD	sub RG RB PS WR LG sub LE sub BL wR CB sub CB x RCB x sub	Sub LG WR X Sub S Sub LE Sub RCB X Sub Sub LT LT Sub RB	Sub Sub Sub Sub S S S S S S S S S S S S	RG sub RB X LG sub S sub Sub LE sub RCB X sub Sub LE LT X	sub RG sub X LG LB S S Sub LE Sub Sub Sub Sub Sub Sub	RG sub X LG LB S UB RCB Sub X Sub Sub Sub	RG WR UR LG LB S UB SUD SUD SUD SUD C C LT	LG WR Sub Sub S Sub LE X RCB Sub Sub C C	Sub X WR Sub LG S S LE Sub X Sub C C LT LT Sub	X Sub WR LG Sub X T DB RCB Sub Sub Sub Sub Sub	X WR LG Sub S RCB Sub Sub Sub C C LT Sub	sub LG WR sub LB S S C RE X sub C C X dnp sub	Sub X LG WR Sub RG Sub S S S LE Sub Sub S UD C C LT X Sub	SL SL SL SL SL SL SL SL SL SL
Kline, Josh LaFell, Brandon LaFell, Brandon Martin, Eric Martin, Keshawn Mason, Shaq Mayo, Jerod McDonald, Dewey Melvin, Rashaan Winkovich, Rob Nichards, Jordan Ryan, Logan Sheard, Jabaal Siliga, Sealver Slater, Matthew Solder, Nate Sinyder, Kevin Stork, Bryan Thornton, Khyri /ollmer, Sebastian Watson, Dekoda Wendell, Ryan White, James	$\begin{array}{c} 13\\ 1\\ 1\\ 1\\ 4\\ 9\\ 14\\ 1\\ 1\\ 8\\ 16\\ 14\\ 1\\ 1\\ 8\\ 16\\ 13\\ 13\\ 13\\ 16\\ 4\\ 0\\ 8\\ 0\\ 14\\ 1\\ 3\\ 2\\ 2\end{array}$	0 13 7 6 0 8 10 8 14 0 16 2 14 1 4 0 16 2 14 1 4 0 0 16 0 10 16 0 10 10 0 0 0 0 0 0 0 0 0 0 0 0 0	0 0 0 0 0 0 0 0 0 0 0 0 0 0 0 0 0 0 0	0 1 2 0 1 0 6 2 2 0 2 1 0 0 2 0 0 2 0 0 2 0 0 2 0 0 0 0 0 0 0 0 0 1 0 0 0 0 0 0 0 0 0 0 0 0 0	RB sub sub sub sub sub sub sub sub sub sub	RG RB X LG S S S U S U D T S U D T S U D T S U D T S U D T S U D T S U D T S S Z Z Z X X	LG RB Sub Sub LB S S LE Sub DT Sub LT S S RT RT Sub X	RG RB WR LG LB S S WR CB S UD DT S UD DT S UD LT X RT X X	SUB RG RB PS SUB SUB SUB SUB SUB SUB SUB SUB SUB SU	sub LG WR X Sub S Sub LE Sub RCB X Sub Sub	Sub Sub Sub Sub S S S S S S S S S S S S	RG sub RB X LG sub S sub S sub S ub LE S ub RCB X sub S ub LE S ub LE S ub LE S ub RCB T S ub RCB	sub sub X LG LB S S Sub LE Sub Sub Sub Sub Sub Sub Sub	RG sub X LG LB S UB SUD RCB SUD X SUD SUD	RG WR UR LG LB S S UB S UB S UB S UD S UD S UD S UD S	LG WR Sub Sub LE X RCB Sub Sub Sub Sub Sub LT C	Sub WR Sub UB S S LE Sub RCB Sub X Sub C C	X Sub WR LG Sub X P LE DB RCB Sub Sub Sub Sub	X WR LG sub X S E E S RCB sub sub sub	sub LG WR sub LB S S LE Sub RCB RE X sub C C X dnp sub	Sub X LG WR Sub RG Sub S S S LE Sub Sub Sub Sub Sub Sub Sub Sub Sub	SL SL SL SL SL SL SL SL SL SL
Kline, Josh aFell, Brandon aFell, Brandon Aartin, Eric Aartin, Keshawn Aason, Shaq Aayo, Jerod AcCourty, Devin AcConald, Dewey Aelvin, Rashaan Vinkovich, Rob Xichards, Jordan Xyan, Logan Sheard, Jabaal Silliga, Sealver Silater, Matthew Solder, Nate Sinyder, Kevin Sitork, Bryan Thomton, Khyri Vollmer, Sebastian Watson, Dekoda Wendell, Ryan White, James Villiams, Michael	13 1 14 17 4 9 14 14 14 14 14 14 14 14 14 14	0 13 7 6 0 8 10 8 10 14 10 16 2 14 1 4 0 16 2 14 1 4 0 0 16 0 16 0 10 16 0 10 16 0 10 16 10 10 10 10 10 10 10 10 10 10	0 0 0 0 0 0 0 0 0 0 0 0 0 0 0 0 0 0 0	0 1 2 0 1 1 0 6 2 0 2 1 0 0 2 1 0 0 0 0 0 0 0 0 0 0 0 0 0	RB sub sub sub sub sub sub sub sub sub xub xub xub	RG RB X LG S S S U S U D T S U D T S U D T S U D T S U D T S U D T S U D T S U D T S S Z Z X X X Z Z Z S S S S S S S S S S	LG RB Sub Sub LB S S RCB Sub LT Sub S RT RT Sub X Sub	RG RB WR LG LB S S S S S UD T S UD DT S UD LT S UD LT X RT X S UD	sub RG RB PS WR LG sub LE sub BL sub CB sub CB x RC x sub	Sub LG WR X Sub S Sub LE Sub RCB X Sub Sub LT LT Sub RB	Sub Sub Sub Sub S S S S S S S S S S S S	RG sub RB X LG sub S sub Sub LE sub RCB X sub Sub LE LT X	sub RG sub X LG LB S S Sub LE Sub Sub Sub Sub Sub Sub	RG sub X LG LB S UB RCB Sub X Sub Sub Sub	RG WR UR LG LB S UB SUD SUD SUD SUD C C LT	LG WR Sub Sub S Sub LE X RCB Sub Sub C C	Sub X WR Sub LG S S LE Sub X Sub C C LT LT Sub	X Sub WR LG Sub X T DB RCB Sub Sub Sub Sub Sub	X WR LG Sub S RCB Sub Sub Sub C C LT Sub	sub LG WR sub LB S S C RE X sub C C X dnp sub	Sub X LG WR Sub RG Sub S S S LE Sub Sub S UD C C LT X Sub	SU SU SU SU SU SU SU SU SU SU SU SU SU T
Kitchen, Ishmaa'ily Kilne, Josh Lewis, Dion Martin, Eric Martin, Keshawn Mason, Shaq Mayo, Jerod McCourty, Devin McDonald, Dewey Melvin, Rashaan Minkovich, Rob Richards, Jordan Ryan, Logan Sheard, Jabaal Siliga, Sealver Slater, Matthew Solder, Nate Solder, Nate Solder, Nate Solder, Kevin Stork, Bryan Thornton, Khyri Vollmer, Sebastian Watson, Dekoda Wendell, Ryan White, James Williams, Michael Williams, Trey Williams, Trey	$\begin{array}{c} 13\\ 1\\ 1\\ 1\\ 1\\ 1\\ 1\\ 1\\ 1\\ 7\\ 4\\ 9\\ 9\\ 14\\ 16\\ 14\\ 16\\ 13\\ 13\\ 16\\ 14\\ 16\\ 13\\ 13\\ 16\\ 14\\ 1\\ 0\\ 14\\ 1\\ 1\\ 3\\ 2\\ 14\\ 15\\ \end{array}$	0 13 7 6 0 8 10 8 14 0 14 0 16 2 14 14 0 16 2 14 4 0 6 0 16 10 16 2 14 14 0 0 16 10 16 10 10 10 10 10 10 10 10 10 10	0 0 0 0 0 0 0 0 0 0 0 0 0 0 0 0 0 0 0	0 1 2 0 1 0 6 2 0 2 1 0 0 2 1 0 0 0 0 0 1 3 3 0 0 0 0 1 3 3 2 1 0 0 0 2 1 0 0 0 0 0 0 0 0 0 0 0 0 0	RB sub sub sub sub sub sub sub sub sub xub xub xub	RG RB X LG S S S U S U D T S U D T S U D T S U D T S U D T S U D T S U D T S U D T S S Z Z X X X Z Z Z S S S S S S S S S S	LG RB Sub Sub LB S S RCB Sub LT Sub S RT RT Sub X Sub	RG RB WR LG LB S S S S S UD T S UD DT S UD LT S UD LT X RT X S UD	sub RG RB PS WR LG sub LE sub BL sub CB sub CB x RC x sub	Sub LG WR X Sub S Sub LE Sub RCB X Sub Sub LT LT Sub RB	Sub Sub Sub Sub S S S S S S S S S S S S	RG sub RB X LG sub S sub Sub LE sub RCB X sub Sub LE LT X	sub RG sub X LG LB S S Sub LE Sub Sub Sub Sub Sub Sub	RG sub X LG LB S UB RCB Sub X Sub Sub Sub	RG WR UR LG LB S UB SUD SUD SUD SUD C C LT	LG WR Sub Sub LE X RCB Sub Sub Sub Sub Sub LT C	Sub X WR Sub LG S S LE Sub X Sub C C LT LT Sub	X Sub WR LG Sub X T DB RCB Sub Sub Sub Sub Sub	X WR LG Sub S RCB Sub Sub Sub C C LT Sub	sub LG WR sub LB S S C RE X sub C C X dnp sub	Sub X LG WR Sub RG Sub S S S LE Sub Sub S UD C C LT X Sub	SL SL SL SL SL SL SL SL SL SL

 Totals
 719
 352
 17
 112

 X - inactive / CAPS - starters / sub - played / dnp - did not play / PS - Practice Squad
 KEY:
 Image: CAPS - starters / sub - played / dnp - did not play / PS - Practice Squad

Not on active roster

6



NEW ENGLAND PATRIOTS 2015 STATS PACK GAME-BY-GAME STARTERS

				2015	OFFENSIVE ST	TARTERS BY GA	AME	()	1. Tan 1. U.S.		
Date Opponent	WR	ेंंग है के	LG	O O C VO V	RG	RT	TE	WR	QB	RB	TE
09/10 Pittsburgh	D. Amendola	N. Solder	J. Kline	D. Andrews	T. Jackson	S. Vollmer	R. Gronkowski	J. Edelman	T. Brady	D. Lewis	S. Chandler
09/20 at Buffalo	D. Amendola	N. Solder	S. Mason	D. Andrews	J. Kline	S. Vollmer	R. Gronkowski	J. Edelman	T. Brady	D. Lewis	A. Dobson (WR)
09/27 Jacksonville	D. Amendola	N. Solder	J. Kline	D. Andrews	T. Jackson	S. Vollmer	R. Gronkowski	J. Edelman	T. Brady	D. Lewis	A. Dobson (WR)
10/11 at Dallas	K. Martin	N. Solder	S. Mason	D. Andrews	J. Kline	S. Vollmer	R. Gronkowski	J. Edelman	T. Brady	D. Lewis	M. Williams
10/18 at Indianapolis	K. Martin	M. Cannon	S. Mason	D. Andrews	J. Kline	S. Vollmer	R. Gronkowski	J. Edelman	T. Brady	D. Lewis	M. Williams
10/25 N.Y. Jets	D. Amendola	S. Vollmer	J. Kline	D. Andrews	T. Jackson	C. Fleming	R. Gronkowski	J. Edelman	T. Brady	J. White	B. LaFell (WR)
10/29 Miami	D. Amendola	S. Vollmer	J. Kline	D. Andrews	T. Jackson	C. Fleming	R. Gronkowski	J. Edelman	T. Brady	L. Blount	M. Williams
11/08 Washington	D. Amendola	S. Vollmer	S. Mason	D. Andrews	J. Kline	C. Fleming	R. Gronkowski	J. Edelman	T. Brady	D. Lewis	S. Chandler
11/15 at N.Y. Giants	M. Williams (TE)	C. Fleming	S. Mason	D. Andrews	J. Kline	B. Stork	R. Gronkowski	J. Edelman	T. Brady	L. Blount	S. Chandler
11/23 Buffalo	D. Amendola	M. Cannon	S. Mason	D. Andrews	J. Kline	C. Fleming	R. Gronkowski	A. Dobson	T. Brady	L. Blount	M. Williams
11/29 at Denver	B. LaFell	S. Vollmer	S. Mason	B. Stork	J. Kline	M. Cannon	R. Gronkowski	K. Martin	T. Brady	L. Blount	S. Chandler
12/06 Philadelphia	B. LaFell	S. Vollmer	J. Kline	B. Stork	T. Jackson	M. Cannon	M. Williams	K. Martin	T. Brady	L. Blount	C. Fleming
12/13 at Houston	B. LaFell	S. Vollmer	S. Mason	B. Stork	T. Jackson	M. Cannon	R. Gronkowski	K. Martin	T. Brady	L. Blount	A. Cleveland
12/20 Tennessee	B. LaFell	S. Vollmer	S. Mason	D. Andrews	T. Jackson	M. Cannon	R. Gronkowski	K. Martin	T. Brady	B. Bolden	M. Williams
12/27 at N.Y. Jets	B. LaFell	S. Vollmer	S. Mason	B. Stork	T. Jackson	M. Cannon	R. Gronkowski	K. Martin	T. Brady	B. Bolden	M. Williams
01/03 at Miami	B. LaFell	C. Fleming	J. Kline	B. Stork	T. Jackson	M. Cannon	R. Gronkowski	K. Martin	T. Brady	S. Jackson	M. Williams
01/16 Kansas City	D. Amendola	S. Vollmer	J. Kline	B. Stork	S. Mason	M. Cannon	R. Gronkowski	J. Edelman	T. Brady	B. Bolden	B. LaFell (WR)
01/24 at Denver	D. Amendola	S. Vollmer	J. Kline	B. Stork	S. Mason	M. Cannon	R. Gronkowski	J. Edelman	T. Brady	J. White	M. Williams
				2015	DEFENSIVE ST	FARTERS BY G	AME				
Date Opponent	LE	DT	DT	RE	LB	LB	LB	LCB	RCB	S	S
09/10 Pittsburgh	R. Ninkovich	D. Easley	M. Brown	Cha. Jones	J. Collins	D. Hightower	D. Harmon (DB)	M. Butler	T. Brown	D. McCourty	P. Chung
09/20 at Buffalo	R. Ninkovich	A. Branch	S. Siliga	Cha. Jones	J. Collins	D. Hightower	J. Mayo	M. Butler	T. Brown	D. McCourty	P. Chung
09/27 Jacksonville	R. Ninkovich	A. Branch	S. Siliga	Cha. Jones	J. Collins	D. Hightower	J. Mayo	M. Butler	L. Ryan	D. McCourty	P. Chung
10/11 at Dallas	R. Ninkovich	A. Branch	S. Siliga	Cha. Jones	J. Collins	D. Hightower	J. Mayo	M. Butler	L. Ryan	D. McCourty	P. Chung
10/18 at Indianapolis	R. Ninkovich	A. Branch	S. Siliga	Cha. Jones	J. Collins	J. Freeny	D. Harmon (DB)	M. Butler	L. Ryan	D. McCourty	P. Chung
10/25 N.Y. Jets	R. Ninkovich	A. Branch	M. Brown	Cha. Jones	J. Collins	D. Hightower	J. Freeny	M. Butler	L. Ryan	D. McCourty	P. Chung
10/29 Miami	R. Ninkovich	A. Branch	M. Brown	Cha. Jones	J. Collins	D. Hightower	J. Coleman (DB)	M. Butler	L. Ryan	D. McCourty	P. Chung
11/08 Washington	R. Ninkovich	A. Branch	M. Brown	Cha. Jones	J. Freeny	D. Hightower	J. Coleman (DB)	M. Butler	L. Ryan	D. McCourty	P. Chung
11/15 at N.Y. Giants	R. Ninkovich	A. Branch	M. Brown	Cha. Jones	J. Freeny	D. Hightower	J. Mayo	M. Butler	L. Ryan	D. McCourty	P. Chung
11/23 Buffalo	R. Ninkovich	A. Branch	M. Brown	Cha. Jones	J. Freeny	D. Hightower	J. Mayo	M. Butler	L. Ryan	D. McCourty	P. Chung
11/29 at Denver	R. Ninkovich	A. Branch	M. Brown	Cha. Jones	J. Freeny	D. Hightower	J. Mayo	M. Butler	L. Ryan	D. McCourty	P. Chung
12/06 Philadelphia	R. Ninkovich	A. Branch	M. Brown	Cha. Jones	J. Collins	J. Freeny	D. Harmon (DB)	M. Butler	L. Ryan	D. McCourty	P. Chung
12/13 at Houston	R. Ninkovich	A. Branch	M. Brown	Cha. Jones	J. Collins	J. Bostic	J. Mayo	M. Butler	L. Ryan	D. McCourty	L. Johnson (DB)
12/20 Tennessee	R. Ninkovich	A. Branch	M. Brown	Cha. Jones	J. Collins	D. Hightower	J. Richards (DB)	M. Butler	L. Ryan	D. Harmon	P. Chung
12/27 at N.Y. Jets	R. Ninkovich	A. Branch	M. Brown	Cha. Jones	J. Collins	D. Hightower	L. Johnson (DB)	M. Butler	L. Ryan	D. Harmon	J. Richards
01/03 at Miami	R. Ninkovich	A. Branch	M. Brown	J. Sheard	J. Collins	J. Mayo	L. Johnson (DB)	M. Butler	L. Ryan	D. McCourty	P. Chung
01/16 Kansas City	R. Ninkovich	A. Branch	M. Brown	Cha. Jones	J. Collins	D. Hightower	D. Harmon (DB)	M. Butler	L. Ryan	D. McCourty	P. Chung







2015 NEW ENGLAND PATRIOTS ROSTER AS OF JANUARY 24, 2016

1.0	<u>99200009900</u>	0.5.6	0.00%	ALPH	ABETICAL	ROS		0.0.0.2626.2.0.0.0.0.0.0.0.0	<u> </u>	NUMERICAL ROST	FER
#	NAME	POS	HT	WT	BORN	YR	COLLEGE	H.S. HOMETOWN	#	NAME	
6	Allen, Ryan	Р	6-2	220	2/28/1990	3	Louisiana Tech	Salem, Ore.	3	Stephen Gostkowski	100
80	Amendola, Danny	WR	5-11	190	11/2/1985	7	Texas Tech	The Woodlands, Texas	6	Ryan Allen	
60	Andrews, David	С	6-3	295	7/10/1992	R	Georgia	Johns Creek, Ga.	10	Jimmy Garoppolo	
38	Bolden, Brandon	RB	5-11	220	1/26/1990	4	Mississippi	Baton Rouge, La.	11	Julian Edelman	
58	Bostic, Jonathan	LB	6-1	245	5/5/1991	3	Florida	Wellington, Fla.	12	Tom Brady	
12	Brady, Tom	QB	6-4	225	8/3/1977	16	Michigan	San Mateo, Calif.	14	Chris Harper	
97	Branch, Alan	DL	6-6	350	12/29/1984	9	Michigan	Rio Ranch. N.M.	18	Matthew Slater	
90	Brown, Malcom	DL	6-2	320	2/2/1994	R	Texas	Brenham, Texas	19	Brandon LaFell	
21	Butler, Malcolm	CB	5-11	190	3/2/1990	2	West Alabama	Vicksburg, Miss.	21	Malcolm Butler	
61	Cannon, Marcus	OL	6-5	335	5/6/1988	5	Texas Christian	Odessa, Texas	22	Justin Coleman	1
49	Cardona, Joe	LS	6-3	245	4/16/1992	R	Navy	El Cajon, Calif.	23	Patrick Chung	
88	Chandler, Scott	TE	6-7	260	7/23/1985	8	lowa	Southlake, Texas	26	Logan Ryan	
23	Chung, Patrick	S	5-11	215	8/19/1987	7	Oregon	Rancho Cucamonga, Calif.	27	Tavon Wilson	
22	Coleman, Justin	DB	5-11	188	3/27/1993	R	Tennessee	Brunswick, Ga.	28	James White	
91	Collins, Jamie	LB	6-3	250	10/20/1989	3	Southern Mississippi	McCall Creek, Miss.	30	Duron Harmon	1
43	Ebner, Nate	DB	6-0	220	12/14/1988	4	Ohio State	Dublin, Ohio	32	Devin McCourty	
11	Edelman, Julian	WR	5-10	200	5/22/1986	7	Kent State	Redwood City, Calif.	34	Leonard Johnson	
71	Fleming, Cameron	OL	6-6	320	9/3/1992	2	Stanford	Houston, Texas	36	Brandon King	
53	Fleming, Darius	LB	6-2	250	7/19/1989	4	Notre Dame	Chicago, Ill.	37	Jordan Richards	
55	Freeny, Jonathan	LB	6-2	255	6/15/1989	4	Rutgers	Coconut Creek, Fla.	38	Brandon Bolden	
10	Garoppolo, Jimmy	QB	6-2	225	11/2/1991	2	Eastern Illinois	Arlington, III.	39	Steven Jackson	
3	Gostkowski, Stephen	ĸ	6-1	215	1/28/1984	10	Memphis	Madison, Miss.	43	Nate Ebner	
92	Grissom, Geneo	DL	6-4	265	6/4/1992	R	Oklahoma	Hutchinson, Kan.	45	Kevin Snyder	
87	Gronkowski, Rob	TE	6-6	265	5/14/1989	6	Arizona	Pittsburgh, Pa.	49	Joe Cardona	
30	Harmon, Duron	DB	6-1	205	1/24/1991	3	Rutgers	Magnolia, Del.	50	Rob Ninkovich	
14	Harper, Chris	WR	5-11	185	12/7/1993	R	California	Encino, Calif.	52	Dekoda Watson	
72	Hicks, Akiem	DL	6-5	324	11/16/1989	4	Regina	Fair Oaks, Calif.	53	Darius Fleming	
54	Hightower, Dont'a	LB	6-3	265	3/12/1990	4	Alabama	Lewisburg, Tenn.	54	Dont'a Hightower	
39	Jackson, Steven	RB	6-2	240	7/22/1983	12	Oregon State	Las Vegas, Nev.	55	Jonathan Freeny	
63	Jackson, Tre'	G	6-4	320	12/14/1992	R	Florida State	Jesup, Ga.	58	Jonathan Bostic	
34	Johnson, Leonard	DB	5-10	202	3/30/1990	4	Iowa State	Largo, Fla.	60		
95	Jones, Chandler	DB	6-5	202	2/27/1990	4	Syracuse		60	David Andrews Marcus Cannon	
36	King, Brandon	DB	6-2	205	6/8/1993	R	Auburn	Endicott, N.Y. Alabaster, Ala.	63	Tre' Jackson	
70		DB	6-1	330		4	Kent State		66		
70 67	Kitchen, Ishmaa'ily	OL	6-1	300	8/24/1988		Kent State	Youngstown, Ohio	67	Bryan Stork	
	Kline, Josh	WR			12/29/1989	3		Mason, Ohio	68	Josh Kline LaAdrian Waddle	
19	LaFell, Brandon		6-3	210	11/4/1986	6	Louisiana State	Houston, Texas			
82	Martin, Keshawn	WR	5-11	194	3/15/1990	4	Michigan State	Westland, Mich.	69	Shaq Mason	
69	Mason, Shaq	OL	6-1	310	8/28/1993	R	Georgia Tech	Columbia, Tenn.	70	Ishmaa'ily Kitchen	
32	McCourty, Devin	DB	5-10	195	8/13/1987	6	Rutgers	Montvale, N.J.	71	Cameron Fleming	
50	Ninkovich, Rob	DE	6-2	260	2/1/1984	10	Purdue	Blue Island, Ill.	72	Akiem Hicks	
37	Richards, Jordan	DB	5-11	210	1/21/1993	R	Stanford	Folsom, Calif.	76	Sebastian Vollmer	
26	Ryan, Logan	CB	5-11	195	2/9/1991	3	Rutgers	Voorhees, N.J.	80	Danny Amendola	
93	Sheard, Jabaal	DL	6-3	260	5/10/1989	5	Pittsburgh	Hollywood, Fla.	82	Keshawn Martin	
96	Siliga, Sealver	DL	6-2	325	4/26/1990	4	Utah	West Jordan, Utah	85	Michael Williams	
18	Slater, Matthew	WR	6-0	205	9/9/1985	8	UCLA	Anaheim, Calif.	87	Rob Gronkowski	
45	Snyder, Kevin	LB	6-2	238	7/25/1992	R	Rutgers	Mechanicsburg, Pa.	88	Scott Chandler	
66	Stork, Bryan	OL	6-4	310	11/15/1990	2	Florida State	Vero Beach, Fla.	90	Malcom Brown	
76	Vollmer, Sebastian	Т	6-8	325	7/10/1984	7	Houston	Kaarst, Germany	91	Jamie Collins	
68	Waddle, LaAdrian	OL	6-6	328	7/21/1991	3	Texas Tech	Columbus, Texas	92	Geneo Grissom	
52	Watson, Dekoda	LB	6-2	245	3/3/1988	6	Florida State	Aiken, S.C.	93	Jabaal Sheard	
28	White, James	RB	5-10	205	2/3/1992	2	Wisconsin	Ft. Lauderdale, Fla.	95	Chandler Jones	
85	Williams, Michael	TE	6-6	304	9/8/1990	2	Alabama	Reform, Ala.	96	Sealver Siliga	
27	Wilson, Tavon	DB	6-0	215	3/19/1990	4	Illinois	Washington, D.C.	97	Alan Branch	

PRACTICE SQUAD

I

8

	PRACTICE SQUAD								
									#
31	Ball, Montee	RB	5-10	215	12/5/1990	3	Wisconsin	Wentzville, Mo.	15
64	Barker, Chris	OL	6-2	300	8/3/1990	2	Nevada	Etiwanda, Calif.	24
83	Carter, DeAndre	WR	5-8	188	4/10/1993	R	Sacramento State	Washington, Calif.	31
47	Iosefa, Joey	RB	6-0	245	6/19/1991	R	Hawaii	Pago Pago, American Samoa	35
24	Melvin, Rashaan	DB	6-2	193	10/2/1989	3	Northern Illinois	Waukegan, Ill.	41
74	Milton, Keavon	OL	6-4	324	6/23/1990	3	Louisiana-Monroe	Canton, Texas	47
41	Thompson, Cedric	S	6-0	212	2/10/1993	R	Minnesota	Calipatria, Calif.	64
35	Vereen, Brock	DB	5-11	202	8/17/1992	2	Minnesota	Valencia, Calif.	74
15	Worton, J.J.	WR	6-2	211	1/7/1992	R	Central Florida	Homstead, Fla.	83

	RESERVE/P.U.P							
#	NAME	POS	HT	wт	BORN	YR	COLLEGE	H.S. HOMETOWN
52	Fletcher, Dane	LB	6-2	245	9/14/1986	6	Montana State	Bozeman, Mont.
94	Jones, Chris	DT	6-1	295	7/12/1990	3	Bowling Green	Brownsburg, Ind.

	RESERVE/N.F.I.								
#	NAME	POS	HT	WT	BORN	YR	COLLEGE	H.S. HOMETOWN	
59	Johnson, Rufus	LB	6-5	280	8/28/1990	1	Tarleton State	Dallas, Texas	
		TET							

	RESERVE/INJURED	LIST						
#	NAME	POS	HT	WT	BORN	YR	COLLEGE	H.S. HOMETOWN
29	Blount, LeGarrette	RB	6-0	250	12/5/1986	6	Oregon	Perry, Fla.
25	Brown, Tarell	CB	5-11	190	1/6/1985	8	Texas	Mesquite, Texas
86	Derby, AJ	TE	6-5	255	9/20/1991	R	Arkansas	Iowa City, Iowa
46	Develin, James	FB	6-3	255	7/23/1988	3	Brown	Gilbertsville, Pa.
17	Dobson, Aaron	WR	6-3	205	7/23/1991	3	Marshall	Dunbar, W.V.
99	Easley, Dominique	DL	6-2	285	4/28/1992	2	Florida	Staten Island, N.Y.
98	Flowers, Trey	DL	6-2	265	8/16/1993	R	Arkansas	Huntsville, Al.
35	Gaffney, Tyler	RB	6-0	220	4/20/1991	2	Stanford	San Diego, Calif.
13	Gibson, Brandon	WR	6-0	210	8/13/1987	7	Washington State	Puyallup, Wash.
33	Lewis, Dion	RB	5-8	195	9/27/1990	4	Pittsburgh	Blairstown, N.J.
51	Mayo, Jerod	LB	6-1	250	2/23/1986	8	Tennessee	Hampton, Va.
34	Roberts, Darryl	DB	6-0	190	11/26/1990	R	Marshall	Lakeland, Fla.
77	Solder, Nate	ODT	6-8	325	4/12/1988	5	Colorado	Buena Vista, Colo.
84	Tyms, Brian	WR	6-3	205	2/21/1989	3	Florida A&M	Ft. Lauderdale, Fla.
62	Wendell, Ryan	OL	6-2	300	3/4/1986	7	Fresno State	Pomona, Calif.

HEAD COACH: BILL BELICHICK

ASSISTANTS: Josh Boyer, Cornerbacks; Moses Cabrera, Assistant Strength and Conditioning; Brian Daboll, Tight Ends; Brendan Daly, Defensive Line; Dave DeGuglielmo, Offensive Line; Ivan Fears, Running Backs; Brian Flores, Safeties; Patrick Graham, Linebackers; Joe Judge, Special Teams; Josh McDaniels, Offensive Coordinator/Quarterbacks; Harold Nash, Head Strength and Conditioning; Chad O'Shea, Wide Receivers; Matt Patricia, Defensive Coordinator; Ray Ventrone, Asst. Special Teams.

PRACTICE SQUAD	
NAME	POS
J.J. Worton	WR
Melvin, Rashaan	DB
Montee Ball	RB
Brock Vereen	DB
Cedric Thompson	S
Joey losefa	RB
Chris Barker	OL

K P QB

WR QB WR CB DB CB CB CB CB CB DB CB DB DB DB

DB DB DB RB

RB DB LB LS DE LB LB LB

LB

LB C OL G

OL OL OL

OL DL

OL

DL

T WR WR TE

TE TE DL LB DL

DL DE DL DL

OL

WR

RESERVE/P.U.P.

Keavon Milton

DeAndre Carter

#	NAME	POS
52	Dane Fletcher	LB
94	Chris Jones	DT



R	RESERVE/INJURED LIST									
#	NAME	POS								
13	Brandon Gibson	WR								
17	Aaron Dobson	WR								
25	Tarell Brown	CB								
29	LeGarrette Blount	RB								
33	Dion Lewis	RB								
34	Darryl Roberts	DB								
35	Tyler Gaffney	RB								
46	James Develin	FB								
51	Jerod Mayo	LB								
62	Ryan Wendell	OL								
77	Nate Solder	т								
84	Brian Tyms	WR								
86	AJ Derby	TE								
98	Trey Flowers	DL								
99	Dominique Easley	DL								

2015 NUMERICAL ROSTER

193	202000000000000	10.9.9.9.1	12023	J.	anuary 24	, 2016	1880 B S S C B S S S S	100.00023.903363
#	NAME	POS	HT	WT	AGE	YR	COLLEGE	HOW ACQ.
3	Stephen Gostkowski	K	6-1	215	31	10	Memphis	D4b-06
6	Ryan Allen	Р	6-2	220	25	3	Louisiana Tech	FA-13
10	Jimmy Garoppolo	QB	6-2	225	24	2	Eastern Illinois	D2-14
11	Julian Edelman	WR	5-10	200	29	7	Kent State	D7a-09
12	Tom Brady	QB	6-4	225	38	16	Michigan	D6b-00
14	Chris Harper	WR	5-11	185	22	R	California	FA-15
18	Matthew Slater	WR	6-0	205	30	8	UCLA	D5-08
19	Brandon LaFell	WR	6-3	210	29	6	Louisiana State	UFA(CAR)-14
21	Malcolm Butler	CB	5-11	190	25	2	West Alabama	FA-14
22	Justin Coleman	DB	5-11	188	22	R	Tennessee	FA-15
23	Patrick Chung	S	5-11	215	28	7	Oregon	FA-13
26	Logan Ryan	CB	5-11	195	24	3	Rutgers	D3a-13
27	Tavon Wilson	DB	6-0	215	25	4	Illinois	D2-12
28	James White	RB	5-10	205	23	2	Wisconsin	D4b-14
30	Duron Harmon	DB	6-1	205	25	3	Rutgers	D3b-13
32	Devin McCourty	DB	5-10	195	28	6	Rutgers	D1-10
34	Leonard Johnson	DB	5-10	202	25	4	Iowa State	FA-15
36	Brandon King	DB	6-2	220	22	R	Auburn	FA-15
37	Jordan Richards	DB	5-11	210	22	R	Stanford	D2-15
38	Brandon Bolden	RB	5-11	220	25	4	Mississippi	FA-12
39	Steven Jackson	RB	6-2	240	32	12	Oregon State	FA-15
43	Nate Ebner	DB	6-0	220	27	4	Ohio State	D6-12
45	Kevin Snyder	LB	6-2	240	23	R	Rutgers	FA-15
49	Joe Cardona	LS	6-3	245	23	R	Navy	D5-15
50	Rob Ninkovich	DE	6-2	260	31	10	Purdue	FA-09
52	Dekoda Watson	LB	6-2	245	27	6	Florida State	FA-15
53	Darius Fleming	LB	6-2	250	26	4	Notre Dame	FA-14
54	Dont'a Hightower	LB	6-3	265	25	4	Alabama	D1b-12
55	Jonathan Freeny	LB	6-2	255	26	4	Rutgers	FA-15
58	Jonathan Bostic	LB	6-1	245	24	3	Florida	TR (CHI)-15
60	David Andrews	C	6-3	295	23	R	Georgia	FA-15
61	Marcus Cannon	OL	6-5	335	27	5	Texas Christian	D5a-11
63	Tre' Jackson	G	6-4	320	27	R	Florida State	D3a-11 D4b-15
66	Bryan Stork	OL	6-4	310	25	2	Florida State	D4a-14
67	Josh Kline	OL	6-3	300	26	3	Kent State	FA-13
68	LaAdrian Waddle	OL	6-6	328	24	3	Texas Tech	CW (DET)-15
69	Shaq Mason	OL	6-1	310	22	R	Georgia Tech	D4c-15
70	Ishmaa'ily Kitchen	DL	6-1	330	27	4	Kent State	FA-15
71	Cameron Fleming	OL	6-6	320	23	2	Stanford	D4c-14
72	Akiem Hicks	DL	6-5	324	26	4	Regina	TR (NO)-15
76	Sebastian Vollmer	Т	6-8	325	31	7	Houston	D2d-09
80	Danny Amendola	WR	5-11	190	30	7	Texas Tech	UFA (STL)-13
82	Keshawn Martin	WR	5-11	194	25	4	Michigan State	TR (HOU)-15
85	Michael Williams	TE	6-6	304	25	2	Alabama	TR (DET)-15
87	Rob Gronkowski	TE	6-6	265	26	6	Arizona	D2a-10
88	Scott Chandler	TE	6-7	260	30	8	Iowa	FA-15
90	Malcom Brown	DL	6-2	320	21	R	Texas	D1-15
91	Jamie Collins	LB	6-3	250	26	3	Southern Mississippi	D2a-13
92	Geneo Grissom	DL	6-4	265	23	R	Oklahoma	D3-15
93	Jabaal Sheard	DL	6-3	260	26	5	Pittsburgh	UFA (CLE)-15
95	Chandler Jones	DE	6-5	265	25	4	Syracuse	D1a-12
96	Sealver Siliga	DL	6-2	325	25	4	Utah	FA-13
97	Alan Branch	DL	6-6	350	31	9	Michigan	FA-14
- /					~*	,		
	TICE SQUAD							
#	NAME	POS	НТ	wт	AGE	YR	COLLEGE	ACQ.
15	J.J. Worton	WR	6-2	211	24	R	Central Florida	FA-15

PRAG	LILCE SQUAD							
#	NAME	POS	HT	WT	AGE	YR	COLLEGE	ACQ.
15	J.J. Worton	WR	6-2	211	24	R	Central Florida	FA-15
24	Rashaan Melvin	DB	6-2	193	26	3	Northern Illinois	CW (BAL)-15
31	Montee Ball	RB	5-10	215	25	3	Wisconsin	FA-15
35	Brock Vereen	DB	5-11	202	23	2	Minnesota	FA-15
41	Thompson, Cedric	S	6-0	212	22	R	Minnesota	FA-15
47	Joey Iosefa	RB	6-0	245	24	R	Hawaii	FA-15
64	Chris Barker	OL	6-2	300	25	2	Nevada	CW (MIA)-13
74	Keavon Milton	OL	6-4	324	25	3	Louisiana-Monroe	FA-15
83	DeAndre Carter	WR	5-8	188	22	R	Sacramento State	FA-15

RESE	RVE/P.U.P.							
#	NAME	POS	HT	WT	AGE	YR	COLLEGE	ACQ.
52	Dane Fletcher	LB	6-2	245	29	6	Montana State	UFA(TB)-15
94	Chris Jones	DT	6-1	295	25	3	Bowling Green	CW(TB)-13

RESERVE/N.F.I.								
#	NAME	POS	HT	WT	AGE	YR	COLLEGE	ACQ.
59	Rufus Johnson	LB	6-5	280	25	1	Tarleton State	FA-15

RESE	RVE/INJURED LIS	Т			26926			
#	NAME	POS	HT	WT	AGE	YR	COLLEGE	(IR date)
13	Brandon Gibson	WR	6-0	210	28	7	Washington State	(8/24/2015)
17	Aaron Dobson	WR	6-3	205	24	3	Marshall	(11/26/2015)
25	Tarell Brown	CB	5-11	190	31	8	Texas	(10/17/2015)
29	LeGarrette Blount	RB	6-0	250	29	6	Oregon	(12/16/2015)
33	Dion Lewis	RB	5-8	195	25	4	Pittsburgh	(11/9/2015)
34	Darryl Roberts	DB	6-0	190	25	R	Marshall	(9/1/2015)
35	Tyler Gaffney	RB	6-0	220	24	2	Stanford	(8/13/2015)
46	James Develin	FB	6-3	255	27	3	Brown	(9/1/2015)
51	Jerod Mayo	LB	6-1	250	29	8	Tennessee	(1/19/2016)
62	Ryan Wendell	OL	6-2	300	29	7	Fresno State	(11/08/2015)
77	Nate Solder	т	6-8	325	27	5	Colorado	(10/14/2015)
84	Brian Tyms	WR	6-3	205	26	3	Florida A&M	(8/25/2015)
86	AJ Derby	TE	6-5	255	24	R	Arkansas	(8/5/2015)
98	Trey Flowers	DL	6-2	265	22	R	Arkansas	(12/1/2015)
99	Dominique Easley	DL	6-2	285	23	2	Florida	(12/15/2015)

2015 POSITIONAL ROSTER

	V	8886	148	2343	January 24, 2	016		
					DEFENSE (2	27)		
# Defen	NAME SIVE LINE (9)	POS	HT	WT	BORN	YR	COLLEGE	H.S. HOMETOWN
97	Branch, Alan	DL	6-6	350	12/29/1984	9	Michigan	Rio Rancho, N.M.
90	Brown, Malcom	DL	6-2	320	2/2/1994	R	Texas	Brenham, Texas
92	Grissom, Geno	DL	6-4	265	6/4/1992	R	Oklahoma	Hutchinson, Kan.
72 95	Hicks, Akiem Jones, Chandler	DL DE	6-5 6-5	324 265	11/16/1989 2/27/1990	4 4	Regina Syracuse	Fair Oaks, Calif. Endicott, N.Y.
70	Kitchen, Ishmaa'ily	DL	6-1	330	8/24/1988	4	Kent State	Youngstown, Ohio
50	Ninkovich, Rob	DE	6-2	260	2/1/1984	10	Purdue	Blue Island, Ill.
93	Sheard, Jabaal	DL	6-3	260	5/10/1989	5	Pittsburgh	Hollywood, Fla.
96 I TNFR	Siliga, Sealver ACKER (7)	DL	6-2	325	4/26/1990	4	Utah	West Jordan, Utah
58	Bostic, Jonathan	LB	6-1	245	5/5/1991	3	Florida	Wellington, Fla.
91	Collins, Jamie	LB	6-3	250	10/20/1989	3	Southern Mississippi	McCall Creek, Miss.
53	Fleming, Darius	LB	6-2	250	7/19/1989	4	Notre Dame	Chicago, Ill.
55	Freeny, Jonathan	LB	6-2	255	6/15/1989	4	Rutgers	Coconut Creek, Fla.
54 45	Hightower, Dont'a Snyder, Kevin	LB LB	6-3 6-2	265 240	3/12/1990 7/25/1992	4 R	Alabama Rutgers	Lewisburg, Tenn. Mechanicsburg, Pa.
52	Watson, Dekoda	LB	6-2	245	3/3/1988	6	Florida State	Aiken, S.C.
	SIVE BACK (11)							
21	Butler, Malcolm	CB	5-11	190	3/2/1990	2	West Alabama	Vicksburg, Miss.
23 22	Chung, Patrick Coleman, Justin	S DB	5-11 5-11	215 188	8/19/1987 3/27/1993	7 R	Oregon Tennessee	Rancho Cucamonga, Calif. Brunswick, Ga.
43	Ebner, Nate	DB	6-0	220	12/14/1988	4	Ohio State	Dublin, Ohio
30	Harmon, Duron	DB	6-1	205	1/24/1991	3	Rutgers	Magnolia, Del.
34	Johnso, Leonard	DB	5-10	202	3/30/1990	4	Iowa State	Largo, Fla.
36	King, Brandon	DB	6-2	220	6/8/1993	R	Auburn	Alabaster, Ala.
32 37	McCourty, Devin Richards, Jordan	DB DB	5-10 5-11	195 210	8/13/1987 1/21/1993	6 R	Rutgers Stanford	Montvale, N.J. Folsom, Calif.
26	Ryan, Logan	CB	5-11	195	2/9/1991	3	Rutgers	Voorhees, N.J.
27	Wilson, Tavon	DB	6-0	215	3/19/1990	4	Illinois	Washington, D.C.
					OFFENSE (2			
#	NAME SIVE LINE (9)	POS	HT	WT	BORN	YR	COLLEGE	H.S. HOMETOWN
60	Andrews, David	С	6-3	295	7/10/1992	R	Georgia	Johns Creek, Ga.
61	Cannon, Marcus	OL	6-5	335	5/6/1988	5	Texas Christian	Odessa, Texas
71	Fleming, Cameron	OL	6-6	320	9/3/1992	2	Stanford	Houston, Texas
63	Jackson, Tre'	G	6-4	320	12/14/1992	R	Florida State	Jesup, Ga.
67	Kline, Josh	OL	6-3	300	12/29/1989	3	Kent State	Mason, Ohio
69 66	Mason, Shaq Stork, Bryan	OL OL	6-1 6-4	310 310	8/28/1993 11/15/1990	R 2	Georgia Tech Florida State	Columbia, Tenn. Vero Beach, Fla.
76	Vollmer, Sebastian	T	6-8	325	7/10/1984	7	Houston	Kaarst, Germany
68	Waddle, LaAdrian	OL	6-6	328	7/21/1991	3	Texas Tech	Columbus, Texas
	ERBACK (2)							
12	Brady, Tom	QB	6-4 6-2	225 225	8/3/1977	16 2	Michigan Eastern Illinois	San Mateo, Calif.
10 WIDE	Garoppolo, Jimmy RECEIVER (6)	QB	0-2	225	11/2/1991	2	Edstern minois	Arlington Heights, Ill.
80	Amendola, Danny	WR	5-11	190	11/2/1985	7	Texas Tech	The Woodlands, Texas
11	Edelman, Julian	WR	5-10	200	5/22/1986	7	Kent State	Redwood City, Calif.
14	Harper, Chris	WR	5-11	185	12/7/1993	R	California	Encino, Calif.
19 82	LaFell, Brandon Martin, Keshawn	WR WR	6-3 5-11	210 194	11/4/1986	6 4	Louisiana State Michigan State	Houston, Texas Westland, Mich.
18	Slater, Matthew	WR	6-0	205	3/15/1990 9/9/1985	8	UCLA	Anaheim, Calif.
	ING BACK (3)				-,-,	-		· · · · · · · · · · · · · · · · · · ·
38	Bolden, Brandon	RB	5-11	220	1/26/1990	4	Mississippi	Baton Rouge, La.
39	Jackson, Steven	RB	6-2	240	7/22/1983	12	Oregon State	Las Vegas, Nev.
28 TIGHT	White, James END (3)	RB	5-10	205	2/3/1992	2	Wisconsin	Ft. Lauderdale, Fla.
88	Chandler, Scott	TE	6-7	260	7/23/1985	8	Iowa	Southlake, Texas
87	Gronkowski, Rob	TE	6-6	265	5/14/1989	6	Arizona	Pittsburgh, Pa.
85	Williams, Michael	TE	6-6	304	9/8/1990	2	Alabama	Reform, Ala.
-	NAME	POS		WT	SPECIALISTS	5 (3) YR	COLLEGE	H.S. HOMETOWN
# SPECI	ALISTS (3)	105	HT	WT	BORN	IK	COLLEGE	HS. HOMETOWN
6	Allen, Ryan	Р	6-2	220	2/28/1990	3	Louisiana Tech	Salem, Ore.
49	Cardona, Joe	LS	6-3	245	4/16/1992	R	Navy	El Cajon, Calif.
3	Gostkowski, Stephen	K	6-1	215	1/28/1984	10	Memphis	Madison, Miss.
#	NAME	POS	нт	WT	RESERVE/P.U. BORN	P. (2) YR	COLLEGE	H.S. HOMETOWN
	VE/P.U.P. (2)							
52	Fletcher, Dane	LB	6-2	245	9/14/1986	6	Montana State	Bozeman, Mont.
94	Jones, Chris	DT	6-1	295	7/12/1990 RESERVE/N.F.	3 T (1)	Bowling Green	Brownsburg, Ind.
#	NAME	POS	нт	WT	BORN	1. (1) YR	COLLEGE	H.S. HOMETOWN
	VE/N.F.I. (1)							
59	Johnson, Rufus	LB	6-5	280	8/28/1990	1	Tarleton State	Dallas, Texas
					ESERVE/INJUR			
# RESER	NAME VE/INJURED (15)	POS	нт	WT	BORN	YR	COLLEGE	H.S. HOMETOWN
29	Blount, LeGarrette	RB	6-0	250	12/5/1986	6	Oregon	Perry, Fla.
25	Brown, Tarell	СВ	5-10	190	1/6/1985	8	Texas	Mesquite, Texas
86	Derby, AJ	TE	6-5	255	9/20/1991	R	Arkansas	Iowa City, Iowa
46 17	Develin, James Dobson, Aaron	FB WR	6-3 6-3	255 205	7/23/1988	3 3	Brown Marshall	Gilbertsville, Pa. Dunbar, W.V.
99	Easley, Dominique	DL	6-2	205	7/23/1991 4/28/1992	3	Florida	Staten Island, N.Y.
98	Flowers, Trey	DL	6-2	265	8/16/1993	R	Arkansas	Huntsville, Ala.
36	Gaffney, Tyler	RB	6-0	220	4/20/1991	2	Stanford	San Diego, Calif.
13	Gibson, Brandon	WR	6-0	210	8/13/1987	7	Washington State	Puyallup, Wash.
33	Lewis, Dion	RB	5-8	195	9/27/1990	4	Pittsburgh	Blairstown, N.J. Hampton, Va
51 28	Mayo, Jerod Roberts, Darryl	LB DB	6-1 6-0	250 190	2/23/1986 11/26/1990	8 R	Tennessee Marshall	Hampton, Va. Lakeland, Fla.
77	Solder, Nate	T	6-8	325	4/12/1988	5	Colorado	Buena Vista, Co.
84	Tyms, Brian	WR	6-3	205	2/21/1989	3	Florida A&M	Ft. Lauderdale, Fla.
62	Wendell, Ryan	OL	6-2	300	3/4/1986	7	Fresno State	Pomona, Calif.



How THE PATRIOTS WERE BUILT

UPDATED: January 24, 2016

<u>YEAR</u> 2000	DRAFTEES (25) Tom Brady (6b)	<u>VETERAN FREE AGENTS (14)</u>	WAIVERS (1) / <u>TRADES (4)</u>	ROOKIE AND FIRST-YEAR <u>FREE AGENTS (9)</u>
2006	Stephen Gostkowski (4b)			
2008	Matthew Slater (5)			
2009	Sebastian Vollmer (2d) Julian Edelman (7a)	Rob Ninkovich (5) (NO)		
2010	Devin McCourty (1) Rob Gronkowski (2a)			
2011	Marcus Cannon (5a)			
2012	Chandler Jones (1a) Dont'a Hightower (1b) Tavon Wilson (2) Nate Ebner (6)			Brandon Bolden (fa)
2013	Jamie Collins (2a) Logan Ryan (3a) Duron Harmon (3b)	Danny Amendola (fa) (DAL) Sealver Siliga (fa) (SF)		Ryan Allen (fa) Josh Kline (fa)
2014	Jimmy Garoppolo (2) Bryan Stork (4a) James White (4b) Cameron Fleming (4c)	Alan Branch (2) (ARI) Patrick Chung (2) (NE) Darius Fleming (5) (SF) Brandon LaFell (3) (CAR)		Malcolm Butler (fa)
2015	Malcom Brown (1) Jordan Richards (2) Geneo Grissom (3) Tre' Jackson (4b) Shaq Mason (4c) Joe Cardona (5)	Scott Chandler (4) (SD) Jonathan Freeny (fa) (MIA) Steven Jackson (1) (STL) Leonard Johnson (fa) (TB) Ishmaa'ily Kitchen (fa) (BAL) Jabaal Sheard (2) (CLE) Dekoda Watson (7) (TB)	Jonathan Bostic (2) (tr-CHI) Akiem Hicks (3) (tr-NO) Keshawn Martin (4) (tr-HOU) LaAdrian Waddle (fa) CW (DET) Michael Williams (7) (tr-DET)	David Andrews (fa) Justin Coleman (fa) (MIN) Chris Harper (fa) Brandon King (fa) Kevin Snyder (fa) (DET)
[#]) – indica	am in parenthesis is the play ates round drafted ates non-drafted free agents		Reserve/Injured (15) LeGarrette Blount (fa) (TEN) Tarell Brown (5) (SF) AJ Derby (6b) - 2015 James Develin (fa) (CIN) Aaron Dobson (2b) Dominique Easley (1) Trey Flowers (4a) Tyler Gaffney (6) CW (CAR) Brandon Gibson (6) (PHI) Dion Lewis (5) (PHI) Jerod Mayo (1) Darryl Roberts (7a) Nate Solder (1) Brian Tyms (fa) (SF) Ryan Wendell (fa)	Reserve/P.U.P (2) Dane Fletcher (fa) (NE) Chris Jones (6) (HOU) CW (TB) Reserve/N.F.I. (1) Rufus Johnson (6) (NO)

UNDFFICIAL DEPTH CHART

Unofficial depth chart compiled by Patriots media relations

WR:	80 Danny Amendola	19 Brandon LaFell	18 Matthew Slater	
LT:	76 Sebastian Vollmer	71 Cameron Fleming		
LG:	69 Shaq Mason	67 Josh Kline		
C:	66 Bryan Stork	60 David Andrews		
RG:	67 Josh Kline	63 Tre' Jackson		
RT:	61 Marcus Cannon	68 LaAdrian Waddle		
TE:	87 Rob Gronkowski	88 Scott Chandler	85 Michael Williams	
WR:	11 Julian Edelman	82 Keshawn Martin	14 Chris Harper	
QB:	12 Tom Brady	10 Jimmy Garoppolo		
RB:	28 James White			
RB:	38 Brandon Bolden	39 Steven Jackson		
LE:	50 Rob Ninkovich	72 Akiem Hicks	ENSE <u>92</u> <u>Geneo Grissom</u>	
DT:	97 Alan Branch	96 Sealver Siliga		
DT:	90 Malcom Brown	70 Ishmaa'ily Kitchen		
RE:	95 Chandler Jones	93 Jabaal Sheard		
LB:	91 Jamie Collins	58 Jonathan Bostic	45 Kevin Snyder	
LB:	55 Jonathan Freeny	52 Dekoda Watson		
LB:	54 Dont'a Hightower	53 Darius Fleming		
RCB:	26 Logan Ryan	34 Leonard Johnson		
LCB:	21 Malcolm Butler	22 Justin Coleman		
S:	23 Patrick Chung	30 Duron Harmon	37 Jordan Richards	
S:	32 Devin McCourty	27 Tavon Wilson	43 Nate Ebner	36 Brandon King
K:	3 Stephen Gostkowsk		AL TEAMS	
к. Р:	6 Ryan Allen	1		
г. Н:	6 Ryan Allen			
PR:	11 Julian Edelman	80 Danny Amendola	82 Keshawn Martin	
KR:	80 Danny Amendola	18 Matthew Slater	82 Keshawn Martin	
LS:	49 Joe Cardona			
LOI		PRONUNCI	ATION GUIDE	50.0359.9034545.0534611
Joe C Steph Geneo	/ Amendola ardona en Gostkowski o Grissom a Hightower	am-men-DOLE-uh car-DOAN-a gost-COW-ski GEE-no don-TAY	Ishmaa'ily Kitchen Jabaal Sheard Sealver Siliga Tavon Wilson	ish-MAY-lee juh-BALL SHEERD SIL-ver SEE-ling-gał TAY-von



2015 TRANSACTIONS

UPDATED: JANUARY 24, 2016

JANUARY, 201	15	
1/5/2015	Barker, Chris	Signed to a future contract
1/5/2015	Bequette, Jake	Signed to a future contract
1/5/2015	Green, Justin	Signed to a future contract
1/5/2015 1/5/2015	Gilbert, Garrett Hauptmann, Caylin	Signed to a future contract Signed to a future contract
1/5/2015	Johnson, Antonio	Signed to a future contract
1/5/2015	Johnson, Rufus	Signed to a future contract
1/5/2015	Krause, Jonathan	Signed to a future contract
1/5/2015	Lewis, Dion	Signed to a future contract
1/5/2015 1/5/2015	Martin, Eric Skinner, Deontae	Signed to a future contract Signed to a future contract
1/5/2015	Swanson, Daxton	Signed to a future contract
MARCH, 2015 3/2/2015	Gostkowski, Stephen	Designated Franchise Player
3/6/2015	Ott, Tyler	Signed
3/11/2015	Tyms, Brain	Re-signed
3/11/2015	Dorsey, Kevin	Signed
3/11/2015 3/12/2015	Gibson, Brandon Chekwa, Chimdi	Signed Signed
3/12/2015	Freeny, Jonathan	Signed
3/12/2015	Sheard, Jabaal	Signed
3/13/2015	White, Chris	Re-signed
APRIL, 2015 4/30/2015	Brown, Malcom	Drafted
MAY, 2015 5/1/2015	Richards, Jordan	Drafted
5/1/2015	Grissom, Geneo	Drafted
5/2/2015	Flowers, Trey	Drafted
5/2/2015	Jackson, Tre'	Drafted
5/2/2015 5/2/2015	Mason, Shaq Cardona, Joe	Drafted Drafted
5/2/2015	Wells, Matthew	Drafted
5/2/2015	Derby, AJ	Drafted
5/2/2015 5/2/2015	Roberts, Darryl Dickson, Xzavier	Drafted Drafted
5/5/2015	Dennard, Alfonzo	Released
5/5/2015	Ott, Tyler	Released
5/5/2015	Skinner, Deontae	Released
5/7/2015 5/7/2015	Buchanan, Michael Dorsey, Kevin	Released Released
5/8/2015	Derby, AJ	Signed/Draft Choice
5/8/2015	Dickson, Xzavier	Signed/Draft Choice
5/8/2015	Flowers, Trey	Signed/Draft Choice
5/8/2015 5/8/2015	Jackson, Tre' Mason, Shaq	Signed/Draft Choice Signed/Draft Choice
5/8/2015	Richards, Jordan	Signed/Draft Choice
5/8/2015	Roberts, Darryl	Signed/Draft Choice
5/8/2015	Wells, Matthew	Signed/Draft Choice
5/8/2015 5/8/2015	Andrews, David Gardner, Devin	Signed Signed
5/8/2015	Harper, Chris	Signed
5/8/2015	Jean, Jimmy	Signed
5/8/2015	King, Brandon	Signed
5/8/2015 5/8/2015	Patterson, Eric Taylor, Vince	Signed Signed
5/9/2015	Grissom, Geneo	Signed/Draft Choice
5/11/2015	Arrington, Kyle	Released
5/11/2015	Davis, Fred	Signed
5/11/2015 5/12/2015	Hughes, Kevin Watson, Dekoda	Signed Signed
5/18/2015	Spikes, Brandon	Signed
5/18/2015	Chekwa, Chimidi	Released
5/18/2015 5/18/2015	Gardner, Devin Gordon, Cam	Released Released
5/26/2015	Fletcher, Dane	Signed
5/26/2015	D'Orazio, Zach	Signed
JUNE, 2015		
6/4/2014	Cardona, Joe	Signed/Draft Choice
6/8/2015	Spikes, Brandon	Released
6/8/2015	Cox, Derek	Signed
6/9/2015	Patterson, Eric	Released
6/11/2015 6/11/2015	Lynch, D.J. Mundine, Jimmay	Signed Signed
6/11/2015	Stokes, Logan	Signed
6/11/2015	Gilbert, Garrett	Released
6/11/2015	D'Orazio, Zach	Released
6/11/2015 6/12/2015	Wright, Tim Flynn, Matt	Released Signed
0,12,2013	000000000000	

JUNE, 2015	
6/18/2015 6/19/2015 6/19/2015	Stokes, Logan Brown, Malcom Davis, Fred
JULY, 2015 7/23/2015 7/27/2015	D'Orazio, Zach Brown, Tarell
AUGUST, 20	15
8/1/2015 8/1/2015 8/1/2015 8/3/2015 8/3/2015 8/3/2015 8/4/2015 8/4/2015 8/4/2015 8/4/2015 8/4/2015 8/4/2015 8/4/2015 8/6/2015 8/10/2015 8/10/2015 8/10/2015 8/10/2015 8/10/2015 8/10/2015 8/10/2015 8/10/2015 8/11/2015 8/11/2015 8/12/2015 8/18/2015 8/18/2015 8/18/2015 8/18/2015 8/25/2015 8/25/2015 8/25/2015 8/25/2015 8/25/2015 8/27/2015 8/27/2015 8/31/2015 8/31/2015 8/31/2015 8/31/2015 8/31/2015 8/31/2015 8/31/2015 8/31/2015 8/31/2015	Cox, Derek Green, Justin Lynch, DJ Gunn, Harland Hughes, Kevin Taylor, Vince Fort, L.J. Gordon, Cameron Kettani, Eric Pataiali'i, A.J. Derby, AJ Asper. Mark Brodine, Mason Gunn, Harland Creecy, Tony Lindley, Ryan Stokes, Logan Brodine, Mason Flynn, Matt White, Chris Groy, Ryan Wells, Matthew Gaffney, Tyler Walker, Casey Cleveland, Asante Devey, Jordan Fort, L.J. Martin, Chris Stokes, Logan Lynch, D.J. Gibson, Brandon Wayne, Reggie Kettani, Eric Tyms, Brian Williams, Michael Jean, Jimmy Asper. Mark Gordon, Cameron Johnson, Antonio Bequette, Jake Boyce, Josh Krause, Jonathan Mundine, Jimmay Vellano, Joe Watson, Dekoda
SEPTEMBER	
9/1/2015 9/1/2015 9/1/2015 9/1/2015 9/1/2015 9/1/2015 9/1/2015 9/4/2015 9/4/2015 9/4/2015 9/4/2015 9/4/2015 9/4/2015 9/4/2015 9/4/2015 9/4/2015 9/4/2015 9/4/2015 9/4/2015 9/5/2015 9/5/2015 9/5/2015 9/5/2015	Saunders, Jalen Daniels, DaVaris Fletcher, Dane Jones, Chris Develin, James Roberts, Darryl Barker, Chris Lynch, D.J. Coleman, Justin Bequette, Jake Creecy, Tony D'Orazio, Zach Daniels, DaVaris Groy, Ryan Hauptmann, Caylin Lindley, Ryan Martin, Chris Morris, James Pataiali'i, A.J. Walker, Casey Cleveland, Asante Coleman, Justin Dickson, Xzavier Fleming, Darius Gray, Jonas King, Brandon McClain, Robert Moore, Zach

Released Signed/Draft Choice Released

Signed Signed

Released Released Released Claimed off Waivers (ATL) Released Released Signed Signed Signed Signed Placed on Reserve/Injured Signed Signed Released Signed Signed Signed Released Released Released Acquired Via Trade (CHI) Traded to Chicago Placed on Reserve/Injured Signed Acquired Via Trade (SF) Traded to San Francisco Released Claimed off Waivers (MIA) Released Signed Placed on Reserve/Injured Signed Released Placed on Reserve/Injured Acquired via Trade (DET) Released Released Released Released Placed on Reserve/Injured Released Released Released Released Released

Acquired via Trade (NO) Claimed off Waivers (MIN) Placed on Reserve/P.U.P. Placed on Reserve/P.U.P. Placed on Reserve/Injured Placed on Reserve/Injured Released Released Signed Released from Reserve/Injured Released Released

Released



2015 TRANSACTIONS

SEPTEMBER, 2015 (continued)

SEPTEMBER,	2015 (continued)
9/5/2015	Saunders, Jalen
9/5/2015	Swanson, Daxton
9/5/2015	Wayne, Reggie
9/5/2015	LaFell, Brandon
9/6/2015	Thornton, Khyri
9/6/2015	Fleming, Cameron Barker, Chris
9/7/2015	Barker, Chris
9/7/2015	Clausell, Blaine
9/7/2015	Cleveland, Asante
9/7/2015	Dickson, Xzavier
9/7/2015	Fleming,, Darius
9/7/2015	King, Brandon
9/7/2015	Palmer, Nathan Staten, Jimmy
9/7/2015	
9/7/2015	Swanson, Daxton
9/7/2015	Thompkins, Kenbrell
9/8/2015	Fleming, Cameron
9/8/2015	Dickson, Xzavier
9/9/2015	Coleman, Justin
9/9/2015	Stork, Bryan
5,5,2015	otony biyan
9/9/2015	Singleton, Alex
9/9/2015	Barker, Chris
9/12/2015	Martin, Eric
9/15/2015	Harper, Chris
9/16/2015	Watson, Dekoda
9/16/2015	Martin, Eric
9/16/2015	Singleton, Alex
9/16/2015	Staten, Jimmy
9/17/2015	Martin, Keshawn
9/17/2015	Thornton, Khyri
9/17/2015	
9/18/2015	Harper, Chris Staten, Jimmy
9/18/2015	Palmer, Nathan
9/19/2015	Barker, Chris
9/19/2015	Thornton, Khyri
9/19/2015	Staten, Jimmy
9/19/2015	Swanson, Daxton
9/25/2015	Vellano, Joe
9/25/2015	Martin, Eric Bostic, Jonathan
9/29/2015	Bostic, Jonathan
9/29/2015	Cadet, Travaris
9/30/2015	Watson, Dekoda
9/30/2015	Barker, Chris
9/30/2015	Thompkins, Kenbrell
9/30/2015	Vellano, Joe
OCTOBER, 20	
10/1/2015	Hicks, Akiem
10/1/2015	Hoomanawanui, M.
10/1/2015	Thornton, Khyri
10/1/2015	Dixon, Brandon
10/1/2015	Hickey, Sean
10/1/2015	Hill, Austin
10/1/2015	Martin, Eric
10/9/2015	Barker, Chris
10/9/2015	Hickey, Sean
10/10/2015	King Brandon

Solder, Nate

Brown, Tarell

Iosefa, Joey

King, Brandon

Fletcher, Bradley

Melvin, Rashaan

Fleming, Cameron

Williams, Brennan

Thornton, Khyri

LaFell, Brandon

Raven Sr., Flovd

Ventrone, Ross

Dixon, Brandon

Johnson, Rufus

Stork, Bryan

Lewis, Dion

Hill, Austin

Martin, Eric

Wendell, Ryan

Milton, Keavon

Wilson, Torrian

Raven, Sr, Floyd

Thomas, Robert

McDonald, Dewey

Williams, Brennan

10/10/2015

10/10/2015

10/14/2015

10/14/2015 10/17/2015

10/17/2015

10/20/2015

10/21/2015

10/22/2015

10/22/2015

10/24/2015

10/28/2015

10/28/2015

10/28/2015

10/28/2015

10/28/2015

NOVEMBER, 2015

11/7/2015 11/7/2015

11/9/2015

11/10/2015

11/10/2015

11/10/2015

11/10/2015

11/12/2015

11/12/2015

Released Released Released Placed on Reserve/P.U.P. Claimed off Waivers (GB) Released Signed to the practice squad Released from the practice squad Signed off Seattle practice squad Placed on Reserve/Injured (designated to return) Signed to the practice squad Released from the practice squad Released Released Sianed Signed to the practice squad Released from the practice squad Released from the practice squad Acquired via Trade (HOU) Released Signed to the practice squad Signed to the practice squad Released from the practice squad Signed to the practice squad Signed to the practice squad Released from the practice squad Released from the practice squad Signed to the practice squad Released from the practice squad Acquired via Trade (CHI) Released Released Released from the practice squad Released from the practice squad Released from the practice squad Acquired via Trade (NO) Traded to New Orleans Signed from the practice squad

Signed to the practice squad Signed to the practice squad Signed to the practice squad Signed to the practice squad Signed to the practice squad Released from the practice squad Signed from the practice squad Released Placed on Reserve/Injured Claimed off Waivers (BAL) Signed from the practice squad Placed on Reserve/Injured Signed to the practice squad Signed to the practice squad Released Released from the practice squad Activated to the 53-man roster Signed to the practice squad Signed to the practice squad Released from the practice squad Claimed off Waivers (IND) Placed on Reserve/Illness

Activated to the 53-man roster Placed on Reserve/Injured Placed on Reserve/Injured Signed to the practice squad Signed to the practice squad Released from the practice squad Released from the practice squad Signed from the practice squad Signed to the practice squad

NOVEMBER, 2015 (continued)

11/12/2015	McDonald, Dewey
11/14/2015	Barker, Chris
11/14/2015	McDonald, Dewey
11/17/2015	Harper, Chris
11/17/2015	Barker, Chris
11/18/2015	Fauria, Joseph
11/18/2015	Greenwood, Chris
11/18/2015	Vereen, Brock
11/18/2015 11/19/2015 11/19/2015 11/26/2015 11/26/2015 11/27/2015 11/28/2015 11/28/2015 11/28/2015 11/28/2015 11/30/2015	McDonald, Dewey Barker, Chris Clausell, Blaine Dobson, Aaron McDonald, Dewey Martin, Eric Cleveland, Asante Fleming, Darius McDonald, Dewey Harper, Chris

DECEMBER, 2015

12/1/2015 12/1/2015 Johnson, Damaris Williams, Trey Flowers, Trey 12/1/2015 12/1/2015 Hill, Austin 12/2/2015 Harper, Chris 12/2/2015 Quarles, Kelcy 12/9/2015 Melvin, Rashaan 12/9/2015 Fauria, Joesph 12/9/2015 Johnson, Leonard 12/9/2015 Martin, Eric Williams, Trey 12/10/2015 Melvin, Rashaan 12/10/2015 12/10/2015 Greenwood, Chris 12/12/2015 Martin, Eric 12/12/2015 Williams, Trey 12/15/2015 Easley, Dominique 12/15/2015 Ball, Montee 12/15/2015 12/15/2015 Carter, DeAndre Hill, Austin 12/15/2015 Quarles, Kelcy 12/16/2015 Kitchen, Ishmaa'ily 12/16/2015 Snyder, Kevin 12/16/2015 Williams, Trey 12/16/2015 Blount, LeGarrette 12/16/2015 Johnson, Damaris 12/17/2015 Hankerson, Leonard 12/17/2015 Waddle, LaAdrian 12/19/2015 Iosefa, Joey 12/19/2015 Martin, Eric 12/22/2015 Jackson, Steven 12/22/2015 Kitchen, Ishmaa'ily 12/25/2015 Hill, Troy 12/25/2015 Cleveland, Asante 12/26/2015 Harper, Chris 12/26/2015 Hankerson, Leonard 12/28/2015 Iosefa, Joey Watson, Dekoda 12/29/2015 12/30/2015 Kitchen, Ishmaa'ily 12/30/2015 Hill, Troy 12/30/2015 Iosefa, Joey

Released

Released

Signed from the practice squad Signed to the practice squad Signed from the practice squad Released Signed to the practice squad Signed to the practice squad Signed to the practice squad Released from the practice squad Signed to the practice squad Released from the practice squad Placed on Reserve/Injured Signed Released Signed from the practice squad Signed from the practice squad Released

Signed Claimed of Waivers (DAL) Placed on Reserve/Injured Signed to the practice squad Signed to the practice squad Signed to the practice squad Released Released from the practice squad Signed Signed to the practice squad Released Signed to the practice squad Released from the practice squad Signed from the practice squad Signed to the practice squad Placed on Reserve/Injured Signed to the practice squad Signed to the practice squad Released from the practice squad Released from the practice squad Signed Signed to the practice squad Released from the practice squad Placed on Reserve/Injured Released Claimed of Waivers (ATL) Claimed off Waivers (DET) Signed from the practice squad Released Signed Released Claimed off Waivers (CIN) Released Signed from the practice squad Released Released Signed Signed Released

Signed to the practice squad

JANUARY, 2016

1/12/2016	Thompson, Cedric
1/12/2016	Worton, J.J.
1/12/2016	Carter, DeAndre
1/13/2016	Carter, DeAndre
1/13/2016	Wilson, Torrian
1/19/2016	Mayo, Jerod
1/23/2016	Snyder, Kevin

Signed to the practice squad Signed to the practice squad Released from the practice squad Signed to the practice squad Released from the practice squad Placed on Reserve/Injured Signed from the practice squad






TWO DECADES OF SUCCESS

Since purchasing the New England Patriots in 1994, Robert Kraft has won twice as many championships as any other team over that span.

SUPER BOWL CHAMPIONSHIPS SINCE 1994
New England Patriots
Denver Broncos
Baltimore Ravens
Green Bay Packers2
Pittsburgh Steelers2
N.Y. Giants



ALL-TIME POSTSEASON WINS BY AN OWNER

Robert Kraft has a	25 career postseason wins, the third-most in NFL history.
WINS	OWNERSHIP
34	The Rooney Family, Pittsburgh (1933-present)
32	Green Bay Packers (1919-present)
25	Robert Kraft, New England (1994-present)
24	The Mara Family, N.Y. Giants (1925-present)
22	Eddie DeBartolo, Jr., San Francisco (1977-1999)
21	Al Davis, Oakland/Los Angeles (1972-2011)
21	Pat Bowlen, Denver (1984-2015)

FASTEST TO 250 WINS

Robert Kraft reached 250 career wins in his 368th game, tying the Halas family for the fewest games to reach 250 wins. [Among privately owned teams]

(Among privately owned	locarnoj	
OWNER	TEAM	GAMES TO 250 WINS
Robert Kraft	New England	368
Halas Family	Chicago	368

WINNING TRADITION Kraft's winning percentage with the Patriots (.682) since taking over the

team in 1994 is the highest among all owners/ownership groups with at least 200 wins (regular and postseason) with one team. He is just one of five owners with at least 200 wins and a winning percentage over .600.

			-
OWNER	TEAM	YEARS	WINNING PCT.
Robert Kraft	Patriots	1994-present	.682
Eddie DeBartolo, Jr.	49ers	1977-1999	.636
Clint Murchison, Jr.	Cowboys	1960-1983	.634
Pat Bowlen	Denver	1984-2015	.612
Joe Robbie	Dolphins	1966-1989	.609

SEVEN CONFERENCE TITLES ARE TIED FOR MOST OF ANY NFL OWNER IN SUPER BOWL ERA

The 2014 AFC Championship was the seventh conference championship for Robert Kraft, setting a new NFL record for most conference championships as an owner. Denver's Pat Bowlen matched Kraft's total with the 2015 AFC Title. MOST CONFERENCE CHAMPIONSHIPS BY AN OWNER IN SUPER BOWL ERA

OWNER	TEAM	#	SEASONS	SUPER BOWL APPEARANCES
Robert Kraft	New England	7	1996, 2001, 2003, 2004, 2007, 2011, 2014	XXXI, XXXVI, XXXVIII, XXXIX, XLII, XLVI, XLIX
Pat Bowlen	Denver	7	1986, 1987, 1989, 1997, 1998, 2013, 20	015 XXI, XXII, XXIV, XXXII, XXXIII, XLVIII, 50
Jack Kent Cooke	Washington	5	1972, 1982, 1983, 1987, 1991	VII, XVII, XVIII, XXII, XXVI
Al Davis	Oakland/L.A. Raiders	5	1967, 1976, 1980, 1983, 2002	II, XI, XV, XVIII, XXXVII
Eddie DeBartolo	San Francisco	5	1981, 1984, 1988, 1989, 1994	XVI, XIX, XXIII, XXIV, XXIX
Clint Murchison	Dallas	5	1970, 1971, 1975, 1977, 1978	V, VI, X, XII, XIII
Packers Stockholders	Green Bay	5	1966, 1967, 1996, 1997, 2010	I, II, XXXI, XXXII, XLV
Joe Robbie	Miami	5	1971, 1972, 1973, 1982, 1984	VI, VII, VIII, XVII, XIX
Art Rooney	Pittsburgh	4	1974, 1975, 1978, 1979	IX, X, XII, XIV
Dan Rooney	Pittsburgh	4	1995, 2005, 2008, 2010	XXX, XL, XLIII, XLV
Ralph Wilson	Buffalo	4	1990, 1991, 1992, 1993	XXV, XXVI, XXVII, XXVIII
Max Winter	Minnesota	4	1969, 1973, 1974, 1976	IV, VII, IX, XI
Georgia Frontiere	L.A./St. Louis Rams	З	1979, 1999, 2001	XIV, XXXIV, XXXVI
Jerry Jones	Dalías	З	1992, 1993, 1995	XXXVII, XXXVIII, XXX
Wellington Mara	N.Y. Giants	З	1986, 1990, 2000	XXI, XXV, XXXV

PLAYOFF SEASONS SINCE 1994

Since Robert Kraft purchased the team in 1994, the New England Patriots have qualified for the playoffs 17 times, tied for the most of any NFL team.

OWNER	TEAM	PLAYOFF SEASONS
Robert Kraft	New England	17
Packers Shareholders	Green Bay	235371050170853
Robert and Jim Irsay	Indianapolis	16
Rooney Family	Pittsburgh	14
Jeffrey Lurie	Philadelphia	12
Bowlen Family	Denver	12

PLAYOFF GAMES SINCE 1994

Since Robert Kraft purchased the team in 1994, the New England Patriots have played in an NFL-high 38 postseason games.

navo playou in annu Eriigii oo p	gannoon gannoon	
WNER	TEAM	PLAYOFF GAMES
Robert Kraft	New England	38
Packers Shareholders	Green Bay	\$\$\$\$\$\$ (2,5,33) \$\$
Rooney Family	Pittsburgh	30
Robert and Jim Irsay	Indianapolis	29
Jeffery Lurie	Philadelphia	23
Art Modell and Steve Bisciotti	Baltimore	23.4
Bowlen Family	Denver	23

15





PATRIOTS IN THE PLAYOFFS

The Patriots have qualified for the playoffs 23 times in their 56-year history. Seventeen of those playoff berths have come in the 22 seasons since Robert Kraft purchased the team in 1994, a dramatic contrast to the six total playoff berths the team earned in its first 34 years of existence. The Patriots have won 18 division crowns, including 13 in the last 15 seasons, and have qualified as a Wild Card team four times (1976, 1985, 1994 and 1998). The Patriots also qualified for the playoffs in 1982 during the strike season.

PATRIOTS PLAYOFF SEASONS (23) How Qualified Sood Decond

FATRIOTS FLATOFF SLASONS (ES)				
Year	How Qualified	Seed	Record	Result
2015	Division Champions	2	1-1	AFC Championship Game
2014	Division Champions	1	3-0	Super Bowl Champions
2013	Division Champions	2	1-1	AFC Championship Game
2012	Division Champions	2	1-1	AFC Championship Game
2011	Division Champions	1	2-1	AFC Champions
2010	Division Champions	1	O-1	AFC Divisional Round
2009	Division Champions	З	O-1	Wild Card Round
2007	Division Champions	1	2-1	AFC Champions
2006	Division Champions	4	2-1	AFC Championship Game
2005	Division Champions	4	1-1	AFC Divisional Round
2004	Division Champions	2	3-0	Super Bowl Champions
2003	Division Champions	1	3-0	Super Bowl Champions
2001	Division Champions	2	3-0	Super Bowl Champions
1998	Wild Card	6	O-1	Wild Card Round
1997	Division Champions	З	1-1	AFC Divisional Round
1996	Division Champions	2	2-1	AFC Champions
1994	Wild Card	5	O-1	Wild Card Round
1986	Division Champions	З	O-1	AFC Divisional Round
1985	Wild Card	5	3-1	AFC Champions
1982*	16-Team Format	7	O-1	First Round
1978	Division Champions	2	O-1	AFC Divisional Round
1976	Wild Card	4	O-1	AFC Divisional Round
<u>1963</u>	Division Champions	-	1-1	AFL Championship Game
* C+:! V-	* Ctrike Veen 00.10 Decend			

*-Strike Year

16

MOST PLAYOFF WINS IN A DECADE

The Patriots won 14 playoff games in the decade from 2000-09, tying the 1970s Pittsburgh Steelers and Dallas Cowboys for the most playoff victories by any NFL team in either the 1930s, 1940s, 1950s, 1960s, 1970s, 1980s, 1990s or 2000s.

MOST PLAYOFF VICTORIES IN A DECADE

Team	Decade	Playoff Wi	ns Championships	
New England	2000s	14	2001, 2003, 2004	
Dallas	1970s	14	1971, 1977	
Pittsburgh	1970s	14	1974, 1975, 1978, 1979	
San Francisco	1980s	13	1981, 1984, 1988, 1989	
Dallas	1990s	12	1992, 1993, 1995	
Washington	1980s	11	1982, 1987	
Buffalo	1990s	10	-	
Pittsburgh	2000s	10	2005, 2008	
Green Bay	1960s	9 '	1961, 1962, 1965, 1966, 1967	
Green Bay	1990s	9	1996	

SUSTAINED PLAYOFF SUCCESS

The Patriots won 11 playoff games from 2003-07, tying the NFL's highest playoff victory total over a five-season span. New England won three playoff games in 2003, three in 2004, one in 2005, two in 2006 and two in 2007. MOST PLAYOFE VICTORIES IN A FIVE-YEAR SPAN

IVIUST PLAT	WUST PLATOFF VICTORIES IN A FIVE-TEAR SPAN				
Team	5-Year Span	Playoff Wins	SB Wins		
New England Patriots	2003-07	11	2		
Dallas Cowboys	1991-95	3.005115	3		
Dallas Cowboys	1992-96	11	3		
New England Patriots	2001-05	10	3		
Pittsburgh Steelers	1974-78	10	3		
Pittsburgh Steelers	1975-79	10	3		
Buffalo Bills	1990-94	3300° 9 0083	223333002		
Green Bay Packers	1993-97	9	8333552 1 53		
Baltimore Ravens	2008-12	9	. 1		
NOT THE OWNER AND ADDRESS. THE ADDRESS OF THE ADDRESS ADDR	CTURE THEFT AND AN AD MUSIC AND AD	I WAR WATER OF WAR AN AD IN THE WAY	AD THAT IS THE WAY BUT IN THE		

PATRIOTS AT HOME IN THE PLAYOFFS

The Patriots are 18-4 (.818) at home in the playoffs in their history. Twenty-one of the franchise's 22 home playoff games have taken place since Robert Kraft purchased the team 22 years ago. After Kraft bought the team, the Patriots won 11 consecutive home playoff games before experiencing a home loss.

PATRIOTS AT HOME IN THE PLAYOFFS (18-4)

	FATRICI 3 AT HOIVE		FF3[10-4]	
Date	Round	Opponent	W/L	<u>Score</u>
01/16/16	AFC Divisional	Kansas City	Ŵ	27-20
01/18/15	AFC Championship	Indianapolis	W	45-7
01/10/15	AFC Divisional	Baltimore	W	35-31
01/11/14	AFC Divisional	Indianapolis	W	43-22
01/20/13	AFC Championship	Baltimore	L	13-28
01/13/13	AFC Divisional	Houston	W	41-28
01/22/12	AFC Championship	Baltimore	W	23-20
01/14/12	AFC Divisional	Denver	W	45-10
01/16/11	AFC Divisional	N.Y. Jets	L	21-28
01/10/10	AFC Wild Card	Baltimore	L	14-33
01/20/08	AFC Championship	San Diego	W	21-12
01/12/08	AFC Divisional	Jacksonville	W	31-20
01/07/07	AFC Wild Card	N.Y. Jets	W	37-16
01/07/06	AFC Wild Card	Jacksonville	W	28-3
01/16/05	AFC Divisional	Indianapolis	W	20-3
01/18/04	AFC Championship	Indianapolis	W	24-14
01/10/04	AFC Divisional	Tennessee	W	17-14
01/19/02	AFC Divisional	Oakland	W	16-13 (OT)
12/28/97	AFC Wild Card	Miami	W	17-3
01/12/97	AFC Championship	Jacksonville	W	20-6
01/05/97	AFC Divisional	Pittsburgh	W	28-3
12/31/78	AFC Divisional	Houston	L	14-31

PATRIOTS AT HOME IN THE PLAYOFFS

NELLONGEST CONSECUTIVE HOME DLAVOEE WINNING STDEAKS

Team	Wins	Seasons
Green Bay Packers	13	1939-2001
New England Patriots	11	1996-2008
Buffalo Bills	9	1988-1995
Washington Redskins	8	1942-1983

HOME DOMINAN

The Patriots have an 18-4 (.818) all-time record in home playoff games. The Patriots' .818 winning percentage at home in the postseason is second among teams with at least 10 home playoff games.

TEAM	RECORD	PCT.
Seattle	11-2	.846
New England	18-4	.818
Oakland	19-5	.792
Green Bay	17-5	.773
Denver	17-5	.773
Buffalo	10-3	.769
Washington	13-5	.722
Dallas	20-8	.714

²⁹⁻¹⁹ Record





PATRIOTS IN THE WILD CARD ROUND

PATRIOTS WILD CARD PLAYOFF RESULTS (4-4)				
Date	Round	Opponent	W/L	Score
01/10/10	AFC Wild Card	Baltimore	Ĺ	14-33
01/07/07	AFC Wild Card	N.Y. Jets	W	37-16
01/07/06	AFC Wild Card	Jacksonville	W	28-3
01/03/99	AFC Wild Card	at Jacksonville	L	10-25
12/28/97	AFC Wild Card	Miami	W	17-3
01/01/95	AFC Wild Card	at Cleveland	L	13-20
12/28/85	AFC Wild Card	at N.Y. Jets	W	26-14
01/08/83*	First Round	at Miami	L	13-28
*16-Team Fo	rmat			

PATRIOTS IN THE DIVISIONAL ROUND AND CONFERENCE TITLE GAME

The Patriots have compiled a 13-6 all-time record in divisional playoff games, and are 8-4 in the conference title game.

PATRIOTS DIVISIONAL PLAYOFF RESULTS (13-6)				
Date	Round	Opponent	W/L	Score
01/16/16	AFC Divisional	Kansas City	W	27-20
01/10/15	AFC Divisional	Baltimore	W	35-31
01/11/14	AFC Divisional	Indianapolis	W	43-22
01/13/13	AFC Divisional	Houston	W	41-28
01/14/12	AFC Divisional	Denver	W	45-10
01/16/11	AFC Divisional	N.Y. Jets	L	21-28
01/12/08	AFC Divisional	Jacksonville	W	31-20
01/14/07	AFC Divisional	at San Diego	W	24-21
01/14/06	AFC Divisional	at Denver	L	13-27
01/16/05	AFC Divisional	Indianapolis	W	20-3
01/10/04	AFC Divisional	Tennessee	W	17-14
01/19/02	AFC Divisional	Oakland	W	16-13 (OT)
01/03/98	AFC Divisional	at Pittsburgh	L	6-7
01/05/97	AFC Divisional	Pittsburgh	W	28-3
01/04/87	AFC Divisional	at Denver	L	17-22
01/05/86	AFC Divisional	at L.A. Raiders	W	27-20
12/31/78	AFC Divisional	Houston	L	14-31
12/18/76	AFC Divisional	at Oakland	L	21-24
12/28/63	AFC Divisional	at Buffalo	W	26-8
PA	TRIOTS AFC CHAMPI	ONSHIP GAME F		8-4)
Date	Round	Opponent	W/L	Score
01/24/16	AFC Championship	at Denver	L	18-20
01/18/15	AFC Championship	Indianapolis	W	45-7
01/29/14	AFC Championship	at Denver	L	16-26
01/20/13	AFC Championship	Baltimore	L	13-28
01/22/12	AFC Championship	Baltimore	W	23-20
01/20/08	AFC Championship	San Diego	W	21-12
01/21/07	AFC Championship	at Indianapolis	L	34-38
01/23/05	AFC Championship	at Pittsburgh	W	41-27
01/18/04	AFC Championship	Indianapolis	W	24-14
01/27/02	AFC Championship	at Pittsburgh	W	24-17
01/12/97	AFC Championship	Jacksonville	W	20-6
01/12/86	AFC Championship	at Miami	W	31-14

PATRIOTS IN THE SUPER BOWL

PATRIOTS SUPER BOWL RESULTS (4-4)				
Date	Super Bowl	Opponent	W/L	Score
02/01/15	Super Bowl XLIX	Seattle	W	28-24
02/05/12	Super Bowl XLVI	N.Y. Giants	355133	17-21
02/03/08	Super Bowl XLI	N.Y. Giants	S L S	14-17
02/06/05	Super Bowl XXXIX	Philadelphia	W	24-21
02/01/04	Super Bowl XXXVIII	Carolina	W	32-29
02/03/02	Super Bowl XXXVI	St. Louis	W	20-17
01/26/96	Super Bowl XXXI	Green Bay	S S LA S	21-35
01/26/86	Super Bowl XX	Chicago	es Liv	10-46

WRAPPING IT UP

The Patriots clinched the division after a 27-6 win at Houston (12/13/15) followed by a Miami loss to the New York Giants.

	PATRIOTS	DIVISION-C	LINCHING	GAIVIES	
Year	Date Clinched	Opp.	Score	Record	2nd Place
2015	12/13/15	at HOU	27-6	12-4	NYJ (10-6)
2014	12/14/14	MIA	41-13	12-4	BUF (9-7)
2013	12/15/13	at BAL	41-7	12-4	NYJ (8-8)
2012	12/02/12	at MIA	23-16	12-4	MIA (7-9)
2011	12/18/11	at DEN	41-23	13-3	NYJ (8-8)
2010	12/26/10	at BUF	34-3	14-2	NYJ (11-5)
2009	12/27/09	JAX	35-7	10-6	NYJ (9-7)
2007	11/25/07	PHI	31-28	16-0	BUF (7-9)
2006	12/24/06	at JAX	24-21	12-4	NYJ (10-6)
2005	12/17/05	TB	28-0	10-6	MIA (9-7)
2004	12/12/04	CIN	35-28	14-2	NYJ (10-6)
2003	12/07/03	MIA	12-0	14-2	MIA (10-6)
2001	01/06/02@	at CAR	38-6	11-5	MIA (11-5)
1997	12/22/97@	at MIA	14-12	10-6	MIA (9-7)
1996	12/15/96	at DAL	6-12	11-5	BUF (10-6)
1986	12/22/86@	at MIA	34-27	11-5	NYJ (10-6)
1978	12/10/78	BUF	26-24	11-5	MIA (11-5)
1963	12/28/63*	at BUF	26-8	7-6-1	BUF (7-6-1)
@Season F	inale				

©Season Finale ∗Division dooidir

*Division-deciding AFL playoff in Buffalo, N.Y.

TITLE TOWN

The Patriots have now won the AFC East for seven straight seasons, besting the five straight the team won from 2003-07 for the longest streak in AFC East division history. The Patriots have won 13 of the last 15 division crowns. The Patriots have won 15 division titles in the 22 seasons since Robert Kraft bought the team in 1994.

MOST CONSECUTIVE AFC EAST TITLES

Team	Streak	Years
New England Pati	riots 7	2009-15
New England Pati	riots 5	2003-07
Buffalo Bills	4	1988-91
Miami Dolphins	4	1981, 1983-85*
Miami Dolphins	4	1971-74
Baltimore Colts	3	1975-77
Buffalo Bills	3	1964-66@
*Due to 1982 str	ike, the NFL played just a nine-g	ame season and the stand-

ings were not divided into divisions that season. @AFL

The Patriots join the Los Angeles Rams (1973-79) as the only teams to win seven straight division titles. won seven straight NFC West titles.

MOST CONSECUTIVE DIVISION TITLES			
Team	Division	Titles	Years
New England Patriots	AFC East	7	2009-15
Los Angeles Rams	NFC West	7	1973-79
Pittsburgh Steelers	AFC Central	6	1974-79
Minnesota Vikings	NFC Central	6	1973-78
Dallas Cowboys	NFL Capitol/NFC East	6	1966-71
Cleveland Browns	American/Eastern Conf.	6	1950-55
New England Patriots	AFC East	5	2003-07
Denver Broncos	AFC West	5	2011-15
Indianapolis Colts	AFC South	5	2003-07
Dallas Cowboys	NFC East	5	1992-96
San Francisco 49ers	NFC West	5	1986-90
Chicago Bears	NFC Central	5	1984-88
Oakland Raiders	AFC West	5	1972-76





ALL-TIME PLAYOFF RESULTS

The Patriots have compiled a 29-19 record in their 48 playoff games and their .604 playoff winning percentage is tied for the second-best in NFL history among teams that have played at least 15 playoff games. PATRIOTS PLAYOFF RECORD BY ROUND

ATRIOTS PLAYOFF RECORD BY ROUND			
<u>Round</u>	Record		
First Round*	O-1		
Wild Card Round	4-3		
Divisional Round	13-6		
AFC Championship	8-4		
AFL Championship	O-1		
Super Bowl	4-4		
Total	29-19		
*1982 Strike Season			

ALL-TIME BEST NFL PLAYOFF RECORDS

(Minimum 15 Postseason Games)			
Team	Wins	Losses	Win Pct.
Baltimore Ravens	15	8	.652
New England/Boston Patriots	29	19	.604
Green Bay Packers	32	21	.604
San Francisco 49ers	30	20	.600
Carolina Panthers	9	6	.600
Pittsburgh Steelers	34	23	.596
Oakland/L.A. Raiders	25	18	.581
Dallas Cowboys	34	26	.567
MOST POSTSEA	SON WIN	IS ALL-TIME	
<u>Team</u>		Wins	
Dallas Cowboys		34	
Pittsburgh Steele	rs	34	
Green Bay Packe	rs	32	
San Francisco 49	Jers	30	

PATRIOTS PLAYOFF TRENDS

29

25

New England Patriots

Oakland Raiders

18

PATRIOTS PLAYOFF TRENDS (SINCE 1970 NF	L MERGER)
All-Time (28-18)	Record
vs. AFC	24-14
vs. NFC	4-4
Home	18-4
Away	6-10
Leading at Halftime	21-4
Trailing at Halftime	4-12
Tied at Halftime	3-2
Leading After 3 Quarters	21-4
Tied After 3 Quarters	3-0
Trailing After 3 Quarters	4-14
Decided by 7 Points or Fewer	12-9
Decided by 3 Points or Fewer	7-3
When Scoring First	21-7
When Not Scoring First	7-11
Positive Turnover Ratio	20-1
Even Turnover Ratio	3-4
Negative Turnover Ratio	5-13
Winning or Even Penalty Ratio	21-3
Losing Penalty Ratio	7-15
With a 100-Yard Rusher	9-0
Without a 100-Yard Rusher	19-18
With a 100-Yard Receiver	13-6
Without a 100-Yard Receiver	15-12
When Allowing a 100-Yard Rusher	4-5
When Not Allowing a 100-Yard Rusher	24-13
When Allowing a 100-Yard Receiver	7-8
When Not Allowing a 100-Yard Receiver	21-10
With a 300-Yard Passer	7-3
Without a 300-Yard Passer	21-15
Allowing a 300-Yard Passer	6-2
Not Allowing a 300-Yard Passer	22-16
122100000000000000000000000000000000000	Q3333333

PATRIOTS CLINCH PLAYOFF SPOT FOR 17th TIME IN KRAFT'S 22 YEARS OF OWNERSHIP

New England has now qualified for the playoffs 23 times in its 56-year history. The Patriots have earned 17 of those playoff berths in the 22 seasons since Robert Kraft purchased the team in 1994. New England has won 18 division crowns overall (17 AFC East crowns) and has qualified as a Wild Card team on four occasions (1998, 1994, 1985 and 1976). The Patriots also qualified for the playoffs in 1982 as part of a 16-team tournament following a players' strike.



ANNUAL ACHIEVEMENTS

The Patriots won more than half of their games for the 15th straight year with a 12-4 record in 2015. They are the first team to win more than half of their games in 15 straight seasons since free agency began in 1993.

The Patriots are the third team to win more than half of their games in 15 straight seasons since the 1970 AFL-NFL merger, joining the 49ers (16 straight from 1983-98) and the Cowboys (16 straight from 1970-85).

The Patriots have now won nine or more games in 19 of the 22 seasons Robert Kraft has owned the team.

MOST CONSECUTIVE WINNING SEASONS (SINCE 1970 NFL MERGER)

Team	Winning Seasons
San Francisco 49ers (1983-98)	16
Dallas Cowboys (1970-85)	16
New England Patriots (2001-15)	15
Oakland Raiders (1970-80)	11



PATRIOTS NEAR THE TOP WITH 30 WINNING SEASONS SINCE THE NFL MERGER

The Patriots have 30 winning seasons since the 1970 merger. MOST WINNING SEASONS SINCE THE 1970 MERGER

MOST WINNING SEASONS SI	NCE THE 1970 MER
Pittsburgh	33
New England	30
Dallas	30
Miami	29
Denver	28
Minnesota	28
San Francisco	26





2015 AFC EAST CHAMPIONS

The Patriots claimed the AFC East Division title for the seventh consecutive season and for the 15th time under Robert Kraft. Δ

DIVISION CHAMPIONSHIPS SINCE 19	<u>19</u> 2
New England Patriots	15
Pittsburgh Steelers	11
Green Bay Packers	11
Indianapolis Colts	10

FIVE STRAIGHT CONFERENCE CHAMPIONSHIP GAMES

The Patriots advanced to the AFC Championship for the fifth striaght season in 2015, joining Oakland as the only teams to reach five straight conference championship games.

NFL TEAMS WITH AT LEAST THREE CONSECUTIVE CONFERENCE CHAMPIONSHIP GAME APPEARANCES SINCE 1970 MERGER

Team	Years	Results
New England Patriots	(5) 2011-2015	(2-3) W, L, L,W, L
Oakland Raiders	(5) 1973-1977	(1-4) L, L, L, W, L
Philadelphia Eagles	(4) 2001-2004	(1-3) L, L, L, W
Buffalo Bills	(4) 1990-1993	(4-0) W, W, W, W
Dallas Cowboys	(4) 1970-1973	(2-2) W, W, L, L
Dallas Cowboys	(4) 1992-1995	(3-1) W, W, L, W
San Francisco 49ers	(3) 2011-2013	(1-2) L, W, L
Dallas Cowboys	(3) 1980-1982	(O-3) L, L, L
Green Bay Packers	(3) 1995-1997	(2-1) L, W, W
Miami Dolphins	(3) 1971-1973	(3-0) Ŵ, W, W
Pittsburgh Steelers	(3) 1974-1976	(2-1) W, W, L
San Francisco 49ers	(3) 1992-1994	(1-2) L, L, W
San Francisco 49ers	(3) 1988-1990	(2-1) W, W, L
St. Louis Rams	(3) 1974-1976	` (Ó-3) L, L, L

PATRIOTS EARN ANOTHER BYE

The Patriots secured a first round playoff bye in 2015 for the 10th time since 2001—a feat unmatched by any team in the NFL in the last 15 years.

MOST SEASONS EARNING A BYE SINCE 2001

New England																						
Denver																						5
Chicago																						4
Pittsburgh .																						4
Seattle																						З
Atlanta																						З
Indianapolis.																						З
Philadelphia.																						З
Philadelphia.	·	·	·	·	·	·	·	·	·	·	·	·	·	·	·	·	·	·	·	·	·	3

NFL MARK FOR MOST FIRST-ROUND BYES

The Patriots earned a first-round bye in the 2015 NFL playoffs and lead the NFL with 11 first-round byes since the current NFL playoff format was instituted in 1990. The Patriots earned a first-round bye for the sixth consecutive season, becoming the first team in NFL history to do so. Dallas and San Francisco earned four straight byes from 1992 through 1995. MOST SEASONS EARNING A BYE SINCE 12-TEAM PLAYOFF FORMAT IN 1990

)
5
ł
ł.
3
3
3

PATRIOTS WIN 10+ FOR THE 13th STRAIGHT YEAR

New England reached at least 10 regular-season wins for the 12th consecutive season in 2014. San Francisco (16) is the only other team to accomplish the feat.

MOST SEASONS OF 10+ WINS SINCE 2001

leam	Years	Consecutive Seasons	<u>Nith 10+ Wins</u>
San Francisco	1983-199	98 16	
New England	2003-15	13	
Indianapolis	2002-10	9	

PATRIOTS WIN 12+ FOR THE 6th STRAIGHT YFAR

New England reached at least 12 regular-season wins for the sixth consecutive season in 2015. It is the 10th time in team history that the team has won at least 12 games in a season and the sixth straight season with at least 12 wins.

CONSECUTIVE SEASONS OF 12+ WINS SINCE 1970 MERGER s With 10+ Wins

Team	Years	<u>Consecutive Seasons</u>
Indianapolis	2003-09	7
New England	2010-15	6
Dallas	1992-95	4

12+	V	V	IN	SI	E/	4	50	וכ	N	S	S	I	1	CE	1	9	7	0	ľ	V	Е	R	GER	
San Francisco	۰.																					.'	13	
Dallas																						.'	11	
Denver																						.'	11	
New England.																						. 1	10	
Pittsburgh																							9	
Indianapolis .																							8	

MOST 9-WIN SEASONS SINCE 2001

The Patriots are the only team in the NFL to have recorded nine or more wins in each of the last 15 seasons.

MOST SEASONS OF 9+ WINS SINCE 2	001
New England	
Indianapolis	12
Green Bay	11
Pittsburgh	11
Baltimore	10
Philadelphia	10

ALL-TIME SUPER BOWL BERTHS

New England advanced to its eighth Super Bowl in franchise history in 2014, a total that is tied with Dallas, Denver and Pittsburgh for the most Super Bowl berths

TEAM	SUPER BOWLS
New England Patriots	
Dallas Cowboys	8
Denver Broncos	8
Pittsburgh Steelers	
San Francisco 49ers	
GB, NYG, OAK, WAS, MIA .	5

Bill Belichick and Tom Brady are the winningest coach and quarterback tandem in the postseason and continued to build on their success in 2015.

Quarterback/Head Coach	Postseason wins
Bill Belichick/Tom Brady	22
Chuck Noll/Terry Bradshaw	14
Tom Landry/Roger Staubach	11





BRADY MOVES UP POSTSEASON LISTS

Tom Brady threw three touchdown passes in the 2014 AFC Divisional Playoff game vs. Baltimore (01/10/15) to move past Joe Montana (45) for the most touchdown passes in the postseason with 46. Brady had a franchise record of 367 yards against the Ravens. He became the all-time postseason passing leader in the AFC title win.

NFL ALL-TIME	LEADERS: POSTSEA	ISON TOUCHE	OWN PASSES
PLAYER	TEAM		TOUCHDOWNS
Tom Brady	New Engla	and	56
Joe Montana	San Fran./Kar Green Bay/Mi Indianapolis/ Miami	isas City	45
Brett Favre	Green Bay/ Mi	nnesota	44
Peyton Manning Dan Marino	Indianapolis/	Denver	40 32 31
	Miami		32
Kurt Warner	St. Louis/ Ar	rizona	31
Terry Bradshaw	Pittsburg	jh	30
	EADERS: POSTSEAS		
PLAYER	TEAM GAME	ON THE ADDLE	TOUCHDOWNS
Tom Brady	NE AFC-D: NE	vs. DEN '11	6
Daryle Lamonica	OAK AFC-D: OAI	K vs. HOU '69	6 6
Steve Young	OAK AFC-D: OAK SF SB: SF vs. S	SD '94	6
NFL ALL-TI	ME LEADERS: POST	SEASON PASS	ING YARDS
PLAYER	TEAM		YARDS

PLAYER	TEAM	YARDS
Tom Brady	New England	7,957
Peyton Manning	Indianapolis/Denver	7,339
Brétt Favre	Green Bay/Minnesota	5,855
Joe Montana	San Fran.7Kansas City	5,772
John Elway	Denver	4,964
Dan Marino	Miami	4,510

NFL ALL-TIME LEADERS: POSTSEASON COMPLETIONSPLAYERTEAMCOMPLETIONSTom BradyNew England738Peyton ManningIndianapolis/Denver649Brett FavreGreen Bay/Minnesota481Joe MontanaSan Fran./Kansas City460

NFL ALL-TIME LEADERS: POSTSEASON COMP. PCT., SINGLE GAMEPLAYERTEAMGAMECOMP.PCT.Tom BradyNEAFC-D: NE vs. JAX '0792.9 (26-28)Phil SimmsNYGSB: NYG vs. DEN, '8688.0 (22-25)Kurt WarnerARINFC-WC: ARI vs. GB '0987.9 (29-33)

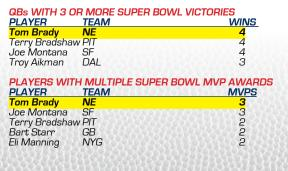
MOST 300-YARD GAMES, POSTSEASON HISTORY

PLATER	IEAIVI	300-YARD GAIVIES
Tom Brady	New England	10
Peyton Manning Joe Montana Kurt Warner Drew Brees Dan Fouts	Indianapolis/Denver SF/Kansas City STL/Arizona San Diego/New Orleans San Diego	9 6 6 5

INFLALL-TIME LEADERS: POSTSEASON TO PASSES, CONSECUTIVE GAMES						
PLAYER TEAM		GAMES				
Brett Favre	GB/MIN	20 (1995-2009)				
Tom Brady	ŃE	18 (2001-2011)				
Dan Marino	MIA	13 (1983-1995)				
Barriviarino	1110 (

BRADY IN POSTSEASON

With the win in Super Bowl XLIX and another MVP Award, Brady is now tied for most Super Bowl wins as a QB and most Super Bowl MVP awards.



BRADY HAS MOST PLAYOFF WINS

Tom Brady is the winningest quarterback in NFL playoff history among signal callers who have made at least 10 starts.

MOST PLAYOFF WINS BY STARTING QB IN NFL HISTORY

PLAYER	TEAM	PLAYOFF WINS
Tom Brady	New England	22
Joe Montana	San Fran./K.C.	16
Terry Bradshaw	Pittsburgh	14
John Elway	Denver	14
Peyton Manning	Indianapolis/Denver	14
Brett Favre	Green Bay	13
Troy Aikman	Dallas	11
Roger Staubach	Dallas	11
Ben Roethlisberger	Pittsburgh	11

HIGHEST PLAYOFF WIN PCT. BY STARTING QB IN NFL HISTORY

(Minimum 10 Starts)						
PLAYER	TEAM	W	L	PCT		
Bart Starr	Green Bay	9	1	.900		
Jim Plunkett	Oak./L.A. Raiders	8	2	.800		
Terry Bradshaw	Pittsburgh	14	5	.737		
Troy Aikman	Dallas	11	4	.733		
Eli Manning	NY Giants	8	З	.727		
Tom Brady	New England	22	9	.710		
Joe Montana	San Fran./K.C.	16	7	.696		
Kurt Warner	St. Louis/Arizona	9	4	.692		
John Elway	Denver	14	7	.667		
Joe Flacco	Baltimore	10	5	.667		
Ben Roethlisberger	Pittsburgh	11	6	.647		
MOST PLAYOFF STARTS BY A QUARTERBACK						
PLAYER	TEAM			STARTS		

		01741110
Tom Brady	New England	31
Peyton Manning	Indianapolis/Denver	27
Brett Favre	Green Bay/Minnesota	24
Joe Montana	San Fran./Kansas City	23
John Elway	Denver	21

BRADY IN THE SUPER BOWL

Brady is the all-time leader in Super Bowl passing yards (1,605) and with his four touchdowns in Super Bowl XLIX, increased his Super Bowl touchdown total to 13, to move past Joe Montana (11) for the most touchdown passes in Super Bowl history. Brady's six Super Bowl starts are the most among all quaterbacks in NFL history.

SUPER BOWL PASSING YARDS

PLAYER	ATT	COMP	YARDS
Tom Brady	247	164	1,605
Kurt Warner	132	83	1,156
Joe Montana	122	83	1,142
John Elway	152	76	1,128
Peyton Manning	155	103	1,001
Terry Bradshaw	84	49	932

SUPER BOWL PASSING TOUCHDOWNS					
PLAYER	TDS				
Tom Brady	6	13			
Joe Montana	4	11			
Terry Bradsha	w 4	9			
Roger Staubad	ch 4	8			
Kurt Warner	3	6			
Steve Young	2	6			

SUPER BOWL STARTS BY A QUARTERBACK

	TEADS		40054041050
STARTING QB	TEAM	#	APPEARANCES
Tom Brady	NE	6	XXXVI, XXXVIII, XXXIX, XLII,
			XLVI, XLIX
John Elway	DEN	5	XXI, XXII, XXIV, XXXII, XXXIII
Terry Bradshaw	PIT	4	IX, X, XIII, XIV
Jim Kelly	BUF	4	XXV, XXVI, XXVII, XXVII
Peyton Manning	IND/DEN	4	XLI, XLIV, XLVIII, 50
Joe Montana	SF	4	XVI, XIX, XXIII, XXIV
Roger Staubach	DAL	4	VI, X, XII, XIII





BRADY'S SIX CONFERENCE TITLES ARE THE MOST OF ANY STARTING QB IN SUPER BOWL ERA

The 2014 AFC Championship was Tom Brady's sixth conference title as a starting quarterback, passing John Elway for the most conference titles in NFL history during the Super Bowl Era (since 1966).

MOST CONFERENCE CHAMPIONSHIPS AS A STARTING QUARTERBACK IN SUPER BOWL ERA

STARTING QB	TEAM	#	SEASONS	SUPER BOWL APPEARANCES
Tom Brady	New England	6	2001, 2003, 2004, 2007, 2011, 2014	XXXVI, XXXVIII, XXXIX, XLII,
				XLVI, XLIX
John Elway	Denver	5	1986, 1987, 1989, 1997, 1998	XXI, XXII, XXIV, XXXII, XXXIII
Terry Bradshaw	Pittsburgh	4	1974, 1975, 1978, 1979	IX, X, XIII, XIV
Jim Kelly	Buffalo	4	1990, 1991, 1992, 1993	XXV, XXVI, XXVII, XXVIII
Joe Montana	San Francisco	4	1981, 1984, 1988, 1989	XVI, XIX, XXIII, XXIV
Roger Staubach	Dallas	4	1971, 1975, 1977, 1978	VI, X, XII, XIII
Peyton Manning	Indianapolis/Denver	4	2006, 2009, 2013, 2015	XLI, XLIV, XLVIII, 50
Troy Aikman	Dallas	З	1992, 1993, 1995	XXXVII, XXXVIII, XXX
Bob Griese	Miami	З	1971, 1972, 1973	VI, VII, VIII
Ben Roethlisberger	Pittsburgh	З	2005, 2008, 2010	XL, XLIII, XLV
Fran Tarkenton	Minnesota	З	1973, 1974, 1976	VII, IX, XI
Kurt Warner	St. Louis/Arizona	З	1999, 2001, 2008	XXXIV, XXXVI, XLIII
	•			

SUPER COMBINATION

New England head coach Bill Belichick and quarterback Tom Brady won their sixth conference championship together in 2014, Three other coach/ quarterback duos have qualified for four Super Bowls - Dallas' Tom Landry and Roger Staubach; Buffalo's Marv Levy and Jim Kelly; and Pittsburgh's Chuck Noll and Terry Bradshaw.

MOST CONFERENCE CHAMPIONSHIPS BY A HEAD COACH-QUARTERBACK TANDEM

QUARTERBACK	HEAD COACH	TEAM	CONFERE	NCE TITLES YEARS
Tom Brady	Bill Belichick	New England	6	2001, 2003, 2004, 2007, 2011, 2014
Roger Staubach	Tom Landry	Dallas	4	1971, 1975, 1977, 1978
Jim Kelly	Marv Levy	Buffalo	4	1990, 1991, 1992, 1993
Terry Bradshaw	Cuck Noll	Pittsburgh	4	1974, 1975, 1978, 1979

DIVISION



Tom Brady added to his NFL record with his 13th division championship in 2015 Peyton Manning has the second-most with 12 division titles.

Quarterback	Career Division Titles
Tom Brady	13
Peyton Manning	12
Joe Montana	9
Brett Favre	8
Terry Bradshaw	7
John Elway	7

BRADY SETS NFL RECORD FOR MOST CONSECUTIVE DIVISION TITLES

Tom Brady set an NFL record by leading the Patriots to their seventh straight division title in 2015.

<u>Player</u>	Team	Cons. Division Titles
Tom Brady	Patriots	7 (2009-15)
Terry Bradshaw	Steelers	6 (1974-79)
Fran Tarkenton	Vikings	6 (1973-78)

BRADY SET NFL RECORD FOR MOST CONSECUTIVE COMPLETIONS IN SUPER BOWL HISTORY

In Super Bowl XLVI, Brady completed a record 16 straight passes to set a new Super Bowl record. The previous record was held by Joe Montana, who had 13 straight completions in Super Bowl XXIV.

BRADY TIES NFL RECORD WITH HIS 10TH CONFERENCE CHAMPIONSHIP

Tom Brady appeared in his 10th conference championship game in 2015 to tie Gene Upshaw and George Blanda for the most conference championship game appearances.

BRADY POSTSEASON GAMES

The 2015 playoff game vs. Denver was Tom Brady's 31th postseason game, the most in NFL history.

Player	Teams	Postseason Games
Tom Brady	Patriots	31
Adam Vinatieri	NE/IND	30
Jerry Rice	SF/OAK/SEA	29
D.D. Lewis	Dallas	27
Peyton Manning	IND/DEN	27
GOC	DD THINGS	COME IN THREES

Tom Brady threw for three or more touchdowns in all three 2014 postseason games with three vs. Baltimore, three vs. Indianapolis and four in the Super Bowl vs. Seattle. Brady now has eight postseason games with three or more touchdown passes. Only Joe Montana has more three TD-pass playoff games since the merger than Tom Brady's seven. Brady is 8-0 in those games.

Most 3 Pass TD Playoff Games - Since Merger

Joe Montana	9
Tom Brady	کر <mark>8</mark>
Peyton Manning	6
Brett Favre	6



BELICHICK'S SIX CONFERENCE TITLES TIED FOR MOST OF ANY HEAD COACH IN SUPER BOWL ERA

The 2014 AFC Championship was Bill Belichick's sixth conference championship as a head coach. Belichick's six conference titles are tied with Don Shula (6) for the most in NFL history during the Super Bowl era (since 1966).

MOST CONFERENCE CHAMPIONSHIPS BY A HEAD COACH IN SUPER BOWL ERA

HEAD COACH	TEAM	#	SEASONS	SUPER BOWL APPEARANCES
Bill Belichick	New England	6	2001, 2003, 2004, 2007, 2011, 2014	XXXVI, XXXVIII, XXXIX, XLII, XLVI, XLIX
Don Shula	Balt. Colts/Miami	6	1968, 1971, 1972, 1973, 1982, 1984	III, VI, VII, VIII, XVII, XIX
Tom Landry	Dallas	5	1970, 1971, 1975, 1977, 1978	V, VI, X, XII, XIII
Joe Gibbs	Washington	4	1982, 1983, 1987, 1991	XVII, XVIII, XXII, XXVI
Bud Grant	Minnesota	4	1969, 1973, 1974, 1976	IV, VII, IX, XI
Marv Levy	Buffalo	4	1990, 1991, 1992, 1993	XXV, XXVI, XXVII, XXVIII
Chuck Noll	Pittsburgh	4	1974, 1975, 1978, 1979	IX, X, XIII, XIV
Dan Reeves	Denver/Atlanta	4	1986, 1987, 1989, 1998	XXI, XXII, XXIV, XXIII

SUPER SUCCESS

Bill Belichick has won four Super Bowls to match Chuck Noll for the most Super Bowl wins by a head coach. He is the only coach to win four Super Bowls in the post-1993 salary cap era.

MOST SUPER BOWL VICTORIES					
HEAD COACH	TEAM	TITLES	SEASONS		
Bill Belichick	New England	4	2001, 2003, 2004, 2014		
Chuck Noll	Pittsburgh	4	1974, 1975, 1978, 1979		
Joe Gibbs	Washington	З	1982, 1987, 1991		
Bill Walsh	San Francisco	З	1981, 1984, 1988		
NOTE: Sorted by most recent championship. Super Bowls have determined NFL champion since 1966.					

ELITE COMPANY

Bill Belichick is one of five NFL head coaches to win four or more championships since the league began postseason play in 1933, but the only one to win three in four years. Belichick joined an exclusive club in which each of the four other members has been enshrined in the Pro Football Hall of Fame.

HEAD COACHES WITH FOUR OR MORE NFL TITLES (Listed alphabetically)			
HEAD COACH	CHAMPIONSHIP TEAM(S)		
Bill Belichick	Patriots (SB XXXVI, XXXVIII, XXXIX, XLIX)		
George Halas	Chicago Bears (1921, 33, 40, 41, 46, 63)		
Curly Lambeau	Green Bay Packers (1929, 30, 31, 36, 39, 44)		
Vince Lombardi	Green Bay Packers (1961, 62, 65, SB I, II)		
Chuck Noll	Pittsburgh Steelers (SB IX, X, XIII, XIV)		

MOST POSTSEASON WINS

With the victory over Indianapolis in the AFC Championship Game (01/18/15), Bill Belichick collected his 21st career playoff win, the most postseason wins by a head coach.

MOST PLAYOFF WINS BY AN NFL HEAD COACH

COACH	TEAM	WINS
Bill Belichick	Cleveland Browns/New England Patriots	23
Tom Landry	Dallas Cowboys	20
Don Shula	Baltimore Colts/Miami Dolphins	19
Joe Gibbs	Washington Redskins	17
Chuck Noll	Pittsburgh Steelers	16

BEST POSTSEASON RECORDS IN NFL HISTORY

(Minimum 10 Games)				
HEAD COACH	TEAM	W	L	PCT
Vince Lombardi	Green Bay/Washington	9	5321858	.900
Tom Flores	Oakland	8	3	.727
Bill Walsh	San Francisco	10	4	.714
Joe Gibbs	Washington	17	7	.708
Bill Belichick	Cleveland/New England	23	10	.697
Jimmy Johnson	Dallas/Miami	9	4	.692

22

RECORD NINE SB APPEARANCES

Belichick secured his ninth Super Bowl during his coaching career in 2014 with the Patriots berth in Super Bowl XLIX, the most among any head coach or assistant coach in NFL history.

MOST SUPER BOWL APPEARANCES AS A HEAD COACH OR ASSISTANT

Head Coach	Super Bowls	
Bill Belichick	9 (six as a head coach)	
Dan Reeves	7 (four as a head coach)	
Don Shula	6 (six as a head coach)	
Tom Landry	5 (five as a head coach)	
Chuck Knoll	5 (four as a head coach)	
Marv Levy	5 (four as a head coach)	

POSTSEASON APPEARANCES

MOST POSTSEASON GAMES AS A HEAD	COACH
Head Coach	GAMES
Tom Landry (Dallas)	36
Don Shula (Baltimore/Miami)	36
Bill Belichick (Cleveland/New England)	33
Chuck Noll (Pittsburgh)	24
Mike Holmgren (Green Bay/Seattle)	24
Joe Gibbs (Washington)	24

BELICHICK TIED FOR 1ST ALL-TIME IN CONFERENCE CHAMPIONSHIP APPEARANCES

Bill Belichick reached his 10th conference championship as a head coach in 2015 to tie the 10 by Tom Landry for the most by a head coach since the 1970 merger.

HEAD COACH	CONFERENCE CHAMPIONSHIPS	
Bill Belichick	10	
Tom Landry	0.000/0.000/0.000/0.000/0.000/0.000/0.000/0.000/0.000/0.000/0.000/0.000/0.000/0.000/0.000/0.000/0.000/0.000/0.000/0.000/0.000/0.000/0.000/0.000/0.000/0.000/0.000/0.000/0.000/0.000/0.000/0.000/0.000/0.000/0.000/0.000/0.000/0.000/0.000/0.000/0.000/0.000/0.000/0.000/0.000/0.000/0.000/0.000/0.000/0.000/0.000/0.000/0.000/0.000/0.000/0.000/0.000/0.000/0.000/0.000/0.000/0.000/0.000/0.000/0.000/0.000/0.000/0.000/0.000/0.000/0.000/0.000/0.000/0.000/0.000/0.000/0.000/00/	
Don Shula	55551551655375375 7 .	
Chuck Noll		
John Madden	000002002002000000000000000000000000000	
Bill Cowher	6	




BELICHICK GUIDES PATRIOTS TO SEVENTH STRAIGHT DIVISION TITLE; MOST CONSECUTIVE DIVISION TITLES AMONG ALL NFL COACHES

Bill Belichick is the first NFL coach to lead his team to seven consecutive division titles. Paul Brown (1950-55), Tom Landry (1966-71), Bud Grant (1973-78) and Chuck Noll (1974-79) led their teams to six straight titles.

HEAD COACH	TEAMS	CONSECUTIVE DIVISION TITLES
Bill Belichick	Patriots	7 (2009-2015)
Paul Brown	Cleveland	6 (1950-1955)
Tom Landry	Dallas	6 (1966-1971)
Bud Grant	Minnesota	6 (1973-1978)
Chuck Noll	Steelers	6 (1974-1979)



Belichick guided the Patriots to the AFC East title in 2015. It is the 13th division title of his career, two more than Don Shula (11) for the most division titles since the 1970 NFL merger.





PATRIOTS PLAYOFF PARTICIPATION

PATRIOTS WHO HAVE PLAYED IN PLAYOFFS (45)				
PLAYER	POS	EXP	GP/GS	
Allen, Ryan	Р	2	7/0	
Amendola, Danny	WR	6	7⁄4	
Andrews, David	С	R	2/0	
Bolden, Brandon	RB	3	9/2	
Brady, Tom	QB	15	31/31	
Branch, Alan	DL	8	9/5	
Brown, Malcom	DL	R	2⁄2	
Butler, Malcolm	CB	2	5/2	
Cannon, Marcus	OL	4	12/4	
Cardona, Joe	LS	R	2/0	
Chandler, Scott	TE	8	2/0	
Chung, Patrick	S	6	13/10	
Coleman, Justin	DB	R	2/0	
Collins, Jamie	LB	2	7/7	
Ebner, Nate	DB	3	9/0	
Edelman, Julian	WR	6	12/8	
Fleming, Cameron	OL	2	3/0	
Fleming, Darius	LB	3	5/0	
Freeny, Jonathan	LB	4	2/0	
Garoppolo, Jimmy	QB	2	1/0	
Gostkowski, Stephen	К	9	19/0	
Gronkowski, Rob	TE	5	10/10	
Harmon, Duron	DB	2	7/2	
Hicks, Akiem	DL	4	4/2	
Hightower, Dont'a	LB	3	9/9	
Jackson, Steven	RB	12	4/0	
Jones, Chandler	DE	3	9/8	
King, Brandon	DB	R	2/0	
Kline, Josh	OL	2	3/2	
LaFell, Brandon	WR	5	6/5	
Martin, Keshawn	WR	4	4/0	
Mason, Shaq	OL	R	2/2	
McCourty, Devin	DB	5	13/13	
Ninkovich, Rob	DE	9	14/13	
Richards, Jordan	DB	R	2/0	
Ryan, Logan	CB	2	7/2	
Sheard, Jabaal	DL DL	5	2/0	
Siliga, Sealver	WR	3 7	7/5	
Slater, Matthew	OL	2	14/1	
Stork, Bryan Vollmon Sobootion	T	6	4/4	
Vollmer, Sebastian Watson, Dekoda	LB	6	10/10	
White, James	RB		4/0	
Williams, Michael	TE	2 2	2/1	
Wilson, Tavon	DB	2	2/1 7/0	
	00	U	// 0	

PATRIOTS ON IR WITH PLATOFF EXPERIENCE (9)			
PLAYER	POS	EXP	GP/GS
Blount, LeGarrette	RB	6	5/1
Brown, Tarell	CB	8	8/8
Develin, James	FB	3	5/2
Dobson, Aaron	WR	2	1/0
Fletcher, Dane	LB	6	6/1
Jones, Chris	DT	3	4/2

8537

LB

Т

WR

OL

DATDIOTE ON ID WITH DI AVOEE EVDEDIENCE (0)

PATRIOTS PLAYOFF PARTICIPATION

PATRIOTS WHO HAVE NOT PLAYED IN PLAYOFFS (8)			
PLAYER	POS	EXP	GP/GS
Bostic, Jonathan	LB	3	0/0
Grissom, Geneo	DL	R	0/0
Harper, Chris	DL	4	0/0
Kitchen, Ishmaa'ily	DB	R	0/0
Jackson, Tre'	G	R	0/0
Johnson, Leonard	DB	4	0/0
Snyder, Kevin	LB	R	0/0
Waddle, LaAdrian	OL	3	0/0

PATRIOTS W	/ITH SUPER BO		(28)
PLAYER	POS	EXP	GP/GS
Allen, Ryan	Р	3 7	1/0
Amendola, Danny	WR	7	1/0
Bolden, Brandon	RB	4	1/0
Brady, Tom	QB	16	6/6
Branch, Alan	DL	9	1/0
Butler, Malcolm	CB	2	1/0
Cannon, Marcus Chung, Patrick	OL S	5	2/0 2/2
Collins, Jamie	LB	ک ۷	1/1
Ebner, Nate	DB	9 2 5 7 3 4 7 2 4	1/0
Edelman, Julian	WR	7	2/1
Fleming, Cameron	OL	, 2	1/0
Fleming, Darius	LB	4	1/0
Gostkowski, Stephen	K	10	3/0
Gronkowski, Rob	TE	6	2⁄2
Harmon, Duron	DB	3 4	1⁄0
Hightower, Dont'a	LB	4	1/1
Jones, Chandler	DE	4 6	1/1
LaFell, Brandon	WR	6	1/1
Mayo, Jerod	LB	8	1/1
McCourty, Devin	DB	6	2/2
Ninkovich, Rob	DE	10	2/2
Ryan, Logan	CB DL	3	1/0
Siliga, Sealver Slater, Matthew	WR	4 g	2/0
Stork, Bryan	OL	4 8 2 7	2/U 1/1
Vollmer, Sebastian	T	7	1/1
Wilson, Tavon	ĎB	4	1/0

PATRIOTS ON SUP	ER BOWL ROS	TER WHO DID N	IOT PLAY (3)
PLAYER	POS	EXP	GP/GS
Garoppolo, Jimmy*	QB	2	0/0
Kline, Josh*	OL	3	0/0
White, James**	RB	2	0/0
*Dressed but did not play v	vith NE in SB XLIX		

* * Inactive for SB XLIX

8/7

10/10 1/0 12/7

PATRIOTS W	THOUT SUPER B	BOWL EXPERIEN	ICE (22)
PLAYER	POS	EXP	GP/GS
Andrews, David	С	R	0/0
Bostic, Jonathan	LB	3	0/0
Brown, Malcom	DL	R	0/0
Cardona, Joe	LS	R	0/0
Chandler, Scott	TE	8	0/0
Coleman, Justin	DB	R	0/0
Freeny, Jonathan	LB	4	0/0
Grissom, Geneo	DL	R	0/0
Harper, Chris	WR	R	0/0
Hicks, Akiem	DL	4	0/0
Jackson, Steven	RB	12	U/U
Jackson, Tre'	G	R	0/0
Johnson, Leonard	DB	4	
King, Brandon	DB	R	0/0
Kitchen, Ishmaa'ily	DL	4	0/0
Martin, Keshawn	WR OL	Å R	
Mason, Shaq Richards, Jordan	DB	R	
Sheard, Jabaal	DL	20055000	
Waddle, LaAdrian		3 3 3 3	0/0
Watson, Dekoda	LB	AND A GRANN	0/0
Williams, Michael	33.2 花(33.3)		0/0
viniario, iviolidei	0.074334393	11055 5 00202	0,0

Mayo, Jerod

Solder, Nate Tyms, Brian

Wendell, Ryan



PLAYOFF NOTES

GOSTKOWSKI PILING ON

Stephen Gostkowski is the Patriots' all-time leading scorer in the postseason and is tied for fourth for the most postseason points all-time.

Most Kicking Points in the Pos	stseason
1. Adam Vinatieri	234
2. David Akers	175
3. Gary Anderson	153
4. Stephen Gostkowski	132
5. George Blanda	115
6. Matt Stover	106
7. Matt Bahr	103

PATRIOTS WITH 100 OR MORE POINTS IN THE POSTSEASON Stephen Gostkowski (132 – 24 FGs, 60 PATs)

Adam Vinatieri (117 points - 26 FGs, 39 PATs)

Most Points in the Postseason		
1. Adam Vinatieri	234	
2. David Akers	175	
3. Gary Anderson	153	
<mark>4t. Stephen Gostkowski</mark>	132	
4.t Jerry Rice	132	
6t. Emmitt Smith	126	
6t. Thurman Thomas	126	
8. George Blanda	115	
9. Matt Stover	106	
10. Matt Bahr	103	
11. Franco Harris	102	

TIGHT END TDS

TE Rob Gronkowski raised his career playoff total to nine touchdowns, adding to his Patriots' playoff record for most touchdowns and adding to his NFL playoff record for most touchdowns by a tight end. Against Denver, Gronkowski scored on a 4-yard touchdown pass in the fourth quarter for his ninth postseason touchdown.

PLAYER	TDS
Rob Gronkowski	9
Dave Casper	7
Vernon Davis	7
Jay Novacek	6
Keith Jackson	6

MOST POSTSEASON TOUCHDOWNS IN PATRIOTS HISTORYPLAYERTDSRab Gronkowski9LeGarrette Blount7David Givens7

LeGarrette Blount	7
David Givens	7
Tom Brady	6
Deion Branch	5
Curtis Martin	5

RACKING UP THE YARDS

Rob Gronkowski is one of four tight ends in NFL history to tally three career 100-yard receiving games in the postseason and sits second on the Patriots postseason list behind Deion Branch.

MOST POSTSEASON 100-YARD RECEIVING GAMES BY A TIGHT END

<u>Player</u>	100-Yard Games
Vernon Davis	4
Keith Jackson	4
Rob Gronkowski	3
Dallas Clark	3
Patriots Player	100-Yard Games

Patriots Player	100-Yard Games
Deion Branch	4
Rob Gronkowski	3
Wes Welker	3

POSTSEASON RECORDS

Rob Gronkowski caught 15 passes for 227 yards and three touchdowns in the 2015 playoffs to move up on all-time postseason touchdowns, receiving yards and receptions lists.

MOST POSTSEASON TOUCHDOWNS IN NFL HISTORY

Player	TDS
Jerry Rice	22
John Stallworth	12
Fred Biletnikoff	10
Larry Fitzgerald	10
Antonio Freeman	10
Randy Moss	10
Hines Ward	10
Rob Gronkowski	9
Andre Reed	9
Steve Smith, Jr.	9
Lynn Swann	9
Reggie Wayne	9
Anquan Boldi	8
Cris Carter	8
Ernest Givens	8

MOST RECEIVING YARDS BY A TIGHT END IN NFL POSTSEASON HISTORY

	TANDO
Player	Yards
Dallas Clark	847
Keith Jackson	843
Shannon Sharpe	814
Rob Gronkowski	754
Brent Jones	740
Jay Novacek	645
Vernon Davis	600

MOST RECEPTIONS BY A TIGHT END IN NFL POSTSEASON HISTORY

Player	Receptions
Dallas Clark	64
Jay Novacek	62
Shannon Sharp	e 62
Brent Jones	60
Rob Gronkowsl	ki 52
Keith Jackson	51
Heath Miller	49
Antonioe Gates	42

INSIDE THE NUMBERS

PATRIOTS IN THE PLAYOFFS

4 The New England Patriots have won four Super Bowls, joining Pittsburgh (6), Dallas (5), San Francisco (5), Green Bay (4) and the New York Giants (4) as the only teams with at least four Super Bowls. 6

New England reached 12 regular-season wins for the sixth consecutive season in 2015, the second-longest such streak since the 1970 merger. Z

New England has captured seven consecutive AFC East titles from 2009-15, marking the longest streak in AFC East division history and tied with the LA Rams (1973-79) for the most consecutive division titles in NFL history. 8

The Patriots have earned a Super Bowl berth eight times in their 56-year history, tied with Dallas, Denver and Pittsburgh for the most Super Bowl berths. 9

Rob Gronkowski has nine postseason touchdowns, first among all tight ends in NFL postseason history.

<u>10</u>

The Patriots overcame a 24-14 fourth quarter deficit to take a 28-24 victory in Super Bowl XLIX. They became the first team in NFL history to overcome a 10-point fourth quarter deficit to claim a Super Bowl win.

11

The Patriots earned a first-round bye in the 2015 NFL playoffs, and they lead the NFL with 11 first-round byes since the current playoff format was instituted in 1990.

12

The Patriots reached their 12th Conference Championship game in 2015, fourth, behind Pittsburgh and San Francisco (15) and Dallas (14). 14

The Patriots overcame two 14-point deficits in the 35-31 win over Baltimore (01/10/15) in the Divisional game to become the first team ever to erase a pair of 14-point deficits in a single playoff game.

<u>15</u> The Patriots currently have the longest active consecutive winning seasons streak with 15 straight winning seasons since 2001. <u>23</u>

New England has made the playoffs 23 times in its 56-year history, with 17 of those berths coming in the 22 seasons since Robert Kraft purchased the team in 1994

<u>30</u>

New England has compiled 30 winning seasons since the 1970 merger, tied for the second-most among all NFL teams.

<u>38</u>

New England's 45-7 victory over Indianapolis in the 2014 AFC title game is the third largest margin of victory in a Conference Championship Game since the merger.

<u>.604</u>

New England's playoff winning percentage of .604 is tied with Green Bay for the second best in NFL history among teams that have played at least 15 playoff aames

BILL BELICHICK IN THE PLAYOFFS

4 Belichick won his fourth Super Bowl to match Chuck Noll for the most Super Bowl wins by a head coach. 6

Belichick has six Super Bowl berths as a head coach, and is tied with Don Shula for the most all time.

9 Belichick particiapted in his ninth Super Bowl overall, including six as a head coach and three as an assistant coach.

13 The number of division titles won by Bill Belichick, the most of any head coach in NFL history since the NFL merger in 1970. 23

TOM BRADY IN THE PLAYOFFS 3

Brady was named MVP of the Super Bowl for the third time in his career, joining Joe Montana as the only players to have three MVP awards. 4

Brady won his fourth Super Bowl in 2014, joining Terry Bradshaw and Joe Montana as the third quarterback with four Super Bowl wins. 6

Brady won his sixth conference title, surpassing John Elway for the most conference titles by a quarterback. Brady's start in Super Bowl XLIX matched DL Mike Lodish for the most Super Bowls played. Lodish played in six (four with Buffalo and two with Denver).

10

The number of 300-yard games that Tom Brady has accumulated in the postseason, the most in NFL history. 10

Brady has played 10 Conference Title games to match the 10 appearances by Gene Upshaw and George Blanda.

13 The number of division championships by Tom Brady, the most division titles ever by a quarterback. Peyton Manning is second with 11.

16 Brady set a Super Bowl record with 16 straight pass completions in Super Bowl XLVI vs. the New York Giants.

22 The number of playoff wins for Tom Brady, the most of any quarterback in NFL history.

31

The number of playoff starts for Tom Brady, the most of any quarterback in NFL history and any NFL player overall.

<u>56</u> Brady is first in NFL history with 56 postseason touchdown passes.

STEPHEN GOSTKOWSKI IN THE PLAYOFFS

<u>24</u>

Gostkowski has 24 career postseason field goals and is one of 12 players in NFL history to make 20 field goals in the playoffs. 132

The number of postseason points for Stephen Gostkowski, tied wwith Jerry Rice for the fourth most in NFL history.

THE KRAFT ERA IN THE PLAYOFFS 4

The number of Super Bowl championships the Patriots have won since Robert Kraft purchased the team in 1994. That mark is the highest total in the NFL over that span.

7

The number of conference championships the Patriots have won since Robert Kraft purchased the team in 1994, tied with Pat Bowlen for the most by an ownership group in the Super Bowl era.

15

The number of division championships won by the Patriots since Kraft purchased the team in 1994.

17

The number of playoff seasons earned by the Patriots in the 22 seasons since Robert Kraft purchased the team.

38

The number of playoff games the Patriots have appeared in since 1994, the most in the NFL. Green Bay has the second most with 33.

239

The number of consecutive home games that have been sold out, including all playoff and preseason games dating back to the 1994 season opener.

266

The number of games the Patriots have won since Robert Kraft purchased the franchise in 1994. Prior to Kraft's ownership, the team had won 225 total games in its entire history from 1960-93.

Belichick passed Tom Landry (20) for the most postseason wins by a head coach in NFL history with three wins in the 2014 postseason.

INDIVIDUAL

TEAN NOTES





Since Robert Kraft purchased the team in 1994, the Patriots have experienced one of the most dramatic turnarounds in the history of sports. Now in his 22nd season of ownership, Kraft has transformed one of the league's least successful clubs into what observers view as a model NFL franchise. In the five seasons immediately preceding his purchase (1989-93), the Patriots were a moribund team, winning just 19 of 80 games [.238 pct.] and logging the worst record in the NFL over that span. When he bought the franchise on Jan. 21, 1994, Kraft



News

ROBERT

2

announced his intention to bring a championship to New England, a tall order considering the team's previous success rate. But under Kraft's leadership, the Patriots have won more division titles [15], conference crowns [7] and Super Bowl championships [4] than any other NFL team. Super Bowl XLIX was the seventh Super Bowl appearance since Kraft purchased the team, a period during which no other team has earned more than four berths. In Kraft's 22 seasons, the Patriots have qualified for the playoffs 17 times, more than doubling the franchise's accomplishments during its first 34 seasons.

	Pre-Kraft 1960-93	Pre-Kraft 1989-93	Kraft Era 1994-15
Overall Record	225-276-9	19-61	266-124
Winning Pct.	.450	.238	.682
Super Bowl Titles	0	0	4
Conference Titles	1	0	7
Division Titles	3	0	15
Playoff Seasons	6	0	17
Playoff Record	4-6	-	25-13
Home Playoff Games	1	0	21
Home Playoff Record	O-1	-	18-3

A CHAMPIONSHIP TRADITION

MULTIPLE LEAGUE CHAMPIONSHIPS SINCE 2001

TEAM	LEAGUE	TITLES
New England Patriots	NFL	
Los Angeles Lakers	NBA	
San Antonio Spurs	NBA	
Boston Red Sox		
San Francisco Giants		
HIGHEST WINNING	G PERCENTAGE IN MA	JOR PROFESSIONAL
	S SINCE 1994 (Regula	ir Season)
TEAM	LEAGUE	PCT
Con Antonio Cours		600

San Antonio Spurs	NBA	
New England Patriots	NFL	
Detroit Red Wings	NHL	
Green Bay Packers	NFL	
Pittsburgh Steelers	NFL	
Denver Broncos	NFL	

239 GAME SELLOUT STREAK

In the early 1990's, the Patriots seemed destined for relocation until Robert Kraft's purchase of the team rejuvenated local interest. In 1991, the season ticket base was just 17,635, barely enough to support the club. Now, the season tickets are capped and more than 50,000 fans are on a season ticket waiting list. The Patriots have sold out 239 consecutive home games, including playoff and preseason games (dating back to the 1994 season opener).

SINCE ROBERT KRAFT PURCHASED THE TEAM IN 1994

TOTAL VICTORIES SINCE 1994 (Regular Season)

New England Patriots	
Green Bay Packers	
Pittsburgh Steelers	
Denver Broncos	
Indianapolis Colts	
TOTAL VICTORIES SINCE 19	94 (Incl. Postseason)
New England Patriots	
Green Bay Packers	
Green Bay Packers Pittsburgh Steelers	
Green Bay Packers Pittsburgh Steelers Denver Broncos	
Green Bay Packers Pittsburgh Steelers Denver Broncos Indianapolis Colts	

MOST HOME VICTORIES SINCE 1994 (Incl. Postseason)

Notes

New England Patriots	<mark>153</mark>
Green Bay Packers	
Pittsburgh Steelers	
Denver Broncos	
Indianapolis Colts	127

WINNING PERCENTAGE SINCE 1994 (Incl. Postseason)

TEAM	W	L	Т	PCT.	
New England Patriots	266	124	0	.682	
Green Bay Packers	244	140	1	.635	
Pittsburgh Steelers	239	142	1	.627	
Denver Broncos	229	146	0	.611	
Indianapolis Colts	227	154	0	.596	
Baltimore Ravens	188	154	1	.550	
Philadelphia Eagles	204	169	2	.547	

SUPER BOWL CHAMPIONSHIPS SINCE 1994

	1334
New England Patriots.	
Denver Broncos	
Baltimore Ravens	
Green Bay Packers	
Pittsburgh Steelers	
N.Y. Giants	
CONFERENCE CHAMPIONSHIPS SINCE	1994
New England Patriots	7
Pittsburgh Steelers	
Denver Broncos	4
Green Bay Packers	
N.Y. Giants	
Seattle Seahawks	
DIVISION CHAMPIONSHIPS SINCE 19	
New England Patriots	
Green Bay Packers	
Pittsburgh Steelers	
Indianapolis Colts	
PLAYOFF VICTORIES SINCE 1994	
New England Patriots.	
Pittsburgh Steelers	
Green Bay Packers	
Baltimore Ravens	
Denver Broncos	
Indianapolis Colts	
San Francisco 49ers	
Seattle Seahawks	
PLAYOFF GAMES PLAYED SINCE 19	
New England Patriots.	
Green Bay Packers	
Pittsburgh Steelers	
Indianapolis Colts	
Philadelphia Eagles	
Baltimore Ravens	23
Denver Broncos	23
Seattle Seahawks	22
San Francisco 49ers	21
PLAYOFF SEASONS SINCE 1994	
New England Patriots.	
Green Bay Packers	
Indianapolis Colts	
Pittsburgh Steelers	
Philadelphia Eagles	

Philadelphia Eagles 12 Denver Broncos 12

PLAYOFF WINNING PERCENTAGE SINCE 1994

TEAM	W	L	PCT.
New England Patriots		13	<mark>658</mark>
Baltimore Ravens	15	8	
N.Y. Giants	10	6	
Denver Broncos	14	9	
Pittsburgh Steelers	18	12	
St. Louis Rams	6	4	
New Orleans Saints		5	





ROBERT KRAFT Chairman & CEO

ESTABLISHING A WINNING TRADITION

Kraft's winning percentage with the Patriots (.682) since taking over the team in 1994 is the highest among all owners/ownership groups with at least 200 wins (regular and postseason) with one team. He is just one of five owners with at least 200 wins and a winning percentage over .600.

di ledit 200 will and a willing per bendge over .000.				
OWNER	TEAM	YEARS	WINNING PCT.	
Robert Kraft	Patriots	1994-present	.682	
Eddie DeBartalo, Jr.	49ers	1977-1999	.636	
Clint Murchison, Jr.	Cowboys	1960-1983	.634	
Pat Bowlen	Denver	1984-2015	.612	
Joe Robbie	Dolphins	1966-1989	.609	

ALL-TIME POSTSEASON WINS BY AN OWNER

Robert Kraft has 25 career postseason wins, which is the third-most in NFL history.

···	
WINS	OWNERSHIP
34	The Rooney Family, Pittsburgh (1933-present)
32	Green Bay Packers (1919-present)
25	Robert Kraft, New England (1994-present)
24	the Mara Family, N.Y. Giants (1925-present)
22	Eddie DeBartalo, Jr., San Francisco (1977-1999)
21	Al Davis, Oakland/Los Angeles (1972-2011)
21	Bowlen Family, Denver (1984-present)

QB STABILITY

Since 1994, the Patriots have had 15 quarterbacks on their active roster. Of this group, only four quarterbacks have started a regular-season or postseason game for the club, the fewest total of any team in the NFL. Only Drew Bledsoe and Tom Brady have started on Opening Weekend for New England.

Team	Starting QBs since 1994	Opening Day QBs since 1996
New England	4	2 2
Green Bay	4	
N.Y. Giants	7	6
Houston * *	10	4
Pittsburgh	12	8
San Diego	12	5
Indianapolis	13	5
Cincinnati	14	8
New Orleans	15	7
Seattle	15	7
Carolina	15	9
Kansas City	15	8
Atlanta	15	6
Denver	16	6
Buffalo	16	9
Jacksonville	16	9
San Francisco	17	7
Philadelphia	17	11
Detroit	17	6
Tennessee	18	8
Tampa Bay	18	11
Baltimore*	19	9
N.Y. Jets	19	8
Minnesota	19	10
Miami	20	8
Dallas	21	5
Washington	21	13 8
St. Louis	23 23	13
Arizona Oakland	23	8
	23	9
Chicago Cleveland	24	14
Gievelariu	21	14 6 6 6 6 6 6 6 6 6 6 6 6 6 6 6 6 6 6 6
212001110.0	3,6323332346233	83335538232863

* Since 1996 * * Since 2002

A MODEL OF CONSISTENCY

With Belichick in his 16th season as head coach, the Patriots have had just three head coaches since 1994, the fewest number by far of any AFC East team.

AFC EAST TEAM	HEAD COACHES SINCE 1994
New England	3
N.Y. Jets	8
Buffalo	9
Miami	11

COACHING CONSISTENCY

Since Kraft took ownership of the team in 1994, the Patriots have had just three head coaches - Bill Parcells (1994-1996), Pete Carroll (1997-1999) and current head coach Bill Belichick (2000-present). The only team with fewer head coaches since 1994 is the Pittsburgh Steelers, who have had two - Bill Cowher (1992-2006) and Mike Tomlin (2007-present).

TEAM	HEAD COACHES SINCE 1994
Pittsburgh	2
New England	3
Baltimore Ravens*	3
Houston Texans * *	3
N.Y. Giants	3
* Since 1996	
* * Since 2002	

 NFL Average of new head coaches per team since 1994
 Patriots

 5.9
 3

MILESTONE WIN FOR KRAFT

The victory over the New York Jets (12/21/14) was the 250th win under Robert Kraft. His 250 wins in his first 368 total games tied Chicago's George Halas for the fastest an owner has reached 250 victories.

CONTINUITY BREEDS SUCCESS

New England is the second team (1970s Pittsburgh Steelers) in NFL history – and first in 35 years – to win four Super Bowls with the same owner (Robert Kraft), head coach (Bill Belichick) and quarterback (Tom Brady).

KRAFT PRODUCES MORE WINS THAN EVERY OTHER PATRIOTS OWNER COMBINED

The Patriots have 266 wins overall under Robert Kraft. He has produced more victories than every other Patriots owner combined. Under Kraft, the Patriots are 266-124 overall since he purchased the team in 1994. Kraft's predecessors in the owner's office went 225-276-9 in the 34 years prior to his purchase of the team.

STADIUM UPGRADES

PATRIOTS GAME DAY EXPERIENCE REMAINS A CUT ABOVE

Since the team played its inaugural regular-season game at Gillette Stadium against the Steelers in September 2002, the Patriots organization has continued to renovate and install new amenities to ensure that fan satisfaction remains at the forefront of the venue. In 2015, the Kraft family made some of its most significant and innovative capital improvements to date, with the addition of three new facilities within the stadium: the Optum Field Lounge, the Cross Insurance Pavilion and Business Center and the DraftKings Fantasy Sports Zone, as well as a major expansion to the signature bridge and the addition of more in-bowl LED ribbon boards.

OPTUM FIELD LOUNGE

Offering a game day experience unlike any other, the Optum Field Lounge brings its members closer to the action than ever before with an on-field, outdoor patio and lounge located in the south end zone. Inside, members enjoy an upscale, climate-controlled space featuring a 9-foot-by-32-foot high-resolution media wall, HD screens, premium food and bar service and private restrooms. On game days, Patriots season ticket members, who have also paid an Optum Field Lounge membership fee, can come and go between their seats and the venue throughout the game. Members can access the lounge beginning three hours prior to kickoff and stay one hour after the game. On non-game days, the space is utilized for a variety of events, functions and parties, including dinner receptions and business meetings.



CARMAX BRIDGE

Since opening Gillette Stadium in 2002, the iconic bridge and lighthouse have stood to represent the home of the Patriots while paying homage to its deep New England roots. The expanded CarMax bridge is four times wider and gives fans plenty of room to gather on game days to hang out and watch the action while improving the concourse's foot traffic.



CROSS INSURANCE PAVILION

A first of its kind function facility, the Cross Insurance Pavilion & Business Center is utilized on game days for exclusive pregame hospitality events 2 $^{1}\!\!/_{2}$ hours prior to kickoff on Patriots game days. Then, 30 minutes prior to kickoff, the venue transforms into a gathering area open to all ticketed fans inside the stadium. On non-game days, the space and open floor plan host a variety of functions, from trade shows, car displays and business meetings to proms, galas and din ner receptions. The venue features a pre-function mezzanine area, outdoor terrace and access to the stadium's main concourse. Inside features 24-foot high ceilings, state-of-the-art audio visual capabilities with Bose sound system, a 24-foot video screen and LED HDTVs and classic furnishings with mahogany finish.



DRAFTKINGS FANTASY SPORTS ZONE

Among the most innovative amenities offered at the stadium is the DraftKings Fantasy Sports Zone located in the southwest corner of the main concourse. This high-tech sports bar offers excellent food choices, DraftKings beer selections of the day and an impressive array of nearly 40 HDTVs to capture all of the NFL and fantasy football action in real time. This venue keeps football and fantasy sports fans up to date with live fantasy scoring updates and the NFL RedZone. Additionally, when the weather is nice, the sports zone is open to the field. During inclement games, the glass front wall closes to keep the space warm and dry while still connecting fans to the action on the field. The DraftKings Fantasy Sports Zone is open to all ticketed patrons inside the stadium.



LED RIBBON BOARDS

Information is power! With the addition of more LED ribbon boards, Patriots fans are the most powerful in the league. Fantasy information, scores from around the league and real-time stats are just some of the information to which fans have access. Taking it to the next level, starting in 2015 fans know things like who is the fastest player on the field at any given time and which players are lined up for the start of plays.







DIVISIONAL DOMINANCE

The New England Patriots own a 71-21 (.772) record in regular-season AFC East games since the beginning of the 2001 season, compiling the best intra-division record of any team in the NFL.

NFL'S TOP DIVISIONAL RECORDS SINCE 2001

Team	W	L	т	Pct.
New England	71	21	0	.772
Indianapolis	67	25	0	.728
Green Bay	64	27	1	.701
Pittsburgh	64	30	0	.681

AFC EAST DIVISIONAL RECORDS SINCE 2001

<u>Team</u>	<u></u> W	<u> </u>	<u> </u>	Pct.	<u>Div. Titles</u>	Years
New England	71	21	0	.772	13	2001, 03-07, 09-15
N.Y. Jets	43	49	0	.467	1	2002
Miami	37	55	0	.402	1	2008
Buffalo	34	58	0	.370	0	-

The New England Patriots have won 12 division titles and have 12 playoff berths since realignment in 2002, the most in the NFL.

MOST DIVISION TITLES SINCE 2002 REALIGNMENT

Team	Division Titles	Playoff Berths
New England	12	12
Indianapolis	9	12
Green Bay	8	11
Pittsburgh	6	9
Philadelphia	6	8

ROAD WARRIORS

Since the start of the 2000 season, the Patriots have the best regular-season road record in the NFL.

45
9-1 .61
51 .60
55 .57

DECADE OF DOMINANCE

The Patriots regular-season record of 134-42 [.761] over the past 10 seasons is the best in the NFL. Over the past 10 years, only five NFL teams have posted a winning percentage of .600 or better. The Patriots are the only team over .700

	BEST RECORDS SINCE 2005				
Team	W	L	T	Pct.	
New England	134	42	0	.761	
IIndianapolis	118	58	0	.670	
Pittsburgh	111	65	0	.631	
Green Bay	108	67	0.10	.616	
Denver	107	69	0	.608	
Baltimore	101	75	0	.574	
San Diego	101	75	0	.574	
Seattle	101	75	0	.574	

WINNING THE CLOSE ONES

Since 2001, the New England Patriots own the NFL's best record (including postseason) in games decided by three points or fewer. The Patriots are the only team with a winning percentage above .700 in those games. The Patriots are 7-1 in those close games in the playoffs, the only defeat is a 17-14 loss to the N.Y. Giants in Super Bowl XLII.

BEST RECORD IN GAMES DECIDED BY 3 POINTS OR FEWER (Playoffs Included)

Team	W	L	Т	Win Pct
New England Patriots	38	15	0	.717
Indianapolis Colts	40	18	0	.689
Denver Broncos	33	22	0	.600
Chicago Bears	29	20	0	.592
Atlanta Falcons	34	25	1	.575

DECEMBER REIGN

Since 2001, the Patriots own the NFL's best December record, with a 54-10 mark in 64 games over the last 15 seasons. New England is the only team with a win percentage over .800 during that span.

	HIGHEST DECEMBER WIN PCT (2001-15)			
Team	W	L	Ť	PCT.
New England	54	10	0	.844
Pittsburgh	46	19	0	.708
Green Bay	44	20	0	.688
Indianapolis	43	23	0	.652
Philadelphia	43	22	0	.662
Carolina	42	23	0	.646

THE GREAT EIGHT

The Patriots have the most overall wins among the original eight AFL teams.

OVERALL VICTORY TOTAL OF ORIGINAL AFL TEAMS (REGULAR AND POSTSEASON)

TEAM	W	L	<u> </u>
New England Patriots	491	400	9
Denver Broncos	479	405	10
Oakland Raiders	469	415	11

A DOZEN W'S

The Patriots have won at least 12 games 10 times in team history, including six straight seasons from 2010-15. San Francisco owns the NFL record with thirteen 12-win seasons since the NFL merger.

TEAMS WITH 4 CONSECUTIVE 12-WIN SEASONS SINCE 1970 MERGER

Indianapolis Colts	/ (2003-09)
New England Patriots	6 (2010-15)
Dallas Cowboys	4 (1992-95)

12-WIN SEASONS SINCE 1970 MERGER

TE THIT BEAGOING CHIEF OF THE HOEF	
1. San Francisco	13
2. Dallas	11
3. Denver	11
4. New England	10
5. Pittsburgh	9
6. Indianapolis	8

2016 OPPONENTS DETERMINED

The Patriots 2016 opponents have been determined. In addition to playing each of the other AFC East opponents twice, the Patriots will play one game against each of the AFC North and NFC West teams. As the first-place team in the AFC East, the Patriots will play the first-place team of the AFC South (Houston) and AFC West (Denver).

Home: Buffalo, Miami, NY Jets, Baltimore, Cincinnati, Houston, Los Angeles, Seattle.

Away: Buffalo, Miami, NY Jets, Cleveland, Denver, Pittsburgh, Arizona, San Francisco.





PROTECTING THE BALL

Since 2008, the Patriots lead the NFL with 49 games without turning the ball over. The Patriots are 44-5 in those games.

	T	ZERO TURNOVER GAMES (SINCE 2008)
<u>Rk</u>	Team	Zero-Turnover Games
1	New England	49
2	Green Bay	44
3	San Francisco	43
4	Kansas City	41
5	Baltimore	36

BOUNCE BACK PATS

Since the beginning of 2003, the Patriots are 39-6 (.867) in regular-season games following a loss, The Patriots have dropped back-to-back regular season games just six times since 2003 (2006, 2009, 2011, 2012 and 2015 (two times). As a starter in his career, Tom Brady is 41-10 in games following a loss.

SECOND-HALF LOCKDOWN

The Patriots have won 81 straight regular-season home games when leading at halftime, adding to their NFL record. The last Patriots loss at home after leading at halftime was on Dec. 24, 2000 (vs. Miami), when the Patriots lost 27-24 after leading 21-17 at halftime. New England has never lost a regular-season game at Gillette Stadium when leading at halftime, going 75-0 since 2002.

STELLAR INTER-CONFERENCE RECORD

The New England Patriots own a 45-11 (.804) vs. NFC teams since realignment in 2002, the best inter-conference record in the NFL during that time.

NFL'S BEST INTER-CONFERENCE RECORD SINCE 2002

Team	W	L	Т	Pct.
New England	45	11	0	.804
Pittsburgh	38	17	1	.688
Indianapolis	36	20	0	.643
Baltimore	34	22	0	.607
Cincinnati	34	20	2	.625
Denver	34	22	0	.607



SACK PACE

The Patriots defense finished second in the NFL with **49** sacks in **2015**, good for the highest sack total under Bill Belichick. The previous best under Belichick was 48 sacks in 2013. The 49 sacks are the most sacks for the Patriots since having 51 in 1985.

SACKS	YARDS
52	351
49	358
48	311
47	290
45	311
	52 49 48 47

SACK STREAK

The Patriots recorded at least one sack in every game in 2015. The Patriots also finished with a sack in every game in 1979, 1977, 1973 and 1963. The Patriots have a streak of 29 straight games with at least one sack, the longest streak in the NFL. The last time the Patriots did not have a sack was vs. Oakland on Sept. 21, 2014.

MOST SACKS UNDER BELICHICK

The Patriots recorded 49 sacks in 2015, the sixth-most in team history. MOST SINGLE SEASON SACKS IN PATRIOTS HISTORY 1. Boston Patriots, 1963 66

1. Boston Patriots, 1963	66
2. New England Patriots, 1977	58
3. New England Patriots, 1979	57
4. New England Patriots, 1984	55
5. New England Patriots, 1985	51
6. New England Patriots, 2015	49
Bold & Highlighted- NFL leader	

STINGY DEFENSE SHINES AGAIN

The Patriots defense allowed 19.7 points per game in 2015, marking the 10th season since 2001 that the team kept opponents under 20 points per game, tied with Baltimore and Pittsburgh for the most in the NFL over that span. SEASONS ALLOWING 20 POINTS PER GAME OR FEWER SINCE 2001

Team	Seasons	Years
New England	10	2001, 2003-04, 2006-10, 2014-15
Baltimore	10	2001, 2003-06, 2008-11, 2014
Pittsburgh	10	2001, 2004-08, 2010-12, 2015
Miami	8	2001-03, 2005-06, 2008, 2011-12

DEFENSE ALLOWS JUST 15 RUSH YARDS

The Patriots allowed the Dolphins (10/29/15) to gain just 15 yards rushing, the fourth-lowest opponent rushing total in Patriots history and the fewest rushing yards allowed by the team since allowing 14 to Buffalo on December 11, 2005.

FEWEST RUSHING YARDS ALLOWED IN PATRIOTS HISTORY

Date	Opp.	Att	Yds	Avg
12/17/1961	SD	16	2	0.1
10/11/1998	KC	11	14	1.3
12/11/2005	Buf	12	14	1.2
10/29/2015	Mia	13	15	1.2
11/1/1963	Hou	12	19	1.6
11/16/2014	Ind	16	19	1.2
12/4/1988	Sea	19	20	1.1
9/9/2012	Ten	16	20	1.3
9/22/1963	Oak	10	24	2.4
12/11/1977	Mia	19	25	1.3



RED HOT RED ZONE

New England's offense strung together a lot of long drives in 2015. The Patriots finished second to Ariozna and Carolina with 61 red-zone possessions and second with 334 points. The Patriots best production in the red zone under Bill Belichick was in 2007 and 2011 with 72 red zone posessions.

NFL TEAM OFFENSE INSIDE THE 20				
Team	Poss.	TD	FG	Pts.
Arizona	63	38	22 22	327
Carolina	63	43	16	346
New England	61	40	18	334
Cincinnati	50 58 77	38	8380120583	302





PROLIFIC

Rob Gronkowski and Tom Brady have connected on 64 touchdown passes, the second-most touchdown connections between a quarterback and a tight end in NFL history.

Quarterback	TightEnd	Team TD Cor	nections
Philip Rivers	Antonio Gates	San Diego	77
Tom Brady	Rob Gronkowski	New England	64
Drew Brees	Jimmy Graham	New Orleans	51
Drew Bledsoe	Ben Coates	New England	45
Peyton Manning	Dallas Clark	Indianapolis	44
Sonny Jurgensen	Jerry Smith	Washington	43
Dan Fouts	Kellen Winslow	San Diego	41
John Elway	Shannon Sharpe	Denver	41

TAKING CARE OF BALL PAYS OFF

Since 2002, the Patriots are an NFL-best 102-15 when throwing no interceptions.

TEAM GAMES WITH	I O INTS	W-L-T	WIN PCT.
New England	117	102-15-0	.872
Kansas City	108	68-40-0	.630
San Francisco	102	73-28-1	.721
Jacksonville	100	60-40-0	.600
Indianapolis	98	83-15-0	.847
Philadelphia	97	69-28-0	.711
San Diego	93	70-23-0	.753
Baltimore	92	77-15-0	.837
Denver	91	72-19-0	.791
Tennessee	90	65-25-0	.722

SCORING PACE

The Patriots finished third in the NFL with 465 points in 2015, the sixth most in team history. The Patriots finished third in the NFL with 52 touchdowns in 2015. The 52 touchdowns are tied for the fifth-most in team history.

MOST PATRIOTS TD/SEASON	MOST PATRIOTS PTS / SEASON
75 in 2007	589 in 2007
67 in 2012	557 in 2012
65 in 2010	518 in 2010
61 in 2011	513 in 2011
52 in 2014	468 in 2014
52 in 2015	465 in 2015
52 in 1980	444 in 2013
52 in 1961 50 in 2009	

TOP-10 TEAM

The Patriots offense (4th) and defense (9th) both finished in the Top 10 in 2015. The last time the Patriots offense and defense finished in the top 10 in the same season was 2008 when the offense finished No. 5 and the defense No. 10.

PATRIOTS SEASONS WITH A TOP 10 OFFENSE AND TOP 10 DEFENSE (SINCE 1970 MERGER)

(SINCE 1370 WENGER)			
2015	Offense-6	Defense-9	
2008	Offense-5	Defense-10	
2007	Offense-1	Defense-4	
2004	Offense-7	Defense-9	
1985	Offense-9	Defense-7	
1980	Offense-10	Defense-8	
1979	Offense-8	Defense-3	
1978	Offense-1	Defense-9	

RECORD SCORING STREAK

The Patriots set an NFL record by scoring in 38 consecutive quarters from Week 1 to Week 11 in 2015.

THE MOST CONSECUTIVE REGULATION QUARTERS WITH AT LEAST ONE POINT:

Team	Year (s)	Consec. quarters with points scored
New England	2015	38
St. Louis	1999-2000	31
Indianapolis	2005	31
New England	1993-94	27
Kansas City	2002	27
Oakland	2002	27

RUSH TO VICTORY

Since 2000, New England is 41-1 in the regular season when a Patriot eclipses 100 yards rushing. The only loss during the Bill Belichick era came at Miami on Dec. 20, 2004, when Corey Dillon rushed for 121 yards on 26 carries and the Patriots lost to the Dolphins, 29-28. Since then, New England is 28-0 with a 100-yard rusher.

2015 NOTES OF INTEREST

BILL BELICHICK

★ Bill Belichick (246) moved past Curly Lambeau (229) for fourth place all-time on the NFL wins list. Tom Landry is in third place with 270 total wins.

★ Belichick (23) moved past Tom Landry (20) and now has the most postseason wins by any head coach.

★ Belichick has led the Patriots to 15 consecutive winning records (2001-15), second all-time, behind 20 by Tom Landry (1966-85).

TOM BRADY

★Tom Brady (4,770) reached 4,000 yards in 2015 for his eighth 4,000-yard passing season. He joined Peyton Manning (14) and Drew Brees (10) as the only players with at least eight 4,000-yard seasons.

 \star Brady has 172 regular season wins with the Patriots, the most wins by a quarterback with one team. Brett Favre is second with 160 wins with Green Bay.

 \star Brady (223) is one of nine NFL quarterbacks with 200 career starts. His 155 wins in his first 200 starts are the most in NFL history. Peyton Manning is second with 136 wins in his first 200 starts.

JULIAN EDELMAN

 \star Edelman led the team with 92 receptions, which was eighth in the NFL in 2014.

 \star Edelman returned a second-quarter punt 84 yards for a touchdown vs. Denver Nov. 2, 2014 and now has a franchise-best four punt returns for a touchdown.

★ Edelman has a 12.0 career punt return average, third in the NFL since the 1970 merger, Rick Upchurch (12.1) and Devin Hester (12.1 avg.).

ROB NINKOVICH

* Rob Ninkovich has 14 fumble recoveries since 2010, the most of any player in the NFL over that time. J.J. Watt is second with 12.

★ Ninkovich recorded his eighth sack of the season vs. Miami (12/14/14) and had at least eight sacks in three consecutive seasons, becoming the first Patriots player to have at least eight sacks in three consecutive seasons since Pro Football Hall of Famer Andre Tippett achieved the feat from 1985-87 (1985, 16 1/2, 1986, 9 1/2 and 1987 12 1/2).

STEPHEN GOSTKOWSKI

★ Stephen Gostkowski led the NFL with 151 points in 2015. It is the fourth straight season that he led the NFL in scoring (2012-2015). He also led the NFL in scoring in 2008. He joins Don Hutson (5) and Gino Cappelletti (5) as the only NFL players to lead the NFL in scoring in at least five seasons.

★ Gostkowski made 94.6 percent of his field goals in 2014 (35-of-37), setting a new team record for field goal percentage in a single season. The previous best was 93.9 by Adam Vinatieri (31-of-33) in 2004.





PATRIOTS

*The 2015 Patriots matched the Oakland Raiders (1973-1977) as only the second team in NFL history to advance to five straight conference champion-ship games.

*The Patriots have won seven straight division titles (2009-15) to match the Los Angeles Rams (1973-79) for the most consecutive division titles in NFL history.

2015 HONORS & AWARDS

<u>QB TOM BRADY</u>

- ★ NFL Pro Bowl (11th selection)
- ★ AFC Offensive Player of the Month (September)
- ★ AFC Offensive Player of the Week (8)
- ★ Pro Football Writers Association All-AFC Team

<u>DL MALCOM BROWN</u>

★ Pro Football Writers Association All-Rookie Team

CB MALCOLM BUTLER

★ NFL Pro Bowl (1st selection)

LB JAMIE COLLINS

★ Associated Press All-Pro: Second Team

★ NFL Pro Bowl (1st selection)

K STEPHEN GOSTKOWSKI

- ★ Associated Press All-Pro: First Team
- MFL Pro Bowl (4th selection)
- ★ AFC Special Teams Player of the Month (September)
- ★ AFC Special Teams Player of the Week (7)
- ★ AFC Special Teams Player of the Week (10)
- ★ Pro Football Writers Association All-NFL Team
- TE ROB GRONKOWSKI
- ★ Associated Press All-Pro: First Team
- ★ NFL Pro Bowl (4th selection)
- ★ Pro Football Writers Association All-NFL Team
- <u>DE CHANDLER JONES</u>
- ★ NFL Pro Bowl (1st selection)
- ST MATTHEW SLATER

74

NFL Pro Bowl (5th selection)

BILL BELICHICK

*Bill Belichick (6) needs to reach one more Super Bowl as a head coach to break a tie with Don Shula (6) for the most conference titles.

*Belichick has four Super Bowl wins as a head coach to match Pittsburgh's Chuck Noll for the most wins. With one more Super Bowl win, Belichick will have the most wins by a head coach in Super Bowl history.

*Belichick has led the Patriots to 15 straight winning seasons, the second most consecutive winning seasons all-time to the 20 by Tom Landry.

*Belichick is the first head coach to lead his team to seven straight division titles (2009-15). Paul Brown (1950-55), Tom Landry (1966-71), Bud Grant (1973-78) and Chuck Noll (1974-79) all led their team to six straight division titles.

*Belichick has 13 division titles as a head coach to tie Tom Landry and Don Shula for 13, the most division titles among all head coaches.

*Bill Belichick (2007 and 2015) and Don Shula (1972 and 1984) are the only two head coaches to lead their teams to starts of 10-0 or better in the Super Bowl era.

TOM BRADY

CONSISTENT WINNER

Tom Brady has 172 career regular-season wins with the Patriots, the most wins by a starting quarterback with one team.

QUARTERBACK	TEAM	CAREER WINS
Tom Brady	New England	172
Brett Favre	Green Bay	160
John Elway	Denver	148
Dan Marino	Miami	147
Peyton Manning	Indianapolis	141

TOM BRADY (CONT.)

*Brady is in his 16th season with the Patriots, tying former Patriots QB Steve Grogan (1975-90) for most seaons with the Patriots.

*Brady [428] became the fourth NFL player to ever reach 400 career touchdown passes on a second quarter TD pass vs. Jacksonville (9/27/15).

*Brady (36) reached 30 touchdown passes in 2015, to become just the fourth player in NFL history with at least 30 or more touchdown passes in six seasons.

 * Brady (4,770) reached 4,000 passing yards in 2015 to become just the third player in NFL history with at least eight 4,000-yard passing seasons.

*Brady has now played in 225 career games with the Patriots, moving past Bruce Armstrong [212] for most games played in Patriots history. He has started in 223 games and moved past Armstrong [212] for most starts in Patriots history.

*Tom Brady made his 14th opening day start with the Patriots in 2015. The only NFL quarterbacks with more opening day starts with one team are John Elway (16 with Denver), Dan Marino (16 with Miami) and Brett Favre (15 with Green Bay).

 \star Tom Brady (2007 and 2015) and Peyton Manning (2005 and 2009) are the only Super Bowl era quarterbacks to lead their teams to two 10-0 or better starts to a season.

STEPHEN GOSTKOWSKI

* Stephen Gostkowski has led the NFL in scoring in each of the last four seasons (2012-15) after leading in 2015 with 151 total points. He becomes just the third NFL player to lead the NFL in scoring in at least four consecutive seasons, joining Don Hutson (1940-44) and Gino Cappelletti (1963-66).

*Stephen Gostkowski joins Don Hutson (5) and Gino Cappelletti (5) as the only NFL players to lead the NFL in scoring in five seasons. Gostkowski has led the NFL in scoring in 2008, 2012, 2013, 2014 and 2015.

*Gostkowski (276) moved past Adam Vinatieri (263) for the most field goals in team history.

*Gostkowski moved past Matt Stover (422) and is first in NFL history with 463 consecutive regular season extra points.

ROB GRONKOWSKI





Rob Gronkowski became the second Patriots player with 60 career touchdowns and the fifth NFL tight end with 60 touchdowns. He reached 60 touchdowns in 70 games, the fastest among all tight ends.

MOST TOUCHDOWNS BY PATRIOTS PLAYER

<u>Player</u>	<u>Touchdowns</u>
Stanley Morgan	68 (67-rec, 1-rt)
Rob Gronkowski	66 (65-rec, 1 rush)
Ben Coates	50 (50-rec)
Randy Moss	50 (50-rec)

*Rob Gronkowski has 66 overall touchdowns and needs three touchdowns to move past Stanley Morgan (68) to become the all-time leader in touchdowns scored for the Patriots.

*Gronkowski (65) needs three receiving touchdowns to move past Stanley Morgan (67) to become the all-time leader in receiving touchdowns for the Patriots.

*Gronkowski became the seventh Patriots player to reach 5,000 receiving yards (5,555). He reached 5,000 yards in his 72nd NFL game to become the second fastest tight end to reach 5,000 yards. Kellen Winslow reached 5,000 yards in his 69th game.





TEAM

PATRIOTS 2015 CAPTAINS

The Patriots 2015 team captains were elected by their teammates.

OFFENSE

★ QB Tom Brady, T Nate Solder and OL Ryan Wendell
 DEFENSE
 ★ LB Jerod Mayo, S Devin McCourty and DL Rob Ninkovich

SPECIAL TEAMS

★ Matthew Slater

Brady was chosen as a captain for the 14th straight season. Mayo served his seventh season as a captain. McCourty and Slater are captains for a fifth time. Ninkovich was a captain for the second time, while Solder and Wendell were first time team captains.

SEVEN STRAIGHT TITLE

The Patriots have won seven straight AFC East titles, the longest streak in AFC East history. The Patriots have won 13 of the last 15 division crowns and join the Los Angeles Rams (7-1973-79) for the most consecutive divisiton titles.

MOST CONSECUTIVE DIVISION TITLES

Division	Titles	Years	
AFC East	7	2009-15	
NFC West	7	1973-79	
AFC Central	6	1974-79	
NFC Central	6	1973-78	
NFL Capitol/NFC East	6	1966-71	
American/Eastern Conf.	6	1950-55	
AFC East	5	2003-07	
AFC West	5	2011-15	
AFC South	5	2003-07	
NFC East	5	1992-96	
NFC West	5	1986-90	
NFC Central	5	1984-88	
AFC West	5	1972-76	
	AFC East NFC West AFC Central NFC Central NFL Capitol/NFC East American/Eastern Conf. AFC East AFC West AFC South NFC East NFC West NFC Central	AFC East7NFC West7AFC Central6NFC Central6NFL Capitol/NFC East6American/Eastern Conf.6AFC East5AFC West5AFC South5NFC East5NFC West5NFC West5NFC West5NFC West5NFC Central5	

SUCCESS WITH BALL SECURITY

In 2014, the Super Bowl champion Patriots and the NFC North champion Packers had only 13 giveaways, tied for the third fewest giveaways in a 16game season in NFL history. The 2015 Patriots had the fewest giveaways in the NFL with 14. The Patriots are one of seven teams to have as few as 14 turnovers in a 16-game season, joining: Seattle (2014), Indianapolis (2013), Washington (2012), Green Bay (2011), Kansas City (2010) and the New York Giants (1990).

FEWEST GIVEAWAYS IN 16-GAME SEASON

2011 San Francisco	10
2010 New England	10
2014 Green Bay	13
2014 New England	13
2008 Miami	13
DODD NI V LOT	10
2008 New York Giants	13

BILL BELICHICK

WINNING SEASONS

Belichick (15 straight winning seasons) has the second-most consecutive winning seasons all time, trailing only Tom Landry with 20.

MOST CONSEC. DIVISION TITLES

Bill Belichick is the first NFL coach to lead his team to seven consecutive division titles. Paul Brown (1950-55), Tom Landry (1966-71), Bud Grant (1973-78) and Chuck Noll (1974-79) led their teams to six straight titles.

NFL COACHES WITH THE MOST CONSECUTIVE DIVISION TITLES

Head Coach	Teams	Consecutive Division Titles
Bill Belichick	Patriots	7 (2009-2015)
Paul Brown	Cleveland	6 (1950-1955)
Tom Landry	Dallas	6 (1966-1971)
Bud Grant	Minnesota	6 (1973-1978)
Chuck Noll	Pittsburgh	6 (1974-1979)

SUPER STATUS

Bill Belichick won his sixth conference title in 2014 to reach the Super Bowl, tying Miami's Don Shula for the most Super Bowl appearances by a head coach. His four Super Bowl titles tied Chuck Noll for the most Super Bowl titles by a head coach.

POSTSEASON SUCCESS

Belichick (23 playoff wins) passed Tom Landry (20) for the most postseason wins as a head coach.

MOVING ON UP

Belichick (246 overall career wins) moved past Curly Lambeau (229) for sole possession of fourth place on the NFL's all-time list.

CAREER WINS

Bill Belichick has 223 career regular-season wins, fifth all-time in NFL history.

HEAD COACH	CAREER WINS
Don Shula	328
George Halas	318
Tom Landry	250
Curly Lambeau	226
Bill Belichick	223

TOM BRADY

RECORD TITLE HOLDER

Tom Brady earned his NFL record 13th division championship in 2015.

QUARTERBACK	CAREER DIVISION TITLES
Tom Brady	13 656666
Peyton Manning	12
Joe Montana	9
Brett Favre	8
Terry Bradshaw	5555.5.5.7.1555555555555555555555555555
John Elway	7





MOST CONSEC. DIV. TITLES

Tom Brady set an NFL record by leading the Patriots to their seventh straight division title.

NFL RECORD FOR MOST CONSECUTIVE DIVISION TITLES BY A STARTING			
	Player	Team	Consecutive Division Titles
	Tom Brady	Patriots	7 (2009-2015)
	Terry Bradshaw	Steelers	6 (1974-1979)
	Fran Tarkenton	Vikings	6 (1973-1978)

TOUCHDOWN TOM

Brady is tied with Drew Brees for third all-time with 428 career touchdowns. and is one of five NFL player to reach 400 touchdown passes.

300-YARD GAMES

Brady is third all-time with 71 career 300-yard passing games. Drew Brees (96) and Peyton Manning (93) are the only quarterbacks in front of him.

30 TD PASSES

Brady (36) reached 30 touchdown passes in 2015 and is just the fourth player in NFL history with at least 30 or more touchdown passes in six seasons. His 36 touchdowns led the NFL in 2015.

4,000-YARD PASSING SEASON

Brady (4,770) reached 4,000 passing yards in 2015. It is his eighth 4,000yard season to join Peyton Manning (14) and Drew Brees (10) as the only players with at least 10 4,000-yard seasons.

PLAYER OF THE WEEK

Brady (25) needs two more AFC Offensive Player of the Week honors to tie Peyton Manning (27) for the most player of the week honors in NFL history.

12-WIN SEASONS

Since entering the NFL in 2000, Tom Brady's teams have reached 12 regular-season wins in 10 different seasons, second all-time, behind Peyton Manning.

STARTING QBS WITH THE M	10ST 12-WIN REGULAR SEASONS IN NFL HISTORY
PLAYER	SEASONS

Peyton Manning	12
Tom Brady	10
Brett Favre	6
John Elway	4
Jim Kelly	4

STEPHEN GOSTKOWSKI

KICKING INTO THE RECORD BOOKS

Gostkowski became the Patriots all-time scoring leader, passing Adam Vinatieri (1,158), with a 35-yard field goal vs. Miami (12/14/14).

PATRIOTS ALL-TIME LEADING SCORERS

1. Stephen Gostkowski	<mark>1,330</mark>
2. Adam Vinatieri	1,158
3. Gino Cappelletti	1,130
4. John Smith	692
5. Tony Franklin	442

NFL SCORING LEADER #1

Stephen Gostkowski has led the NFL in scoring in each of the last four seasons (2012-15) after finishing with 151 total points in 2015. He joins Don Hutson (5) and Gino Cappelletti (5) as the only NFL players to lead the NFL in scoring in at least five seasons.

NFL SCORING LEADER #2

Stephen Gostkowski led the NFL with 151 points in 2015, the ninth highest total in NFL history. He is the first NFL player to have four seasons of 150 or more points - 158 in 2013, 156 in 2014, 153 in 2012 and 151 in 2015.

ROB GRONKOWSKI

GRONK REACHES 1,000

Gronkowski (1,176) reached 1,000 receiving yards for the third time in his career in 2015. He is the sixth NFL tight end with at least three career 1,000 yard seasons.

FIRST WITH S

Gronkowski became the first tight end in NFL history to have five seasons with 10 or more touchdowns after reaching double-digit touchdowns in 2015.

NFL TIGHT ENDS WITH MOST 10-PLUS TOUCHDOWN SEASONS Rob Gronkowski 5 (10 -2010, 18-2011, 11-2012, 11-2014, 11-2015) Antonio Gates 4

Antonio Gates	4
Tony Gonzalez	З
Jimmy Graham	З
Dallas Clark	2
Vernon Davis	2
Shannon Sharpe	2
Wesley Walls	2
Julius Thomas	2

ALL-TIME TDS

Gronkowski now has 66 total touchdowns (65 receiving and 1 rushing) and ranks second in team history to the 68 total touchdowns by Stanley Morgan.

RECEPTIONS STREAK

Gronkowski has a streak of 80 consecutive regular-season games with a reception - every regular season game of his career since 2010.

LONGEST CURRENT STREAKS OF CONSECUTIVE GAMES WITH A RECEP-TION BY TIGHT ENDS

119 Jason Witten (Dallas) <mark>80 Rob Gronkowski</mark>





PATRIOTS ARE MOST FREQUENT SUPER BOWL TEAM OVER LAST 32

The Patriots have won eight conference championships since the 1984 season and have more conference titles than any other team over the last 32 years (since 1984). Additionally, the Patriots' seven conference titles over the last 27 years are two more than the next closest team and New England's six conference titles over the last 17 years are more than any other team.

Most Super Bowl Wins

in Last 12 Seasons (2004-2015)										
New England										
Pittsburgh										
N.Y. Giants										
6 Other Teams										

Most Super Bowl Wins

in Last 22 Seasons (1994-2015)											
New England											
Denver											
Pittsburgh											
Green Bay											
N.Y. Giants											
Baltimore											
7 Other Teams											

Most Super Bowl Wins

TEAM

Denver

Seattle

Green Bay

Cincinnati

Pittsburgh

Carolina

San Francisco

New England

in Last 32 Seasons (1984-2015)												
New England												
N.Y. Giants												
San Francisco												
Dallas												
Denver												
4 Other Teams												

Most Conference Championships in Last 9 Seasons (2007-2015)

New England	
Denver	
Pittsburgh	
N.Y. Giants	
Seattle	
7 Other Teams	

Most Conference Championships in Last 12 Seasons (2004-2015)

New England											
Pittsburgh											
Seattle											
Denver											
Indianapolis											
N.Y. Giants											
8 Other Teams											

Most Conference Championships

in Last 17 Seasons (1999-2015)												
New England 6												
Pittsburgh												
N.Y. Giants												
Seattle												
5 other teams												

Most Conference Championships in Last 22 Seasons (1994-2015)

New England
Pittsburgh
Denver
Green Bay
N.Y. Giants
Seattle
5 Other Teams

Most Conference Championships

New England													. 7
Denver													.5
Buffalo													.4
N.Y. Giants													.4
Pittsburgh													.4
3 Other Teams	5			•	•			•	•				.З

Most Conference Championships Last 20 Cas - (100/ 001E)

In Last 32 Sea	as	50	n	5	('I	э	ø	4	~	U	ַכ	J				
New England																. 8
Denver																.7
N.Y. Giants																. 5
San Francisco																.5
Buffalo																.4
Pittsburgh																.4
3 Other Team	S															.З

Points

2264

2233 2231

1969

1968

1967

. . . 1949

. 1926

. . . . 2447

YOU DONE FOR ME LATELY? AVE

Since the 2011 season, the Patriots have maintained their spot atop the NFL in terms of regular season winning percentage and regular season points scored. Since the beginning of the 2011 season, the Patriots have the NFL's highest winning percentage and scored the most points in the NFL. The Patriots also have the NFL's second highest winning percentage since 2012 and have scored the most points since 2012. **HIGHEST WINNING PERCENTAGE SINCE 2011**

MOST POINTS SCORED SINCE 2011

	PA	Team	
	<mark>1639</mark>	New England	
	1728	Green Bay	
ļ	1794	Denver	•
7	1322	New Orleans	•
)	1571	Philadelphia	•
7	1501	Carolina	•
3	1598	Seattle	
	1715	Cincinnati	
,	1715	Dallas	•

47 **HIGHEST WINNING PERCENTAGE SINCE 2012**

W

61

58 22

56 23

53

52 27

49 30

49 31

L

19

27

32

Т

0

0

1

Π

1

1

0

1

TEAM	W	L	т	PCT.	PF	PA
Denver	50	14	0	.781	1924	1338
New England	48	16	0	.750	1934	1297
Seattle	46	18	0	.719	1646	1007
Cincinnati	43	20	1	.680	1605	1248
Green Bay	41	22	1	.648	1704	1435
Carolina	41	22	1	.648	1562	1286
Indianapolis	41	23	0	.641	1539	1500
Arizona	39	25	0	.609	1428	1297
Pittsburah	37	27	0	.578	1574	1371

PCT.

.763

.725

.706

.663

.656

619

.613

.594

PF

2447

2233

2264

1967

1949

1727

1899

1968

HIGHEST WINNING PERCENTAGE SINCE 2013

TEAM	W	L	Т	PCT.	PF	PA
Denver	37	11	0	.771	1443	1049
New England	36	12	0	.750	1377	<u>966</u>
Seattle	35	13	0	.729	1234	762
Carolina	34	13	1	.719	1205	913
Arizona	34	14	0	.708	1178	936
Cincinnati	33	14	1	.698	1214	928
Kansas City	31	17	0	.646	1188	873

MOST POINTS SCORED SINCE 2012

	•	_	_	-	-	_	_			_		-	 -						
Team																		Ρ	oints
New England																			<mark>1934</mark>
Denver																			1924
Green Bay																			
New Orleans.																			1684
Seattle																			
Cincinnati																			1605
Pittsburgh																			
Philadelphia .																			1573

MOST POINTS SCORED SINCE 2013

	leam																											Р	oint	s
	Denver	ź		4		Ľ,		2	4	4	•	ģ			1	ί.				÷		्	•		ŕ	Ļ			144	З
	New England																												137	7
	Philadelphia .					÷	÷			2		4	í,		2	1	1	4	Ģ	ĩ	ï	¥	1		2				129	3
	Green Bay																													
	Pittsburgh																													
	Seattle																													
	New Orleans.																													
ŝ	Cincinnati	•	•	ł	×.	÷	ł	ŀ	ł	ì,	ē	3		8	6	ş		6	3	ł,	÷	ł		8	•	ł	÷	2	121	4





BY THE NUMBERS

<u>3</u> DE Chandler Jones set a career high with 3 sacks in the win at Buffalo on Sept. 20, 2015. He has nine career multi-sack games and had four in 2015. **4**

Stephen Gostkowski executed a successful onside kick vs. Washington (11/08/15) and vs. Philadelphia (12/06/15). It is his third [Cleveland - 12/8/13] and the fourth in team history. The first came when Jim Lee Hunt recovered a Gino Cappelletti kick at the end of the first half in a 26-10 win vs. the NY Jets (9/27/64).

4 The 2015 Patriots were the fourth defending Super Bowl Champion to start the season with a record of 10-0 or better, joining Green Bay (2011-13-0), Denver (1998-13-0) and San Francisco (1990-10-0). **5**

Rob Gronkowski had five 100-yard games in 2015. The NFL record for most 100-yard games by a tight end in a season is six by Tony Gonzalez (2004 and 2000) and Jimmy Graham (2013). Gronkowski also had five in 2011.

The Patriots became the first team in $\overline{\text{NFL}}$ history in 2014 to earn five straight first-round byes and extended that record with their sixth straight bye in 2015. Dallas, San Francisco earned four straight byes from 1992 through 1995 and Denver earned four straight from 2012-2015.

The Patriots scored on each of their first nine drives before taking a knee to run out the clock in the win vs. Jacksonville (9/27/15), the first time in team history that has occured.

The Patriots lead the NFL with 11 first round byes since the current NFL playoff format was instituted in 1990.

 $\frac{15}{1000}$ The Patriots have gone 15 straight seasons without being swept by a division opponent after beating each of the AFC East teams in 2015, extending the longest such streak since the 1970 NFL merger. $\frac{16}{16}$

The Patriots have scored in the final possessions of the first half and the opening possession of the second half 16 times since 2009, first in the NFL. New Orleans is second with 14 such scoring drives.

<u>21</u>

The Patriots have won 21 straight home games against non-division AFC opponents. Their last loss to a non-division AFC team was a 33-10 loss vs. Pittsburgh on Nov. 30, 2008.

<u>38</u>

The Patriots set an NFL record by scoring in 38 straight quarters from $9/10/15{\cdot}11/23/15.$

<u>41-1</u>

Since 2000, the Patriots are 41-1 when a Patriots player eclipses 100 yards rushing. The only loss during the Bill Belichick era was on Dec. 20, 2004 in a 29-28 Miami win. Since then, the Patriots are 27-0 with a 100-yard rusher. **45-11**

Since realignment in 2002, the Patriots have the best inter-conference record in the NFL.

<u>57</u>

Stephen Gostkowski tied a team record with a 57-yard field goal at Dallas on Oct. 11, 2015.

<u>64</u>

Rob Gronkowski and Tom Brady have connected on 64 touchdown passes. It is the second-most connections between a quarterback and a tight end in NFL history and is eighth overall.

<u>81</u>

The Patriots have won 81 straight home games when leading at halftime, adding to their NFL record. The last time the Patriots lost at home after leading at halftime was on Dec. 24, 2000, vs. Miami when they lost 27-24 after leading 21-17 at halftime.

<u>115</u>

RB James White had a career-best $\overline{10}$ rec. for 115 yards vs. Philadelphia (12/06/15). His 115 yards are the fourth best for a RB in Pats history and his 10 rec. tie for fifth-most by a Pats RB.

TOM BRADY BY THE NUMBERS

Brady won his sixth conference title to pass John Elway (5) for most Super Bowl apprearances by a quarterback and matched DL Mike Lodish for the most Super Bowls played. Lodish played in six (four with Buffalo and two with Denver).

TOM BRADY BY THE NUMBERS (continued)

Brady joined Terry Bradshaw and Joe Montana as the only QBs with four Super Bowl wins. Only Hall of Fame DL Charles Haley (5) has more in NFL history.

<u>6</u> Brady (36) now has six seasons with 30 or more touchdowns. **10**

Brady played in his 10th conference championship game to match Gene Upshaw and George Blanda for the most conference championship game appearances. **13**

The number of division championships won by Tom Brady, the most division titles ever by a quarterback. Peyton Manning is second with 12. **16**

Brady set a Super Bowl record with 16 straight pass completions in Super Bowl XLVI vs. the New York Giants. 19

The longest streak of consecutive pass completions by Brady in a regular season game (Sept. 10, 2015 vs. Pittsburgh), a team record.

<u>92.0</u> The percent of quarterback keepers converted by Brady (103 of 112) for first downs (77-of-82 on third-and-2 or less and 26-of-30 on fourth-and-2 or less).

<u>172</u>

Brady has 172 career regular-season wins with the Patriots, the most wins by a starting quarterback with one team. Brett Favre is second with 160 with Green Bay.

THE KRAFT ERA

<u>4</u>

The number of Super Bowl championships the Patriots have won since Robert Kraft purchased the team in 1994. That mark is the highest total in the NFL over that span.

Z

The number of conference championships the Patriots have won since Robert Kraft purchased the team in 1994, setting a new NFL record for most conference championships as an owner.

<u>15</u>

The number of division championships won by the Patriots since Kraft purchased the team in $1994. \end{tabular}$

<u>17</u>

The number of playoff seasons earned by the Patriots in the 22 seasons since Robert Kraft purchased the team.

<u>38</u>

The number of playoff games the Patriots have appeared in since 1994, the most in the NFL. Green Bay has the second most with 33.

<u>239</u>

The number of consecutive home games that have been sold out, including all playoff and preseason games dating back to the 1994 season opener.

<u>266</u>

The number of games the Patriots have won since Robert Kraft purchased the franchise in 1994. Prior to Kraft's ownership, the team had won 225 total games in its entire history from 1960-93.

THE BELICHICK ERA

4

Bill Belichick has won four Super Bowls as a head coach to match Chuck Noll for the most Super Bowl wins by a head coach in NFL history.

Bill Belichick is the first coach to lead his team to four 500-point seasons (2007, 2010, 2011, 2012).

<u>4</u> Bill Belichick (246) passed Curly Lambeau (229) for sole possession of fourth place on the NFL wins list.

Super Bowl XLIX was Belichick's ninth Super Bowl overall, including six as a head coach and three as an assistant coach.

<u>13</u>


The number of 11-win seasons by Bill Belichick to tie Don Shula's 13.


SEVEN PATRIOTS SELECTED TO NFL PRO BOWL SQUAD

PATRIOTS

Pro Bowl Selections







15





Stephen Gostkowski 4th Selection



Rob Gronkowski 4th Selection





Tom Brady 11th Selection **Malcolm Butler** 1st Selection

Jamie Collins 1st Selection

Chandler Jones 1st Selection

Matthew Slater 5th Selection

Seven members of the New England Patriots were selected to the 2015 NFL Pro Bowl. Quarterback Tom Brady, CB Malcolm Butler, LB Jamie Collins, K Stephen Gostkowski, TE Rob Gronkowski, DE Chandler Jones and WR Matthew Slater (special teams) were selected to represent the New England Patriots in the 2016 NFL Pro Bowl on Sun., Jan. 31, 2016, at Aloha Stadium in Honolulu, Hawaii. The Patriots have now had at least five players selected to the Pro Bowl in each of the last seven seasons - (2009-5, 2010-8, 2011-8, 2012-7, 2013-5, 2014-7 and 2015-7).

Brady was named to the Pro Bowl for a franchise record 11th time in his 16-year career. This is Brady's seventh consecutive selection to the all-star game. He was voted to the Pro Bowl after each of the following seasons: 2001, 2004. 2005, 2007, 2009, 2010, 2011, 2012, 2013, 2014 and now, 2015. Brady led the NFL in touchdowns for the fourth time in his career with 36 and was third with 4,770 yards. He joined Drew Brees (10) and Peyton Manning (14) as the only NFL players to have at least nine seasons with 4,000 passing yards. He joined Manning



as the only NFL quarterbacks with four seasons with 35 or more touchdown passes. Brady also guided the Patriots to their 13th division title of his career, the most by a quarterback in NFL history.

Butler was named to the Pro Bowl for the first time. He is in his first year as a starter after joining the team as rookie free agent out of West Alabama in 2014. Butler made his first career interception when he sealed the Patriots' Super Bowl XLIX win vs. Seattle with an interception in the end zone with 26 seconds to play. Butler started all 16 games in 2015 and has totaled 72 tackles, two interceptions and a team-leading 15 passes defensed.

Collins was named to his first Pro Bowl. A second-round draft pick out of Southern Mississippi in 2013, Collins moved into the starting lineup midway through his rookie season. He led the team in tackles for the second straight season with 90 total tackles, has 5½ sacks, one interception, tied a team record with five forced fumbles, a blocked extra point, and a fumble return for a touchdown, despite missing four games earlier in the season.

Gostkowski was named to the Pro Bowl for the fourth time in his career and for the third straight season. He led the NFL with 151 points in 2015. He has led the NFL in points in 2008, 2012, 2013, 2014 and 2015, and joins Don Hutson (5) and Gino Cappelletti (5) as the only players to lead the league in scoring in five seasons. Gostkowski also surpassed Adam Vinatieri this year to become the team's all-time leader in field goals with 276 career field goals.

Gronkowski was named to the Pro Bowl for the fourth time after being selected in 2011, 2012 and 2014. He finished 2015 with 72 receptions for 1,176 yards and 11 touchdowns. He eclipsed 1,000 yards receiving and 10-plus touchdowns in a season for the third time in his career and is the only tight end in NFL history with three 1,000-yard and double-digit touchdown seasons. He is also the first tight end in NFL history with five 10-plus touchdown seasons.

Jones earned his first Pro Bowl berth after registering a career-high 121/2 sacks. A first-round draft pick out of Syracuse in 2012, Jones now has two 10-plus sack seasons after totaling 11 ½ sacks in 2013. Jones' 36 total sacks in his first four seasons are second only to Pro Football Hall of Famer Andre Tippett's 43½ sacks in his first four seasons with the Patriots.

Slater earned his fifth consecutive Pro Bowl selection as a special teams player. The former fifth-round draft pick out of UCLA earned a roster position with the Patriots as a rookie in 2008 with his contributions on special teams. Entering the 2011 season, teammates elected him as their special teams captain. That year, he was also selected to his first Pro Bowl. Since then, he has earned special teams captain honors to start each season and been voted to the Pro Bowl at season's end. He has led the Patriots in special teams tackles for five of the last six seasons, including a team-leading 17 special teams tackles in 2015.



TEAM OFFENSE

<u> </u>	29.92.92.0		44334666
CATEGORY	STAT	LEAGUE/YEAR	RANK
Points	465	NFL in 2015	3rd
Points	465	Team History	6th
First Downs	347	NFL in 2015	5th
First Downs	347	Team History	9th
3rd Down Conversions	88	NFL in 2015	13th
3rd Down Conversions	88	Team History	T-23rd
3rd Down Percentage	40.9	NFL in 2015	11th
Touchdowns	52	Team History	T-5th
Touchdowns	52	NFL in 2015	Зrd
Total Yards	5,991	Team History	6th
Passing Yards	4,812	Team History	4th
Passing Yards	4,812	NFL in 2015	4th
Passing First Downs	229	NFL in 2015	6th
Passing First Downs	229	Team History	5th
Pass Completions	404	Team History	2nd
Pass Completions	404	NFL in 2015	7th
Passer Rating	101.9	NFL in 2015	4th
Passer Rating	101.9	Team History	4th
Touchdown Passes	36	Team History	4th
Touchdown Passes	36	NFL in 2015	T-1st
Completion Percentage	64.2	Team History	6th
Turnovers	14	NFL in 2015	1st
Turnovers	14	Team History	Зrd
Turnover Differential	Plus-7	NFL in 2015	T-5th
Red Zone Scoring Pct.	95.1	NFL in 2015	3rd
			0.4

TEAM DEFENSE

CATEGORY	STAT	LEAGUE/YEAR	RANK
Points Allowed	315	NFL in 2015	10th
Rushing TDs Allowed	8	Team History	T-8th
Rushing TDs Allowed	8	NFL in 2015	T-6th
Sacks	49	NFL in 2015	2nd
Forced Fumbles	20	NFL in 2015	T-2nd
Rushing Yards Allowed	1,580	NFL in 2015	9th
Opp. Completion Percenta	ige 60.6	NFL in 2015	10th
Opp. Passer Rating	87.0	NFL in 2015	13th
Opp. Points Per Game	19.7	NFL in 2015	10th
4th Down Percentage	44.0	NFL in 2015	T-10th

DANNY AMENDOLA

CATEGORY	STAT	LEAGUE/YEAR	BANK
Yards Per Punt Return	12.0	NFL in 2015	1st*
*minimum 20 returns			

TOM BRADY

CATEGORY	STAT	LEAGUE/YEAR	RANK
Passer Rating	102.2	NFL in 2015	4th
Passer Rating	102.2	Team History	4th
Passing Touchdowns	36	Team History	T-3rd
Passing Touchdowns	36	NFL in 2015	1st
Pass Completions	402	Team History	1st
Pass Completions	402	NFL in 2015	4th
Pass Attempts	624	Team History	5th
Pass Attempts	624	NFL in 2015	3rd
Passing Yards	4,770	Team History	4th
Passing Yards	4,770	NFL in 2015	3rd
Interception Percentage	1.1	Team History	2nd
Interception Percentage	1.1	NFL in 2015	1st
Passing 1st Downs	228	Team History	5th
Passing 1st Downs	228	NFL in 2015	T-3rd

JAMIE COLLINS

CATEGORY	STAT	LEAGUE/YEAR	RANK
Forced Fumbles	5	NFL in 2015	1st
Forced Fumbles	5	Team History	T-1st

STEPHEN GOSTKOWSKI

CATEGORY	STAT	LEAGUE/YEAR	RANK
Points	151	NFL in 2015	1st
Points	151	Team History	4th
Points	151	NFL History	9th
Field Goals Made	33	NFL in 2015	T-2nd
Field Goals Made	33	Team History	4th
Field Goal Percentage	91.7	Team History	4th
Field Goal Percentage	91.7	NFL in 2015	T-5th
Field Goals Attempted	36	NFL in 2015	T-5th
Field Goals Attempted	36	Team History	6th
Extra Points Made	52	NFL in 2015	Зrd
Extra Points Made	52	Team History	4th
Field Goals 40+ Yards	16	Team History	T-1st
Field Goals 40+ Yards	16	NFL in 2015	1st

ROB GRONKOWSKI

CATEGORY	STAT	LEAGUE/YEAR	BANK
Receiving Yards	1,176	Tight Ends in 2015	1st
Receiving Yards	1,176	Tight Ends, Team History	2nd
Receiving Yards	1,176	Tight Ends, NFL History	10th
Receiving Yards Per Game	78.4	Tight Ends in 2015	1st
Receiving Yards Per Game	78.4	Tight Ends, Team History	2nd
Receiving Touchdowns	11	Tight Ends in 2015	T-2nd
Receiving Touchdowns	11	Team History	T-6th
Receiving Touchdowns	11	NFL in 2015	T-7th
Receiving Touchdowns	11	Tight Ends, NFL History	T-15th
Receptions	72	Tight Ends in 2015	T-8th
Receptions	72	Tight Ends, Team History	7th
Receptions Per Game	4.8	Tight Ends in 2015	7th
Receptions Per Game	4.8	Tight Ends, Team History	7th
Receiving 1st Downs	52	Tight Ends in 2015	T-2nd
Receiving 1st Downs	52	NFL in 2015	T-16th
Receiving 1st Downs	52	Team History	T-16th
25+ Yard Receptions	16	Tight Ends in 2015	1st
25+ Yard Receptions	16	Tight Ends, Team History	1st
25+ Yard Receptions	16	Tight Ends, NFL History	1st

CHANDLER JONES

CATEGORY	STAT	League/year	RANK
Sacks	12.5	NFL in 2015	5th
Sacks	12.5	Team History	T-3rd
Sack Yardage	89.5	NFL in 2015	6th
Forced Fumbles	4	NFL in 2015	T-2nd
Forced Fumbles	4	Team History	T-5th

MATTHEW SLATER

CATEGORY	STAT	LEAGUE/YEAR	RANK
Special Teams Tackles	17	NFL in 2015	T-4th

JAMES WHITE

CATEGORY	STAT	LEAGUE/YEAR	RANK
Receiving Yards	410	Running Backs in 2015	9th
Receiving Yards Per Game	29.3	Running Backs in 2015	10th
Receiving Touchdowns	4	Running Backs in 2015	T-2nd
Yards Per Reception	10.3	Running Backs in 2015	4th
25+ Yard Receptions	4	Running Backs in 2015	T-1st




BILL BELICHICK News & Notes

21ST SEASON AS HEAD COACH • 41ST NFL SEASON

Overall Record: 246-123 (.667) • Regular Season: 223-113 (.664) • Postseason: 23-10 (.697) With Patriots overall (2000-15): 209-78 (.728)

Super Bowl Titles: 6 (86, 90, 01, 03, 04, 14) • **Conf. Titles:** 9 (86, 90, 96, 01, 03, 04, 07, 11, 14) **Division Titles:** 20 (75, 78, 86, 89, 90, 96, 98, 01, 03, 04, 05, 06, 07, 09, 10, 11, 12, 13, 14, 15)



Bill Belichick is the only head coach in NFL history to win three Super Bowl titles in a four-year span. He has won more regular season games (123) and more games overall (136) during a 10-year stretch (2002-2011) than any other coach in NFL history. In the 2007 season, Belichick led the Patriots to the fourth undefeated and untied regular season in NFL history and the first since the NFL established a 16-game schedule in 1978. His 41 consecutive years as an NFL coach are second in NFL history to 43 by Tennessee's Dick LeBeau.



AMONG THE GREAT

Bill Belichick has recorded 246 career wins, which is fourth all-time in NFL history. Belichick owns a career winning percentage of .667, which is second all-time, behind George Halas (.682).

TOP WINNING PERCENTAGE AMONG HEAD COACHES WITH AT LEAST 160 WINS (INCL. POSTSEASON)

		•				
HEAD COACH	TEAM(S)	YEARS	W	L	Т	PCT.
George Halas	CHI	1920-29,33-41,46-55,58-67	324	151	31	.682
BILL BELICHICK	CLE/NE	1991-95,00-15	246	123	0	<mark>.667</mark>
Don Shula	BAL/MIA	1963-95	347	173	6	.665
Curly Lambeau	GB/CHI/WAS	1921-53	229	134	22	.630
NOTE ME		I I I I I I I I		1 16 1	1 10	

NOTE: Winning percentage calculated using current NFL rules, counting a tie as a half-win, half-loss.

MOVING ON UP

Bill Belichick is in fourth place on the NFL wins list with 246 career wins.

MOST WINS NEL COACHES					
HEAD COACH	TEAM(S)	YEARS	W	L	
Don Shula	BAL/MIA	1963-95	347	173	
Caanga Lialaa	CLII		204	151	

Don Shula	BAL/MIA	1963-95	347	173	6
George Halas	CHI	1920-29, 33-41, 46-55, 58-67	324	151	31
Tom Landry	DAL	1960-88	270	178	6
BILL BELICHICK	CLE/NE	1991-95,00-15	246	123	0
Curly Lambeau	GB/CHI/WAS	31921-53	229	134	22

NOTE: Winning percentage calculated using current NFL rules, counting a tie as a half-win, half-loss.

SUPER SUCCESS

Bill Belichick has won four Super Bowls to match Chuck Noll for the most Super Bowl wins by a head coach. He is the only coach to win four Super Bowls in the post-1993 salary cap era.

Donno in tino poot	MOST SUPER B	OWL VICTORIES

HEAD COACH	TEAM	TITLES	SEASONS	
Bill Belichick	New England	4	2001, 2003, 2004, 2014	
Chuck Noll	Pittsburgh	4	1974, 1975, 1978, 1979	
Joe Gibbs	Washington	З	1982, 1987, 1991	
Bill Walsh	San Francisco	3	1981, 1984, 1988	
NOTE: Sorted by most recent championship. Super Bowls have determined NFL champion since 1966.				

MOST CONSEC. DIVISION TITLES

Bill Belichick is the first NFL coach to lead his team to seven consecutive division titles. Paul Brown (1950-55), Tom Landry (1966-71), Bud Grant (1973-78) and Chuck Noll (1974-79) led their teams to six straight titles.

NFL COACHES WITH THE MOST CONSECUTIVE DIVISION TITLES

Head Coach	Teams	Consecutive Division Titles
Bill Belichick	Patriots	7 (2009-2015)
Paul Brown	Cleveland	6 (1950-1955)
Tom Landry	Dallas	6 (1966-1971)
Bud Grant	Minnesota	6 (1973-1978)
Chuck Noll	Pittsburgh	6 (1974-1979)

ELITE COMPANY

Bill Belichick is one of five NFL head coaches to win four or more championships since the league began postseason play in 1933, but the only one to win three in four years. Belichick joined an exclusive club in which each of the four other members has been enshrined in the Pro Football Hall of Fame.

HEAD COACHES WITH FOUR OR MORE NFL TITLES (Listed alphabetically) HEAD COACH CHAMPIONSHIP TEAM(S)

Bill Belichick George Halas Curly Lambeau Vince Lombardi Chuck Noll Patriots (SB XXXVI, XXXVIII, XXXIX, XLIX) Chicago Bears (1921, 33, 40, 41, 46, 63) Green Bay Packers (1929, 30, 31, 36, 39, 4

Green Bay Packers (1929, 30, 31, 36, 39, 44) Green Bay Packers (1961, 62, 65, SB I, II) Pittsburgh Steelers (SB IX, X, XIII, XIV)

A WINNING EXTENSION

Bill Belichick has led the Patriots to a winning record for 15 consecutive seasons (2001-2015). The only other NFL coach to have at least 10 consecutive winning seasons with one team since the 1970 merger was Tom Landry, who led the Dallas Cowboys to 16 consecutive winning seasons (1970-1985).



BELICHICK

CAREER MILESTONE FOR BELICHICK

Belichick (223) is just the sixth NFL head coach to reach 200 career regular-season victories, joining Don Shula (328), George Halas (318), Tom Landry (250), Curly Lambeau (226) and Marty Schottenheimer (200).

NUMBER OF GAMES TO 200 REGULAR SEASON WINS

282 Don Shula 288 George Halas 300 Curly Lambeau <mark>306 Bill Belichick</mark> 319 Tom Landry

327 Marty Schottenheimer

Head Coach	Teams V	<u>V-L-T (regular season)</u>
Don Shula	Colts/Dolphins	328-156-6
George Halas	Bears	318-148-6
Tom Landry	Cowboys	250-162-6
Curly Lambeau	Packers/Cardinals/Redsk	kins 226-132-22
Bill Belichick	Browns/Patriots	223-113-0

MANNING ON BELICHICK

Peyton Manning on Bill Belichick

"Coach Belichick is the best coach that I've ever competed against. I think it's safe to say he'll go down as the greatest NFL coach of all-time. His teams are always well-coached, always well-disciplined, and you know it's going to be a 60-minute fight. To me, that speaks to his coaching."

BETTER THAN AVERAGE

Bill Belichick has led the Patriots to 15 straight winning seasons (2001-2015). Belichick's 15 straight winning seasons are second all-time, behind 20 by Tom Landry (1966-85).

MOST CONSECUTIVE SEASONS WITH A WINNING RECORD

HEAD COACH	TEAM	YEARS
Tom Landry	Dallas	20 - 1966-1985
Bill Belichick	New England	15 - 2001-2015
Curly Lambeau	Green Bay	14 - 1934-1947
Curly Lambeau	Green Bay	12 - 1921-1932
George Halas	Chicago	10 - 1933-1942
John Madden	Oakland	10 - 1969-1978

10-WIN SEASONS

Bill Belichick has coached the Patriots to 13 straight seasons with 10 or more wins after reaching his 10th win of the 2015 season vs. Buffalo [11/23/15], adding to his NFL record streak. In 2011, Belichick became the first coach in NFL history with nine straight seasons with at least 10 victories. George Seifert has the second most consecutive 10-win seasons with eight from 1989-1996 for San Francisco.

11 ON 13

Bill Belichick tied Don Shula for most 11-win seasons in NFL history after leading the Patriots to 11 wins in 2015. Belichich has twelve 11-win seasons with New England and one with Cleveland

NFL HEAD COACHES WITH THE MOST 11-WIN SEASONS

Bill Belichick	13	
Don Shula	13	
Tom Landry	10	

BELICHICK'S DIVISIONAL SUCCESS HEAD COACHES WITH THE HIGHEST WINNING PERCENTAGE AGAINST

DIVISION OPPONENTS

(SINCE 1970 - MINIMUM 60 GAMES)					
Head Coach	Teams	W-L-T	Win Pct.		
George Allen	LA Rams, Washington	42-18-2	.700		
Bud Grant	Minnesota	69-31-1	.688		
Bill Belichick	Cleveland/Patriots	88-44-0	.667		
Marty Schottenheime	r CLE/KC/SD/WAS	95-51-0	.651		

THE HEAD COACHES WITH THE MOST WINS AGAINST DIVISION OPPONENTS SINCE 1970

Head Coach	Teams	Wins vs. Div. Opponents
Don Shula	Miami	132
Tom Landry	Dallas	101
Dan Reeves	DEN/NYG/ATL	95
Marty Schottenheimer	CLE/KC/SD/WAS	95
Bill Belichick	CLE/Patriots	88

BELICHICK'S PATRIOTS RENAISSANCE

Once head coach Bill Belichick implemented his coaching design on the Patriots, his approach has given him the best record of any NFL head coach who has coached over 40 games since 2001 (including the postseason).

NFL COACHES' RECORDS SINCE 2001					
COACH	TEAM	W	L	Т	PCT.
Bill Belichick	New England	204	67	0	.753
Tony Dungy	Tampa Bay/Indianapolis	101	41	0	.711
Jim Harbaugh	San Francisco	49	22	1	.688
Bruce Arians	Arizona	35	16	0	.686
Bill Cowher	Pittsburgh	70	35	1	.665
Mike McCarthy	Green Bay	112	62	1	.643
Mike Tomlin	Pittsburgh	98	57	Ο	.632
Pete Carroll	Seattle	68	40	Ο	.630
Chuck Pagano	Indianapolis	44	26	0	.629

ABOVE THE CENTURY MARK

Bill Belichick has an overall record of 246-122. He joins Don Shula and George Halas as the only coaches with 100 more wins than losses.

	MOST WINS NFL COACHES	
HEAD COACH	TEAM(S)	RECORD
Don Shula	BAL, MIA	347-173-6
George Halas	Chicago	324-151-31
Bill Belichick	CLE, NE	246-122-0

500+ FOR THREE STRAIGHT YEARS

Bill Belichick is the first head coach in NFL history to lead a team to three straight 500-point seasons (2010-2012). The Patriots are the first franchise in NFL history to score 500 or more points in four seasons (2007-589, 2010-518, 2011-513 and 2012-557). St. Louis is the only other team to have done it three times (1999-526, 2000-540, 2001-503).



BELICHICK

POSTSEASON PROWESS

BEST	POSTSEASON R	ECORDS IN NFL	HISTOR	Y
	(minimum	of 10 games)		
COACH	TEAM(S)	W	L	PCT.
Vince Lombardi	GB/WAS	9	1	.900
Tom Flores	Oakland	8	З	.727
Bill Walsh	San Francisco	10	4	.714
Joe Gibbs	Washington	17	7	.708
Bill Belichick	CLE/NE	23	10	.697
Jimmy Johnson	DAL/MIA	9	4	.692
MOST POSTSEASON GAMES AS A HEAD COACH HEAD COACH GAMES				
Tom Landry (Dallas)		36		
Don Shula (Baltimor	e/Miami]	36		

Bill Belichick (Cleveland/New England) 33

3X COACH OF THE YEAR

The Associated Press named Bill Belichick the NFL's Coach of the Year in 2010, the third time that Belichick earned the honor. He was also named Coach of the Year following the 2003 and 2007 seasons, joining Don Shula (4-time winner) and Chuck Knox as the only three-time winners.

PLAYOFF SUCCESS

MOST	PLAYOFF WINS BY AN NFL HEAD	СОАСН
HEAD COACH	TEAM(S)	WINS
Bill Belichick	Cleveland Browns, NE Patriots	23
Tom Landry	. Dallas Cowboys	20
Don Shula	. Baltimore Colts, Miami Dolphins .	19
Joe Gibbs	Washington Redskins	17
Chuck Noll	. Pittsburgh Steelers	16

DIVISION TITLES RECORD

Bill Belichick guided the Patriots to the AFC East title in 2015. His 13 division titles are the most by a head coach since the 1970 merger. Don Shula is second with 11 division titles since the merger. Overall, Belichicks 13 division titles tie Shula and Tom Landry for the most division titles among all NFL head coaches.

FIRST WITH 14 WINS IN 4 SEASONS

Bill Belichick guided the Patriots to an NFL-best 14-2 record in 2010, becoming the first head coach ever to win at least 14 regular-season games in four separate seasons. Only four other coaches — San Francisco's George Seifert (3), Washington's Joe Gibbs (2), Chicago's Mike Ditka (2) and Miami's Don Shula (2) — have more than one 14-win season.

NINE SB APPEARANCES ARE A RECORD

Super Bowl XLIX was Bill Belichick's ninth Super Bowl in his career, the most appearances by an NFL coach in history.

MOST SUPER BOWL APPEARANCES AS A HEAD COACH OR ASSISTANT

HEAD COACH	SUPER BOWLS
Bill Belichick	9 (six as a head coach)
Dan Reeves	7 (four as a head coach)
Don Shula	6 (six as head coach)
Tom Landry	5 (five as a head coach)
Chuck Noll	5 (four as a head coach)
Marv Levy	5 (four as a head coach)

GOOD IN DECEMBER

Bill Belichick is 56-12 (.823) in December with New England, the best record in December among head coaches with one team in NFL history (min. 25 games). George Seifert is second (27-6, .818).

10 CONFERENCE CHAMPIONSHIP GAMES

 Bill Belichick reached his 10th conference championship game as a head

 coach in 2015, to match the 10 by Tom Landry since the 1970 merger.

 Head Coach
 Conference Championships

Head Coach	Conference Cham
Bill Belichick	10
Tom Landry	10
Don Shula	7
Chuck Noll	7
John Madden	6
Bill Cowher	6








CAREER NOTES

Tom Brady has quarterbacked the Patriots to victories in 172 of his 223 career regular season starts, compiling a .771 winning percentage and giving him the best record of any quarterback in the Super Bowl era (since 1966). Brady's 155 career wins in his first 200 starts are the most in NFL history. Peyton Manning is second with 136 wins in his first 200 career starts.





RECORDING SUCCESS

TOP WINNING PERCENTAGE IN SUPER BOWL ERA

(Since 1966, Minimum 50 Starts, Regular Season Only)						
PLAYER	TEAM(S)	YEARS	W	L	Т	PCT.
TOM BRADY	NE	2000-15	172	51	0	.771
Roger Staubach	DAL	1969-79	85	29	0	.746
Russell Wilson	SEA	2012-15	46	18	0	.719
Joe Montana	SF/KC	1979-94	117	47	0	.713

ACTIVE QUARTERBACKS WINNING PERCENTAGE

Minimum 32 Starts (two full seasons), Regular Season Unly					
QUARTERBACK	TEAM(S)	W	L	Т	PCT.
TOM BRADY	NE	172	51	0	.771
Russell Wilson	SEA	46	18	0	.719
Peyton Manning	IND/DEN	186	79	0	.702
Aaron Rodgers	GB	80	39	0	.672
Ben Roethlisberger	PIT	113	56	0	.669
Andy Dalton	CIN	50	26	1	.656
Andrew Luck	IND	35	20	0	.636
Joe Flacco	BAL	75	47	0	.615
Tony Romo	DAL	78	49	0	.614
Matt Ryan	ATL	74	52	0	.587

TEN AFC CHAMPIONSHIP GAME APPEARANCES

The Patriots have reached 10 conference championship game in the Tom Brady - Bill Belichick era (since 2001 with Brady starting at QB). By omitting the season Brady missed due to injury in 2008, the Patriots have made 10 title games in the 14 seasons with Brady as the starter..

APPROACHING WINS RECORD

MOST CAREER WINS BY AN NFL QUATERBACK (REGULAR SEASON AND POSTSEASON)

	LOOLAN OLAOON	ANDIOLAGON
<u>Quarterback</u>	Teams	Wins
Peyton Manning	IND/DEN	200 (196 reg. season/14 postseason)
Brett Favre	ATL/GB/NYJ/MIN	199 (186 reg. season/13 postseason)
Tom Brady	NE	194 (172 reg. season/22 postseason)
John Elway	DEN	162 (148 reg. season/14 postseason)

SIX 30-TD SEASONS

Brady has six 30-touchdown seasons overall. The only other Patriots quarterback to have a 30-touchdown season was Vito "Babe" Parilli in 1964 when he led the AFL with 31. Brady is the fourth quarterback in NFL history to have 30 or more touchdown passes in at least six seasons and the fifth quarterback in NFL history with three or more straight seasons with 30 or more touchdowns.

MOST SEASONS WITH 30-PLUS

Brett Favre	9
Peyton Manning	9
Drew Brees	8
TOM BRADY	6
Aaron Rodgers	5
Dan Marino	4
Tony Romo	4
Philip Rivers	4
Eli Manning	3
Kurt Warner	3

THREE OR MORE STRAIGHT 30
TOUCHDOWN SEASONS
Drew Brees
Brett Favre 5 (1994-98)
Peyton Manning5 (2009-10, 12-14)
TOM BRADY 3 (2010-2012)
Dan Marino
205202123220322323230

PILING UP THE WINS

Brady is one of three NFL quarterbacks with at least 170 career wins.

	(Regular season on	ly]			
<u>RK</u>	NAME	W	L	Т	PCT.
1.	Brett Favre	186	112	0	.624
2.	Peyton Manning	186	79	0	.702
<u>3.</u>	Tom Brady	172	51	0	.771
4.	John Elway	148	82	1	.643
5.	Dan Marino	147	93	Ο.	613
6t.	Fran Tarkenton	124	109	6	.531
6t.	Drew Brees	124	92	0	.572
8.	Johnny Unitas	119	64	4	.647
9.	Joe Montana	117	47	0	.713
10.	Ben Roethlisberger	113	56	0	.669
11.	Terry Bradshaw	107	51	0	.677
12.	Warren Moon	102	101	Ο	.510

FOUR 35-TD SEASONS

Brady, who led the NFL in 2015 with 36 touchdowns, joined Peyton Manning as the only NFL players in history with at least 35 touchdowns passes in four different seasons.

QBS WITH THE MOST 35+ PASSING TOUCHDOWNS IN NFL HISTORY			
PLAYER	35+ TD SEASONS		
Tom Brady	4 (50 in 2007, 36 in 2010, 39 in 2011, 36 2015)		
Peyton Manning	4 (49 in 2004, 37 in 2012, 55 in 2013, 39 in 2014)		
Brett Favre	3 (38 in 1995, 39 in 1996 and 35 in 1997)		
Drew Brees	3 [46 in 2011, 43 in 2012 and 39 in 2013]		
Aaron Rodgers	3 (45 in 2011, 39 in 2012 and 38 in 2014).		





TOM NEWS S NOTES

BRADY ONE OF TEN

NFL PLAYERS TO AVG. 250 YARDS PER GAME

(Minimum 50 Games)				
PLAYER	TEAM	YARDS/GAME		
Drew Brees	SD/NO			
Peyton Manning	IND´/ DEN			
Kurt Warner				
Matt Ryan				
Tom Brady				
Aaron Rodgers	GB			
Dan Marino	Miami			
Philip Rivers	SD			
Ben Roethlisberger.				
Carson Palmer				

BRADY AT 4.000

Brady (4,770) reached 4,000 passing yards for the eighth time in his career.. ALL-TIME 4,000 YARD PASSING SEASONS

14	Peyton Manning				
10	Drew Brees	Drew Brees			
8	Tom Brady				
7	Philip Rivers				
6	Dan Marino				
6	Brett Favre				
5	Carson Palmer, Aaron Rodgers,				
	Matt Ryan, Eli Manning and Matthew				
	Stafford	0			
PATRIOTS TOP PASSING YARDS/SEASON					
Yards	Player	-	Year		
5,235	Tom Brady		2011		
4,827	Tom Brady		2012		
4,806	Tom Brady		2007		

4,806	Tom Brady	2007
<mark>4,770</mark>	Tom Brady	2015
4,555	Drew Bledsoe	1994
4,398	Tom Brady	2009
4,343	Tom Brady	2013
4,110	Tom Brady	2005
4,109	Tom Brady	2014
4,086	Drew Bledsoe	1996

24 CAREER 4-TD GAMES

Brady has thrown four or more touchdowns in 24 games - 19 four-TD games, three five-TD games and two six-TD games. The Patriots are 23-1 when Brady throws four or more TD passes.

MOST GAMES WITH 4+ TOUCHDOWN PASSES **GAMES**

PLAYER	4+ TD 6
1. Peyton Manning	35
2. Drew Brees	27
3. Tom Brady	24
4. Brett Favre	23
5. Dan Marino	21
6. Johnny Unitas	17

MOST GAMES WITH 4+ TDS AND NO INTERCEPTIONS

PLAYER	GAMES
Tom Brady	19
Peyton Manning	18
Drew Brees	18
Brett Favre	12

SIX FOR SIX-PLUS

Brady has thrown six touchdowns in a game two times and is one of eight NFL players to have thrown at least six touchdowns in a game two times. Brady threw six touchdowns at Miami (10/21/07) and vs. Tennessee (10/18/09).

	NFL PLAYERS WITH AT LEAST TWO 6+TD GAMES	
DIAVED		

PLAYER	6+ ID GAIVIES
Peyton Manning	3 (Two 6 TD games and one 7 TD Game)
George Blanda	2 games with 7 touchdowns
Y.A. Tittle	2 (1 game with 7 and 1 with 6 TDs)
Drew Brees	2 (1 game with 7 and 1 with 6 TDs)
Tom Brady	2 games with 6 touchdowns
Charley Johnson	2 games with 6 touchdowns
Ben Roethlisberger	2 games with 6 touchdowns
Aaron Rodgers	2 games with 6 touchdowns



50.000 YAR

Tom Brady (58,028) became the sixth NFL quarterback to reach 50,000 passing yards in the win vs. Cincinnati on Oct. 5, 2014. He moved past John Elway into fifth place all-time in a win vs. Denver (11/2/14).

<u>Player</u>	Passing yards
1. Peyton Manning	71,940
2. Brett Favre	71,838
3. Dan Marino	61,361
4. Drew Brees	60,903
5. Tom Brady	58,028
6. John Elway	51,475
7. Warren Moon	49,325
8. Fran Tarkenton	47,003
9. Vinny Testaverde	46,233
10.Drew Bledsoe	44,611

A GOOD RATIO

Brady ranks first in touchdown-to-interception ratio among quarterbacks with 400 career TD passes. He ranks third in TD-to-INT ratio overall, behind only Aaron Rodgers and Russell Wilson.

BRADY TOPS 400 CLUB IN TD/INT RATIO

	NFL All-Time Rank in Parentheses		
Player	Touchdowns	Interceptions	<u>Ratio</u>
Tom Brady	428 (3t)	150 (55)	2.85 (3)
Peyton Manning Drew Brees	539 (1) 428 (3t)	251 (9) 205 (24)	2.15 (5) 2.09 (9)
Dan Marino Brett Favre	420 (5) 508 (2)	252 (8) 336 (1)	1.67 (21) 1.51 (30)

400-TD CLUB

Tom Brady is one of five NFL players with at least 400 career touchdowns. MOST CAREER TOUCHDOWN PASSES

	(regular season only) Bold indicates active players			
RANK	NAME	TOUCHDOWNS		
1.	Peyton Manning	539		
2.	Brett Favre	508		
3t.	Tom Brady	428		
3t.	Drew Brees	428		
5.	Dan Marino	420		
6.	Fran Tarkenton	342		
7.	John Elway	300		
8.	Eli Manning	294		
9.	Warren Moon	291		
10.	Johnny Unitas	290		

BRADY TIES RECORD FOR TDS WITH ONE TEAM

Brady is third in NFL history in all-time touchdown passes (regular season and playoffs) and ranks first for most touchdowns with one team.

ALL-TIME TOUCHDOWN PASS LEADERS (INCLUDING PLAYOFFS)						
Player	Years	Team(s)	Total TD	Reg. Season	Playoffs	
Peyton Manning	1998-Present	IND/DEN	579	539	40	
Brett Favre	1991-2010	ATL/GB/NYJ/MIN	552	508	44	
Tom Brady	2000-Present	NE	484	428	56	
Dan Marino	1983-1999	MIA	452	420	32	
Drew Brees	2001-Present	SD/NO	452	428	24	
Fran Tarkenton	1961-1978	MIN/NYG	353	342	11	
John Elway	1983-1998	DEN	327	300	27	
Joe Montana	1979-1994	SF/KC	318	273	45	

MOST TOUCHDOWN PASSES WITH ONE TEAM (INCLUDING PLAYOFFS)

Player	Years	Team[s]	Total TD Reg	. Season Pl	avoffs 💦
Tom Brady	2000-Preser	nt NE	484	428	56
Brett Favre	1992-2007	GB	481	442	39
Dan Marino	1983-1999	MIA	452	420	32
Peyton Manning	1998-2010	IND	428	399	29

45





ECLIPSING 3K

Brady (4,770) once again reached 3,000 yards in 2015 for his 13th 3,000yard season.

NFL RECORD FOR MOST 3,000-YARD SEASONS

- 18 Brett Favre
- 16 Peyton Manning
- 13 Tom Brady
- 13 Drew Brees Dan Marino
- 13
- John Elway 12

FRANCHISE LEADING PASSER

PATRIOTS ALL-TIME LEADING PASSERS					
PLAYER	YEARS	ATT	COMP	YARDS	
Tom Brady	2000-15	7,792	4,953	58,028	
Drew Bledsoe	1993-01	4,518	2,544	29,657	
Steve Grogan	1975-90	3,593	1,879	26,886	

NFL FRANCHISE WINS LEADER

Tom Brady has 172 career regular-season wins with the Patriots, the most by a starting quarterback with one team. Brady made his 208th career start against Pittsburgh (9/10/15) when he won his 161st game. It took Brett Favre 253 starts to reach 160 wins.

MOST WINS AS A STARTING QUARTERBACK FOR ONE TEAM

Player	Wins	Team
Tom Brady	172	New England
Brett Favre	160	Green Bay
John Elway	148	Denver
Dan Marino	147	Miami
Peyton Manning	141	Indianapolis

BRADY RACKS UP PASSING YARDS

Brady has 71 NFL games with 300 or more yards passing and the Patriots are 59-12 in those games. He is one of three players with 70 300-yard games. NFL QUARTERBACK 300-YARD GAMES (*ACTIVE)

300-YARD GAMES PLAYER

Drew Brees*	96
Peyton Manning*	93
Tom Brady*	71
Dan Marino	63
Brett Favre	62
Kurt Warner	52
Dan Fouts	51
Warren Moon	49
Tony Romo*	46

Brady had a career-best eleven 300-yard games in the 2011 season, tied for third in NFL history behind Drew Brees (13 in 2011) and Peyton Manning (12 in 2013). He had seven 300 yard games in 2015.

TOP GB HOME STARTING RECORDS (MIN. 75 STARTS)

SINCE 1970 MERGER (INCLUDES POSTSEASON) TEAM(S) PLAYER W L Τ PCT. Tom Brady NE 18 0 .862 112 Terry Bradshaw PIT 75 14 .843 0 John Elway DEN 104 25 .806 0

39 GAME-WINNING DRIVES

Brady has 39 game-winning drives in the fourth quarter or overtime in the regular season.

MOST GAME WINNING DRIVES IN THE FOURTH QUARTER OR OVERTIME (Regular Season)

PLAYER	TEAMS	4TH QTR GAME-WINNING DRIVES
1. Peyton Manning	IND/ DEN	53
2. Dan Marino	Miami	47
3. Brett Favre	GB/NYJ/MIN	43
4. John Elway	Denver	40
5. Tom Brady	New England	39
6t. Warren Moon	HOU/MIN/SE	A/KC 35
6t. Drew Brees	SD/NO	35

BRADY'S COMEBACKS

Brady has engineered 49 career game-winning performances to lead his team to a victory from a fourth-quarter deficit or tie.

	TIME REMAINING			PASSING STATISTICS						
DATE		OPP.	SCORE	IN REG.	ATT	CMP	YDS	TD	INT	FINAL
11/15/15	at	NYG	17-23	15:00	18	11	193	1	1	27-26
10/25/15		NYJ	16-17	15:00	17	14	150	2	0	30-23
02/01/15		SEA**	14-24	15:00	15	13	124	2	0	28-24
01/10/15		BAL*	28-28	15:00	8	9	72	1	0	35-31
12/21/14	at	NYJ	10-13	15:00	6	3	26	0	1	17-13
12/07/14	at	SD	13-14	15:00	8	7	112	1	0	23-14
12/08/13		CLE	3-19	15:00	20	16	142	2	0	27-26
12/01/13	at	HOU	21-24	15:00	12	8	87	0	0	34-31
11/24/13		DEN	21-24	15:00	19	12	100	1	0	(ot) 34-31
10/13/13		NO	23-27	1:13	5	7	70	1	0	30-27
09/08/13	at	BUF	20-21	4:31	7	7	36	0	0	23-21
10/21/12		NYJ	23-26	1:37	9	13	95	0	0	(ot) 29-26
09/30/12	at	BUF	21-21	15:00	7	4	78	2	0	52-28
01/22/12		BAL*	16-20	15:00	6	3	20	0	1	23-20
12/24/11		MIA	17-17	15:00	11	8	120	0	0	27-24
10/16/11		DAL	13-16	5:13	9	11	87	1	0	20-16
12/19/10		GB	21-27	13:49	6	5	82	1	0	31-27
11/25/10	at	DET	24-24	15:00	5	5	86	2	0	45-24
10/17/10		BAL	10-20	14:53	24	16	156	1	1	(ot) 23-20
09/14/09		BUF	13-24	5:32	13	11	112	2	0	25-24
12/29/07	at	NYG	23-28	15:00	12	8	130	1	0	38-35
12/03/07	at	BAL	17-24	14:25	17	7	113	1	0	27-24
11/25/07		PHI	24-28	15:00	16	11	109	0	0	31-28
11/04/07	at	IND	10-20	9:42	10	8	144	2	0	24-20
01/14/07	at	SD*	13-21	8:35	14	9	122	1	1	24-21
12/03/06		DET	13-21	13:07	15	14	101	0	0	28-21
11/26/06		CHI	10-10	14:46	7	6	98	1	0	17-13
09/10/06		BUF	14-17	15:00	6	3	58	0	1	19-17
11/13/05	at	MIA	15-16	2:53	2	2	76	1	0	23-16
10/30/05		BUF	7-16	10:07	4	4	69	0	0	21-16
10/09/05	at	ATL	28-28	3:52	2	2	17	0	0	31-28
09/25/05	at	PIT	10-13	14:19	12	12	167	0	0	23-20
02/06/05		PHI**	14-14	15:00	4	2	33	0	0	24-21
10/03/04	at	BUF	17-17	15:00	4	2	8	1	0	31-17
02/01/04		CAR**	29-29	1:08	5	4	47	0	0	32-29
01/10/04		TEN*	14-14	15:00	11	6	27	0	0	17-14
11/30/03	at	IND	31-31	10:21	6	3	31	1	0	38-34
11/23/03	at	HST	13-20	3:11	14	10	133	1	0	(ot) 23-20
11/03/03	at	DEN	23-26	2:51	4	5	58	1	0	30-26
10/19/03	at	MIA	13-13	15:00	10	7	147	1	0	(ot) 19-13
10/05/03		TEN	24-27	4:40	1	1	15	0	0	38-30
12/29/02		MIA	13-24	4:59	13	8	69	1	0	(ot) 27-24
11/10/02	at	CHI	19-30	5:16	14	9	116	2	0	33-30
09/22/02		KC	38-38	0:00	5	4	46	0	0	(ot) 41-38
02/03/02		STL**	17-17	1:21	8	5	53	0	0	20-17
01/19/02		OAK*	3-13	15:00	27	20	138	0	0	(ot) 16-13
12/16/01	at	BUF	6-9	5:57	13	9	116	0	0	(ot) 12-9
12/02/01		NYJ	14-16	15:00	7	6	56	0	0	17-16
10/14/01		SD	16-26	8:48	18	13	130	1	0	(ot) 29-26
^-Statistics ar	e fro	om the ti	me noted ur	ntil the end of	f the gar	me * Divis	sional Pla	yoffs *	* Supe	r Bowl





LATE GAME WINNER

Brady now has seven career games in which he threw a game-winning touchdown pass in the final minute of the game to turn a Patriots deficit into a Patriots win.

<u>11/10/02 at Chicago* W 33-30</u>

The Patriots trailed 30-25 when Brady threw a 20-yard touchdown to David Patten with 21 seconds left to give the Patriots a 33-30 win. *-Champaign, III.

11/3/03 at Denver W 30-26

The Patriots trailed 26-23 when Brady threw an 18-yard touchdown to David Givens with 30 seconds left to give the Patriots a 30-26 win.

<u>12/3/07 at Baltimore W 27-24</u>

The Patriots trailed 24-20 when Brady threw an 8-yard touchdown to Jabar Gaffney with 44 seconds left to give the Patriots a 27-24 win.

<u>9/14/09 vs. Buffalo W 25-24</u>

The Patriots trailed 24-19 when Brady threw a 16-yard touchdown to Ben Watson with 50 seconds left to give the Patriots a 25-24 win.

<u>10/16/11 vs. Dallas W 20-16</u>

The Patriots trailed 16-13 when Brady threw an 8-yard touchdown pass to Aaron Hernandez with 22 seconds left to give the Patriots a 20-16 win.

<u>10/13/13 vs. New Orleans W 30-27</u>

The Patriots trailed 27-23 when Brady threw a 17-yard touchdown pass to Kenbrell Thompkins with five seconds left to give the Patriots a 30-27 win.

<u>12/08/13 vs. Cleveland W 27-26</u>

The Patriots trailed 26-21 when Brady threw a 1-yard touchdown pass to Danny Amendola with 31 seconds left to give the Patriots a 27-26 win.

THREE TD; NO INT

Tom Brady is second in NFL history with 45 games with three or more touchdowns and no interceptions. The Patriots are 43-2 (.956) in such games.

PLAYER MOST GAMES WITH 3+ TD PASSES AND 0 INT.

51
45
37
36
32

TOM BRADY'S RECORD AS A STARTER

	REG. SEASON	PLAYOFFS	TOTAL
Overall	172-51	22-9	194-60
Home:			112-18
Road:			82-42
By Yardage Tota	l -		
Less than 200:			39-17
200-299:			89-28
300 or more:			66-15
Other Records			
On Artificial Turf:	108-16	11-5	119-21
Temp Below 40:		12-2	
Thanksgiving or la	ater:63-17	22-9	85-26
Leading at Halftir	ne: 132-16	15-4	147-20
Leading after 3 G	atrs:141-9	14-3	155-12
Overtime:			
	00.0: 96-6	11-0	107-6
*-Includes six Super E	Bowls at neutral sites		

RECORD TITLE HOLDER

Tom Brady earned his NFL record 13th division championship in 2015		
QUARTERBACK CAREER DIVISION TIT		
Tom Brady	13	
Peyton Manning	12	
Joe Montana	23190933286) 909087889	

12-WIN SEASONS

Since entering the NFL in 2000, Tom Brady's teams have reached 12 regular-season wins in 10 different seasons, second all-time, behind Peyton Manning.

STARTING QBS WITH THE MOST 12-WIN REGULAR SEASONS IN NFL HISTORY

PLAYER	SEASONS
Peyton Manning	11
Tom Brady	10
Brett Favre	6
John Elway	4
Jim Kelly	4

	STARTS
	UIAIIU

Brady had 155 career regular-season wins in his first 200 regular-season starts (.775 win pct.). Peyton Manning is second with 136 victories in his first 200 starts.

MOST WINS BY A STARTING QB THROUGH 200 REGULAR SEASON STARTS Quarterback Wins Through 200 Starts

VVIIIS THROUGH 200
155
136
125
124

SIXTH TO REACH 4,000 COMPLETIONS

Tom Brady is one of six players in NFL history to reach 4,000 completions. MOST PASS COMPLETIONS IN NFL HISTORY

INDOT FADD CONFELTIOND	
1. Brett Favre	6,300
2. Peyton Manning	6,125
3. Drew Brees	5,365
4. Dan Marino	4,967
5. Tom Brady	<mark>4,953</mark>
6. John Elway	4,123
7. Warren Moon	3,988

THIRD FASTEST TO 4,000 COMPLETIONS

Tom Brady has now completed 4,953 passes over his career in the regular season, becoming just the sixth player (third fastest) in NFL history to achieve the feat.

GAMES PLAYED TO 4,000 CAREER COMPLETIONS

Drew Brees	169
Peyton Manning	183
Tom Brady	187
Dan Marino	193
Brett Favre	196
John Elway	227

BRADY HAS SIXTH-BEST QB RATING

PLAYER	YEARS	TEAM	RATING
Aaron Rodgers	2005-15	Green Bay	104.1
Russell Wilson	2012-15	Seattle	101.8
Tony Romo	2004-15	Dallas	97.1
Steve Young	1985-99	TB/SF	96.8
Peyton Manning	1998-15	IND/DEN	96.5
Tom Brady	2000-15	Patriots	96.4
Drew Brees	2001-15	SD/NO	95.8





MOST TD THROWS COACH/QB TANDEM

Tom Brady has thrown 428 career touchdowns under head coach Bill Belichick, the most touchdowns among any head coach/starting quarterback tandem.

MOST TDS/QB TANDEMS

(Regular	(Regular Season Only)		
Quarterback/Head Coach	Team	<u>Touchdowns</u>	
Tom Brady/Bill Belichick	NE	<mark>428</mark>	
Dan Marino/Don Shula	MIA	352	
Drew Brees/Sean Payton	NO	305	
Len Dawson/Hank Stram	KC	232	

BRADY UNDEFEATED AGAINST 7

Brady is undefeated against seven teams – Atlanta (4-0), Chicago (4-0), Dallas (4-0), Detroit (4-0), Jacksonville (5-0), Minnesota (4-0) and Tampa Bay (3-0). Brady is most successful against Buffalo, with a 24-3 career record and the non-divisional team he has beaten the most is Indianapolis (9-3).

NO PLACE LIKE HOME

Tom Brady made his 100th career home start against Chicago on Oct. 26, 2014. The win over Chicago gave Brady an 87-13 home record in his first 100 home starts, the best in NFL history since the merger for a quarterback with at least 50 starts.

BEST HOME REGULAR SEASON STARTING RECORDS

(MINIMUM 40 STARTS)

<u>Player</u>	Record
Tom Brady	97-15 (.866)
Terry Bradshaw	67-12 (.848)
Roger Staubach	49-10 (.831)
John Elway	92-23 (.805)
Aaron Rodgers	47-12(.797)
Joe Flacco	47-14 (.770)

BEST HOME REGULAR SEASON STARTING RECORD IN FIRST 100 STARTS

<u>Player</u>	Record
Tom Brady	87-13 (.870)
Brett Favre	82-18 (.820)
John Elway	77-23 (.770)
Peyton Manning	74-26 (.740)

WINNINGEST COACH/QB TANDEM

Bill Belichick and Tom Brady have the best winning percentage and most wins for a head coach/starting quarterback tandem since the 1970 merger.

WINNINGEST COACH/QB TANDEMS SINCE 1970	
(Regular Season Only - by winning percentage)	

Quarterback/Head Coach	Team	W	L	Т	Pct.
Tom Brady/Bill Belichick	NE	172	51	0	.771
Ken Stabler/John Madden	OAK	60	19	1	.756
Jim McMahon/Mike Ditka	CHI	46	15	0	.754
Peyton Manning/Tony Dungy	IND	73	24	0	.753
WINNINGEST COACH/QB TANDEMS SINCE 1970					
(Regular Season Only - by victories)					
Quarterback/Head Coach	Team	W	L	Τ	Pct.
Tom Brady/Bill Belichick	NE	172	51	0	.771
Dan Marino/Don Shula	MIA	116	68	0	.630
Terry Bradshaw/Chuck Noll	PIT	107	51	0	.601

MOST STARTS UNDER ONE HC

Tom Brady made his 185th career start at Carolina on Nov. 18, 2013, all under Bill Belichick. It is the most starts by a quarterback under one head coach in NFL history. Brady surpassed Dan Marino, who had 184 career starts under head coach Don Shula. Brady now has 223 career starts under Belichick.

13 GAMES WITH 300 YARDS, 4 TDS & 0 INTS

Tom Brady had his 13th NFL game with 300 yards, four touchdowns and no interceptions vs. Miami (10/29/15), second in NFL history to the 15 such games by Drew Brees.

BRADY BEATS BUFFALO

Tom Brady owns a 25-3 record against the Buffalo Bills and has more wins against Buffalo than any other NFL team. The New York Jets are second with 21 wins.

MOST WINS BY A STARTING QUARTERBACK AGAINST AN OPPONENT

<u>Player</u>	Wins
Brett Favre	26 wins against Detroit
Tom Brady	25 wins against Buffalo
Brett Favre	23 wins against Chicago
Dan Marino	22 wins against Indianapolis

NFL RECORD FOR ATTEMPTS BETWEEN INTS

Tom Brady attempted 358 consecutive regular-season passes without an interception, a streak spanning from Oct. 17, 2010-Sept. 1, 2011. Brady eclipsed Bernie Kosar's record on Dec. 26, 2010 at Buffalo.

MOST	CONSECUTIVE PASS ATTEMPTS WIT	IHOUI AN	INTER
358	Tom Brady (Patriots)	2010-11	
312	Alex Smith (Kansas City)	2015	
308	Bernie Kosar (Cleveland)	1990-91	
294	Bart Starr (Green Bay)	1964-65	
279	Jeff George (IND/ATL)	1993-94	
277	Rich Gannon (Oakland)	2001	
271	Jason Campbell (Washington)	2007-08	

SECOND IN DISTINCT HONOR

Tom Brady has earned 25 AFC Player of the Week honors, second in NFL history Peyton Manning's 27 honors. Brady was named AFC Offensive Player of the Week for Week 8 in 2015. Brady was named AFC Offensive Player of the Month for September in 2015 and is tied with Manning for the most player of the month honors with eight.

CAREER PLAYER OF THE WEEK AWARDS

<u>Player</u>	Career	Team	POW Awards
Peyton Manning	1998-present	Colts/Broncos	27
Tom Brady	2000-present	Patriots	<mark>25</mark>
Dan Marino	1983-1999	Dolphins	18
Brett Favre	1991-2010	Packers, Jets, Vikir	igs 16
John Elway	1983-1998	Broncos	15

BIG IN DECEMBER

Tom Brady is 50-10 (.833) in December, the second-best record in December among quarterbacks with at least 20 starts. Roger Staubach is first (17-3, .850). Among active quarterbacks, Philip Rivers is second with a 32-12 record (.727)





Games

321

227

194

169



BRADY IS STREAKING

Tom Brady has a streak of 124 consecutive starts and is the only quarterback in NFL history with two separate streaks of 100-plus starts.

MOST CONSECUTIVE STARTS BY AN NFL QB (INCLUDING POSTSEASON) Brett Favre (1992-2010) Peyton Manning (1998-2011) Eli Manning (2004-present) Philip Rivers (2006-present) Jone Flageo (2008-2015)

137	Joe Flacco (2008-2015)
128	Tom Brady (2001-2008)
126	Tom Brady (2009-present)
123	Ron Jaworski (1977-1984)
110	Joe Ferguson (1977-1984)

MOST GAMES PLAYED AS A PATRIOT

Tom Brady passed Bruce Armstrong at Dallas (10/11/15) with his 213th game played in a Patriot uniform.

3		
Player	Games Played	
Tom Brady	225	
Bruce Armstrong	212	
Julius Adams	206	

SECOND PATRIOT WITH 200 STARTS

Tom Brady (223) is the second New England Patriots player to start in at least 200 games. Patriots Hall of Fame OL Bruce Armstrong started in 212 games during his career.

200-PLUS STARTS

Tom Brady is one of nine NFL quarterbacks with at least 200 career starts in the regular season.

MOST NFL STARTS BY AN NFL QUARTERBACK

Player	S tarts
Brett Favre	298
Peyton Manning	265
Dan Marino	240
Fran Tarkenton	239
John Elway	231
Tom Brady	223
Drew Brees	216
Vinny Testaverde	214
Warren Moon	203

ANOTHER 100 STRAIGHT STARTS

Tom Brady made his 100th consecutive regular season start against Dallas (10/11/15) and is the first NFL quarterback to start 100 consecutive regular season games twice.

MOST CONSECUTIVE STARTS IN THE REGULAR SEASON/QUARTERBACK Plaver Consecutive Starts

1 ICIVOI	
Brett Favre	297
Peyton Manning	208
*Eli Manning	183
*Philip Rivers	160
Joe Flacco	122
Ron Jaworski	116
*Tom Brady	112
Tom Brady	111
Joe Ferguson	666666666666666666666666666666666666666
*Active Streak	******************

ELITE COMPANY

Tom Brady (223 starts in the regular season and 30 postseason starts) and Pro Football Hall of Famer Jerry Rice (284 regular season starts and 29 postseason starts) are the only NFL players with at least 200 regular-season starts and at least 25 postseason starts.

MOST VALUABLE PLAYERS

MOST ASSOCIATED PRESS NFL MVP AWARDS Peyton Manning 5* Brett Favre 3 Tom Brady 2* [2007 and 2010] Joe Montana 2 Aaron Rodgers 2* Johnny Unitas 2 Kurt Warner 2 Steve Young 2 *Active



BRADY GOES LONG

Brady owns eight of the 10 4,000-yard passing seasons in Patriots history.

PATRIOTS TO	<u> DP PASSING YARDS/</u>	SEASON
YARDS	PLAYER	YEAR
5,235	Tom Brady	2011
4,827	Tom Brady	2012
4,806	Tom Brady	2007
4,770	Tom Brady	2015
4,555	Drew Bledsoe	1994
4,398	Tom Brady	2009
4,343	Tom Brady	2013
4,110	Tom Brady	2005
4,109	Tom Brady	2014
4,086	Drew Bledsoe	1996

BRADY WINS TOUCHDOWN CROWN

Tom Brady finished the 2015 season with an NFL-leading 36 touchdowns. Brady has led the league in touchdown passes four times in his career (2002-28 tds, 2007-50 tds, 2010-36-tds and 2015-36-tds) and ties Drew Brees, Len Dawson, Brett Favre, Peyton Manning, Johnny Unitas and Steve Young for the most seasons leading the league in touchdown passes with four.

CAREER HIGH COMPLETIONS

Tom Brady set a career high in completions in 2015 with 402. Brady's previous best was 401 completions in 2011 and 2012. Brady (3) joins Drew Brees (7), Peyton Manning (3) and Matt Ryan (3) for the most seasons with 400 completions.





BRADY THROWS FOR SECOND-HIGHEST TOTAL

Tom Brady threw for 466 yards at Buffalo (09/20/15), marking the seventh time in Brady's career that he has eclipsed the 400-yard mark, the second-highest single-game mark of his career and the most ever against Buffalo, eclipsing the 464 yards by George Blanda in 1961.

WUST PASSING TARDS IN A GAME IN PATRICTS HISTORT							
<u>Player</u>	Date	Opp	Att	Cmp	Yds	TD	Int
Tom Brady	9/12/11	MIA	48	32	517	4	1
Tom Brady	9/20/15	BUF	59	38	466	З	0
Tom Brady	12/16/12	SF	65	36	443	1	2
Tom Brady	11/03/13	PITT	33	23	432	4	0
Drew Bledsoe	11/13/94	MIN	70	45	426	З	0
Drew Bledsoe	11/23/98	MIA	54	28	423	2	2
Tom Brady	9/18/11	SD	40	31	423	З	0

50-YARD DOUBLE DOWN

Brady has thrown at least two 50-yard passes in the same game nine times in his career. His career best came in 2009 with three 50-yard strikes in one game.

BRADY'S GAMES WITH AT LEAST TWO 50-YARD PASSES 10/9/05 @ Atlanta

- -55t (3Q) Bethel Johnson
- -51 (1Q) Deion Branch
- 1/14/06 @ Denver *AFC Divisional Playoff Round 73 (4Q) Deion Branch
 - -51 (2Q) Andre' Davis

12/31/06 @ Tennessee

-62t (3Q) Reche Caldwell -52 (1Q) Corey Dillon

12/9/07 vs. Pittsburgh

-63t (2Q) Randy Moss

-56t (3Q) Jabar Gaffney >Flea-flicker w/R. Moss

11/15/09 @ Indianapolis

-63t (2Q) Randy Moss -55 (1Q) Randy Moss

12/06/09 @ Miami

-58t (1Q) Randy Moss -58 (2Q) Wes Welker -81t (3Q) Sam Aiken

11/22/12 @ NY Jets

-83t (2Q) Shane Vereen -56t (2Q) Julian Edelman

11/03/13 vs. Pittsburgh -57 (2Q) Danny Amendola

-81t(4Q) Aaron Dobson

11/15/15 at New York Giants -76t (4Q) Rob Gronkowski -54(4Q) Brandon LaFell

51

PASSING YARD PACE

Tom Brady owns one of the eight 5,000-yard pasisng seasons in NFL history.

MOST PASSING YARDS IN A SEASON

Yards
5,477
5,476
5,235
5,177
5,162
5,084
5,069
5,038

BRADY TD PASS RATE

Tom Brady threw for 50 touchdown passes in 2007.

QUARTERBACKS WITH 40 OR MORE TOUCHDOWN PASSES IN A SEASON

<u>Player</u>	<u>Touchdown Passes</u>
Peyton Manning (2013)	55
Tom Brady (2007)	50
Peyton Manning (2004)	49
Dan Marino (1984)	48
Drew Brees (2011)	46
Aaron Rodgers (2011)	45
Dan Marino (1986)	44
Drew Brees (2012)	43
Matthew Stafford (2011)	41
Kurt Warner (1999)	41
Andrew Luck (2014)	40

THE BRADY SIX

Tom Brady was the seventh quarterback selected in the 2000 NFL Draft QUARTERBACKS TAKEN IN THE 2000 NFL DRAFT

Rd	Pick	Player	<u>Taken By</u>
1	18	Chad Pennington	NY Jets
3	65	Giovanni Carmazzi	San Francisco
3	75	Chris Redman	Baltimore
5	163	Tee Martin	Pittsburgh
6	168	Marc Bulger	New Orleans
6	183	Spergon Wynn	Cleveland
6	199	Tom Brady	New England

BRADY HANGS 50

Brady and the Patriots knocked off Jacksonville, 51-17, on Sept. 27, 2015, the eighth time that New England scored at least 50 points in a game started by Brady, the most in NFL history. Pro Football Hall of Famer Len Dawson (6) is second. Brady's eight 50-point games are more than 20 current teams have in their entire history.

Date	Opponent	Score
10/28/07	vs. Washington	52-7
11/18/07	at Buffalo	56-10
10/18/09	vs. Tennessee	59-0
9/30/12	at Buffalo	52-28
11/18/12	vs. Indianapolis	59-24
11/03/13	vs. Pittsburgh	55-31
10/26/14	vs. Chicago	51-23
9/27/15	vs. Jacksonville	51-17

SPREADING THE WEALTH

Brady completed passes to 10 different receivers in the win at Buffalo (10/12/14). It was the 10th time in his career he has completed passes to 10 different receivers in a game and the first time since 12/8/13 vs. Cleveland.

300 IN A HALF

Brady had his fourth 300-yard half and his third 300-yard second half after throwing for 323 yards in the second half vs. Cleveland on Dec. 8, 2013.

YARDS	GAME	HALF
367	vs. San Francisco (12-16-12)	2nd half
345	vs. Tennessee (10-18-09)	1st half
323	vs. Cleveland (12-08-13)	2nd half
306	at Miami (9-12-11)	2nd half



PATRIOTS OFFENSIVE NOTES



WEARING TROY BROWN'S #80 JERSEY

When Danny Amendola joined the Patriots in the 2013 offseason, he was assigned jersey #80, the same number worn by Patriots' Hall of Famer Troy Brown, who finished his career as the team's all-time leading receiver and is punt returner.

Said Amendola on wearing Brown's jersey #80: "I talked to (Troy Brown) a little bit before I came here. I told him he's one of the greatest ever, and it's an honor to wear No. 80. I'm going to try to represent it the best I can."

AMENDOLA GOES OVER 100 YARDS

WR Danny Amendola had his seventh 100-yard day and his fifth with the Patriots after finishing with 9 receptions for 117 yards vs. Buffalo (11/23/15). It was his second of 2015 (105 at Indianapolis 10-18-15). He had three 100-yard games in 2013 during his first season with the Patriots.



BETTER THAN AVERAGE

RB Brandon Bolden's 8.6-yard average at Buffalo (9/30/12) is tied for the third highest ever in a single game for the Patriots among running backs with at least 15 rushing attempts. Bolden earned the FedEx Ground Player of the Week for his performance.

HIGHEST RUSHING AVERAGE/SINGLE GAME (MIN. 15 RUSHING ATTEMPTS)

	(······ · - ···························
<u>Player</u>	Average
Curtis Martin	9.6 (17-164 vs. Washington, Oct. 13, 1996)
Tony Collins	9.2 (23-212 vs. N.Y. Jets, Sept. 18, 1983)
Sammy Morris	8.6 (16-138 vs. Denver, Oct. 20, 2008)
Jim Nance	8.6 (17-146 at Houston, Dec. 11, 1966)
Brandon Bolden	8.6 (16-137 at Buffalo, Sept. 30, 2012)
Stevan Ridley	8.5 (15-127 at St. Louis, Oct. 28, 2012)

FOOTBALL FAMILY TRADITION

Bolden's grandfather, Frank Pitts, played 10 years in the NFL (1965-74) as a receiver for Kansas City, Cleveland and Oakland. He was with Kansas City for two Super Bowls, losing Super Bowl I and winning Super Bowl IV. Said Bolden about his grandfather, "I remember being six years old, him popping in a highlight film of Super Bowl I and IV. I've seen that tape at least 500 times."

BOLDEN BLOCK PARTY

Brandon Bolden blocked his first NFL punt in the second quarter at San Diego (12/7/14) to give the Patriots a first down at the Chargers 25-yard line. It was the Patriots first blocked punt since Patrick Chung blocked a punt at Miami on Oct. 4, 2010.



OVERCOMING ADVERSITY


On April 20, 2011, just days before Texas Christian offensive line prospect Marcus Cannon was to enter the NFL Draft, he was diagnosed with non-Hodgkin's lymphoma, a treatable form of cancer found in lymph tissue. A little more than one week later, the Patriots selected Cannon in the fifth round (138th overall) of the draft with the knowledge of his illness. The Patriots placed Cannon on the Reserve/Non Football Injury list to start the 2011 season while he received treatment and recovered. Cannon was activated to the 53-man roster later that year and is now in his fifth season with the team. Cannon made a full recovery and was named the Patriots 2011 Ed Block Courage Award winner - an annual award presented to select players in the National Football League who are voted by their teammates as role models of inspiration, sportsmanship and courage.



EDELMAN VERY RECEPTIVE

Julian Edelman has 258 receptions over the last three seasons (2013-15), the fifth most in the NFL over that time frame.

<u>Player</u>	Receptions
Antonio Brown (PIT)	375
Demaryius Thomas (DEN)	308
Julio Jones (ATL)	281
Brandon Marshall (DEN/MIA/CHI/N	iyj) 270
Julian Edelman (NE)	258



RECORD RETURNER

WR Julian Edelman set a franchise record with his fourth career punt returned for a touchdown when he returned a punt 84 yards for a touchdown vs. Denver on Nov. 2, 2014. He set a franchise record with a 94-yard punt returned for a touchdown vs. Miami (1/2/11). The previous longest punt return was an 89-yard touchdown return by Mike Haynes vs. Buffalo (11/7/76). Edelman also returned punts for touchdowns vs. Kansas City (11/21/11 - 72 yards) and vs. Indianapolis (11/18/12 - 68 yards). Edelman is now tied for third-most punt return touchdowns in the NFL since 2010.

Most Punt Return Touchdowns/Patriots Career

4 Julian Edelman

3 Troy Brown

3 Irving Fryar

2 Mike Haynes

	MOST PUNT	RETURN TOUCHDO	WNS I	IN THE NFL SIN	<u>CE 2010</u>
)evin	Hester	CHI/ATL	7		

CHI/AIL	/	
SD/NO/PHI	5	
NE	4	
ARZ	4	
PIT	4	
STL	3	
SF/CAR/ARZ	3	
TEN	3	
BUF	3	
GB	3	8
CLE	3	
MIN	3	
NYG	3	32
	SD/NO/PHI NE ARZ PIT STL SF/CAR/ARZ TEN BUF GB CLE MIN	SD/NO/PHI 5 NE 4 ARZ 4 PIT 4 STL 3 SF/CAR/ARZ 3 TEN 3 BUF 3 BUF 3 GB 3 CLE 3 MIN 3



OFFENSIVE NOTES

ANOTHER TEAM RECORD

Edelman had a 47-yard run in the fourth quarter vs. Indianapolis (11/18/12). It is the longest run ever by a Patriots receiver, topping Troy Brown's 35-yard run vs. Tampa Bay on (9/3/00).

NOT YOUR AVERAGE RETURNER

Edelman has returned 142 punts for 1,697 yards during his career and is tied for first in team history and seventh in NFL history with a 12.0 average.

HIGHEST PUNT RETURN AVERAGE, PATRIOTS CAREER (20 Returns)

(20 Returns)			
Player	Punt Rt Avg.	Year	
Julian Edelman	12.0	2009-15 (142-1,697)	
Mack Herron	12.0	1973-75 (74-888)	
Carl Garrett	11.3	1969-72 (43-487)	
Wes Welker	10.4	2007-12 (114-1,185)	
HIGHEST PUN	T RETURN AVERA	GE IN THE NFL	
	(75 Returns)		
Player	Punt Rt Avg.	Year	
George McAfee (Chicago)	12.8 (112-1,43	1) (1940-41, 1945-1950)	
Jack Christiansen (Detroit)	12.8 (85-1,084)	(1951-58)	
Claude Gibson (SD/OAK)	12.6 (110-1,38	1) (1961-65)	
Bill Dudley (PITT/DEN/WAS)	12.2 (124-1,51)	5) (1942-53)	
Rick Upchurch (DEN)	12.1 (248-3,00	8) (1975-83)	
Devin Hester (Chicago/Atlanta)	12.1 (290-3,51)	5) (2006-present)	
Julian Edelman (NE)	12.0 (142-1,69	7) (2009-present)	
Desmond Howard (WAS/JAC/GB/OAK/DE	T) 11.9 (244-2,89)	5) (1992-2002)	
Billy Johnson (HOU/ATL/WAS) 11.8 (282-3,31	7] (1974-88)	

FROM STANDOUT QB TO WR

Edelman began his college football career with a year at the College of San Mateo (Calif.) before transferring to Kent State where as a senior he completed 56 percent of his passes (153 of 275 passes for 1,820 yards) with 13 touchdowns. He was also the leading rusher, gaining 1,551 yards on 215 attempts (an average of 7.5 yards per carry) and scoring 13 touchdowns. His offensive numbers broke Kent State's single-season record for total offense set by Joshua Cribbs in 2003. Said head coach Bill Belichick on the versatility of Edelman: "He played the quarterback position in college at Kent State and all the positions really that he's played in the NFL – covering kicks, returning kicks, slot receiver, outside receiver, slot defender – he didn't do any of those things in college. I think that really speaks to his versatility and how much he's grown as a player and how many things he's learned how to do that he really didn't have much experience with in college. I'd say that's pretty unusual, especially to be as competent in them as he is."

EDELMAN'S BIG RETURN

Julian Edelman had an 84-yard punt return for a touchdown in the second quarter vs. Denver on Nov. 2, 2014. It was Edelman's 13th career punt return of 30 yards or more.

MOST 30-YARD PUNT RETURNS IN PATRIOTS HISTORY

<u>30-yard returns</u>
14
13
13
13

EDELMAN HITS THE CENTURY MARK

Edelman finished the 2013 season fourth in the NFL with 105 receptions to join Wes Welker (2007-09, 11-12) and Troy Brown (2001) as the only Patriots to reach 100 receptions in a season. Edelman finished eighth in the NFL in 2014 with 92 receptions despite missing the final two games. He joins Troy Brown and Wes Welker as the only Patriots with consecutive 90-catch seasons. Edelman has 61 receptions so far in 2015.

	PATRIOTS PLAYERS WITH 100 RECEPTIONS		
<u>Player</u>	Receptions	Season	
Wes Welker	123	2009	
Wes Welker	122	2011	
Wes Welker	118	2012	
Wes Welker	112	2007	
Wes Welker	111	2008	
<mark>Julian Edelmar</mark>	1 05	2013	
Troy Brown	101	2001	

BEST PUNT RETURN AVERAGE IN A SEASON

Edelman has the two best punt return averages in a single season in New England history. In 2010, Edelman led the AFC and finished second in the NFL with a 15.3 punt return average. Chicago's Devin Hester led the NFL with a 17.1-yard average.

PATRIOTS BEST PUNT RETURN AVERAGE/SEASON

	(MIN. 15 RETURNS)	
PLAYER	PR AVG.	YEAR
Julian Edelman	15.5	2012
Julian Edelman	15.3	2010
Mack Herron	14.8	1974
Troy Brown	14.2	2001

EDELMAN TAKES HIS FATHER'S ADVICE

If there is one thing Julian Edelman has never lacked, it's athletic ability. A dual-threat quarterback at Kent State and former baseball standout in high school, Edelman once wowed Toronto Blue Jays players with his impressive footwork while fielding ground balls in an appearance at batting practice in 2011.

This natural ability may have been overlooked by NFL scouts, who let him fall to the Patriots in the seventh round of the 2009 NFL Draft. Edelman remains focused on the lessons his father, Frank Edelman, taught him at a young age. "I'm still constantly trying to learn," Edelman told *The Boston Herald.* "My dad always put it in my head, when you're green, you're growing, when you're ripe, you're lost. When you're done learning, you're done."



PATRIOTS OFFENSIVE NOTES

RETURNS PILING UP

Julian Edelman is tied for third place in team history with 142 punt returns.

MOST PUNT RETURNS IN PATRIOTS HISTORY Player Punt Returns 1 Tray Brown 252

	EJE
2. Irving Fryar	206
3t. David Meggett	142
3t. Julian Edelman	142
5. Wes Welker	114
6. Mike Havnes	111

Edelman is in third place in team history with 1,697 punt return yards.

MOST PUNT RETURN YARDS IN PATRIOTS HISTORY

Player	Punt Return Yards
1. Troy Brown	2,625
2. Irving Fryar	2,055
3. Julian Edelman	1,697
3. David Meggett	1,438
5. Wes Welker	1,185

EDELMAN ECLIPSES 1,000-YARDS

Edelman finished the 2013 season with 1,056 receiving yards to become the 10th Patriots player to register a 1,000-yard season. He finished the 2014 season with 972 yards despite missing the final two games.

1,000-YARD RECEIVING SEASONS IN PATRIOTS HISTORY

1,000-TAND RECEIVING SEASONS IN PATRICTS THE				
<u>Player</u>	Yards	Season		
Wes Welker	1,569	2011		
Randy Moss	1,493	2007		
Stanley Morgan	1,491	1986		
Wes Welker	1,354	2012		
Wes Welker	1,348	2009		
Rob Gronkowski	1,327	2011		
Randy Moss	1,264	2009		
Troy Brown	1,199	2001		
Rob Gronkowski	1,176	2015		
Wes Welker	1,175	2007		
Ben Coates	1,174	1994		
Wes Welker	1,165	2008		
Terry Glenn	1,147	1999		
Terry Glenn	1,132	1996		
Rob Gronkowski	1,124	2014		
Julian Edelman	1,056	2013		
Stanley Morgan	1,029	1981		
Irving Fryar	1,014	1991		
Harold Jackson	1,013	1979		
Randy Moss	1,008	2008		
Stanley Morgan	1,002	1979		



EDELMAN GOES LONG

WR Julian Edelman set a career-high with a 69-yard touchdown in the fourth quarter at San Diego (12/7/14). His previous best was a 56-yard touchdown at the New York Jets on Nov. 22, 2012. Edelman's 69-yard touchdown was the longest of the season for the Patriots in 2014.

EDELMAN SET CAREER-HIGH

Edelman finished with eight receptions for a career-high 141 yards at San Diego (12/7/14). He has seven career 100-yard games in the regular season.



GAROPPOLO FIRSTS


Jimmy Garoppolo saw his first game action at Kansas City (9/29/14) and engineered a 7-play, 81-yard drive that included a 37-yard pass to WR Brandon LaFell before he culminated the drive with a 13-yard touchdown pass to TE Rob Gronkowski.



PATRIOTS 15 NOTES



RECEIVING YARDS RECORD



Rob Gronkowski finished the 2011 season with 1,327 receiving yards, surpassing San Diego's Kellen Winslow's 1980 record of 1,290 receiving yards for most receiving yards in a season by a tight end. Gronkowski [1,176] reached 1,000 yards for the third time in 2015 and had 11 touchdowns in 2015 for his fifth season with 10 or more touchdowns. The 1,176 yards led all tight ends in 2015 and is 10th all-time for a tight end in NFL history.

MOST RECEIVING YARDS BY TIGHT END IN THE NFL

<u>Player</u>	Yards	Year			
Rob Gronkowski	1,327	2011			
Jimmy Graham (NO)	1,310	2011			
Kellen Winslow (SD)	1,290	1980			
Tony Gonzalez (KC)	1,258	2004			
Todd Christensen (Raiders)	1,247	1983			
Jimmy Graham (NO)	1,215	2013			
Jackie Smith (STL)	1,205	1967			
Tony Gonzalez (KC)	1,203	2000			
Pete Retzlaff (PHI)	1,190	1965			
Rob Gronkowski	1,176	2015			

MOST RECEIVING YARDS BY A PATRIOTS TIGHT END

Player	Yards	Year
Rob Gronkowski	1,327	2011
Rob Gronkowski	1,176	2015
Ben Coates	1,174	1994
Rob Gronkowski	1,158	2015
Rob Gronkowski	1,124	2014
Ben Coates	915	1995
Aaron Hernandez	910	2011
Marv Cook	808	1991
Don Hasselbeck	808	1981

MOST RECEPTIONS BY A PATRIOTS TIGHT END

Player	Rec.	Year
Ben Coates	96	1994
Rob Gronkowski	90	2011
Ben Coates	84	199
Rob Gronkowski	82	2014
Marv Cook	82	1991

GRONKOWSKI JOINS ELITE TE CLUB

Rob Gronkowski eclipsed 1,000 yards receiving and 10+ touchdowns for the third time in his career in 2015 and is the only tight end in NFL history with three 1,000-yard and double-digit TD seasons.

TIGHT ENDS WITH TWO 1,000-YARD RECEIVING AT 10+TD SEASONS			
Player, Team	Season	Rec. Yards	Touchdowns
Rob Gronkowski, NE	2011	1,327	17
Jimmy Graham, NO	2011	1,310	25533311353
Jimmy Graham, NO	2013	1,215	16
Rob Gronkowski, NE	2015	1,176	11
Rob Gronkowski, NE	2014	1,124	12

FIRST TE WITH FIVE 10-PLUS TD SEASONS

Gronkowski is the first tight end in NFL history with five seasons of 10 or more touchdowns after reaching 11 touchowns in 2015.

NFL TIGHT ENDS WITH MOST 10-PLUS TOUCHDOWN SEASONS Gronkowski 5 10-2010, 18 -2011, 11-2012,12-2014, 11-2015)

Rob Gronkowski	5
Antonio Gates	4
Tony Gonzalez	З
Jimmy Graham	З
Dallas Clark	2
Vernon Davis	2
Shannon Sharp	2
Wesley Walls	2
Julius Thomas	2

MOST 10-PLUS TOUCHDOWN SEASONS / PATRIOTS HISTORY 5 Rob Gronkowski – 2010-12, 2014-15 3 Randy Moss – 2007-09

- 3 Corey Dillon 2004-06
- 2 BenJarvus Green-Ellis 2010-11
- 2 Curtis Martin 1995-96
- 2 Stanley Morgan 1979, 1986

**GRONKOWSKI REACHES 1,000 ** -1012

Rob Gronkowski (1,176) reached 1,000 yards in 2015 for the third time in his career. he is one of six NFL tight ends with at least three 1,000-yard seasons. NFL TIGHT ENDS WITH AT LEAST TWO 1,000-YARD SEASONS

Tony Gonzalez	4
Jason Witten	4
Rob Gronkowski	3
Kellen Winslow, Sr.	3
Shannon Sharpe	З
Todd Christensen	З
Antonio Gates	2
Jimmy Graham	2
Ozzie Newsome	2
Greg Olsen	2

TIGHT END TD RECORD I

Gronkowski set an NFL record for most touchdowns by a tight end with 18 overall touchdowns in 2011 (17 receiving and 1 rushing).

	MOST TOTAL TDs BY A	TIGHT EN	D IN A SINGLE NFL SEASON
18	Rob Gronkowski	NE	2011 (17 pass, 1 rush)
16	Jimmy Graham	NO	2013 (16 pass)
13	Tyler Éifert	CIN	2015 (13 pass)
13	Vernon Davis	SF	2013 (13 pass)
13	Vernon Davis	SF	2009 (13 pass)
13	Antonio Gates	SD	2004 (13 pass)
N	IOST TD RECEPTIONS B	Y A TIGHT	END IN A SINGLE NFL SEASON
17	Rob Gronkowski	NE	2011
16	Jimmy Graham	NO	2013
13	Tyler Éifert	CIN	2015
13	Vernon Davis	SF	2013
	vernon Davis	эг	2013
13	Vernon Davis	SF	2013
13 13			



Gronkowski now has 65 career touchdown receptions, third all-time by a tight end.

MOST TOUCHDOWN RECEPTIONS BY AN NFL TIGHT END

Player	Total Career TDs
Tony Gonzalez	111
Antonio Gates	104
Rob Gronkowski	65
Shannon Sharpe	62
Jerry Smith	60
Jason Witten	60
Vernon Davis	55





PATRIOTS OFFENSIVE NOTES

FIRST TIGHT END TO SCORE A RUSH TD

Gronkowski scored a 2-yard touchdown on a lateral from Tom Brady in the third quarter vs. Indianapolis (12/4/11), becoming the first tight end in Patriots history to score a rushing touchdown. Gronkowski is the first NFL tight end to score a rushing touchdown since Tennessee's Bo Scaife had a 31-yard scoring run against Baltimore on Nov. 12, 2006. He is the first tight end since the 1970 merger to have two receiving touchdowns and a rushing touchdown in the same game.

SPECIAL CONNECTION

Rob Gronkowski and Tom Brady have connected on 64 touchdown passes, the most TD connections in Patriots history.

THE MOST TD CONNECTIONS IN PATRIOTS HISTORY Quarterback Player TD Connections

<u>Quarterback</u>	Player	TD Cor
Tom Brady	Rob Gronkowski	<mark>64</mark>
Drew Bledsoe	Ben Coates	45
Tom Brady	Randy Moss	39
Steve Grogan	Stanley Morgan	39



DIVIDE AND GRONK-ER

Rob Gronkowski has 66 career touchdowns overall (65 receiving, 1 rushing), which ranks second in team history to the 68 total touchdowns by Stanley Morgan. He stands alone with the most TDs by a Patriots tight end.

MOST CAREER TOUCHDOWNS BY A PATRIOTS PLAYER

MOOT OR TEET TO	
Player	<u>Touchdowns</u>
1. Stanley Morgan	68 (67 rec, 1 ret)
2. Rob Gronkowski	66 (65, rec, 1 rush)
3. Ben Coates	50
Randy Moss	50
5. Sam Cunningham	า 49
6. Jim Nance	46
7. Tony Collins	44
,	

MOST TOUCHDOWN RECEPTIONS BY A PATRIOTS PLAYER

Player	Touchdowns
1. Stanley Morgan	67
2. Rob Gronkowski	65
2. Ben Coates	50
2. Randy Moss	50

MOST RECEIVING TOUCHDOWNS BY A PATRIOTS TIGHT END

	Player	TD	Years
	Rob Gronkowski	65	2010-Present
	Ben Coates	50	1991-99
	Russ Francis	28	1975-80, 87-88
	Ben Watson	20	2004-09

BRADY TO GRONK ON REPEAT

THE MOST TD CONNECTIONS BETWEEN A QB AND A TE IN NFL HISTORY

Quarterback	Tight End	Team	TD Connections
Philip Rivers	Antonio Gates	San Diego	77
Tom Brady	Rob Gronkowski	New Englan	nd 64
Drew Brees	Jimmy Graham	New Orlean	s 51
Drew Bledsoe	Ben Coates	New Englan	d 45
Peyton Manning	Dallas Clark	Indianapolis	44
Sonny Jurgensen	Jerry Smith	Washingtor	n 43
Dan Fouts	Kellen Winslow	San Diego	41
John Elway	Shannon Sharpe	Denver	41

BRADY TO GRONK - 9TH PLACE ALL-TIME

Quarterback	Receiver	Touchdown Connections
Peyton Manning	Marvin Harrison	112
Steve Young	Jerry Rice	85
Dan Marino	Mark Clayton	79
Philip Rivers	Antonio Gates	77
Drew Brees	Marques Colston	72
Peyton Manning	Reggie Wayne	67
Jim Kelly	Andre Reed	65
Tom Brady	Rob Gronkowski	64
Johnny Unitas	Raymond Berry	63
Brett Favre	Antonio Freeman	57

GRONK REACHES 5,000 YARDS

Gronkowski (5,555) became the seventh Patriots player to reach 5,000 yards. He reached 5,000 yards in his 72nd NFL game to become the second fastest tight end to reach 5,000 yards. Kellen Winslow reached 5,000 yards in his 69th NFL game.

GRONKOWSKI SETS TEAM RECORD

Gronkowski has 5,555 receiving yards and moved past Ben Coates (5,471) for the most receiving yards by a tight end in Patriots history. Overall, Gronkowski is fifth in team history. Irving Fryar is fourth with 5,726 yards.



PATRIOTS OFFENSIVE NOTES

300 RECEPTIONS FOR GRONK

TE Rob Gronkowski (380) is one of 10 Patriots players to reach 300 career receptions and is currently sixth on the Patriots reception list. Kevin Faulk is fifth with 431 receptions.

THREE STRAIGHT 10-TD SEASONS

Gronkowski had three straight 10-touchdown seasons (10 in 2010, 18 in 2011 and 11 in 2012). Gronkowski joins Randy Moss (2007, 2008 and 2009) and Corey Dillon (2004, 2005, 2006) as the only Patriots with three straight 10-plus touchdown seasons. He is the first Patriots with five 10-plus touchdown seasons overall after reaching 11 touchdowns in 2015. CONSECUTIVE 10-PLUS TD SEASONS / PATRIOTS HISTORY

3 Rob Gronkowski - 2010, 2011, 2012

3 Randy Moss - 2007, 2008, 2009

3 Corey Dillon - 2004, 2005, 2006

2 BenJarvus Green-Ellis - 2010, 2011

2 Curtis Martin - 1995, 1996

MOST 10-PLUS TOUCHDOWN SEASONS / PATRIOTS HISTORY

5 Rob Gronkowski – 2010, 2011, 2012, 2014 and 2015

3 Randy Moss – 2007, 2008, 2009 3 Corey Dillon – 2004, 2005, 2006 2 BenJarvus Green-Ellis – 2010, 2011

2 Curtis Martin - 1995, 1996

2 Stanley Morgan - 1979, 1986

DOUBLE-DIGIT TD SEASONS

Gronkowski is the first tight end in NFL history to have three straight 10-plus touchdown seasons.

CONSECUTIVE 10-PLUS TD SEASON BY A TE/NFL HISTORY

<mark>3 Rob Gronkowski</mark> 2 Antonio Gates

10 in 2010, 18 in 2011, 11 in 2012 13 in 2004 and 10 in 2005

60 TD CLUB

Rob Gronkowski became the fifth NFL tight end with 60 career touchdowns (65 receiving and 1 rushing) when he scored on a 25-yard reception in the third quarter at Indianapolis (10/18/15). He reached the feat in just 70 games, the fastest among all tight ends that have 60 career touchdowns.

NFL TIGHT ENDS WITH AT LEAST 60 TOUCHDOWNS					
Player	Total Career TDs	Games to 60 TDs			
Tony Gonzalez	111	154			
Antonio Gates	103	110			
Rob Gronkowski	66	70			
Shannon Sharpe	62	199			
Jerry Smith	60	151			
Jason Witten	60	207			

GRONKOWSKI IS STREAKING

Gronkowski has caught at least one pass in all 80 regular-season games that he has played in his career. The only game that Gronkowski has played in at the NFL level where he did not have at least one reception was the 2012 AFC Divisional Playoff game vs. Houston when he left the game in the first quarter with an injury.

LONGEST CURRENT STREAKS OF CONSECUTIVE GAMES WITH A RECEPTION BY TIGHT ENDS 119 Jason Witten (Dallas) 80 Rob Gronkowski (New England)

GRONK THIRD FASTEST 60 TD REC.

Rob Gronkowski became the third fastest player in NFL history to total at least 60 receiving touchdowns, reaching the milestone in his 71st career regular season game. Gronkowski is the fastest tight end to reach the milestone.

PLAYERS TO REACH 60 CAREER TOUCHDOWN CATCHES IN THE FEWEST GAMES

<u>Player</u>	Team	Fewest Games to 60 Rec.TDs
Lance Alworth	San Diego	64
Jerry Rice S	San Francisco	69
Rob Gronkowski	Patriots	71
Tommy McDonald	Philadelphia	75
Bob Hayes	Dallas	78
Randy Moss	Minnesota	78

GRONK NETS 20TH 100-YD GAME

Gronkowski matched his personal best with his fifth100-yard game this season. He also had five in 2011. The Patriots record for most 100-yard games in a season is nine by Randy Moss (2007) and Stanley Morgan (1986). The NFL record for most 100-yard games in a season by a tight end is six by Tony Gonzalez (2004 and 2000) and Jimmy Graham (2013).

MOST 100-YARD RECEIVING GAMES IN PATRIOTS HISTORY

Stanley Morgan	38
Wes Welker	28
Rob Gronkowski	20
Randy Moss	18

MOST 100-YARD GAMES BY A PATRIOTS TIGHT END

<u>Player</u>	100-Yard Games
Rob Gronkowski	20
Ben Coates	9

MOST 100-YARD GAMES BY A TIGHT END IN NFL HISTORY

<u>Player</u>	<u>100-Yard Games</u>
Tony Gonzalez	31
Kellen Winslow	24
Jackie Smith	22
Antonio Gates	21
Rob Gronkowski	20
Jason Witten	20
Shannoin Sharpe	19

GRONK GOES OVER 100 AGAIN

Rob Gronkowski has a career-high tying five 100-yard receiving games this season. He also had five in 2011. The NFL record for most 100-yard games in a season by a tight end is six by Tony Gonzalez (2004 and 2000) and Jimmy Graham (2013). The Patriots record for most 100-yard games in a season is nine by Randy Moss (2007) and Stanley Morgan (1986).

MOST 100-YARD RECEIVING GAMES IN A SINGLE SEASON BY A TE

<u>Player</u>	Season	100-Yard Games
Tony Gonzalez	2004	6
Tony Gonzalez	2000	6
Jimmy Graham	2013	6
Rob Gronkowski	2015	5
Rob Gronkowski	2011	5

MOST TD CATCHES BY A PATS TE

MOST T	D CATCH	ES IN A	SEASON B	Y A PATE	RIOTS 1	ne 👘
<u>Player</u>	Year	Rec	Yds	Avg	Lg	TD
Rob Gronkowski	2011	90	1327	14.7	52t	17
Rob Gronkowski	2014	82	1,124	13.7	46t	12
Rob Gronkowski	2015	72	1,176	16.3	76T	11
Rob Gronkowski	2012	55	790	14.4	41	11
Rob Gronkowski	2010	42	546	13	28	10
Ben Coates	1996	62	682	11	84t	9

Gronkowski finished the 2011 season with 90 receptions, posting the 15th season with 90 or more receptions by a tight end in NFL history



OFFENSIVE Notes

SECOND TO ONE

Gronkowski finished the 2011 season with 18 overall touchdowns (17 receiving, 1 rushing), passing Curtis Martin (17 overall in 1996) for the second highest single-season total in Patriots history. PATRIOTS RECORD BOOK / MOST TOUCHDOWNS IN A SEASON

PATRIOTS RECORD BOOK / MOST TOUCHDOV					
Player	Season	TDs			
Randy Moss	2007	23			
Rob Gronkowski	2011	18			
Curtis Martin	1996	17			

FINDING A WAY TO SCORE

Rob Gronkowski has the highest touchdown per reception percentage in NFL history among players with at least 200 receptions and 50 touchdowns since the 1970 merger.

<u>Player, Team</u>	Rec	TD	Pct
Rob Gronkowski, New England	380	65	17.1
Mike Quick, Philadelphia	363	61	16.8
Wesley Walker, New York Jets	438	71	16.2
Randy Moss, MIN, OAK, NE, TEN, SF	982	156	15.9

SCORING EARLY AND OFTEN

Gronkowski has 66 touchdowns in 79 career games through five seasons, averaging 0.835 touchdowns per game, which is good for the eighth highest touchdown per game rate in NFL history.

MOST TDS PER GAME (MIN: 50 GAMES)					
<u>Player</u>	TDs	Games	Rate		
Jim Brown	126	118	1.068		
LaDainian Tomlinson	162	170	0.953		
Steve Van Buren	77	83	0.928		
Shaun Alexander	112	123	0.911		
Don Hutson	105	116	0.905		
Arian Foster	68	76	0.895		
Adrian Peterson	102	120	0.850		
Rob Gronkowski	66	80	0.825		

ALL-PURPOSE PLAYER

In 2011, Gronkowski became the second tight end in NFL history to rush for a touchdown, catch a touchdown, record a tackle and return a kickoff in the same season. Bo Scaife was the first to accomplish the feat in 2006 with Tennessee.

MOST TDS SINCE 2010

Gronkowski's 65 touchdown receptions since the start of the 2010 season are the most in the NFL. His 66 overall touchdowns during that time are also the most, in front of Arian Foster (65) and Marshawn Lynch (65).

MOST TOL	CHDOWN RECEPTIONS SINCE 2010
<u>Player</u>	Touchdowns
Rob Gronkowski	<mark>65</mark>
Calvin Johnson	62
Dez Bryant	59
Brandon Marshall	54
Jimmy Graham	53
MOST TOUCHDOW	IS RECEPTIONS BY A TIGHT END SINCE 2010
<u>Player</u>	Touchdowns
Rob Gronkowski	<mark>65</mark>
Jimmy Graham	53
Antonio Gates	45
Greg Olsen	34
Vernon Davis	33
Jason Witten	33

29

29

END ZONE DOUBLE DOWN

Gronkowski's seven games with two or more touchdowns in 2011 are an NFL record for a tight end. Antonio Gates (San Diego in 2004) and Jerry Smith (Washington in 1967) each had four two-touchdown games. Gronkowski has 14 such games in his NFL career.

MOST GAMES WITH 2+ TD RECEPTIONS/SEASON

8	Randy Moss (Patriots)	2007
7	Rob Gronkowski (Patriots)	2011
7	Cris Carter (Minnesota)	1995
7	Jerry Rice (San Francisco)	1987

FOUR 3+ TD GAMES

With his three touchdowns against Pittsburgh (9/10/15), Gronkowski tied the Patriots record for most games with three or more touchdowns (4). His four three-touchdown performances are also most in the NFL since 2010.

MOST GAMES WITH THREE OR MORE TDS (REGULAR SEASON)

- 4 Rob Gronkowski
- 4 Randy Moss

Tony Gonzalez

Julias Thomas

- 2 Billy Lott
- 2 Curtis Martin
- 2 Larry Garron
- 2 Sam Cunningham

MOST THREE-TD GAMES SINCE 2010

<u>Player</u>	Team	Games with three or mor	<u>e Rec. TDs.</u>
Ron Gronkowski	Patriots		4
Victor Cruz	NY Giants		2
Vincent Jackson	San Diego,T	ampa Bay	2
Brandon Marshall	Miami, Chica	ago, NY Jets	2
Jordy Nelson	Green Bay		2
Demaryius Thomas	Denver		2



PATRIOTS OFFENSIVE NOTES

ALL IN THE FAMILY

Gronkowski grew up playing football against his brothers in the backyard. Two of his brothers have NFL playing experience. Dan Gronkowski, finished the 2011 season with Cleveland after spending part of the season with the Patriots. He also spent time with Detroit (2009) and Denver (2010). Chris was with San Diego in 2013 after spending 2012 with Denver, 2010 with Dallas and 2011 with Indianapolis. The Gronkowskis are among 23 different sets of three brothers to have played in the NFL and join nine other families with at least three brothers in the NFL playing at the same time.

Family	Brothers	Yr. in NFL at Same Time
<mark>Gronkowski</mark>	Rob, Dan, Chris	2010-2011
Baldinger	Brian, Gary, Rich	1986-88, 90-92
Browner	Joey, Keith, Ross	1984-87
Olsen	Merlin, Phil, Orrin	1976
Saul	Rich, Bill, Ron	1970
Richardson	Gloster, Tom, Willie	1969
Rooney	Bill, Cobb, Joe	1924-27
Kinderdine	Hobby, Shine, Walt	1924
Nesser	Al, Frank, Fred, John	, Phil, Ted 1921

IN GOOD COMPANY

In 2011, Rob Gronkowski joined Dallas Clark, Jimmy Graham, Tony Gonzalez and Todd Christensen, as the only tight ends in NFL history with 90-plus receptions, 1,000-plus yards and 10-plus touchdown receptions in a single season. TIGHT ENDS WITH 90-PLUS RECEPTIONS, 1000-PLUS YARDS AND 10-PLUS TOUCHDOWNS IN A SEASON

<u>Player</u>	Rec.	Yards	TDs	Year
Rob Gronkowski (NE)	90	1,327	17	2011
Jimmy Graham (NO)	99	1,310	11	2011
Dallas Clark (IND)	100	1,106	10	2009
Tony Gonzalez (KC)	96	1,058	10	2008
Todd Christensen (LAR)	92	1,247	12	1983



LAFELL FINDS THE END ZONE

WR Brandon LaFell scored his first touchdown with the Patriots on a 44-yard touchdown pass from Tom Brady in the third quarter at Kansas City (9/29/14).

HITTING THE CENTURY MARK

LaFell had his fifth career 100-yard receiving day vs. Washington (11/08/15), finishing with five receptions for 102 yards. It was his third 100-yard day as a member of the Patriots.

TWICE AS NICE

WR Brandon LaFell scored two touchdowns on an 18-yard pass and a 56yard pass in the fourth quarter at Buffalo on Oct. 12, 2014. It was his second two-touchdown game of his career. He had two touchdowns with Carolina vs. the New York Giants on Sept. 22, 2013. He added his third two-touchdown game at Green Bay on Nov. 30, 2014.

CAREER DAY FOR LAFELL

Brandon LaFell had 11 receptions for 124 yards vs. Chicago (10/26/14), setting career highs in each category. LaFell's 11 topped his previous career high of seven receptions for Carolina when they played New England on Nov. 18, 2013. His 124 yards topped his previous career high of 119 yards, set at Kansas City on Sept. 29, 2014.

LAFELL REWRITES PERSONAL RECORD BOOK

Brandon LaFell set career high season marks in receptions, yards and touchdowns in 2014. He finished the 2014 season with 74 receptions for 953 yards and seven touchdowns. LaFell's previous high in receptions was 49 in 2013, his previous best in yards was 677 in 2012 and his previous best in touchdowns was five in 2013.



LIKE FATHER LIKE SON

Matthew Slater is one of 10 sons of Hall of Fame members to be drafted in NFL history.

HALL OF FAME FATHERS WITH SONS DRAFTED IN THE NFL

Jackie Slater (class of 2001) – son, Matthew Slater (NE) Bobby Bell (class of 1983) – son, Bobby Bell (NYJ) Tony Dorsett (class of 1994) – son, Anthony Dorsett (HOU) Bob Griese (class of 1990) – son, Brian Griese (DEN) Russ Grimm (class of 2010) – son, Cody Grimm (TB) Howie Long (class of 2000) – son, Chris Long (STL) son, Kyle Long (CHI)

Bruce Matthews (class of 2007) – son, Jake Matthews (ATL) Don Shula (class of 1997) – son, Mike Shula (TB) Kellen Winslow (class of 1995) – son, Kellen Winslow (CLE)



OFFENSIVE Notes

ALL-STAR COMBINATION

Matthew Slater was voted to his fifth straight Pro Bowl in 2015. His father, Jackie Slater, went to seven Pro Bowls. The Slater family's 12 combined Pro Bowls are the second most among father-son contingents to have been voted to at least one Pro Bowl each.

MOST FATHER AND SON PRO BOWL SELECTIONS

Players	Pro Bowls
Archie (2), Peyton (14) and Eli Manning (3)	19
Jackie (7) and Matthew Slater (5)	12

ELECTED TEAM LEADER

Patriots wide receiver Matthew Slater has been named to five straight Pro Bowls (2011-15) for his special teams work, but perhaps more revealing of his value to New England is the fact that he was elected a captain by his teammates for the fifth straight season in 2015.

The special teams ace was willing to share his advice on being a great captain with high school football players in a story published by *The Boston Globe*. "I think first and foremost, you have to be able to put others before yourself. Being a captain and leadership is about serving, and to me, that means a great deal of sacrifice – putting aside personal agendas for the greater common goal. Leadership is equated with sacrifice. I think you have to be willing to do whatever it takes for the unit to succeed. I think you need to lead by example. A lot of times, it's about what you do, not what you say."

SLATER'S EMERGENCE WAS SPECIAL

Bill Belichick acknowledged Matthew Slater's role as a gunner on special teams: "Matt is one of the best in the league," Belichick said. "Any time the punt return team has to double somebody, that makes it one less guy they can use somewhere else in the return. He almost always draws two guys out there unless they're in an eight-man rush. Most of the time, there's two guys out there — fourth-and-short, where they're trying to protect the box — but he draws a lot of double teams, and deservedly so. He does an outstanding job of covering punts."

SLATER ON BILL BELICHICK

"Guys have really bought into what we're trying to do here and believing in the goals that we've set to accomplish. We try not to acknowledge all the noise and hype surrounding ballgames. We prepare ourselves to have success by the way we work day-in and day-out on the field and in the meeting room, but it definitely starts with our leadership on this team."



WHITE HAS CAREER DAY

James White set career highs with 10 receptions and 115 receiving yards vs. Philadelphia (12/6/15). White's 115 receiving yards are the second-highest such total for a Patriots running back since the 1970 AFL-NFL merger, trailing only Shane Vereen's team-record 153 receiving yards vs. Cleveland on Dec. 8, 2013. White's 10 catches are the third highest such total of the Bill Belichick era for a running back (since 2000), trailing only Shane Vereen's club record 12 catches vs. Cleveland on Dec. 8, 2013, and Kevin Faulk's 11 catches vs. Tampa Bay on Sept. 3, 2000.

PATRIOTS HISTORY / MOST RECEIVING YARDS IN A GAME BY A RUNNING BACK

Player	Date	Opp	Rec
Shane Vereen	12/8/2013	Cle	153
Dick Christy	11/4/1960	Oak	124
Joe Johnson	11/25/1960	Hou	123
James White	12/6/2015	Phi	115
Larry Garron	12/11/1966	Hou	113
Tony Collins	10/27/1985	TB	109
Kevin Faulk	11/10/2002	Chi	109
Kevin Faulk	11/23/2003	Hou	108
Billy Lott	10/22/1961	Buf	108

PATRIOTS HISTORY / MOST RECEPTIONS IN A GAME BY A RUNNING BACK

<u>Player</u>	Date	Орр	Rec
Shane Vereen	12/8/2013	CLV	12
Tony Collins	11/29/1987	PHI	11
Kevin Faulk	9/3/2000	TB	11
Leroy Thompson	11/13/1994	MIN	11
James White	12/6/2015	PHI	10
Tony Collins	11/16/1986	LA Rams	10
Tony Collins	9/28/1986	DEN	9
Kevin Faulk	12/29/2002	MIA	9






PATRIOTS DEFENSIVE NOTES



JAMIE COLLINS' JOURNEY



The road to the NFL has been anything but easy for linebacker and 2013 second-round draft pick Jamie Collins. The youngest of five siblings growing up in Meadville, Miss., Collins lost both of his parents when he was six years old and was raised by one of his sisters, who was in her mid 20s.

Collins turned to football as an outlet to help him through the tough times. "It means a lot. It's my living." Collins told *The Boston Herald.* "It kept me on track." Collins' resiliency in dealing with adversity has made a lasting impact on fellow Mississippi native and former Patriots RB Stevan

Ridley, who grew up 30 miles west of Meadville in Natchez, Miss., and got to know Collins through a family friend. "What I've known about him, he really has been a strong person," Ridley told the *Herald*. "Anybody that's gone through the things that he's gone through and can still find a way to be successful on the football field, you have to be mentally tough. That's what he's kind of done as a teammate here. He's come in here and accepted his role and did a pretty good job as a rookie."

COLLINS RECORDS FIRST INT

LB Jamie Collins intercepted a Kyle Orton pass in the win at Buffalo (10/12/14), marking his first regular-season interception. He had his second of the year at the Jets on Dec. 21, 2014. His first career pick came in the 2013 AFC Divisional Playoff vs. Indianapolis (1/11/14).

COLLINS SETS CAREER HIGH

LB Jamie Collins set a career high with 2 1/2 sacks in the win at Buffalo on Sept. 20, 2015. It was his second career multi-sack game. He registered his first NFL two-sack game at San Diego (12/7/14).

TEAM LEADER

Collins had a standout second season in 2014. He led the team in total tackles (109), forced fumbles (4) and fumble recoveries (2), and tied for the team lead in interceptions (2).

COLLINS BLOCKS FIRST XP SINCE 2008

LB Jamie Collins blocked a fourth quarter extra point at Indianapolis (10/18/15). It was the Patriots first blocked extra point since Vince Wilfork blocked a PAT at Oakland on Dec. 14, 2008. It is Collins' second blocked kick. He blocked a field goal attempt vs. Miami on Dec. 14, 2014.



60



WEARING BRUSCHI'S JERSEY #54

As a first round draft pick, Dont'a Hightower is used to high expectations. Hightower went to training camp with jersey #45 but was switched to jersey #54 prior to the start of his rookie year in 2012. Former LB Tedy Bruschi wore #54 for 13 seasons.

Hightower understands the importance of the number and hopes to live up to its legacy. "I definitely feel honored to be able to wear this number," Hightower said. "I've read that Tedy didn't want it to be retired and he hoped another



linebacker would come in and be able to wear this number and be able to play as well. I feel honored. Tedy was a great player, and he means a lot to this organization. I'm definitely proud to be able to wear this number."

HIGHTOWER HAS A CAREER FIRST


LB Dont'a Hightower registered his first career two-sack game at Minnesota [09/14/14].

HIGHTOWER SETS CAREER HIGH

LB Dont'a Hightower registered a 9-yard sack of Green Bay QB Aaron Rodgers [11/30/14] in the second quarter to set a career high with $4\frac{1}{2}$ sacks in 2014. He finished the year with six. His previous best was four sacks as a rookie in 2012.



FOLLOWING IN BROTHERS' FOOTSTEPS



Chandler Jones has two brothers, Arthur, a fifth-round NFL Draft selection by the Baltimore Ravens in 2010 (currently with the Indianapolis Colts), who was a Syracuse defensive tackle, and Jon "Bones" Jones, a UFC fighter and the former Lightweight Champion.



PATRIOTS DEFENSIVE

RACKING UP SACKS

Chandler Jones reached a career high with 12% sacks in 2015. He had six sacks as a rookie in 2012, 11% in 2013 and had six sacks in 2014. Jones' 12% sacks in 2015 were fifth in the NFL.

MOST SACKS IN THE FIRST FOUR SEASONS/PATRIOTS HISTORY

<u>Player</u>	Seasons	Sacks
Andre Tippett	1982-85	43.5
Chandler Jones	2012-15	36.0
Garin Veris	1985-88	30.0
Chris Slade	1993-96	29.5
Brent Williams	1986-89	28.0
Willie McGinest	1994-97	27.0

JONES WITH ANOTHER MULTI-SACK GAME

Chandler Jones had his fourth game in 2015 with multiple sacks after finishing with two vs. Tennessee (12/21/15). He had a career high of three at Buffalo (9/20). He now has nine games with two or more sacks.

JONES CLIMBING SACK CHARTS

Jones had 12½ in 2015 for his second double digit sack total of his career. He joined Tony McGee (3), Andre Tippett (3) and Garin Veris (2) as the only Patriots with at least two 10-plus sack seasons.

	PATRIOTS 10	PLUS SACK SEASONS
<u>Sacks</u>	Player	Year
12.0	Tony McGee	1977
10.0	Ray Hamilton	1977
11.5	Tony McGee	1978
10.5	Tony McGee	1979
18.5	Andre Tippett	1984
16.5	Andre Tippett	1985
10.0	Garin Veris	1985
11.0	Garin Veris	1986
12.5	Andre Tippett	1987
11.0	Willie McGinest	1995
12.5	Mike Vrabel	2007
10.0	Tully Banta-Cain	2009
10.0	Mark Anderson	2011
10.0	Andre Carter	2011
<mark>11.5</mark>	Chandler Jones	2013
12.5	Chandler Jones	2015

JONES ACHIEVES TRIFECTA

DL Chandler Jones blocked a second-quarter Minnesota (9/14/14) 48yard field goal attempt, recovered the loose ball and returned it 58 yards for a touchdown. It was the fifth blocked field goal returned for a touchdown in Patriots history and the first returned for a touchdown since S Patrick Chung blocked a field goal attempt that was returned 35 yards for a touchdown by DB Kyle Arrington at Miami on Oct. 4, 2010. It is the second field goal block by Jones. He blocked a 39-yard attempt vs. Miami on Oct. 27, 2013. It was Jones' second career touchdown. He recovered an errant shotgun snap squibbed into the end zone at Baltimore on Dec. 22, 2013.

JONES SNAPS A SELFIE

When training camp practice ends at Gillette Stadium, the first wave of players quickly head into the locker room to shower and recover from the tough workout, but Chandler Jones is almost never among them. He is autographing footballs, snapping selfies and chatting with as many fans as he can before he makes his way into the building to rest his body and escape the heat. The Super Bowl Champion defensive end enjoys engaging his fans because he remembers a time when he was the one cheering from a distance.

"I feel like it was just yesterday when I was one of those fans," Jones said to ESPN's Mike Reis. "I didn't have access to an NFL team, but I was the guy that was on Twitter that was like, 'Oh my God, he tweeted me' or 'He shouted me out.' I was that person. So for me to have an opportunity to do that to people, I try to do that whenever I can. You see fans out there, they're sitting in the rain, they're sitting in the heat, sweating, they're drenched, and they're just yelling your name the whole practice. The least I can do is go over there and say hi and take some selfies and sign a few things. I love it. It's great."

DEFENSIVE PLAYER OF THE WEEK

Chandler Jones was named AFC Defensive Player of the Week for his performance in the Patriots' 30-7 victory at Minnesota on Sept. 14, 2014. It was the first time in Jones' career that he has received an AFC Player of the Week honor. He was named AFC Defensive Player of the Month for November last season and NFL Defensive Rookie of the Month in September 2012.

Jones blocked a 48-yard field goal attempt and returned it 58 yards for a touchdown to give New England a 24-7 halftime lead at Minnesota (9/14). He also finished the game with eight total tackles and his fifth career two-sack game.

The last time the Patriots earned an AFC Defensive Player of the Week honor was Week 10 of the 2011 season when Andre Carter tied a team record with four sacks at N.Y. Jets (11/13/11).



SURE TACKLER

Jerod Mayo had his fifth straight 100-tackle season and his second season with over 180 total tackles after finishing the 2012 season with 184 tackles, the fifth-highest single season tackle total in franchise history. Mayo registered at least 10 tackles in 10 games, including a season-high of 20 vs. the New York Jets [10/28/12].

PATRIOTS SINGLE SEASON	I TACKLE LEADERS ALL-TIME
-	

Year	Player	l ackles
1983	LB Clayton Weishuhn	229
1984	LB Steve Nelson	207
2010	LB Jerod Mayo	193
1980	LB Steve Nelson	186
2012	LB Jerod Mayo	<mark>184</mark>



DEFENSIVE NOTES

TEAM LEADER

Jerod Mayo has led the Patriots in tackles for five consecutive seasons from 2008-12.

Most years Leading the Patriots in Tackles

5 Jerod Mayo (2008, 2009, 2010, 2011, 2012) 5 Vincent Brown (1991, 1992, 1993, 1994, 1995) 5 Steve Nelson (1979, 1980, 1982, 1984, 1985)

IN GOOD COMPANY

Devin McCourty earned Associated Press All-Pro Second Team honors at safety in 2013. He also earned Second Team All-Pro Honors as a rookie in 2010 when he played cornerback. McCourty joins Pro Football Hall of Famers Rod Woodson and Ronnie Lott as the only NFL players to earn All-Pro honors at both safety and cornerback.

McCOURTY REGISTERS CAREER LONG

DB Devin McCourty returned a first quarter interception 60 yards to the Minnesota (09/14/14) 1-yard line to set up a Patriots touchdown. It is the longest interception return of his career. He had a 50-yard return as a rookie in 2010 at Detroit (11/25) on Thanksgiving Day.



DOUBLE TROUBLE: DB DEVIN McCOURTY

After being selected by the Patriots in the first round of the 2010 NFL Draft, DB Devin McCourty became part of a select group in league history. McCourty's identical twin brother, Jason, is a cornerback with Tennessee, selected in the sixth round of the 2009 NFL Draft. The two are the 12th set of twins to play in the NFL. Devin redshirted for the 2005 season and therefore was a year behind his brother in eligibility. McCourty is the second twin to suit up for the Patriots, after CB Kato Serwanga was a member of the team from 1998-2000. His twin brother, Wasswa, played for San Francisco and Minnesota from 1999-2001. According to McCourty's mother, the two can only be told apart by tiny scars on their faces left by chickenpox. The McCourty twins are one of two active sets of twins playing in the NFL.

<u>Current Twins Playing in the NFL</u> Devin (NE) and Jason McCourty (TEN)

Maurkice (PIT) and Mike Pouncey (MIA)

McCOURTY GOES LONG

Devin McCourty had a 104-yard kickoff return for a touchdown vs. N.Y. Jets (10/21/12), the second longest kickoff return in team history. Ellis Hobbs has the longest in team history with a 108-yard return for a touchdown at N.Y. Jets on Sept. 9, 2007. He was named AFC Special Teams Player of the Week for his performance.

Longest Kickoff return in Patriots History

 Ellis Hobbs
 108TD at New York Jets (9-9-07)

 Devin McCourty
 104TD vs. New York Jets (10-21-12)



A NOSE FOR THE FOOTBALL

Ninkovich has more opponent fumble recoveries (14) over the last six seasons (2010-2015) than any other NFL player. J.J. Watt is second during that time with 12 opponent fumble recoveries.



CAREER DAY IN BUFFALO

Ninkovich finished with a three-sack game for the first time in his career in the win at Buffalo (10/12/14), He has had two two-sack performances - vs. Miami (1/2/11) and at Carolina (11/18/13).

WHERE DID HE COME FROM?

Rob Ninkovich's journey to the Patriots was not easy. He entered the league as a fifth-round pick by the Saints in 2006 and was waived four times by New Orleans and Miami before landing in New England on Aug. 2, 2009. He spent the 2009 offseason trying to make the New Orleans team as a long snapper. Before coming to the Patriots, he had appeared in just eight games over three seasons. He doubled that total in his first year in New England, appearing in 15 games in 2009 and his role on the team has grown since, earning a starting role at linebacker in 2010 and 2011 before moving to a starting role on the defensive line in 2011.



DEFENSIVE NOTES

CRAZY EIGHTS

Ninkovich raised his 2014 total to a team-high of eight sacks in 2014. Ninkovich had at least eight sacks in three consecutive seasons (8.0 in 2012, eight in 2013 and eight in 2014), becoming the first Patriots player to have at least eight sacks in three consecutive seasons since Pro Football Hall of Famer Andre Tippett achieved the feat from 1985-87 (1985, 16½, 1986, 9½ and 1987, 12½).

NINKOVICH SCORED AS A TE IN COLLEGE

Ninkovich played some at tight end in college at Purdue and caught two touchdown passes with a 2-yard touchdown pass from Buffalo QB Kyle Orton and a 1-yard touchdown pass from former New York Giants and Indianapolis QB Curtis Painter.

DB LOGAN RYAN AND DB DURON HARMON

CLASSMATES REUNITE IN NEW ENGLAND

Defensive backs Logan Ryan and Duron Harmon are used to working together. Ryan and Harmon began their college football careers together as members of the same recruiting class at Rutgers University and developed a close friendship during their four years in Piscataway, N.J. As fate would have it, Ryan and Harmon would begin their NFL journeys together as well when the Patriots selected the two defensive backs just eight picks apart in the third round of the 2013 NFL Draft.

Reunited once again, the former Scarlet Knights are excited and eager to make their mark, just as they did at Rutgers. "We talked before the draft and said how good it would be to play on the same team again, and for it to happen again, it's exciting and it's a blessing," Harmon told *The Boston Globe.* "It's great [we're contributing], because at the end of the day you want to play, and to contribute to a team like this, it's fun."

RYAN RETURNS... TO SCHOOL

When Logan Ryan decided to leave Rutgers and enter the NFL Draft after his redshirt junior season in 2012, he made a promise to his parents that after his rookie year, he would return to school and earn his degree.

Ryan kept his promise and graduated in the spring of 2014 with a degree in labor relations and a minor in psychology.

"I committed to Rutgers, not only as a football player, but as a student, so I was going to make sure I finished that end too," Ryan told NJ.com.

"It's a big accomplishment in my life. I held my word to my parents and stuck with it and I'm fortunate. It took a lot of work, but I was able to go back and finish and walk in graduation."

RYAN'S FIRST PICK FOR SIX

Ryan returned his first NFL interception 79 yards for a touchdown N.Y. Jets on Oct. 20, 2013. The last Patriots player to return their first career interception for a touchdown was Kyle Arrington in 2010. The last rookie Patriots player to return their first career interception for a touchdown was James Sanders in 2005:

PATRIOTS PLAYERS TO RETURN THEIR FIRST CAREER INT FOR A TD

TATTIOTOTEATE				
Season	Player	INT TD Yds		
2013	Logan Ryan	79		
2010	Gary Guyton	59		
2010	Kyle Arrington	36		
2005	James Sanders	39		
2003	Asante Samuel	55		
1999	Andy Katzenmoyer	59		
1996	Willie McGinest	46		
1992	Chris Singleton	82		
1967	John Charles	35		
1963	Jim Hunt	78		
1961	Don Webb	27		

LOGAN RYAN THE BALL HAWK

Logan Ryan intercepted his fourth pass of 2015 vs. Washington (11/08/15). He is tied for the fourth-most interceptions by a cornerback since 2013.

MOST INTERCEPTIONS BY A CORNERBACK SINCE 2013

<u>Player</u>	Interceptions
Richard Sherman	14
Brent Grimes	13
Trumaine Johnson	13
Logan Ryan	11
Aqib Talib	11



SHEARD ON MCGINEST

Jabaal Sheard may be a new face in the Patriots locker room, but he's certainly familiar with Patriots legend, Willie McGinest. Sheard, who is typically soft-spoken around the microphones, was very excited to express his admiration for McGinest following the veteran linebacker's induction to the Patriots Hall of Fame on August 5.

"That's a guy that I watch film on still to this day," Sheard said to the *Boston Globe.* "How he used to rush, how he'd attack, how he was relentless. It's amazing to be out here with him. The heart he had, that dog. He would get after the quarterback, get after the run. He was so into the team, whatever they asked him to do, he would do it."

It makes sense that Sheard would feel a connection to McGinest, given the players' similarities. Before coming to New England as a defensive lineman, Sheard played outside linebacker for Cleveland in Mike Pettine's hybrid 3-4 system. By adding Sheard to his roster, Bill Belichick brings flexibility and, hopefully some of that McGinest magic, back to the Patriots front seven.

SPECIAL TEAMS NOTES

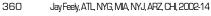


CONSECUTIVE EXTRA POINTS

Stephen Gostkowski is first in NFL history for most consecutive extra points made.

Most Consecutive (Kicking) PATS

Stephen Gostkowski, NE, 2006-15 463 422 Matt Stover, BAL, IND1996-2009 371 Jason Elam, DEN, 1993-2002 371 Jeff Wilkins, STL, 1999-2007





FRANCHISE SCORING LEADER

K Stephen Gostkowski became the Patriots all-time leader in points, passing Adam Vinatieri (1,158), in the win vs. Miami (12/14/14). Gostkowski entered the game needing five points to take the lead and reached the milestone on a 35-yard field goal in the third quarter. Gostkowski now has 1,330 total points.

Player	Points
Stephen Gostkowski	1,330
Adam Vinatieri	1,158
Gino Cappelletti	1,130

M FG RECORD

Stephen Gostkowski moved past Adam Vinatieri (263) to become the Pa-triots all-time leader with 276 career field goals.

MOST FIELD GOALS IN PATRIOTS HISTORY Stephen Gostkowski 276 Adam Vinatieri 263 Gino Cappelletti 176 John Smith 128

EVEN STEPHEN

Since joining the Patriots as a fourth-round draft choice in 2006, Gostkowski has connected on 87.3 percent of his regular-season field goal attempts, the best field goal percentage in Patriots history. Additionally, Gostkowski's 87.3 field goal percentage is third-best among NFL kickers all-time. (Minimum 100 field goals)

PATRIOTS ALL-TIME LEADERS / FIELD GOAL PCT.

	(Minimum 5	O Attempts)		
<u>Player</u>	Years	FGM	FGA	Pct.
Stephen Gostkowski	2006-15	276	316	.873
Adam Vinatieri	1996-05	263	321	.819
Matt Bahr	1993-95	55	72	.764

NFL ALL-TIME LEADERS / FIELD GOAL PCT.

		(Minim	um 50 Attemp	its)		
	Player	Years	FGM	FGA	Pct.	
	Dan Bailey	2011-15	144	159	90.6	
	Justin Tucker	2012-15	130	148	87.8	
	Stephen Gostkowski	2006-15	276	316	87.3	
	Steven Hauschka	2008-15	158	182	86.8	
	Mike Vanderjagt	1998-06	230	266	86.5	
8	Nate Kaeding	2004-12	181	210	86.2	
2	Rob Bironas	2005-13	239	279	85.7	
í.	Shayne Graham	2001-15	277	324	85.5	
k	Robbie Gould	2005-15	276	323	85.4	
	Blair Walsh	2012-15	121	142	85.2	
ģ	Matt Bryant	2002-15	300	353	85.0	

64

DISTANCE



Stephen Gostkowski has made 77.3 percent of his field goals (17-for-22) from 50 yards or more, converting the highest percentage of 50-plus yard field goal attempts in NFL history (minimum 15 attempts).

ייופייבאלא הבאריאליביבאלא הבאריאליביבאלא איש הבאריאלי

Player	FGM	FGA	PCt.
Stephen Gostkowski	17	22	77.3
Matt Prater	29	38	76.3
Don Bailey	21	29	72.4

NFL SCORING LEADER

Stephen Gostkowski finished first in the NFL in 2015 with 151 points. Gostkowski has led the NFL in scoring for four straight seasons. He is the first NFL player with four seasons of 150 or more points.

Patriots Record for Most Points in a Season

- 158 Stephen Gostkowski, 2013
- 156 Stephen Gostkowski, 2014
- Gino Cappelletti, 1964 (includes 7 TDs) 155
- Stephen Gostkowski, 2012 153
- 151 Stephen Gostkowski, 2015
- Stephen Gostkowski, 2008 148
- Gino Cappelletti, 1961 147
- 143 Stephen Gostkowski, 2011

NFL Record for Most Points by a Kicker

- 166 David Akers (SF) in 2011
- 164 Gary Anderson (MIN) in 1998
- 163 Jeff Wilkins (STL in 2003
- 161 Mark Moseley (WAS) in 1983
- 158 Stephen Gostkowski (NE) in 2013
- Mike Vanderjagt (Indianapolis) in 2003 157
- Stephen Gostkowski (NE) in 2014 156
- 153 Stephen Gostkowski (NE) in 2012
- 151 Stephen Gostkowsk (NE) in 2015

1,000-POINT BENCHMARK

Stephen Gostkowski (1,330) reached the 1,000 point mark in only his 119th career game. He is the only kicker in NFL history to reach 1,000 career points in less than 120 career games played.

KICKERS TO	REACH 1,00	O POINTS IN	FEWEST GAMES:
-------------------	------------	-------------	---------------

<u>Player</u>	Points	Games
Stephen Gostkowski	1,009	119
Mike Vanderjagt	1,004	126
Jason Elam	1,003	132
Ryan Longwell	1,002	136
Jan Stenerud	1,002	136

GOSTKOWSKI EXTENDS TEAM MARK

Gostkowski has now scored at least one point in 139 games, a franchise record. He broke a tie with Adam Vinatieri and John Smith for the all-time lead with 102 consecutive games scoring in the win vs. Denver on Nov. 24, 2013. Patriots Record for Most Consecutive Games Scored

1 0011000	
139	Stephen Gostkowski (12/17/06- present)
101	Adam Vinatieri (11/24/96-12/29/02)
101	John Smith (09/28/75-10/02/80)

PATRIOTS **SPECIAL TEAMS**

FIVE-TIME LEAGUE LEADER

Gostkowski led the NFL for the fourth straight season in 2015. He led the NFL with 151 total points in 2015,156 total points in 2014, 158 total points in 2013, 153 points in 2012 and 148 points in 2008. He joins Don Hutson and Gino Cappelletti as the only players to lead the NFL in scoring in five seasons. NFL Record for Most Seasons Leading the League in Scoring

5 Stephen Gostkowski (2008, 2012-15)

- 5 Don Hutson Green Bay (1940-44)
- 5 Gino Cappelletti Patriots (1961, 1963-66)
- 3 Earl Clark, Portsmouth (1932), Detroit (1935-36) 3 Pat Harder, Chicago Cardinals (1947-49)
- 3 Paul Hornung, Green Bay (1959-61)

GOSTKOWSKI GAME WINNERS

Gostkowski has six career regular-season game-winning kicks and one in the playoffs.

GOSTKOWSKI'S CAREER GAME-WINNING FIELD GOALS

TIME LEFT	DISTANC	FINAL SCORE	OPP	DATE
0:01 4th	54	27-16	NYG	11/15/2015
3:12 4th	53	34-31	HOU	12/01/2013
1:56, OT	31	34-31	DEN	11/24/2013
0:05, 4th	35	23-21	BUF	09/08/2013
1:56, OT	35	23-20	BAL	10/17/2010
11:02 OT	48	29-26	NYJ	10/21/2012
1:10, 4th	31	24-21	SD	01/14/2007*
*Postseason				

GOSTKOWSKI BREAKS HIS OWN TEAM RECORD

Gostkowski led the NFL in 2014 with 35 field goals, the third-highest field goal total in team history. Gostkowski tied for the NFL lead with Baltimore's Justin Tucker with 38 field goals in 2013, breaking his own franchise record for most field goals in a season. He originally set the franchise record with 36 field goals in 2008. He finished tied for second in 2015 with 33 field goals.

MOST FIELD GOALS MADE IN A SEASON/PATRIOTS

<u>: Year</u>
2013
2008
2014
2015
1986
2004
1998

ON THE MARK

Gostkowski made 94.6 percent of his field goals in 2014 (35-of-37), setting a new team record for field goal percenatge in a single season. PATRIOTS BEST FIELD GOAL PCT./SEASON

(Minimum 20 Attompte)

(iviinimum 3	u Attemptsj		
Years	FGM	FGA	Pct.
2014	35	37	.946
2004	31	33	.939
2013	38	41	.927
2015	33	36	.917
2008	36	40	.900
2002	27	30	.900
	Years 2014 2004 2013 2015 2008	2014 35 2004 31 2013 38 2015 33 2008 36	Years FGM FGA 2014 35 37 2004 31 33 2013 38 41 2015 33 36 2008 36 40

30-PLUS FIELD GOAL SEASONS

Stephen Gostkowski is just the sixth player in NFL history to make 30 or more field goals in at least four different seasons after reaching 30 field goal for the third straight season in 2015.

<u>Player</u>	Team	Years	Seasons
John Carney	NYG/NO/SD	1993-94, 1999, 2002, 08	35
David Akers	SF/PHI	2002, 2008-11	5
Stephen Gostkowski	NE	2008, 2013-15	4
Adam Vinatieri	IND/NE	1998, 2004, 2013-14	4
Jay Feely	ARI/NYJ/NYG/ATL	2002, 05, 09, 13	4
Matt Stover	BAL	2000-01, 03, 05	4

FIFTH-MOST FGS IN A SEASON

MOST FIELD GOALS MADE IN A SEASON/NFL				
<u>Player</u>	Field Goals	Year		
David Akers (San Francisco)	44	2011		
Neil Rackers (Arizona)	40	2005		
Olindo Mare (Miami)	39	1999		
Jeff Wilkins (St. Louis)	39	2003		
Stephen Gostkowski (Patriots)	38	2013		
Justin Tucker (Baltimore)	38	2013		
MOST 50-YARD FIEL	D GOALS	6 IN TEAM HISTORY		

Gostkowski is 17-of-22 from 50 yards or more as a member of the Patriots and has the most 50-yard field goals in New England history.

PATRIOTS RECORD FOR MOST 50 YARD FIELD GOALS Diavon ECM ECA Veare Pct

гауст	10015	1011	IUA	F 66.
Stephen Gostkov	vski 2006-15	17	22	77.3
Adam Vinatieri	1996-2005	8	17	47.1
Tony Franklin	1984-87	З	6	50.0

MOST 50-YARD FGS IN A SEASON

Gostkowski was 5-of-6 on 50 yard field goals in 2013, the most by a Patriots player in a single season. Gostkowski is 4-of-5 from 50 yards in 2015. The NFL record for most successful 50-yard field goals in a season is 10 by Blair Walsh in 2012 with Minnesota.

AFC SPECIAL TEAMS PLAYER OF THE MONTH

Gostkowski was named AFC Special Teams Player of the Month for September by the National Football League in 2015. It is the third time in his career that he has received the AFC Special Teams Player of the Month honor, Gostkowski was a perfect 7-of-7 on field goal attempts and 14-for-14 on extra points. He also finished the month of September first in the NFL with 35 total points and 18 touchbacks.

KICKING A CAREER HIGH

Stephen Gostkowski made five field goals vs. Cincinnati (10/5/14), setting a new career high for most field goals in a game. His previous career high was four field goals. Gostkowski's five field goals tie the second highest single-game total in Patriots history, trailing only Gino Cappelletti's six successful field goals on Oct. 4, 1964. The last time a Patriots player had five field goals in a game was on Nov.14, 2004, when Adam Vinatieri had five field goals vs. Buffalo.

TWO FROM 50-PLUS

Gostkowski drilled a 51-yard field goal and a 53-yarder vs. Arizona (9/16/12) and connected on two 53-yard field goals at Houston on (12/1/13). He is the first Patriots player to have two 50-yard field goals in the same game.

GOSTKOWSKI KICKS CAREER-LONG FG

Gostkowski connected on a career-long 57-yard field goal at Dallas on Oct. 11, 2015 to tie a franchise record. Adam Vinatieri kicked a 57-yarder at Chicago on Nov. 10, 2002. Gostkowski's previous long was a 54-yader vs. New Orleans [10/13/13].





REFERENCE NOTES

ANNUAL ACHIEVEMENT

The Patriots have won more than half of their games for 15 consecutive seasons; the first team to win more than half of their games in 15 straight seasons since free agency began in 1993. Additionally, the Patriots are the only team in the NFL to have recorded nine or more wins in each of the last 15 seasons.

MOST CONSECUTIVE WINNING SEASONS (SINCE 1970 MERGER)

San Francisco (1983-98)	16
Dallas (1970-85)	16
New England (2001-15)	15
Oakland (1970-80)	11

MOST CONSECUTIVE WINNING SEASONS ALL-TIME

Dallas (1966-85)	20
San Francisco (1983-98)	16
Oakland (1965-80)	16
New England (2001-15)	15
Chicago (1930-44)	15
Green Bay (1934-47)	14
Cleveland (1957-69)	13

MOST SEASONS OF 9+ WINS SINCE 2001

New England	15
Indianapolis	12
Green Bay	11
Pittsburgh	11
Philadelphia	10
Baltimore	10

MODEL OF CONSISTENCY

The Patriots have 30 winning seasons since the 1970 merger. MOST WINNING SEASONS SINCE THE 1970 MERGER

33
30
30
29
28
28
26

PATRIOTS WIN 10 AGAIN IN 2015

New England reached at least 10 regular-season wins for 13 consecutive seasons, joining San Francisco (16) as the only teams to accomplish the feat.

Team	Years Consecu	tive Seasons with 10+ W	ïns
0 -	1000 1000	10	

San Francisco	1983-1998	16
New England	2003-2015	13
Indianapolis	2002-2010	9
Dallas	1975-1981	7

DIVISIONAL DOMINANCE I

The Patriots have the highest winning percentage vs. division opponents from November until the end of the season since 2002.

Team	W	<u> </u>	т	Pct.
New England	35	11	0	.761
Indianapolis	37	12	0	.755
Green Bay	37	16	1	.698
Pittsburgh	39	17	0	.696
San Diego	32	18	O	.640

STRONG IN THE SECOND HALF

Since 2001, the Patriots have done a remarkable job of finishing the season strong, compiling an NFL-best 89-27 (.767) record in games on or after Thanksgiving.

PATRIOTS BEFORE AND AFTER THANKSGIVING SINCE 2001					
Season	Pre-Thanksgiving	Post-Thanksgiving	Overall		
2001	5-5 (.500)	9-0 (1.000)	14-5*		
2002	6-5 (.545)	3-2 (.600)^	9-7		
2003	9-2 (818)	8-0 (1.000)	17-2*		
2004	9-1 (.900)	8-1 (.889)	17-2*		
2005	6-4 (.600)	5-3 (.625)	11-7*		
2006	7-3 (.700)	7-2 (.777)	14-5*		
2007	10-0 (1.000)	8-1 (.889)	18-1*		
2008	7-4 (.636)	4-1 (.800)	11-5		
2009	7-3 (.700)	3-4 (.429)	10-7*		
2010	8-2 (.800)	6-1 (.857)^	14-3*		
2011	7-3 (.700)	8-1 (.889)	15-4*		
2012	7-3 (.700)	6-2 (.750)^	13-5*		
2013	8-3 (.727)	5-2 (.833)	13-5*		
2014	9-2 ((.818)	6-2 (.750)	15-4*		
<u>2015</u>	10-0 (1.000)	3-5 (.375)	<u>13-5*</u>		
Totals	115-40 (.742)	89-27 (.767)	204-67		

*-Includes playoffs ^Includes games played on Thanksgiving

BEST RECORDS ON OR AFTER THANKSGIVING SINCE 2001 (Includes regular-season and playoff games)

Team	W	Ľ	Т	Pct.
New England	89	27	0	.767
Pittsburgh	72	35	0	.673
Green Bay	66	41	0	.617
San Diego	57	38	0	.600
Philadelphia	62	41	0	.602

NFL'S BEST AT HOME

Since Gillette Stadium opened in 2002, the Patriots own the NFL's best record at home overall. The Patriots own an overall record of 95-17 (.848) at home in regular season games and a 109-20 (.845) record including playoffs.

	BEST	HOME REC (includin	ORDS SI	
Team	W	Ĺ	Ť	Pct.
New England	109	20	0	.844
Indianapolis	90	33	0	.732
Seattle	87	35	0	.713
Pittsburgh	86	34	1	.715
Baltimore	84	32	0	.724
Green Bay	83	37	1	.690
Denver	82	39	0	.678
San Diego	73	44	0	.624
Minnesota	72	43	0	.626
Arizona	71	45	0	.612
Philadelphia	70	51	0	.579

SHARP AT GILLETTE

The Patriots concluded a 20-game home winning streak with a 24-20 loss to the New York Giants on Nov. 6, 2011. It was the longest home win streak in team history. The Patriots own an overall record of 95-17 (.848) at Gillette Stadium in regular season games. The NFL record for most consecutive home victories is 27, achieved by Miami from 1971-74.

HIGHEST HOME WINNING PCT. SINCE 1970 (MINIMUM 25 GAMES):

Team	Stadium	W-L-T	WIN PCT.	5532325
New England	Gillette Stadium	95-17-0	.848	
Miami	Orange Bowl	101-22-1	.819	
Minnesota	Metropolitan Stadium	n 64-23-1	.733	
Pittsburgh	Heinz Field	87-32-1	.729	
LA Rams	Memorial Coliseum	53-20-2	.726	
LONGEST HOME	WINNING STREAK/	PATRIOTS HIS	STORY (REG.)	SEASON)
Streak	First Win	Last Win	5555333	
20	Dec. 12, 2008	Oct. 16, 2	011	333.553
18	Dec. 29, 2002	Sept. 8, 20	005	
16	Dec. 30, 2012	Dec. 28, 2	2014	1125232
12	Nov. 26, 2006	Sept. 7, 20	208	033333
10	Sept. 18, 1976	Oct. 30, 1	977	53525



PATRIOTS REFERENCE NOTES

FORCING THE ISSUE

The Patriots lead the NFL with a +176 turnover margin since the 1994 season.

	NFL TURNOVER MARGIN SINCE 1994			
Rank	Team Turnover Margin			
1.	New England	+176		
2.	Kansas City	+107		
З.	Green Bay	+93		

WHAT'S THE POINT?

During the past 16 seasons, the Patriots defense has always ranked higher in points allowed than in yards allowed except for 2007, when both ranked fourth and in 2015.

	Avg. Points Allowed	Avg. Yds Allowed
2015	19.7 (10)	339.4 (9)
2014	19.5 (8)	344.1 (13)
2013	21.1 (10)	373.1 (26)
2012	20.7 (9t)	373.3 (25)
2011	21.4 (15)	411.1 (31)
2010	19.6 (8)	365.5 (25)
2009	17.8 (5)	320.2 (11)
2008	19.3 (8)	309.0 (10)
2007	17.1 (4)	288.3 (4)
2006	14.8 (2)	294.4 (6)
2005	21.1 (17)	330.2 (26)
2004	16.3 (2t)	310.6 (9)
2003	14.9 (1)	291.6 (7)
2002	21.6 (17)	336.1 (23)
2001	17.0 (6)	334.5 (24)
2000	21.1 (17)	334.6 (20)

TOP 10 OFFENSE

Since the 1970 merger, the Patriots offense has finished in the top 10 a total of 20 times, including 10 times under Bill Belichick. The 2015 Patriots offense is ranked sixth (374.4)

Year	Rank
2015	6 (374.4)
2013	7 (384.5)
2012	1 (427.9)
2011	2 (428.0)
2010	8 (363.8)
2009	3 (397.3)
2008	5 (365.4)
2007	1 (411.3)
2005	7 (352.0
2004	7 (411.3)

TOP OFFENSE

The Patriots had finished in the top-10 in offense for seven straight seasons (2007-13), second only to the nine straight by New Orleans (2006-14). The NFL record for the most consecutive seasons finishing in the top-10 in offense since the merger in 1970 is the San Francisco 49ers with 15 (1982-96).

IN A RUSH FOR THE END ZONE

Since 2003, the Patriots and Kansas City are the only teams to average more than one rushing touchdown per game. The Patriots have 225 rushing touchdowns in 208 games.

RUSHING TOUCHDOWNS SINCE 2003			
(REGULAR SEASON)			
New England	225		
Kansas City	210		
Minnesota	204		
San Diego	200		
Philadelphia	196		
Carolina	195		
Seattle	185		

HISTORIC SCORING CLIP

The Patriots had a historic scoring output over a three-game span in October and November 2014. New England tied a team record by scoring 40 or more points in three consecutive games from Oct. 26 to Nov. 16. The Patriots also scored 40 or more in three straight games in 2007. The Patriots have scored 40 or more points 62 times in team history, including 35 times since Bill Belichick became head coach in 2000, and 19 times since 2010.

PATRIOTS HISTORY / MOST CONSECUTIVE GAMES WITH 40+ POINTS

Gm	Year	Game 1	Game 2	Game 3
3	2014	10/26/14 (51-23 v. CHI)	11/02/14 (43-21 v. DEN)	11/16/14 (42-20 @ IND)
3	2007	10/14/07 (48-27 @ DAL)	10/21/07 (49-28 @ MIA)	10/28/07 (52-7 v. WAS)
2	1962	09/21/62 (41-16 v. DEN)	10/06/62 (43-14 @ NYT)	
2	2002	09/15/02 (44-7 @ NYJ)	09/22/02 (41-38 v. KC)	
2	2008	12/14/08 (49-26 @ OAK)	12/21/08 (47-7 v. ARZ)	
2	2010	11/25/10 (45-24 @ DET)	12/06/10 (45-3 v. NYJ)	
2	2012	11/18/12 (59-24 v. IND)	11/22/12 (49-19 @ NYJ)	
2	2015	09́/20́/15 (̀40-32 @ BUF́)	09/27/15 (51-17 vs. JACK)	

SCORING FLURRY

The Patriots scored three touchdowns in a 57-second span during the final two minutes of the first half against Chicago on Oct. 26, 2014 to turn a 17-7 lead into a 38-7 cushion. It was the fastest three-touchdown flurry in the NFL since the Patriots had three touchdowns in 52 seconds against the New York Jets on Nov. 22, 2012. The Patriots are one of three teams to score three touchdowns in under a minute since the 1970 merger, and are the only team to have achieved the feat twice.

NFL TEAMS TO SCORE THREE TDS IN LESS THAN 1 MINUTE

2014 New England Patriots vs. Chicago Bears (10-26-14) 2012 New England Patriots at New York Jets (11-22-12) 2002 Seattle Seahawks vs. Minnesota Vikings (9-29-02) 1998 Atlanta Falcons vs. Carolina Panthers (10-4-98)

HOW THE PATRIOTS SCORED THREE TOUCHDOWNS IN 57 SECONDS:

★ Rob Gronkowski got the scoring started by hauling in a 2-yard touchdown pass from Tom Brady with 1:57 left in the first half to make the score 24-7 and cap off a 10-play, 80-yard drive.

★ After the Patriots defense forced a quick three-and-out, a 42-yard Julian Edelman punt return gave New England possession at the Chicago 9-yard line, and Brady found Brandon LaFell for a 9-yard touchdown on the next play to give the Patriots a 31-7 lead with 1:07 left in the first half.

★ On the Bears' first play following the LaFell touchdown, Zach Moore forced a Jay Cutler fumble that was recovered by Rob Ninkovich and returned for a 15-yard touchdown and a 38-7 Patriots lead with 55 seconds left in the first half.

A COMEBACK FOR THE AGES

The Patriots came back from a 24-point deficit to defeat the Broncos, 34-31, in overtime in a Sunday Night Football matchup on Nov. 24, 2013, marking the largest comeback win in team history, after trailing 24-0 at halftime.

New England's previous best comeback win was from a 23-0 deficit to win, 38-23, vs. Seattle (9/16/84). The Patriots also came back from 22 points down to win at the New York Giants, 23-22 (12/21/96). The Patriots have come from 21 points down to win four times, most recently vs. Buffalo (1/1/12).

67



PATRIOTS Network

The Patriots Football Network (PFN) is the full portfolio of media offerings from the three-time Super Bowl Champion New England Patriots. PFN provides Patriots content produced both in-house and with media partners spanning print, television, radio and the Internet.

PATRIOTS ALL ACCESS

The Emmy Award-winning "Patriots All-Access" airs weekly throughout the season on WBZ-TV Channel 4 in Boston and regional affiliates in Hartford, Providence and Springfield, Mass., Burlington, Vt., Portland and Bangor, Maine. "Patriots All-Access" features exclusive behind-the-scenes access and in-depth weekly features on Patriots players and personnel. Hosted by WBZ's Steve Burton, the show features weekly sit-downs with Bill Belichick, including the popular "Belestrator" segment where the coach breaks down upcoming opponents.



"Patriots All-Access" airs Fridays from 7-8 p.m. on WBZ-TV and Sunday from 9-10 a.m. on myTV38 in Boston. Check local listings for airtime.

Check your local listings for airtime.

TOTALLY PATRIOTS



Totally Patriots is a unique, one-of-a-kind Patriots show aimed for the next generation of Patriots fans. This weekly, youth-oriented football show allows school-aged fans unprecedented access to their favorite players, enabling them to ask questions in a relaxed informal setting.

TODAY AND PATRIOTS THIS WEEK PATRIOTS

PATRIOTS TODAY: Available daily at Patriots.com.

PATRIOTS THIS Week: Insider information. Passionate debate. Timely analysis. That's what "Patriots This Week" delivers. The show, hosted by Bob Socci with former Patriots Scott Zolak and Matt Chatham, is a fastpaced, half-hour of football talk. From breaking down the previous contest to game planning the next opponent, there's no better way to get ready for football than "Patriots This Week" - every Friday night at 10:30 p.m. on Comcast SportsNet

PATRIOTS.COM

NEWS

Patriots.com features daily updates and exclusive content from the writers of Patriots Football Weekly, offering everything from breaking news to player features and the popular "Ask PFW" postings.

VIDEO

The first professional sports team website to offer streaming video provides Patriots fans with a variety of exclusive video content. Visitors can choose their channel and watch exclusive video from news to cheerleaders. Patriots.com also features video of every Patriots press conference, including postgame press conferences and Coach Belichick's weekday media updates.

AUDIO

Patriots Web Radio programming is available exclusively on Patriots. com beginning at noon each day, Monday through Friday. Kicking off the programming lineup is PFW In Progress, a daily online program that features candid commentary from the writers of Patriots Football Weekly. Following PFW In Progress is Patriots Playbook, hosted by John Rooke, featuring items from around the NFL. Fantasy Football Champs and Football Nation round out the Patriots.com radio lineup. Patriots. com also offers streaming audio of every Patriots press conference, as well as archives of Patriots.com Radio shows and exclusive podcasts.

PATIROTS MONDAY ON WEEL

WEEI Sports Radio broadcasts Patriots Monday each week, offering fans unique insight and analysis from Coach Belichick and Tom Brady in addition to other Patriots players. WEEI will broadcast Patriots Monday live from Gillette Stadium each Monday, kicking off with Dennis & Callahan at 6 a.m.

PATRIOTS FRIDAY ON WAAF

WAAF broadcasts Patriots Friday each week, offering fans a look ahead at the weekend's game, match ups and rivalries. Various Patriots players will be featured on air.WAAF will broadcast Patriots Fridays each week throughout the season with Greg Hill from the Hill-Man Morning Radio Show.

98.5 THE SPORTS HUB PATRIOTS **RADIO NETWORK**

98.5 The Sports Hub is the Patriots' flagship station, broadcasting every Patriots game across its FM radio network and featuring broadcasting duo Bob Socci and Scott Zolak. Three hours prior to kickoff, during halftime and after the game, Marc Bertrand and Chris Gasper will be serving up all the pregame and postgame news and notes, including live sound from the postgame press conferences.



FLAGSHIP STATION			
WBZ-FMBoston	98.5 FM		
Massachuset			
WBZ-FMBoston	98.5 FM		
WAQYSpringfield	102.1 FM		
WBEC Pittsfield	1420 AM		
WPKZFitchburg	1280 AM		
WNAWNorth Adams	1230 AM		
WBSM New Bedford	1420 AM		
WPVQGreenfield	95.3 FM		
WSARFall River	1480 AM		
WWFX Worcester	100.1 FM		
WXTK Hyannis	95.1 FM		
WMRCMilford	1490 AM		
VVIVIRG IVIIITOra	1490 AW		
Maine			
WBLM Portland	102.9 FM		
WEBBAugusta	98.5 FM		
VVEDDAugusta	30.J FIVI		

Connecticut			
/EZQ Bangor /EGP Presque Isle	92.9 FI		
LDDAugustu	00.011		

WTICHart	ford 1080 AM
WINYPutn	am 1350 AM
WMOS New	London 102.3 FM
WGCHGree	nwich 1490 AM
WINEBroc	kfield 940 AM

New	Han	nnch	ire
	i iuii	ipon	

WFNQNashua	106.3 FM
WPKQNorth Cor	way103.7 FM
WSAK Hampton	102.1 FM
WSHK Portsmouth/	Dover105.3 FM
WNNH Concord	99.1 FM
WLNHLaconia	98.3 FM
WEMJLaconia	1490 AM
WINQKeene	98.7 FM
WXXK Lebanon	100.5 FM

vermonu	
Burlington	101.3 FM
Rutland	94.5 FM
Newport	1490 AM
Brattleboro	92.7 FM
D /M	1071 514

WCPV

WDVT.

WKVT

WIKE

WENLI

WHTK

WRFK Barre/Montpelie WSTJ St. Johnsburg	
Rhode Islar WPROProvidence WEANProvidence	630 AM 99.7 FM
New York	104.9 FM

1410 AM

1280 AM

Glens Falls

Rochester