



BANK OF AMERICA STADIUM (74,455) / NOVEMBER 18, 2013 • 8:40 PM / PANTHERS.COM

NEW ENGLAND PATRIOTS (7-2) AT CAROLINA PANTHERS (6-3)

PANTHERS HOST MONDAY NIGHT FOOTBALL GAME VS. NEW ENGLAND

For the second straight week, Carolina faces one of the NFL's elite teams coming off a bye when the Panthers host the New England Patriots on Monday Night Football at Bank of America Stadium. Last week worked in Carolina's favor when they defeated San Francisco 10-9, thanks to a stout defense and timely offense and special teams, for a fifth straight win.

However, the upcoming challenge is even greater as the Panthers face a New England team that is coming off of a 55-point effort in their most recent victory over Pittsburgh.

"They have a one of the best quarterbacks in the history of the game, a great coach, and now they are getting some players back. It is a tremendous challenge for our football team," says head coach Ron Rivera.

While the Patriots have created their current legacy with five Super Bowl appearances and three titles, the Panthers are in a youthful stage that features a second-year linebacker and a third-year quarterback playing the pivotal roles on each side of the ball.

Keying a defense that is ranked second in the League in yards and points allowed is linebacker Luke Kuechly, last year's NFL Defensive Rookie of the Year. Kuechly was outstanding last week when he led the Panthers defensive unit in tackles with 13 while adding a sack as Carolina held a San Francisco offense that had scored over 31 points five games in a row to three field goals.

Adding strong support was fellow linebacker Thomas Davis, who added four tackles and caused a crucial fumble. Kuechly and Davis are one-two in tackles for the Panthers with 90 and 83, respectively and form the heart of a defense that also features the pass rushing combination of Charles Johnson and Greg Hardy and a secondary whose sum has been greater than the individual parts after injuries took away its most experienced player.

Johnson had 1.5 of Carolina's six sacks against San Francisco to raise his season total to 8.5. Hardy has five sacks for the season in their bid to become the first Panthers duo to ever record back-to-back double digit sack seasons. The Panthers also benefitted by pressure from Dwan Edwards (two sacks), safety Mike Mitchell (1/2 sack), and rookie linebacker A.J. Klein (one sack).

Klein was one of three rookies to start at San Francisco as regular starter Chase Blackburn was slowed with a foot injury and responded with six tackles as well as his sack. Joining him in the starting lineup were tackle Star Lotulelei and cornerback Melvin White while first-year tackle Kawann Short and safety Robert Lester also saw extensive playing time.

Lotulelei and Short have been primary reasons in the Panthers improvement in the rush defense this season as Carolina ranks second against the run.

"It has been a good combination of veteran leadership and some young guys coming in and playing well." says Rivera.

There is more experience on offense, but the key component is quarterback Cam Newton, who has thrown 13 touchdowns and rushed for four more. In last week's defensive contest at San Francisco, Newton completed 16 of 32 passes for 169 yards with an interception. It was only his third interception in Carolina's five-game winning streak compared to seven touchdowns.

Veterans Steve Smith at wide receiver and Greg Olsen at tight end have been his favorite targets and Smith again led the Panthers with catches last week with six for 63 yards. Olsen's 35 catches rank behind only Smith's 42.

However, the difference makers against the 49ers were receiver/return specialist Ted Ginn, Jr., and running back DeAngelo Williams. In a game where yards were at a premium, Ginn returned three punts for 65 yards and two kickoffs for 42 yards plus making a drive-sustaining third down reception while Williams scored the game's only touchdown with a 27-yard run.

The Panthers continue to play behind a revamped offensive line that is now on its sixth's starting guard as converted defensive lineman Nate Chandler made his first NFL start at right guard last week. In spite of the changes, Carolina still ranks 10th in rushing in the League.

In the end, it was kicker Graham Gano who made the difference at San Francisco with a 53-yard field goal, his 13th field goal conversion against only one miss.

MAINTAINING CONTROL

The Panthers offense has controlled the ball this season, ranking first in the NFL in time of possession, second in drives of 5-plus minutes and tied for seventh in 10-play drives.

The Panthers are averaging 33:48 time of possession per game.

NFL TEAM LEADERS, TIME OF POSSESSION, 2013

Team	Game TOP
Carolina	<i>33:48</i>
New Orleans	33:39
San Diego	32:39
Houston	32:36
Kansas City	32:14

THIS WEEK IN THE NFC SOUTH

All four NFC South teams are in action in Week Eleven. On Sunday, Tampa Bay hosts Atlanta in a division matchup and New Olreans hosts San Francisco. Carolina closes out the week's slate with a Monday Night Football contest vs. New England.

THIS WEEK'S NFC SOUTH SCHEDULE

Sunday	Atlanta at Tamp	a Bay		1 p.m. (F0	X)
Sunday	San Francisco a	t New O	rleans	4:25 p.m.	(FOX)
Monday	New England at	Carolin	a	8:40 p.m.	(ESPN)
2013 NFC	SOUTH STANDING	S			
	W	L	PCT.	PF	PA
Now Orload	nc 7	2	772	265	163

	**		101.	1.1	1 /
New Orleans	7	2	.778	265	163
Carolina	6	3	.667	214	115
Atlanta	2	7	.222	186	251
Tampa Bay	1	8	.111	146	209

MEDIA INFORMATION / CONTACTS

Panthers.com – For the most up-to-date information on the Carolina Panthers, please visit the team's official web site at www.panthers.com. Updated daily, the web site has the most extensive information on upcoming games and the most comprehensive news on the Panthers.

Panthers Communications Department

(704) 358-7471
(704) 358-7448
(704) 358-7473
(704) 358-7741
(704) 358-7449
(704) 358-7741

Credential Requests – Please submit all credentials requests for Panthers home games by accessing our media-only web site. The site can be accessed at http://media.panthers.com or by going to Panthers.com and clicking on "Media Only" in the News section. It is password protected and will be available to the media and others to whom the username and password are provided.

URL — http://media.panthers.com

Username — panthersmedia (all lowercase)

Password – carolina (all lowercase)

Twitter — Follow the Panthers communications department on Twitter at @PanthersPR.

BROADCAST INFORMATION



ESPN

(Simulcast on WSOC-TV in Charlotte)

Play-by-Play: Mike Tirico Color Analyst: Jon Gruden Sideline: Lisa Salters



WBT-AM (1110 AM in Charlotte)

Play-by-Play: Mick Mixon **Color Analyst:** Eugene Robinson

Color Analyst: Jim Szoke **Sideline:** Sharon Thorsland



NATIONAL RADIO

WestwoodOne Sports

Play-by-Play: Kevin Harlan Color Analyst: Boomer Esiason Sideline: Mark Malone



SPANISH RADIO

WGSP-AM (1310 AM in Charlotte)

Play-by-Play: Jaime Moreno

Color Analyst: Luis Moreno, Jr.

2013 PANTHERS SCHEDULE

REGULAR	SEASON (6-	3)		
Sunday	Sept. 8	SEATTLE	L, 12-7	
Sunday	Sept. 15	@ Buffalo	L, 24-23	
Sunday	Sept. 22	NEW YORK GIANTS	W, 38-0	
Sunday	Sept. 29	BYE WEEK		
Sunday	Oct. 6	@ Arizona	L, 22-6	
Sunday	Oct. 13	@ Minnesota	W, 35-10	
Sunday	Oct. 20	ST. LOUIS	W, 30-15	
Thursday	Oct. 24	@ Tampa Bay	W, 31-13	
Sunday	Nov. 3	ATLANTA	W, 34-10	
Sunday	Nov. 10	@ San Francisco	W, 10-9	
Monday	Nov. 18	NEW ENGLAND	8:40 p.m.	ESPN
Sunday	Nov. 24	@ Miami	1 p.m.*	FOX
Sunday	Dec. 1	@ Tampa Bay	1 p.m.*	FOX
Sunday	Dec. 8		1 p.m.*	FOX
1 -	Dec. 15		1 p.m.*	CBS
	Dec. 22		1 p.m.*	FOX
Sunday	Dec. 29	@ Atlanta	1 p.m.*	FOX

All times are Eastern Standard Time

CAPS = HOME GAMES

*Subject to Flex Scheduling — Potential for time change







NOTABLE CONNECTIONS

- Panthers general manager Dave Gettleman was born in Boston and attended Springfield College.
- Panthers assistant strength and conditioning coach Jason Benguche played at Springfield College and coached at Massachusetts during the 2005 spring semester.
- Panthers linebacker Luke Kuechly played collegiately at Boston College.
- Patriots special teams coach Scott O'Brien served as the Panthers assistant head coach and special teams coach for six seasons (1999-2004).
- Patriots linebacker Brandon Spikes is from Shelby, N.C.
- Patriots safety Adrian Wilson (Reserve/Injured) is from High Point, N.C., and played collegiately at North Carolina State.

STATISTICAL SNAPSHOT

Nam Francisco

Here are the 2013 regular season averages and NFL rankings for the Carolina Panthers and the New England Patriots in some key statistical categories:

	Caro	lına	New Eng	gland
OFFENSE	Avg.	Rank	Avg.	Rank
Total Yards Per Game	323.6	20th	361.1	12th
Rushing Yards Per Game	128.0	10th	129.1	8th
Rushing Yards Per Attempt	4.0	19th	4.4	11th
Passing Net Yards Per Game	195.6	28th	232.0	18th
Sacks Per Pass Play	8.7%	27th	7.1%	18th
Sacks Allowed	26	n/a	26	n/a
Third Down Efficiency	46.2%	3rd	34.6%	25th
Points Per Game	23.8	15th	26.0	8th
DEFENSE				
Total Yards Per Game	283.3	2nd	361.0	20th
Rushing Yards Per Game	82.0	2nd	128.2	30th
Rushing Yards Per Attempt	3.8	9th	4.3	22nd
Passing Net Yards Per Game	201.3	4th(t)	232.8	12th
Sacks Per Pass Play	8.7%	5th	7.8%	13th
Sacks	29	n/a	29	n/a
Third Down Efficiency	33.9%	6th	40.3%	23rd
Points Per Game	12.8	2nd	19.4	7th
•				

THE SERIES

The Panthers and Patriots have met five times in history, including in Super Bowl XXXVIII. The Patriots hold a 3-2 edge in the all-time series, including a 20-10 victory in New England in the last meeting between the teams.

BY THE NUMBERS

Record vs. Patriots: 2-3
Last regular season game: N.E. 20, Car 10 (12/13/09)

Panthers largest winning margin:
Patriots largest winning margin:
Current series streak:
Panthers longest win streak:
Patriots longest win streak:
10 at Car (9/18/05)
32 at Car (1/6/02)
1 game, N.E. (2009-)
1 game, twice (1995, 2005)
2 games (2002-04)
Most Points, Panthers:
2 games (2002-04)
29, Super Bowl XXXVIII

(2/1/04)

Most Points, Patriots:38 at Car (1/6/02)Most Points, both teams:61, Super Bowl XXXVIII

(2/1/04)

Fewest Points, Panthers: 6 at Car (1/6/02)
Fewest Points, Patriots: 17, twice, last at Car

(09/18/05)

Fewest Points, both teams: 30 at N.E. (12/13/09)

PANTHERS BESTS VS. NEW ENGLAND

Rushing yards: 168, Richard Huntley at Car (1/6/02) **Receiving yards:** 140, Muhsin Muhammad, Super Bowl

XXXVIII (2/1/04)

Receptions: 7, Eric Guliford at N.E. (10/29/95)

Passing yards: 323, Jake Delhomme, Super Bowl XXXVIII

(2/1/04)



Muhsin Muhammad's 140 receiving yards in Super Bowl XXXVIII (2/1/04) are the most ever by a Panthers player vs. the New England Patriots.

THE HEAD COACHES



Ron RIVERA

NFL: 17th season **Panthers:** 3rd season

Regular Season: 19-22 (.463)

Postseason: 0-0 (.000)

Ron Rivera became the fourth coach in Carolina Panthers history on January 11, 2011.

In his first season at the helm, the Panthers won four more games than in 2010 on the strength of a prolific offense which improved from last in the NFL in 2010 to seventh in 2011. In 2012, his second season, the Panthers increased their win total to seven games while moving from 28th to 10th in overall defense.

Before joining the Panthers, Rivera worked with the San Diego Chargers from 2007-2010, coaching inside linebackers before taking over as defensive coordinator midway through the 2008 season. In 2010, San Diego led the NFL with an average of 271.6 total yards allowed per game and gave up a league-low 177.8 passing yards per game.

From 2004-06, Rivera oversaw the Chicago Bears defense, guiding the unit to two top-five finishes in the league. In 2006, the Bears defense led the NFL with 44 takeaways and finished fifth in total defense and third in scoring defense, helping propel Chicago to an appearance in Super Bowl XLI. In 2005, Rivera's defensive unit ranked second in the NFL in total defense and first in scoring defense.

Prior to serving as defensive coordinator with the Bears, Rivera was linebackers coach for the Eagles (1999-2003) and defensive quality control coach for the Bears (1997-98).

He is just the third Latino head coach in NFL history, joining Tom Flores with the Oakland Raiders (1979-1987) and Seattle Seahawks (1992-94) and Tom Fears with the New Orleans Saints (1967-1970).

A second-round draft choice in 1984 by Chicago, Rivera played nine seasons with the Bears. Primarily an outside linebacker, he was a member of the Super Bowl XX championship team in 1985.

An All-American at the University of California, Rivera finished his career as the school's all-time leader in sacks with 22 and tackles with 336.

Born January 7, 1962 in Fort Ord, Calif. He and his wife, Stephanie, have two children — Christopher and Courtney.

	RIVERA COACHING HISTORY							
2011-	Carolina Panthers	Head Coach						
2008-10	San Diego Chargers	Defensive Coordinator						
2007-08	San Diego Chargers	Inside Linebackers						
2004-06	Chicago Bears	Defensive Coordinator						
1999-2003	Philadelphia Eagles	Linebackers						
1997-98	Chicago Bears	Defensive Quality Control						
1								



Bill BELICHICK

NFL: 39th season Patriots: 14th season

Regular Season: 194-103 (.653)

Postseason: 18-8 (.692)

Bill Belichick is in his 39th season as an NFL coach and is the only head coach in NFL history to win three Super Bowl titles in a four-year span. Belichick is in his 14th season as New England's head coach. Through 13 seasons, Belichick has delivered three Super Bowl championships, five conference titles, 10 division crowns and 17 playoff victories.

Belichick directed the Patriots to victories in Super Bowls XXXVI (2001), XXXVIII (2003) and XXXIX (2004), and in 2007 he became the first head coach to guide his team to a 16-0 regular season. Only one coach (Pittsburgh's Chuck Noll, 4) has won more Super Bowls than Belichick, and his three Super Bowl titles tie Washington's Joe Gibbs and San Francisco's Bill Walsh for second place on the NFL's all-time list. He has won more regular-season games (126) and more games overall (140) during a 10-year stretch (2003-2012) than any other head coach in NFL history over any decade.

Belichick launched his coaching career in 1975 with the Baltimore Colts and continued as an assistant coach with Detroit (1976-77), Denver (1978) and the New York Giants (1979-90). Belichick was named head coach of the Cleveland Browns in 1991, becoming the youngest head coach in the NFL at age 38. By 1994, Belichick's Browns advanced to the second round of the playoffs. In 1996, Belichick joined New England and was a key contributor to the Patriots first division title in 10 years en route to an appearance in Super Bowl XXXI. He then spent three seasons with the New York Jets from 1997 to 1999.

Background: Belichick was a center/tight end at Wesleyan 1971-74. He was born April 16, 1952 in Nashville, Tenn.

	BELICHICK COACH	ING HISTORY
2000-	New England Patriots	Head Coach
1997-99	New York Jets	Assistant Head Coach/
		Secondary
1996	New England Patriots	Assistant Head Coach/
		Secondary
1991-95	Cleveland Browns	Head Coach
1989-90	New York Giants	Defensive Coordinator/
		Secondary
1985-88	New York Giants	Defensive Coordinator
1983-84	New York Giants	Linebackers
1981-82	New York Giants	Special Teams/Linebackers
1979-80	New York Giants	Special Teams
1978	Denver Broncos	Assistant Special Teams/
		Asst. to Def. Coordinator
1977	Detroit Lions	Assistant Special Teams/
		Tight Ends/ Wide Receivers
1976	Detroit Lions	Assistant Special Teams
1975	Baltimore Colts	Special Assistant

THE LAST TIME...

GAME SUMMARY

New England Patriots 20; Carolina Panthers 10 December 13, 2009 - Gillette Stadium, Foxborough, MA

The Carolina Panthers couldn't muster enough consistent offense, made mistakes at critical junctures and couldn't prevent a 96-yard, third-quarter Patriots drive that gave them the lead for good in route to a 20-10 victory. Carolina jumped out to an early lead in the first quarter turning a Chris Gamble interception of Patriots quarterback Tom Brady into a 41-yard touchdown strike from quarterback Matt Moore to wide receiver Steve Smith. The lead wouldn't last long, a damaging pass-interference call against linebacker James Anderson, led to a three-yard scoring run from Patriots running back Kevin Faulk. The third quarter began with the Panthers' third takeaway of the game, coming when Charles Godfrey jarred loose the football from Morris, allowing linebacker Dan Connor to recover. Three plays later, the Panthers committed the illegal shift that nullified the 15-yard pass to Smith. A subsequent punt was downed at the New England 4 after Dante Wesley saved it from going into the end zone, but the Patriots replied with a 13-play, 96-yard march that only saw them forced into two third downs. Both were converted, via passes of 13 and five yards to Wes Welker and Watson, respectively. Watson had the score with his third-and-goal reception to give the Patriots the lead for good. A 47-yard Stephen Gostkowski field goal with 3:56 remaining sealed the victory.

SCORING									
SCORE BY PERIODS	1	2	3	4	OT	TOTAL			
Carolina Panthers	7	0	0	3	0	10			
New England Patriots	0	7	7	6	0	20			

			SCORING DRIVES		
Team	Qtr	Time	Play Description (Extra Point) (Drive Info)	CAR	N.E.
Panthers	1	2:43	S. Smith 41 yd. pass from M. Moore (J. Kasay kick) (2-48, 0:42)	7	0
Patriots	2	1:08	K. Faulk 3 yd. run (S. Gostkowski kick) (5-57, 2:21)	7	7
Patriots	3	1:06	B. Watson 5 yd. pass from T. Brady (S. Gostkowski kick) (13-96, 7:20)	7	14
Panthers	4	12:14	J. Kasay 36 yd. Field Goal (9-57, 3:52)	10	14
Patriots	4	7:20	S. Gostkowski 48 yd. Field Goal (10-46, 4:54)	10	17
Patriots	4	3:56	S. Gostkowski 47 yd. Field Goal (7-13, 1:57)	10	20

TEAM STATISTICS									
	PANTHERS	PATRIOTS							
TOTAL FIRST DOWNS	14	26							
THIRD DOWN EFFICIENCY	3-13-23%	3-11-27%							
FOURTH DOWN EFFICIENCY	0-1-0%	1-2-50%							
TOTAL NET YARDS	305	377							
NET YARDS RUSHING	126	185							
NET YARDS PASSING	179	192							
PASS ATTEMPTS-COMPLETIONS-HAD INTERCEPTED	30-15-0	32-19-1							
KICKOFFS Number-In End Zone-Touchbacks	3-0-0	5-0-0							
PUNTS Number and Average	7-39.7	3-28.3							
TOTAL RETURN YARDAGE (Not Including Kickoffs)	0	47							
PENALTIES Number and Yards	9-92	4-25							
FUMBLES Number and Lost	0-0	2-2							
TOUCHDOWNS	1	2							
EXTRA POINTS Made-Attempts	1-1	2-2							
FIELD GOALS Made-Attempts	1-2	2-2							
RED ZONE EFFICIENCY	0-1-0%	2-3-67%							
GOAL TO GO EFFICIENCY	0-0-0%	2-3-67%							
SAFETIES	0	0							
TIME OF POSSESSION	25:45	34:15							

F	PANTH	IERS	INDI	VIDUAL	STA	TISTIC	S	
RUSHING				ATT	YDS	AVG	LG	TD
D. Williams				13	82	6.3	26	0
J. Stewart				7	29	4.1	8	0
S. Smith				2	7	3.5	5	0
T. Sutton				1	6	6.0	6	0
B. Hoover				1	2	2.0	2	0
Total				24	126	5.3	26	0
PASSING	ATT	CMP	YDS	SK/YD	TD	LG	IN	Rtg.
M. Moore	30	15	197	2/18	1	44	0	82.2
Total	30	15	197	2/18	1	44	0	82.2
PASS RECEIVIN	G			REC	YDS	AVG	LG	TD
M. Muhammad				3	29	9.7	16	0
D. Rosario				3	26	8.7	21	0
S. Smith				2	83	41.5	41	1
T. Sutton				2	21	10.5	13	0
J. King				2	16	8.0	12	0
D. Williams				2	15	7.5	9	0
G. Barnidge				1	7	7.0	7	0
Total				15	197	13.1	41	1
Sacks: Interceptions: (C. Gamble	1-0-0						

	PATRI	OTS	INDIV	/IDUAL	STAT	ISTIC	S	
RUSHING				ATT	YDS	AVG	LG	TD
L. Maroney				22	94	4.3	17	0
K. Faulk				10	58	5.8	19	1
S. Morris				6	35	5.8	17	0
T. Brady				2	-2	-1.0	-1	0
Total				40	185	4.6	19	1
PASSING	ATT	CMP	YDS	SK/YD	TD	LG	IN	Rtg.
T. Brady	32	19	192	0/0	1	23	1	74.0
Total	32	19	192	0/0	1	23	1	74.0
PASS RECEIVIN	G			REC	YDS	AVG	LG	TD
W. Welker				10	105	10.5	23	0
B. Watson				3	37	12.3	18	1
K. Faulk				3	17	5.7	7	0
L. Maroney				2	17	8.5	12	0
R. Moss				1	16	16.0	16	0
Total				19	192	10.1	23	1
Sacks: J. Green 1-8; D. Burgess 1-10 Interceptions:								

A LONG TENURE FOR SMITH & GROSS

Wide receiver Steve Smith and tackle Jordan Gross are the longesttenured active Panthers and the duo holds places among the Panthers record holders for service.

In his 13th NFL season, Smith, has played in 176 career games, second-most in Panthers history. Smith moved into second last season vs. Dallas (10/21/12) when he played in his 157th career game, passing Muhsin Muhammad (155 from 1996-2004, 2008-09). Kicker John Kasay holds the team's all-time record for games played with 221 from 1995-2010. Gross stands third on the team's all-time games played list with 160.

In his 11th NFL season, Gross holds the team record for most starts in a career with 160. Gross established the mark last season at Chicago (10/28/12) when he started the 142nd game of his career overtaking the old record of 141 career starts held by Muhammad and Mike Minter (1997-2006). Smith also surpassed the old record and now ranks second in career starts behind Gross with 155.

PANTHERS CAREER LEADERS, GAMES PLAYED

Player	Games
John Kasay, 1995-2010	221
Steve Smith, 2001-	176
Jordan Gross, 2003-	160
Muhsin Muhammad, 1996-2004, 2008-09	155

PANTHERS CAREER LEADERS, GAMES STARTED

Player	Starts
Jordan Gross, 2003-	160
Steve Smith, 2001-	155
Muhsin Muhammad, 1996-2004, 2008-09	141
Mike Minter, 1997-2006	141



Tackle Jordan Gross set the team record for most starts in a career in 2012. His 160 career starts better the old record of 141 held by Muhsin Muhammad and Mike Minter.

WHAT TO LOOK FOR...

- These players are nearing the 100 career games played milestone: Colin Cole (93 games), Thomas Davis (95) and Ted Ginn, Jr. (97). Dwan Edwards (100) played in his 100th career game in Week Nine vs. Atlanta (11/3/13) Greg Olsen (103) played in his 100th career game in Week Seven vs. St. Louis (10/20/13). DeAngelo Williams (105) played in his 100th game in Week Five at Arizona (10/6/13) and Travelle Wharton (108) reached the 100-game milestone in Week One vs. Seattle (9/8/13).
- Tight end **Greg Olsen** will look to extend his streak of consecutive games played (103), dating to his rookie year in 2007. The 103 consecutive games played are third-most among active tight ends (Jason Witten 165; Tony Gonzalez 111).
- Tackle Jordan Gross will attempt to add to his team record 160 career starts.
- With five more sacks this season, defensive end Greg Hardy (5.0) can become the fifth player in team history with doubledigit sacks in multiple seasons.
- With a half-sack, defensive end Charles Johnson (8.5) can become the first player in franchise history to record at least nine sacks in four consecutive years. With 1.5 sacks, Johnson can become the third player in team history with double-digit sacks in three or more seasons.
- With one more interception return for a touchdown, cornerback
 Captain Munnerlyn can break a tie with Mike Minter (4) for the most career interception returns for touchdowns.
- The Panthers have two defensive scores this season. With one more defensive score, the Panthers will tie the franchise record for most defensive scores in a season with three, previously accomplished in 1995, 1996, 2003, 2004 and 2005.
- Wide receiver Steve Smith will look to extend his streak of 100 consecutive games with a reception, which began in 2006.
 Smith needs 98 more yards to reach the 12,000 for his career.
- With 68 more pass attempts quarterback Cam Newton (1,273) will pass Kerry Collins (1,340 from 1995-98) for the third-most pass attempts in team history. In Week Seven vs. St. Louis, Newton (744) passed Collins (694) for third-most completions in team history. With one more 300-yard passing game Newton (7) will tie Steve Beuerlein, (8 from 1996-2000) for second-most in team history. With three touchdown passes in Week Six at Minnesota (10/13/13), Newton (53) passed Collins (47) for the third-most touchdown passes in team history.



Cornerback Drayton Florence's interception return for a touchdown in Week Nine vs. Atlanta (11/3/13) was Carolina's second defensive score of the year. The team needs one more to tie the team record.

A FAMILIAR FACE



Ricky Proehl spent 17 seasons as an NFL player, including three with the Carolina Panthers from 2003-05. In 2013, Proehl is in his third season as a member of the coaching staff, serving as wide receivers coach after being promoted from assistant wide receivers coach.

In three seasons with the Panthers, Proehl tallied 86 catches for 1,327 yards and eight touchdowns and was a member of

two playoff teams. He is responsible for

one of the most well-known plays in franchise history when in the 2003 season opener vs. Jacksonville, his first game with Carolina, Proehl caught a 12-vard touchdown on fourth down with 16 seconds left to cap a come-from-behind win and propel the Panthers on their Super Bowl run.

In his career, Proehl played in 244 games with 110 starts for Phoenix/Arizona, St. Louis, Seattle, Chicago, Carolina and Indianapolis. Proehl was a member of four Super Bowl teams, including championship teams with the Rams and Colts. He finished his career with 669 catches for 8,878 yards and 54 touchdowns.

WILKS IS BACK HOME



When Steve Wilks was hired as secondary/pass defense coordinator prior to the 2012 season, it was a homecoming for the Charlotte native.

In the 1980s Wilks starred at quarterback for West Charlotte and played collegiately at Appalachian State before spending one season with the Charlotte Rage of the Arena Football League in 1993. He began his coaching career at Johnson C. Smith University in 1995.

Following 11 years coaching on the college level, Wilks entered the NFL coaching ranks in 2006 when he joined Panthers head coach

Ron Rivera in Chicago. With Rivera serving as defensive coordinator and Wilks leading the Bears secondary, Chicago won the NFC Championship and advanced to Super Bowl XLI. The two reunited in 2010 in San Diego, helping the Chargers lead the NFL in total defense and pass defense.

Last season, in his inaugural campaign with the Panthers, Wilks helped the team rise to 13th in the NFL in pass defense one year after finishing 24th. Despite dealing with Wilks (9) played quarterback at injuries throughout the season Wilks' second-West Charlotte.



ary tied a team record with three interception returns for touchdowns and Carolina finished the season ranked 10th in the NFL in total defense, its highest ranking since 2009.

FAMILY TIES

The Panthers coaching staff includes two members — Mike Shula and Sam Mills III — whose fathers are prominent football figures.



Mike Shula

Shula, the Panthers offensive coordinator, is the son of Don Shula, the NFL leader in career coaching victories with 347. Don Shula led the Miami Dolphins to two Super Bowl victories, including a perfect 17-0 season in 1972. "He's an unbelievable sounding board," Mike said of his father, now 83. "Whenever I've had to ask tough questions, I've always gone to him first because he's not going to give me the answer that I want to hear - he's going to give me the answer that I need to hear."



The Panthers assistant defensive line coach, **Mills**, is the son of former Panthers linebacker and linebackers coach Sam Mills, Jr., who lost an inspiring battle with cancer seven years ago. A starting linebacker on the Panthers inaugural team in 1995, Sam Mills, Jr., propelled the Panthers to their first victory with an interception return for a touchdown against the New York Jets (10/15/95) and he is the only player in the team's Hall of Honor. He was a member of the team's

coaching staff from 1998-2004. "It's an honor, especially around here with how he was able to touch people's lives," Mills III, said. "I hope that I can live up to it."

RICHARD RODGERS AND "THE PLAY"



Richard Rodgers

Richard Rodgers is the Panthers special teams coordinator. More than thirty years ago. Rodgers was part of one of the most famous plays in college football history -"The Play"

The five-lateral kickoff return for a touchdown allowed Rodgers' California Golden Bears to defeat the John Elway-led Stanford Cardinal on the final play of the game between the two rivals in 1982. He called "The Play" in the huddle and was the second and fourth player to handle the

ball on the play.

In addition to featuring five laterals, "The Play" also included an appearance by members of the Stanford band, who thinking the play had been blown dead, entered the field of play midway through the return. Cal radio announcer Joe Starkey called the return "the most amazing, sensational, dramatic, heart-rending... exciting, thrilling finish in the history of college football."

In his 24 years of coaching, "The Play" has served Rodgers well.

"Since then I've been able to call on The Play as a tool of learning for players that I coach — never give up, never quit, you never know when you're going to make history," said Rodgers. "I certainly didn't know that Saturday morning 'The Play' was going to happen. That's why you keep playing."

PANTHERS IN PRIME TIME

When the Panthers take on the New England Patriots on Monday Night Football, the Panthers will host the team's first Monday Night Football game since 2008. The Panthers hold a 6-4 record on Monday Night Football and a 12-16 record overall in primetime games (games starting after 7 p.m. eastern).

CAROLINA PANTHERS PRIMETIME GAMES

Omito Emilia i mitime	ino i minibilimb di	
Date	Opponent	Result
11/26/95	at N.O.	L, 26-34
11/10/96	NY-G	W, 27-17
8/31/97	Was.	L, 10-24
9/29/97 (Mon.)	S.F.	L, 21-34
10/26/97	Atl.	W, 21-12
12/8/97 (Mon.)	at Dal.	W, 23-13
10/25/98	Buf.	L, 14-30
11/28/99	Atl.	W, 34-28
11/5/00	at St.L	W, 27-24
11/27/00 (Mon.)	G.B.	W, 31-14
10/7/01	at S.F.	L, 14-24
12/7/03	at Atl.	L, 14-20 (OT)
9/13/04 (Mon.)	G.B.	L, 14-24
12/18/04	at Atl.	L, 31-34 (OT)
10/3/05 (Mon.)	G.B.	W, 32-29
10/29/06	Dal.	L, 14-35
11/13/06 (Mon.)	Т.В.	W, 24-10
12/4/06 (Mon.)	at Phi.	L, 24-27
12/22/07	Dal.	L, 13-20
12/8/08 (Mon.)	Т.В.	W, 38-23
12/21/08	at NY-G	L, 28-34 (OT)
9/28/09 (Mon.)	at Dal.	L, 7-21
11/19/09	Mia.	L, 17-24
12/20/09	Min.	W, 26-7
12/23/10	at Pit.	L, 3-27
9/20/12	NY-G	L, 7-36
11/26/12 (Mon.)	at Phi.	W, 30-22
10/25/13	at T.B.	W, 31-13



MAINTAINING CONTROL

The Panthers offense has controlled the ball this season, ranking first in the NFL in time of possession, second in drives of 5-plus minutes and tied for seventh in 10-play drives.

The Panthers are averaging 33:48 time of possession per game.

NFL TEAM LEADERS, TIME OF POSSESSION, 2013

Team	Game TO
Carolina	33:48
New Orleans	33:39
San Diego	32:39
Houston	32:36
Kansas City	32:14

The team's 17 drives of 5-plus minutes are the second-most in the NFL. The Panthers have scored seven touchdowns on drives lasting 5 minutes or longer, tied for the second-best mark in the League.


NFL TEAM LEADERS, 5 MINUTE DRIVES, 2013

	5 Min	5 Min	5 Min
Team	Drives	TDs	Points
San Diego	18	6	66
Carolina	17	7	61
Atlanta	16	6	60
Green Bay	16	4	49
New Orleans	15	6	63

The Panthers have produced 17 drives of 10 or more plays, tied for seventh in the NFL. Carolina has eight touchdowns on 10-play drives, tied for the fourth-most in the NFL. The Panthers average of 8.47 plays per scoring drive is the fifth-highest mark in the NFL.

NFL TEAM LEADERS, 10-PLAY DRIVES, 2013

	10 Ply	10 Ply	10 Ply	Avg. # Plys
Team	Drives	TDs	Points	On Score Drvs
San Diego	22	9	90	9.23
Washington	22	9	83	8.85
Atlanta	20	7	76	9.03
Indianapolis	19	8	76	7.74
St. Louis	19	8	71	8.00
Green Bay	18	3	48	7.60
Carolina	17	8	71	8.47
Cincinnati	17	5	56	8.29
New England	17	6	52	7.76
Seattle	17	9	78	7.33



MOVING THE CHAINS

In Week Nine vs. Atlanta (11/3/13), the Panthers offense produced 27 first downs, tying the team's season high, previously accomplished in Week Three vs. the New York Giants (9/22/13).

The 27 first downs are tied for the third-most first downs in a single game in team history.

MOST FIRST DOWNS IN A SINGLE GAME, PANTHERS HISTORY

	Tot	Rush	Pass	Pen
Team	1st	1st	1st	1st
at S.D. (12/16/12)	29	13	12	4
at N.O. (12/30/12)	28	12	13	3
NY-G (9/22/13)	27	15	11	1
Atl. (11/3/13)	27	9	13	5
Min. (10/30/05)	27	7	16	4
Oak. (11/2/97)	27	12	12	3
at S.F. (9/10/00)	27	7	18	2



BALANCED ATTACK

Through nine games, offensive coordinator Mike Shula has kept the Panthers balanced. The Panthers have had 291 rushing plays (49.5%) and had 297 passing plays on 271 attempts and 26 sacks (50.5%).

In comparison, after nine games in 2012 the Panthers favored the pass 56.2 percent of the time. After nine games in 2011, the Panthers had thrown the ball 60.0 percent of the time.

PANTHERS OFFENSIVE PLAY SELECTION THROUGH 8 GAMES, 2011-13 $\,$

	Off.	
2013	Plays	Play %
Total Plays	588	
Rushing	291	49.5%
Passing	297	50.5%
	Off.	
2012	Plays	Play %
Total Plays	532	
Rushing	233	43.8%
Passing	299	56.2%
	Off.	
2011	Plays	Play %
Total Plays	582	-
Rushing	233	40.0%
Passing	349	60.0%

STAYING ON THE FIELD

The Panthers have been effective in converting third down opportunities in 2013, ranking third in the NFL in third down efficiency. The Panthers have converted 54-of-117 third down opportunities (46.2%) this season.

THIRD DOWN CONVERSION PERCENTAGE, 2013

		3ra
Made	Att	%
54	109	49.5
53	112	47.3
<i>54</i>	117	46.2
58	126	46.0
54	121	44.6
	54 53 54 58	54 109 53 112 54 117 58 126

The Panthers ability to convert on third down has helped the team rank first in the NFL in fewest three-and-out drives.

THIRD-AND-OUT DRIVES, 2013

	Off.	3 & Out	3 & Out
Team	Series	Drives	%
Carolina	97	14	14.4
Houston	110	15	13.6
San Diego	92	15	16.3
New Orleans	104	17	16.3
Denver	117	18	15.4
Green Bay	100	18	18.0



OFFENSE EFFECTIVE IN RED ZONE

When the Panthers reach the red zone, they have shown an ability to convert the opportunities into touchdowns. Through 10 weeks, the Panthers are tied for fifth in the NFL, scoring touchdowns on 64.3 percent of red zone possessions (18 touchdowns on 28 possessions).

RED ZONE TOUCHDOWN PERCENTAGE, 2013

	RZ	RZ	RZ
Team	TD%	Poss	TD
Denver	79.5	39	31
Dallas	66.7	30	20
Cincinnati	65.4	26	17
Washington	64.5	31	20
Carolina	<i>64.3</i>	28	18
Miami	64.3	28	18
Detroit	63.6	33	21
Cleveland	61.9	21	13
San Francisco	60.7	28	17
Chicago	58.8	34	20



The Panthers were three-for-three scoring touchdowns in the red zone at Minnesota (10/13/13), including a 10-yard touchdown reception by Mike Tolbert.

PUTTING UP POINTS

This season, the Panthers are fifth in the NFL in net point differential, outscoring opponents by 99 points. In the last five weeks, the Panthers are outscoring opponents 140-57, earning a 5-0 record.

NET POINT DIFFERENTIAL, 2013

Team	Net Pts	PF	PA
Denver	133	371	238
Seattle	106	265	159
Kansas City	104	215	111
New Orleans	102	265	163
Carolina	99	214	115
San Francisco	72	227	155
New England	59	234	175
Cincinnati	48	234	186
Green Bay	33	245	212
Indianapolis	29	222	193

Prior to the Panthers 10-9 victory at San Francisco (11/10/13), the team had produced four consecutive games with at least 30 points, the longest streak in team history. Carolina and Denver are the only two teams to win four straight games by 15-plus points this season.



Greg Olsen scored on a 14-yard catch in Week Nine vs. Atlanta (11/3/13). The Panthers scored 30 or more points in four straight games, the longest streak in team history.

AGGRESSIVE ON FOURTH AND SHORT

The Panthers offense has been agressive on fourth-and-short in recent weeks. Beginning in Week Three vs. the New York Giants (9/22/13), the Panthers offense has faced fourth-and-one six times and has gone for it all six times, converting five of the opportunities.

The Panthers have scored touchdowns on three of those conversions:

Week Three vs. New York Giants (9/22/13): Mike Tolbert scores a 2-yard rushing touchdown to give the Panthers a 7-0 lead in the first quarter.

Week Six at Minnesota (10/13/13): Cam Newton throws a 2-yard touchdown pass to Steve Smith for a 7-0 lead on the Panthers first drive of the game.

Week Nine vs. Atlanta (11/3/13): With 4:14 left in the second quarter, the Panthers run a play-action pass from the Falcons 14-yard line and Newton finds tight end Greg Olsen who was left uncovered. The Panthers take a 14-3 lead.

STEWART RETURNS TO THE FIELD

In Week Nine vs. Atlanta (11/3/13), running back Jonathan Stewart saw his first game action since December 2012. Stewart missed the final five weeks of 2012 with an ankle injury and began 2013 on the physically unable to perform list after offseason ankle surgery.

Stewart made the most of his opportunities in his debut, as he rushed nine times for 43 yards and added three receptions for 22 yards. In his second game, in Week Ten at San Francisco (11/10/13), Stewart gained 41 yards on 13 carries.

Stewart is the second-leading rusher in team history with 3,920 yards on 840 carries. He has rushed for 27 touchdowns and has nine career 100-yard rushing games. In 2011, he set the single-season franchise record for catches (47) and receiving yards (413) by a running back.

A first-round draft choice (13th overall) of the Panthers in 2008, Stewart has played in 72 career games with 19 starts.

STEWART'S SINGLE-GAME CAREER HIGHS

Rush Attempts:28 at New York Giants (12/27/09)Rushing Yards:206 at New York Giants (12/27/09)Long Rush:67t vs. New Orleans (1/3/10)Rushing Touchdowns:2, four times, last vs. Atlanta

(11/15/09)

Receptions:8 vs. Green Bay (9/18/11)Receiving Yards:100 vs. Green Bay (9/18/11)Receiving Touchdowns:1, three times, last vs. Tampa Bay

(12/24/11)



Running back Jonathan Stewart returned to the field for the first time since December 2012 when he saw action in Week Nine vs. Atlanta (11/3/13).

TOLBERT RUMBLES INTO THE END ZONE

Fullback Mike Tolbert has a team-leading six total touchdowns (four rushing and two receiving) this season.

Tolbert's 4-yard rushing touchdown in Week Eight vs. Atlanta (11/3/13) was his fifth total touchdown since Week Six. Only three players have more touchdowns than Tolbert in that time.

MOST TOUCHDOWNS SCORED SINCE WEEK 6

Player	Total TD
Stevan Ridley, N.E.	6
Marvin Jones, Cin.	6
Riley Cooper, Phi.	6
Mike Tolbert, Car. & five other players	5

Tolbert's 2-yard touchdown reception in Week Eight at Tampa Bay (10/24/13) was his second of the season, the second-most of his career behind the three he scored in 2009 with San Diego.

Tolbert's four rushing touchdowns this season are tied for the team lead and have given him 30 since 2010, fifth-most in the NFL during that time.

NFL LEADERS, RUSHING TOUCHDOWNS, 2010-13

Player	TDs
Adrian Peterson, Min.	45
Arian Foster, Hou.	42
Marshawn Lynch, Sea.	36
BenJarvus Green-Ellis, Cin.	33
Mike Tolbert, Car.	<i>30</i>
LeSean McCoy, Phi.	29
Ray Rice, Bal.	29

Tolbert ranked second on the team in 2012 with seven rushing touchdowns. He finished 2012 strong, scoring multiple touchdowns in two of the final three games.

In the season finale at New Orleans (12/30/12), Tolbert scored a career-high three rushing touchdowns, all on 1-yard runs, as the Panthers defeated the Saints, 44-38.



Mike Tolbert celebrates his rushing touchdown vs. Atlanta (11/3/13), his fifth touchdown since Week Six.

WILLIAMS GETS TOP BILLING

Running back DeAngelo Williams' production is evident in the Panthers record books.

Williams, a first-round draft choice (27th overall) out of Memphis in 2006, is the Panthers all-time leader with 6,349 rushing yards, 1,304 rushing attempts, 45 rushing touchdowns, 4.87-yard average rushing gain (minimum 500 carries) and 18 games with 100 or more rushing yards. Williams added another record to his resume when he rushed for 210 yards, the top single-game mark in franchise history, at New Orleans (12/30/12).

Williams earned a Pro Bowl selection in 2009 after rushing for 1,117 yards and becoming the first player in team history to record back-to-back 1,000-yard rushing seasons, gaining a team-record 1,515 yards in 2008.

PANTHERS CAREER LEADERS, RUSHING YARDS

Player	Yards
DeAngelo Williams, 2006-13	6,349
Jonathan Stewart, 2008-13	3,920
DeShaun Foster, 2002-07	3,336

PANTHERS CAREER LEADERS, RUSHING TDs

Player	TDs
DeAngelo Williams, 2006-13	45
Jonathan Stewart, 2008-13	27
Cam Newton, 2011-13	23

PANTHERS CAREER LEADERS. 100-YARD GAMES

Player	Games
DeAngelo Williams, 2006-13	18
Jonathan Stewart, 2008-13	9
Stephen Davis, 2003-05	7
Tshimanga Biakabutuka, 1996-2001	7
DeShaun Foster, 2002-07	7



Running back DeAngelo Williams stands at the top of the Panthers record books in all major rushing categories.

6,000+ IN COLLEGE & THE NFL

Running back DeAngelo Williams surpassed 6,000 career rushing yards vs. the New York Giants (9/22/13). Williams also recorded 6,026 career rushing yards at the University of Memphis, making him one of three players to produce 6,000 or more rushing yards in college and the NFL.

Player Ricky Williams	Yards	Att	TD
Texas (1995-98)	6,279	1,011	72
NFL (1999-2011)	10,009	2,431	66
Tony Dorsett Pittsburgh (1973-76) NFL (1977-88)	6,082 12,739	1,074 2,936	55 77
DeAngelo Williams Memphis (2002-05) NFL (2006-current)	6,026	969	55
	6,349	1,304	45



Running back DeAngelo Williams rushed for 6,026 yards (6.2 yards per carry) at the University of Memphis from 2002-05.

WILLIAMS AMONG LEAGUE LEADERS

After 10 weeks of the season, running back DeAngelo Williams is 10th in the NFL and ninth in the NFC with 565 rushing yards.

NFL LEADERS, RUSHING YARDS

Player	Att	Yards	TD
LeSean McCoy, Phi.	193	932	3
Marshawn Lynch, Sea.	191	871	7
Alfred Morris, Was.	159	825	5
Adrian Peterson, Min.	173	786	9
Jamaal Charles, K.C.	170	725	6
Frank Gore, S.F.	162	700	7
Matt Forte, Chi.	157	691	7
Eddie Lacy, G.B.	158	669	4
Reggie Bush, Det.	133	623	2
DeAngelo Williams, Car.	<i>135</i>	<i>565</i>	2

A RUNNING HISTORY

The Panthers have rushed for 100 yards or more in 32 of the team's last 39 games.

Historically, the Panthers have had a strong running attack. Since 2008, the Panthers have produced 12,429 rushing yards, most in the NFL.

NFL TEAM RUSHING LEADERS. 2008-13

Team	Rushing Yards
Carolina	12,429
Minnesota	12,133
New York Jets	11,883
Kansas City	11,725
Philadelphia	11,343



DeAngelo Williams is one of the players who has contributed to the Panthers 12,429 rushing yards since 2008, the top mark in the NFL during that time.

WILLIAMS SETS RUSHING RECORD

In the 2012 season finale at New Orleans (12/30/12), running back DeAngelo Williams set the Panthers single-game rushing record with 210 yards on 21 carries with two touchdowns. Williams holds three of the top five rushing performances in Panthers history.

PANTHERS SINGLE-GAME RUSHING YARDS LEADERS

Yards	Player	Game
210	DeAngelo Williams	@ N.O. 12/30/12 (21 att., 2 TD)
206	Jonathan Stewart	@ NY-G 12/27/09 (28 att., 1 TD)
186	DeAngelo Williams	vs. T.B. 12/8/08 (19 att., 2 TD)
178	Stephen Davis	@ N.O. 10/26/03 (31 att., 2 TD)
178	DeAngelo Williams	@ N.O. 12/28/08 (25 att., 0 TD)

Williams, career 4.87-yards per carry average (6,349 yards on 1,304 attempts) is 10th in NFL history among players with a minimum of 750 attempts.

BIG GAINS FOR LAFELL

Wide receiver Brandon LaFell is tied for the team lead with three receiving touchdowns this seaon. In Week Six at Minnesota (10/13/13), LaFell scored a 79-yard touchdown, the second-longest reception of his career behind a team-record 91-yard touchdown catch vs. Tampa Bay (12/24/11).

LaFell has 11 career touchdowns and is averaging 29.73 yards per touchdown.

LaFell finished the Minnesota game with four catches for 107 yards, the second 100-yard receiving game of his career. LaFell's first 100-yard game came vs. Tampa Bay (12/24/11).

In Week Three vs. the New York Giants (9/22/13), LaFell tallied the first multi-touchdown game of his career. LaFell hauled in touchdown passes of 16 and 20 yards as he finished with three catches for 53 yards.

LaFell, a third-round draft choice from LSU in 2010, tied for second on the team in 2012 with four touchdown catches and his 44 receptions and 677 yards ranked third.

For his career, LaFell has a 14.48-yards per catch average (149 receptions for 2,158 yards), the second-best mark in Panthers history among players with at least 100 catches.

PANTHERS CAREER LEADERS, YARDS PER RECEPTION

	Rec.			
Player	Avg.	Rec.	Yards	TDs
Steve Smith, 2001-13	14.62	814	11,902	66
Brandon LaFell, 2010-13	14.48	149	<i>2,158</i>	11
Mark Carrier, 1995-98	14.47	176	2,547	13



Wide receiver Brandon LaFell is averaging 29.73 yards per touchdown catch for his career.

7 1,000-YARD SEASONS FOR SMITH

In 2012, wide receiver Steve Smith reached the 1,000 receiving yards mark for the seventh time in his career and second consecutive. Smith finished the year with a team-leading 1,174 yards.

Smith's seven 1,000-yard receiving seasons are second-most among active NFL players. Muhsin Muhammad (1999, 2000, 2004) is the only other Panthers player with multiple 1,000-yard receiving seasons.

ACTIVE NFL LEADERS, 1,000-YARD RECEIVING SEASONS

Player	Seasons
Reggie Wayne, Ind.	8
Steve Smith, Car.	7
Marques Colston, N.O.	6
Larry Fitzgerald, Ari.	6
Andre Johnson, Hou.	6
Brandon Marshall, Chi.	6
Roddy White, Atl.	6

TOPS ON PANTHERS RECEIVING LISTS



Wesley Walls, 1996-2002

A five-time Pro Bowl selection, wide receiver Steve Smith stands atop the Panthers all-time receiving lists with 74 total touchdowns (66 receiving, 6 return, 2 rush), 66 receiving touchdowns, 814 receptions, 11,902 receiving yards and 43 games with 100 or more receiving yards. Smith also is second with 448 points scored.

44

Steve Smith

PANTHERS CAREER LEADERS, RECEIVING YARDS Player Steve Smith, 2001-13 Muhsin Muhammad, 1996-2004, 2008-09 Wesley Walls, 1996-2002	Yards 11,902 9,255 3,902
PANTHERS CAREER LEADERS, RECEPTIONS	
Player	Receptions
Steve Smith, 2001-13	814
Muhsin Muhammad, 1996-2004, 2008-09	696
Wesley Walls, 1996-2002	324
PANTHERS CAREER LEADERS, RECEIVING TOUCH	IDOWNS
Player	Rec. TDs
Steve Smith, 2001-13	66
Muhsin Muhammad, 1996-2004, 2008-09	50

800 FOR SMITH

With five receptions in Week Seven vs. St. Louis (10/20/13), wide receiver Steve Smith reached 800 career receptions. Smith became the 29th player in NFL history to reach the milestone.

Smith reached the milestone in impressive fashion as his 800th catch came on a 19-yard touchdown reception with 19 seconds left in the third quarter to give the Panthers a 27-12 lead over the Rams.

CENTURY MARK

Wide receiver Steve Smith has produced a franchise-best 43 career 100-yard receiving games in the regular season, tied for 11th in NFL history. Smith is one of 17 players, three active, with 40 or more career 100-yard receiving games.

ALL-TIME NFL LEADERS, 100-YARD RECEIVING GAMES

-,	
Player	100-yard games
^Jerry Rice, 1985-2006	76
Randy Moss, 1998-2010, 2012	64
Marvin Harrison, 1996-2008	59
Terrell Owens, 1996-2011	51
^Don Maynard, 1958-73	50
Torry Holt, 1999-2009	47
^Michael Irvin, 1988-99	47
*Andre Johnson, 2003-	47
Jimmy Smith, 1992-2005	46
Isaac Bruce, 1994-2009	45
*Steve Smith, 2001-	43
Tim Brown, 1988-2004	43
^James Lofton, 1978-93	43
Cris Carter, 1987-2002	42
*Reggie Wayne, 2001-	42
^Lance Alworth, 1962-72	41
^Steve Largent, 1976-89	40
*Active	
^Pro Football Hall of Famer	

SMITH STREAKING

With four receptions in Week Nine vs. Atlanta (11/3/13), Steve Smith extended his team-record consecutive games with a reception streak to 100. The streak began in the 2006 season finale at New Orleans (12/31/06). Wesley Walls holds the second-longest streak in team history with a reception in 70 consecutive games from 1996-2001.

Smith previously notched a reception in 52 consecutive games, the third-longest streak in team history, from 2002-06.

LONGEST ACTIVE STREAKS / CONSECUTIVE GAMES WITH A CATCH

Seasons
204
142
119
119
111
108
106
100
100

SMITH MOVING UP NFL'S ALL-TIME RECEIVING YARDS CHART

In 2012, wide receiver Steve Smith became the 27th player in NFL history to reach the 11,000 career receiving yards mark and now has 11,902 yards for his career.

Of the 28 players to reach the 11,000-yard milestone, 17 were selected in the first or second round of the NFL Draft. Smith was selected in the third round (74th overall) of the 2001 NFL Draft.

With 98 more yards, Smith will reach the 12,000-yard milestone.

In Week Seven vs. St. Louis (10/20/13), Smith reached 800 career receptions, becoming the 29th player in NFL history to reach the milestone.

Smith continues to move up the NFL's all-time receiving charts. He ranks 23rd in career receiving yards and tied for 26th in career receptions. Smith needs three yards to pass Michael Irvin (11,904 yards, 1988-99) for 22nd on the NFL's all-time receiving yards list.

NFL LEADERS, CAREER RECEIVING YARDS, Nos. 16-25

		0,		
#	Player	Yards	Rec.	TD
16	Art Monk (1980-95)	12,721	940	68
17	Jimmy Smith (1992-2005)	12,287	862	67
18	Charlie Joiner (1969-86)	12,146	750	65
19	Andre Johnson (2003-13)	12,104	880	61
20	Hines Ward (1998-2011)	12,083	1,000	85
21	Derrick Mason (1997-2011)	12,061	943	66
22	Michael Irvin (1988-99)	11,904	750	65
23	Steve Smith (2001-13)	<i>11,902</i>	814	66
24	Don Maynard (1958-73)	11,834	633	88
25	Muhsin Muhammad (1996-2009)	11,438	860	62

NFL LEADERS, CAREER RECEPTIONS, Nos. 19-29

#	Player	Rec.	Yards	TD
19	Jason Witten (2003-13)	851	9,453	48
20	Irving Fryar (1984-200)	851	12,785	84
21	Rod Smith (1995-2006)	849	11,389	68
22	Larry Centers (1990-2003)	827	6,797	28
23	Wes Welker (2004-13)	821	9,156	47
24	Steve Largent (1976-1989)	819	13,089	100
25	Shannon Sharpe (1990-2003)	815	10,060	62
26t	Henry Ellard (1983-1998)	814	13,777	65
	Keyshawn Johnson (1996-2006)	814	10,571	64
	Steve Smith (2001-13)	814	<i>11,902</i>	<i>66</i>
29	Anguan Boldin (2003-13)	813	10,739	60



Wide receiver Steve Smith ranks 23rd all-time in receiving yards and tied for 26th all-time in receptions.

SMITH AMONG NFL'S BEST SINCE 2005

In 2005, Steve Smith was the NFL's "Triple Crown" winner, leading the League with 1,563 receiving yards and tying for first with 103 receptions and 12 touchdown catches. Since that time, Smith ranks among the NFL leaders in receptions, receiving yards and receiving touchdowns. He stands fourth in receiving yards (9,706), sixth in touchdowns (56) and tied for eighth in catches (656).

NFL LEADERS, RECEIVING YARDS SINCE 2005

Player	Yards
Reggie Wayne, Ind.	10.457
Larry Fitzgerald, Ari.	10,126
Andre Johnson, Hou.	9,986
Steve Smith, Car.	9,706
Wes Welker, Den.	9,156

NFL LEADERS. RECEIVING TOUCHDOWNS SINCE 2005

= ==:::=:::::::::::::::::::::::::::	
Player	TDs
Larry Fitzgerald, Ari.	74
Antonio Gates, S.D.	70
Calvin Johnson, Det.	63
Marques Colston, N.O.	60
Reggie Wayne, Ind.	57
Steve Smith, Car.	<i>56</i>
Greg Jennings, Min.	55
Tony Gonzalez, Atl.	53
Brandon Marshall, Chi.	53

NFL LEADERS, RECEPTIONS SINCE 2005

Player	Receptions
Wes Welker, Den.	821
Reggie Wayne, Ind.	785
Larry Fitzgerald, Ari.	745
Andre Johnson, Hou.	735
Jason Witten, Dal.	731
Tony Gonzalez, Atl.	719
Brandon Marshall, Chi.	672
Anquan Boldin, Bal.	656
Steve Smith, Car.	<i>656</i>
Roddy White, Atl.	637



Since 2005, Steve Smith ranks fourth in receiving yards (9,706), sixth in receiving touch downs (56) and tied for eighth in receptions (656).

SPREADING THE BALL AROUND

Quarterback Cam Newton has spread the ball around to different receivers this season. Since tight end Greg Olsen led the Panthers in receiving yards in each of the first two games, the same player has not led the team in receiving yards in consecutive games.

PANTHERS RECEIVING YARDS LEADERS, WEEK BY WEEK

Game	Player	Yards	Rec.	TD
Sea. (9/8/13)	Greg Olsen	56	5	0
at Buf. (9/15/13)	Greg Olsen	84	7	1
NY-G (9/22/13)	Ted Ginn, Jr.	71	3	1
at Ari. (10/6/13)	Greg Olsen	79	5	0
at Min. (10/13/13)	Brandon LaFell	107	4	1
St L. (10/20/13)	Steve Smith	69	5	1
at T.B. (10/24/13)	Ted Ginn, Jr.	80	5	0
Atl. (11/3/13)	Brandon LaFell	74	6	0
at S.F. (11/10/13)	Steve Smith	63	6	0

NEWTON STRONG IN RECENT WEEKS

Quarterback Cam Newton has helped lead the Panthers to a 5-0 record in the last five weeks with strong play. Newton has a 91.1 passer rating over the past five weeks.

CAM NEWTON / GAMES 1-4 VS. GAMES 5-9

						Yds/			Sack	
	Rtg	Att	Cmp	Cmp%	Yds	Att	TD	Int	Rate	
Games 1-4	78.4	127	73	57.5	885	7.0	6	5	10.6%	
Games 5-9	97.1	144	97	67.4	1,085	7.5	7	3	7.1%	

His performance in the last five weeks has helped him push his passer rating for 2013 to 88.3. He produced a passer rating of 84.5 as a rookie in 2011 and a rating of 86.2 in his second season in 2012.

In Newton's last 16 games, beginning in Week Eleven of 2012 vs. Tampa Bay (11/18/12), the Panthers have an 11-5 record and Newton has a passer rating of 92.4 Newton has also rushed for eight touchdowns.

CAM NEWTON LAST 16 GAMES / SINCE WEEK 10 2012

Player	Record	Att	Cmp	Yds	TD	Int	Rtg
Cam Newton	11-5	485	295	3,696	24	10	92.4



Quarterback Cam Newton threw for two touchdowns in the Panthers victory in Week Eight at Tampa Bay (10/24/13).

NEWTON AMONG LEAGUE LEADERS

Quarterback Cam Newton's 88.3 passer rating is 11th in the NFL and ninth in the NFC. Newton has completed 170 of 271 passes for 1,970 yards, 13 touchdowns and eight interceptions.

2013 NFL LEADERS, PASSER RATING

Player	Rtg	Att	Cmp	Yds	TD	Int
Peyton Manning, Den.	121.0	369	262	3,249	33	6
Drew Brees, N.O.	108.9	363	247	3,064	25	7
Aaron Rodgers, G.B.	108.0	251	168	2,218	15	4
Philip Rivers, S.D.	105.9	324	232	2,691	18	7
Russell Wilson, Sea.	101.8	257	163	2,132	17	6
Tony Romo, Dal.	98.3	370	239	2,681	21	6
Matt Stafford, Det.	94.1	373	229	2,836	19	7
Matt Ryan, Atl.	91.0	368	248	2,614	16	10
Sam Bradford, St.L	90.9	262	159	1,687	14	4
Jay Cutler, Chi.	88.4	265	167	1,908	13	8
Cam Newton, Car.	<i>88.3</i>	<i>271</i>	170	1,970	13	8



Quarterback Cam Newton's 88.3 passer rating is 11th in the NFL in 2013.

NEWTON PRODUCTIVE ON THIRD DOWN

Quarterback Cam Newton has been at his best on third down this season. His 106.0 passer rating on third down is the third-best mark in the NFL and ranks second in the NFC.

2013 NFL LEADERS, THIRD-DOWN PASSING

Player	Rtg	Att	Cmp	Yds	TD	Int
Drew Brees, N.O.	112.4	95	63	835	9	3
Peyton Manning, Den.	107.4	84	53	623	8	2
Cam Newton, Car.	106.0	<i>64</i>	46	<i>636</i>	3	2
Jake Locker, Ten.	103.7	66	42	449	4	0
Colin Kaepernick, S.F.	99.3	69	42	570	5	2
Matt Stafford, Det.	94.0	101	56	748	7	2

QUICK TO 8,000

In Week One vs. Seattle (9/8/13), Panthers quarterback Cam Newton passed for 125 yards, pushing his career total past the 8,000 yard mark. Newton reached 8,000 pass yards in his 33rd career game, tying for fifth-fastest in NFL history.

FEWEST GAMES TO REACH 8,000 PASSING YARDS

Player	Games
Kurt Warner	29
Dan Marino	30
Matthew Stafford	30
Marc Bulger	31
Drew Bledsoe	33
Cam Newton, Car.	<i>33</i>



Quarterback Cam Newton reached the 8,000 career passing yards mark in Week One vs. Seattle (9/8/13), his 33rd career game.

GOING DEEP

Quarterback Cam Newton has 11 touchdown passes of 40 or more yards, including two this season to Ted Ginn, Jr., and one to Brandon LaFell.

CAM NEWTON'S TD PASSES OF 40+ YARDS

Game	Yards	Receiver
@ Arizona (9/11/11)	77	Steve Smith
New Orleans (10/9/11)	54	Steve Smith
Atlanta (12/11/11)	44	Greg Olsen
Tampa Bay (12/24/11)	91	Brandon LaFell
@ Philadelphia (11/26/12)	43	Brandon LaFell
@ Kansas City (12/2/12)	47	Greg Olsen
Atlanta (12/9/12)	53	DeAngelo Williams
@ San Diego (12/16/12)	45	DeAngelo Williams
@ Buffalo (9/15/13)	40	Ted Ginn, Jr.
New York Giants (9/22/13)	47	Ted Ginn, Jr.
@ Minnesota (10/13/13)	79	Brandon LaFell

DUAL-THREAT QUARTERBACK

Quarterback Cam Newton has proved to be a dual threat on offense, able to pass and run effectively.

In 41 games, Newton has passed for 53 touchdowns and rushed for 26 touchdowns. Newton is the only player in NFL history with 50-plus passing touchdowns and 25-plus rushing touchdowns in a three-season span at any point in a career.

Newton's 79 total touchdowns (53 passing, 26 rushing) are the fifth-most in NFL history through a player's first 41 games.

MOST TOTAL TOUCHDOWNS / FIRST 41 GAMES

	Total	Pass	Rush
Team	TDs	TDs	TDs
Dan Marino	97	95	2
Kurt Warner	91	90	1
Matthew Stafford	82	76	6
Daunte Culpepper	80	61	19
Cam Newton	<i>79</i>	<i>53</i>	26

In Week Eight vs. Atlanta (11/3/13), Newton produced his 18th career game with a passing touchdown and a touchdown run. No other player has more than six such games in the last three seasons.

Newton has used his legs and right arm to produce 11,605 combined rushing and passing yards, the third-best mark in NFL history through a player's first 41 games.

MOST COMBINED YARDS RUSHING & PASSING / FIRST 41 GAMES

lotal	Pass	Rush	
Yards	Yards	Yards	
11,945	11,795	150	
11,885	11,582	303	
<i>11,605</i>	9,890	1,715	
11,454	11,283	171	
11,131	11,103	28	
	Yards 11,945 11,885 11,605 11,454	Yards Yards 11,945 11,795 11,885 11,582 11,605 9,890 11,454 11,283	Yards Yards Yards 11,945 11,795 150 11,885 11,582 303 11,605 9,890 1,715 11,454 11,283 171

Newton is the only player in NFL history with 9,000 (9,890) pass yards, 50 pass touchdowns (53), 1,000 rush yards (1,715) and 25 rush touchdowns (26) in his first 41 games.

Newton's dual-threat abilities were on display in Week Six at Minnesota (10/13/13) as he threw three touchdown passes and rushed for another. Since entering the NFL in 2011, Newton has three games with at least three passing touchdowns and a rushing TD. He joins Daunte Culpepper as the only players in the Super Bowl era to have three such games in their first three seasons.



Quarterback Cam Newton scored a rushing touchdown and three passing touchdowns at Minnesota (10/13/13), the third such game of his career.

NEWTON MOVES UP PASSING YARDS LIST

With 223 passing yards in Week Three vs. the New York Giants (9/22/13), quarterback Cam Newton passed Kerry Collins (8,306 yards from 1995-98) for third-most in Panthers history.

PANTHERS CAREER LEADERS, PASSING YARDS

Player	Yards	Att	Cmp	TD
Jake Delhomme, 2003-09	19,258	2,669	1,580	120
Steve Beuerlein, 1996-2000	12,690	1,723	1,041	86
Cam Newton, 2011-13	9,721	1,241	744	<i>53</i>
Kerry Collins, 1995-98	8,306	1,340	694	47

With three touchdown passes in Week Six at Minnesota (10/13/13), Newton passed Collins (47) for the third-most touchdown passes in team history. Newton passed Collins (694) for the third-most pass completions in team history with 15 in Week Seven vs. St. Louis (10/20/13).

With 68 more pass attempts Newton (1,273) will pass Collins (1,340 from 1995-98) for the third-most pass attempts in team history.



Cam Newton threw for 223 yards in Week Three vs. the New York Giants (9/22/13), moving into third place on the Panthers all-time passing yards list.

HIGH PERCENTAGE

In Week Seven vs. St. Louis (10/20/13), quarterback Cam Newton completed 15-of-17 passes for 204 yards and one touchdown. Newton's 88.2 percent completion percentage is the best of his career.

Three of Newton's top five games in completion percentage have come in 2013.

CAM NEWTON. TOP COMPLETION PERCENTAGE

Game	Pct.	Att	Cmp	Yards	TD
St.L (10/20/13)	<i>88.2</i>	17	15	<i>204</i>	1
Was. (10/23/11)	78.3	23	18	256	1
@ Min. (10/13/13)	<i>76.9</i>	<i>26</i>	<i>20</i>	242	3
@ Ind. (11/27/11)	74.1	27	20	208	0
@ T.B. (10/24/13)	71.9	<i>32</i>	<i>23</i>	221	2
T.B. (12/24/11)	70.6	17	12	171	3

Versus St. Louis, Newton completed his first seven and last eight passes of the game. His career best is 10 consecutive completions — last nine completions vs. Washington (10/23/11) and first completion vs. Minnesota (10/30/11).

NEWTON RUSHES INTO THE END ZONE

In Week Nine vs. Atlanta (11/3/13), quarterback Cam Newton scored his fourth rushing touchdown of 2013, and the 26th of his career.

Newton has made a habit of finding the end zone with his legs as his 26 career rushing touchdowns are already the most by a quarterback through his first three seasons in NFL history. The previous mark was held by New England's Steve Grogan who rushed for 16 touchdowns from 1975-77.

MOST RUSHING TOUCHDOWNS BY A QB, FIRST THREE SEASONS

Player	TDs	Seasons
Cam Newton, Car.	<i>26</i>	2011-13
Steve Grogan, N.E.	16	1975-77

Newton scored a team-leading 14 rushing touchdowns in 2011, the most-ever by a quarterback in NFL history, surpassing the previous mark of 12 by Grogan in 1976.

Since he entered the NFL in 2011, only two running backs have more rushing touchdowns than Newton.

NFL LEADERS, RUSHING TOUCHDOWNS, 2011-13

Player	TDs
Adrian Peterson, Min.	33
Marshawn Lynch, Sea.	30
Arian Foster, Hou.	26
Cam Newton, Car.	<i>26</i>
Ray Rice, Bal.	24

NEWTON SETS PASSER RATING HIGH

In the Panthers 35-10 victory in Week Six at Minnesota (10/13/13), quarterback Cam Newton established a new career-high passer rating of 143.4, bettering his previous high of 142.4 established vs. Tampa Bay (12/24/11).

Against Minnesota, Newton completed 20-of-26 passes for 242 yards and three touchdowns. His three touchdown passes tied his career high, previously accomplished four times, most recently vs. the New York Giants (9/22/13).

Two of Newton's top three games in passer rating have come this season as Newton produced a 136.3 passer rating vs. St. Louis (10/20/13), the third-highest rating of his career.

CAM NEWTON, TOP PASSER RATING

Game	Rate	Yards	Att	Cmp	TD	
@ Min. (10/13/13)	143.4	242	<i>26</i>	<i>20</i>	3	
T.B. (12/24/11)	142.4	171	17	12	3	
St.L (10/20/13)	136.3	<i>204</i>	17	15	1	
N.O. (9/16/12)	129.2	253	20	14	1	
Was. (10/23/11)	127.5	256	23	18	1	
@ Phi. (11/26/12)	125.0	306	28	18	2	

OLSEN PRODUCES TOP SEASON

Through nine games, tight end Greg Olsen is the Panthers second-leading receiver with 440 yards and 35 catches. He has also added three touchdowns, tied for the team lead.

Last year, Olsen produced the best season by a tight end in Panthers history in terms of receptions and receiving yards. Olsen produced career-highs with 69 catches and 843 receiving yards, surpassing the previous Panthers tight end records held by Wesley Walls (63 receptions for 822 yards) in 1999. Olsen's team-leading five touchdown catches tied for the fourth-highest output by a tight end in Panthers history.

PANTHERS SINGLE-SEASON REC. YARDS LEADERS, TIGHT ENDS

Player	Rec.	Yds	TD	Season
Greg Olsen	69	<i>843</i>	<i>5</i>	2012
Wesley Walls	63	822	12	1999
Wesley Walls	58	746	6	1997
Wesley Walls	61	713	10	1996

Since entering the NFL in 2007, Olsen ranks among the top 10 players at his position in receptions (ninth -343), receiving yards (ninth -3,804) and receiving touchdowns (eighth -33).

2012 marked Olsen's fourth season in the past five years with at least 500 yards receiving and was his third 50-catch season.

Versus Denver (11/11/12), Olsen produced his best game catching the football since joining the Panthers in 2011. Against the Broncos, Olsen made a career-high nine catches for 102-yards and two touchdowns. Olsen's performance was the first 100-yard game by a Panthers tight end since Walls had 102 yards vs. Seattle (10/8/00) and tied for the third-highest yardage output by a tight end in team history.



Versus Denver (11/11/12), tight end Greg Olsen produced the first 100-yard receiving game by a Panthers tight end since Wesley Walls in 2000.

OLSEN A CONSISTENT PRESENCE

Tight end Greg Olsen has been a consistent presence in NFL lineups since his rookie year in 2007. Olsen has played in 103 consecutive games, the third-longest streak among active tight ends behind Dallas's Jason Witten (165) and Atlanta's Tony Gonzalez (111). San Francisco's Vernon Davis ranked just behind Olsen with 93 consecutive games played prior to missing the 49ers' game in Week Three.

A first-round choice (31st overall) by Chicago in 2007, Olsen missed the first two games of that season with a knee injury sustained in the preseason. He made his NFL debut vs. Dallas (9/23/07) and has not missed a game since.

CONSECUTIVE GAMES PLAYED, ACTIVE TIGHT ENDS Player Games Streak Began

Jason Witten, Dal.	165	2003	
Tony Gonzalez, Atl.	111	2006	
Greg Olsen, Car.	103	<i>2007</i>	
Jacob Tamme, Den.	82	2008	

GINN MAKING AN IMPACT ON OFFENSE



made his name in the NFL for his special teams abilities, but he has contributed on offense for the Panthers in 2013.

Panthers wide receiver Ted Ginn, Jr. has

Ginn has 23 catches for 386 yards this season. The 386 yards mark his highest receiving total since 2009 when he had 454 with the Miami Dolphins.

In Weeks Two and Three, Ginn showed the big play ability he can bring to the offensive side of the ball.

Ted Ginn, Jr.

Ginn has touchdown catches of 40 and 47 yards this season. The two total touchdowns tie his career high established in 2007 and 2008, his first two seasons in the NFL.

In Week Two vs. Buffalo (9/15/13) Ginn's 40-yard touchdown catch was his first since the 2010 season finale when he hauled in a 37-yard score vs. Arizona (1/2/11) as a member of the San Francisco 49ers.

His 47-yard touchdown catch from Newton in Week Three vs. the New York Giants (9/22/13), was the second-longest of his career behind a 53-yard touchdown catch vs. the New York Jets (10/12/09).

In Week Eight at Tampa Bay (10/24/13), Ginn had 80 yards on five catches. The 80 yards are the fifth-highest total of his career and his highest output since he had 82 yards vs. Houston (12/27/09).

PANTHERS DEFENSE NEAR THE TOP

After finishing last season ranked in the top 10 for the first time since 2009, the Panthers defense has continued their strong play in 2013, ranking second in the NFL in yards allowed (283.3 yards per game) and second in scoring defense (12.8 points per game).

The last time Panthers ranked in top two in total defense was the end of 2002 season.

2013 NFL TEAM LEADERS, YARDS ALLOWED

	Yards/	Rush Yds/	Pass Yds/
	Game	Game	Game
Houston	280.0	113.4	166.6
Carolina	283.3	<i>82.0</i>	201.3
Seattle	289.0	111.0	178.0
Cincinnati	311.4	102.0	209.4
Cleveland	315.7	98.2	217.4

2013 NFL TEAM LEADERS. POINTS ALLOWED

	Points/
	Game
Kansas City	12.3
Carolina	12.8
Seattle	15.9
San Francisco	17.2
New Orleans	18.1

STRONG DEFENSE VS. SAN FRANCISCO

One of the Panthers top defensive performances came in Week Ten at San Francisco (11/10/13).

The Panthers limited the 49ers to nine points and 151 total net yards as the 49ers had only one drive of longer than 17 yards in the game. The 49ers entered the game on a five-game winning streak, scoring 31 or more points in each of hose victories.

In the second half, the Panthers shutout San Francisco and held the team to 45 total net yards.

49ers quarterback Colin Kaepernick was pressured by the Panthers defense as he was sacked a career-high six times. The 49ers threw for 46 net passing yards, the second-fewest allowed in Panthers history.

FEWEST NET PASSING YARDS ALLOWED / PANTHERS HISTORY

Game	Yards		
Chi. (10/10/10)	29		
at S.F. (11/10/13)	46		
Det. (9/15/02)	49		
Det. (12/21/03)	53		
Ari. (11/19/95)	62		

DEFENSE STARTS FAST

The Panthers defense has not allowed a first quarter touchdown in 13 consecutive games, the longest active streak in the NFL. The last first quarter touchdown scored against the Panthers was a 2-yard run by Peyton Hillis at Kansas City (12/2/12).

LONGEST CURRENT STREAK / NO TD ALLOWED IN FIRST QUARTER

	uaiiic
Carolina	13
New Orleans	6
Philadelphia	5
Seattle	5

The Panthers did not allow a first half touchdown in 2013 until Week Nine vs. Atlanta (11/3/13) when Tony Gonzalez hauled in a 17-yard touchdown catch with just under 2 minutes left before halftime.

The Panthers became just the second team since at least 1935, joining the 2006 Denver Broncos, to not allow a first half touchdown through the team's first seven games.

2013 CAROLINA PANTHERS DEFENSE (THROUGH 7 GAMES)

First Half TDs Allowed:	0
Total Yards/Game:	301.4
Rush Yards/Game:	79.3
Pass Yards/Game:	222.1
Total Points/Game:	13.7

2006 DENVER BRONCOS DEFENSE (THROUGH 7 GAMES)

First Half TDs Allowed: 0
Total Yards/Game: 295.6
Rush Yards/Game: 90.6
Pass Yards/Game: 205.0
Total Points/Game: 11.4



LIMITING YARDAGE

The Panthers defense has limited opposing offenses to two of the three lowest net yardage totals this season.

FEWEST TOTAL NET YARDS GAINED IN A SINGLE GAME, 2013

I LWEST TOTAL NET TANDS GAINED IN A SINGLE GAINE, 2015				
	Tot Net			
	Yards	Opponent		
Seattle (10/28/13)	135	St. Louis		
New York Giants (9/22/13)	150	<i>Carolina</i>		
San Francisco (11/10/13)	151	<i>Carolina</i>		
Jacksonville (9/8/13)	178	Kansas City		
St. Louis (9/26/13)	188	San Francisco		

BOTTLING UP THE RUN

The Panthers have allowed just one 100-yard rusher and three rushing touchdowns since Week 14 of 2012. Starting running backs are averaging 47.08 rushing yards against the Panthers during that time.

Buffalo's C.J. Spiller ran for 103 yards in Week Two of 2013. Prior to that, Kansas City's Jamaal Charles was the last back to rush for 100 or more yards against the Panthers (Week 13 of 2012; 127 yards).

RECENT RUSHING PERFORMANCES VS. CAROLINA

	100-Yard	Rush	Starting
Game	Rushers	TDs	Running Back
Atl. (12/9/12)	0	1	M. Turner, 14 yards
at S.D. (12/16/12)	0	0	R. Mathews, 22 yards
Oak. (12/23/12)	0	0	D. McFadden, 33 yards
at N.O. (12/30/12)	0	0	C. Ivory, 22 yards
Sea (9/8/13)	0	0	M. Lynch, 43 yards
at Buf. (9/15/13)	1	1	C. Spiller, 103 yards
NY-G (9/22/13)	0	0	D. Wilson, 39 yards
at Ari. (10/6/13)	0	1	R. Mendenhall, 43 yards
at Min. (10/13/13)	0	0	A. Peterson, 62 yards
St. L (10/20/13)	0	0	Z. Stacy, 53 yards
at T.B. (10/24/13)	0	0	M. James, 39 yards
Atl. (11/3/13)	0	0	S. Jackson, 57 yards
at S.F. (11/10/13)	0	0	F. Gore, 82 yards



PANTHERS PITCH A SHUTOUT

With a 38-0 victory in Week Three vs. the New York Giants (9/22/13), the Carolina Panthers tallied the sixth shutout victory in team history and first since a 34-0 victory vs. Kansas City (10/5/08).

Vs. the Giants, the Panthers tied a team record with seven sacks, registered three turnovers and held New York to 150 total net yards. The Panthers are the first team in over a decade to post a shutout victory of 38 points or more, record at least seven sacks and three turnovers, and hold an opponent to 150 total net yards in a game. The last club to accomplish the feat was the Atlanta Falcons against Carolina on November 24, 2002.

PANTHERS SHUTOUT VICTORIES

Game	Score
Tampa Bay (12/1/96)	24-0
@ New Orleans (10/19/97)	13-0
@ New York Giants (1/8/06) *	23-0
St. Louis (11/19/06)	15-0
Kansas City (10/5/08)	34-0
New York Giants (9/22/13)	<i>38-0</i>

^{*} postseason

The Panthers limited the Giants to 18 total net yards in the first half of the game, the second-fewest allowed in one half in team history behind the 14 allowed in the second half vs. Detroit (12/21/03).

FEWEST NET YARDS ALLOWED IN A HALF, PANTHERS HISTORY

'ards	Game [Half]
14	Detroit (12/21/03) [2nd Half]
18	New York Giants (9/22/13) [1st Half]
28	Kansas City (10/5/08) [1st Half]
35	Atlanta (12/9/12) [1st Half]

The defensive performance helped the Panthers to the largest margin of victory in team history.

LARGEST MARGIN OF VICTORY, PANTHERS HISTORY

Margin	Game	Score
38	New York Giants (9/22/13)	<i>38-0</i>
34	Kansas City (10/5/08)	34-0
33	@ Atlanta (1/1/06)	44-11



YOUNG GUNS

The Panthers second-ranked defense has gotten a number of contributions from young players this season. On several plays this season, the Panthers have had four or five rookies on the field at the same time.

Contributions have come from the Panthers draft choices, defensive tackles Star Lotulelei and Kawann Short and linebacker A.J. Klein, as well as undrafted players, safety Robert Lester, cornerback Melvin White and defensive end Wes Horton.

Lotulelei has started all nine games and tallied 25 tackles and one sack. Short has seen action in every game this season, making 17 tackles, 1.5 sacks, 11 quarterback pressures and recovering a fumble.

In his first eight games, Klein saw the majority of his playing time on special teams, but made his first start of the season in Week Ten at San Francisco (11/10/13) as Chase Blackburn was limited with a foot injury. Klein responded with a career-high six tackles, including his first career sack.

Lester and White have made an impact in the secondary. Lester, a three-time national champion at the University of Alabama, has started two games at safety and accounted for three takeaways. White has started three consecutive games since entering the lineup in Week Eight at Tampa Bay (10/24/13). White has 16 tackles, one forced fumble, a pass defensed and one interception on the year.

Horton has been a part of the defensive line rotation, seeing action in five games and notching two tackles and a pressure.

TAKE IT TO THE HOUSE

Drayton Florence's 38-yard interception return for a touchdown in Week Nine vs. Atlanta (11/3/13) was the Panthers second defensive touchdown of the season.

This is the second consecutive season that the Panthers have had multiple defensive scores after tying a team record with three defensive scores in 2012. Prior to 2012, the last time the Panthers had multiple defensive scores was in 2007.

The Panthers have tallied the team-record three defensive scores six times (1995, 1996, 2003, 2004, 2005, 2012).



Cornerback Drayton Florence's interception return for a touchdown in Week Nine vs. Atlanta (11/3/13) was Carolina's second defensive score of the year. The team needs one more to tie the team record.

DEFENSE STANDS STRONG IN RED ZONE

The Panthers defense has been effective against teams in the red zone through nine games in 2013, ranking third in the NFL in red zone defense. The Panthers have allowed seven touchdowns in 19 red zone possessions, a 36.8 percent touchdown percentage.

OPPONENT RED ZONE TOUCHDOWN PERCENTAGE, 2013

	RZ	RZ	RZ
Team	TD%	Drives	TD
Kansas City	23.1	13	3
Baltimore	33.3	24	8
Carolina	36.8	19	7
Detroit	41.7	24	10
Seattle	41.7	24	10

The red zone defense in 2013 is a continuing trend from 2012 when Carolina tied for ninth in goal-to-go touchdown percentage.



PICKED OFF

In 2013, the Panthers have intercepted opposing quarterbacks 13 times in 305 pass attempts faced. The team's 4.26 interception percentage is the top mark in the NFL.

2013 NFL TEAM LEADERS, % OF PASSES INTERCEPTED

		Pass	% of Passes
Team	INT	Att	Intercepted
Carolina	13	<i>305</i>	<i>4.26%</i>
Chicago	12	285	4.21%
Seattle	13	332	3.92%
Kansas City	12	325	3.69%
Denver	13	357	3.64%
Miami	12	333	3.60%
St. Louis	11	309	3.56%
Buffalo	13	367	3.54%
New England	12	343	3.50%
Arizona	12	364	3.30%

Safety Mike Mitchell and linebacker Luke Kuechly lead the Panthers with three interceptions on the year while cornerback Drayton Florence and undrafted rookie safety Robert Lester have two. Linebacker Thomas Davis and cornerbacks Melvin White and Captain Munnerlyn have one interception each. Munnerlyn's interception was returned 45 yards for a touchdown in Week Seven vs. St. Louis (10/20/13). Florence's first interception was returned 38 yards for a touchdown in Week Nine vs. Atlanta (11/3/13).

MUNNERLYN TIES INTERCEPTION RECORD

With a 45-yard interception return for a touchdown on the first play from scrimmage in Week Seven vs. St. Louis (10/20/13), cornerback Captain Munnerlyn tied Mike Minter (4 from 1997-2006) for the most interception returns for touchdowns in Panthers history. Munnerlyn's score came 21 seconds into the game, making it the second-fastest touchdown in Panthers history. The fastest touchdown in team history came on a Steve Smith kickoff return touchdown 17 seconds into the game at Minnesota (9/9/01).

PANTHERS CAREER LEADERS, INTERCEPTION RETURN TDs

Player	Int	Seasons
Captain Munnerlyn	4	<i>2009-13</i>
Mike Minter	4	1997-2006
Eric Davis	2	1996-2000
Chris Gamble	2	2004-
Richard Marshall	2	2006-10
Julius Peppers	2	2002-09

Munnerlyn tallied his first interception return for a touchdown in 2010 and since then, his four interception reutrn touchdowns are tied for second in the NFL. Teammate Drayton Florence, who returned an interception for a touchdown in Week Nine vs. Atlanta (11/3/13) is tied for fourth with three interceptions since 2010.

NFL LEADERS, INTERCEPTION RETURN TOUCHDOWNS, 2010-13

Player	TDs	Seasons
Charles Tillman, Chi.	5	2010-13
Captain Munnerlyn, Car.	4	<i>2010-13</i>
Aquib Talib, N.E.	4	2010-13
Darius Butler, Ind.	3	2010-13
Drayton Florence, Car.	3	<i>2010-13</i>
DeAngelo Hall, Was.	3	2010-13
Janoris Jenkins, St.L	3	2012-13
Tim Jennings, Chi.	3	2010-13
D. Rodgers-Cromartie, Den.	3	2010-13
Major Wright, Chi.	3	2010-13

Last season, Munnerlyn returned two interceptions for touchdowns, joining Eric Davis (2 in 1998) and Mike Minter (2 in 2003) as the only players in team history to have multiple interception returns for touchdowns in a single season.



Cornerback Captain Munnerlyn's interception return for a touchdown vs. St. Louis (10/20/13) was his team-record-tying fourth interception return for a touchdown.

MITCHELL MAKING AN IMPACT

Safety Mike Mitchell joined the Panthers in the offseason after spending the first four years of his career with the Oakland Raiders. With the Panthers, Mitchell has started seven of eight games played and is tied for the team lead with three interceptions. He has added 2.5 sacks and two forced fumbles. He is the only player in the NFL with 3+ interceptions (3), 2+ sacks (2.5) & 2+ forced fumbles (2)

Mitchell established a new career high with two interceptions of quarterback Matt Cassel as the Panthers earned a 35-10 victory over Minnesota in Week Six (10/13/13).

Mitchell's three interceptions this season surpass his total of two in his four seasons with the Oakland Raiders (2009-12). He has started seven games this season for the Panthers third-ranked defense after starting nine games in the previous four years.

MIKE MITCHELL CAREER COMPARISON

Uakiand Kaiders (2009-12)						
GP/GS	Tkl	Sks	Int	PD	FF	FR
61/9	145	3.5	2	11	1	2

Carolina Panthers (2013)

GP/GS	Tkl	Sks	Int	PD	FF	FR
8/7	42	2.5	3	1	2	0



Mike Mitchell had the first multi-interception game of his career in Week Six at Minnesota (10/13/13), picking off quarterback Matt Cassel twice.

PANTHERS TIE SACK RECORD

In Week Three vs. the New York Giants (9/22/13), the Panthers sacked quarterback Eli Manning seven times, tying the team record for sacks in a game.

Greg Hardy (career-high 3.0 sacks), Thomas Davis (1.0), Charles Johnson (1.0), Star Lotulelei (1.0) and Kawann Short (1.0) victimized Manning as the Panthers tallied seven sacks for the second time in as many seasons. The team last recorded seven sacks at Atlanta (9/30/12).

The Panthers have recorded seven sacks against an opponent seven times.

DAVIS EARNS PLAYER OF THE WEEK

Linebacker Thomas Davis was named NFC Defensive Player of the Week for Week Six after his performance at Minnesota (10/13/13).

Davis, who has come back from three ACL surgeries, had a game-high 10 tackles, a career-best two sacks and a pass defensed in the Panthers' 35-10 win at Minnesota. One of the team's defensive captains, Davis led a unit that limited the Vikings to 10 points, 18.8 points below Minnesota's average (28.8 entering the game). The Panthers held the Vikings to 75 rushing yards and 290 total net yards. Minnesota entered the game averaging 126.8 rushing yards per game and 350.5 total net yards per game.

In his ninth year from Georgia, this is Davis' first career Player of the Week Award. Davis is the sixth linebacker in franchise history to be named Defensive Player of the Week. He joins Sam Mills (Week 7, 1995), Kevin Greene (Week 9, 1999), Dan Morgan (Week 14, 2004), Jon Beason (Week 16, 2009) and Luke Kuechly (Week 14, 2012).



Thomas Davis earned his first career Player of the Week award for his performance at Minnesota (10/13/13)

DAVIS PERFORMING AT HIGH LEVEL

Linebacker Thomas Davis is the Panthers second-leading tacl; er with 83 tackles in 2013. He has added one interception, one forced fumble and three sacks — his highest total since 2008. At his current pace, Davis would finish the season with a career-high 147 tackles.

He earned NFC Player of the Week honors as he helped the Panthers to a 35-10 victory over the Minnesota Vikings in Week Six (10/13/13). He tallied 10 tackles and a career-high 2.0 sacks. The game marked Davis's first multi-sack performance since 2006 when Davis had 1.5 at St. Louis (11/19/06).

Davis, a defensive captain, has been performing at a high level since his return from three surgical reconstructions of the anterior cruciate ligament in his right knee. The surgeries forced him to miss much of the 2009, 2010 and 2011 seasons before returning to play in 15 games with 12 starts in 2012. Davis is the first known NFL player to return to action following three ACL surgeries on the same knee.

Davis has made 21 consecutive starts beginning in Week Five of 2012 vs. Seattle (10/7/12). During that time, Davis is averaging 9.19 tackles per game (193 tackles). He has nine double-digit tackle games in that span.

With a season-high 14 tackles vs. Seattle (9/8/13) in Week One, Davis moved into third place on the Panthers all-time tackles list, surpassing Chris Gamble's 558 tackles from 2004-12.

Davis has started all nine games in 2013 and his 83 tackles this season, give him 634 for his career.

PANTHERS CAREER LEADERS, TACKLES

Player	Tackles	Seasons
Mike Minter	953	1997-2006
Jon Beason	701	2007-13
Thomas Davis	<i>634</i>	<i>2005-13</i>
Chris Gamble	558	2004-12



Panthers linebacker Thomas Davis has 634 tackles, the third-most in Panthers history, despite missing most of the 2009, 2010 and 2011 seasons due to three reconstructive knee surgeries.

WHAT THEY'RE SAYING ABOUT KUECHLY

Praise for second-year linebacker Luke Kuechly has come from his coaches, teammates and members of the media this season.

Panthers head coach Ron Rivera:

I really do believe he has an opportunity to be one of the really good ones. He has to stay healthy first and foremost and continue to develop as a linebacker. There's a lot of things that we do in our defense that give opportunities to our linebackers to make plays and a lot of it starts up front. If you ask Luke about it, he'll talk about his front four that are in front of him, and the two linebackers next to him and the safeties behind him. He's a very humble young man, so I'll do it for him and tell you that he has an opportunity to ascend. And if he continues to grow, we'll most certainly be talking about him in the same way as those great linebackers.

Panthers quarterback Cam Newton:

I've always been a huge fan of Luke [Kuechly]. I know what a competitor he is and how hard he works. He's only reached the tip of the iceberg.

Jon Gruden, former NFL coach and current Monday Night Football analyst:

Kuechly's a (beast), isn't he? You lose (Brian) Urlacher. You lose Ray Lewis. Someone's got to take the torch. He's got the torch. I saw him on film...He's really something. You loved him coming out of Boston College. You can't put the projector down and take three or four steps without saying, "Who the heck is that guy?"

Doug Farrar, Sports Illustrated NFL writer:

tremendous tackler.

When [Kuechly]'s on, he's nearly unstoppable. He's the best of the league's new wave of 360-degree linebackers — just as adept in coverage as he is running opponents down in space.

Mike Mayock, former NFL player and current NFL Network analyst: What usually knocks inside linebackers down is their inability to stay on the field for three plays. I think he's the best pure zone drop pass linebacker I've ever seen on tape.

Brian Billick, former NFL coach and current FOX Sports analyst: In my opinion, he is the best cover linebacker in the entire NFL, and that diversity makes him an invaluable asset.

Matt Williamson, former NFL scout and current ESPN.com writer: Luke Kuechly, last year's defensive rookie of the year, has already emerged as one of the league's truly elite linebackers and this is his 4-3 defense. Comparisons to greats such as Patrick Willis and Ray Lewis are not too far-fetched in terms of expectations for Kuechly's career, as he simply excels in all areas of playing the position. Kuechly is a great blitzer, rarely takes a false first step to the ball and is a

KUECHLY IS MAN IN THE MIDDLE



Luke Kuechly

Second-year player Luke Kuechly has been the Panthers starting middle line-backer for 23 weeks, taking over the position in Week Five of 2012. During that time period, the Panthers defense ranks second in the NFL in total defense (300.2 yards per game), second in rushing defense (93.3) and fourth in passing defense (206.9). That is a marked improvement from the defense's standings over the 23-week period prior to

Kuechly's move to the middle (Week 16 of 2010 to Week Four of 2012) as the Panthers ranked 27th in total defense (380.8), 24th in rushing defense (129.4) and 26th in passing defense (251.4).

PANTHERS DEFENSIVE RANKINGS Week 16, 2010 through Week 4, 2012:

	Rank	Avg.
Yds/Game	27th	380.8
Rush Yds/Game	24th	129.4
Pass Yds/Game	26th	251.4

Since Week 5, 2012 (Kuechly at MLB):

	Rank	Avg.	Change
Yds/Game	2nd	300.2	-80.6
Rush Yds/Game	2nd	93.3	-36.1
Pass Yds/Game	4th	206.9	-44.5

Since moving to the middle, Kuechly has been on the field for nearly every play for the Panthers defense, playing in 1,298 of a possible 1,320 snaps (98.3%), only coming off the field for the final five snaps of the team's 38-0 victory over the New York Giants in Week Three (9/22/13), the final 12 snaps of the team's 35-10 victory over the Minnesota Vikings in Week Six (10/13/13) and five snaps in 34-10 win over the Atlanta Falcons in Week Nine (11/3/13).

Kuechly played all 769 of the Panthers defensive snaps in the final 12 games of the 2012 season and has seen action in 529 of the Panthers 551 defensive snaps in 2013.

In 21 career games in the middle, Kuechly had averaged 12.5 tackles per game (263), recorded two sacks, five interceptions, six passes defensed and three fumble recoveries (based on coaches' film review).

In 2012, Kuechly's first game in the middle came vs. Seattle in Week Five (10/7/12). After ranking 24th in the NFL in total defense after four weeks, the Panthers improved to 10th by the end of the season with Kuechly in the middle. The Carolina defense finished in the top 10 for the first time since 2009.

TACKLING MACHINE

In 2012, linebacker Luke Kuechly earned Defensive Rookie of the Year honors after tallying a league-leading 164 tackles (based on press box statistics) to become the first rookie since San Francisco's Patrick Willis in 2007 to lead the NFL in tackles.

Since entering the NFL in 2012, press box crews have credited Kuechly with 239 tackles, the most in the NFL.

NFL TACKLE LEADERS, 2012-13 (Press Box Statistics)

Player	Tot	Sol	Ast
Luke Kuechly, Car.	239	148	91
Vontez Burfict, Cin.	229	139	90
Chad Greenway, Min.*	228	150	78
Paul Posluszny, Jac.	227	174	53
Jerrell Freeman, Ind.	220	140	80
*2012 Pro Rowl selection			

Using tackle totals from coaches' film review, Kuechly tallied a franchise-record 205 tackles in 2012 and has continued to rack up tackles in 2013. Through nine games, he leads the team with 90 tackles. He has also snared three interceptions this season.



Linebacker Luke Kuechly has 228 tackles since 2012 (according to press box stats), the most in the NFL during that time.

LOTULELEI PROVIDING EARLY RETURNS



Panthers defensive tackle Star Lotulelei, the 14th overall pick in the 2013 NFL Draft, has been impressive in the early part of the 2013 season.

Lotulelei has started all nine games for a Panthers defense that ranks second in the NFL against the run. Lotulelei has produced 25 tackles, including one sack, and seven quarterback pressures.

Star Lotulelei

His first career sack came in Week Three vs. the New York Giants (9/22/13) as the

Panthers tied a team record with seven sacks and shutout the Giants 38-0, the Panthers first shutout victory since 2008.

Loutlelei played three seasons at Utah after playing one year at Snow College, a junior college in Ephraim, Utah. In his senior season, Lotulelei talled five sacks and ranked second in the nation with four fumble recoveries to go along with three forced fumbles as he became one of three defensive lineman in Utah history to earn All-America honors.

WHAT THEY'RE SAYING ABOUT STAR

Praise for rookie defensive tackle Star Lotulelei has come from his coaches, teammates and members of the media this season.

Panthers defensive end Greg Hardy:

He's not a star; He's a superstar. And this superstar is a beast. I see some crazy things for his future. When and if he does keep developing, he's going to be unstoppable.

Kevin Weidl, ESPN.com / Scouts, Inc.:

The Panthers have received a strong early return for Lotulelei...[He] has made his presence felt on the interior. Lotulelei has been stout defending the run and has created disruption in the backfield while also showing impressive range.

Panthers head coach Ron Rivera:

He's a young guy that's learning to be a pro and learning very quickly. And he's taking it upon himself to get it done. That's the beautiful nature of who he is.

He may not have as many sacks, but how many times did he take on a double-team? How many times did he absorb it, and all of a sudden Luke [Kuechly] or Thomas Davis is in the crease making the tackle? The thing that I really like about him is his first explosive step. If he gets vertical into the crease and penetrates, he's going to be disruptive and make the play. If he doesn't make the play, he's going to allow Luke to make it or Thomas or our safeties coming down in the box.

Matt Williamson, former NFL scout and current ESPN.com writer:

The Panthers could have back-to-back defensive rookies of the year, as Star Lotulelei is playing as well as any rookie in the league on that side of the ball. Lotulelei is a big, powerful player who frees up everyone around him but also shows penetration skills.

HARDY WINS PLAYER OF THE WEEK

Defensive end Greg Hardy was named NFC Defensive Player of the Week for Week Three after his performance vs. the New York Giants (9/22/13).

Hardy tied a career high with three sacks in the Panthers' 38-0 win over the New York Giants, the team's first shutout since 2008. Carolina tied a the single-game club record with seven sacks. Hardy previously recorded 3.0 sacks at Chicago (10/28/12).

Hardy also had a team-high eight tackles. Five of his eight tackles (including three sacks) were behind the line of scrimmage for a total of minus-22 yards.

In his fourth year from Ole Miss, this is Hardy's first career Player of the Week Award. He is the first Panthers defensive end to be honored since Julius Peppers (Week 8, 2009). Hardy joins Peppers (three) and Mike Rucker (two) as the only defensive ends in franchise history to be named Defensive Player of the Week.



Defensive end Greg Hardy was named NFC Defensive Player of the Week for his three-sack performance vs. the New York Giants (9/22/13).

HARDY PART OF SELECT GROUP



Defensive end Greg Hardy produced a career-high 11.0 sacks in 2012 to become just the sixth player in Panthers history to post a double-digit sack season, joining Kevin Greene, Lamar Lathon, Julius Peppers, Mike Rucker and Charles Johnson.

Greg Hardy

PANTHERS WITH 10+ SACKS IN A SEASON

Player Years with 10+ sacks Kevin Greene 1996 (14.5); 1998 (15); 1999 (12)

Nevill Greene 1990 (14.5); 1990 (19); 1999 (12)

Lamar Lathon 1996 (13.5)

Julius Peppers 2002 (12); 2004 (11); 2005 (10.5);

2006 (13); 2008 (14.5); 2009 (10.5)

Mike Rucker 2002 (10); 2003 (12) Charles Johnson 2010 (11.5); 2012 (12.5)

Greg Hardy 2012 (11.0)

Hardy can distinguish himself even more by reaching double-digit sacks again in 2013. Hardy ranks second on the team this season with five sacks and needs five more sacks this season to become the fifth player in Panthers history to record multiple seasons of 10 or more sacks.

PRESSURE RISING

One season after ranking ninth in the NFL in sacks per pass play (6.57%), the Panthers have kept the pressure up on opposing quarterbacks as the team is fifth in sacks per pass play in 2013. The Panthers have sacked opponents 29 times in 334 passing plays (8.68%).

2013 NFL TEAM LEADERS, SACKS PER PASS PLAY

		Pass	Sacks Per
Team	Sacks	Plays	Pass Play
Kansas City	36	361	9.97%
St. Louis	32	341	9.38%
New Orleans	29	318	9.12%
Baltimore	32	351	9.11%
Carolina	29	334	<i>8.68%</i>
Seattle	31	363	8.54%
Buffalo	33	400	8.25%
Green Bay	27	330	8.18%
Cleveland	31	382	8.12%
Tennessee	25	313	7.99%

SACK ARTISTS

Defensive ends Charles Johnson and Greg Hardy have become one of the best pass rushing duos in the NFL in recent years. This season, Johnson (8.5) and Hardy (5.0) are first and second in sacks for the Panthers.

In 2012, Johnson (12.5) and Hardy (11.0) became the first pair of Panthers with double-digit sacks since 2002 and made the Panthers one of five teams in the NFL with two players that had at least 10 sacks, joining Cincinnati, Dallas, Denver and St. Louis.

TEAMS WITH TWO PLAYERS WITH 10 OR MORE SACKS IN 2012

leam	Players (Sacks)
Denver	Von Miller (18.5) & Elvis Dumervil (11.0)
Cincinnati	Geno Atkins (12.5) & Michael Johnson (11.5)
Carolina	Charles Johnson (12.5) & Greg Hardy (11.0)
Dallas	DeMarcus Ware (11.5) & Anthony Spencer (11.0)
St Louis	Chris Long (11.5) & Robert Quinn (10.5)



Defensive ends Greg Hardy and Charles Johnson teamed up to provide 23.5 sacks in 2012 as both had double-digit sack totals.

KNOCK IT LOOSE

Defensive end Charles Johnson made an impact in Week One of the 2013 regular season vs. Seattle (9/8/13), when he made a strip-sack of quarterback Russell Wilson with the Seahawks threatening to score inside the Panthers 15-yard line.

Johnson's forced fumble vs. Seattle was the 14th of his career, tying him with Mike Rucker (1999-2007) for third place in team history. Johnson needs two more foced fumbles this season to tie Mike Minter (16, 1997-2006) for the second-most in team history.

PANTHERS CAREER LEADERS, FORCED FUMBLES

FF	Seasons
29	2002-09
16	1997-2006
14	<i>2007-13</i>
14	1999-2007
	29 16 14

Johnson showed a knack for getting the ball loose last season. In addition to his 12.5 sacks, Johnson also finished second in the NFL with seven forced fumbles.

The seven forced fumbles tied for second-most in Panthers history (Mark Fields, 2002) behind the eight by Chris Harris in 2007.

JOHNSON JOINS PANTHERS SACK LEADERS



With 1.5 sacks of quarterback Colin Kaepernick in Week Ten at San Francisco (11/10/13), Charles Johnson pushed his season total to 8.5, second-most in the NFC and tied for seventh in the NFL. He has 21 sacks in his past 22 games.

With one more half-sack, Johnson can become the first player in franchise history to record at least nine sacks in four consecutive years.

Charles Johnson

Johnson has 51.5 career sacks, third-most

in Panthers history. He has been the Panthers leader in sacks in each of the last four seasons (2009-12) and has produced 38 sacks in his past 47 games.

Since becoming a full-time starter in 2010, Johnson's 41.5 sacks are sixth in the NFL.


PANTHERS CAREER SACK LEADERS

Player	Sacks	Seasons
Julius Peppers	81.0	2002-09
Mike Rucker	55.5	1999-2007
Charles Johnson	<i>51.5</i>	<i>2007-13</i>
Kevin Greene	41.5	1996, 1998-99

Johnson is just the fourth player in team history with multiple double-digit sack seasons (Kevin Greene, Julius Peppers, Mike Rucker).

PANTHERS WITH 10+ SACKS IN MULTIPLE SEASONS

Player	Years with 10+ sacks
Kevin Greene	1996 (14.5); 1998 (15); 1999 (12.0)
Julius Peppers	2002 (12.0); 2004 (11.0); 2005 (10.5);
	2006 (13.0); 2008 (14.5); 2009 (10.5)
Mike Rucker	2002 (10.0); 2003 (12.0)
011 1-1	0010 (11 5) 0010 (10 5)



GOOD RETURNS FROM GINN

This season, Ted Ginn, Jr. ranks ninth in punt return average (11.0) and 12th in kickoff return average (24.2). While it is still early in the season. Ginn has a chance to be one of the best for the Panthers. The last time the Panthers had a kickoff returner finish the season in the top 10 was in 2001 when Steve Smith finished second with a 25.6-yard average. The last Panthers punt returner to rank in the top 10 was Mark Jones in 2008 who finished seventh with an 11.4vard average.

Since entering the NFL in 2007, Ginn's 7,335 combined kick return vards stand fourth in the NFL. He has returned six of those kicks for touchdowns.

COMBINED KICK RETURN YARDAGE LEADERS, 2007-13

Player	Tot Yds	Punt Yds	KO Yds	Tot Ret T
Josh Cribbs, NY-J	9,862	2,152	7,710	9
Darren Sproles, N.O.	8,171	1,446	6,725	5
Leon Washington, N.E.	7,826	1,571	6,255	8
Ted Ginn, Jr., Car.	<i>7,335</i>	1,590	<i>5,745</i>	6
Devin Hester, Chi.	6,903	2,544	4,359	13

Ginn has consistently ranked among the League's leading punt and kickoff return men. In each of the last three seasons, Ginn has stood third or higher in the NFC in punt return average. His 10.97-yard career punt return average ranks sixth in the NFL among active players.

NFL PUNT RETURN LEADERS, ACTIVE PLAYERS

Player	PR Avg.	Returns	Yards	TDs
Julian Edelman, N.E.	12.67	98	1,242	3
Devin Hester, Chi.	12.23	257	3,144	13
Santana Moss, Was.	11.30	113	1,277	3
Josh Cribbs, NY-J	11.04	200	2,208	3
Patrick Peterson, Ari.	10.99	115	1,264	4
Ted Ginn, Jr., Car.	10.97	145	1,590	3
Eddie Royal, S.D.	10.71	99	1,060	2
DeSean Jackson, Phi.	10.52	120	1,262	4
Danny Amendola, N.E.	10.49	89	934	0
Eric Weems, Chi.	10.45	78	815	1



GANO GETTING HIS KICKS



Kicker Graham Gano has converted 13 of 14 field goal attempts and all 25 PAT tries. Gano has converted all five of his field goal attempts from 50+ yards, establishing a franchise record for most 50-yard field goals made in a season. Gano's 55-yard field goal vs. the Atlanta Falcons (11/03/13) tied John Kasav's field goal vs. San Francisco (10/24/10) for the second-longest in team history.

PANTHERS SEASON LEADERS, 50+ YARD FIELD GOALS

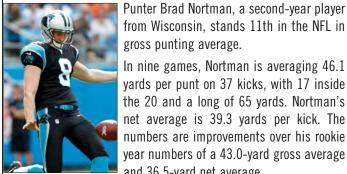
Player	FG	Seasons
Graham Gano	5	2013
John Kasay	4	2006
John Kasay	4	1998

In addition, Gano's strong leg has been a weapon for the Panthers in the field position game. Thirty-seven of Gano's 46 kickoffs have resulted in touchbacks. His 80.4 touchback percentage is the top mark in the NFL this season.

2013 NFL LEADERS. TOUCHBACK PERCENTAGE

Player	KO s	TBs	TB%
Graham Gano, Car.	46	<i>37</i>	<i>80.4</i>
Matt Bosher, Atl.	37	29	78.4
Matt Prater, Den.	67	51	76.1
Stephen Gostkowski, N.E.	54	38	70.4
Justin Tucker, Bal.	45	31	68.9

NORTMAN GETTING HIS KICKS



from Wisconsin, stands 11th in the NFL in gross punting average.

In nine games, Nortman is averaging 46.1 yards per punt on 37 kicks, with 17 inside the 20 and a long of 65 yards. Nortman's net average is 39.3 yards per kick. The numbers are improvements over his rookie year numbers of a 43.0-yard gross average and 36.5-yard net average.

GROSS PUNTING AVERAGE LEADERS, 2013

Player	Avg.	No	Yards	In20	Lg	Net
Brandon Fields, Mia.	49.1	48	2,356	16	66	42.6
Shane Lechler, Hou.	48.7	43	2,096	20	65	39.3
Andy Lee, S.F.	48.6	47	2,285	13	62	42.0
Marquette King, Oak.	48.6	53	2,574	12	66	40.2
Sam Martin, Det.	48.1	41	1,972	11	72	42.3
Matt Bosher, Atl.	47.8	37	1,768	11	63	42.2
Pat McAfee, Ind.	46.6	41	1,909	15	60	38.8
Ryan Allen, N.E.	46.4	49	2,273	16	65	39.9
Bryan Anger, Jac.	46.3	54	2,502	15	61	40.9
Shawn Powell, Buf.	46.1	35	1,613	10	66	35.2
Brad Nortman, Car.	46.1	<i>37</i>	1,705	17	<i>65</i>	39.3

CAROLINA ON MY MIND

The Carolina Panthers roster and coaching staff have a distinctive local feel. Three coaches and four players either hailed from North or

South Carolina or played collegiately in the Carolinas.

Coaches with ties to the Carolinas (3)
Player/Coach Position

Joe Kenn Strength and Conditioning

Ricky Proehl Wide Receivers

Steve Wilks Secondary / Pass Defense Coordinator

Hometown/College

Wake Forest University Wake Forest University

Appalachian State

Players with ties to the Carolinas (4)

Player/Coach Position Hometown/College

Captain Munnerlyn Cornerback University of South Carolina

Josh Norman Cornerback Greenwood, S.C. / Coastal Carolina University

Mike Tolbert Fullback Coastal Carolina University

Travelle Wharton Guard Fountain Inn, S.C. / University of South Carolina

ROSTER RUNDOWN

Here's a look at Carolina's active roster entering this week's contest vs. the New England Patriots.

Rookies and first-year players 11
Players with three years or less NFL experience 25
Players age 30 or older 13
Players drafted by Carolina 20
Average age 26.9

Other roster notables

Original Draftees 19-Alexander, Barner, Davis, Gross, Hangartner, Hardy, Johnson,

Kalil, Klein, Kuechly, LaFell, Lotulelei, Munnerlyn, Newton, Norman,

Nortman, Short, S. Smith, Wharton, D. Williams.

2013 Draftees 4-Barner, Klein, Lotulelei, Short
Oldest Player on roster Steve Smith - 34 years old (05/12/79)

Youngest Player on roster A.J. Klein - 22 years old (7/30/91)

Most experience 13 seasons - Steve Smith Tallest player(s) on roster Derek Anderson - 6' 6'' Shortest player(s) on roster Captain Munnerlyn - 5' 8''

The college that is represented the most:

Four schools with three players - Georgia, Oregon, Oregon State, Utah

Players not from FBS schools 6-Drayton Florence (Tuskegee), Brian Folkerts (Washburn), Josh

Norman (Coastal Carolina), Jordan Senn (Portland State), Mike Tolbert (Coastal Carolina), Jason Williams (Western Illinois).

CAROLINA PANTHERS 2013 TRANSACTIONS

16-Jan	G	Justin Wells	Future Signing	28-Aug	WR	Joe Adams	Placed on Injured Reserve
7-Feb	DT	Colin Cole	Free Agent Signing	28-Aug	DT	Frank Kearse	Placed on Injured Reserve
14-Feb	WR	James Shaw	Free Agent Signing	31-Aug	WR	Brenton Bersin	Waived
1-Mar	DT CB	Ron Edwards	Released	31-Aug	Ţ	Patrick Brown	Released
8-Mar 11-Mar	LB	Chris Gamble Jordan Senn	Released Extension Signing	31-Aug 31-Aug	S T	D.J. Campbell Garrett Chisolm	Waived/Injured Waived
11-Mai 12-Mar	LB	James Anderson	Released	31-Aug	QB	Jimmy Clausen	Waived/Injured
14-Mar	CB	Dryaton Florence	Unrestricted Free Agent Signing (DET)	31-Aug 31-Aug	TE	Dominique Curry	Waived
14-Mar	QB	Derek Anderson	United Fiet Agent Do Signing	31-Aug 31-Aug	CB	Drayton Florence	Released
18-Mar	TE	Ben Hartsock	Unrestricted Free Agent Re-Signing Unrestricted Free Agent Re-Signing	31-Aug 31-Aug	DT	Sione Fua	Waived
20-Mar	CB	D.J. Moore	Unrestricted Free Agent Re-Signing Unrestricted Free Agent Signing (CHI)	31-Aug	WR	David Gettis	Waived/Injured
21-Mar	S	Mike Mitchell	Unrestricted Free Agent Signing (OAK)	31-Aug	G	Hayworth Hicks	Waived
21-Mar	CB	Captain Munnerlyn	Unrestricted Free Agent Signing (OAK)	31-Aug	LB	Doug Hogue	Waived
22-Mar	WR	Ted Ginn Jr.	Unrestricted Free Agent Signing (SF)	31-Aug	WR	Taulib Ikharo	Waived
26-Mar	T	Jordan Gross	Extension Signing	31-Aug	LB	Ben Jacobs	Waived
27-Mar	DT	Dwan Edwards	Unrestricted Free Agent Re-Signing	31-Aug	S	Robert Lester	Waived
2-Apr	LB	Chase Blackburn	Unrestricted Free Agent Signing (NYG)	31-Aug	Ğ	Tori Mobley	Waived
10-Apr	WR	Domenik Hixon	Unrestricted Free Agent Signing (NYG)	31-Aug	Τ̈́Ε	Zack Pianalto	Waived
16-Apr	LB	Kenny Onatolu	Released	31-Aug	RB	Tauren Poole	Waived
25-Apr	DT	Star Lotulelei	Drafted (1)	31-Aug	DE	Craig Roh	Waived
26-Apr	DT	Kawann Short	Drafted (2)	31-Aug	S	Anderson Russell	Waived/Injured
27-Apr	G	Edmund Kugbila	Drafted (4)	31-Aug	WR	James Shaw	Waived
27-Apr	LB	A.J. Klein	Drafted (5)	31-Aug	DT	Casey Walker	Waived
27-Apr	RB	Kenjon Barner	Drafted (6)	31-Aug	LB	Jason Williams	Released
29-Apr	TE	Brandon Williams	Free Agent Signing	1-Sep	WR	Brenton Berson	Practice Squad Signing
7-May	K	John Kasay	Free Agent Signing	1-Sep	LB	Ben Jacobs	Practice Squad Signing
8-May	K	John Kasay	Retired	1-Sep	S	Robert Lester	Practice Squad Signing
10-May	QB	Colby Cameron	Undrafted rookie signing	1-Sep	RB	Tauren Poole	Practice Squad Signing
10-May	WR	Trey Diller	Undrafted rookie signing	1-Sep	DE	Craig Roh	Practice Squad Signing
10-May	DE	Wes Horton	Undrafted rookie signing	1-Sep	S	D.J. Čampbell	Placed on Injured Reserve
10-May	LB	Damario Jeffery	Undrafted rookie signing	1-Sep	QB	Jimmy Clausen	Placed on Injured Reserve
10-May	G	Robert Jones	Undrafted rookie signing	1-Sep	WR	David Gettis	Placed on Injured Reserve
10-May	S	Robert Lester	Undrafted rookie signing	1-Sep	S	Anderson Russell	Placed on Injured Reserve
10-May	K	Morgan Lineberry	Undrafted rookie signing	2-Sep	S	Haruki Nakamura	Placed on Injured Reserve
10-May	G	Tori Mobley	Undrafted rookie signing	2-Sep	S	Quintin Mikell	Free Agent Signing
10-May	DE	Craig Roh	Undrafted rookie signing	4-Sep	G	Garth Gerhart	Practice Squad Signing
10-May	DT	Casey Walker	Undrafted rookie signing	4-Sep	WR	Joe Adams	Waived from Injured Reserve; injury settlement
10-May	CB	Melvin White	Undrafted rookie signing	4-Sep	DT	Frank Kearse	Waived from Injured Reserve; injury settlement
10-May 13-May	FB WR	Michael Zordich Trey Diller	Undrafted rookie signing Waived	4-Sep 6-Sep	S WR	Haruki Nakamura David Gettis	Released from Injured Reserve; injury settlement Waived from Injured Reserve; injury settlement
13-May	LB	Damario Jeffery	Waived	6-Sep	S	Anderson Russell	Waived from Injured Reserve; injury settlement
13-May	DE	Thomas Keiser	Waived	9-Sep	S	D.J. Campbell	Waived from Injured Reserve; injury settlement
13-May	G	Zack Williams	Waived	17-Sep	S	Charles Godfrey	Placed on Injured Reserve
13-May	WR	Brenton Bersin	Free Agent Signing	17-Sep 17-Sep	S	Robert Lester	Signed to the active roster from the practice squad
13-May	TE	Logan Brock	Free Agent Signing	17-3ep 18-Sep	CB	Greg Gatson	Practice Squad Signing
13-May	C	Brian Folkerts	Free Agent Signing	18-Sep	CB	De'Andre Presley	Practice Squad Signing Practice Squad Signing
13-May	DT	Linden Gaydosh	Undrafted rookie signing	18-Sep	WR	James Shaw	Terminated from practice squad
13-May	WR	Taulib Ikharo	Free Agent Signing	19-Sep	CB	Drayton Florence	Free Agent Signing
13-May	LB	Ben Jacobs	Free Agent Signing	19-Sep	CB	Brian Folkerts	Waived
13-May	DE	Louis Nzegwu	Free Agent Signing	21-Sep	CB	Greg Gatson	Terminated from practice squad
13-May	WR	R.J. Webb	Free Agent Signing	21-Sep	Ċ	Brian Folkerts	Practice Squad Signing
15-May	P	Jordan Gay	Undrafted rookie signing	2-0ct	WR	Cordell Roberson	Practice Squad Signing
22-May	TE	Logan Brock	Waived/Injured	2-0ct	RB	Tauren Poole	Placed on Practice Squad/Injured
22-May	LB	Ryan Rau	Claimed off Waivers (CLE)	4-0ct	LB	Jon Beason	Traded to New York Giants for late-round
29-May	T	Patrick Brown	Free Agent Signing				draft choice
29-May	G	Robert Jones	Waived	5-0ct	LB	Ben Jacobs	Free Agent Signing
19-Jun	WR	R.J. Webb	Waived/Injured	7-0ct	LB	Ben Jacobs	Waived
19-Jun	WR	Dale Moss	Free Agent Signing	8-0ct	WR	Armanti Edwards	Waived
20-Jun	WR	R.J. Webb	Placed on Injured Reserve	8-0ct	WR	Cordell Roberson	Terminated from practice squad
22-Jul	C/G	Thomas Austin	Waived	8-0ct	WR	Toney Clemons	Practice Squad Signing
22-Jul	WR	Lamont Bryant	Declared non-football injury	9-0ct	LB	Jeff Tarpinian	Practice Squad Signing
24-Jul	WR	Lamont Bryant	Waived	9-0ct	WR	Marvin McNutt	Free Agent Signing
24-Jul	Ţ	Garrett Chisolm	Free Agent Signing	9-0ct	LB	Ben Jacobs	Practice Squad Signing
24-Jul 25-Jul	TE RB	Dominique Curry	Free Agent Signing Declared physically unable to perform	9-0ct 16-0ct	C LB	Brian Folkerts Jason Williams	Free Agent Signing Free Agent Signing
25-Jul 30-Jul		Jonathan Stewart Nelson Rosario	Waived	16-0ct 16-0ct	G	Amini Silatolu	Placed on Injured Reserve
30-Jul 30-Jul	TE TE	Zack Pianalto	Free Agent Signing	21-0ct	ն LB	Jeff Tarpinian	Terminated from practice squad
1-Aug	G	Geoff Hangartner	Released	21-0ct 21-0ct	CB	D.J. Moore	Released
2-Aug	DT	Linden Gaydosh	Waived/Injured	21-0ct 21-0ct	T	Andrew McDonald	Practice Squad Signing
2-Aug 2-Aug	G	Chris Scott	Free Agent Signing	21-0ct 21-0ct	WR	Tavarres King	Claimed off Waivers (DEN)
2-Aug 2-Aug	S	Ricardo Silva	Claimed off Waivers (DET)	21-0ct 22-0ct	RB	Jonathan Stewart	Returned to practice
3-Aug	DT	Linden Gaydosh	Placed on Injured Reserve	29-0ct	DT	Casey Walker	Terminated from practice squad
24-Aug	QB	Colby Cameron	Waived	29-0ct	QB	Matt Blanchard	Practice Squad Signing
24-Aug	P	Jordan Gay	Waived	2-Nov	RB	Jonathan Stewart	Activated from Physically Unable to Perform
24-Aug	CB	Nick Hixson	Waived	2-Nov	RB	Armond Smith	Waived
24-Aug	K	Morgan Lineberry	Waived	5-Nov	C/G	Jeff Byers	Placed on Injured Reserve
24-Aug	WR	Dale Moss	Waived	5-Nov	G/C	Geoff Hangartner	Free Agent Signing
24-Aug	DE	Louis Nzegwu	Waived			-	-
24-Aug	LB	Ryan Rau	Waived				
24-Aug	S	Ricardo Silva	Waived				
24-Aug	G	Justin Wells	Waived				
24-Aug	Ţ	Bruce Campbell	Placed on Injured Reserve				
24-Aug	WR	Kealoha Pilares	Placed on Injured Reserve				
24-Aug	FB	Michael Zordich	Placed on Injured Reserve				
26-Aug	G	Travelle Wharton	Free Agent Signing				
27-Aug	RB	Jonathan Stewart	Declared physically unable to perform				
27-Aug 27-Aug	WR DT	Joe Adams Frank Kearse	Waived/Injured Waived/Injured				
27-Aug 27-Aug	G	Edmund Kugbila	Placed on Injured Reserve				
∠1-nug	u	Lumuna Nuguna	riadea on injuica Nescive				

CAROLINA PANTHERS UNOFFICIAL DEPTH CHART

OFFENSE

WR LT	89 Steve Smith 69 Jordan Gross	87 Domenik Hixon 78 Nate Chandler	15 Marvin McNutt	
LG	70 Travelle Wharton	63 Geoff Hangartner	72 Sione Fua	
С	67 Ryan Kalil	64 Brian Folkerts	63 Geoff Hangartner	
RG	75 Chris Scott	78 Nate Chandler	63 Geoff Hangartner	72 Sione Fua
RT	77 Byron Bell	78 Nate Chandler		
TE	88 Greg Olsen	84 Ben Hartsock	47 Richie Brockel	86 Brandon Williams
WR	11 Brandon LaFell	19 Ted Ginn, Jr.	12 Tavarres King	
QB	1 Cam Newton	3 Derek Anderson	_	
FB	35 Mike Tolbert	47 Richie Brockel		
RB	34 DeAngelo Williams	28 Jonathan Stewart	25 Kenjon Barner	

DEFENSE

LDE	95 Charles Johnson	90 Frank Alexander	
DT	92 Dwan Edwards	99 Kawann Short	
NT	98 Star Lotulelei	91 Colin Cole	
RDE	76 Greg Hardy	97 Mario Addison	96 Wes Horton
SLB	58 Thomas Davis	<u>56 A.J. Klein</u>	54 Jason Williams
MLB	59 Luke Kuechly	93 Chase Blackburn	
WLB	93 Chase Blackburn	57 Jordan Senn	
LCB	41 Captain Munnerlyn	29 Drayton Florence	31 James Dockery
RCB	23 Melvin White	22 Josh Thomas	24 Josh Norman
SS	27 Quintin Mikell	38 Robert Lester	
FS	21 Mike Mitchell	42 Colin Jones	

SPECIAL TEAMS

PK	9 Graham Gano	
Р	8 Brad Nortman	
KO	9 Graham Gano	
Н	8 Brad Nortman	
PR	19 Ted Ginn, Jr.	11 Brandon LaFell
KOR	19 Ted Ginn, Jr.	25 Kenjon Barner
LS	44 J.J. Jansen	•

ROOKIES Underlined

PANTHERS COACHING STAFF

Ron RIVERA (head coach); Sean McDERMOTT (defensive coordinator); Richard RODGERS (special teams coordinator); Mike SHULA (offensive coordinator); Jason BENGUCHE (assistant strength and conditioning); Ray BROWN (assistant offensive line); Bruce DeHAVEN (assistant special teams); Ken DORSEY (quarterbacks); Pete HOENER (tight ends); AI HOLCOMB (linebackers); Joe Kenn (strength and conditioning); John MATSKO (offensive line); Sam MILLS III (assistant defensive line); Ricky PROEHL (wide receivers); Jim SKIPPER (running backs); Lance TAYLOR (assistant wide receivers); Eric WASHINGTON (defensive line); Steve WILKS (secondary/pass defense coordinator).

PANTHERS PRONUNCIATION

KENJON Barner	ken-yon	Star LOTULELEI	lo-T00-leh-lay
SIONE FUA	see-OWN-ay foo-AH	Quintin MIKELL	Michael
Graham GANO	guh-KNOW	KAWANN Short	KAY-won
TAVARRES King	ta-VAR-ess		
Luke KUECHLY	KEEK-lee		
Brandon LaFELL	la-FELL		

CAROLINA PANTHERS ALPHABETICAL ROSTER

No	Name	Pos	Ht	Wt	DOB	Age	Exp	College	Hometown	How Acq	GP/GS/DNP/IA
97	Addison, Mario	DE	6-3	260	09/06/87	26	3	Troy	Tarrant, Ala.	FA '12	9/0/0/0
90	Alexander, Frank	DE	6-4	270	12/17/89	23	2	Oklahoma	Baton Rouge, La.	D4a '12	7/1/0/2
3	Anderson, Derek	QB	6-6	240	06/15/83	30	9	Oregon State	Scappoose, Ore	FA '11	3/0/6/0
25		RB	5-9	190	04/28/89	24		•		D6 '13	4/0/1/4
	Barner, Kenjon						R	Oregon	Sherman Oaks, Calif.		
77	Bell, Byron	T	6-5	340	01/17/89	24	3	New Mexico	Greenville, Texas	FA '11	9/9/0/0
93	Blackburn, Chase	LB	6-3	245	06/10/83	30	9	Akron	Marysville, Ohio	UFA '13 (NYG)	9/6/0/0
47	Brockel, Richie	TE/FB	6-1	255	07/24/86	27	3	Boise State	Phoenix, Ariz.	FA '11	9/0/0/0
78	Chandler, Nate	T	6-4	310	06/01/89	24	2	UCLA	San Diego, Calif.	FA '12	9/1/0/0
91	Cole, Colin	DT	6-2	335	06/24/80	33	7	lowa	Fort Lauderdale, Fla.	FA '13	9/7/0/0
58	Davis, Thomas	LB	6-1	235	03/22/83	30	9	Georgia	Shellman, Ga.	D1 '05	9/9/0/0
31	Dockery, James	CB	6-1	185	11/09/88	25	3	Oregon State	Palm Desert, Calif.	FA '12	5/0/0/4
		DT	6-3	305	05/16/81		10			FA '12	4/2/0/5
92	Edwards, Dwan					32		Oregon State	Columbus, Montana		
29	Florence, Drayton	CB	6-0	200	12/19/80	32	11	Tuskegee	Ocala, Fla.	FA '13	7/1/0/0
64	Folkerts, Brian	С	6-4	305	01/30/90	23	1	Washburn	Florissant, Mo.	FA '13	3/0/2/2
72	Fua, Sione	G	6-1	310	06/15/88	25	3	Stanford	Encino, Calif.	FA '13	3/0/1/4
9	Gano, Graham	K	6-2	200	04/09/87	26	4	Florida State	Cantonment, Fla.	FA '12	9/0/0/0
19	Ginn Jr., Ted	WR	5-11	185	04/12/85	28	7	Ohio State	Cleveland, Ohio	UFA '13 (SF)	9/1/0/0
69	Gross, Jordan	T	6-4	305	07/20/80	33	11	Utah	Fruitland, Idaho	D1 '03	9/9/0/0
		C/G	6-5	305	04/22/82	31	9			FA '13	1/0/0/0
63	Hangartner, Geoff							Texas A&M	New Braunfels, Texas		
76	Hardy, Greg	DE	6-4	290	07/28/88	25	4	Mississippi	Millington, Tenn.	D6a '10	9/8/0/0
84	Hartsock, Ben	TE	6-4	265	07/05/80	33	10	Ohio State	Chillicothe, Ohio	FA '11	9/1/0/0
87	Hixon, Domenik	WR	6-2	205	10/08/84	29	8	Akron	Columbus, Ohio	UFA '13 (NYG)	8/0/0/1
96	Horton, Wes	DE	6-5	265	01/18/90	23	R	Southern California	Sherman Oaks, Calif.	FA '13	5/0/0/4
44	Jansen, J.J.	LS	6-2	245	01/20/86	27	6	Notre Dame	Phoenix, Ariz.	TR '09 (GB)	9/0/0/0
95	Johnson, Charles	DE	6-2	285	07/10/86	27	7	Georgia	Hawkinsville, Ga.	D3 '07	9/9/0/0
42	Jones, Colin	S	6-0	210	10/27/87	26	3	TCU	Bridgeport, Texas	TR '12 (SF)	9/0/0/0
									0 1 /		
67	Kalil, Ryan	C	6-2	300	03/29/85	28	7	Southern California	Corona, Calif.	D2b '07	9/9/0/0
12	King, Tavarres	WR	6-1	190	07/14/90	23	R	Georgia	Mt. Airy, Ga.	WV '13 (DEN)	0/0/0/3
56	Klein, A.J.	LB	6-1	245	07/30/91	22	R	Iowa State	Kimberly, Wis.	D5 '13	9/1/0/0
59	Kuechly, Luke	LB	6-3	235	04/20/91	22	2	Boston College	Cincinnati, Ohio	D1 '12	9/9/0/0
11	LaFell, Brandon	WR	6-2	210	11/04/86	27	4	LSU	Houston, Texas	D3a '10	9/9/0/0
38	Lester, Robert	S	6-1	215	04/30/88	25	R	Alabama	Foley, Ala.	FA '13	5/2/0/2
98	Lotulelei, Star	DT	6-2	315	12/20/89	23	R	Utah	South Jordan, Utah	D1 '13	9/9/0/0
15	,	WR	6-2	215	07/04/89	24	1	lowa	St. Louis, Mo.	FA ' 13	0/0/0/5
	McNutt, Marvin								•		
27	Mikell, Quintin	S	5-10	205	09/16/80	33	11	Boise State	New Orleans, La.	FA ' 13	7/7/0/2
21	Mitchell, Mike	S	6-0	210	06/10/87	26	5	Ohio	Fort Thomas, Ky.	UFA '13 (OAK)	8/7/0/1
41	Munnerlyn, Captain	CB	5-8	195	04/10/88	25	5	South Carolina	Mobile, Ala.	D7 '09	9/9/0/0
1	Newton, Cam	QB	6-5	245	05/11/89	24	3	Auburn	College Park, Ga.	D1 '11	9/9/0/0
24	Norman, Josh	CB	6-0	200	12/15/87	25	2	Coastal Carolina	Greenwood, S.C.	D5 '12	4/0/0/5
8	Nortman, Brad	P	6-2	210	09/12/89	24	2	Wisconsin	Brookfield, Wis.	D6 '12	9/0/0/0
88	Olsen, Greg	TE	6-5	250	03/11/85	28	7	Miami (Fla.)	Wayne, N.J.	TR '11 (CHI)	9/9/0/0
75	Scott, Chris	G	6-4	315	08/04/87	26	2	Tennessee	Hampton, Ga.	FA '13	8/8/0/1
57	Senn, Jordan	LB	5-11	225	06/11/84	29	6	Portland State	Beaverton, Ore	FA '09	9/0/0/0
99	Short, Kawann	DT	6-3	310	02/02/89	24	R	Purdue	East Chicago, Ind.	D2 '13	9/0/0/0
89	Smith, Steve	WR	5-9	185	05/12/79	34	13	Utah	Los Angeles, Calif.	D3 '01	9/9/0/0
28	Stewart, Jonathan	RB	5-10	235	03/21/87	26	6	Oregon	Lacey, Wash.	D1a '08	2/0/0/0
22	Thomas, Josh	CB	5-11	190	05/03/89	24	3	Buffalo	Cedar Hills, Texas	WV '11 (DAL)	6/5/0/3
35	Tolbert, Mike	FB	5-9	245	11/23/85	27	6	Coastal Carolina	Douglasville, Ga.	UFA '12 (SD)	9/7/0/0
	Wharton, Travelle	G	6-4	315	05/19/81	32	10	South Carolina	Fountain Inn, S.C.	FA '13	9/5/0/0
70											
23	White, Melvin	CB	6-1	205	06/26/90	23	R	Louisiana-Lafayette	Freeport, Texas	FA '13	8/3/0/1
86	Williams, Brandon	TE	6-4	250	10/12/87	26	1	Oregon	Blue Island, III.	FA '13	3/0/1/5
34	Williams, DeAngelo	RB	5-9	215	04/25/83	30	8	Memphis	Wynne, Ark.	D1 '06	9/9/0/0
54	Williams, Jason	LB	6-1	245	04/23/86	27	5	Western Illinois	Chicago, III.	FA '13	4/0/0/0
Iniu	red Reserve (11)										
62	Byers, Jeff	G/C	6-4	310	09/07/85	28	2	Southern California	Loveland, Colo.	FA '11	8/0/0/0
73	Campbell, Bruce	T	6-6	320	05/25/88	25	4	Maryland	Hamden, Conn.	TR '12 (OAK)	0/0/0/0
73	Clausen, Jimmy	QB	6-2	210	09/21/87	26	4	Notre Dame	Westlake Village, Calif.	D2 '10	0/0/0/0
61	Gaydosh, Linden	DT	6-3	315	01/04/91	22	R	Calgary	Peace River, Alberta (Canada)		0/0/0/0
30	Godfrey, Charles	S	5-11	210	11/15/85	27	6	lowa	Baytown, Texas	D3a '08	2/2/0/0
71	Kugbila, Edmund	G	6-4	325	09/21/90	23	R	Valdosta State	Lawrenceville, Ga.	D4 '13	0/0/0/0
81	Pilares, Kealoha	WR	5-10	205	02/20/88	25	3	Hawaii	Honolulu, Hawaii	D5 '11	0/0/0/0
66	Silatolu, Amini	G	6-4	315	09/16/88	25	2	Midwestern State	Tracy, Calif.	D2 '12	3/3/0/2
17	Webb, R.J.	WR	6-2	205	08/24/87	26	1	Furman	Pickens, S.C.	FA '13	0/0/0/0
65	Williams, Garry	T	6-3	315	08/20/86	27	5	Kentucky	Louisville, Ky.	FA '09	1/1/0/0
39	Zordich, Michael	FB	6-1	240	10/29/89	24	R	Penn State	Youngstown, Ohio	FA '13	0/0/0/0
33	Zuruicii, Michael	IЪ	0-1	240	10/23/03	24	IX	i eiiii State	Tourigstown, Onto	IA 13	0/0/0/0
D	otice Caucal (0)										
	ctice Squad (8)		0 -	0	0.5.10.5.15.5		_		0	E4 /10	***
2	Bersin, Brenton	WR	6-3	210	05/09/90	23	1	Wofford College	Charlotte, N.C.	FA '13	0/0/0/0
5	Blanchard, Matt	QB	6-3	225	03/21/89	24	1	Wisconsin-Whitewater	Lake Zurich, III	FA '13	0/0/0/0
18	Clemons, Toney	WR	6-2	210	10/11/88	25	1	Colorado	New Kensington, Pa	FA '13	0/0/0/0
53	Jacobs, Ben	LB	6-4	245	04/17/88	25	2	Fresno State	Las Vegas, Nev.	FA '13	0/0/0/0
63	Jasper, Mike	G	6-4	375	10/08/86	27	1	Bethel (Tenn.)	Mt. Juliet, Tenn.	FA '13	0/0/0/0
32	Presley, De'Andre	CB	5-10	185	01/10/90	23	1	Appalachian State	Tampa, Fla.	FA '13	0/0/0/0
		DE		275	01/10/90						0/0/0/0
60	Roh, Craig		6-4			22	R	Michigan	Scottsdale, Ariz.	FA '13	
72	McDonald, Andrew	T	6-6	310	09/08/88	25	1	Indiana	Indianapolis, Ind.	FA '13	0/0/0/0
_											
Pra	ctice Squad/Injured (1)										
33		RB	5-10	210	10/19/89	24	2	Tennessee	Toccoa, Ga.	FA '12	0/0/0/0
									-		

CAROLINA PANTHERS NUMERICAL ROSTER

=		_						^ "			AD (AA (DUD (II
No	Name	Pos	Ht	Wt	DOB		Exp	College	Hometown	How Acq	GP/GS/DNP/IA
1	Cam Newton	QB	6-5	245	05/11/89	24	3	Auburn	College Park, Ga.	D1 '11	9/9/0/0
3	Derek Anderson	QB	6-6	240	06/15/83	30	9	Oregon State	Scappoose, Ore	FA '11	3/0/6/0
8	Brad Nortman	P	6-2	210	09/12/89	24	2	Wisconsin	Brookfield, Wis.	D6 '12	9/0/0/0
9	Graham Gano	K	6-2	200	04/09/87	26	4	Florida State	Cantonment, Fla.	FA '12	9/0/0/0
11	Brandon LaFell	WR	6-2	210	11/04/86	27	4	LSU	Houston, Texas	D3a '10	9/9/0/0
12	Tavarres King	WR	6-1	190	07/14/90	23	R	Georgia	Mt. Airy, Ga.	WV '13 (DEN)	0/0/0/3
15	Marvin McNutt	WR	6-2	215	07/04/89	24	1	lowa	St. Louis, Mo.	FA ' 13	0/0/0/5
19	Ted Ginn Jr.	WR	5-11	185	04/12/85	28	7	Ohio State	Cleveland, Ohio	UFA '13 (SF)	9/1/0/0
21	Mike Mitchell	S	6-0	210	06/10/87	26	5	Ohio	Fort Thomas, Ky.	UFA '13 (OAK)	8/7/0/1
22	Josh Thomas	CB	5-11	190	05/03/89	24	3	Buffalo	Cedar Hills, Texas	WV '11 (DAL)	6/5/0/3
23	Melvin White	CB	6-1	205	06/26/90	23	R	Louisiana-Lafayette	Freeport, Texas	FA '13	8/3/0/1
24	Josh Norman	CB	6-0	200	12/15/87	25	2	Coastal Carolina	Greenwood, S.C.	D5 '12	4/0/0/5
		RB	5-9	190	04/28/89	24				D6 '13	4/0/1/4
25	Kenjon Barner						R	Oregon	Sherman Oaks, Calif.		
27	Quintin Mikell	S	5-10	205	09/16/80	33	11	Boise State	New Orleans, La.	FA ' 13	7/7/0/2
28	Jonathan Stewart	RB	5-10	235	03/21/87	26	6	Oregon	Lacey, Wash.	D1a '08	2/0/0/0
29	Drayton Florence	CB	6-0	200	12/19/80	32	11	Tuskegee	Ocala, Fla.	FA '13	7/1/0/0
31	James Dockery	CB	6-1	185	11/09/88	25	3	Oregon State	Palm Desert, Calif.	FA '12	5/0/0/4
34	DeAngelo Williams	RB	5-9	215	04/25/83	30	8	Memphis	Wynne, Ark.	D1 '06	9/9/0/0
35	Mike Tolbert	FB	5-9	245	11/23/85	27	6	Coastal Carolina	Douglasville, Ga.	UFA '12 (SD)	9/7/0/0
38	Robert Lester	S	6-1	215	04/30/88	25	R	Alabama	Foley, Ala.	FA '13	5/2/0/2
41	Captain Munnerlyn	CB	5-8	195	04/10/88	25	5	South Carolina	Mobile, Ala.	D7 '09	9/9/0/0
42	Colin Jones	S	6-0	210	10/27/87	26	3	TCU	Bridgeport, Texas	TR '12 (SF)	9/0/0/0
44	J.J. Jansen	LS	6-2	245	01/20/86	27	6	Notre Dame	Phoenix, Ariz.	TR '09 (GB)	9/0/0/0
	Richie Brockel	TE/FB	6-1		07/24/86	27	3	Boise State		FA '11	9/0/0/0
47				255					Phoenix, Ariz.		
54	Jason Williams	LB	6-1	245	04/23/86	27	5	Western Illinois	Chicago, III.	FA '13	4/0/0/0
56	A.J. Klein	LB	6-1	245	07/30/91	22	R	Iowa State	Kimberly, Wis.	D5 '13	9/1/0/0
57	Jordan Senn	LB	5-11	225	06/11/84	29	6	Portland State	Beaverton, Ore	FA '09	9/0/0/0
58	Thomas Davis	LB	6-1	235	03/22/83	30	9	Georgia	Shellman, Ga.	D1 '05	9/9/0/0
59	Luke Kuechly	LB	6-3	235	04/20/91	22	2	Boston College	Cincinnati, Ohio	D1 '12	9/9/0/0
63	Geoff Hangartner	C/G	6-5	305	04/22/82	31	9	Texas A&M	New Braunfels, Texas	FA '13	1/0/0/0
64	Brian Folkerts	С	6-4	305	01/30/90	23	1	Washburn	Florissant, Mo.	FA '13	3/0/2/2
67	Ryan Kalil	Č	6-2	300	03/29/85	28	7	Southern California	Corona, Calif.	D2b '07	9/9/0/0
69	Jordan Gross	T	6-4	305	07/20/80	33	11	Utah	Fruitland, Idaho	D1 '03	9/9/0/0
70	Travelle Wharton	G	6-4	315	05/19/81	32	10	South Carolina	Fountain Inn, S.C.	FA '13	9/5/0/0
72	Sione Fua	G	6-1	310	06/15/88	25	3	Stanford	Encino, Calif.	FA '13	3/0/1/4
75	Chris Scott	G	6-4	315	08/04/87	26	2	Tennessee	Hampton, Ga.	FA '13	8/8/0/1
76	Greg Hardy	DE	6-4	290	07/28/88	25	4	Mississippi	Millington, Tenn.	D6a '10	9/8/0/0
77	Byron Bell	T	6-5	340	01/17/89	24	3	New Mexico	Greenville, Texas	FA '11	9/9/0/0
78	Nate Chandler	T	6-4	310	06/01/89	24	2	UCLA	San Diego, Calif.	FA '12	9/1/0/0
84	Ben Hartsock	TE	6-4	265	07/05/80	33	10	Ohio State	Chillicothe, Ohio	FA '11	9/1/0/0
86	Brandon Williams	TE	6-4	250	10/12/87	26	1	Oregon	Blue Island, III.	FA '13	3/0/1/5
87	Domenik Hixon	WR	6-2	205	10/08/84	29	8	Akron	Columbus, Ohio	UFA '13 (NYG)	8/0/0/1
88	Greg Olsen	TE	6-5	250	03/11/85	28	7	Miami (Fla.)	Wayne, N.J.	TR '11 (CHI)	9/9/0/0
89	Steve Smith	WR	5-9	185	05/12/79	34	13	Utah	Los Angeles, Calif.	D3 '01	9/9/0/0
90	Frank Alexander	DE	6-4	270	12/17/89	23	2	Oklahoma	Baton Rouge, La.	D4a '12	7/1/0/2
91	Colin Cole	DT	6-2	335	06/24/80	33	7	lowa	Fort Lauderdale, Fla.	FA '13	9/7/0/0
			6-3	305		32	10			FA '12	4/2/0/5
92	Dwan Edwards	DT			05/16/81			Oregon State	Columbus, Montana		
93	Chase Blackburn	LB	6-3	245	06/10/83	30	9	Akron	Marysville, Ohio	UFA '13 (NYG)	9/6/0/0
95	Charles Johnson	DE	6-2	285	07/10/86	27	/	Georgia	Hawkinsville, Ga.	D3 '07	9/9/0/0
96	Wes Horton	DE	6-5	265	01/18/90	23	R	Southern California	Sherman Oaks, Calif.	FA '13	5/0/0/4
97	Mario Addison	DE	6-3	260	09/06/87	26	3	Troy	Tarrant, Ala.	FA '12	9/0/0/0
98	Star Lotulelei	DT	6-2	315	12/20/89	23	R	Utah	South Jordan, Utah	D1 '13	9/9/0/0
99	Kawann Short	DT	6-3	310	02/02/89	24	R	Purdue	East Chicago, Ind.	D2 '13	9/0/0/0
Iniu	red Reserve (11)										
7	Jimmy Clausen	QB	6-2	210	09/21/87	26	4	Notre Dame	Westlake Village, Calif.	D2 '10	0/0/0/0
17	R.J. Webb	WR	6-2	205	08/24/87	26	1	Furman	Pickens, S.C.	FA '13	0/0/0/0
30	Charles Godfrey	S	5-11	210	11/15/85	28	6	lowa	Baytown, Texas	D3a '08	2/2/0/0
39	Michael Zordich	FB	6-1	240	10/29/89	24	R	Penn State	Youngstown, Ohio	FA '13	0/0/0/0
							R				
61	Linden Gaydosh	DT	6-3	315	01/04/91	22		Calgary	Peace River, Alberta (Canada)		0/0/0/0
62	Jeff Byers	G/C	6-4	310	09/07/85	28	2	Southern California	Loveland, Colo.	FA '11	8/0/0/0
65	Garry Williams	T	6-3	315	08/20/86	27	5	Kentucky	Louisville, Ky.	FA '09	1/1/0/0
66	Amini Silatolu	G	6-4	315	09/16/88	25	2	Midwestern State	Tracy, Calif.	D2 '12	3/3/0/2
71	Edmund Kugbila	G	6-4	325	09/21/90	23	R	Valdosta State	Lawrenceville, Ga.	D4 '13	0/0/0/0
73	Bruce Campbell	T	6-6	320	05/25/88	25	4	Maryland	Hamden, Conn.	TR '12 (OAK)	0/0/0/0
81	Kealoha Pilares	WR	5-10	205	02/20/88	25	3	Hawaii	Honolulu, Hawaii	D5 '11	0/0/0/0
Pra	ctice Squad (8)										
2	Brenton Bersin	WR	6-3	210	05/09/90	23	1	Wofford College	Charlotte, N.C.	FA '13	0/0/0/0
5	Matt Blanchard	QB	6-3	225	03/21/89	24	1	Wisconsin-Whitewater	Lake Zurich, III	FA '13	0/0/0/0
18	Toney Clemons	WR	6-2	210	10/11/88	25	1	Colorado	New Kensington, Pa	FA '13	0/0/0/0
32	De'Andre Presley	CB	5-10	185	01/10/90	23	1	Appalachian State	Tampa, Fla.	FA '13	0/0/0/0
53	Ben Jacobs	LB	6-4	245	04/17/88	25	2	Fresno State	Las Vegas, Nev.	FA '13	0/0/0/0
60	Craig Roh	DE	6-4	275	01/25/91	22	R	Michigan	Scottsdale, Ariz.	FA '13	0/0/0/0
					10/08/86						
63	Mike Jasper	G	6-4	375		27	1	Bethel (Tenn.)	Mt. Juliet, Tenn.	FA '13	0/0/0/0
72	Andrew McDonald	T	6-6	310	09/08/88	25	1	Indiana	Indianapolis, Ind.	FA '13	0/0/0/0
_											
	ctice Squad/Injured (1)	DD	F 10	010	10/10/22			-	T 0	EA (10	0.10.10.10
33	Tauren Poole	RB	5-10	210	10/19/89	24	2	Tennessee	Toccoa, Ga.	FA '12	0/0/0/0

CAROLINA PANTHERS BY EXPERIENCE

No Name	Pos	Ht	Wt	DOB	Age	Ехр	College	Hometown	How Acq	GP/GS/DNP/IA
13th Year (1)		- 0	105	05/10/70		10			DO /01	0 /0 /0 /0
89 Smith, Steve	WR	5-9	185	05/12/79	34	13	Utah	Los Angeles, Calif.	D3 '01	9/9/0/0
11th Year (3)	CD	C 0	200	12/10/00	22	11	Tuekegee	Osala Fla	FA (12	7/1/0/0
29 Florence, Drayton 69 Gross, Jordan	CB T	6-0 6-4	200 305	12/19/80 07/20/80	32 33	11 11	Tuskegee Utah	Ocala, Fla. Fruitland. Idaho	FA '13 D1 '03	9/9/0/0
27 Mikell, Quintin	S	5-10	205	09/16/80	33	11	Boise State	New Orleans, La.	FA ' 13	7/7/0/2
10th Year (3)										
92 Edwards, Dwan	DT	6-3	300	05/16/81	32	10	Oregon State	Columbus, Montana	FA '12	4/2/0/5
84 Hartsock, Ben 70 Wharton, Travelle	TE G	6-4 6-4	260 315	07/05/80 05/19/81	33 32	10 10	Ohio State South Carolina	Chillicothe, Ohio Fountain Inn, S.C.	FA '11 FA '13	9/1/0/0 9/5/0/0
9th Year (4)										
3 Anderson, Derek	QB	6-6	240	06/15/83	30	9	Oregon State	Scappoose, Ore.	FA '11	3/0/6/0
93 Blackburn, Chase	LB	6-3	245	06/10/83	30	9	Akron	Marysville, Ohio	UFA '13 (NYG)	9/6/0/0
58 Davis, Thomas 63 Hangartner, Geoff	LB C/G	6-1 6-5	235 305	03/22/83 04/22/82	30 31	9 9	Georgia Texas A&M	Shellman, Ga. New Braunfels, Texas	D1 '05 FA '13	9/9/0/0 1/0/0/0
8th Year (2) 87 Hixon, Domenik	WR	6-2	205	10/08/84	29	8	Akron	Columbus, Ohio	UFA '13 (NYG)	8/0/0/1
34 Williams, DeAngelo	RB	5-9	215	04/25/83	30	8	Memphis	Wynne, Ark.	D1 '06	9/9/0/0
7th Year (5)										
91 Cole, Colin 19 Ginn Jr., Ted	DT WR	6-2 5-11	335 185	06/24/80 04/12/85	33 28	7 7	lowa Ohio State	Fort Lauderdale, Fla. Cleveland, Ohio	FA '13 UFA '13 (SF)	9/7/0/0 9/1/0/0
95 Johnson, Charles	DE	6-2	285	04/12/85	26 27	7	Georgia	Hawkinsville, Ga.	D3 '07	9/9/0/0
67 Kalil, Ryan	С	6-2	300	03/29/85	28	7	Southern California	Corona, Calif.	D2b '07	9/9/0/0
88 Olsen, Greg	TE	6-5	250	03/11/85	28	7	Miami (Fla.)	Wayne, N.J.	TR '11 (CHI)	9/9/0/0
6th Year (4)	10		0.45	01/00/00	07	•	Notes Dame	Discosis Asia	TD (00 (0D)	0.10.10.10
44 Jansen, J.J. 57 Senn, Jordan	LS LB	6-2 5-11	245 225	01/20/86 06/11/84	27 29	6 6	Notre Dame Portland State	Phoenix, Ariz. Beaverton, Ore	TR '09 (GB) FA '09	9/0/0/0 9/0/0/0
28 Stewart, Jonathan	RB	5-10	235	03/21/87	26	6	Oregon	Lacey, Wash.	D1a '08	2/0/0/0
35 Tolbert, Mike	FB	5-9	245	11/23/85	27	6	Coastal Carolina	Douglasville, Ga.	UFA '12 (SD)	9/7/0/0
5th Year (3)										
21 Mitchell, Mike 41 Munnerlyn, Captain	S CB	6-0 5-8	210 195	06/10/87 04/10/88	26 25	5 5	Ohio South Carolina	Fort Thomas, Ky. Mobile, Ala.	UFA '13 (OAK) D7 '09	8/7/0/1 9/9/0/0
54 Williams, Jason	LB	6-1	245	04/23/86	27	5	Western Illinois	Chicago, III.	FA '13	4/0/0/0
4th Year (3)										
9 Gano, Graham	K	6-2	200	04/09/87	26	4	Florida State	Cantonment, Fla.	FA '12	9/0/0/0
76 Hardy, Greg 11 LaFell, Brandon	DE WR	6-4 6-2	290 210	07/28/88 11/04/86	25 27	4 4	Mississippi LSU	Millington, Tenn. Houston, Texas	D6a '10 D3a '10	9/8/0/0 9/9/0/0
	****	0-2	210	11/04/00	LI	7	230	Houston, Toxas	D3a 10	3/3/0/0
3rd Year (8) 97 Addison, Mario	DE	6-3	260	09/06/87	26	3	Troy	Tarrant, Ala.	FA '12	9/0/0/0
77 Bell, Byron	T	6-5	340	01/17/89	24	3	New Mexico	Greenville, Texas	FA '11	9/9/0/0
47 Brockel, Richie	TE/FB	6-1	255	07/24/86	27	3	Boise State	Phoenix, Ariz.	FA '11 FA '12	9/0/0/0 5/0/0/4
31 Dockery, James 72 Fua, Sione	CB G	6-1 6-1	185 310	11/09/88 06/15/88	25 25	3 3	Oregon State Stanford	Palm Desert, Calif. Encino, Calif.	FA 12	3/0/1/4
42 Jones, Colin	S	6-0	210	10/27/87	26	3	TCU	Bridgeport, Texas	TR '12 (SF)	9/0/0/0
1 Newton, Cam 22 Thomas, Josh	QB CB	6-5 5-11	245 190	05/11/89 05/03/89	24 24	3 3	Auburn Buffalo	College Park, Ga. Cedar Hills, Texas	D1 '11 D5 '13	9/9/0/0 6/5/0/3
,	OD	J-11	130	03/03/03	24	J	Durialo	Gedal IIIII3, Texas	D3 13	0/3/0/3
2nd Year (6) 90 Alexander, Frank	DE	6-4	270	12/17/89	23	2	Oklahoma	Baton Rouge, La.	D4a '12	7/1/0/2
78 Chandler, Nate	T	6-4	310	06/01/89	24	2	UCLA	San Diego, Calif.	FA '12	9/1/0/0
59 Kuechly, Luke	LB	6-3	235	04/20/91	22	2	Boston College	Cincinnati, Ohio	D1 '12	9/9/0/0
24 Norman, Josh 8 Nortman, Brad	CB P	6-0 6-2	200 210	12/15/87 09/12/89	25 24	2 2	Coastal Carolina Wisconsin	Greenwood, S.C. Brookfield, Wis.	D5 '12 D6 '12	4/0/0/5 9/0/0/0
75 Scott, Chris	G	6-4	315	08/04/87	26	2	Tennessee	Hampton, Ga.	FA '13	8/8/0/1
Rookies / 1st Year (11)										
25 Barner, Kenjon	RB	5-9	190	04/28/89	24	R	Oregon	Sherman Oaks, Calif.	D6 '13	4/0/1/4
64 Folkerts, Brian 96 Horton, Wes	C DE	6-4 6-5	305 265	01/30/90 01/18/90	23 23	1 R	Washburn Southern California	Florissant, Mo. Sherman Oaks, Calif.	FA '13 FA '13	3/0/2/2 5/0/0/4
12 King, Tavarres	WR	6-1	190	07/14/90	23	R	Georgia	Mt. Airy, Ga.	WV '13 (DEN)	0/0/0/3
56 Klein, A.J.	LB	6-1	245	07/30/91	22	R	lowa State	Kimberly, Wis.	D5 '13	9/1/0/0
38 Lester, Robert 98 Lotulelei, Star	S DT	6-1 6-2	215 315	04/30/88 12/20/89	25 23	R R	Alabama Utah	Foley, Ala. South Jordan, Utah	FA '13 D1 '13	5/2/0/2 9/9/0/0
15 McNutt, Marvin	WR	6-2	215	07/04/89	24	1	lowa	St. Louis, Mo.	FA ' 13	0/0/0/5
99 Short, Kawann 23 White, Melvin	DT CB	6-3 6-1	310 205	02/02/89 06/26/90	24 23	R R	Purdue Louisiana-Lafayette	East Chicago, Ind. Freeport, Texas	D2 '13 FA '13	9/0/0/0 8/3/0/1
86 Williams, Brandon	TE	6-4	250	10/12/87	26	1	Oregon	Blue Island, III.	FA '13	3/0/1/5

CAROLINA PANTHERS BY POSITION

No Name	Pos	Ht	Wt	DOB	Λαο	Ехр	College	Hometown	How Acq	GP/GS/DNP/IA
QUARTERBACKS (2)					_	•	_		•	
3 Anderson, Derek1 Newton, Cam	QB QB	6-6 6-5	240 245	06/15/83 05/11/89	30 24	9 3	Oregon State Auburn	Scappoose, Ore College Park, Ga.	FA '11 D1 '11	3/0/6/0 9/9/0/0
RUNNING BACKS (4)										
25 Barner, Kenjon	RB	5-9	190	04/28/89	24	R	Oregon	Sherman Oaks, Calif.	D6 '13	4/0/1/4
28 Stewart, Jonathan 35 Tolbert, Mike	RB FB	5-10 5-9	235 245	03/21/87 11/23/85	26 27	6 6	Oregon Coastal Carolina	Lacey, Wash. Douglasville, Ga.	D1a '08 UFA '12 (SD)	2/0/0/0 9/7/0/0
34 Williams, DeAngelo	RB	5-9 5-9	215	04/25/83	30	8	Memphis	Wynne, Ark.	D1 '06	9/9/0/0
WIDE RECEIVERS (6)										
19 Ginn Jr., Ted	WR	5-11	185	04/12/85	28	7	Ohio State	Cleveland, Ohio	UFA '13 (SF)	9/1/0/0
87 Hixon, Domenik	WR	6-2	205	10/08/84	29	8	Akron	Columbus, Ohio	UFA '13 (NYG)	8/0/0/1
12 King, Tavarres 11 LaFell, Brandon	WR WR	6-1 6-2	190 210	07/14/90 11/04/86	23 27	R 4	Georgia LSU	Mt. Airy, Ga. Houston, Texas	WV '13 (DEN) D3a '10	0/0/0/3 9/9/0/0
15 McNutt, Marvin	WR	6-2	215	07/04/89	24	1	lowa	St. Louis, Mo.	FA ' 13	0/0/0/5
89 Smith, Steve	WR	5-9	185	05/12/79	34	13	Utah	Los Angeles, Calif.	D3 '01	9/9/0/0
TIGHT ENDS (4)										
47 Brockel, Richie	TE/FB	6-1	255	07/24/86	27	3	Boise State	Phoenix, Ariz.	FA '11	9/0/0/0
84 Hartsock, Ben 88 Olsen, Greg	TE TE	6-4 6-5	265 250	07/05/80 03/11/85	33 28	10 7	Ohio State Miami (Fla.)	Chillicothe, Ohio Wayne, N.J.	FA '11 TR '11 (CHI)	9/1/0/0 9/9/0/0
86 Williams, Brandon	TE	6-4	250	10/12/87	26	1	Oregon	Blue Island, III.	FA '13	3/0/1/5
OFFENSIVE LINEMEN (9)										
77 Bell, Byron	T	6-5	340	01/17/89	24	3	New Mexico	Greenville, Texas	FA '11	9/9/0/0
78 Chandler, Nate	T	6-4	310	06/01/89	24	2	UCLA	San Diego, Calif.	FA '12	9/1/0/0
64 Folkerts, Brian 72 Fua, Sione	C G	6-4 6-1	305 310	01/30/90 06/15/88	23 25	1 3	Washburn Stanford	Florissant, Mo. Encino, Calif.	FA '13 FA '13	3/0/2/2 3/0/1/4
69 Gross, Jordan	T	6-4	305	07/20/80	33	11	Utah	Fruitland, Idaho	D1 '03	9/9/0/0
63 Hangartner, Geoff	C/G	6-5	305	04/22/82	31	9	Texas A&M	New Braunfels, Texas	FA '13	1/0/0/0
67 Kalil, Ryan 75 Scott, Chris	C G	6-2 6-4	300 315	03/29/85 08/04/87	28 26	7 2	Southern California Tennessee	Corona, Calif. Hampton, Ga.	D2b '07 FA '13	9/9/0/0 8/8/0/1
70 Wharton, Travelle	G	6-4	315	05/19/81	32	10	South Carolina	Fountain Inn, S.C.	FA '13	9/5/0/0
SPECIALISTS (3)										
9 Gano, Graham	K	6-2	200	04/09/87	26	4	Florida State	Cantonment, Fla.	FA '12	9/0/0/0
44 Jansen, J.J. 8 Nortman, Brad	LS P	6-2 6-2	245 210	01/20/86 09/12/89	27 24	6 2	Notre Dame Wisconsin	Phoenix, Ariz. Brookfield, Wis.	TR '09 (GB) D6 '12	9/0/0/0 9/0/0/0
		0 2	210	03/12/03	24	_	Wisconsin	brookneid, Wis.	D0 12	37 07 07 0
DEFENSIVE LINEMEN (9) 97 Addison, Mario	DE	6-3	260	09/06/87	26	3	Troy	Tarrant, Ala.	FA '12	9/0/0/0
90 Alexander, Frank	DE	6-4	270	12/17/89	23	2	Oklahoma	Baton Rouge, La.	D4a '12	7/1/0/2
91 Cole, Colin	DT	6-2	335	06/24/80	33	7	lowa	Fort Lauderdale, Fla.	FA '13	9/7/0/0
92 Edwards, Dwan 76 Hardy, Greg	DT DE	6-3 6-4	305 290	05/16/81 07/28/88	32 25	10 4	Oregon State Mississippi	Columbus, Montana Millington, Tenn.	FA '12 D6a '10	4/2/0/5 9/8/0/0
96 Horton, Wes	DE	6-5	265	01/18/90	23	R	Southern California	Sherman Oaks, Calif.	FA '13	5/0/0/4
95 Johnson, Charles	DE	6-2	285	07/10/86	27	7	Georgia	Hawkinsville, Ga.	D3 '07	9/9/0/0
98 Lotulelei, Star	DT	6-2	315	12/20/89	23	R	Utah	South Jordan, Utah	D1 '13 D2 '13	9/9/0/0 9/0/0/0
99 Short, Kawann	DT	6-3	310	02/02/89	24	R	Purdue	East Chicago, Ind.	DZ 13	9/0/0/0
LINEBACKERS (6) 93 Blackburn, Chase	LB	6-3	245	06/10/83	30	9	Akron	Marysville, Ohio	UFA '13 (NYG)	9/6/0/0
58 Davis, Thomas	LB	6-1	235	03/22/83	30	9	Georgia	Shellman, Ga.	D1 '05	9/9/0/0
56 Klein, A.J.	LB	6-1	245	07/30/91	22	R	Iowa State	Kimberly, Wis.	D5 '13	9/1/0/0
59 Kuechly, Luke	LB	6-3 5-11	235	04/20/91	22	2	Boston College	Cincinnati, Ohio	D1 '12	9/9/0/0
57 Senn, Jordan 54 Williams, Jason	LB LB	5-11 6-1	225 245	06/11/84 04/23/86	29 27	6 5	Portland State Western Illinois	Beaverton, Ore Chicago, III.	FA '09 FA '13	9/0/0/0 4/0/0/0
DEFENSIVE BACKS (10)										
31 Dockery, James	СВ	6-1	185	11/09/88	25	3	Oregon State	Palm Desert, Calif.	FA '12	5/0/0/4
29 Florence, Drayton	CB	6-0	200	12/19/80	32	11	Tuskegee	Ocala, Fla.	FA '13	7/1/0/0
42 Jones, Colin 38 Lester, Robert	S S	6-0 6-1	210 215	10/27/87 04/30/88	26 25	3 R	TCU Alabama	Bridgeport, Texas Foley, Ala.	TR '12 (SF) FA '13	9/0/0/0 5/2/0/2
27 Mikell, Quintin	S	5-10	205	09/16/80	33	11	Boise State	New Orleans, La.	FA 13	7/7/0/2
21 Mitchell, Mike	S	6-0	210	06/10/87	26	5	Ohio	Fort Thomas, Ky.	UFA '13 (OAK)	8/7/0/1
41 Munnerlyn, Captain 24 Norman, Josh	CB CB	5-8 6-0	195 200	04/10/88 12/15/87	25 25	5 2	South Carolina Coastal Carolina	Mobile, Ala. Greenwood, S.C.	D7 '09 D5 '12	9/9/0/0 4/0/0/5
22 Thomas, Josh	CB	5-11	190	05/03/89	24	3	Buffalo	Cedar Hills, Texas	WV '11 (DAL)	7/6/0/2
23 White, Melvin	CB	6-1	205	06/26/90	23	R	Louisiana-Lafayette	Freeport, Texas	FA '13	8/3/0/1

```
CAROLIMA PANTHERS / MEEK 10 / THROUGH MONDAY, NOVEMBER 11, 2013
NOW 6, LGST 3
09/08 L, 7-12
09/08 L,
     CAROLINA PANTHERS / WEEK 10 / THROUGH MONDAY, NOVEMBER 11, 2013
  TEAM 25 10 13 2 25/25 13/14 0 214 OPPONENTS 9 2 7 0 7/ 7 16/18 2 115
     2-Pt Conv: TM 0-0, OPP 1-2
     SACKS: Johnson 8.5, Hardy 6, Davis 3,
     Mitchell 2.5, Short 1.5, Cole 1,
     D. Edwards 1, Godfrey 1, Klein 1, Kuechly 1,
     Lotulelei 1, Mikell 1, Addison 0.5, TM 29,
     OPP 26
     FUM/LOST: Newton 3/1, D. Williams 2/1,
     Brockel 1/1, Florence 1/1, LaFell 1/0,
     Stewart 1/0, Thomas 1/1
                                                                                               Att Cmp Yds Cmp% Yds/Att TD TD% Int Int% Long Sack/Lost Rating 271 170 1970 62.7 7.27 13 4.8 8 3.0 79t 26/210 88.3 271 170 1970 62.7 7.27 13 4.8 8 3.0 79t 26/210 88.3
     * PASSING
     Newton
     TEAM
     OPPONENTS
                                                                                               305 201 2026 65.9 6.64 7 2.3 13 4.3 73 29/214 74.6
```

CAROLINA PANTHERS 2013 DEFENSIVE STATISTICS

		TACKLES									
PLAYER	TOTAL	SOLO	ASSIST	SACKS	QBP	FF	FR	INT	YDS	PD	TD
Luke Kuechly	90	55	35	1.0	2	-	-	3	33	3	-
Thomas Davis	83	57	26	3.0	5	1	-	1	-2	5	-
Mike Mitchell	42	32	10	2.5	-	2	-	3	62	1	-
Captain Munnerlyn	42	33	9	-	-	1	1	1	45	8	1
Greg Hardy	38	28	10	5.0	20	1	-	-	-	1	-
Quintin Mikell	27	19	7	1.0	-	1	1	-	-	2	-
Star Lotulelei	25	20	5	1.0	7	-	-	-	-	-	-
Josh Thomas	25	19	6	-	-	-	-	-	-	1	-
Charles Johnson	23	17	6	8.5	13	1	1	-	-	-	-
Kawann Short	17	11	6	1.5	11	-	1	-	-	-	-
Robert Lester	16	12	4	-	-	-	1	2	5	2	-
Melvin White	16	14	2	-	-	1	-	1	1	1	-
A.J. Klein	15	9	6	1.0	-	-	-	-	-	-	-
Chase Blackburn	13	9	4	-	1	-	-	-	-	-	-
Colin Cole	12	7	5	1.0	3	-	-	-	-	-	-
Drayton Florence	12	10	2	-	-	-	-	2	40	3	1
Jon Beason	10	10	0	-	-	-	-	-	-	-	-
Dwan Edwards	9	6	3	2.0	3	-	1	-	-	-	-
Charles Godfrey	9	8	1	1.0	-	-	-	-	-	2	-
Mario Addison	8	5	3	0.5	10	1	-	-	-	-	-
D.J. Moore	5	3	2	-	-	-	-	-	-	-	-
Josh Norman	5	5	0	-	-	-	-	-	-	-	-
Frank Alexander	4	2	2	-	4	-	1	-	-	1	-
James Dockery	3	3	0	-	-	-	-	-	-	1	-
Wes Horton	2	2	0	-	1	-	-	-	-	-	-
Colin Jones	1	1	0	-	-	-	-	-	-	-	-
Jordan Senn	1	0	1	-	-	-	-	-	-	-	-
Sione Fua	0	0	0	-	1	-	-	-	-	-	-

CAROLINA PANTHERS 2013 SPECIAL TEAMS STATISTICS

		TACKLES				
PLAYER	TOTAL	SOLO	ASSIST	FF	FR	BLK
Mario Addison	5	4	1	-	-	-
Chase Blackburn	3	3	0	-	-	-
Richie Brockel	3	3	0	-	-	-
Colin Jones	3	3	0	-	1	-
A.J. Klein	3	2	1	-	-	-
Robert Lester	2	2	0	-	-	-
Jordan Senn	3	3	0	-	-	-
Armond Smith	3	3	0	-	-	-
Josh Thomas	2	2	0	-	-	-
Mike Tolbert	2	2	0	-	-	-
Jason Williams	2	2	0	-	-	-
James Dockery	1	1	0	-	-	-
Domenik Hixon	1	1	0	-	-	-
J.J. Jansen	1	1	0	-	-	-
Brad Nortman	1	0	1	-	-	-

Defensive and special teams statistics based on coaches' film review.